NOBANIS – Invasive Alien Species Fact Sheet

Phytophthora ramorum

Author of this species fact sheet: Arja Lilja, Finnish Forest Research Institute, Vantaa Research Unit, PO Box 18, 01301 Vantaa, Finland; +358 10 211 2457; arja.lilja@metla.fi

Bibliographical reference – how to cite this fact sheet:

Lilja, A: NOBANIS – Invasive Alien Species Fact Sheet – *Phytophthora ramorum.* – From: Online Database of the North European and Baltic Network on Invasive Alien Species – NOBANIS <u>www.nobanis.org</u>, Date of access x/x/200x.

Species description

Scientific names: *Phytophthora ramorum* Werres, De Cock & Man in't Veld, Oomycetes, Chromista. Synonyms: None.

Common names: Twig and leaf blight (EU), Ramorum leaf blight (North America), Sudden Oak Death= SOD (North America), maladie de l'encre des chênes rouges (FR), mort subite du chêne (FR), tammen äkkikuolema (FI), europæisk visneskimmel (DK, European isolate) / californisk visneskimmel (DK, North American isolate), Plötslig ekdöd (SE).

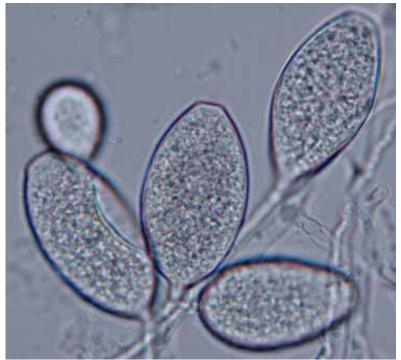


Fig 1. Sporangia of *Phytophthora ramorum* in soil extract water, photo by Arja Lilja.

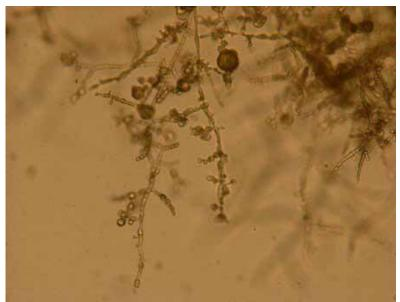


Fig 2. Branched dendroid like hyphae of *Phytophthora ramorum* on bottom of agar plate, photo by Arja Lilja.

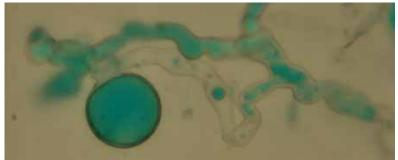


Fig 3. Clamydospore of *Phytophthora ramorum*, photo by Arja Lilja.

Species identification

Phytophthora ramorum is a heterothallic species characterized by abundant production of chlamydospores and elongate, ellipsoid, deciduous sporangia. The mean sporangium length was 43.6 μ m ± 5.3 with a range from 20-79 μ m and the mean sporangium width was 23.9 μ m ± 2.6 with a range from 12-40 μ m in measurements done by Werres and Kaminski (2005). Oogonia with amphigynous antheridia were produced by parings with *P. cryptogea* and other heterothallic *Phytophthora* species representing opposite mating type A2 or A1 (Werres *et al.* 2001, Werres and Kaminski 2005). In general different mating types occurred in Europe (A1) and in North America (A2). However, in 2003 the occurrence of a few isolates of *P. ramorum* belonging to A1 type was reported from horticultural nurseries in North America and A2 type from Europe (Hansen *et al.* 2003, Werres and De Merlier 2003).

The EU phytosanitary legistation (Comission Decision 2002/757/EC) concerning plant import distinguish between European and non-European isolates of *P. ramorum*.

Native range

Phytophthora ramorum has been separately introduced into North America and into Europe from a third area which remains unknown (Brasier 2003, Ivors *et al.* 2004, Rizzo *et al.* 2005).

Alien distribution

History of introduction and geographical spread

In 2001 a *Phytophthora* associated with a twig blight disease on *Rhododendron* and *Viburnum* in Germany and Netherlands was described as a new species, *P. ramorum* (Werres *et al.* 2001). Later it was found to be responsible for the Sudden Oak Death disease (SOD) of *Quercus* and *Lithocarpus* spp. in California, USA (Rizzo *et al.* 2002). The spread of *P. ramorum* in North America has been very rapid. The disease was first discovered on *Lithocarpus* spp. near Mill Valley in 1995. Since then it has spread throughout coastal counties around the San Franscisco Bay area where many *L. densiflorus*, *Q. agrifolia*, and *Q. kelloggii* have been killed (Rizzo *et al.* 2002, Davidson *et al.* 2002, 2005). It has now spread to Washington and Oregon and has once been reported in a nursery in British Columbia, Canada (Hansen *et al.* 2003, Davidson *et al.* 2005).

P. ramorum has been found mainly in nurseries and garden centres, in many European countries, *e.g.* in Belgium, Denmark, Finland, France, Germany, Ireland, Italy, Norway, Poland, Slovenia, Spain, Sweden and Switzerland (Werres *et al.* 2001, Delatour *et al.* 2002, Moralejo and Werres 2002, Orlikowski and Szkuta 2002, De Merlier *et al.* 2003, Heiniger *et al.* 2004, Orlikowski *et al.* 2004, Pintos *et al.* 2004, Zerjav *et al.* 2004, Orlikowski 2005, Swedish Board of Agriculture 2005). In the UK and the Netherlands *P. ramorum* has also been found on mature trees (Brasier *et al.* 2004, Anonymous 2004a, Anonymous 2004b).

Pathways of introduction

It is not known how *P. ramorum* originally entered Europe or North America, but the mating type and population distribution suggests that separate introductions into Europe and into North America may have occurred from a third unknown location (Ivors *et al.* 2004). It is, however, probable that imported, infected ornamentals have been the main source of the pathogen.

Alien status in region

In Europe, *P. ramorum* was first found on *Rhododendron* and *Viburnum*, but later it was isolated on a variety of plant genera and species, *e.g. Arbutus, Calluna vulgaris, Camellia, Hamamelis, Kalmia, Laurus, Leucothoe, Parrotia, Photinia fraseri, Pieris, Syringa* and *Vaccinium vitis-idaea* (Orlikowski and Szkuta 2002, Werres and De Merlier 2003, Beales *et al.* 2004a, Beales *et al.* 2004b). In 2003, the pathogen was found on *Quercus falcata* in the UK, and shortly afterward on *Fagus sylvatica, Fraxinus excelsior, Quercus ilex, Q. cerris, Castanea sativa, Taxus baccata, Nothofagus* and *Aesculus hippocastanum* (Brasier *et al.* 2004, Lane *et al.* 2004, Anonymous 2004a, Orlikowski *et al.* 2004, Orlikowski 2005). In the Netherlands the microbe has been isolated from *Q. rubra* near diseased *Rhododendrons* (Anonymous 2004b).

In North America tree hosts are besides *L. densiflorus*, *Q. agrifolia*, *Q. kellogii* and *Q. parvula* var. *shrevei* species such as *Q. chrysolepis*, *Umbellularia californica*, *Sequoia sempervirens*, *Pseudostuga menziesii*, *Abies grandis*, *Acer macrophyllum* and *Aesculus californica*. The pathogen has also been found on *Arbutus menziesii*, *Arctostaphylos manzanita*, *Camellia* spp., *Corylus cornuta*, *Heteromeles arbutifolia*, *Lonicera hispidula*, *Maianthemum racemosum*, *Pittosporum undulatum*, *Rhamnus californica*, *Rhododendron* spp., *Rosa gymnocarpa*, *Rubus spectabilis*, *Rhus diversiloba*, *Rhamnus purshiana*, *Toxicodendron diversilobatum*, *Trientalis latifolia* and *Vaccinium ovatum* (Davidson *et al.* 2002, Goheen *et al.* 2002, Rizzo *et al.* 2002, Knight 2002, Hong 2003, Hüberli *et al.* 2004, 2005, Murphy and Rizzo 2003, Hansen *et al.* 2005, Maloney *et al.* 2005, USDA 2006., Vettraino *et al.* 2006).

Today over 40 plant genera have been susceptible to this pathogen in inoculation trials (Denmann *et al.* 2005, Hansen *et al.* 2005). Among tested plants only a few tree species had had very low disease incidence: *Populus tremuloides, P. trichocarpa x P. deltoides, Pinus contorta, P. ponderosa, P. nigra* var. *maritima, P. sylvestris, Salix hookeriana* and *S. lasiandra* (Denmann *et al.* 2005, Hansen *et al.* 2005). Highly susceptible broad-leaved species not yet found in nature as hosts are such as *Cornus nuttalii, Prunus emarginata* and *Ulmus procera* (Denman *et al.* 2005, Hansen *et al.* 2005). Acer *pseudoplatanus, Alnus glutinosa, A. rubra, Betula pendula, Caprinus betulus, Cornus sativa, Corylus avellana, Ilex aquifolium, Prunus avium, Q. petraea, Q. robur, Q. suber and Thilia cordata were also possible hosts, but less susceptible (Denman <i>et al.* 2005, Hansen *et al.* 2005). Among conifers *Abies procera* was severely affected in inoculations and *Picea abies, P. sitchensis, S. sempervirens* and *Tsuga heterophylla* were also susceptible, while *Taxus baccata* and *Chamaecyparis lawsoniana* were more resistant (Denmann *et al.* 2005, Hansen *et al.* 2005). Many understory species have also been highly susceptible e. g. *V. membranaceum* and *V. parvifolium* (Hansen *et al.* 2005).

P. ramorum has been found in many European countries, *e.g.* in Belgium, Denmark, Finland, France, Germany, Ireland, Italy, Norway, Poland, Slovenia, Spain, Sweden and Switzerland (see also table 1).

Country	Not	Not	Rare	Local	Common	Very	Not
	found	established				common	known
Denmark		Х					
Estonia	Х						
European part of Russia							Х
Finland		Х					
Faroe Islands							Х
Germany			Х				
Greenland							Х
Iceland	Х						
Latvia	Х						
Lithuania	Х						
Norway		Х					
Poland		Х					
Sweden		Х					

Table 1. The frequency and establishment of *Phytophthora ramorum*, please refer also to the information provided for this species at <u>www.nobanis.org/search.asp</u>. Legend for this table: **Not found** –The species is not found in the country; **Not established** - The species has not formed self-reproducing populations (but is found as a casual or incidental species); **Rare** - Few sites where it is found in the country; **Local** - Locally abundant, many individuals in some areas of the country; **Common** - Many sites in the country; **Very common** - Many sites and many individuals; **Not known** – No information was available.

Ecology

Habitat description

The microbe is regarded as a cool-temperate organism with an optimum temperature for growth at 20°C and minimum and maximum at 2°C and 30°C respectively (Werres *et al.* 2001). In woody plant material one week of heat treatment at 55 °C was needed to kill the pathogen (Garbelotto 2004). Wet conditions are needed for sporangia production and successful infection. The pathogen has been found in forest, forest and ornamental nurseries, gardens and parks.

Reproduction and life cycle

Two types of asexual spores, zoospores (in sporangia) and chlamydospores, are produced under wet conditions and moderate temperature on infected leaves or twigs. Sporangium release zoospores after landing on susceptible host. The swimming zoospores are responsible for new infections. Chlamydospores are the resting structures involved in survival. Under suitable conditions they germinate and produce mycelia or sporangia.

P. ramorum is a heterothallic species and paring of opposite mating types is needed for sexual reproduction. However, sexual structures, oogonia, antheridia and oospores, have not yet been found in nature. In artificial pairings they have born both in plants and on agar medium (Werres and Zielke 2003, Brasier and Kirk 2004).

Dispersal and spread

Infection occurs through zoospores (liberating from sporangia) and chlamydospores. As for other *Phytophthoras*, the disease can be transmitted by infected plants and soil. The sporangia of the pathogen are deciduous which means that they could also possibly be transported by water splashes and wind. Foliar infections on woody shrubs or other hosts in the understory have shown to serve as a source of inoculum for bark (Rizzo *et al.* 2005). Soil from vehicle tires has been proved to contain viable spores of *P. ramorum*. In addition, hikers have been shown to carry spores on their shoes after visits in infested areas during the rainy season (Tjosvold *et al.* 2002).

Infected plants have been found in nurseries and in garden centres both in Europe and North America. Thus *P. ramorum* might spread to new locations within a country by infected planting material. It might also spread further into surrounding environment from gardens and parks. Bark beetles and ambrosia beetles are commonly found on diseased trees but their potential role as vectors has not been studied yet (McPherson *et al.* 2005). The spread to new countries happens by plant trade.

Impact

Affected habitats and indigenous organism

P. ramorum affects the aerial parts of plants and disease symptoms can be diverse depending on the plant species. On woody shurbs or small trees such as *Rhamnus* and many other understory hosts such as *Rhododendron*, *P. ramorum* mainly causes leaf lesions or/and twig blight. On *Camellia, Griselinia, Kalmia, Laurus, Leucothoe, Photinia* and *Syringa* the pathogen causes brown to black leaf lesions (Orlikowski and Szuta 2004, DEFRA 2005, Forestry Commission. 2005, Vettraino *et al.* 2006). Leaf leasons occur mainly at the tip or edges of the leaves. On *Calluna* apical shoot parts turned brown and infected shoots might have shepherd crook shape (Orlikowski and Szuta 2004). In larger trees, bark infections

cause cankers with tarry or rusty colored exudations. The leaves of infected trees may turn brown over a short period, but death may take one or more years (Garbelotto *et al.* 2001). On *Lithocarpus densiflorus*, the pathogen affects both bark and leaves and death can be rapid. On *Viburnum*, the stem base infection cause wilting and death. On conifers, *P. ramorum* causes needle blight and dieback of young shoots (DEFRA 2005, Forestry Commission. 2005).

Genetic effects

No genetic effects.

Human health effects

No human health effects have been reported.

Economic and societal effects (positive/negative)

The economic and social effects have been considerable especially in the USA. Oaks as well as many other host species are important forest and amenity trees also in Europe. However, no such significant tree mortality has yet been observed in Europe as in the USA. The ornamental nursery industry is anyhow, also in Europe highly valued and many produced plant species are known as natural hosts for *P. ramorum*. Many ecologically and environmentally important woody species have also been hosts or have been in inoculations highly susceptible. The potential for *P. ramorum* to cause serious diseases or undermine ecosystems in Europe depends on factors, many of which are unknown at present (DEFRA 2005, Forestry Commission. 2005).

Management approaches

Prevention methods

The spread of *P. ramorum* and it's opposite mating types to new geographical areas by plant trade should be avoided. The European Commission's Regulation 2004/426/EG imposes strict import regulations for the host plants of *P. ramorum*. Possible host plants must have a plant passport and nurseries producing these plants must be a part of the obligatory official plant production control.

Eradication, control and monitoring efforts

Management of *P. ramorum* in nurseries through IMP (intergrated pest management) practices include cultural practices, fungicides, and host resistance (Orlikowski 2004). According to the EU Regulation 2004/426/EG, the national plant protection services are required to sample plants with suspected infections of *P. ramorum* and destroy infected plants together with all other host plants within a 2 m radius. Trade from infected nurseries is suspended and further inspections are required before trade can resume.

Extensive surveys to check for the presence of *P. ramorum* have been done both in Europe and North America (Forestry Commission. 2005, USDA 2006).

Information and awareness

Information to nurseries, environmental managers and the general public on the environmental effects and management of *P. ramorum* is spread by the National Plant Protection Service in each country through information on the Internet.

Knowledge and research

None reported.

Recommendations or comments from experts and local communities None reported.

References and other resources

Contact persons

Iben M. Thomsen (DK) Skov & Landskab, KVL, Hørsholm Kongevej 11, 2970 Hørsholm, Phone +4535281664, E-mail: <u>imt@kvl.dk</u>

Arja Lilja (FI), Finnish Forest Research Institute, Vantaa Research Unit, PO Box 18, 01301 Vantaa, Finland; +358 10 211 2457; E-mail: <u>arja.lilja@metla.fi</u>

Sabine Werres (DE), Federal Biological Research Centre for Agriculture and Forestry, Institute for Plant Protection in Horticulture, Messeweg 11712, D – 38104 Braunschweig. E-mail: <u>S.Werres@BBA.de</u>

Halldór Sverrisson (IS) Plant pathologist, Agricultural University of Iceland, and Iceland Forest Research, E-mail: <u>halldors@lbhi.is</u>

Agita Pence (LV), State Plant Protection Service, Plant Quarantine Department, Lielvardes iela 36/38, LV-1006 Riga, E-mail: <u>agita.pence@vaad.gov.lv</u>

Leszek B. Orlikowski (PL), Research Institute of Pomology and Floriculture, Division of Floriculture, Department of Protection of Ornamental Plants, ul. Pomologiczna 18; 96-100 Skierniewice, phone +48 046 8332021, E-mail: <u>Leszek.Orlikowski@insad.pl</u>

Swedish Plant Protection Service (SE), Box 19, 230 53 Alnarp, tel: +46 40 53 66 30 fax +46 40 53 66 39 E-mail: vaxinspektionen.alnarp@sjv.se

Links

A project within the EU 6th Framework R & D Programme, priority 8.1.B.1. Sustainable management of Europe's natural resources. RAPRA. <u>Risk analysis for *Phytophthora ramorum*</u>.

Bundeanstalt für Land und Forstwirtschaft (BBA). Steckbrief Phytophthora ramorum.

Forestry Commission. Phytophthora ramorum.

- Department for Environment Food and Rural Affairs (DEFRA). <u>*Phytophthora ramorum*</u>. A threat to our trees, woodlands and heathlands.
- European and Mediterranean Plant Protection Organisation (EPPO). *Phytophthora ramorum*
- National Biological Information Infrastructure (NBII) and Invasive Species Specialist Group (ISSG) <u>Global invasive species database *Phytophthora ramorum* (fungus).</u>
- Swedish Board of Agriculture. <u>Plötslig ekdöd</u>, <u>Phytophthora ramorum</u>. Ny art med mycket vid <u>värdväxtkrets</u>.

United States Department of Agriculture (USDA). The Animal and Plant Health Inspection Service (APHIS). Pest Detection List of Host and Plants Associated with *Phytophthora ramorum*. 2006.

References

Anonymous 2004a. Phytophthora ramorum in Amerikaanse eik. 2004. Gewasbescherming 35(2): 126.

- Anonymous 2004b. Sudden Oak Death (*Phytophthora ramorum*) discovered on trees in Europe. Mycol. Res. 108: 1108-1109.
- Beales, P.A., Brokenshire, T., Barnes, A.V., Barton, V.C. & Hughes, K.J.D. 2004a. First report of ramorum leaf blight and dieback (Phytophthora ramorum) on Camellia spp. in the UK. Plant Path. 53: 524.
- Beales, P.A., Schlenzig, A. & Inman, A.J. 2004b. First report of ramorum bud and leaf blight (*Phytophthora ramorum*) on syringa vulgaris in the UK. Plant Path. 53: 525.
- Brasier, C.M. 2003. Sudden oak death exhibits transatlantic differences. Mycol. Res. 107: 258-259.
- Brasier C.M. & Kirk, S. 2004. Production of gametangia by Phytophthora ramorum in vitro. Mycol. Res. 108: 823-827.
- Brasier, C.M., Denman, S., Rose, J., Kirk, S.A., Hughes, K.J.D., Griffin, R.L., Lane, C.R., Inman, A.J. & Webber, J.F. 2004. First report of ramorum bleeding canker on *Quercus falcata* caused by *Phytophthora ramorum*. Plant Path. 53: 804.
- Commission Decision 2002/757/EC. Commission Decision of 19 September 2002 on provisional emergency phytosanitary measures to prevent the introduction into and the spread within the Community of *Phytophthora ramorum* Werres, De Cock & Man in 't Veld sp. nov. (notified under document number C(2002) 3380).
- Davidson, J.M., Garbelotto, M., Koike, S.T. & Rizzo, D.M. 2002. First report of *Phytophthora ramorum* on Douglas fir in California. Plant Dis. 86: 1276.
- Davidson, J.M., Wickland, A. C., Patterson, H.A., Falk, K.R. & Rizzo, D.M. 2005. Transmission of *Phytophthora ramorum* in mixed-evergreen forest in California. Phytopath. 95: 587-596.
- Delatour, C., Saurat, C., Husson, C., Loos, R. & Schenk, N. 2002. Discovery of *Phytophthora ramorum* on *Rhododendron* sp. in France and experimental symptoms on *Quercus robur*. Sudden Oak Death Science Symposium 15-18 December 2002, Monterey, CA.
- De Merlier, D., Chandelier, A. & Caverlier, M. 2003. First report of *Phytophthora ramorum* on *Viburnum* in Belgium. Plant Dis. 87: 203.
- Denman, S. Kirk, S.A., Brasier, C.M. & Webber, J.F. 2005. In vitro leaf inoculation studies as an indication of tree foliage susceptibility to Phytophthora ramorum in the UK. Plant Pathology 54: 512-521.
- Department for Environment Food and Rural Affairs (DEFRA) 2005. *Phytophthora ramorum*. A threat to our trees, woodlands and heathlands.
- Forestry Commission. 2005. Phytophthora ramorum.
- Garbelotto, M. 2004. Composting as a control for sudden oak death disease. Journal of Composting & Organics, February: 53-58.
- Garbelotto, M., Svihra, P. & Rizzo, D.M. 2001. Sudden oak death syndrome fells tree oak species. Calif. Agric. 55(1): 9-19.
- Goheen, E.M., Hansen, E.M., Kanaskie, A., McWilliams, M.G., Oserbauer, N. & Sutton, W. 2002. Sudden Oak death caused by *Phytophthora ramorum* in Oregon. Plant Dis. 86: 441.
- Hansen, E.M., Reeser, P.W., Sutton, W., Winton, L. & Osterbauer, N. 2003. First report of A1 mating type in North America. Plant Dis. 87: 1267.
- Hansen, E.M., Parke, J.L. & Sutton, W. 2005. Susceptibility of Oregon forest trees and shrubs to *Phytophthora ramorum*: a comparison of artificial inoculation and natural infection. Plant Dis. 89: 63-70.
- Heiniger, U., Theile, F. & Stadler, B. 2004. Erstfund von Phytophthora ramorum in Switzerland. Scheitzerische Zeitschrift f
 ür Forstwesen. 155: 53-54.
- Hong, C. 2003. Sudden oak death. Virginia Cooperative Extension, Publication 450-801. Virginia State University, Virginia, 4 p.
- Hüberli, D., Reuther, K.D., Smith, A., Swain, S & Tse, J.G. 2004. First report of foliar infection of *Rosa gymnocarpa* by *Phytophthora ramorum*. Plant Dis. 88: 430.
- Hüberli, D., Ivors, K.L., Smith, A., Tse, J.G. & Garbelotto, M. 2005. First report of foliar infection of *Maianthemum* racemosum by *Phytophthora ramorum*. Plant Dis. 89: 204.
- Ivors, K.I., Hayden, K.J. Bonants, P.J.M., Rizzo, D.M. & Garbelotto, M. 2004. AFLP and phylogenetic analyses of North American and European populations of *Phytophthora ramorum*. Mycol. Res. 108: 378-392.
- Knight, J. 2002. Fears mount as oak blight infects redwoods. Nature 415: 251.

- Lane, C.R., Beales, P.A., Hughes, K.J.D., Tomlinson, J.A., Inman, A.J. & Warwick, K. 2004. First report of ramorum dieback (*Phytophthora ramorum*) on container-grown English yew (*Taxus baccata*) in England. Plant Path. 53: 522.
- Maloney, P.E., Lynch, S.C., Kane, S.F., Jensen, S.F. & Rizzo, D.M. 2005. Establishment of an emerging generalist pathogen in redwood forest communities. J. Ecol. 93(5): 899-905.
- McPherson, B.A., Mori, S.R., Wood, D.L., Storer, A.J, Svihra, P., Kelly, N.M. & Standiford, R.B. 2005. Sudden oak death in California: disease progression in oaks and tanoaks. For. Ecol. Managem. 213: 71-89.

Moralejo, E. & Werres, S. 2002. First report of Phytophthora ramorum on Rhododendron in Spain. Plant Dis. 86: 1052.

Murphy, S.K. & Rizzo, D.M. 2003. First report on canyon live oak in California. Plant Dis. 87: 315.

- Orlikowski L.B. 2004. Chemical control of rhododendron tip blight caused by *Phytophthora ramorum*. J. Plant Prot. Res. 44(1): 41-46.
- Orlikowski L.B. 2005. New hosts of *Phytophthora ramorum* in Poland; occurrence and plant colonisation. IOBCwprs Bull. 28(1): 191-194.

Orlikowski, L.B. & Szkuta, G. 2002. First record of *Phytophthora ramorum* in Poland. Phytopathologia Polonica 25: 69-79.

- Orlikowski L.B., Szkuta G. 2004: First notice of *Phytophthora ramorum* on *Calluna vulgaris, Photinia fraseri* and *Pieris japonica* in Polish container-grown ornamental nurseries. Phytopathol. Pol. 33: 87-92.
- Orlikowski L.B., Skrzypczak Cz., Szkuta G. 2004. Zagrożenie roślin przez *Phytophthora ramorum* w Polsce i na świecie. Progress in Plant Prot. 45(2): 966-969.
- Pintos, C., Mansilla, J.P. & Agúin, O. 2004. *Phytophthora ramorum* nuevo patógeno en Espana sobre *Camellia japonica* y *Viburnum tinus*. Bol. San. Veg. Plagas 30: 97-111.
- Rizzo, D.M., Garbelotto, M., Davidson, J.M. & Slaugter, G.W. 2002. *Phytophthora ramorum* as the cause of extensive mortality of *Quercus* spp. and *Lithocarpus densiflorus* in California. Plant Dis. 86: 205-214.
- Rizzo, D.M., Garbelotto, M. & Hansen, E.A. 2005. *Phytophthora ramorum*: Integrative research and management of an emerging pathogen in California and Oregon forests. Ann. Rev. Phytopath. 43: 309-335.
- Swedish Board of Agriculture. 2005. Sudden oak death, *Phytophthora ramorum*. New species with a many host plants. Plötslig ekdöd, *Phytophthora ramorum*. Ny art med mycket vid värdväxtkrets.
- Tjosvold, S.A., Chambers, D.L., Davidson, J.M. & Rizzo, D.M. 2002. Incidence of *Phytophthora ramorum* inoculum found in soil collected from a hiking trail and hiker's shoes in a Californa park. Sudden Oak Death Science Symposium 15-18 December 2002, Monterey, CA.
- United States Department of Agriculture (USDA). 2006. The Animal and Plant Health Inspection Service (APHIS). <u>Pest</u> Detection List of Host and Plants Associated with *Phytophthora ramorum*.
- Vettraino, A. M., Hüberli, D., Swain, S., Smith, A. & Garbelotto, M. 2006. A new report of *Phytophthora ramorum* on *Rhamnus purshiana* in Northern California. Plant Dis. 90: 246.
- Werres, S. & De Merlier, D. 2003. First detection of Phytophthra ramorum mating type A2 in Europe. Plant Dis. 87: 1266.
- Werres, S. & Zielke, B. 2003. First studies on the pairing of Phytophthora ramorum. J. Plant Dis. Prot. 110: 129-130.
- Werres, S. & Kaminski, K. 2005. Characterisation of European and North American *Phytophthora ramorum* isolates due to their morphology and mating behaviour in vitro with heterothallic *Phytophthora* species. Mycol. Res. 109: 860-871.
- Werres, S., Marwitz, R., Man In't Veld, W.A., De Cock, W.A.M., Bonants, P.J.M., De Weert, Themann, K., Ilieva, E. & Baayen, R.P. 2001. *Phytophthora ramorum* sp. nov., a new pathogen on *Rhododendron* and *Viburnum*. Mycol. Res. 105: 115-1165.

Žerjav, M., Munda, A., Lane, C.R., Barnes, A.V. & Hughes, K.J.D. 2004. First report of *Phytophthora ramorum* on container-grown plants of *Rhododendron* and *Viburnum* in Slovenia. Plant Path. 53: 523.

Date of creation/modification of this species fact sheet: 03-11-2006