
# USDA

#### United States Department of Agriculture

Animal and Plant Health Inspection Service

Plant Protection and Quarantine

# **Imported Fire Ant Program Manual**









The U.S. Department of Agriculture (USDA) prohibits discrimination in all its programs and activities on the basis of race, color, national origin, age, disability, and where applicable, sex, marital status, familial status, parental status, religion, sexual orientation, genetic information, political beliefs, reprisal, or because all or part of an individual's income is derived from any public assistance program. (Not all prohibited bases apply to all programs.) Persons with disabilities who require alternative means for communication of program information (Braille, large print, audiotape, etc.) should contact USDA's TARGET Center at (202) 720-2600 (voice and TDD). To file a complaint of discrimination, write to USDA, Director, Office of Civil Rights, 1400 Independence Avenue, S.W., Washington, D.C. 20250-9410, or call (800) 795-3272 (voice) or (202) 720-6382 (TDD). USDA is an equal opportunity provider and employer.

Mention of companies or commercial products does not imply recommendation or endorsement by the U.S. Department of Agriculture over others not mentioned. USDA neither guarantees nor warrants the standard of any product mentioned. Product names are mentioned solely to report factually on available data and to provide specific information.

This publication reports research involving pesticides. All uses of pesticides must be registered by appropriate State and/or Federal agencies before they can be recommended.

CAUTION: Pesticides can be injurious to humans, domestic animals, desirable plants, fish, or other wildlife—if they are not handled or applied properly. Use all pesticides selectively and carefully. Follow recommended practices for the disposal of surplus pesticides and pesticide containers.

# **Cover Photographs**

Clockwise from top left: Imported Fire Ant queen (right) and circle of IFA workers showing various sizes; IFA queen with brood and tending workers; Containerized nursery stock awaiting loading and shipping; Inspection of a truck shipping nursery stock during highway blitz.

# Acknowledge ments

This manual was produced by the APHIS, PPQ Manuals Unit with assistance from the many APHIS and state personnel associated with the Federal Imported Fire Ant Quarantine. The efforts of those who contributed to and reviewed this manual are gratefully acknowledged.



### **Contents**

```
Figures
     page v
Tables
     page vii
Introduction
 General Information
                        page 1-1
Survey
 Procedures
               page 2-1
Regulatory
 Procedures
               page 3-1
Appendix A
 Summary of Requirements for Moving Imported Fire Ant
   Regulated Articles
                        page A-1
Appendix B
 A List of State Contacts for the Imported Fire Ant
   Program
              page B-1
Appendix C
 Forms
           page C-1
Appendix D
 Minimum Allowable Rates for IFA Quarantine
   Treatments
                 page D-1
Appendix E
 A Quarantine Map Illustrating Areas Regulated for Imported
   Fire Ant
              page E-1
Index
     page Index-1
```



**Imported Fire Ant** 

FIGURE 2-1: Survey Pattern for Large Block Design	2-2
FIGURE 2-2: Survey Pattern for Small Block Design	2-3

FIGURE C-1: PPQ Form 244, Quarantine Tag C-1

EICLIDE 0. 1. Compary Dottoms for Lorge Plealy Design

- FIGURE C-2: PPQ Form 518, Report of Violation C-2
- FIGURE C-3: PPQ Form 519, Compliance Agreement for Baled Hay and Straw *C-3*
- FIGURE C-4: PPQ Form 519, Compliance Agreement for Baled Hay and Straw (Attachment) *C-4*
- FIGURE C-5: PPQ Form 519, Compliance Agreement for Blueberries *C-5*
- FIGURE C-6: PPQ Form 519, Compliance Agreement for Blueberries (Attachment) *C-6*
- FIGURE C-7: PPQ Form 519, Compliance Agreement for Containerized Nursery Stock *C*-7
- FIGURE C-8: PPQ Form 519, Compliance Agreement for Containerized Nursery Stock (Attachment 1) *C-8*
- FIGURE C-9: PPQ Form 519, Compliance Agreement for Containerized Nursery Stock (Attachment 2) C-9
- FIGURE C-10: PPQ Form 519, Compliance Agreement for Containerized Nursery Stock (Attachment 3) *C-10*
- FIGURE C-11: PPQ Form 519, Compliance Agreement for Containerized Nursery Stock (Attachment 4) *C-11*
- FIGURE C-12: PPQ Form 519, Compliance Agreement for Field-Grown or Balled-and-Burlapped Nursery Stock *C-12*
- FIGURE C-13: PPQ Form 519, Compliance Agreement for Field-Grown or Balled-and-Burlapped Nursery Stock (Attachment 1) *C-13*
- FIGURE C-14: PPQ Form 519, Compliance Agreement for Field-Grown or Balled-and-Burlapped Nursery Stock (Attachment 2) *C-14*
- FIGURE C-15: PPQ Form 519, Compliance Agreement for Field-Grown or Balled-and-Burlapped Nursery Stock (Attachment 3) *C-15*

- FIGURE C-16: PPQ Form 519, Compliance Agreement for Regulated Articles in General *C-16*
- FIGURE C-17: PPQ Form 519, Compliance Agreement for Grass Sod *C-17*
- FIGURE C-18: PPQ Form 519, Compliance Agreement for Grass Sod (Attachment) *C-18*
- FIGURE C-19: PPQ Form 519, Compliance Agreement for Greenhouse Grown Plants *C-19*
- FIGURE C-20: PPQ Form 519, Compliance Agreement for Greenhouse Grown Plants (Attachment) *C-20*
- FIGURE C-21: PPQ Form 519, Compliance Agreement for Soil C-21
- FIGURE C-22: PPQ Form 519, Compliance Agreement for Soil (Attachment 1) *C-22*
- FIGURE C-23: PPQ Form 519, Compliance Agreement for Soil (Attachment 2) *C-23*
- FIGURE C-24: PPQ Form 519, Compliance Agreement for Used Soil Moving Equipment *C-24*
- FIGURE C-25: PPQ Form 519, Compliance Agreement for Used Soil Moving Equipment (Attachment) C-25
- FIGURE C-26: PPQ Form 523, Emergency Action Notification C-26
- FIGURE C-27: PPQ Form 530, Limited Permit C-27
- FIGURE C-28: PPQ Form 540, Certificate C-28
- FIGURE C-29: APHIS Form 2060, Environmental Monitoring Form C-29
- FIGURE C-30: APHIS Form 2060, Environmental Monitoring Form Guidelines *C-30*
- FIGURE C-31: Imported Fire Ant Quarterly Report C-31
- FIGURE C-32: Bulk Density Determination Form C-32
- FIGURE C-33: Rubber Stamp C-33



# **Tables**

- TABLE 3-1 : Determining Movement Status of Articles at Transit Inspection Locations 3-4
- TABLE 3-2 : Determining Movement Status of IFA Nonregulated Articles 3-4
- TABLE 3-3 : Determining Movement Status of IFA Regulated Articles 3-5
- TABLE A-1 : Summary of Requirements for Moving IFA Regulated Articles A-2

# Imported Fire Ant

### Introduction

#### General Information

#### **Contents**

Purpose page 1-1
Audience page 1-1
Scope page 1-2
Authority page 1-3
Distribution page 1-3
Life History page 1-4
Description page 1-4

#### **Purpose**

This manual will prepare you to accomplish the following tasks:

- ◆ Perform accurate surveys for Imported Fire Ant (IFA) along the leading edge of infestation
- ◆ Determine the movement (entry) status of regulated and nonregulated articles
- ◆ Facilitate the movement of IFA-free nursery stock from regulated to non-regulated areas
- ◆ Take regulatory action when IFA is detected

The Animal and Plant Health Inspection Service (APHIS) takes regulatory action against *Solenopsis invicta* Buren (red imported fire ant), *Solenopsis richteri* Forel (black imported fire ant), and their hybrid, collectively known as imported fire ants (IFA), because current IFA infestations cause significant loss in U. S. agriculture and are a human health hazard. IFA attacks have been documented as causing low weight gain, deformity, and death in pigs, calves, sheep, quail, deer, and other wildlife. Young and newborn animals are especially susceptible. These ants will girdle young trees and feed on the buds and fruits of numerous crop plants especially corn, soybeans, okra, and citrus. Large nests located in fields interfere with and damage equipment during cultivation and harvesting, while ant attacks and possible allergic reactions inhibit field worker activities.

#### **Audience**

This manual is for use by state and federal regulatory officers.

#### Scope

The manual is divided into four sections:

- **♦** Introduction
- **♦ Survey**
- **♦ Regulatory**
- ♦ Appendixes

The Introduction section contains general information on the APHIS IFA program. It identifies the purpose, audience, and scope of the manual. It lists the authority for taking regulatory action and gives an overview of the IFA program.

The Survey section describes procedures for detection and delimiting surveys. In general only detection surveys, using visual techniques, are used for including an area in the IFA quarantine. Delimiting survey techniques, intensive bait attractant surveys to determine location of colonies to the acre level, are presented as guidelines for those involved in eradication of small isolated infestations.

The Regulatory section contains directions for regulating the movement of IFA:

- ♦ Holding shipments while identification of an interception is made
- ♦ Determining the movement status of articles at transit inspection locations
- ◆ Handling IFA interceptions at transit inspection locations and at destination
- ◆ Returning infested articles to origin
- Removing and destroying infested shipments
- Disinfecting infested shipments or non certified regulated articles
- ◆ Allowing movement of IFA interceptions to destination for further inspection

Also included in the Regulatory section is information on preparing and issuing the following forms:

- Certificates (PPQ Form 540)
- ◆ Limited Permits (PPQ Form 530)
- ◆ Emergency Action Notification (PPQ Form 523)
- Reports of Violation (PPQ Form 518)
- Soil sampling procedures and monitoring form (PPQ Form 2060)

**Introduction:** General Information Authority

The Appendixes include the following information:

- ◆ A list of approved treatments and available labels
- ◆ Requirements for moving IFA regulated articles
- ◆ A list of state contacts for the IFA program
- **♦** Examples of forms
  - ❖ Model compliance agreements for each regulated article
  - Permits and other forms
- ◆ Guidelines for conducting IFA inspections at nurseries
- ◆ A list of acceptable residue levels for program chemicals
- ♦ A quarantine map illustrating regulated areas

#### **Authority**

Your authority for taking regulatory actions for IFA is contained in 7CFR 301 Subpart Imported Fire Ant (301.81-1 through 301.81-10). This regulation was enacted under provision of the Plant Protection Act (7 USC 7701, et seq.).

#### **Distribution**

Originally from the Paraguay River floodplain in South America, both species of IFA were accidentally introduced to the United States by the 1930's through the bay of Mobile, Alabama. As of 2004, *Solenopsis invicta* infests portions or all of Alabama, Arkansas, California, Florida, Georgia, Louisiana, Mississippi, New Mexico, North Carolina, Oklahoma, South Carolina, Tennessee, Texas, and Puerto Rico. In the U. S., *S. richteri* is only reported from Northeastern Mississippi, Northwestern Alabama, and Southern Tennessee. The *S. invicta* x richteri hybrid has typically been found from the middle of both Mississippi and Alabama northward, in the southeastern corner of Tennessee, and the Northwestern corner of Georgia. Unreported infestations and infestations undergoing eradication may be encountered outside these quarantined areas. Refer to the online Imported Fire Ant Quarantine Map for the most current information.

Introduction: General Information

Life History

#### **Life History**

Mating flights frequently occur in spring and fall after a rain event, but will often take place whenever the temperature is between 24 and 33°C (75 and 91°F), humidity is 80% or higher, and the wind is low. The newly mated queen lands, loses her wings, excavates a simple nest consisting of a single one to four inch deep tunnel and seals herself in. Her first batch of 10 to 25 eggs is produced within 28 hours of mating. Without any workers to assist, the queen rears her first batch alone and feeds the larvae from regurgitated liquids.

The first adult workers (minims) emerge about a month after the queen starts her nest. With workers to gather food, protect the nest, tend the brood, and further the nest construction, the queen devotes her time to egg production (75-200/day). At three months the small nest should have many chambers and the colony is composed primarily of minor workers and a few of the first major workers. Some reproductive ants (alates) start to appear in the colony by seven months. Also by this time the mound should be well developed containing between 6,500 to 14,000 workers, with 3% majors. The mound will continue to grow as the colony increases in size with maturity usually reached in two or three years with 100,000 or more workers. IFA do not hibernate, but do decrease activity in cold weather causing brood production to slow or stop depending on environmental severity. Cooler regions thus may have longer colony development times.

#### **Description**

The following is a description of IFA castes and life stages:

#### Reproductives

Queens are about 9mm long with *S. invicta* colored light reddish brown, *S. richteri* dark brown to black with an orange yellow spot dorsally on the gaster, and hybrid queens either looking like one of the parent species or a blend of the two. Males are dark colored and have a much smaller head than queens. Both sexes have wings before mating; queens remove theirs prior to nest building.

#### **Workers**

Workers range from 1.6 mm (minims) to 6 mm (majors), are wingless, possess stingers, and have shorter rounder abdomens compared to the elongate abdomens of the reproductives. Worker coloration is similar to queen coloration and the larger *S. richteri* workers may also have a pale orange yellow spot on the gaster.

**Introduction:** General Information Description

#### **Brood**

Eggs, larvae, and pupae, collectively called brood, are frequently found warming close to the surface of the mound in the morning. These immature stages cannot move unassisted and are thus reliant on adults to feed and tend to them.

#### **Eggs**

Eggs are white in color and at 0.22 mm each look somewhat like finely ground meal.

#### Larvae

Larvae are dirty white in color, legless, and kidney-shaped with recurved hairs like tiny Velcro. As they grow, body segments and mouth parts appear. Major worker and reproductive larvae take one or more weeks longer to mature than minor workers.

#### **Pupae**

Pupae are pale, shiny white in color and about the same size as they will be as adults. At this stage the adult features of the ant are very distinct.

Introduction: General Information

Description

# 2 Imported Fire Ant

# Survey

#### **Procedures**

#### **Contents**

Area Detection Survey page 2-1
Purpose page 2-1
Large Block Design page 2-2
Small Block Design page 2-3
Delimiting Survey page 2-6
Purpose page 2-6
Supplies page 2-6
Procedure page 2-7
Taxonomy page 2-7
Reporting of Survey Finding page 2-8

#### **Area Detection Survey**

#### **Purpose**

The purpose of the detection survey is to find infestations beyond the regulated or generally infested area. The most common method of detection is by visual survey. This involves looking at highway right of ways for fire ant mounds while driving, as well as looking at numerous types of open areas such as pastures, parks, pipelines, and power line right of ways. Also, look at sites of new construction such as malls, new roads, apartment complexes, etc. Other means of locating new infestations include contacting highway maintenance district offices, county extension agents, consulting entomologists, pest control operators, landscape/yard services, telephone repair services, livestock industry groups, etc. In areas of more concern, such as nurseries, warehouses, docks, or railroad yards, detection surveys should be more intense visual surveys, possibly supplemented with delimiting surveys (bait/attractant trap).

Determine the intensity of your survey by the distance of the survey point from known areas of infestation and the volume of commerce between the point of inspection and the infested area as well as the amount of time since the last survey. Surveys are best conducted during mid- to late-spring and/or early- to mid-fall, depending on the geographical location. Choose days (or times of the day) with air temperatures above 65°C and below 90°C. However, in some areas it may be difficult to survey during the summer and fall due to tall grass. In these areas it may be necessary to survey early in the spring or even in the late fall after a killing frost that reduces grass height. During these times of the year, choose days with sunshine and temperatures in the 50s (°F) if possible to determine ant activity of visible mounds.

#### **Large Block Design**

In infested states where no one has surveyed the previous four years, use the large block design survey. The large block design survey will permit coverage of large areas quickly but with sufficient intensity to detect IFA populations.

Prepare survey maps reflecting  $20 \times 60$  mile sectors along the leading edge of the IFA quarantined area (see **Figure 2-1**). Each rectangular sector will run perpendicular to the leading edge of the current quarantine area. Plan to survey as many sectors as resources will allow.

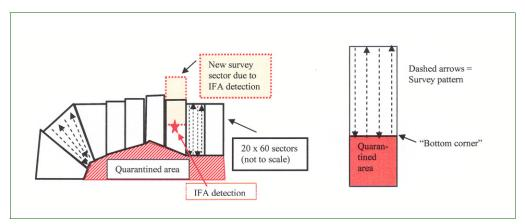


FIGURE 2-1: Survey Pattern for Large Block Design

#### **Survey Pattern**

Direct the survey crew to begin surveying at the edge of the sector nearest the guarantined area and travel away from that area. There will be 4 passes through each 20 x 60 mile sector. Select a major road that travels approximately perpendicular (at a 90° angle) to the leading edge of the quarantined area. This road should be approximately 2.5 miles from a "bottom corner" (see diagram above) of your survey sector closest to the edge of the quarantined area. Travel away from the quarantined area surveying for IFA (described in **Survey Technique**). If you find IFA, extend the sector for an additional 60 miles past the point of IFA detection. If you find no IFA along the first 60 miles, move over approximately 5 miles and choose another road, parallel to your first road, and travel back to the leading edge of the quarantined area, surveying for IFA as you go. When you reach the edge of the quarantine area, move over 5 more miles and choose another road parallel to the previous 2 roads traveled. If possible, survey 60 miles past the IFA detection furthest from the quarantined area. If your survey sectors are not rectangular due to the shape of the quarantine area, still make 4 passes through your sector (see Figure 2-1) to the best of your ability.

#### Survey Technique

An infestation can be one active reproducing IFA colony – evidence of a reproducing queen includes presence of immature life stages in the colony. While driving, carefully examine both road shoulders for mounds. If weather has been very hot or dry prior to survey, or if grass is tall, mounds may not be visible from a vehicle. Make stops at 10 mile intervals and walk one quarter-mile along each side of the road to visually survey for mounds. Select pastures, orchards, open lands, or other suitable habitat for these stops (along stream banks and ponds or wherever water has been standing). Also, survey any locations within the sector considered highly suspect because of receipt of regulated articles (see list in **Small Block Design** for both rural and urban areas).

Mark the roads on your survey map that you have surveyed and note locations where any IFA mounds are detected. Also note how many active mounds are within each location. This can be done in note form, marking on a survey map, or with a GPS unit.

#### **Small Block Design**

In infested states that have been surveyed during the four previous years, use the small block design survey. The small block design will speed up the survey while determining the outer limits of the infestation.

Prepare survey maps reflecting 6 x 18 mile sectors along the leading edge of the IFA quarantined area (see **Figure 2-2**). Each rectangular sector will run perpendicular to the leading edge of the current quarantine area. Plan to survey half of the area each fiscal year. Survey both rural and urban/suburban areas.

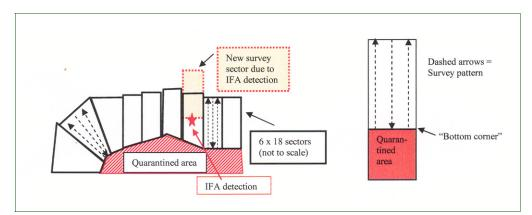


FIGURE 2-2: Survey Pattern for Small Block Design

#### **Rural Areas**

#### **Survey Pattern**

Direct the survey crew to begin surveying at the edge of the sector nearest the guarantined area and travel away from that area. There will be 3 passes through each 6 x 18 mile sector. Select a major road that travels approximately perpendicular (at a 90° angle) to the leading edge of the quarantined area. This road should be approximately one mile from a "bottom corner" (see Figure 2-2) of your survey sector closest to the edge of the quarantined area. Travel away from the quarantined area surveying for IFA (described in **Survey Technique**). If you find IFA, extend the sector for an additional 18 miles past the point of IFA detection. If you find no IFA along the first 18 miles, move over approximately 2 miles and choose another road, parallel to your first road, and travel back to the leading edge of the quarantined area, surveying for IFA as you go. When you reach the edge of the quarantine area, move over 2 more miles and choose another road parallel to the previous 2 roads traveled. If possible, always survey 18 miles past the IFA detection furthest from the quarantined area. If your survey sectors are not rectangular due to the shape of the quarantine area, still make 3 passes through your sector (see **Figure 2-2**) to the best of your ability.

#### Survey Technique

An infestation can be one active reproducing IFA colony – evidence of a reproducing queen includes presence of immature life stages in the colony. While driving, carefully examine both road shoulders for mounds. If weather has been very hot or dry prior to survey, or if grass is tall, mounds may not be visible from a vehicle. Make stops at 3 mile intervals and walk one quarter-mile along each side of the road to visually survey for mounds. Otherwise, make survey stops along the way at any location that has received regulated articles or is likely to receive such articles. Examples of regulated articles include the following items:

- Nursery stock
- Hav
- ♦ Sod
- ♦ Soil moving equipment

These locations often receive regulated articles:

- Nurseries and retail stores
- ◆ Truck and railroad shipping yards
- ♦ Golf courses
- ◆ Commercial cattle feeding operations
- ♦ Horse farms

At these sites, walk about one half-mile along on both sides of the road or through the location if permission has been granted by the owner.

Mark the roads on your survey map that you have surveyed and note locations where any IFA mounds are detected. Also note how many active mounds are within each location. This can be done in note form, marking on a survey map, or with a GPS unit.

## Urban and Suburban Areas

Plan to survey the following areas:

- ◆ Streets that transect urban and suburban areas at 2-mile intervals
- ♦ Railroad rights of way
- ◆ Natural gas and high voltage powerline rights of way
- ♦ Open areas along streams
- ◆ City parks and public recreation areas
- ◆ Locations receiving or likely to receive regulated articles, such as new malls/shopping centers, apartment complexes, landscaped office buildings, etc. Pay close attention to areas next to curbs and buildings, around water sources, sides of ridges, etc.

Surveys will be conducted by state cooperators as outlined in agreements with PPQ regional offices.

#### **Delimiting Survey**

#### **Purpose**

Delimiting surveys using bait/attractant traps can be used in small area control programs and eradication programs. While the Federal IFA Quarantine Program does not require control or eradication programs, suggestions for delimiting survey are provided here for information. Some states such as California have detailed, delimiting survey protocols developed for nurseries and residential areas.

http://www.cdfa.ca.gov/phpps/pdep/rifa/

#### **Supplies**

You will need these materials for the delimiting survey:

- Map of block or site to be surveyed (digital, actual, or handdrawn with landmarks) - mark and number trap locations on grid pattern as specified below
- ◆ 50 mm polystyrene plastic dishes with a tight fitting lid (such as Gelman® dishes) to secure ants without use of an additional enclosure. Mark tops and bottoms of dishes with trap location number.
- ♦ Bait The following baits are examples of IFA attractants:
  - Olive oil
  - Peanut oil
  - Corn oil

Soak an index card, filter paper, or cotton cosmetic pad (discount store) cut to fit the dish with enough oil to saturate the substrate, but not run off. You can do this before going to the site, but do not allow the material to sit in a hot car for any extended period of time.

- Corn chips
- Canned meat
- Pecan cookie pieces

Cut or break solid attractants to fit in dish. Use about 1 g. of chosen material.

- Flags use to mark trap locations or corners of blocks as necessary
- Latex gloves

#### **Procedure**

The trapping grid can be larger or smaller depending on your need and estimated age of the ant population being surveyed. Very small, new colonies (those usually too small to detect visually) will only forage within a few feet of their nest, while older, larger colonies (more than a year old) can forage more than 39 feet from their nest and cover a territory of 537 to 968 square feet (50-90 square meters).

Plan to place bait traps in a grid pattern over your survey area; prepare the map as above.

- ◆ Large Areas > 10 acres (with some visible mounds): Place a trap every 200 ft (about 4 traps per acre).
- ◆ Small Areas < 10 acres (with no to few visible mounds): Place a trap every 50 ft (about 25 traps per acre).

Place traps with numbers corresponding to your prepared map. Leave the traps in place for approximately 1 hour.

Place traps when air temperatures are above 65°C and below 90°C.

Collect the traps by simply putting top on dish and closing firmly.

Collect all traps and flags from an area when completed (leave corner block flags if necessary).

Back at the office/lab, freeze ants or place each sample in alcohol (labelled properly) until identification can be made.

#### **Taxonomy**

There are several keys available for use to identify *Solenopsis* species of ants:

- 1. Hung, A.C.F., M.R. Barlin and S.B. Vinson. 1977. Identification, distribution, and biology of fire ants in Texas. Texas Agric. Exp. Stat. B-1185, October 1977. 24 pp.
- **2.** Trager, J.C. 1991. A revision of the fire ants, *Solenopsis geminata* group (Hymenoptera: Myrmicinae). J. New York Entomol. Soc. 99: 141-198.
- 3. Wojcik, D.P., W.F. Buren, E.E. Grissell, and T. Carysle. 1976. The fire ants (*Solenopsis*) of Florida. Fla. Dept. Agr. & Consumer Serv., Div. Plant Ind. Entomology Circular No. 173., November 1976. 4 pp.

You can also contact your state agricultural university for questions regarding identification.

#### **Reporting of Survey Finding**

The State Plant Regulatory Officer (SPRO) will do the following:

- Provide quarterly and annual (fiscal year) IFA reports to the State Plant Health Director (SPHD). See Appendix C for an example of a quarterly report form.
- **2.** Submit survey data for entry into NAPIS by the State Survey Coordinator.
- 3. Submit changes in the IFA quarantine area based on survey results as needed. Submit these requests with an original signature on official letterhead with attached descriptions and maps through the PPQ SPHD and Regional Program Manager (RPM) to the National Program Manager by September 30.

The State Plant Health Director will do the following:

- 1. Review cooperative agreement work plans and reports. Timely reports are required to approve federal reimbursement for work performed.
- 2. Provide the RPM with quarterly and annual (fiscal year) reports covering regulatory, survey, and control activities.



# Regulatory

#### **Procedures**

#### **Contents**

Identifying Regulated Articles page 3-1 Certifying Regulated Articles page 3-2 Holding Shipments page 3-4 Returning Infested Articles to their Origin page 3-5 Removing and Destroying Infested Shipments page 3-6 Treating Infested Shipments or Noncertified Regulated Articles page 3-7 Allowing Movement of Shipments Suspected to be Infested with IFA page 3-8 Filling Out Forms page 3-9 Emergency Action Notification (PPQ Form 523) page 3-9 Limited Permit (PPQ Form 530) page 3-11 Report of Violation (PPQ Form 518) page 3-12 Issuing Compliance Agreements page 3-15 Inspecting for IFA at Nurseries under Compliance page 3-16 Introduction page 3-16 Procedure page 3-16 What to Do if a Shipment Is Returned Because of IFA Interception page 3-18 Shipping Areas and Transportation Vehicles page 3-18 Collecting Soil/Media Samples page 3-19

#### **Identifying Regulated Articles**

The following regulated articles require a certificate for interstate movement out of a regulated area:

- ◆ IFA queens and reproducing colonies of IFA
- ◆ Soil, separately or with other things, except soil samples shipped to approved laboratories. Potting soil is exempt, if commercially prepared, packaged, and shipped in original containers.
- Plants with roots with soil attached, except houseplants maintained indoors and not for sale
- Grass sod
- ♦ Baled hay and straw, unless the bales have been stored in direct contact with the soil
- Used soil moving equipment, unless cleaned of all noncompacted soil
- ◆ Any other products, articles, or means of conveyance when it is determined by an inspector that they present a risk of spread of IFA due to its proximity to an infestation of IFA

#### **Certifying Regulated Articles**

You can issue a certificate for the interstate movement of a regulated article (7CFR 301.81-5) if the article meets any one of these conditions:

- ♦ Has been found, upon examination, to be free of infestation; or
- ◆ Has been treated in accordance with procedures in the Domestic Treatments section of the Treatment Manual to destroy infestation; or
- ◆ Has been grown, produced, manufactured, or handled in such a manner that would prevent infestation or destroy all life stages of the imported fire ant

The certificate should be on the shipping documents, but can also be attached to the regulated article or the outside of the container encasing it. Both the origin and destination establishments should retain the documents showing certification for three years. PPQ has authorized the use of several types of certificates to meet the needs of various shipping situations:

#### **Rubber Stamps**

Rubber stamps can be issued to establishments that ship regulated articles frequently and in volume. The certification is stamped on the shipping documents. The only stamps allowed will be those stamps with a state abbreviation and a sequential number (for example, GA 001, GA 002, etc.) in the federal shield (see **Figure C-33**). Stamps previously issued with a Southeastern Region number and a Hyattsville, Maryland address are obsolete and the shipment should be considered uncertified. Please contact your PPQ regional representative with any questions regarding rubber stamp validity. Insure stamps are in good condition each year, and replace as necessary (collect and destroy old worn out stamps). Keep accurate records of stamp/certificate number disbursement.

#### **Printed Certificates**

These are certificates printed on cartons or mailing labels. Keep accurate records of stamp/certificate number disbursement.

In both of the above cases the establishment must be under compliance agreement, and the State cooperator or PPQ Officer must inspect the establishment periodically to ensure that requirements for treatments, other safeguards, and use of the certificate are being met. PPQ regional offices authorize the use of certificates.

#### PPQ Form 540

At certain locations you may use the master certificate PPQ Form 540 (see **Figure C-28**). In these situations when remedial actions are required, monitor each treatment and issue a PPQ Form 540 when all requirements are met. Information on preparation appears in APHIS manual part 390.210/540. Your writing must be legible and accurate. If you make mistakes in entering quantities or dates, void the certificate and make out another. Certificates are numbered. If you void one, leave it intact in the certificate booklet. You may cross out minor errors, but be sure to initial the change. Press down firmly so that all information appears on all copies. Fill in all blocks. If the block does not apply, enter "N/A."

#### **Preparation**

- ♦ Block 1: Self-explanatory.
- ◆ Block 2: **Important!** Be sure to allow sufficient, but not extensive time for the shipment to reach its destination. An intercepting officer should note the void date and if there is a question, contact the issuing office.
- ♦ Block 3: Person or business selling.
- ◆ Block 4: Location where sold. Use physical address only. No P.O. Box numbers.
- ◆ Block 5: Person or business buying. Use physical address only. The intercepting office may be unaware of the location of the business should a follow-up inspection be necessary. Also, the mailing address may not be the same as the physical location to which the articles will be shipped. No P.O. Box numbers.
- ♦ Blocks 6 & 7: Identity of means of transporting articles.
- ◆ Block 8: Provide adequate description for intercepting inspector to identify the article at delivery point.
- ♦ Block 9: Issuing inspector's signature.

#### **Distribution**

- Original: Accompanies the shipment and is attached to the shipping documents that the consignee receives.
- ◆ First carbon: Forwarded, at the discretion of the issuing inspector, to destination plant regulatory officials to alert them of the shipment.
- ◆ Second carbon: Kept by the issuing officer.

#### **Holding Shipments**

When you detect ants and send the interception for identification, the shipment must remain within the inspection area or designated holding area until results are known. Authorized officials may use an Emergency Action Notification (EAN), PPQ Form 523, to quarantine the shipment. The owner has the option of applying an approved treatment prior to final identification to expedite movement. If movement is necessary before final determination, control the movement according to procedures for allowing movement of IFA interceptions outlined on page 3-8. Use the following decision tables to determine the movement status of articles at transit inspection locations.

**TABLE 3-1: Determining Movement Status of Articles at Transit Inspection Locations** 

If the article is:	Then:
Nonregulated for IFA	GO to Table 3-2
Regulated for IFA	GO to Table 3-3

**TABLE 3-2: Determining Movement Status of IFA Nonregulated Articles** 

If the article is:	And is:	Then:
Free of IFA		Allow movement
Not free of IFA	Infested <sup>1</sup> with IFA (presence of queen or reproducing colony)	Choose one of these options:  1. Return the article to its origin. Follow instructions on page 3-5.  2. Remove and destroy the article. Follow instructions on page 3-6.  3. Treat the article. Follow instructions on page 3-7.
Not infested with IFA (presence of worker ants only)	Choose one of these options:  1. Allow movement.  2. Allow movement to destination for inspection. Follow instructions on page 3-8.	

An article or means of conveyance is considered infested if an IFA queen or a reproducing colony of IFA is present. A reproducing colony is a combination of one or more IFA workers with one or more of the following immature IFA ant forms: (1) eggs, (2) larvae, or (3) pupae. However, grass sod and plants with roots and with soil attached are considered infested if any life form of IFA is present, because the soil associated with these articles provides an ideal substrate for colonization.

If the article is: And is: Then: Free of IFA Accompanied by a Allow movement certificate Not accompanied by a Choose one of these options: certificate 1. Return the article to its origin. Follow instructions on page 3-5. 2. Remove and destroy the article. Follow instructions on page 3-6. 3. Treat the article. Follow instructions on page 3-7. Not free of IFA 1. Hold the article and check if origin nursery is under compliance agreement. 2. Take soil sample if applicable. 3. Choose one of these options: a. Return the article to its origin. Follow instructions on page 3-5. b. Remove and destroy the article. Follow instructions on page 3-6. c. Treat the article. Follow instructions on page 3-7.

**TABLE 3-3: Determining Movement Status of IFA Regulated Articles** 

#### **Returning Infested Articles to their Origin**

**Step 1—Issue an Emergency Action Notification (EAN).** Follow the directions on page 3-9 and see Figure C-26.

#### Step 2—Safeguard the shipment.

Inform the carrier of actions necessary to minimize risk of spread of IFA on the shipment's return trip to its origin. List these actions on the EAN. Secure the truck with a quarantine tag (PPQ Form 244; see **Figure C-1**) and a USDA or state agricultural seal and inform the carrier that the seal can be broken only by a responsible official or designee at the shipment's origin.

#### **Step 3—Issue a Limited Permit (PPQ Form 530).**

Follow the directions on page 3-11 and see Figure C-27.

#### Step 4—Notify the state of origin.

Notify by telephone that you found a shipment in violation. Provide the expected date of arrival and contents of the shipment. For a list of state contacts and phone numbers, see **Appendix B**. Mail the appropriate copies of the Limited Permit and the EAN to the state contact.

#### Step 5—Document the violation.

Follow the directions on page 3-12.

#### **Removing and Destroying Infested Shipments**

Methods of disposal include heat, freezing, or chemical treatment. Occasionally the foreman of an express or freight agency or the driver of the truck may prefer to remove, treat if necessary, and destroy the prohibited material rather than return it to origin. **Discourage this action** unless the transporting agency is also the owner of the articles.

#### Step 1—Issue an Emergency Action Notification (EAN).

Follow the directions on page 3-9 and see Figure C-26.

#### Step 2—Safeguard the shipment.

Inform the carrier of actions necessary to minimize the risk of spread of IFA on the shipment's return trip to its origin, including routing the return trip directly through the infested area if possible. List these actions on the EAN. Monitor removal and disposal of the material. If the disposal site is at a distant location, secure the truck with a quarantine tag (PPQ Form 244) and a USDA or a state agricultural seal and inform the carrier that the seal can be broken only by a responsible official or designee at the shipment's origin.

#### **Step 3—Issue a Limited Permit (PPQ Form 530).**

If an inspector must meet the shipment at a distant disposal site, issue a Limited Permit. Follow the directions on **page 3-11** and see **Figure C-27**.

#### **Step 4—Notify officials/inspector located in the area of disposal.**

Notify by telephone that you found a shipment in violation. Provide the expected date of arrival and contents of the shipment. Disposal in another state must be cleared with the State plant regulatory official of that State prior to movement. For a list of state contacts and phone numbers, see **Appendix B**. Mail the appropriate copies of the Limited Permit and the EAN to the state contact if another state is involved, or to the inspector responsible for monitoring at the disposal site.

#### Step 5—Document the violation.

Follow the directions on page 3-12.

#### **Treating Infested Shipments or Noncertified Regulated Articles**

Methods of treatment include heat, freezing, or chemical treatment. Approved treatments are published in the Domestic Treatments section of the Treatment Manual. The foreman of an express or freight agency or the driver of the truck may prefer to treat the prohibited material. Encourage notification of the owner before treatment to determine if the shipment would still be accepted after treatment.

# **Step 1—Issue an Emergency Action Notification (EAN).** Follow the directions on page 3-9 and see Figure C-26.

#### Step 2—Safeguard the shipment.

Inform the carrier of actions necessary to minimize the risk of spreading IFA during transport to the treatment site. List these actions on the EAN.

#### **Step 3—Monitor the treatment.**

Refer to the Domestic Treatments section of the Treatment Manual for approved treatments. Make sure that fumigations and other treatments are carried out according to the specific schedules. If the treatment site is at a distant location, secure the truck with a quarantine tag (PPQ Form 244; see **Figure C-1**) and a USDA or a state agricultural seal and inform the carrier that the seal can be broken only by a responsible official or designee at the treatment site.

#### Step 4—Issue a Limited Permit (PPQ Form 530).

If an inspector must meet the shipment at a distant treatment site, issue a Limited Permit (**Figure C-27**). Follow directions for use, completion, and distribution on **page 3-11** and **page 3-12**.

# Step 5—Notify officials/inspectors in the area where the treatment will take place.

Notify the appropriate official by telephone that you found a shipment in violation. Provide information such as expected date of arrival and contents of the shipment. You must clear treatment in another state with the state plant regulatory official of that state before the shipment moves. For state contacts and phone numbers, refer to **Appendix B**. Mail the appropriate copy of the limited permit and a copy of the EAN to the state contact if another state is involved, or to the inspector responsible for monitoring at the treatment site.

# **Step 6—Document the violation on Report of Violation (PPQ Form 518).**

Follow directions for use and completion on **page 3-12** and see **Figure C-2**.

#### Allowing Movement of Shipments Suspected to be Infested with IFA

If you suspect the shipment is infested with IFA, but lack definitive identification, or if reproducing colonies are not readily evident, follow these steps:

#### Step 1—Issue an Emergency Action Notification (EAN).

Follow the directions on **page 3-9** and see **Figure C-26**. List the conditions for movement and unloading of the shipment on the EAN.

#### **Step 2—Safeguard the shipment.**

Inform the carrier of actions necessary to minimize risk of spread of IFA during movement to destination. List these actions on the EAN. Secure the truck with a quarantine tag (PPQ Form 244; see **Figure C-1**) and a USDA or a state agricultural seal and inform the carrier that the seal can be broken only by a responsible official or designee at the destination site.

#### Step 3—Issue a Limited Permit (PPQ Form 530).

Follow directions for use and completion on **page 3-11** and see **Figure C-27**.

# Step 4—Notify officials/inspectors in the area where unloading will take place.

Notify the appropriate official by telephone that a shipment requires further inspection. Provide information such as expected date of arrival and contents of the shipment. If the final destination is in another state, notify the state plant regulatory official of that state before allowing the shipment to move. For state contacts and phone numbers, refer to **Appendix B**. Mail the appropriate copy of the Limited Permit and a copy of the EAN to the state contact if another state is involved, or to the inspector responsible for the inspection at the destination site.

#### **Filling Out Forms**

Use the following information on filling out PPQ Forms 523, 530, and 518 in the event that you need a federal form in place of a similar state form. The guidelines will assist you in compiling and providing all the correct information to the federal officer supplying the federal form.

#### **Emergency Action Notification (PPQ Form 523)**

Authorized officials can issue an EAN, PPQ Form 523 (**Figure C-26**), requiring treatments, safeguards, or other remedial measures for regulated articles moving interstate. Specific corrective actions to be taken by the violator are stated on the form.

Information on preparation appears in the APHIS manual part 390.210/523. **Fill in all blocks!** If the block does not apply, enter "N/A."

#### **Preparation**

- ♦ Block 1: Field station responsible for establishment or area.
- ♦ Block 2: Self-explanatory.
- ♦ Block 3: Scientific and common names.
- ♦ Block 4: If applicable, date violation was discovered.
- ◆ Block 5: If applicable, name and address of firm sending shipment. Avoid use of intermediate parties such as freight forwarders.
- ◆ Block 6: Provide description: quantity; type of container whether cartons or nursery pots; and type of article such as trees, fruits, or seedlings. If plants are involved, identify to genus.
- Block 7: Identify invoice number, brand name on cartons, or any distinguishing marks. The information in blocks 6 and 7 is very valuable to another inspector who might be assigned to monitor a remedial treatment or action.
- ◆ Block 8: Mailing address of the party who owns the premises or material. Use intermediate parties such as brokers or carriers if the owner's name is not available.
- ♦ Block 9: Location of the articles: address of premises, location on premises such as building, room, or area.
- ♦ Block 10: If known.

♦ Block 11: If applicable, trucking firm and license number, airline and flight number.

At this point the form provides the violator with several important pieces of information that you should review with him/her:

- ❖ The authority under which you are acting:
- ❖ The process by which the required action will be carried out;
- ❖ The movement of designated articles; and
- ❖ A caution concerning the use of chemicals
- ◆ Block 12: State exactly what actions the violator must take to understand how to proceed. Include safeguards pending final quarantine action (if any). Write a brief statement of the violation. You can refer to a stipulation in the compliance agreement if appropriate. This reference documents that you made the violator aware of the nature of the noncompliance so that if he/she repeats the offense later, stronger action can be taken. List options available when more than one is available. Be sure to specify all necessary safeguards such as monitoring of movement and protection from exposure.
- ◆ Block 13: Time specified is from the time the notification is issued. Specify a time for complying with each action listed in item 12. The time for complying may be immediately.
- ◆ Block 14: Self-explanatory.
- ◆ Block 15: Obtain the signature of the owner, agent, or person having immediate jurisdiction over the carrier or articles. The person signing is only acknowledging receipt of the notification. If the person refuses to sign, enter "Refuses to sign" and give a copy to the violator.
- ♦ Block 16: Describes the action taken. Be specific that the actions listed in item 12 were carried out. This final disposition is necessary. The PPQ Officer or APHIS collaborator signs and dates the PPQ copy and the copy that is in the hands of the owner/agent.

#### **Distribution**

- ◆ Part 1 (the original): Give to the owner/agent.
- ◆ Part 2: Filed at the issuing office.
- ◆ Part 3: Give to the broker if applicable.
- ◆ Part 4: Send to the State Plant Regulatory Official (SPRO) for review and further distribution to APHIS.

Take the least drastic action as provided in the Plant Protection Act of 2000. The purpose of the action is to eliminate pest risk, not to punish violators.

#### **Limited Permit (PPQ Form 530)**

Limited permits authorize the movement of regulated articles to specified destinations for processing, treatment, or utilization. As with certificates, limited permits can be stamped on regulated articles by rubber stamp or preprinted on labels and cartons when authorization is given. For most border interceptions, use the limited permit long form PPQ 530 (**Figure C-27**). Destination checks at the time of receipt are optional.

Information on preparation appears in APHIS manual part 390.210/530. Completion of the limited permit is very similar to the certificate. Writing must be legible and accurate. If you make a mistake in entering quantities or dates, void the limited permit and make out another. Limited permits are also numbered. If you void one, leave it intact in the booklet. Cross out minor errors but initial the change. Press down firmly so that all information appears on all copies. Fill in all blocks. If the block does not apply, enter "N/A."

#### **Preparation**

- ◆ Block 1: Self-explanatory.
- ◆ Block 2: **Important!** Be sure that you allow sufficient, but not extensive, time for the shipment to reach destination. An intercepting officer should note the void date and if there is a question, contact the issuing officer.
- ◆ Block 3: Person or business selling.
- ◆ Block 4: Location where sold. Use physical address only. Do **not** use P. O. Box numbers.
- ♦ Block 5: Person or business buying. Use physical address only. The intercepting office may be unaware of the location of the business should a follow-up inspection be necessary. Also, the mailing address may not be the same as the physical location to which the articles will be shipped. Do **not** use P. O. Box numbers.
- ♦ Blocks 6 and 7: Identity of means of transporting articles.
- ◆ Block 8: Provide adequate description for intercepting inspector to identify the article at the delivery point.
- ♦ Block 9: Issuing inspector's signature.
- ♦ Blocks 10 and 11: To be completed by the destination inspector and returned to the issuing inspector.

#### **Distribution**

- ◆ The original accompanies the shipment. Attach the original to the shipping documents that the consignee receives.
- ◆ Forward the first carbon on the day of issue to the responsible official at destination. The destination inspector will complete Blocks 10 and 11 of the PPQ 530 and return the form to the issuing inspector. Establish advance communication to assure that adequate utilization, processing, or treatment can be accomplished at destination.
- ◆ Keep the second carbon and match it with the first carbon upon its return from the destination inspector.

#### Report of Violation (PPQ Form 518)

Document the violation on a Report of Violation form (PPQ Form 518, **Figure C-2**). The Report of Violation records and documents violations and problems that you have during inspections at transit locations or regulated establishments. Each time you issue an EAN for a violation or for requiring corrective actions, you should also complete a Report of Violation. Documentation is very important with repeat offenders. When penalties are sought, the quality of the documentation will determine whether Investigative and Enforcement Services (IES) will accept the case and successfully prosecute it.

Information on preparation appears in APHIS manual part 390.710. **Fill in all blocks!** If the block does not apply, enter "N/A." Unlike the EAN, you may or may not complete the Report of Violation at the site of the violation. Think ahead and gather the information you need to complete all the blanks and the statement.

#### **Preparation**

- ♦ Block 1: Enter the date you discovered the violation. If you discovered the violation after it occurred, explain in Block 15.
- ◆ Block 2: List the regulation violated, for example, 7 CFR 301.81, Imported Fire Ant.
- ◆ Block 3: Enter the city, state, and county in which you discovered the violation.
- ♦ Block 4: Enter the city, state, and county.
- ♦ Block 5: List the quantity, type of container (boxes, barrels, pots) and article moved in violation.
- ◆ Block 6: Identify invoice number, brand name on cartons, and any distinguishing marks.
- ◆ Block 7: List correctly spelled name and complete business address. Identify type of business.
- ◆ Block 8: If compliance agreement (CA), enter type of CA, date signed, and last review date.
- Block 9: Self-explanatory.

- ♦ Block 10: If applicable, list correctly spelled name and complete address.
- ♦ Block 11: Self-explanatory.
- ♦ Block 12: If applicable, self-explanatory.
- ◆ Block 13: List correctly spelled name and complete address of person who receives the shipment.
- ♦ Block 14: Enter what actions you took to eliminate the pest risk, such as safeguarding or confiscation.
- ◆ Block 15: Provide a brief history including previous warnings, violator's attitude. Be objective and provide your recommendation.
- ◆ Block 16: Ask the violator to provide an explanation of the incident. Also obtain statements from the carrier and agent when possible. Identify the person making the statement by name and title.
- ♦ Block 17: Your statement in this block is very critical. The statement provides all the facts and describes the violation. Write your statement so that an uninvolved reader can tell what has occurred from reading the information in the statement. Your statement may be used by lawyers to present their case. Identify who, what, where, when, and why you were there. The statement tells a story.
  - ❖ Who? (Give name and title or position.)
  - ♦ What? (Describe how the article in PPQ Form 518, Block 5 violates the regulation listed in Block 2.)
  - Where? (Self-explanatory)
  - When? (Self-explanatory)
  - ❖ Why were you there? (Did you receive a hot tip? A request? Or a routine compliance check?) Start at the beginning. Give the complete story.

These are the necessary questions to answer. The remaining information helps your supervisor or the lawyers.

- ❖ Determine the violator's awareness and explanation.
- ❖ Document making the violator aware. Provide information on the quarantine or explain the violation.
- ❖ Document issuance of a PPQ Form 523.
- ❖ Include disposition of the pest risk and final action if available.
- ❖ Document any other parties involved in the violation and whether any follow-up is necessary. Sign, enter your title, and date.
- ♦ Blocks 18, 19, and 20: Self-explanatory.
- ♦ Block 21: The PPQ State Plant Health Director lists the following:
  - ❖ Any previous warning letters and dates sent
  - ❖ The date and amounts of any previous civil penalties
  - ❖ Recommendation for warning letter, civil penalty, or criminal penalty
- ♦ Blocks 22, 23, and 24: PPQ State Plant Health Director completes.

Collect evidence to corroborate the violation such as bills of lading, invoices, packing lists, manifests, and permits.

#### **Distribution**

Attach the statement and any additional supporting documentation to the PPQ Form 518 and pass the entire package to your supervisor/ State Plant Health Director for completion of Blocks 21 through 24.

The State Plant Health Director should then forward the package to APHIS Investigative and Enforcement Services for investigation and/or civil penalties. The address to send PPQ Form 518 and supporting documentation is listed below:

USDA-APHIS-IES Unit 85 4700 River Road Riverdale, MD 20737

## **Issuing Compliance Agreements**

#### **Entering Into a Compliance Agreement**

Persons who grow, handle, or move regulated articles interstate may enter into a compliance agreement (PPQ Form 519) if they can meet the following conditions:

- ◆ They must review with an inspector each stipulation of the compliance agreement
- ◆ They must have facilities and equipment to carry out disinfestation procedures or application of chemical materials in accordance with the Domestic Treatments section of the Treatment Manual
- ◆ They must meet applicable state training and certification standards as authorized by the Federal Insecticide, Fungicide, and Rodenticide Act (FIFRA)

#### **Cancelling a Compliance Agreement**

An inspector may cancel any compliance agreement orally or in writing whenever the inspector determines that the person who has entered into the agreement has not complied with the conditions of the agreement (see regulations for details: 7 CFR 301.81-7).

#### **Reviewing a Compliance Agreement**

Inspectors should review compliance agreements on a yearly basis, and update, modify, or remove as needed. A new compliance agreement must be signed every year; compliance agreements are valid for only one year from the date of signing. Printed certificates or stamps (see "Certifying Regulated Articles" on page 3-2) may be issued to persons under compliance agreements. Insure stamps are in good condition each year, and replace as necessary (collect and destroy old worn out stamps). Keep accurate records of stamp/certificate number disbursement.

#### **Examples of Compliance Agreements**

For examples of compliance agreements, see **Appendix C**. These examples were compiled from examples submitted by several states. We are grateful for their submittals.

## **Inspecting for IFA at Nurseries under Compliance**

#### Introduction

This section includes the following information:

- ◆ Directions on inspecting for IFA at two types of nurseries
- ◆ Action to take if a shipment is returned because of an IFA interception

The following information was prepared and graciously submitted by the Florida Department of Agriculture and Consumer Services, Dept. of Plant Industry. Specific IFA regulatory information including the approved chemical list is available online at the following website:

http://www.ceris.purdue.edu/napis/pests/ifa/freg/cfrifa.html

The procedures described below are valid as of January 6, 2003, and are specific to the State of Florida. Modifications will need to be made for use in other states.

#### **Procedure**

At your office separate paperwork for IFA compliant nurseries into two stacks; one for IFA-Free, and the other for IFA-Dip & Drench. IFA-Free nurseries need to be inspected twice yearly, at least one being during the main shipping season.

## IFA-Free Nursery Inspections

Take the following steps to inspect an IFA-Free nursery:

#### Step 1—Identify yourself.

When you arrive at the nursery, identify yourself with the owner or manager before conducting the IFA inspection. **Do not inspect a nursery until you contact someone from the nursery!** 

#### Step 2—Inspect the perimeter and shipping area.

Start your inspection of the perimeter, looking for debris and weedy areas where IFA can hide and have nests. Also check the shipping area and its surroundings (mapping the nursery will make it easier for you).

#### **Step 3—Inspect potted material.**

After the perimeter, start with the nursery's potted material. Check rows for any soil mounds from the bottom of the drainage holes or ant mounds on top of the pots. If you suspect ants, kick the pots to elicit a response from the ants, and they will attack.



Be careful where you stand/touch!

Taking an ant sample for ID is helpful. If you see different stages of ant development, collect some of each. Put them in a vial of alcohol.

#### **Step 4—Contact the owner.**

If you find IFA, contact the owner or manager and point out the problem(s) and tell them that you will return after they have cleaned up the problem. Notify the nurseryman that the nursery's shipping privileges can be suspended because of IFA on the property. The inspection is not complete until you find no more ants.

#### **Step 5—Make a stamp imprint.**

Make an imprint of their current IFA stamp and be sure to pick up any old IFA stamps.

#### **Step 6—Collect soil samples.**

After your inspection, take soil samples from the soil bin, and separate soil bin samples from saleable plant samples.

#### Step 7—Get copies of soil receipts.

Procure copies of the last 3 soil receipts, which show the incorporation of Talstar or other approved chemical in the soil.

#### Step 8—Fill out the SIR.

Fill out the Special Inspection Report (SIR) and have the nurseryman sign it. Give the nurseryman a copy of the SIR for his records.

#### **Step 9—Label soil samples.**

When you return to the office, make out specimen slips for the soil samples, and place a prenumbered IFA sticker on each bag and a copy of the prenumbered IFA sticker on the specimen slip (prenumbered IFA stickers are available through your regional office). Regional Administrators should contact Dan Hudson for additional stickers.

# IFA-Dip & Drench Nursery Inspections

When you arrive at the nursery, identify yourself with the owner or manager before conducting the IFA inspection. **Do not inspect a nursery until you contact someone from the nursery!** 

Photocopy the specimen slip when finished for your records.

IFA certification for dip and drench nurseries is based on the proper treatment of nursery stock prior to shipping out of the IFA quarantine area. Take the following steps to insure that proper treatments are being conducted:

#### **Step 1—Check for a catchment facility.**

Verify the presence of a catchment facility (temporary or permanent) adequate to prevent contamination of ground and surface water in loading areas where liquid drenches and immersions are applied.

#### **Step 2—Check spray records.**

Check the nursery's spray records to see what approved chemicals, date and rate of application were used on each shipment. The nursery is required by law to maintain a spray record for your inspection. Every effort should be made to witness some of the treatments to insure that they are being conducted in accordance with the approved rates. Please refer to the current IFA manual for appropriate chemical treatments. Report any violations to your supervisor.

#### Step 3—Fill out the SIR.

After the inspection is completed, fill out a SIR and have the nurseryman sign and give him/her a copy for his records.

#### What to Do if a Shipment Is Returned Because of IFA Interception

If a shipment is returned because of IFA, be present at the nursery (if possible) when the truck arrives. The truck should have a seal that will need to be broken to unload the plants. Have the plants pulled from the truck, and inspect pots (removing pots to look for nests) etc. Keep these plants segregated until the inspection is complete. If IFA are noticed, take separate samples of ants and soil to send to the lab. Make photocopies of soil receipts if the nursery is on an IFA free compliance. If the nursery drenches the product before shipping, get a copy of their treatment records. Document all work and if necessary, contact a USDA investigator to be present.

Nurseries who are on an IFA free compliance, and have had an IFA interception, will need to be inspected and re-sampled. This includes all saleable plants and the soil bin. Also needed are copies of the nurseries' soil receipts showing the addition of Talstar or other approved chemical. The nursery will not be reinstated until all tests for Talstar or other approved chemical have come back with the appropriate amount of approved chemical incorporated, and Request for Reinstatement letter has been written and approval has been received.

Nurseries who drench the product before shipping will have to submit a letter stating how the IFA infested the shipment and what steps are being taken to correct this from happening again. The suspended nursery will not be able to ship until a Request of Reinstatement has been written, and approval has been received.

#### **Shipping Areas and Transportation Vehicles**

Please remember to inspect the shipping areas to insure that no IFA are present in these areas. Also remind nurserymen of the importance of inspecting the transportation vehicle (tractor-trailer) for IFA prior to loading any nursery stock.

## **Collecting Soil/Media Samples**

#### Compliance

Collect a minimum of 2 cups of potting media from five different locations (containers) around the collection site. In this case more is better, and 4–5 cups would be optimum. If 2 cups is not possible, collect as much as possible. A collection site may be a media pile, a block of nursery stock originally treated on the same date, etc. If media from containerized nursery stock is to be collected, samples may be obtained by soil corer, by spade, or by removing the plant from the container and breaking off some media from the "root ball". Place the five subsamples from the collection site together in a heavy duty plastic or foil bag. Double-bagging may be necessary to ensure against breakage during shipment. Freeze samples if they are not to be shipped or submitted to a lab promptly. Shape or flatten the samples to avoid boxing weird-shaped rocks. A Bulk Density Determination Form<sup>1</sup> should accompany all samples sent to USDA, APHIS, PPQ, CPHST, ANPCL (Analytical and Natural Products Chemistry Lab aka NMRAL) for analysis. Submit samples to the USDA lab or to state or private labs for chemical analysis.

USDA, APHIS, PPQ, CPHST, ANPCL 3505 25th Ave., Bldg. 4 Gulfport, MS 39501

For examples of forms, refer to **Appendix C**.

#### **Violations**

Collect and submit media samples for possible violation as above. Contact your PPQ State Plant Health Director for other necessary documentation pertaining to a potential violation (investigation forms, etc.).

<sup>1</sup> See Program Aid No. 1736 at this website: http://www.aphis.usda.gov/oa/pubs/ifapub.pdf.



## **Appendix A**

## Summary of Requirements for Moving Imported Fire Ant Regulated Articles

## **Movement of IFA Regulated Articles**

This decision table assumes the following:

- You are in an IFA quarantine area
- ◆ You have access to Program Aid No. 1736, Imported Fire Ant 2003: Quarantine Treatments for Nursery Stock and Other Regulated Articles
- ◆ You have access to the IFA quarantine

The legal authority for statements made in this decision table is Title 7 Code of Federal Regulations, Subpart – Imported Fire Ant Part 301.81. In the decision table, this is referred to as 7 CFR 301.81. Please refer to these regulations for more detailed information, as this table is, by necessity, abbreviated.

The decision table is for use by anyone moving, shipping, or causing shipment of plants or sod with roots and soil attached (bare-rooted plants are not regulated) into or through an IFA nonquarantined area. Refer to 7CFR 301.81-2(d) and Program Aid 1736, page 2. See the list of quarantined areas under 7CFR 301.81-3(e).



If you produce more than one type of regulated plant product with soil and roots attached, use each applicable part of the decision table for treatment requirements specific to that product.

**TABLE A-1: Summary of Requirements for Moving IFA Regulated Articles** 

If you are a:	Then:
Greenhouse producer	Have your greenhouse examined by an inspector according to Program Aid 1736, page 4 (see your local state inspector or list of USDA PPQ officials on page 19 of Program Aid 1736) to determine if plants you grow are regulated.
Landscaper, garden center, or other business involved in moving plants you did not produce	You are regulated by the quarantine because by ordering plants you are causing movement of a regulated article (7CFR 301.81-1), but the nursery has the responsibility to treat. By asking for and receiving IFA quarantine certification, you insure that the plants are moved legally.
Sod producer	Treatment is required. <sup>1</sup> See treatment procedures in Program Aid 1736, pages 14-15 (Grass Sod).
Nursery producer growing balled and	Treatment is required. <sup>1</sup> Choose one of the following treatment procedures in Program Aid 1736:
burlapped (B&B) nursery stock	<ol> <li>Pages 4-5, Method A</li> <li>Pages 5-7, Method B (chlorpyrifos only)</li> <li>Pages 9-10, Method E</li> </ol>
Nursery producer growing plants in 3-4	Treatment is required. <sup>1</sup> Choose one of the following treatment procedures in Program Aid 1736:
quart containers	<ol> <li>Pages 5-7, Method B (bifenthrin)</li> <li>Pages 7-8, Method C</li> <li>Pages 8-9, Method D</li> <li>Pages 11-14, Method F</li> </ol>
	For the above treatments you must have bulk density of the potting media (see pages 17-18 for how to obtain bulk density). You can use the following treatments without having bulk density:
	<ol> <li>Pages 4-5, Method A</li> <li>Pages 5-7, Method B (chlorpyrifos or diazinon)</li> </ol>
Nursery producer growing plants in	Treatment is required. <sup>1</sup> Choose one of the following treatment procedures in Program Aid 1736:
containers other than 3-4 quarts	<ol> <li>Pages 5-7, Method B (bifenthrin)</li> <li>Pages 8-9, Method D</li> <li>Pages 11-14, Method F</li> </ol>
	For the above treatments you must have bulk density of the potting media (see pages 17-18 for how to obtain bulk density). You can use the following treatments without having bulk density:
	<ol> <li>Pages 4-5, Method A</li> <li>Pages 5-7, Method B (chlorpyrifos or diazinon)</li> </ol>

<sup>1</sup> Each treated shipment must be certified! See additional information on the following page.



For further guidance regarding treatments, refer to the information on the following page.

- ◆ To move regulated plants using the treatments listed in the decision table, you must get each shipment certified (see 7CFR 301.81-4, 5, and 6). Contact your state inspector or one of the USDA PPQ officials listed on page 19 of Program Aid 1736.
- ♦ When using these treatments you must determine the insecticidal treatment that you will use, the dosage, the exposure period for that treatment, and the certification period for that treatment. You must use a pesticide that is registered and labeled for IFA regulatory or quarantine use. For example: See pages 4 & 5 of Program Aid 1736 for Method A, Immersion. Notice on page 5 that the pesticide is emulsifiable chlorpyrifos. The dosage from page 5 is 4 fl (fluid) oz (ounces) of a 4 EC formulation needed to prepare 100 gallons of treating solution (smaller amounts of the solution can be mixed as long as the concentration stays the same, for example, 50 gallons of solution would require only 2 oz of Dursban 4 EC). The exposure period is immediately after treatment; the certification period is 30 days.
- ♦ In Program Aid 1736¹, methods B and C do not specifically list exposure periods, but the exposure should be considered to be immediately after the pesticide application is fully completed. Other treatments in Program Aid 1736 have different certification periods depending on pesticide concentration. You must follow the directions in the Program Aid to properly treat your plants. Please note that, according to Program Aid 1736, page 5, some of the treatments may be phytotoxic to some kinds of plants. Also, you must be aware of the treatment mitigative measures listed on page 16 of Program Aid 1736.

03/2010-02 Imported Fire Ant A-3

<sup>1</sup> Imported Fire Ant 2003: Quarantine Treatments for Nursery Stock and Other Regulated Articles



## **Appendix B**

## A List of State Contacts for the Imported Fire Ant Program

## **State Plant Regulatory Officials**

#### **Alabama**

Alabama Dept. of Agriculture and Industries Plant Industry Section P.O. Box 3336 Montgomery, AL 36109-0336 (334) 240-7239

#### **Arizona**

Arizona Dept. of Agriculture Plant Services Division 1688 W. Adams Phoenix, AZ 85007 (602) 542-0994

#### **Arkansas**

Div. of Plant Industry State Plant Board P.O. Box 1069 Little Rock, AR 72203 (501) 225-1598

#### **California**

California Dept. of Food and Agriculture Pest Exclusion 1220 N Street, Room A37D2 Sacramento, CA 95814 (916) 654-0312

#### **Florida**

Florida Dept. of Agriculture and Consumer Services Division of Plant Industry 1911 SW 34th Street Gainesville, FL 32608 (352) 372-3505, ext. 162

#### Georgia

Georgia Dept. of Agriculture Plant Protection Division 19 Martin Luther King Jr. Dr., Rm 243 Atlanta, GA 30334 (404) 651-9486

#### Kentucky

Department of Entomology S-225 Ag. Science Center North University of Kentucky Lexington, KY 40546-0091 (859) 257-5838

#### Louisiana

Louisiana Dept. of Agriculture P.O. Box 3596 Baton Rouge, LA 70821-3596 (225) 925-3770

#### **Maryland**

Plant Protection Section Maryland Department of Agriculture 50 Harry S. Truman Pkwy. Annapolis, MD 2140 (410) 841-5920

#### Mississippi

Mississippi Dept. of Agriculture and Commerce Division of Plant Industry P.O. Box 5207 Stone Boulevard Mississippi State, MS 39762 (662) 325-3390

#### **Nevada**

Division of Plant Industry Nevada Division of Agriculture 350 Capitol Hill Ave. Reno, NV 89502-2992 (775) 688-1182 Ext. 241

#### **New Mexico**

New Mexico Dept. of Agriculture Bureau of Entomology and Nursery Industries Box 30005, Dept. 3-MSC3BA Las Cruces, NM 88003 (505) 646-3207

#### **North Carolina**

North Carolina Dept. of Agriculture Plant Industry Section P.O. Box 27647 Raleigh, NC 27611 (919) 733-6930

#### **Oklahoma**

Oklahoma Dept. of Agriculture Plant Industry and Consumer Services 2800 N. Lincoln Blvd. Oklahoma City, OK 73105-4298 (405) 521-3864

#### **Puerto Rico**

Puerto Rico Dept. of Agriculture Plant Quarantine Services P.O. Box 10163 Santurce, PR 00908-0163 (787) 724-4627

#### **South Carolina**

Dept. of Plant Industry 511 Westinghouse Road Pendleton, SC 29670 (864) 646-2130

#### **Tennessee**

Tennessee Dept. of Agriculture Regulatory Services, Plant Certification Ellington Agricultural Center, 440 Hogan Road, Porter Bldg. Nashville, TN 37220 (615) 837-5338

#### **Texas**

Texas Dept. of Agriculture P.O. Box 12847 Austin, TX 78711 (512) 463-7476

#### Utah

Division of Plant Industry Utah Dept. of Agriculture & Food 350 North Redwood Road Box 146500. Salt Lake City, UT 84114-6500 (801) 538-7180

### **Virginia**

Office of Plant Pest Services Virginia Department of Agriculture & Consumer Services PO Box 1163 Richmond, VA 23218 (804) 786-3515

### **West Virginia**

Plant Industries Division West Virginia Dept. of Agriculture 1900 Kanawha Blvd. East Charleston, WV 25305-0191 (304) 558-2212

### **USDA-APHIS State Plant Health Directors**

#### **Alabama**

USDA, APHIS, PPQ 1836 Glynwood Drive Prattville, AL 36066 (334) 358-8568

#### **Arizona**

USDA, APHIS, PPQ 3658 E. Chipman Rd. Phoenix, AZ 85040 (602) 431-8930

#### **Arkansas**

USDA, APHIS, PPQ 1200 Cherry Brook Dr. Suite 100 Little Rock, AR 72211 (501) 324-5258

#### California

USDA, APHIS, PPQ 9550 Micron Ave., Suite G Sacramento, CA 95827 (916) 857-6241

#### **Florida**

USDA, APHIS, PPQ 7022 NW. 10th Place Gainesville, FL 32605 (352) 331-3990

#### Georgia

USDA, APHIS, PPQ 1498 Klondike Rd., Ste 200 Conyers, GA 30094 (770) 922-9894

#### Kentucky

USDA, APHIS, PPQ 12921 West Highway 42 Prospect, KY 40059 (502) 228-8224

#### Louisiana

USDA, APHIS, PPQ 4354 S. Sherwood Forest Drive Suite 150 Baton Rouge, LA 70816 (225) 298-5410

#### **Maryland**

USDA, APHIS, PPQ Wayne A. Cawley, Jr. Bldg., Room 350 50 Harry S Truman Parkway Annapolis, MD 21401-7080 (410) 224-3452, 3495

#### Mississippi

USDA, APHIS, PPQ P.O. Box 9655 Mississippi State, MS 39762 (662) 325-3140

#### Nevada

USDA, APHIS, PPQ 1550 S. Wells Avenue Room 204 Reno, NV 89502 (702) 784-5701, 5702

#### **New Mexico**

USDA, APHIS, PPQ 6200 Jefferson St. NE., Ste. 130 Albuquerque, NM 87109-3734 (505) 761-3189

#### **North Carolina**

USDA, APHIS, PPQ 930 Main Campus Drive, Ste. 200 Raleigh, NC 27606 (919) 855-7606

#### **Puerto Rico**

USDA, APHIS, PPQ 654 Munoz Rivera Avenue Suite 700, IBM Building San Juan, PR 00918 (787) 771-3611

#### **South Carolina**

USDA, APHIS, PPQ 9600 Two Notch Rd., Ste. 10 Columbia, SC 29229 (803) 788-0506

#### **Tennessee**

USDA, APHIS, PPQ Harvey P. Gasaway Building 322 Knapp Boulevard, Suite 101 Nashville, TN 37217 (615) 781-5477

#### **Texas**

USDA, APHIS, PPQ 903 San Jacinto Blvd., Ste. 270 Austin, TX 78701-2450 (512) 916-5241

#### Utah

USDA, APHIS, PPQ 1860 W. Alexander, Suite B West Valley, UT 84119 (801) 975-3310, 3311

#### **Virginia**

USDA, APHIS, PPQ 2702 Charles City Road Richmond, VA 23231-4536 (804) 771-2042

#### **West Virginia**

USDA, APHIS, PPQ Route 1, Box 142 Ripley, WV 25271-9724 (304) 372-8590



## Appendix C

## **Forms**

### **Contents**

```
PPQ Forms page C-1
PPQ Form 244, Quarantine Tag page C-1
PPQ Form 518, Report of Violation page C-2
PPQ Form 519, Compliance Agreement page C-3
PPQ Form 523, Emergency Action Notification page C-26
PPQ Form 530, Limited Permit page C-27
PPQ Form 540, Certificate page C-28
APHIS Forms page C-29
APHIS Form 2060, Environmental Monitoring Form page C-29
Regional Office Forms page C-31
Imported Fire Ant Quarterly Report page C-31
Other Forms page C-32
Bulk Density Determination Form page C-32
Rubber Stamp page C-33
```

## **PPQ Forms**

## PPQ Form 244, Quarantine Tag

The following is an example of a quarantine tag.



FIGURE C-1: PPQ Form 244, Quarantine Tag

## PPQ Form 518, Report of Violation

The following is an example of a report of violation.

ANIMAL AND PLANT HEATH I		SERIAL NO.				
PLAN PROTECTION AN		1. DATE VIOLATION DISCOVERED 2. VIOLATED · REG/COMPL. AGREEMENT				
REPORT OF V						
3. WHERE INTERCEPTED (City or port, and State; also co	ounty if domestic)	4. ORIGIN OF ARTICLE (Include county if	domestic)			
5. ARTICLE MOVED IN VIOLATION OF REGULATIONS		6. IDENTITY OF ARTICLE (Serial No., Wa	ybill No., description, etc.)			
<ol> <li>NAME AND BUSINESS ADDRESS OF VIOLATOR (Sh. servicing agent, broker, ship's agent, etc. Identify which</li> </ol>	ipper, caterer, cleaner, garbage handl i)	Compliance				
		agreement? Yes No  9. IF NO, VIOLATOR WAS AWARE OF RE	Permit? Yes No			
			known			
		If "Yes," how informed and when?				
		if fes, now informed and when?				
10. NAME AND BUSINESS ADDRESS OF CARRIER		11. CARRIER WAS AWARE OF REGULAT				
		Yes No Un	known			
		If "Yes," how informed and when?				
12. IDENTITY OF CARRIER		13. NAME AND BUSINESS ADDRESS OF	CONSIGNEE			
PLANE Acft. No	Flight No.	25. HAME AND BOOMESS ADDRESS OF	ooo.ditee			
SHIP Flag	Name					
Silir Hag	Ivallie					
ROAD VEHICLE License No.		ľ				
14. DISPOSITION OF PEST RISK (i.e., articles named in	ltem 5 were fumigated, destroyed, etc	)				
14. DISPOSITION OF PEST RISK (i.e., articles named in	) Item 5 were fumigated, destroyed, etc	)				
	iltem 5 were furnigated, destroyed, etc	)				
14. DISPOSITION OF PEST RISK (i.e., articles named in	iltem 5 were furnigated, destroyed, etc	)				
14. DISPOSITION OF PEST RISK (i.e., articles named in	iltem 5 were fumigated, destroyed, etc	)				
14. DISPOSITION OF PEST RISK (i.e., articles named in	) Item 5 were fumigated, destroyed, etc	)				
14. DISPOSITION OF PEST RISK (i.e., articles named in	iltem 5 were fumigated, destroyed, etc					
14. DISPOSITION OF PEST RISK (i.e., articles named in						
14. DISPOSITION OF PEST RISK (i.e., articles named in						
14. DISPOSITION OF PEST RISK (i.e., articles named in						
14. DISPOSITION OF PEST RISK (i.e., articles named in						
14. DISPOSITION OF PEST RISK (i.e., articles named in 14. DISPOSITION OF PEST RISK (i.e., articles named in 15. REMARKS (Attach additional sheet, if needed)  15. REMARKS (Attach additional sheet, if needed)  16. VIOLATOR OR CARRIER'S STATEMENT OF VIOLA  17. OFFICER'S STATEMENT: Must attach a de	TION (Attach additional sheet, if neede	ed . Identify who gave statement)				
14. DISPOSITION OF PEST RISK (i.e., articles named in 14. DISPOSITION OF PEST RISK (i.e., articles named in 15. REMARKS (Attach additional sheet, if needed)	TION (Attach additional sheet, if neede betailed, signed, and dated state on from discovery through dispo	ed . Identify who gave statement)				
14. DISPOSITION OF PEST RISK (i.e., articles named in 14. DISPOSITION OF PEST RISK (i.e., articles named in 15. REMARKS (Attach additional sheet, if needed)  15. REMARKS (Attach additional sheet, if needed)  16. VIOLATOR OR CARRIER'S STATEMENT OF VIOLA  17. OFFICER'S STATEMENT: Must attach a de Item 2. Describe fully the facts of the violation is signature of initiating officer	TION (Attach additional sheet, if needs etailed, signed, and dated state on from discovery through disp	ed. /dentify who gave statement) ement. State how the action violated the rejustion of pest risk including when, who, wh	nat, and where.			
14. DISPOSITION OF PEST RISK (i.e., articles named in 14. DISPOSITION OF PEST RISK (i.e., articles named in 15. REMARKS (Attach additional sheet, if needed)  15. REMARKS (Attach additional sheet, if needed)  16. VIOLATOR OR CARRIER'S STATEMENT OF VIOLA  17. OFFICER'S STATEMENT: Must attach a dettem 2. Describe fully the facts of the violation	TION (Attach additional sheet, if needs etailed, signed, and dated state on from discovery through disp	ed. /dentify who gave statement) ement. State how the action violated the rejustion of pest risk including when, who, wh	nat, and where.			
14. DISPOSITION OF PEST RISK (i.e., articles named in 14. DISPOSITION OF PEST RISK (i.e., articles named in 15. REMARKS (Attach additional sheet, if needed)  15. REMARKS (Attach additional sheet, if needed)  16. VIOLATOR OR CARRIER'S STATEMENT OF VIOLA  17. OFFICER'S STATEMENT: Must attach a de Item 2. Describe fully the facts of the violation is signature of initiating officer	TION (Attach additional sheet, if needs etailed, signed, and dated state on from discovery through disp	ed. /dentify who gave statement) ement. State how the action violated the rejustion of pest risk including when, who, wh	nat, and where.			
14. DISPOSITION OF PEST RISK (i.e., articles named in 14. DISPOSITION OF PEST RISK (i.e., articles named in 15. REMARKS (Attach additional sheet, if needed)  15. REMARKS (Attach additional sheet, if needed)  16. VIOLATOR OR CARRIER'S STATEMENT OF VIOLA  17. OFFICER'S STATEMENT: Must attach a delitem 2. Describe fully the facts of the violations is signature of initiating officer	TION (Attach additional sheet, if needs etailed, signed, and dated state on from discovery through disp	ed. /dentify who gave statement) ement. State how the action violated the rejustion of pest risk including when, who, wh	nat, and where.			
14. DISPOSITION OF PEST RISK (i.e., articles named in 14. DISPOSITION OF PEST RISK (i.e., articles named in 15. REMARKS (Attach additional sheet, if needed)  15. REMARKS (Attach additional sheet, if needed)  16. VIOLATOR OR CARRIER'S STATEMENT OF VIOLA  17. OFFICER'S STATEMENT: Must attach a de Item 2. Describe fully the facts of the violation in 18. SIGNATURE OF INITIATING OFFICER  21. OFFICER IN CHARGE COMMENTS (Attach additional List Previous Violations	TION (Attach additional sheet, if needs stalled, signed, and dated state on from discovery through dispo	ed. /dentify who gave statement) ement. State how the action violated the rejustion of pest risk including when, who, wh	nat, and where.			

FIGURE C-2: PPQ Form 518, Report of Violation

## **PPQ Form 519, Compliance Agreement**

The following are examples of compliance agreements used in the IFA program.

					FORM APPROVED OMB NUMBER 0579-0054
UNITED STATES DEPARTMENT ANIMAL AND PLANT HEALTH INS PLANT PROTECTION AND	PECTION SERVICE	Shifting and the burnish for this collection of information is self-meted to purpose 1.25 hours		n is estimated to average 1.25 hours per response, existing data sources, gathering and maintaining the Send comments regarding this burden estimate or	
COMPLIANCE AGREEMENT		any ones sepace or the correction of information, including suggestions for reducing the button, to 000A, ORBM, Clearance Officer, Room 404-W, Westlington, DC 20250. When replying refer to the OMB number and Form Number in your letter.			
NAME AND MAILING ADDRESS OF P	ERSON OR FIRM		2. LOCATION		
					,
REGULATED ARTICLE(S)					
Baled hay and straw					
. APPLICABLE FEDERAL QUARANTIN	E(S) OR REGULATIONS				
Imported Fire Ant Quarantine	7CFR301.81				
5. IfWe agree to the following:					
					of regulated articles, no liability shall cies, or to any of their employees in the
event of injury to the proper	erty or the regulated	article.			
<ul> <li>To handle, process, move in</li> <li>To safeguard and use all per</li> </ul>					able plant quarantines.
<ul> <li>To saleguard and use all pe</li> <li>To maintain and offer for i</li> </ul>					
					hich may be required by the officer in
the following stipulations:					
<ul> <li>For regulated articles not in However, movement of inf</li> </ul>				ments described i	in this agreement are not required.
				ce agreement and	I you leave your present employer or
company, you must notify					
Stamp/Imprint Number:		(impi	int of stamp to 1	ight)	
Attachments (check those that a	accompany this agree	ement)	:		
	ogram Aid No. 1736	,		options)	
	n, Title 7, Part 301.8	I Imp	orted Fire Ant		
List of current ava					
6. SIGNATURE	7. 10	TLE			8. DATE SIGNED
					9. AGREEMENT NO.
The affixing of the signatures belo effect until canceled, but may be r					10. DATE OF AGREEMENT
11. PPQ OFFICIAL (Name and Title)				12. ADDRESS	
II. FFQ OFFICIAL (Name and 1100)				/2555	
13. SIGNATURE					
14. STATE AGENCY OFFICIAL (Name	and Title)			15. ADDRESS	
16. SIGNATURE					

FIGURE C-3: PPQ Form 519, Compliance Agreement for Baled Hay and Straw

#### Baled Hay and Straw - Treatment Options

See USDA, APHIS Program Aid No. 1736 or Regulations (7CFR 301.81) for more details

#### **BALED HAY AND STRAW:**

Baled hay and straw stored in direct contact with the ground is ineligible for movement.

Immediately after baling, store baled hay and straw on concrete, pallets, plastic of sufficient thickness to prevent tearing, or on other suitable material approved by state or federal inspector to prevent IFA infestation.

#### **ATTACHMENT AND DISPOSITION OF CERTIFICATES/PERMITS:**

 Consignor must ensure that the certificate (stamp/imprint) authorizing interstate movement of a regulated item is, at all times during interstate movement, attached to:

the outside of the container encasing the regulated article

the article itself, if it is not in a container

the consignee's copy of the accompanying waybill: provided that the descriptions of the regulated article on the certificate or limited permit, and on the way bill, are sufficient to identify the regulated article

• Carrier must furnish the certificate or limited permit authorizing interstate movement of a regulated article to the consignee at the shipment's destination

FIGURE C-4: PPQ Form 519, Compliance Agreement for Baled Hay and Straw (Attachment)

				FORM APPROVED OMB NUMBER 0579-0054
ANIMAL AND PLANT HEALTH INSPECTION SERVICE Inch. PLANT PROTECTION AND QUARANTINE data say		Public reporting burden for this collection of information is estimated to average 1.25 hours per response, including the time for reviewing instructions, searching existing data sources, gathering and maintaining the data needed, and completing and reviewing the form. Send comments regarding this burden estimate or any other sepacts of this collection of information, including suggestions for reducing the burden, to USDA, ORM, Clearance Officer, Room 404-W, Washington, DC 20250. When replying refer to the OMB number and Form Number in your lettles.		
1. NAME AND MAILING ADDRESS OF PERSO	ON OR FIRM	2. LOCATION		
				1
3. REGULATED ARTICLE(S)				
Blueberries and other fruit and nut	nursery stock			
4. APPLICABLE FEDERAL QUARANTINE(S)	OR REGULATIONS			
Imported Fire Ant Quarantine 7CF	R301.81		,	
the following stipulations: see For regulated articles not move However, movement of infeste Compliance agreements are no company, you must notify your Stamp/Imprint Number:  Attachments (check those that accor USDA, APHIS Progre Federal Regulation, T List of current availab Other -	lated articles in acts and certificates ection such records ititions, treatments attachment of US. d out of the quarad regulated articlentransferable. If a local USDA, AP	cordance with the pr in accordance with is as may be required, precautions and sar DA IFA quarantine intined area, the treat is should be avoided, you hold a complian HIS, PPQ office or t (imprint of stamp to ment): (or current treatment Imported Fire Ant	nstructions.  initary measures we treatments. ments described ince agreement and the Department of tright)	hich may be required by the officer in n this agreement are not required. you leave your present employer or Plant Industry
6. SIGNATURE	7. TITL	.E		8. DATE SIGNED
		<del></del>		9. AGREEMENT NO.
The affixing of the signatures below wi				10. DATE OF AGREEMENT
11. PPQ OFFICIAL (Name and Title)			12. ADDRESS	
			1	
13. SIGNATURE			15. ADDRESS	
13. SIGNATURE  14. STATE AGENCY OFFICIAL (Name and )	lītie)		IS, ADDRESS	
	litie)	*	II, ADUNESS	

FIGURE C-5: PPQ Form 519, Compliance Agreement for Blueberries

Blueberries and Other Fruit and Nut Nursery Stock - Treatment Options
See USDA, APHIS Program Aid No. 1736 or Regulations (7CFR 301.81) for more details

#### BLUEBERRIES/FRUIT AND NUT NURSERY STOCK:

Certain states have special local need labeling in accordance with section 24(c) of FIFRA for D-z-n® Diazinon AG-500 and D-z-n® Diazinon 50W, which APHIS will recognize as a regulatory treatment for containerized nonbearing blueberries and fruit and nut plants.

Contact your local state or federal inspector to determine appropriate labels and rates for your state.

Follow label instructions

#### ATTACHMENT AND DISPOSITION OF CERTIFICATES/PERMITS:

 Consignor must ensure that the certificate (stamp/imprint) authorizing interstate movement of a regulated item is, at all times during interstate movement, attached to:

the outside of the container encasing the regulated article

the article itself, if it is not in a container

the consignee's copy of the accompanying waybill: provided that the descriptions of the regulated article on the certificate or limited permit, and on the way bill, are sufficient to identify the regulated article

 Carrier must furnish the certificate or limited permit authorizing interstate movement of a regulated article to the consignee at the shipment's destination

FIGURE C-6: PPQ Form 519, Compliance Agreement for Blueberries (Attachment)

				FORM APPROVED OMB NUMBER 0579-0054
UNITED STATES DEPARTMENT OF AGRICULTURE ANIMAL AND PLANT HEALTH INSPECTION SERVICE PLANT PROTECTION AND QUARANTINE  COMPLIANCE AGREEMENT		Public reporting burden for this collection of information is estimated to sverage 1.25 hours per response, including the time for reviewing instructions, searching existing data sources, gathering and maintaining the data needed, and completing and reviewing the form. Send comments regarding this burden estimate or any other sepacts of this collection of information, including suggestions for reducing the burden, to USDA, ORM, Clearance Officer, Room 404-W, Washington, DC 20250. When replying refer to the OMB number and Form Number in your letter.		
NAME AND MAILING ADDRESS	OF PERSON OR FIRM	2. LOCA	TION	***************************************
REGULATED ARTICLE(S)				
Containerized nursery sto	ck			
I. APPLICABLE FEDERAL QUAR	NTINE/8) OR BEGUE ATION		<u> </u>	
		•		
Imported Fire Ant Quarar	ntine 7CFR301.81			
To handle, process, m To safeguard and use To maintain and offer To carry out all additi the following stipulati For regulated articles However, movement Compliance agreemer company, you must no Stamp/Imprint Number:  Attachments (check those USDA, APH Federal Regu	ons: see attachment of the quot moved out of the quot infested regulated artits are non-transferable, otify your local USDA, atthat accompany this agris Program Aid No. 173 alation, Title 7, Part 301, at available labels	accordance with es in accordance rds as may be re rds as	e with instructions. Equired. and sanitary measures vantine treatments. he treatments described voided. Impliance agreement and ice or the Department of the property of the p	which may be required by the officer in in this agreement are not required.
The efficiency of the element	halam mili smilidata ik-1		ehali mmain !-	9. AGREEMENT NO.
The affixing of the signatures effect until canceled, but may				10. DATE OF AGREEMENT
			12. ADDRESS	
44 PDO OFFICIAL Classes and 50	<b>4</b> a)	11. PPQ OFFICIAL (Name and Title)		
11. PPQ OFFICIAL (Name and Th	tie)			
	tie)			
13. SIGNATURE				
11. PPQ OFFICIAL (Name and The signature state agency official ()			15. ADDRESS	· · · · · · · · · · · · · · · · · · ·
13. SIGNATURE 14. STATE AGENCY OFFICIAL (I			15. ADDRESS	
13. SIGNATURE			15. ADDRESS	

FIGURE C-7: PPQ Form 519, Compliance Agreement for Containerized Nursery Stock

See USDA, APHIS Program Aid No. 1736 or Regulations (7CFR 301.81) for more details

### INCORPORATION OF GRANULAR INSECTICIDES:

Approved insecticides

Bifenthrin

Fipronil (no current label available)

Tefluthrin (no current label available)

Mix thoroughly to distribute the insecticide evenly throughout the soil or potting media After potting, containers must be watered to the point of saturation

Application rates and certification periods

Insecticide	Dose rate (ppm)	Certification period (months)
Bifenthrin	10	0-6
	12	0-12
	15	0-24
	25	Continuous†
Fipronil*	10	0-6
•	12	0-12
	15	0-24
	25	Continuous†
Tefluthrin	10	0-18
	25	Continuous†

<sup>\*</sup> fipronil has a 2 week exposure period after treatment prior to certification; others can be certified immediately upon completion of treatment

FIGURE C-8: PPQ Form 519, Compliance Agreement for Containerized Nursery Stock (Attachment 1)

<sup>†</sup> if all other provisions of the IFA free nursery program are met

See USDA, APHIS Program Aid No. 1736 or Regulations (7CFR 301.81) for more details

#### **DRENCH APPLICATION OF INSECTICIDES:**

Approved insecticides Bifenthrin Chlorpyrifos

The volume of the treating solution must be at least 1/5 (20%) the volume of the container.

Application rates and certification periods

 Insecticide
 Dose rate (ppm/other)
 Certification period (days)

 Bifenthrin
 25
 180

 Chlorpyrifos
 4 fl oz 4EC (or equilavent of other formulation/100 gal H<sub>2</sub>O)
 30

#### TOPICAL APPLICATION OF INSECTICIDES:

Approved insecticides for 3- and 4-quart containers only Bifenthrin

Irrigate all treated containers thoroughly after treatment

Application rates and certification periods

<u>Insecticide</u> <u>Dose rate (ppm)</u> <u>Certification period (days)</u>
Bifenthrin 25 180

#### IMMERSION OF CONTAINERIZED NURSERY STOCK IN INSECTICIDE:

Approved insecticides Chlorpyrifos

Containers must remain in solution until bubbling ceases

Application rates and certification periods

<u>Insecticide</u> <u>Dose rate (ppm/other)</u> <u>Certification period (days)</u>

Chlorpyrifos 4 fl oz 4EC (or equilayent of 30

Chlorpyrifos 4 fl oz 4EC (or equilavent of other formulation/100 gal H<sub>2</sub>O)

FIGURE C-9: PPQ Form 519, Compliance Agreement for Containerized Nursery Stock (Attachment 2)

See USDA, APHIS Program Aid No. 1736 or Regulations (7CFR 301.81) for more details

#### **IFA FREE NURSERY PROGRAM:**

Detection

Nursery owner must visually survey for IFA twice a month

Federal or state inspectors will inspect twice a year

Contro

Implement a treatment program with registered baits and chemicals

Premises, including growing and holdings areas, must be free of IFA

All exposed soil surfaces (including sod and mulched areas) on property where plants are grown, potted, stored, handled, loaded, unloaded, or sold must be treated with a broadcast application of an approved bait at least every 6 months.

Followup treatments with a contact insecticide must be applied to eliminate remaining colonies. Mound drench treatments with chlorpyrifos or diazinon are approved.

Exclusion

Plants grown on premises

Treatment of potting media with approved granular insecticide prior to planting required Plants received from outside sources

Must be obtained from other IFA-free nursery certified under compliance agreement

Drench treated with bifenthrin upon delivery and within 180 days and either

Repotted in media treated with approved granular insecticide

Retreated with bifenthrin drench or immersion at 180 day intervals

Shipped

• Enforcement

Maintain survey and treatment records

Records made available to state and Federal inspectors upon request

Details in Program Aid No. 1653 or 7CFR 301.81 (Regulations)

This IFA-free nursery program is not mandatory for movement of regulated articles. Plants may
otherwise be certified for movement using the insecticide treatments described in the incorporation,
drench, topical or immersion treatment options.

FIGURE C-10: PPQ Form 519, Compliance Agreement for Containerized Nursery Stock (Attachment 3)

See USDA, APHIS Program Aid No. 1736 or Regulations (7CFR 301.81) for more details

#### ATTACHMENT AND DISPOSITION OF CERTIFICATES/PERMITS:

 Consignor must ensure that the certificate (stamp/imprint) authorizing interstate movement of a regulated item is, at all times during interstate movement, attached to:

the outside of the container encasing the regulated article

the article itself, if it is not in a container

the consignee's copy of the accompanying waybill: provided that the descriptions of the regulated article on the certificate or limited permit, and on the way bill, are sufficient to identify the regulated article

 Carrier must furnish the certificate or limited permit authorizing interstate movement of a regulated article to the consignee at the shipment's destination

FIGURE C-11: PPQ Form 519, Compliance Agreement for Containerized Nursery Stock (Attachment 4)

6. SIGNATURE						
4. STATE AGENCY OFFICIAL (Name and Titi	(e)	**		15. ADDRESS		
3. SIGNATURE				4E ADDOGG		····
1. PPQ OFFICIAL (Name and Title)				12. ADDRESS		
ffect until canceled, but may be revised	as necessary o	r revoked	for noncompl		10. DATE OF AGREEN	ENT
The affixing of the signatures below will					9. AGREEMENT NO.	
					0.400555555	
SIGNATURE	7. 10			* ***	8. DATE SIGNED	
List of current available Other -						
Federal Regulation, Title	e 7, Part 301.81	•		r :/		
Attachments (check those that accomp USDA, APHIS Program			nt treatment o	ptions)		
Stamp/Imprint Number:		(umprint	or stamp to ri	gnt)		
				-	л глані muustry	
<ul> <li>Compliance agreements are non- company, you must notify your lo</li> </ul>	transferable. If	you hold	a complianc			nt employer or
<ul> <li>For regulated articles not moved.</li> <li>However, movement of infested in</li> </ul>	regulated article	es should	be avoided.		Ü	•
the following stipulations: see at	tachment of US	SDA IFA	quarantine tr	eatments.		•
<ul> <li>To maintain and offer for inspect</li> <li>To carry out all additional conditional</li> </ul>				ary measures	which may be required	by the officer in
<ul> <li>To safeguard and use all permits</li> </ul>	and certificates	in accor	dance with in		caore piani quarantines	•
event of injury to the property or  To handle, process, move regulat	the regulated a	rticle.			•	
<ul> <li>That in authorizing and participat be attached either to the United S</li> </ul>						
I/We agree to the following:						
Imported Fire Ant Quarantine 7CFR	301.81					
APPLICABLE FEDERAL QUARANTINE(8) OR	REGULATIONS					
Field-grown or balled-and-burlapped	nursery stock					
REGULATED ARTICLE(S)						
			•			
NAME AND MAILING ADDRESS OF PERSON	OR FIRM	2.0	OCATION	·		
COMPLIANCE AGREEME	NT	OIRM, Cles	rance Officer, Room umber in your lette	1 404-W, Washingtor	b, DC 20250. When replying refer	to the OMB number
NIMAL AND PLANT HEALTH INSPECTION SERVICE PLANT PROTECTION AND QUARANTINE		data neede	i, and completing a	nd reviewing the form	ng existing data sources, gathering . Send comments regarding this cluding suggestions for reducing t	burden estimate or
ANIMAL AND PLANT HEALTH INSPECTI					ion is estimated to average 1.25 h	ours per response,

FIGURE C-12: PPQ Form 519, Compliance Agreement for Field-Grown or Balled-and-Burlapped Nursery Stock

### Field-Grown/Balled-and-Burlapped Nursery Stock – Treatment Options

See USDA, APHIS Program Aid No. 1736 or Regulations (7CFR 301.81) for more details

#### FIELD-GROWN NURSERY STOCK - IN-FIELD TREATMENT:

Approved insecticides
Fire ant baits:
Fenoxycarb
Hydramethylnon
Pyriproxifen
Chlorpyrifos

Apply bait by broadcast method when ants are actively foraging. Apply granular chlorpyrifos by broadcast method 3-5 days after bait application. Treatment area must extend 10 ft. from the base of all plants to be certified.

Application rates and certification periods

<u>Insecticide</u> <u>Application rate</u> <u>Certification period (weeks)\*</u>

Baits  $1-1\frac{1}{2}$  lb bait/acre

Chlorpyrifos 6 lb ai/acre 12

\*after 30 day exposure period

A second application of granular chlorpyrifos will extend the certification period an additional 12 weeks without a second bait application or additional exposure period

## FIGURE C-13: PPQ Form 519, Compliance Agreement for Field-Grown or Balled-and-Burlapped Nursery Stock (Attachment 1)

## Field-Grown/Balled-and-Burlapped Nursery Stock – Treatment Options See USDA, APHIS Program Aid No. 1736 or Regulations (7CFR 301.81) for more details

## BALLED-AND-BURLAPPED NURSERY STOCK - DRENCH APPLICATION OF INSECTICIDES:

Approved insecticides

Chlorpyrifos

Apply chlorpyrifos solution as a substitute for plain water

Do not remove burlap

Treat plants to the point of runoff twice a day for 3 consecutive days

Application rates and certification periods

Insecticide Dose rate (ppm/other) Certification period (days)

Chlorpyrifos 4 fl oz 4EC (or equilarent of 30

other formulation/100 gal H<sub>2</sub>O)

#### BALLED-AND-BURLAPPED NURSERY STOCK - IMMERSION IN INSECTICIDE:

Approved insecticides

Chlorpyrifos

Do not remove burlap

Plants must remain in solution until bubbling ceases

Application rates and certification periods

<u>Insecticide</u> <u>Dose rate (ppm/other)</u> <u>Certification period (days)</u>

Chlorpyrifos 4 fl oz 4EC (or equilavent of 30

other formulation/100 gal H<sub>2</sub>O)

Field-Grown/Balled-and-Burlapped Nursery Stock – Treatment Options
See USDA, APHIS Program Aid No. 1736 or Regulations (7CFR 301.81) for more details

#### ATTACHMENT AND DISPOSITION OF CERTIFICATES/PERMITS:

• Consignor must ensure that the certificate (stamp/imprint) authorizing interstate movement of a regulated item is, at all times during interstate movement, attached to:

the outside of the container encasing the regulated article

the article itself, if it is not in a container

the consignee's copy of the accompanying waybill: provided that the descriptions of the regulated article on the certificate or limited permit, and on the way bill, are sufficient to identify the regulated article

• Carrier must furnish the certificate or limited permit authorizing interstate movement of a regulated article to the consignee at the shipment's destination

FIGURE C-15: PPQ Form 519, Compliance Agreement for Field-Grown or Balled-and-Burlapped Nursery Stock (Attachment 3)

			FORM APPROVED OMB NUMBER 0579-0054
UNITED STATES DEPARTMENT OF AGR ANIMAL AND PLANT HEALTH INSPECTIO PLANT PROTECTION AND QUARAL COMPLIANCE AGREEMEN	N SERVICE Including the data needed any other as OIRM, Class	e time for reviewing instructions, searchi i, and completing and reviewing the for searts of this collection of information, in	tion is estimeted to everage 1.25 hours per response, ng existing data sources, gathering and maintaining the n. Send comments regarding this truden estimate or cluding suggestions for reducing the burden, to USDA, n, DC 20250. When replying refer to the OMB number
NAME AND MAILING ADDRESS OF PERSON O	R FIRM 2. L	OCATION	
FA queens and reproducing colonies; soil the soil was placed after commercial preparoots and soil attached; used soil-moving e	separately or with other a tration; baled hay and bale equipment unless removed	articles except potting soil that ed straw stored in direct contact of all noncompacted soil	is shipped in original containers in which that with the ground; plants and sod with
. APPLICABLE FEDERAL QUARANTINE(S) OR F	REGULATIONS		
Imported Fire Ant Quarantine 7CFR3	01.81		
event of injury to the property or th  To handle, process, move regulated  To safeguard and use all permits an  To maintain and offer for inspection  To carry out all additional condition the following stipulations: see attace  For regulated articles not moved ou However, movement of infested reg	e regulated article. articles in accordance d certificates in accorda ns such records as may be ns, treatments, precautic chment of USDA IFA of t of the quarantined are gulated articles should be insferable. If you hold a l USDA, APHIS, PPQ  (imprint of ny this agreement): aid No. 1736 (or current) 7, Part 301.81 Imported bels	with the provision of applicance with instructions, or required, one and sanitary measures valuarantine treatments, at, the treatments described be avoided, a compliance agreement and office or the Department of stamp to right)	which may be required by the officer in in this agreement are not required.  d you leave your present employer or
Other	7. TITLE		8. DATE SIGNED
	7. TITLE		
S. SIGNATURE	7. YITLE	hich shali remain in	AGREEMENT NO.
	alidate this agreement w	illott etter i ottenti itt	
s. SIGNATURE  The affixing of the signatures below will vi	alidate this agreement w	illott etter i ottenti itt	9. AGREEMENT NO.
SIGNATURE  The affixing of the signatures below will vield of the signatures below will vield to the signatures below will vield as a signature of the sig	alidate this agreement w	for noncompliance.	9. AGREEMENT NO.
B. SIGNATURE  The affixing of the signatures below will vi- effect until canceled, but may be revised a  11. PPQ OFFICIAL (Name and Title)	alidate this agreement w is necessary or revoked	for noncompliance.	9. AGREEMENT NO.

FIGURE C-16: PPQ Form 519, Compliance Agreement for Regulated Articles in General

				FORM APPROVED OMB NUMBER 0579-0054	
UNITED STATES DEPARTMEN ANIMAL AND PLANT HEALTH II PLANT PROTECTION AN	NSPECTION SERVICE D QUARANTINE	including the time for ray data needed, and compliany other aspects of this OIRM, Clearance Officer	lewing instructions, searchi sting and reviewing the form collection of information, in , Room 404-W, Washington	tion is estimated to average 1.25 hours per response, ing existing data sources, gathering and maintaining the in. Send comments regarding this burden estimate or including suggestions for reducing the burden, to USDA, in, DC 20250. When replying refer to the OMB number	
COMPLIANCE AG	REEMEN	and Form Number in you	and Form Number in your letter.		
NAME AND MAILING ADDRESS OF	PERSON OR FIRM	2. LOCATION			
		·			
	1				
REGULATED ARTICLE(S)					
Grass sod					
. APPLICABLE FEDERAL QUARANT	TINE(S) OR REGULATIONS				
Imported Fire Ant Quarantin	ne 7CFR301.81				
. I/We agree to the following:					
				n of regulated articles, no liability shall	
event of injury to the pro			to cooperating age	encies, or to any of their employees in the	
To handle, process, move				icable plant quarantines.	
<ul> <li>To safeguard and use all</li> <li>To maintain and offer for</li> </ul>	•				
TO MICHIGANIA CATOL TO				which may be required by the officer in	
the following stipulation				which may be required by the officer in	
				d in this agreement are not required.	
However, movement of i	-		ed.		
Compliance agreements     company you must notif	are non-transferable.		:	. 4 1	
company, you must nom	fy your local USDA, A	APHIS, PPQ office of	iance agreement ar or the Department	nd you leave your present employer or of Plant Industry	
		APHIS, PPQ office of	or the Department	nd you leave your present employer or of Plant Industry	
Stamp/Imprint Number:		APHIS, PPQ office ( (imprint of stamp	or the Department	nd you leave your present employer or of Plant Industry	
Stamp/Imprint Number:Attachments (check those that		APHIS, PPQ office ( _ (imprint of stamp eement):	or the Department of to right)	nd you leave your present employer or of Plant Industry	
Stamp/Imprint Number:  Attachments (check those tha USDA, APHIS	at accompany this agree	APHIS, PPQ office of time (imprint of stamp element):  6 (or current treatment):	or the Department of to right) ent options)	nd you leave your present employer or of Plant Industry	
Stamp/Imprint Number:  Attachments (check those tha USDA, APHIS	at accompany this agree Program Aid No. 173 tion, Title 7, Part 301.	APHIS, PPQ office of time (imprint of stamp element):  6 (or current treatment):	or the Department of to right) ent options)	nd you leave your present employer or of Plant Industry	
Stamp/Imprint Number:  Attachments (check those tha USDA, APHIS Federal Regulat List of current a	at accompany this agree Program Aid No. 173 tion, Title 7, Part 301.	APHIS, PPQ office of the community of th	or the Department of to right) ent options)	nd you leave your present employer or of Plant Industry	
Stamp/Imprint Number:  Attachments (check those tha USDA, APHIS Federal Regulat List of current a	at accompany this agree Program Aid No. 173 tion, Title 7, Part 301. available labels	APHIS, PPQ office of the community of th	or the Department of to right) ent options)	nd you leave your present employer or of Plant Industry  8. DATE SIGNED	
Stamp/Imprint Number:  Attachments (check those tha USDA, APHIS Federal Regulat List of current a Other	at accompany this agree Program Aid No. 173 tion, Title 7, Part 301. available labels	APHIS, PPQ office of temporary (imprint of stamp element): 6 (or current treatment of the temporary from the	or the Department of to right) ent options)	of Plant Industry	
Stamp/Imprint Number:  Attachments (check those tha USDA, APHIS Federal Regular List of current a Other  . SIGNATURE	at accompany this agree Program Aid No. 173 tion, Title 7, Part 301. available labels	APHIS, PPQ office of time (imprint of stamp element):  16 (or current treatment of the Arman element):  17 (imprint of stamp element):  18 (imported Fire Arman element):  19 (imprint of stamp element):  10 (imprint of stamp element):  10 (imprint of stamp element):  11 (imprint of stamp element):  12 (imprint of stamp element):  13 (imprint of stamp element):  14 (imprint of stamp element):  15 (imprint of stamp element):  16 (imprint of stamp element):  17 (imprint of stamp element):  18 (imprint of stam	or the Department of to right) ent options) at	of Plant Industry  8. DATE SIGNED	
Stamp/Imprint Number:  Attachments (check those tha USDA, APHIS Federal Regulat List of current a Other	at accompany this agree Program Aid No. 173 tion, Title 7, Part 301. available labels	APHIS, PPQ office of time (imprint of stamp element):  16 (or current treatment of the Arman element):  17 (imprint of stamp element):  18 (imported Fire Arman element):  19 (imprint of stamp element):  10 (imprint of stamp element):  10 (imprint of stamp element):  11 (imprint of stamp element):  12 (imprint of stamp element):  13 (imprint of stamp element):  14 (imprint of stamp element):  15 (imprint of stamp element):  16 (imprint of stamp element):  17 (imprint of stamp element):  18 (imprint of stam	or the Department of to right) ent options) at	of Plant Industry  8. DATE SIGNED	
Stamp/Imprint Number:  Attachments (check those tha USDA, APHIS Federal Regular List of current a Other  SIGNATURE  The affixing of the signatures be effect until canceled, but may be	at accompany this agree Program Aid No. 173 tion, Title 7, Part 301. available labels  7. T	APHIS, PPQ office of time (imprint of stamp element):  16 (or current treatment of the Arman element):  17 (imprint of stamp element):  18 (imported Fire Arman element):  19 (imprint of stamp element):  10 (imprint of stamp element):  10 (imprint of stamp element):  11 (imprint of stamp element):  12 (imprint of stamp element):  13 (imprint of stamp element):  14 (imprint of stamp element):  15 (imprint of stamp element):  16 (imprint of stamp element):  17 (imprint of stamp element):  18 (imprint of stam	or the Department of to right) ent options) at	8. DATE SIGNED  9. AGREEMENT NO.	
Attachments (check those that USDA, APHIS Federal Regular List of current a Other	at accompany this agree Program Aid No. 173 tion, Title 7, Part 301. available labels  7. T	APHIS, PPQ office of time (imprint of stamp element):  16 (or current treatment of the Arman element):  17 (imprint of stamp element):  18 (imported Fire Arman element):  19 (imprint of stamp element):  10 (imprint of stamp element):  10 (imprint of stamp element):  11 (imprint of stamp element):  12 (imprint of stamp element):  13 (imprint of stamp element):  14 (imprint of stamp element):  15 (imprint of stamp element):  16 (imprint of stamp element):  17 (imprint of stamp element):  18 (imprint of stamp element):  18 (imprint of stamp element):  19 (imprint of stamp element):  19 (imprint of stamp element):  19 (imprint of stamp element):  10 (imprint of stamp element):  11 (imprint of stamp element):  12 (imprint of stamp element):  13 (imprint of stamp element):  14 (imprint of stamp element):  15 (imprint element):  16 (imprint element):  17 (imprint element):  18 (imprint	or the Department of to right) ent options) at	8. DATE SIGNED  9. AGREEMENT NO.	
Stamp/Imprint Number:  Attachments (check those tha USDA, APHIS Federal Regulat List of current a Other -  SIGNATURE  The affixing of the signatures be offect until canceled, but may be selected. (Name and Title)	at accompany this agree Program Aid No. 173 tion, Title 7, Part 301. available labels  7. T	APHIS, PPQ office of time (imprint of stamp element):  16 (or current treatment of the Arman element):  17 (imprint of stamp element):  18 (imported Fire Arman element):  19 (imprint of stamp element):  10 (imprint of stamp element):  10 (imprint of stamp element):  11 (imprint of stamp element):  12 (imprint of stamp element):  13 (imprint of stamp element):  14 (imprint of stamp element):  15 (imprint of stamp element):  16 (imprint of stamp element):  17 (imprint of stamp element):  18 (imprint of stamp element):  18 (imprint of stamp element):  19 (imprint of stamp element):  19 (imprint of stamp element):  19 (imprint of stamp element):  10 (imprint of stamp element):  11 (imprint of stamp element):  12 (imprint of stamp element):  13 (imprint of stamp element):  14 (imprint of stamp element):  15 (imprint element):  16 (imprint element):  17 (imprint element):  18 (imprint	or the Department of to right) ent options) at	8. DATE SIGNED  9. AGREEMENT NO.	
Stamp/Imprint Number:  Attachments (check those that USDA, APHIS Federal Regulat List of current at Other - Standard Country of the signatures be effect until canceled, but may be signature.  11. PPQ OFFICIAL (Name and Title)	at accompany this agree Program Aid No. 173 tion, Title 7, Part 301. available labels  7. T	APHIS, PPQ office of time (imprint of stamp element):  16 (or current treatment of the Arman element):  17 (imprint of stamp element):  18 (imported Fire Arman element):  19 (imprint of stamp element):  10 (imprint of stamp element):  10 (imprint of stamp element):  11 (imprint of stamp element):  12 (imprint of stamp element):  13 (imprint of stamp element):  14 (imprint of stamp element):  15 (imprint of stamp element):  16 (imprint of stamp element):  17 (imprint of stamp element):  18 (imprint of stamp element):  18 (imprint of stamp element):  19 (imprint of stamp element):  19 (imprint of stamp element):  19 (imprint of stamp element):  10 (imprint of stamp element):  11 (imprint of stamp element):  12 (imprint of stamp element):  13 (imprint of stamp element):  14 (imprint of stamp element):  15 (imprint element):  16 (imprint element):  17 (imprint element):  18 (imprint	or the Department of to right) ent options) at	8. DATE SIGNED  9. AGREEMENT NO.	
Attachments (check those that USDA, APHIS Federal Regular List of current a Other	at accompany this agree Program Aid No. 173 tion, Title 7, Part 301. available labels  7. T	APHIS, PPQ office of time (imprint of stamp element):  16 (or current treatment of the Arman element):  17 (imprint of stamp element):  18 (imported Fire Arman element):  19 (imprint of stamp element):  10 (imprint of stamp element):  10 (imprint of stamp element):  11 (imprint of stamp element):  12 (imprint of stamp element):  13 (imprint of stamp element):  14 (imprint of stamp element):  15 (imprint of stamp element):  16 (imprint of stamp element):  17 (imprint of stamp element):  18 (imprint of stamp element):  18 (imprint of stamp element):  19 (imprint of stamp element):  19 (imprint of stamp element):  19 (imprint of stamp element):  10 (imprint of stamp element):  11 (imprint of stamp element):  12 (imprint of stamp element):  13 (imprint of stamp element):  14 (imprint of stamp element):  15 (imprint element):  16 (imprint element):  17 (imprint element):  18 (imprint	or the Department of to right) ent options) at  remain in impliance.	8. DATE SIGNED  9. AGREEMENT NO.	

FIGURE C-17: PPQ Form 519, Compliance Agreement for Grass Sod

#### Commercial Grass Sod - Treatment Options

See USDA, APHIS Program Aid No. 1736 or Regulations (7CFR 301.81) for more details

### **GRASS SOD:**

Approved insecticides Chlorpyrifos Fipronil

Apply insecticide by broadcast method Water area immediately after treatment

Application rates and certification periods

Insecticide	Application rate (lb ai/acre)	Cerification period (weeks after exposure)*/**
Chlorpyrifos*	8	6*
Fipronil**	0.0125/application**	20**

<sup>\* 48</sup> hour exposure period

### ATTACHMENT AND DISPOSITION OF CERTIFICATES/PERMITS:

 Consignor must ensure that the certificate (stamp/imprint) authorizing interstate movement of a regulated item is, at all times during interstate movement, attached to:

the outside of the container encasing the regulated article

the article itself, if it is not in a container

the consignee's copy of the accompanying waybill: provided that the descriptions of the regulated article on the certificate or limited permit, and on the way bill, are sufficient to identify the regulated article

 Carrier must furnish the certificate or limited permit authorizing interstate movement of a regulated article to the consignee at the shipment's destination

FIGURE C-18: PPQ Form 519, Compliance Agreement for Grass Sod (Attachment)

<sup>\*\*</sup> apply 2 applications ca. 1 week apart (total 0.025 lb ai/acre); 30 day exposure period

				FORM APPROVED OMB NUMBER 0579-0054
UNITED STATES DEPARTMEN ANIMAL AND PLANT HEALTH IN PLANT PROTECTION ANI COMPLIANCE AG	NSPECTION SERVICE D QUARANTINE	including the time for data needed, and of any other aspects of OIRM, Clearance O	or reviewing Instructions, searchi completing and reviewing the form of this collection of information, in officer, Room 404-W, Washington	ion is estimated to average 1.25 hours per response, ng existing data sources, gathering and maintaining the h. Send comments regarding this burden estimate or cluding suggestions for reducing the burden, to USDA, h, DC 20250. When replying refer to the OMB number
		and Form Number i		
NAME AND MAILING ADDRESS OF	PERSON OR FIRM	2. LOCAT	KON	
REGULATED ARTICLE(S)	1			<u> </u>
Greenhouse grown plants				
APPLICABLE FEDERAL QUARANT	INE(S) OR REGULATIONS			
Imported Fire Ant Quarantin	e 7CFR301.81			
be attached either to the U event of injury to the pro To handle, process, move To safeguard and use all To maintain and offer for To carry out all additiona the following stipulations For regulated articles not However, movement of it Compliance agreements a company, you must notifi Stamp/Imprint Number:  Attachments (check those tha	United States Department of the regulated articles in a permits and certificate r inspection such record conditions, treatments: see attachment of University of the quantested regulated articles are non-transferable. By your local USDA, A	ent of Agriculturaticle.  accordance with sin accordance das as may be rets, precautions a SDA IFA quarantined area, the less should be averaged from the state of you hold a competition of the competitio	the provision of applia with instructions, quired, and sanitary measures antine treatments, he treatments described wided, appliance agreement arce or the Department of the provision of the provision of the described with the provision of the p	which may be required by the officer in  I in this agreement are not required.  In this agreement are not required.
Federal Regulation		īLE	_	8. DATE SIGNED
Federal Regulati List of current a Other -	vailable labels	ī.E		
Federal Regulati List of current a Other -	vailable labels			8. DATE SIGNED  9. AGREEMENT NO.
Federal Regulati List of current a Other -	vailable labels 7. Tr	reement which s		
Federal Regulation List of current a Other -  SIGNATURE  The affixing of the signatures be effect until canceled, but may be	vailable labels 7. Tr	reement which s		9. AGREEMENT NO.
Federal Regulation List of current a Other -  SIGNATURE  The affixing of the signatures be effect until canceled, but may be	vailable labels 7. Tr	reement which s	oncompliance.	9. AGREEMENT NO.
Federal Regulation List of current a Other -  SIGNATURE  The affixing of the signatures be effect until canceled, but may be considered to the signature of the	vailable labels 7. Tr	reement which s	oncompliance.	9. AGREEMENT NO.
Federal Regulation List of current a Other -  S. SIGNATURE  The affixing of the signatures be effect until canceled, but may be considered to the signature of	7. Tr	reement which s	12. ADDRESS	9. AGREEMENT NO.
Federal Regulation List of current a Other -  S. SIGNATURE  The affixing of the signatures be effect until canceled, but may be considered to the signature of	7. Tr	reement which s	oncompliance.	9. AGREEMENT NO.
Federal Regulation List of current a Other -  SIGNATURE  The affixing of the signatures be	7. Tr	reement which s	12. ADDRESS	9. AGREEMENT NO.

FIGURE C-19: PPQ Form 519, Compliance Agreement for Greenhouse Grown Plants

## Greenhouse Grown Nursery Stock - Treatment Options See USDA, APHIS Program Aid No. 1736 or Regulations (7CFR 301.81) for more details

### **GREENHOUSE GROWN STOCK:**

Greenhouse grown plants are certifiable without treatment if the inspector determines that the greenhouse is constructed of fiberglass, glass, or plastic in such a way that IFA is physically excluded and cannot become established within the enclosure. No other treatment of the plants will be necessary if they are not exposed to infestation.

#### ATTACHMENT AND DISPOSITION OF CERTIFICATES/PERMITS:

- Consignor must ensure that the certificate (stamp/imprint) authorizing interstate movement of a regulated item is, at all times during interstate movement, attached to:
  - the outside of the container encasing the regulated article
  - the article itself, if it is not in a container
  - the consignee's copy of the accompanying waybill: provided that the descriptions of the regulated article on the certificate or limited permit, and on the way bill, are sufficient to identify the regulated article
- Carrier must furnish the certificate or limited permit authorizing interstate movement of a regulated article to the consignee at the shipment's destination

FIGURE C-20: PPQ Form 519, Compliance Agreement for Greenhouse Grown Plants (Attachment)

ANNIAL AND PLANT HEALTH INSPECTION SERVICE PLANT PROTECTION AND QUARANTINE COMPLIANCE AGREEMENT  **COMPLIANCE AGREEMENT**  **COMPLIANCE AGREEMENT**  **COMPLIANCE AGREEMENT**  **NAME AND MALENG ADDRESS OF PERSON OR FRM**  **PAPLICABLE FEDERAL CUARANTINE(\$) OR REGULATIONS  Imported Fire Ant Quarantine 7CFR301.81  ***Move agree to the following:**  **That in authorizing and participating in these treatments as a basis for the certification of regulated articles, no liability shall be attached either to the United States Department of Agriculture, to cooperating agencies, or to any of their employees in the event of injury to the property or the regulated article.  **To safeguard and use all permits and certificates in accordance with the provision of applicable plant quarantines.**  **To safeguard and use all permits and certificates in accordance with the provision of applicable plant quarantines.**  **To safeguard and use all permits and certificates in accordance with hinstructions.**  **To safeguard and use all additional conditions, treatments, precautions and stanitary measures which may be required by the officer in the following stipulations: see attachment of USDA IFA quarantine treatments.**  **For regulated articles not moved out of the quarantined area, the treatments described in this agreement are not required. However, movement of infested regulated articles should be avoided.**  **Compliance agreements are non-transferable. If you hold a compliance agreement and you leave your present employer or company, you must notify your local USDA, APHIS, PPQ office or the Department of Plant Industry					FORM APPROVED OMB NUMBER 0579-0054
REGULATED ARTICLE(S)  Soil – bulk or samples  APPLICABLE FEDERAL QUARANTINE(S) OR REGULATIONS  Imported Fire And Quarantine 7CFR301.81  Mive agrees to the following:  That in authorizing and participating in these treatments as a basis for the certification of regulated articles, no liability shall be attached either to the United States Department of Agriculture, to cooperating agencies, or to any of their employees in the event of injury to the property or the regulated articles in accordance with the provision of applicable plant quarantines.  To handle, process, move regulated articles in accordance with instructions.  To maintain and offer for inspection such records as may be required.  To carryout all additional conditions, treatments, precautions and sanitary measures which may be required by the officer in the following stipulations: see attachment of USDA IFA quarantine treatments.  For regulated articles not moved out of the quarantined area, the treatments described in this agreement are not required. However, movement of infested regulated articles should be avoided.  Compliance agreements are non-transferable. If you hold a compliance agreement and you leave your present employer or company, you must notify your local USDA, APHIS, PPO office or the Department of Plant Industry  Stamp/Imprint Number:	ANIMAL AND PLANT HEALTH IN PLANT PROTECTION AND	SPECTION SERVICE QUARANTINE	including the time for review data needed, and completing any other sepects of this co OIRM, Clearance Officer, R	ring instructions, searching and reviewing the form dection of information, inc toom 404-W, Washington,	on is estimated to average 1.25 hours per response, g existing data sources, gathering and maintaining the Send comments regarding this burden estimate or huding suggestions for reducing the burden, to USDA.
Soil – bulk or samples  APPLICABLE FEDERAL QUARANTINE(8) OR REGULATIONS  Imported Fire Ant Quarantine 7CFR301.81  **Move agrees to the following:**  **That in authorizing and participating in these treatments as a basis for the certification of regulated articles, no liability shall be attached either to the United States Department of Agriculture, to cooperating agencies, or to any of their employees in the event of injury to the property or the regulated article.  **To handle, process, move regulated articles in accordance with the provision of applicable plant quarantines.  **To safeguard and use all permits and certificates in accordance with instructions.  **To raffect in a supervision of applicable plant quarantines.  **To asfeguard and use all permits and certificates in accordance with instructions.  **To raffect in a supervision of applicable plant quarantines.  **To asfeguard and use all permits and certificates in accordance with instructions.  **To raffect and a conditions of a property of the regulated.  **To carry out all additional conditions, treatments, precautions and sanitary measures which may be required by the officer in the following stipulations: see attachment of USDA IFA quarantine treatments described in this agreement are not required. However, movement of infested regulated articles should be avoided.  **Compliance agreements are non-transferable. If you hold a compliance agreement and you leave your present employer or company, you must notify your local USDA, APHIS, PPQ office or the Department of Plant Industry  **Stamp/Imprint Number:** (imprint of stamp to right)  **Attachments (check those that accompany this agreement):** (Imprint of stamp to right)  **Attachments (check those that accompany this agreement):** (Imprint of stamp to right)  **Attachments (check those that accompany this agreement):** (Imprint of stamp to right)  **ATTE ADDRESS**  **ADATE SONATURE**  **A. DATE SONATURE**  **A. DATE SONATURE**  **A. SATATE AGENCY OFFICIAL (Name and Title)  **TITLE**  **A. DATE OF	COMPLIANCE AGI	VEENEN!		etter.	
Soil – bulk or samples  APPLICABLE FEDERAL QUARANTINE(s) OR REGULATIONS  Imported Fire Ant Quarantine 7CFR301.81  **Mes agrees to the following:  ** That in authorizing and participating in these treatments as a basis for the certification of regulated articles, no liability shall be attached either to the United States Department of Agriculture, to cooperating agencies, or to any of their employees in the event of injury to the property or the regulated articles in accordance with the provision of applicable plant quarantines.  **To safeguard and use all permits and certificates in accordance with instructions.  **To safeguard and use all permits and certificates in accordance with instructions.  **To safeguard and use all permits and certificates in accordance with instructions.  **To asafeguard and use all permits and certificates in accordance with instructions.  **To asafeguard and use all permits and certificates in accordance with instructions.  **To asafeguard and use all permits and certificates in accordance with instructions.  **For regulated articles not moved out of the quarantine treatments.  **For regulated articles not moved out of the quarantine treatments.  **For regulated articles not moved out of the quarantine treatments.  **Compliance agreements are non-transferable. If you hold a compliance agreement and you leave your present employer or company, you must notify your local USDA, APHIS, PPQ office or the Department of Plant Industry  **Stamp/Imprint Number:	NAME AND MAILING ADDRESS OF	PERSON OR FIRM	2. LOGATION		
APPLICABLE FEDERAL QUARANTINE(S) OR REGULATIONS  Imported Fire Ant Quarantine 7CFR301.81  ### Applicable Federal Quarantine 7CFR301.81  #### Applicable Federal Quarantine 7CFR301.81  #### Applicable Application of Tegulated articles in accordance with the provision of applicable plant quarantines.  #### To sand process, move regulated articles in accordance with the provision of applicable plant quarantines.  ##### To maintain and offer for inspection such records as may be required.  ###### To maintain and offer for inspection such records as may be required.  ######## To maintain and offer for inspection such records as may be required.  ###################################	REGULATED ARTICLE(S)	,			
Imported Fire Ant Quarantine 7CFR301.81    We sgree to the following:	Soil - bulk or samples				
Imported Fire Ant Quarantine 7CFR301.81    Mes agree to the following:		NEW OR RECUE ATIONS		-A	
That in authorizing and participating in these treatments as a basis for the certification of regulated articles, no liability shall be attached either to the United States Department of Agriculture, to cooperating agencies, or to any of their employees in the event of injury to the property or the regulated articles.  To handle, process, move regulated articles in accordance with the provision of applicable plant quarantines.  To safeguard and use all permits and certificates in accordance with instructions.  To asafeguard and use all permits and certificates in accordance with instructions.  To asafeguard and use all permits and certificates in accordance with instructions.  To asafeguard and use all permits and certificates in accordance with instructions.  To asafeguard and use all permits and certificates in accordance with instructions.  To asafeguard and use all permits and certificates in accordance with instructions.  To asafeguard and use all permits and certificates in accordance with instructions.  To asafeguard and use all permits and certificates in accordance with instructions.  To asafeguard and use all permits and certificates in accordance with instructions.  To asafeguard and use all permits and certificates in accordance with instructions and sanitary measures which may be required by the officer in the following stipulations: see attachments, precautions and sanitary measures which may be required by the officer in the following stipulations: see attachment of USDA IFA quarantine treatments described in this agreement are non-required. However, movement are non-required. However, movement are non-treatment accordance with the restrictions and sanitary measures which may be required at the certificates in accordance with instructions.  Every out of the segment are non-treatment of USDA IFA quarantine treatments described in this agreement are non-treatment of the avoided.  Compliance agreement are non-treatment of the avoided.  Attachments (check those that accompany this agreement):  USDA,	, APPLICABLE FEDERAL QUARANTI	NE(S) OR REGULATIONS			
That in authorizing and participating in these treatments as a basis for the certification of regulated articles, no liability shall be attached either to the United States Department of Agriculture, to cooperating agencies, or to any of their employees in the event of injury to the property or the regulated article.  To handle, process, move regulated articles in accordance with the provision of applicable plant quarantines.  To safeguard and use all permits and certificates in accordance with instructions.  To maintain and offer for inspection such records as may be required.  To carry out all additional conditions, treatments, precautions and sanitary measures which may be required by the officer in the following stipulations: see attachment of USDA IFA quarantine treatments.  For regulated articles not moved out of the quarantined area, the treatments described in this agreement are not required. However, movement of infested regulated articles should be avoided.  Compliance agreements are non-transferable. If you hold a compliance agreement and you leave your present employer or company, you must notify your local USDA, APHIS, PPQ office or the Department of Plant Industry  Stamp/Imprint Number: (imprint of stamp to right)  Attachments (check those that accompany this agreement): USDA, APHIS Program Aid No. 1736 (or current treatment options)  Federal Regulation, Title 7, Part 301.81 Imported Fire Ant List of current available labels Other  SIGNATURE	Imported Fire Ant Quarantino	e 7CFR301.81			
9. AGREEMENT NO.  10. DATE OF AGREEMENT  11. PPQ OFFICIAL (Name and Title)  12. ADDRESS  15. ADDRESS  16. ADDRESS	event of injury to the prop To handle, process, move To safeguard and use all p To maintain and offer for To carry out all additional the following stipulations For regulated articles not However, movement of ir Compliance agreements a company, you must notify Stamp/Imprint Number:  Attachments (check those that USDA, APHIS F Federal Regulati	perty or the regulated a regulated articles in a permits and certificate inspection such record to conditions, treatment: see attachment of U: moved out of the quantested regulated article are non-transferable. It your local USDA, A accompany this agree Program Aid No. 1736 on, Title 7, Part 301.8 vailable labels	article.  accordance with the ps in accordance with the ps in accordance with dds as may be required as precautions and as SDA IFA quarantine antined area, the treates should be avoided fyou hold a complia PHIS, PPQ office or (imprint of stamp to ement):  be (or current treatment I Imported Fire Ant	orovision of applicinstructions.  1.  initiary measures vertreatments.  ttments described.  Ince agreement and the Department of the properties of the prope	which may be required by the officer in in this agreement are not required.  d you leave your present employer or f Plant Industry
The affixing of the signatures below will validate this agreement which shall remain in effect until canceled, but may be revised as necessary or revoked for noncompliance.  10. DATE OF AGREEMENT  11. PPQ OFFICIAL (Name and Title)  12. ADDRESS  13. SIGNATURE  14. STATE AGENCY OFFICIAL (Name and Title)  15. ADDRESS		1 7. 70			8. DATE SIGNED
effect until canceled, but may be revised as necessary or revoked for noncompliance.  10. DATE OF AGREEMENT  11. PPQ OFFICIAL (Name and Title)  12. ADDRESS  13. SIGNATURE  14. STATE AGENCY OFFICIAL (Name and Title)  15. ADDRESS			LE		
3. SIGNATURE  4. STATE AGENCY OFFICIAL (Name and Title)  15. ADDRESS					9. AGREEMENT NO.
14. STATE AGENCY OFFICIAL (Name and Title)  15. ADDRESS	. SIGNATURE  The affixing of the signatures bel		reement which shall n		
14. STATE AGENCY OFFICIAL (Name and Title)  15. ADDRESS	. SIGNATURE  The affixing of the signatures bei		reement which shall n	pliance.	
	SIGNATURE  The affixing of the signatures bei		reement which shall n	pliance.	
8. SIGNATURE	SIGNATURE  The affixing of the signatures beliffect until canceled, but may be  1. PPQ OFFICIAL (Name and Title)		reement which shall n	pliance.	
	The affixing of the signatures bel effect until canceled, but may be 11. PPQ OFFICIAL (Name and Title)	revised as necessary of	reement which shall n	12. ADDRESS	

FIGURE C-21: PPQ Form 519, Compliance Agreement for Soil

#### Soil: Bulk or Samples - Treatment Options

See USDA, APHIS Program Aid No. 1736 or Regulations (7CFR 301.81) for more details

### BULK SOIL:

Approved treatments

Heat - dry or steam

All parts of the mass must be brought to required temperature

Application rates and certification periods

<u>Treatment</u> <u>Temperature (°F)</u> <u>Certification Period</u>\*

Dry or heat steam 150 indefinite

### **SOIL SAMPLES:**

Approved treatments

Heat - dry or steam

Cold

All parts of the mass must be brought to required temperature Cold temperature must be maintained for 24 hours

Application rates and certification periods

 Treatment
 Temperature (°F)
 Certification Period\*

 Dry or heat steam
 150
 indefinite

 Cold
 -10 to -20\*\*
 indefinite

FIGURE C-22: PPQ Form 519, Compliance Agreement for Soil (Attachment 1)

<sup>\*</sup> as long as protected from recontamination

<sup>\*</sup> as long as protected from recontamination

<sup>\*\*</sup> maintain for 24 hours

#### Soil: Bulk or Samples - Treatment Options

See USDA, APHIS Program Aid No. 1736 or Regulations (7CFR 301.81) for more details

### ATTACHMENT AND DISPOSITION OF CERTIFICATES/PERMITS:

 Consignor must ensure that the certificate (stamp/imprint) authorizing interstate movement of a regulated item is, at all times during interstate movement, attached to:

the outside of the container encasing the regulated article

the article itself, if it is not in a container

the consignee's copy of the accompanying waybill: provided that the descriptions of the regulated article on the certificate or limited permit, and on the way bill, are sufficient to identify the regulated article

• Carrier must furnish the certificate or limited permit authorizing interstate movement of a regulated article to the consignee at the shipment's destination

FIGURE C-23: PPQ Form 519, Compliance Agreement for Soil (Attachment 2)

				FORM APPROVED OMB NUMBER 0579-0054
UNITED STATES DEPARTMENT ( ANIMAL AND PLANT HEALTH INSE PLANT PROTECTION AND C COMPLIANCE AGRE	PECTION SERVICE QUARANTINE	including the time for review data needed, and completing any other aspects of this co	ing instructions, searching g and reviewing the form. Hection of information, incl oom 404-W, Washington, I	in is estimated to average 1.25 hours per response, existing data sources, gathering and maintaining the Send comments regarding this burden estimate or using suggestions for reducing the burden, to USDA, DC 20250. When replying refer to the OMB number
		2 LOCATION	nuer.	
NAME AND MAILING ADDRESS OF PE	RSON OR FIRM	2 COCATION		
		·		
REGULATED ARTICLE(S)				
Equipment – used soil moving	equipment			
• •				
APPLICABLE FEDERAL QUARANTINE	E(S) OR REGULATIONS			
Imported Fire Ant Quarantine	7CFR301.81			
. IIWe agree to the following:				
				of regulated articles, no liability shall cies, or to any of their employees in the
event of injury to the proper	-	,	cooperating agen	cies, or to any or their employees in the
To handle, process, move re				able plant quarantines.
<ul><li>To safeguard and use all per</li><li>To maintain and offer for in</li></ul>				
To carry out all additional c				
		/ L		which may be required by the officer in
the following stipulations:		JSDA IFA quarantine	treatments.	.,
· For regulated articles not m	oved out of the qua	JSDA IFA quarantine trantined area, the treat	treatments.	which may be required by the officer in in this agreement are not required.
<ul> <li>For regulated articles not m However, movement of infe</li> <li>Compliance agreements are</li> </ul>	oved out of the qua ested regulated artic non-transferable.	USDA IFA quarantine trantined area, the treactes should be avoided If you hold a complia	treatments.  atments described:  b.  nce agreement and	in this agreement are not required.  d you leave your present employer or
<ul> <li>For regulated articles not m However, movement of infe</li> <li>Compliance agreements are company, you must notify y</li> </ul>	oved out of the qua ested regulated artic non-transferable. our local USDA, A	JSDA IFA quarantine trantined area, the treat cles should be avoided If you hold a compliat APHIS, PPQ office or	treatments.  It ments described in the d	in this agreement are not required.  d you leave your present employer or
<ul> <li>For regulated articles not m However, movement of infe</li> <li>Compliance agreements are</li> </ul>	oved out of the qua ested regulated artic non-transferable. our local USDA, A	JSDA IFA quarantine trantined area, the treat cles should be avoided If you hold a compliat APHIS, PPQ office or	treatments.  It ments described in the d	in this agreement are not required.  d you leave your present employer or
<ul> <li>For regulated articles not m However, movement of infe</li> <li>Compliance agreements are company, you must notify y</li> <li>Stamp/Imprint Number:</li> </ul> Attachments (check those that a	oved out of the qua ested regulated artic con-transferable. your local USDA, A	JSDA IFA quarantine treatles should be avoided if you hold a complia APHIS, PPQ office or (imprint of stamp to be ment):	treatments.  atments described in the described and the Department of the pright)	in this agreement are not required.  d you leave your present employer or
For regulated articles not m     However, movement of infe     Compliance agreements are     company, you must notify y  Stamp/Imprint Number:   Attachments (check those that a     USDA, APHIS Pro	oved out of the quaested regulated artice non-transferable. Your local USDA, A company this agree ogram Aid No. 1730	JSDA IFA quarantine treatles should be avoided if you hold a complia APHIS, PPQ office or (imprint of stamp to be ment):  6 (or current treatmer	treatments.  atments described in the described and the Department of the pright)	in this agreement are not required.  d you leave your present employer or
<ul> <li>For regulated articles not m However, movement of infe</li> <li>Compliance agreements are company, you must notify y</li> <li>Stamp/Imprint Number:</li> </ul> Attachments (check those that a	oved out of the quaested regulated article non-transferable. Your local USDA, A company this agree ogram Aid No. 1730, Title 7, Part 301.8	JSDA IFA quarantine treatles should be avoided if you hold a complia APHIS, PPQ office or (imprint of stamp to be ment):  6 (or current treatmer	treatments.  atments described in the described and the Department of the pright)	in this agreement are not required.  d you leave your present employer or
For regulated articles not m     However, movement of infe     Compliance agreements are     company, you must notify y  Stamp/Imprint Number:  Attachments (check those that a	oved out of the quaested regulated artice non-transferable. Four local USDA, A company this agree ogram Aid No. 173 n, Title 7, Part 301.8 ilable labels	JSDA IFA quarantine treatles should be avoided if you hold a complia APHIS, PPQ office or (imprint of stamp to sement): 6 (or current treatmer 81 Imported Fire Ant	treatments.  atments described in the described and the Department of the pright)	in this agreement are not required.  d you leave your present employer or
For regulated articles not m However, movement of infe     Compliance agreements are company, you must notify y  Stamp/Imprint Number:  Attachments (check those that a USDA, APHIS Pro Federal Regulation List of current available.	oved out of the quaested regulated artice non-transferable. Four local USDA, A company this agree ogram Aid No. 173 n, Title 7, Part 301.8 ilable labels	JSDA IFA quarantine treatles should be avoided if you hold a complia APHIS, PPQ office or (imprint of stamp to exement): 6 (or current treatmer imported Fire Ant	treatments.  atments described in the described and the Department of the pright)	in this agreement are not required.  d you leave your present employer or
For regulated articles not m     However, movement of infe     Compliance agreements are     company, you must notify y  Stamp/Imprint Number:  Attachments (check those that a	oved out of the quaested regulated article non-transferable. From local USDA, A company this agree ogram Aid No. 173 n., Title 7, Part 301.8 ilable labels	JSDA IFA quarantine treatles should be avoided if you hold a complia APHIS, PPQ office or (imprint of stamp to exement): 6 (or current treatmer imported Fire Ant	treatments.  atments described in the described and the Department of the pright)	in this agreement are not required.  d you leave your present employer or f Plant Industry  8. DATE SIGNED
For regulated articles not m However, movement of infe Compliance agreements are company, you must notify y  Stamp/Imprint Number:  Attachments (check those that a USDA, APHIS Pre Federal Regulation List of current available of the re- SIGNATURE	oved out of the quaested regulated article non-transferable. Your local USDA, A ccompany this agree ogram Aid No. 173 n, Title 7, Part 301.8 ilable labels	JSDA IFA quarantine treatles should be avoided if you hold a complia APHIS, PPQ office or (imprint of stamp to sement): 6 (or current treatmer 81 Imported Fire Ant	treatments.  atments described al.  nce agreement and the Department of right)  at options)	in this agreement are not required.  d you leave your present employer or f Plant Industry
For regulated articles not m However, movement of infe Compliance agreements are company, you must notify y Stamp/Imprint Number:  Attachments (check those that a USDA, APHIS Pre Federal Regulation List of current available of current available.  SIGNATURE	oved out of the quasted regulated article non-transferable. From local USDA, A company this agree ogram Aid No. 1730, Title 7, Part 301.8 ilable labels	JSDA IFA quarantine trantined area, the treatles should be avoided If you hold a complia APHIS, PPQ office or (imprint of stamp to element): 6 (or current treatmer B1 Imported Fire Ant	treatments.  It ments described it.  Ince agreement and the Department of a right)  It options)	in this agreement are not required.  d you leave your present employer or f Plant Industry  8. DATE SIGNED
For regulated articles not m However, movement of infe Compliance agreements are company, you must notify y Stamp/Imprint Number:  Attachments (check those that a USDA, APHIS Pre Federal Regulation List of current available of the complete of the comple	oved out of the quasted regulated article non-transferable. From local USDA, A company this agree ogram Aid No. 1730, Title 7, Part 301.8 ilable labels	JSDA IFA quarantine trantined area, the treatles should be avoided If you hold a complia APHIS, PPQ office or (imprint of stamp to element): 6 (or current treatmer B1 Imported Fire Ant	treatments.  It ments described it.  Ince agreement and the Department of a right)  It options)	in this agreement are not required.  d you leave your present employer or f Plant Industry  8. DATE SIGNED  9. AGREEMENT NO.
For regulated articles not m     However, movement of infe     Compliance agreements are     company, you must notify y  Stamp/Imprint Number:  Attachments (check those that a	oved out of the quasted regulated article non-transferable. From local USDA, A company this agree ogram Aid No. 1730, Title 7, Part 301.8 ilable labels	JSDA IFA quarantine trantined area, the treatles should be avoided If you hold a complia APHIS, PPQ office or (imprint of stamp to element): 6 (or current treatmer B1 Imported Fire Ant	treatments.  It ments described it.  Ince agreement and the Department of a right)  It options)	in this agreement are not required.  d you leave your present employer or f Plant Industry  8. DATE SIGNED  9. AGREEMENT NO.
For regulated articles not m However, movement of infe Compliance agreements are company, you must notify y  Stamp/Imprint Number:  Attachments (check those that a USDA, APHIS Pro Federal Regulation List of current avai Other -  SIGNATURE  The affixing of the signatures below effect until canceled, but may be re	oved out of the quasted regulated article non-transferable. From local USDA, A company this agree ogram Aid No. 1730, Title 7, Part 301.8 ilable labels	JSDA IFA quarantine trantined area, the treatles should be avoided If you hold a complia APHIS, PPQ office or (imprint of stamp to element): 6 (or current treatmer B1 Imported Fire Ant	treatments.  It ments described it.  Ince agreement and the Department of a right)  It options)	in this agreement are not required.  d you leave your present employer or f Plant Industry  8. DATE SIGNED  9. AGREEMENT NO.
For regulated articles not m However, movement of infe Compliance agreements are company, you must notify y Stamp/Imprint Number:  Attachments (check those that a USDA, APHIS Pre Federal Regulation List of current available of the complete of the comple	oved out of the quasted regulated article non-transferable. From local USDA, A company this agree ogram Aid No. 1730, Title 7, Part 301.8 ilable labels	JSDA IFA quarantine trantined area, the treatles should be avoided If you hold a complia APHIS, PPQ office or (imprint of stamp to element): 6 (or current treatmer B1 Imported Fire Ant	treatments.  It ments described it.  Ince agreement and the Department of a right)  It options)	in this agreement are not required.  d you leave your present employer or f Plant Industry  8. DATE SIGNED  9. AGREEMENT NO.
For regulated articles not m However, movement of infe Compliance agreements are company, you must notify y  Stamp/Imprint Number:  Attachments (check those that a USDA, APHIS Pro Federal Regulation List of current avai Other -  SIGNATURE  The affixing of the signatures below effect until canceled, but may be re	oved out of the quaested regulated article non-transferable. Your local USDA, A ccompany this agree ogram Aid No. 173 n, Title 7, Part 301.8 ilable labels  7. Ti	JSDA IFA quarantine trantined area, the treatles should be avoided If you hold a complia APHIS, PPQ office or (imprint of stamp to element): 6 (or current treatmer B1 Imported Fire Ant	treatments.  It ments described it.  Ince agreement and the Department of a right)  It options)	in this agreement are not required.  d you leave your present employer or f Plant Industry  8. DATE SIGNED  9. AGREEMENT NO.
For regulated articles not m However, movement of infe Compliance agreements are company, you must notify y  Stamp/Imprint Number:  Attachments (check those that a USDA, APHIS Pro Federal Regulation List of current avai Other -  SIGNATURE  The affixing of the signatures below effect until canceled, but may be re  11. PPQ OFFICIAL (Name and Title)  13. SIGNATURE	oved out of the quaested regulated article non-transferable. Your local USDA, A ccompany this agree ogram Aid No. 173 n, Title 7, Part 301.8 ilable labels  7. Ti	JSDA IFA quarantine trantined area, the treatles should be avoided If you hold a complia APHIS, PPQ office or (imprint of stamp to element): 6 (or current treatmer B1 Imported Fire Ant	treatments.  It ments described is the described in the Department of the Department	in this agreement are not required.  d you leave your present employer or f Plant Industry  8. DATE SIGNED  9. AGREEMENT NO.

FIGURE C-24: PPQ Form 519, Compliance Agreement for Used Soil Moving Equipment

#### Used Soil-Moving Equipment - Treatment Options

See USDA, APHIS Program Aid No. 1736 or Regulations (7CFR 301.81) for more details

### **USED SOIL MOVING EQUIPMENT:**

Used soil moving equipment is eligible for movement when an inspector determines that one of the following procedures has been done:

Equipment brushed free of non-compacted soil Equipment washed free of non-compacted soil

Non-compacted soil removed with air pressure equipment using compressors designed specifically for this purpose. Compressors must provide free air delivery of no less than 30 cubic feet per minute at 200 lbs per square inch.

Equipment certified as long as it remains free of non-compacted soil

### ATTACHMENT AND DISPOSITION OF CERTIFICATES/PERMITS:

 Consignor must ensure that the certificate (stamp/imprint) authorizing interstate movement of a regulated item is, at all times during interstate movement, attached to:

the outside of the container encasing the regulated article

the article itself, if it is not in a container

the consignee's copy of the accompanying waybill: provided that the descriptions of the regulated article on the certificate or limited permit, and on the way bill, are sufficient to identify the regulated article

• Carrier must furnish the certificate or limited permit authorizing interstate movement of a regulated article to the consignee at the shipment's destination

## **PPQ Form 523, Emergency Action Notification**

The following is an example of an emergency action notification.

ANIMAL AND F	PARTMENT OF AGRICULTURE PLANT HEALTH INSPECTION SERVICE		FORM APPROVED - OMB NO. 0579-0102 SERIAL NO.			
PLANT PROTECTION AND QUARANTINE  EMERGENCY ACTION NOTIFICATION		1. PPQ LOCATION	2. DATE ISSUED			
	Y ACTION NOTIFICATION	1. Tr q ESSATION	2. 5/112 100025			
3. NAME AND QUANTITY OF AR	TICLE(S)	4. LOCATION OF ARTICLES				
		5. DESTINATION OF ARTICLES				
6. SHIPPER		7. NAME OF CARRIER				
		8. SHIPMENT ID NO.(S)				
9. OWNER/CONSIGNEE OF ART	ICLES	10. PORT OF LADING	11. DATE OF ARRIVAL			
		12 ID OF PECT/C) NOVIOUS WE	EDS OF APTICLE(S)			
Name:		12. ID OF PEST(S), NOXIOUS WE	LDS, OR ARTICLE(S)			
Address:		12a. PEST ID NO.	12b. DATE INTERCEPTED			
		13. COUNTRY OF ORIGIN	14. GROWER NO.			
PHONE NO.	FAX NO.	15. FOREIGN CERTIFICATE NO.				
00.110	TAX ID NO.					
SS NO.	TAX ID NO.	15a. PLACE ISSUED	15b. DATE			
AFTER RECEIPT OF THIS NO AN AGRICULTURE OFFICER 16. ACTION REQUIRED  TREATMENT:  RE-EXPORTATION:	OTIFICATION, ARTICLES AND/OR CARR THE LOCAL OFFICER MAY BE CONTA	RIERS HEREIN DESIGNATED MUST NOT E	BE MOVED EXCEPT AS DIRECTED BY			
DESTRUCTION:						
DESTRUCTION: OTHER:						
OTHER:  Should the owner or owner's agent cost of any care, han		thin the time specified below, USDA is au se, disposal, or other action incurred in				
OTHER:  Should the owner or owner's agent cost of any care, handestruction, or removal.	dling, application of remedial measure	es, disposal, or other action incurred in				
OTHER:  Should the owner or owner's agent cost of any care, handestruction, or removal.	dling, application of remedial measure DTIFICATION COMPLETE SPECIFIED ACTION No. Days):  ACKNOWLEDGMENT OF RECE	18. SIGNATURE OF OFFICER:  UPT OF EMERGENCY ACTION NOTIFICATION				
OTHER:  Should the owner or owner's agent cost of any care, handestruction, or removal.	dling, application of remedial measure DTIFICATION COMPLETE SPECIFIED ACTION No. Days):  ACKNOWLEDGMENT OF RECE	is, disposal, or other action incurred in	connection with the remedial action,			
OTHER:  Should the owner or owner's agent cost of any care, handestruction, or removal.  17. AFTER RECEIPT OF THIS NO WITHIN (Specify No. Hours or I	OTIFICATION COMPLETE SPECIFIED ACTION No. Days):  ACKNOWLEDGMENT OF RECE I hereby acknowledge	18. SIGNATURE OF OFFICER:  IPT OF EMERGENCY ACTION NOTIFICATION receipt of the foregoing notification.	connection with the remedial action,			
OTHER:  Should the owner or owner's agent cost of any care, handestruction, or removal.  17. AFTER RECEIPT OF THIS NO WITHIN (Specify No. Hours or I	OTIFICATION COMPLETE SPECIFIED ACTION No. Days):  ACKNOWLEDGMENT OF RECE I hereby acknowledge	18. SIGNATURE OF OFFICER:  IPT OF EMERGENCY ACTION NOTIFICATION or receipt of the foregoing notification.  DATE AN	connection with the remedial action,			

FIGURE C-26: PPQ Form 523, Emergency Action Notification

## PPQ Form 530, Limited Permit

The following is an example of a limited permit.

<u>.</u>	
	U.S. DEPARTMENT OF AGRICULTURE ANIMAL AND PLANT HEALTH INSPECTION SERVICE PLANT PROTECTION AND QUARANTINE PROGRAMS  HYATTSVILLE, MARYLAND 20782  LIMITED PERMIT  This permit must be surrendered to the consignee at destination of shipment.
	This permit authorizes the movement of the NONCERTIFIED articles described below to a specified destination for limited handling, utilization, or processing, or for treatment. The movement of such articles is regulated by Federal or State cooperative domestic plant quarantines.  2. VOID AFTER
	3. NAME OF CONSIGNOR
	4. SHIPPING POINT
	5. NAME AND ADDRESS OF CONSIGNEE
	6. VEHICLE LICENSE NO. & STATE 7. R. R. CAR INITIALS & NO.
	8. DESCRIPTION
	QUANTITY ARTICLE REMARKS A B C
	9. SIGNATURE OF ISSUING INSPECTOR
	ENDODOSMENT
	ENDORSEMENT  The above described shipment was received by the designated consignee, and was handled in the manner approved under the provisions of all applicable Federal or State cooperative
	domestic plant quarantines.  10. DATE RECEIVED
	10. DATE RECEIVED

FIGURE C-27: PPQ Form 530, Limited Permit

## **PPQ Form 540, Certificate**

The following is an example of a certificate.

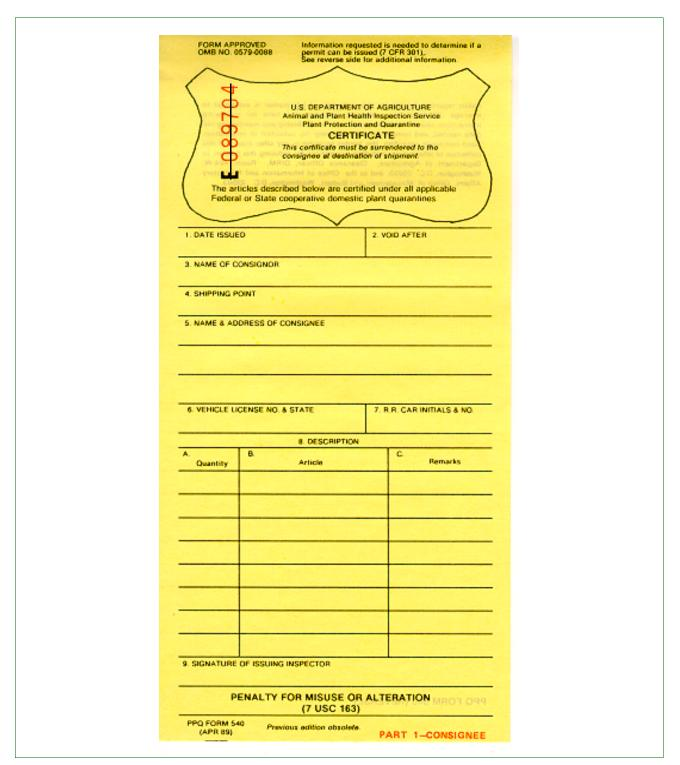


FIGURE C-28: PPQ Form 540, Certificate

## **APHIS Forms**

## **APHIS Form 2060, Environmental Monitoring Form**

The following is an example of an environmental monitoring form.

7. Sam			2. State	e 3.	County	4.	Site	Identifi	cation	5.		ollected DA-YR	Tim	e Collected
7. Sam			,											
	ple Description	8. DISTAI	Locat	tion DIRECTION	9.	Pestici	de	10.	Formulat	ion		Applicati	on Rate	Sample Type
				1 1			***************************************							Priority Routine
13.					Dates	Treati	nent Ap	plied						
Month	Day Month	2 Day	Month	3 Day	Month 4	Day	Month	5 Day	Month	6	Day Me	onth D	ay Mor	ath Day
						-							1	
14:Totai Trimnts	15. Time of Last Treatment	16. Soi	l Type (f	from county s	oil survey)	17. <b>I</b>	and Slo (Degree		8. Las	t Rain	fall   AMT.	19. SPEED	Wind DIRECTION	20. Rel. Hum.
21.	Water	r Body			22.				Water		-11		1	23. Average Air
(Poo	Type ol, Pond, Reservoir, Well, .	Stream, etc.)	(Az	Size cres or Width)	Depth (Feet)	Veloci (Ft./Mir	ty n.)	Temp.		(include fore	pH decimal pt.)   Afte	- 1 '	Dissolved Oxygen (mg/L)	Temp. (°F)
24. Ren	narks (e.g. Sketch o	f site, unus	rual occur	rences, addit	ional informa	tion uniq	nue to san	nple, etc.)			25	at.	<del></del>	
26.	Na	me of Co	llector (4	type or print)			27		tials	28.	Teleph	one Numi	ber of Col	lector
26. 29. I			ollector (1	FO	OR LABC			USE (	ONLY	28.	Public reporting	burden for this	collection of is	aformation is
	Na Date Sample Received	3	30.	FO		31.			ONLY		Public reporting	burden for this	s collection of is per response, in ne existing data	

FIGURE C-29: APHIS Form 2060, Environmental Monitoring Form

#### Guidelines

Every sample must be accompanied by a completed APHIS Form 2060. The present guidelines are generic and will be superseded by specific instructions included in an Environmental Monitoring Plan for a particular program or operation. If you have any questions about how to fill out the form, or any other questions about monitoring, please call the Environ. Monitoring Team at 301-734-7175

- Program: Enter the most accurate description, or a commonly used acronym, of program.
- State: The two letter postal abbreviation of the state in which the sample was collected.
- County: The county in which the sample was collected.
- Site ID: Assign a number which uniquely identifies the site (can be alphanumeric) Date Collected: The date that the sample was collected.
- Time Collected: The time the sample was collected, using a 24 hour clock
- Sample Description: Enter what the sample is (e.g., soil, sediment, water, grass, dye card, grasshoppers).

  Location: The distance (in feet) and direction (e.g., 242 degrees as measured with a compass) from the nearest point of the treatment block to the site where the sample was collected.
- Pesticide: The name of the pesticide for which the laboratory should analyze if analyses for more than one pesticide are necessary, list the other pesticides in the Remarks block
- 10. Formulation: The formulation of the pesticide used (e.g., emulsiriable concentrate, wettable powder).
- Application

Method: The method used to apply the pesticide (e.g., fixed wing aircraft, highboy, backpack sprayer, drench).

Rate: The rate at which the pesticide is applied (e.g., pounds a.i. per acre).

12. Sample Type: Check off the appropriate box: Sample types are usually defined as follows:

Priority: Samples collected to respond to any reported or observed adverse impact (e.g., bird kill, fish kill, public health concern, property damage).

Routine: All samples not considered priority samples

- 13. Dates Treatment Applied: The dates treatments applied. If more than 8, then list additional in Remarks block
- 14. Total Treatments: Enter the total number of treatments.
  15. Time of Last Treatment: The time of day that the last treatment was completed (use 24 hour clock).
- 16. Soil Type: Enter the type of soil (e.g., sandy loam).
- 17. Land Slope: Enter the slope, measured from the treatment block to the sample collection site (positive degrees above horizontal for an incline or negative degrees below horizontal for a decline).
- 18. Last Rainfall: The date and amount of the last rainfall before the sample collection
- The speed (mph) and direction (e.g., 320 degrees as measured with a compass) from which the wind was coming 19. Wind at the time of the last treatment.
- 20. Rel. Humidity: The relative humidity of the air, measured as a percentage (e.g. 75%) at the time of the last freatment.
- Water Body:

Type: Examples; pool, lake, river. Size: Surface area (acres) or width (feet).

22. Water:

Depth: Average depth (feet).

Velocity: At the sample collection site (feet per minute)

Temp.: Water temperature (°F). pH Values:

Before: The pH of the water sample

After: If a pH adjustment is required to stabilize the sample, enter the pH of the sample after the adjustment.

Dissolved Oxygen: Enter the oxygen content of the water sample

- 23. Average Air Temp.: Enter the air temperature at the time of the last treatment.
  24. Remarks: Additional information concerning the location of the sampling site (sketch of the site or attach a map), weather conditions (additional wind speeds and directions, gusts, cloud cover), circumstances relevant to the results of the sample analysis, and who to report results to if different from collector.
- 25. Latitude and Longitude: Coordinates of sampling site as determined by GPS unit.
- 26. Name of Collector: Print submitter's name.
- Initials: Submitter's initials in script.
- 28. Telephone Number of Collector: include area code.

#### Distribution

Laboratory (original) - submit to the USDA-APHIS National Monitoring and Residue Analysis Laboratory (NMRAL), 3505-25th Avenue,

Building 4, Gulfport, Mississippi, 39501, c/o Environmental Monitoring Coordinator.

Headquarters (yellow copy) - mail to: USDA-APHIS-PPQ, 4700 River Road, Unit 150, Riverdate, MD 20737, along with any attached

maps or other documentation.

Collector (pink copy) - the collector will keep this copy on file for reference.

Sample (blue copy) - package with the individual sample so that if several samples are being shipped in the same container, each form will be associated with it's corresponding sample

## **Regional Office Forms**

## **Imported Fire Ant Quarterly Report**

The following is an example of an Imported Fire Ant Quarterly Report.

IMPORTED FIRE ANT QUARTERLY REPORT
STATE
DATES

ACTIVITY	Month 1	Month 2	Month 3	TOTAL
REGULATORY				
Number of Establishment Visits				
New Compliance Agreements Issued				
Number of Media/Soil Samples Taken				
Number of Highway Blitzes				
Number of Blitz Trucks Inspected		,		
Incidents Reported to IES				
Staff Years spent on IFA regulatory				
SURVEY				
Number of Counties Surveyed				
Number of Sites Surveyed				
Number of Establishments Surveyed				
Number of Bait Stations Installed				
Number of New Isolated Sites Detected				
New Infested Sites Within 3-5 miles of Quarantine Area				
Number of New Counties Infested				
Number of New Partial Counties Infested				
NARRATIVE				
(Regulatory and/or Survey comments)				

FIGURE C-31: Imported Fire Ant Quarterly Report

## **Other Forms**

## **Bulk Density Determination Form**

The following is an example of a Bulk Density Determination Form.

Bulk Density Determination Form	
NURSERY:	
MAILING ADDRESS:	
PHYSICAL ADDRESS:	
Introduction and the second se	
PHONE: ()	
DATE SAMPLE COLLECTED:	
RESULTS RETURNED TO ATTN. OF:	
BASIC MEDIA COMPONENTS:	
REMARKS:	
·	

FIGURE C-32: Bulk Density Determination Form

## **Rubber Stamp**

The following is an example of a rubber stamp imprint.




FIGURE C-33: Rubber Stamp



# Appendix D

## Minimum Allowable Rates for IFA Quarantine Treatments

## Introduction

There are currently (April 2004) five chemicals that are used in the Federal IFA Quarantine for treatment of containerized nursery stock. This type of stock is the most commonly tested for compliance with the quarantine. Of these products, the most commonly used are chlorpyrifos and bifenthrin, and for these we have good data to support a minimum standard for chemical analysis. For the others we have not determined minimum concentrations required to eliminate IFA.

Chemical	Approximate Minimum Rate
Bifenthrin	5 ppm
Chlorpyrifos	10 ppm
Diazinon	(not available)
Fipronil	(not available)
Tefluthrin	(not available)

While these minimums are suggested for compliance with the quarantine, detection of levels lower than those suggested should be evaluated with consideration for variables that will affect the analysis. Type of potting media (or soil), age of treatment, analysis method, and other variables may affect the residue level detected.

Additions or changes to this list of minimum requirements will be made as they become available.



# **Appendix E**

## A Quarantine Map Illustrating Areas Regulated for Imported Fire Ant

## **Website**

Refer to the online Imported Fire Ant Quarantine Map for the most current information.

Imported Fire Ant





Numerics	— Airansas, 15
	audience, 1-1, 1-2
7 CFR 301 Subpart Imported Fire Ant, 1-3	authority, 1-3
7 CFR 301.81, 3-12, 3-15, A-1	
	В
A	bait traps, 2-7
age of treatment, D-1	bait/attractant trap surveys, 2-1
agricultural seal, 3-5, 3-6, 3-8	bait/attractant traps, 2-6
Alabama, 1-3	baled hay and straw, C-3
alates, 1-4	baled hay, 3-1
alcohol, 2-7, 3-17	balled and burlapped (B&B) nursery stock, A-2, C-12
allergic reactions, 1-1	0-12
analysis method, D-1	bifenthrin for treating plants in 3-4 quart containers, A-2 minimum allowable rates, D-1
Analytical and Natural Products Chemistry Lab, 3-19	bills of lading, 3-14
Animal and Plant Health Inspection Service (APHIS), 1-1	blueberries, C-5
ANPCL, 3-19	border interceptions, 3-11
ant population, 2-7	brood production, 1-4
apartment complexes, 2-1, 2-5	brood, 1-4, 1-5
APHIS (Animal and Plant Health Inspection Service), 1-1	bulk density, A-2
APHIS collaborator, 3-10	C
APHIS Form 2060, C-29	C
approved chemicals, 3-18	California, 1-3
approved laboratories, 3-1	calves, 1-1
approved treatments, 3-7	canned meat, 2-6

Arkansas, 1-3

catchment facilities, 3-17	description of IFA castes and life stages, 1-4
cattle feeding operations, 2-4	destination checks, 3-11
certificate, 1-2, C-28	destination inspector, 3-11
certification period, A-3	destination site, 3-8
certifying regulated articles, 3-2	destroying infested shipments, 3-6
chemical analysis, D-1	detection survey, 2-1
chemical treatment, 3-6, 3-7  chlorpyrifos	diazinon for treating plants in 3-4 quart containers, A-2 minimum allowable rates, D-1
emulsifiable, A-3 for treating balled and burlapped nursery	dip & drench nursery inspections, 3-17
stock, A-2 minimum allowable rates, D-1	distant disposal site, 3-6
citrus, 1-1	distribution, 1-3
city parks, 2-5	docks, 2-1
collection site, 3-19	dosage, A-3
colonies, 2-7	
colony, 1-4	E
compliance agreement cancellation of, 3-15 examples of, C-3 to C-25 for establishments using certificates, 3-2 issuing, 3-15 referred to in report of violation, 3-12 stipulation in, 3-10	EAN, 3-5, 3-6, 3-7, 3-8, 3-9, 3-12 egg production, 1-4 eggs, 1-4, 1-5, 3-4
containerized nursery stock, 3-19, C-7, D-1	emergency action notification, 1-2, 3-4, 3-5 to 3-9, C-26
corn chips, 2-6	entomologists, 2-1
corn oil, 2-6	environmental monitoring form, C-29
corn, 1-1	equipment, soil moving, 2-4
corrective actions, 3-9	eradication programs, 2-6
cotton cosmetic pad, 2-6	exposure period, A-3
county extension agents, 2-1	
CPHST, 3-19	F
	Federal Insecticide, Fungicide, and Rodenticide
D	Act, 3-15
deer, 1-1	Federal Plant Pest Act, 3-10
delimiting survey, 2-6	federal regulatory officers, 1-1
	field-grown nursery stock, C-12

Index-3

```
FIFRA, 3-15
                                                       human health hazard, 1-1
filter paper, 2-6
                                                       Hymenoptera, 2-7
final disposition, 3-10
fipronil
 minimum allowable rates, D-1
flags, 2-6, 2-7
                                                       IFA
                                                         as a human health hazard, 1-1
Florida Department of Agriculture and Consumer
                                                         attacks, 1-1
 Services, 3-16
                                                         attractants, 2-6
                                                         brood, 1-4, 1-5
Florida, 1-3, 2-7
                                                         colonies, 2-7
                                                         colony, 1-4
                                                         compliant nurseries, 3-16
                                                         dip & drench nursery inspections, 3-17
                                                         distribution, 1-3
G
                                                         eggs, 1-4, 1-5, 3-4
                                                         infestations, 1-1
garden center, A-2
                                                         interception, 3-18
                                                         keys, 2-7
gaster, 1-4
                                                         larvae, 1-4, 1-5, 3-4
                                                         life history, 1-4
Gelman® dishes, 2-6
                                                         life stages, 3-2
                                                         major workers, 1-4
generally infested area, 2-1
                                                         minor workers, 1-4
                                                         mounds, 1-4, 2-1, 2-7
Georgia, 1-3
                                                         nests, 1-1, 1-4
                                                         populations, 2-2
gloves, latex, 2-6
                                                         pupae, 1-5, 3-4
                                                         quarterly report, C-31
golf courses, 2-4
                                                         queens, 1-4, 3-1
                                                         reproducing colonies, 3-1, 3-4
GPS unit, 2-3, 2-5
                                                         reproductives, 1-4
                                                         spread of, 3-6, 3-7, 3-8
grass sod, 3-1, 3-4, C-17
                                                         stamp, 3-17
                                                         sticker, 3-17
greenhouse grown plants, C-19
                                                         taxonomy. 2-7
                                                         workers, 1-4, 3-4
greenhouse producer, A-2
                                                       IFA-free nursery inspections, 3-16
grid pattern, 2-7
                                                       IFA-free nursery stock, 1-1
ground water, 3-17
                                                       index card, 2-6
                                                       infestations, 2-1
Н
                                                       insecticidal treatment, A-3
                                                       intercepting inspector, 3-3, 3-11
hay, 2-4, 3-1
                                                       intercepting officer, 3-11
high voltage powerline rights of way, 2-5
                                                       interstate movement, 3-1, 3-2
highway maintenance district offices, 2-1
                                                       investigation forms, 3-19
horse farms, 2-4
                                                       invoices, 3-14
houseplants, 3-1
                                                       issuing inspector, 3-3, 3-11
```

	— minor workers, 1-4	
K	Mississippi, 1-3	
keys, 2-7	mitigative measures, A-3	
	Mobile, Alabama, 1-3	
L	monitoring of movement, 3-10	
landscape/yard services, 2-1	mounds, 1-4, 2-1, 2-3, 2-4, 2-5, 2-7	
landscaped office buildings, 2-5	movement of regulated articles, 3-11	
landscaper, A-2	Myrmicinae, 2-7	
large block design survey, 2-2		
larvae, 1-4, 1-5, 3-4	N	
latex gloves, 2-6	natural gas rights of way, 2-5	
leading edge of infestation, 1-1	nests, 1-1, 1-4	
leading edge, 2-2	New Mexico, 1-3	
life history, 1-4	new roads, 2-1	
Limited Permit, 3-5, 3-6, 3-7, 3-8	newly mated queen, 1-4	
limited permit, 1-2, 3-5 to 3-7, 3-11, C-27	NMRAL, 3-19	
liquid drenches, 3-17	noncompliance, 3-10	
livestock industry groups, 2-1	North Carolina, 1-3	
loading areas, 3-17	nurseries, 2-1, 2-4, 2-6	
Louisiana, 1-3	nursery producer, A-2	
	nursery stock, 2-4, 3-18, D-1	
M	nurseryman, 3-17, 3-18	
major workers, 1-4	<del>-</del>	
majors, 1-4	0	
malls/shopping centers, 2-5	office buildings, 2-5	
manifests, 3-14	oil	
mated queen, 1-4	corn, 2-6 olive, 2-6	
mating flights, 1-4	peanut, 2-6	
media samples, 3-19	Oklahoma, 1-3	
minims, 1-4	okra, 1-1	
minimum requirements, D-1	olive oil, 2-6	

open areas along streams, 2-5	PPQ Form 523, 1-2, 3-4, 3-9, 3-14, C-26
open lands, 2-3	PPQ Form 530, 1-2, 3-5 to 3-8, 3-11, C-27
orchards, 2-3	PPQ Form 540, 1-2, 3-3, C-28
outer limits of the infestation, 2-3	PPQ Officer, 3-10
	PPQ regional offices, 2-5, 3-2
P	PPQ State Plant Health Director, 3-14, 3-19
•	PPQ Treatment Manual, 3-7
packing lists, 3-14	prenumbered IFA sticker, 3-17
Paraguay River floodplain, 1-3	printed certificates, 3-2, 3-15
parks, 2-1	Program Aid 1736, A-2, A-3
pastures, 2-1, 2-3	Program Aid No. 1736, A-1
peanut oil, 2-6	prohibited material, 3-7
pecan cookie pieces, 2-6	protection from exposure, 3-10
permits, 3-14	public recreation areas, 2-5
pest control operators, 2-1	Puerto Rico, 1-3
pest risk, 3-14	pupae, 1-5, 3-4
pigs, 1-1	purpose, 1-2
pipelines, 2-1	
Plant Protection Act (7 USC 7701), 1-3	
plant regulatory officials, 3-3	Q
plants with roots, 3-1, 3-4	quail, 1-1
plastic dishes, 2-6	quarantine map, 1-3, E-1
polystyrene plastic dishes, 2-6	quarantine treatments, D-1
ponds, 2-3	queens, 1-4, 3-1
potting media, 3-19, D-1	
potting soil, 3-1	R
power line right of ways, 2-1	N.
PPQ Form 2060, 1-2	railroad rights of way, 2-5
PPQ Form 244, 3-5 to 3-8, C-1	railroad shipping yards, 2-4
PPQ Form 518, 1-2, 3-7, 3-12, 3-14, C-2	railroad yards, 2-1
PPQ Form 519, C-3	Regional Office forms, C-31
	regulated area, 2-1, 3-1

regulated articles examples of, 2-4	small area control programs, 2-6
issuing an EAN for, 3-9 limited permits for, 3-11	small block design survey, 2-3
list of, 3-1 locations likely to receive, 2-3, 2-4, 2-5	sod producer, A-2
regurgitated liquids, 1-4	sod, 2-4
remedial measures, 3-9	soil bin, 3-17, 3-18
report of violation, 1-2, 3-7, 3-12, C-2	soil corer, 3-19
report of violation, 1-2, 3-7, 3-12, 0-2	soil moving equipment, 2-4, 3-1, C-24
	soil receipts, 3-17, 3-18
reproducing colonies, 2-3, 2-4, 3-1, 3-4	soil samples, 3-17
reproducing queen, 2-3, 2-4	soil sampling procedures and monitoring form, 1-2
reproductive ants, 1-4	soil, 3-1, C-21
reproductives, 1-4	soil/media samples, 3-19
request for reinstatement, 3-18	Solenopsis geminata, 2-7
residential areas, 2-6	Solenopsis invicta x richteri hybrid, 1-3
residue level, D-1	Solenopsis invicta, 1-1, 1-3, 1-4
retail stores, 2-4	Solenopsis richteri, 1-1, 1-3, 1-4
root ball, 3-19	Solenopsis species, 2-7
rubber stamp certificates, 3-2	solid attractants, 2-6
rubber stamp, 3-11	South America, 1-3
rural areas, 2-3, 2-4	South Carolina, 1-3
S	soybeans, 1-1
3	spade, 3-19
safeguards, 3-9, 3-10	Special Inspection Report, 3-17
scope, 1-2	specimen slips, 3-17
sector, 2-4	spray records, 3-18
sectors, 2-2	stamp/certificate number disbursement, 3-15
sheep, 1-1	stamps, 3-15
shipping areas, 3-18	state contacts, B-1
shipping documents, 3-2, 3-3, 3-12	state cooperators, 2-5
shipping yards, 2-4	state inspector, A-3
SIR, 3-17, 3-18	State Plant Health Director, 3-14, 3-19
sites of new construction, 2-1	state plant regulatory official, 3-7, 3-8

```
state regulatory officers, 1-1
                                                      trapping grid, 2-7
state regulatory officials, B-1
                                                      Treatment Manual, 3-7
stingers, 1-4
                                                      treatment records, 3-18
straw, 3-1
                                                      treatment site, 3-7
stream banks, 2-3
                                                      treatments, 3-9
suburban areas, 2-5
                                                      truck shipping yards, 2-4
supplies for the delimiting survey, 2-6
surface water, 3-17
                                                      U
survey
 area, 2-7
                                                      urban areas, 2-3, 2-5
 maps, 2-2, 2-3
                                                      USDA investigator, 3-18
                                                      USDA PPQ officials, A-3
T
                                                      USDA-APHIS State Plant Health Directors, B-5
taxonomy, 2-7
                                                      used soil moving equipment, C-24
tefluthrin
 minimum allowable rates, D-1
telephone repair services, 2-1
Tennessee, 1-3
                                                      violations, 3-19
Texas, 1-3, 2-7
                                                      visual survey, 2-1
transit inspection locations, 3-4
transit locations, 3-12
transportation vehicles, 3-18
                                                      warehouses, 2-1
transporting agency, 3-6
                                                      workers, 1-4
```