HIGHLIGHTS OF PRESCRIBING INFORMATION

These highlights do not include all the information needed to use Hizentra safely and effectively. See full prescribing information for Hizentra.

Hizentra, Immune Globulin Subcutaneous (Human), 20% Liquid Initial U.S. Approval: 2010

-----INDICATIONS AND USAGE-

Hizentra is an Immune Globulin Subcutaneous (Human) (IGSC), 20% Liquid indicated for the treatment of primary immunodeficiency (PI) in adults and pediatric patients 2 years of age and older (1).

----DOSAGE AND ADMINISTRATION-

For subcutaneous infusion only. Do not inject into a blood vessel. Start treatment with Hizentra 1 week after the patient's last Immune Globulin Intravenous (Human) (IGIV) infusion, when the patient has received IGIV infusions at regular intervals for at least 3 months.

Dosage (2.2)

 <u>Calculate the initial weekly dose of Hizentra</u> needed to achieve a systemic serum IgG exposure (area under the concentration-time curve [AUC]) not inferior to that of the previous IGIV treatment.

Initial dose = <u>Previous IGIV dose (in grams)</u> x 1.53 No. of weeks between IGIV doses

To convert the dose in grams to milliliters (mL), multiply the calculated dose (in grams) by 5.

 Adjust the dose of Hizentra over time based on clinical response and serum IgG trough levels.

Measure the serum IgG trough level during IGIV therapy prior to switching to Hizentra and again after 2 to 3 months of treatment with Hizentra. Adjust the dose to achieve a serum IgG trough level that is approximately 290 mg/dL higher than the last trough level during prior IGIV therapy.

Administration (2.3)

- Infusion sites Abdomen, thigh, upper arm, and/or lateral hip. Use up to 4 injection sites simultaneously, with at least 2 inches between sites.
- Infusion volume For the first infusion, up to 15 mL per injection site.
 This may be increased to 20 mL per site after the fourth infusion and to a maximum of 25 mL per site as tolerated.
- Infusion rate For the first infusion, up to 15 mL/hr per site. This may be increased, to a maximum of 25 mL/hr per site as tolerated. However, the maximum flow rate is not to exceed a total of 50 mL/hr for all sites combined.

-----DOSAGE FORMS AND STRENGTHS-----

0.2 g/mL (20%) protein solution for subcutaneous injection (3)

----CONTRAINDICATIONS ----

- Anaphylactic or severe systemic reactions to human immune globulin or components of Hizentra, such as polysorbate 80 (4)
- Hyperprolinemia (Hizentra contains the stabilizer L-proline) (4)
- IgA-deficient patients with antibodies against IgA and a history of hypersensitivity (4)

----WARNINGS AND PRECAUTIONS-----

- IgA-deficient patients with anti-IgA antibodies are at greater risk of severe hypersensitivity and anaphylactic reactions. Discontinue use if hypersensitivity reaction occurs (5.1).
- Thrombotic events have been reported with the use of immune globulin products, including Hizentra (5.2).
- Aseptic meningitis syndrome has been reported to occur with IGIV or IGSC treatment (5.3).
- Monitor patients for reactions reported to occur with IGIV treatment that may occur with IGSC treatment, including renal dysfunction/failure, thrombotic events, hemolysis, and transfusion-related acute lung injury (TRALI) (5.4).
- Products made from human plasma can contain infectious agents, e.g., viruses and, theoretically, the Creutzfeldt-Jakob disease (CJD) agent (5.5).

---ADVERSE REACTIONS---

The most common adverse reactions, observed in \geq 5% of study subjects, were local reactions (i.e., swelling, redness, heat, pain, and itching at the injection site), headache, diarrhea, fatigue, back pain, nausea, pain in extremity, cough, rash, pruritus, vomiting, abdominal pain (upper), migraine, and pain (6).

To report SUSPECTED ADVERSE REACTIONS, contact CSL Behring Pharmacovigilance at 1-866-915-6958 or FDA at 1-800-FDA-1088 or www.fda.gov/medwatch.

-----DRUG INTERACTIONS-----

The passive transfer of antibodies may:

- Lead to misinterpretation of the results of serological testing (5.6, 7.2).
- Interfere with the response to live virus vaccines (7.1).

-----USE IN SPECIFIC POPULATIONS-----

- Pregnancy: No human or animal data. Use only if clearly needed (8.1).
- Pediatric: No pediatric-specific dose requirements are necessary to achieve the desired serum IgG levels (8.4).

See 17 for PATIENT COUNSELING INFORMATION and the accompanying FDA-approved patient labeling.

Revised: Month 2011

FULL PRESCRIBING INFORMATION: CONTENTS*

- 1 INDICATIONS AND USAGE
- 2 DOSAGE AND ADMINISTRATION
 - 2.1 Preparation and Handling2.2 Dosage
 - 2.3 Administration
- 3 DOSAGE FORMS AND STRENGTHS
- 4 CONTRAINDICATIONS
- 5 WARNINGS AND PRECAUTIONS
 - 5.1 Hypersensitivity
 - 5.2 Thrombotic Events
 - 5.3 Aseptic Meningitis Syndrome (AMS)
 - 5.4 Reactions Reported to Occur With IGIV Treatment
 - 5.5 Transmissible Infectious Agents
 - 5.6 Laboratory Tests
- 6 ADVERSE REACTIONS
 - 6.1 Clinical Trials Experience
 - 6.2 Postmarketing Experience
- 7 DRUG INTERACTIONS
 - 7.1 Live Virus Vaccines
 - 7.2 Serological Testing

8 USE IN SPECIFIC POPULATIONS

- 8.1 Pregnancy
- 8.3 Nursing Mothers
- 8.4 Pediatric Use
- 8.5 Geriatric Use
- 11 DESCRIPTION
- 12 CLINICAL PHARMACOLOGY
 - 12.1 Mechanism of Action
 - 12.3 Pharmacokinetics
- 13 NONCLINICAL TOXICOLOGY

13.2 Animal Toxicology and/or Pharmacology

- 14 CLINICAL STUDIES
 - 14.1 US Study
 - 14.2 European Study
- 15 REFERENCES
- 16 HOW SUPPLIED/STORAGE AND HANDLING
 - 16.1 How Supplied
 - 16.2 Storage and Handling

17 PATIENT COUNSELING INFORMATION

* Sections or subsections omitted from the full prescribing information are not listed.

Page 2

FULL PRESCRIBING INFORMATION

INDICATIONS AND USAGE

2 3

1

4 5

6

7

8

9

1

Hizentra is an Immune Globulin Subcutaneous (Human) (IGSC), 20% Liquid indicated as replacement therapy for primary humoral immunodeficiency (PI) in adults and pediatric patients 2 years of age and older. This includes, but is not limited to, the humoral immune defect in congenital agammaglobulinemia, common variable immunodeficiency, X-linked agammaglobulinemia, Wiskott-Aldrich syndrome, and severe combined immunodeficiencies.

10 11

12 13

DOSAGE AND ADMINISTRATION 2

For subcutaneous infusion only. Do not inject into a blood vessel.

14 15 16

17

18

2.1 Preparation and Handling

Hizentra is a clear and pale vellow to light brown solution. Do not use if the solution is cloudy or contains particulates.

19 20

• Prior to administration, visually inspect each vial of Hizentra for particulate matter or discoloration, whenever the solution and container permit.

21 22

• Do not freeze. Do not use any solution that has been frozen.

23 24

• Check the product expiration date on the vial label. Do not use beyond the expiration date.

25

• Do not mix Hizentra with other products.

26 27

• Do not shake the Hizentra vial.

28 29 • Use aseptic technique when preparing and administering Hizentra. The Hizentra vial is for single-use only. Discard all used administration supplies and any unused product immediately after each infusion in accordance with local requirements.

30

31 32

33

34

35 36

37

38

39

2.2 Dosage

The dose should be individualized based on the patient's clinical response to Hizentra therapy and serum immunoglobulin G (IgG) trough levels.

Start treatment with Hizentra 1 week after the patient's last Immune Globulin Intravenous (Human) (IGIV) infusion. Before receiving treatment with Hizentra, patients need to have received IGIV treatment at regular intervals for at least 3 months. Before switching to Hizentra, obtain the patient's serum IgG trough level to guide subsequent dose adjustments (see below under Dose Adjustment).

40 41 42

43

Establish the initial weekly dose of Hizentra by converting the monthly IGIV dose into a weekly equivalent and increasing it using a dose adjustment factor. The goal is to

achieve a systemic serum IgG exposure (area under the concentration-time curve [AUC]) not inferior to that of the previous IGIV treatment (see *Pharmacokinetics* [12.3]).

45 46 47

48

49

44

Initial Weekly Dose

To calculate the initial weekly dose of Hizentra, divide the previous IGIV dose in grams by the number of weeks between doses during the patient's IGIV treatment (e.g., 3 or 4); then multiply this by the dose adjustment factor of 1.53.

50 51 52

Initial Hizentra dose = <u>Previous IGIV dose (in grams)</u> x 1.53 Number of weeks between IGIV doses

53 54 55

To convert the Hizentra dose (in grams) to milliliters (mL), multiply the calculated dose (in grams) by 5.

565758

59

60

61

62

Dose Adjustment

Over time, the dose may need to be adjusted to achieve the desired clinical response and serum IgG trough level. To determine if a dose adjustment should be considered, measure the patient's serum IgG trough level 2 to 3 months after switching from IGIV to Hizentra. The target serum IgG trough level on weekly Hizentra treatment is projected to be approximately 290 mg/dL higher than the last trough level during prior IGIV therapy.

63 64 65

66

67

68 69

70

71

To adjust the dose based on trough levels, calculate the difference (in mg/dL) between the patient's serum IgG trough level and the target IgG trough level. Then find this difference in Table 1 (Column 1) and, based on the patient's body weight, the corresponding amount (in mL) by which to increase (or decrease) the weekly dose. The patient's clinical response should be the primary consideration in dose adjustment. Additional dosage increments may be indicated based on the patient's clinical response (infection frequency and severity).

78 79

80

81

82 83

84

85

86

87 88

89

Table 1: Adjustment (±mL) of the Weekly Hizentra Dose Based on the Difference (±mg/dL) From the Target Serum IgG Trough Level

Difference	Body Weight (kg)												
From Target IgG Trough	10	15	20	30	40	50	60	70	80	90	100	110	120
Level (mg/dL)		Dose Adjustment (mL per Week)*											
100	1	1	2	3	4	5	6	7	8	8	9	10	11
150	1	2	3	4	6	7	8	10	11	13	14	15	17
200	2	3	4	6	8	9	11	13	15	17	19	21	23
250	2	4	5	7	9	12	14	16	19	21	23	26	28
300	3	4	6	8	11	14	17	20	23	25	28	31	34
350	3	5	7	10	13	16	20	23	26	30	33	36	39
400	4	6	8	11	15	19	23	26	30	34	38	41	45
450	4	6	8	13	17	21	25	30	34	38	42	46	51
500	5	7	9	14	19	23	28	33	38	42	47	52	56

^{*} Dose adjustment in mL is based on the slope of the serum IgG trough level response to Hizentra dose increments (5.3 mg/dL per increment of 1 mg/kg per week).

For example, if a patient with a body weight of 70 kg has an actual IgG trough level of 900 mg/dL and the target trough level is 1000 mg/dL, this results in a difference of 100 mg/dL. Therefore, increase the weekly dose of Hizentra by 7 mL.

Monitor the patient's clinical response, and repeat the dose adjustment as needed.

Dosage requirements for patients switching to Hizentra from another IGSC product: If a patient on Hizentra does not maintain an adequate clinical response or a serum IgG trough level equivalent to that of the previous IGSC treatment, the physician may want to adjust the dose. For such patients, Table 1 also provides guidance for dose adjustment if their desired IGSC trough level is known.

90 91

92

93

94 95

Measles Exposure

If a patient is at risk of measles exposure (i.e., due to an outbreak in the US or travel to endemic areas outside of the US), the weekly Hizentra dose should be a minimum of 200 mg/kg body weight for two consecutive weeks. If a patient has been exposed to measles, ensure this minimum dose is administered as soon as possible after exposure.

96 97

2.3 Administration

98 99

Hizantra is intended for weakly subautaneous administration using an infusion r

Hizentra is for subcutaneous infusion only. Do not inject into a blood vessel.

100 101 Hizentra is intended for weekly subcutaneous administration using an infusion pump. Infuse Hizentra in the abdomen, thigh, upper arm, and/or lateral hip.

102103104

• Injection sites – A Hizentra dose may be infused into multiple injection sites. Do not use more than 4 sites simultaneously. However, if more injection sites are needed for the full weekly dose, they can be used consecutively. Injection sites should be at least 2 inches apart. Change the actual site of injection with each weekly administration.

107 108 109

105106

• Volume – For the first infusion of Hizentra, do not exceed a volume of 15 mL per injection site. The volume may be increased to 20 mL per site after the fourth infusion and to a maximum of 25 mL per site as tolerated.

110111112

113

114

Rate – For the first infusion of Hizentra, the maximum recommended flow rate is 15 mL per hour per site. For subsequent infusions, the flow rate may be increased to a maximum of 25 mL per hour per site as tolerated. However, the maximum flow rate is not to exceed a total of 50 mL per hour for all sites combined at any time.

115116

Follow the steps below and use aseptic technique to administer Hizentra.

117 118 119

120

1. **Assemble supplies** — Gather the Hizentra vial(s), disposable supplies (not provided with Hizentra), and other items (infusion pump, sharps or other container, patient's treatment diary/log book) needed for the infusion.

121 122 123

2. Clean surface – Thoroughly clean a flat surface using an alcohol wipe.

124125126

3. **Wash hands** – Thoroughly wash and dry hands. The use of gloves when preparing and administering Hizentra is optional.

127 128 129

130

4. **Check vials** – Carefully inspect each vial of Hizentra. Do not use the vial if the liquid looks cloudy, contains particles, or has changed color, if the protective cap is missing, or if the expiration date on the label has passed.

132

133 134

135 136

137 138

139 140 141

142 143

144 145 146

147 148

149 150 151

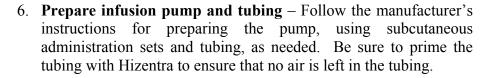
152 153

154 155 156

157 158 159 5. Transfer Hizentra from vial(s) to syringe

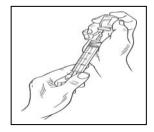
- Remove the protective cap from the vial to expose the central portion of the rubber stopper of the Hizentra vial.
- Clean the stopper with an alcohol wipe and allow it to dry.
- Attach a sterile transfer needle to a sterile syringe. Pull back on the plunger of the syringe to draw air into the syringe that is equal to the amount of Hizentra to be withdrawn.
- Insert the transfer needle into the center of the vial stopper and, to avoid foaming, inject the air into headspace of the vial (not into the liquid).
- Withdraw the desired volume of Hizentra.

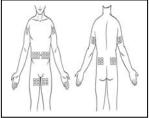
When using multiple vials to achieve the desired dose, repeat this step.

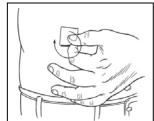


7. Prepare injection site(s)

- The number and location of injection sites depends on the volume of the total dose. Infuse Hizentra into a maximum of 4 sites simultaneously; each injection site should be at least 2 inches apart.
- Using an antiseptic skin preparation, clean each site beginning at the center and working outward in a circular motion. Allow each site to dry before proceeding.







161

162 163

164 165 166

172 173 174

175 176 177

178 179

184 185 186

187 188 189

190 191

192 193 194

195 196 4

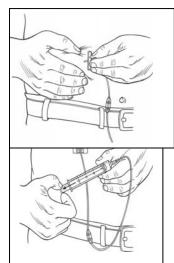
197 198

199

200 201 202

8. Insert needle(s)

- Grasp the skin between 2 fingers and insert the needle into the subcutaneous tissue.
- If necessary, use sterile gauze and tape or transparent dressing to hold the needle in place.
- Before starting the infusion, attach a sterile syringe to the end of the primed administration tubing and gently pull back on the plunger to make sure no blood is flowing back into the tubing. If blood is present, remove and discard the needle and tubing. Repeat the process beginning with step 6 (priming) using a new needle, new infusion tubing, and a different injection site.



- 9. Start infusion Follow the manufacturer's instructions to turn on the manufacturer's pump.
- 10. **Record treatment** Remove the peel-off portion of the label from each vial used, and affix it to the patient's treatment diary/log book.
- 11. Clean up After administration is complete, turn off the infusion pump. Take off the tape or dressing and remove the needle set from the infusion site(s). Disconnect the tubing from the pump. Immediately discard any unused product and all used disposable supplies in accordance with local requirements. Clean and store the pump according to the manufacturer's instructions.

For self-administration, provide the patient with instructions and training for subcutaneous infusion in the home or other appropriate setting.

3 DOSAGE FORMS AND STRENGTHS

CONTRAINDICATIONS

Hizentra is a 0.2 g/mL (20%) protein solution for subcutaneous injection.

Hizentra is contraindicated in patients who have had an anaphylactic or severe systemic reaction to the administration of human immune globulin or to components of Hizentra, such as polysorbate 80.

Hizentra is contraindicated in patients with hyperprolinemia because it contains the stabilizer L-proline (see Description [11]).

Hizentra is contraindicated in IgA-deficient patients with antibodies against IgA and a history of hypersensitivity (see Description [11]).

204205206

203

5 WARNINGS AND PRECAUTIONS

207208

209

210211

5.1 Hypersensitivity

Severe hypersensitivity reactions may occur to human immune globulin or components of Hizentra, such as polysorbate 80. In case of hypersensitivity, discontinue the Hizentra infusion immediately and institute appropriate treatment.

212213214

215

216

217

Individuals with IgA deficiency can develop anti-IgA antibodies and anaphylactic reactions (including anaphylaxis and shock) after administration of blood components containing IgA. Patients with known antibodies to IgA may have a greater risk of developing potentially severe hypersensitivity and anaphylactic reactions with administration of Hizentra. Hizentra contains ≤50 mcg/mL IgA (see Description [11]).

218219220

221

222

223

224

225

226

227

228

229

5.2 Thrombotic Events

Thrombotic events have been reported with the use of immune globulin products ¹⁻³, including Hizentra. Patients at increased risk may include those with a history of atherosclerosis, multiple cardiovascular risk factors, advanced age, impaired cardiac output, hypercoagulable disorders, prolonged periods of immobilization, Factor V Leiden, known or suspected hyperviscosity, and/or those who use estrogen-containing products. Because of the potentially increased risk of thrombosis, consider baseline assessment of blood viscosity in patients at risk for hyperviscosity, including those with cryoglobulins, fasting chylomicronemia/markedly high triacylglycerols (triglycerides), or monoclonal gammopathies. For patients judged to be at risk of developing thrombotic events, administer Hizentra at the minimum rate practicable.

230231232

233

234

235

236

237

238

239

5.3 Aseptic Meningitis Syndrome (AMS)

AMS has been reported with use of IGIV⁴ or IGSC. The syndrome usually begins within several hours to 2 days following immune globulin treatment. AMS is characterized by the following signs and symptoms: severe headache, nuchal rigidity, drowsiness, fever, photophobia, painful eye movements, nausea, and vomiting. Cerebrospinal fluid (CSF) studies frequently show pleocytosis up to several thousand cells per cubic millimeter, predominantly from the granulocytic series, and elevated protein levels up to several hundred mg/dL. AMS may occur more frequently in association with high doses (≥ 2 g/kg) and/or rapid infusion of immune globulin product.

240241242

Patients exhibiting such signs and symptoms should receive a thorough neurological examination, including CSF studies, to rule out other causes of meningitis. Discontinuation of immune globulin treatment has resulted in remission of AMS within several days without sequelae.

245246

5.4 Reactions Reported to Occur With IGIV Treatment

The following reactions have been reported to occur with IGIV treatment and may occur with IGSC treatment.

249250251

252

253

254

247

248

Renal Dysfunction/Failure

Renal dysfunction/failure, osmotic nephropathy, and death may occur with use of human immune globulin products. Ensure that patients are not volume depleted and assess renal function, including measurement of blood urea nitrogen (BUN) and serum creatinine, before the initial infusion of Hizentra and at appropriate intervals thereafter.

255256257

258

259

260

261

262

Periodic monitoring of renal function and urine output is particularly important in patients judged to have a potential increased risk of developing acute renal failure.⁵ If renal function deteriorates, consider discontinuing Hizentra. For patients judged to be at risk of developing renal dysfunction because of pre-existing renal insufficiency or predisposition to acute renal failure (such as those with diabetes mellitus or hypovolemia, those who are overweight or use concomitant nephrotoxic medicinal products, or those who are over 65 years of age), administer Hizentra at the minimum rate practicable.

263264265

266

267

268269

Hemolysis

Hizentra can contain blood group antibodies that may act as hemolysins and induce *in vivo* coating of red blood cells (RBCs) with immunoglobulin, causing a positive direct antiglobulin (Coombs') test result and hemolysis.⁶⁻⁸ Delayed hemolytic anemia can develop subsequent to immune globulin therapy due to enhanced RBC sequestration, and acute hemolysis, consistent with intravascular hemolysis, has been reported.⁹

270271272

273

274

275

Monitor recipients of Hizentra for clinical signs and symptoms of hemolysis. If these are present after a Hizentra infusion, perform appropriate confirmatory laboratory testing. If transfusion is indicated for patients who develop hemolysis with clinically compromising anemia after receiving Hizentra, perform adequate cross-matching to avoid exacerbating on-going hemolysis.

276277278

279

280

281

282

Transfusion-Related Acute Lung Injury (TRALI)

Noncardiogenic pulmonary edema may occur in patients administered human immune globulin products. TRALI is characterized by severe respiratory distress, pulmonary edema, hypoxemia, normal left ventricular function, and fever. Typically, it occurs within 1 to 6 hours following transfusion. Patients with TRALI may be managed using oxygen therapy with adequate ventilatory support.

283 284 285

286 287 Monitor Hizentra recipients for pulmonary adverse reactions. If TRALI is suspected, perform appropriate tests for the presence of anti-neutrophil antibodies in both the product and patient's serum.

Page 10

288 289

290

291

292

293

294

5.5 Transmissible Infectious Agents

Because Hizentra is made from human plasma, it may carry a risk of transmitting infectious agents (e.g., viruses, and theoretically, the Creutzfeldt-Jakob disease [CJD] agent). The risk of infectious agent transmission has been reduced by screening plasma donors for prior exposure to certain viruses, testing for the presence of certain current virus infections, and including virus inactivation/removal steps in the manufacturing process for Hizentra.

295

296

Report all infections thought to be possibly transmitted by Hizentra to CSL Behring Pharmacovigilance at 1-866-915-6958.

299 300

301

302

5.6 Laboratory Tests

Various passively transferred antibodies in immunoglobulin preparations may lead to misinterpretation of the results of serological testing.

303304

6 ADVERSE REACTIONS

305306307

The most common adverse reactions (ARs), observed in $\geq 5\%$ of study subjects receiving Hizentra, were local reactions (e.g., swelling, redness, heat, pain, and itching at the injection site), headache, diarrhea, fatigue, back pain, nausea, pain in extremity, cough, rash, pruritus, vomiting, abdominal pain (upper), migraine, and pain.

310 311 312

313

314

315

308

309

6.1 Clinical Trials Experience

Because clinical studies are conducted under widely varying conditions, AR rates observed in clinical studies of a product cannot be directly compared to rates in the clinical studies of another product and may not reflect the rates observed in clinical practice.

316317318

319

320

321 322

323

US Study

The safety of Hizentra was evaluated in a clinical study in the US for 15 months (3-month wash-in/wash-out period followed by a 12-month efficacy period) in subjects with PI who had been treated previously with IGIV every 3 or 4 weeks. The safety analyses included 49 subjects in the intention-to-treat (ITT) population. The ITT population consisted of all subjects who received at least one dose of Hizentra (see Clinical Studies [14]).

324325

Subjects were treated with Hizentra at weekly median doses ranging from 66 to 327 331 mg/kg body weight (mean: 181.4 mg/kg) during the wash-in/wash-out period and from 72 to 379 mg/kg (mean: 213.2 mg/kg) during the efficacy period. The 49 subjects received a total of 2264 weekly infusions of Hizentra.

Page 11

330 331

337

338

339 340

341

Table 2: Incidence of Subjects With Adverse Reactions (ARs)* (Experienced by 2 or More Subjects) and Rate per Infusion (ITT Population), US Study

Table 2 summarizes the most frequent adverse reactions (ARs) (experienced by at least

2 subjects) occurring during or within 72 hours after the end of an infusion. Local

reactions were assessed by the investigators 15 to 45 minutes post-infusion and by the

subjects 24 hours post-infusion. The investigators then evaluated the ARs arising from

the subject assessments. Local reactions were the most frequent ARs observed, with

injection-site reactions (e.g., swelling, redness, heat, pain, and itching at the site of

	ARs* Occurring During or Within 72 Hours of Infusion				
	Number (%)	Number (Rate [†])			
AR (≥2 Subjects)	of Subjects	of ARs			
	(n=49)	(n=2264 Infusions)			
Local reactions [‡]	49 (100)	1322 (0.584)			
Other ARs:					
Headache	12 (24.5)	32 (0.014)			
Diarrhea	5 (10.2)	6 (0.003)			
Fatigue	4 (8.2)	4 (0.002)			
Back pain	4 (8.2)	5 (0.002)			
Nausea	4 (8.2)	4 (0.002)			
Pain in extremity	4 (8.2)	6 (0.003)			
Cough	4 (8.2)	4 (0.002)			
Vomiting	3 (6.1)	3 (0.001)			
Abdominal pain, upper	3 (6.1)	3 (0.001)			
Migraine	3 (6.1)	4 (0.002)			
Pain	3 (6.1)	4 (0.002)			
Arthralgia	2 (4.1)	3 (0.001)			
Contusion	2 (4.1)	3 (0.001)			
Rash	2 (4.1)	3 (0.001)			
Urticaria	2 (4.1)	2 (< 0.001)			

injection) comprising 98% of local reactions.

^{*} Excluding infections.

[†] Rate of ARs per infusion.

[‡] Includes injection-site reactions as well as bruising, scabbing, pain, irritation, cysts, eczema, and nodules at the injection site.

Page 12

346347

The ratio of infusions with ARs, including local reactions, to all infusions was 1303 to 2264 (57.6%). Excluding local reactions, the corresponding ratio was 56 to 2264 (2.5%).

348349350

351

Table 3 summarizes injection-site reactions based on investigator assessments 15 to 45 minutes after the end of the 683 infusions administered during regularly scheduled visits (every 4 weeks).

352353354

Table 3: Investigator Assessments* of Injection-Site Reactions by Infusion, US Study

355 356

Injection-Site Reaction	Number [†] (Rate [‡]) of Reactions (n=683 Infusions [§])
Edema/induration	467 (0.68)
Erythema	346 (0.51)
Local heat	108 (0.16)
Local pain	88 (0.13)
Itching	64 (0.09)

^{* 15} to 45 minutes after the end of infusions administered at regularly scheduled visits (every 4 weeks).

360361362

357 358

359

Most local reactions were either mild (93.4%) or moderate (6.3%) in intensity.

363364

365

366

No deaths or serious ARs occurred during the study. Two subjects withdrew from the study due to ARs. One subject experienced a severe injection-site reaction one day after the third weekly infusion, and the other subject experienced moderate myositis. Both reactions were judged to be "at least possibly related" to the administration of Hizentra.

367368369

370

371

372

European Study

In a clinical study conducted in Europe, the safety of Hizentra was evaluated for 10 months (3-month wash-in/wash-out period followed by a 7-month efficacy period) in 51 subjects with PI who had been treated previously with IGIV every 3 or 4 weeks or with IGSC weekly.

373374375

376

377

378

Subjects were treated with Hizentra at weekly median doses ranging from 59 to 267 mg/kg body weight (mean: 118.8 mg/kg) during the wash-in/wash-out period and from 59 to 243 mg/kg (mean: 120.1 mg/kg) during the efficacy period. The 51 subjects received a total of 1831 infusions of Hizentra.

[†] For multiple injection sites, every site was judged, but only the site with the strongest reaction was recorded.

[‡] Rate of injection-site reactions per infusion.

[§] Number of infusions administered during regularly scheduled visits.

Page 13

379380

381

382

Table 4 summarizes the most frequent ARs (experienced by at least 2 subjects) occurring during or within 72 hours after the end of an infusion. Local reactions were assessed by the subjects between 24 and 72 hours post-infusion. The investigators then evaluated the ARs arising from the subject assessments.

383 384 385

386

387

Table 4: Incidence of Subjects With Adverse Reactions (ARs)* (Experienced by 2 or More Subjects) and Rate per Infusion, European Study

	ARs* Occurring During or Within 72 Hours of Infusion				
AR (≥2 Subjects)	Number (%) of Subjects (n=51)	Number (Rate [†]) of ARs (n=1831 Infusions)			
Local reactions [‡]	24 (47.1)	105 (0.057)			
Other ARs:					
Headache	9 (17.6)	20 (0.011)			
Rash	4 (7.8)	4 (0.002)			
Pruritus	4 (7.8)	13 (0.007)			
Fatigue	3 (5.9)	5 (0.003)			
Abdominal pain, upper	2 (3.9)	3 (0.002)			
Arthralgia	2 (3.9)	2 (0.001)			
Erythema	2 (3.9)	4 (0.002)			
Abdominal discomfort	2 (3.9)	3 (0.002)			
Back pain	2 (3.9)	2 (0.001)			
Hematoma	2 (3.9)	3 (0.002)			
Hypersensitivity	2 (3.9)	4 (0.002)			

^{*} Excluding infections.

392 393 394

388 389

390 391

The proportion of subjects reporting local reactions decreased over time from approximately 20% following the first infusion to <5% by the end of the study.

396 397 398

399

400

401

395

Three subjects withdrew from the study due to ARs of mild to moderate intensity. One subject experienced injection-site pain and injection-site pruritus; the second subject experienced injection-site reaction, fatigue, and feeling cold; and the third subject experienced injection-site reaction and hypersensitivity. All reactions were judged by the investigator to be "at least possibly related" to the administration of Hizentra.

[†] Rate of ARs per infusion.

[‡] Includes infusion-related reaction; infusion-site mass; infusion/injection-site erythema, hematoma, induration, inflammation, edema, pain, pruritus, rash, reaction, swelling; injection-site extravasation, nodule; puncture-site reaction.

402 403

404

405

6.2 Postmarketing Experience

Because postmarketing reporting of adverse reactions is voluntary and from a population of uncertain size, it is not always possible to reliably estimate the frequency of these reactions or establish a causal relationship to product exposure.

406 407 408

409

410

411

412

413

414

415

Hizentra

The following adverse reactions have been identified during postmarketing use of Hizentra. This list does not include reactions already reported in clinical studies with Hizentra (see *Adverse Reactions* [6.1]).

- *Infusion reactions:* Allergic-anaphylactic reactions (including swollen face or tongue and pharyngeal edema), pyrexia, chills, dizziness, hypertension/changes in blood pressure, malaise.
- Cardiovascular: Thromboembolic events, chest discomfort (including chest pain)
- Respiratory: Dyspnea

416 417 418

419

420

421

422

423

424

425

426

427

428

429

430

431

432

433

434

435

436

General

- The following adverse reactions have been reported during postmarketing use of immune globulin products¹¹:
 - *Infusion reactions:* Hypersensitivity (e.g., anaphylaxis), headache, diarrhea, tachycardia, fever, fatigue, dizziness, malaise, chills, flushing, urticaria or other skin reactions, wheezing or other chest discomfort, nausea, vomiting, rigors, back pain, myalgia, arthralgia, and changes in blood pressure
 - Renal: Acute renal dysfunction/failure, osmotic nephropathy
 - Respiratory: Apnea, Acute Respiratory Distress Syndrome (ARDS), TRALI, cyanosis, hypoxemia, pulmonary edema, dyspnea, bronchospasm
 - Cardiovascular: Cardiac arrest, thromboembolism, vascular collapse, hypotension
 - *Neurological:* Coma, loss of consciousness, seizures, tremor, aseptic meningitis syndrome
 - *Integumentary:* Stevens-Johnson syndrome, epidermolysis, erythema multiforme, dermatitis (e.g., bullous dermatitis)
 - *Hematologic:* Pancytopenia, leukopenia, hemolysis, positive direct antiglobulin (Coombs') test
 - Gastrointestinal: Hepatic dysfunction, abdominal pain
 - General/Body as a Whole: Pyrexia, rigors

437 438 439

440

To report SUSPECTED ADVERSE REACTIONS, contact CSL Behring Pharmacovigilance at 1-866-915-6958 or FDA at 1-800-FDA-1088 or www.fda.gov/medwatch.

Page 15

7 DRUG INTERACTIONS

7.1 Live Virus Vaccines

The passive transfer of antibodies with immunoglobulin administration may interfere with the response to live virus vaccines such as measles, mumps, rubella, and varicella (see Patient Counseling Information [17]).

7.2 Serological Testing

Various passively transferred antibodies in immunoglobulin preparations may lead to misinterpretation of the results of serological testing.

8 USE IN SPECIFIC POPULATIONS

8.1 Pregnancy

Pregnancy Category C. Animal reproduction studies have not been conducted with Hizentra. It is not known whether Hizentra can cause fetal harm when administered to a pregnant woman or can affect reproduction capacity. Hizentra should be given to pregnant women only if clearly needed.

8.3 Nursing Mothers

Hizentra has not been evaluated in nursing mothers.

8.4 Pediatric Use

The safety and effectiveness of Hizentra have been established in the pediatric age groups 2 to 16, as supported by evidence from adequate and well-controlled studies. Hizentra was evaluated in 10 pediatric subjects with PI (3 children and 7 adolescents) in a study conducted in the US (see Clinical Studies [14]) and in 23 pediatric subjects with PI (18 children and 5 adolescents) in Europe. There were no differences in the safety and efficacy profiles as compared with adult subjects. No pediatric-specific dose requirements were necessary to achieve the desired serum IgG levels.

Safety and effectiveness of Hizentra in pediatric patients below the age of 2 have not been established.

8.5 Geriatric Use

Of the 49 subjects evaluated in the US clinical study of Hizentra, 6 subjects were 65 years of age or older. No overall differences in safety or efficacy were observed between these subjects and younger subjects. The clinical study of Hizentra in Europe did not include subjects over the age of 65.

11 DESCRIPTION

Hizentra, Immune Globulin Subcutaneous (Human), 20% Liquid, is a ready-to-use, sterile 20% (0.2 g/mL) protein liquid preparation of polyvalent human immunoglobulin G (IgG) for subcutaneous administration. Hizentra is manufactured from large pools of human plasma by a combination of cold alcohol fractionation, octanoic acid fractionation, and anion exchange chromatography. The IgG proteins are not subjected to heating or to chemical or enzymatic modification. The Fc and Fab functions of the IgG molecule are retained. Fab functions tested include antigen binding capacities, and Fc functions tested include complement activation and Fc-receptor-mediated leukocyte activation (determined with complexed IgG).

Hizentra has a purity of \geq 98% IgG and a pH of 4.6 to 5.2. Hizentra contains approximately 250 (range: 210 to 290 mmol/L) L-proline (a nonessential amino acid) as a stabilizer, 10 to 30 mg/L polysorbate 80, and trace amounts of sodium. Hizentra contains \leq 50 mcg/mL IgA. Hizentra contains no carbohydrate stabilizers (e.g., sucrose, maltose) and no preservative.

Plasma units used in the manufacture of Hizentra are tested using FDA-licensed serological assays for hepatitis B surface antigen and antibodies to human immunodeficiency virus (HIV)-1/2 and hepatitis C virus (HCV) as well as FDA-licensed Nucleic Acid Testing (NAT) for HIV-1 and HCV. All plasma units have been found to be nonreactive (negative) in these tests. For hepatitis B virus (HBV), an investigational NAT procedure is used and the plasma units found to be negative; however, the significance of a negative result has not been established. In addition, the plasma has been tested for B19 virus (B19V) DNA by NAT. Only plasma that passes virus screening is used for production, and the limit for B19V in the fractionation pool is set not to exceed 10⁴ IU of B19V DNA per mL.

The manufacturing process for Hizentra includes three steps to reduce the risk of virus transmission. Two of these are dedicated virus clearance steps: pH 4 incubation to inactivate enveloped viruses; and virus filtration to remove, by size exclusion, both enveloped and non-enveloped viruses as small as approximately 20 nanometers. In addition, a depth filtration step contributes to the virus reduction capacity. ¹²

PRV

DNA

Yes

120-200

≥5.9

≥6.3

≥5.5

≥17.7

These steps have been independently validated in a series of *in vitro* experiments for their

capacity to inactivate and/or remove both enveloped and non-enveloped viruses. Table 5

shows the virus clearance during the manufacturing process for Hizentra, expressed as

BVDV

RNA

Yes

50-70

4.6

2.1

≥5.1

≥11.8

Mean LRF

WNV

RNA

Yes

50-70

≥7.8

≥5.9

≥16.7

3.0

the mean log_{10} reduction factor (LRF).

HIV-1

RNA

Yes

80-100

≥5.4

≥5.3

≥5.3

≥16.0

EMCV

RNA

No

25-30

nt

4.2

≥5.4

≥9.6

MVM

DNA

No

18-24

nt

2.3

≥5.5

≥7.8

520

521 522

523 524

525

526

527

Table 5: Virus Inactivation/Removal in Hizentra*

Virus Property Genome Envelope Size (nm)

Overall Reduction

(Log₁₀ Units)

Manufacturing Step pH 4 incubation Depth filtration Virus filtration

528 529 530

535 536

> 537

542 543 544

546 547

545

548 549

550 551

552

555

556

553

12.3 Pharmacokinetics 554

The pharmacokinetics (PK) of Hizentra was evaluated in a PK substudy of subjects with

HIV-1, human immunodeficiency virus type 1, a model for HIV-1 and HIV-2; PRV, pseudorabies virus, a nonspecific model for large enveloped DNA viruses (e.g., herpes virus); BVDV, bovine viral diarrhea virus, a model for hepatitis C virus; WNV, West Nile virus; EMCV, encephalomyocarditis virus, a model for hepatitis A virus; MVM, minute virus of mice, a model for a small highly resistant non-enveloped DNA virus (e.g., parvovirus); LRF, log₁₀ reduction factor; nt, not tested; na, not applicable. * The virus clearance of human parvovirus B19 was investigated experimentally at the pH 4 incubation step. The estimated LRF obtained was ≥ 5.3 .

The manufacturing process was also investigated for its capacity to decrease the infectivity of an experimental agent of transmissible spongiform encephalopathy (TSE), considered a model for CJD and its variant (vCJD). Several of the production steps have been shown to decrease infectivity of an experimental TSE model agent. TSE reduction steps include octanoic acid fractionation ($\geq 6.4 \log_{10}$), depth filtration $(2.6 \log_{10})$, and virus filtration ($\geq 5.8 \log_{10}$). These studies provide reasonable assurance that low levels of vCJD/CJD agent infectivity, if present in the starting material, would be removed.

12 CLINICAL PHARMACOLOGY

12.1 Mechanism of Action

Hizentra supplies a broad spectrum of opsonizing and neutralizing IgG antibodies against

a wide variety of bacterial and viral agents. The mechanism of action in PI has not been

Page 18

(Human), 10% Liquid and were switched to weekly subcutaneous treatment with Hizentra. After a 3-month wash-in/wash-out period, doses were adjusted individually with the goal of providing a systemic serum IgG exposure (area under the IgG serum concentration vs time curve; AUC) not inferior to that of the previous weekly-equivalent IGIV dose. Table 6 summarizes PK parameters for subjects in the substudy following treatment with Hizentra and IGIV.

562563564

565

557

558559

560

561

Table 6: Pharmacokinetics Parameters of Hizentra and IGIV, US Study

	Hizentra	IGIV* (Privigen®)
Number of subjects	18	18
Dose*		
Mean	228 mg/kg bw	152 mg/kg bw
Range	141-381 mg/kg bw	86-254 mg/kg bw
IgG peak levels		
Mean	1616 mg/dL	2564 mg/dL
Range	1090-2825 mg/dL	2046-3456 mg/dL
IgG trough levels		
Mean	1448 mg/dL	1127 mg/dL
Range	952-2623 mg/dL	702-1810 mg/dL
AUC [†]		
Mean	10560 day x mg/dL	10320 day x mg/dL
Range	7210-18670 day x mg/dL	8051-15530 day x mg/dL

bw, body weight.

567568569570

571

572

573

574

575

566

For the 19 subjects completing the wash-in/wash-out period, the average dose adjustment for Hizentra was 153% (range: 126% to 187%) of the previous weekly-equivalent IGIV dose. After 12 weeks of treatment with Hizentra at this individually adjusted dose, the final steady-state AUC determinations were made in 18 of the 19 subjects. The geometric mean ratio of the steady-state AUCs, standardized to a weekly treatment period, for Hizentra vs IGIV treatment was 1.002 (range: 0.77 to 1.20) with a 90% confidence limit of 0.951 to 1.055 for the 18 subjects.

576577578

579

580 581 582 With Hizentra, peak serum levels are lower (1616 vs 2564 mg/dL) than those achieved with IGIV while trough levels are generally higher (1448 vs 1127 mg/dL). In contrast to IGIV administered every 3 to 4 weeks, weekly subcutaneous administration results in relatively stable steady-state serum IgG levels. After the subjects had reached steady-state with weekly administration of Hizentra, peak serum IgG levels were observed after a mean of 2.9 days (range: 0 to 7 days) in 18 subjects.

^{*} For IGIV: weekly-equivalent dose.

[†] Standardized to a 7-day period.

Page 19

13 NONCLINICAL TOXICOLOGY

13.2 Animal Toxicology and/or Pharmacology

Long- and short-term memory loss was seen in juvenile rats in a study modeling hyperprolinemia. In this study, rats received daily subcutaneous injections with L-proline from day 6 to day 28 of life. The daily amounts of L-proline used in this study were more than 60 times higher than the L-proline dose that would result from the administration of 400 mg/kg body weight of Hizentra once weekly. In unpublished studies using the same animal model (i.e., rats) dosed with the same amount of L-proline with a dosing interval relevant to IGSC treatment (i.e., on 5 consecutive days on days 9 to 13, or once weekly on days 9, 16, and 23), no effects on learning and memory were observed. The clinical relevance of these studies is not known.

14 CLINICAL STUDIES

14.1 US Study

A prospective, open-label, multicenter, single-arm, clinical study conducted in the US evaluated the efficacy, tolerability, and safety of Hizentra in 49 adult and pediatric subjects with PI. Subjects previously receiving monthly treatment with IGIV were switched to weekly subcutaneous administration of Hizentra for 15 months. Following a 3-month wash-in/wash-out period, subjects received a dose adjustment to achieve an equivalent AUC to their previous IGIV dose (see Pharmacokinetics [12.3]) and continued treatment for a 12-month efficacy period. The efficacy analyses included 38 subjects in the modified intention-to-treat (MITT) population. The MITT population consisted of subjects who completed the wash-in/wash-out period and received at least one infusion of Hizentra during the efficacy period.

Although 5% of the administered doses could not be verified, the weekly median doses of Hizentra ranged from 72 to 379 mg/kg body weight during the efficacy period. The mean dose was 213.2 mg/kg, which was 149% of the previous IGIV dose.

In the study, the number of injection sites per infusion ranged from 1 to 12. In 73% of infusions, the number of injection sites was 4 or fewer. Up to 4 simultaneous injection sites were permitted using 2 pumps; however, more than 4 sites could be used consecutively during one infusion. The infusion flow rate did not exceed 50 mL per hour for all injection sites combined. During the efficacy period, the median duration of a weekly infusion ranged from 1.6 to 2.0 hours.

The study evaluated the annual rate of serious bacterial infections (SBIs), defined as bacterial pneumonia, bacteremia/septicemia, osteomyelitis/septic arthritis, bacterial meningitis, and visceral abscess. The study also evaluated the annual rate of any infections, the use of antibiotics for infection (prophylaxis or treatment), the days out of

work/school/kindergarten/day care or unable to perform normal activities due to infections, hospitalizations due to infections, and serum IgG trough levels.

630 631 632

629

Table 7 summarizes the efficacy results for subjects in the efficacy period (MITT population) of the study. No subjects experienced an SBI in this study.

633 634 635

636

Table 7: Summary of Efficacy Results (MITT Population)

Number of subjects (efficacy period)	38
Total number of subject days	12,697
Infections	
Annual rate of SBIs*	0 SBIs per subject year [†]
Annual rate of any infections	2.76 infections/subject year [‡]
Antibiotic use for infection (prophylaxis or	
treatment)	
Number of subjects (%)	27 (71.1)
Annual rate	48.5 days/subject year
Total number of subject days	12,605
Days out of work/school/kindergarten/day care or	
unable to perform normal activities due to infections	
Number of days (%)	71 (0.56)
Annual rate	2.06 days/subject year
Hospitalizations due to infections	
Number of days (%)	7 (0.06)§
Annual rate	0.2 days/subject year

^{*} Defined as bacterial pneumonia, bacteremia/septicemia, osteomyelitis/septic arthritis, bacterial meningitis, and visceral abscess.

641642643

637

638 639

640

The mean IgG trough levels increased by 24.2%, from 1009 mg/dL prior to the study to 1253 mg/dL during the efficacy period.

644 645 646

647

648

649

650

651

14.2 European Study

In a prospective, open-label, multicenter, single-arm, clinical study conducted in Europe, 51 adult and pediatric subjects with PI switched from monthly IGIV (31 subjects) or weekly IGSC (20 subjects) to weekly treatment with Hizentra. For the 46 subjects in the efficacy analysis, the weekly mean dose in the efficacy period was 120.1 mg/kg (range 59 to 243 mg/kg), which was 104% of the previous weekly equivalent IGIV or weekly IGSC dose.

652653654

655

None of the subjects had an SBI during the efficacy period, resulting in an annualized rate of 0 (upper one-sided 99% confidence limit of 0.192) SBIs per subject. The annualized rate of any infections was 5.18 infections per subject for the efficacy period.

[†] Upper 99% confidence limit: 0.132.

^{‡ 95%} confidence limits: 2.235; 3.370.

[§] Based on 1 subject.

15 REFERENCES

659 660 661

662

663

664 665

666 667

668

669

670 671

672

673674

675 676

677

678

679

680

681

682

683

684

685

686 687

688

689

690

691

692

693

694

695

- 1. Dalakas MC. High-dose intravenous immunoglobulin and serum viscosity: risk of precipitating thromboembolic events. *Neurology* 1994;44:223-226.
- 2. Woodruff RK, Grigg AP, Firkin FC, Smith IL. Fatal thrombotic events during treatment of autoimmune thrombocytopenia with intravenous immunoglobulin in elderly patients. *Lancet* 1986;2:217-218.
- 3. Wolberg AS, Kon RH, Monroe DM, Hoffman M. Coagulation factor XI is a contaminant in intravenous immunoglobulin preparations. *Am J Hematol* 2000;65:30-34.
- 4. Gabor EP, Meningitis and skin reaction after intravenous immune globulin therapy. *Ann Intern Med* 1997:127:1130.
- 5. Cayco AV, Perazella MA, Hayslett JP. Renal insufficiency after intravenous immune globulin therapy: a report of two cases and an analysis of the literature. *J Am Soc Nephrol* 1997;8:1788-1793.
- 6. Copelan EA, Strohm PL, Kennedy MS, Tutschka PJ. Hemolysis following intravenous immune globulin therapy. *Transfusion* 1986;26:410-412.
- 7. Thomas MJ, Misbah SA, Chapel HM, Jones M, Elrington G, Newsom-Davis J. Hemolysis after high-dose intravenous Ig. *Blood* 1993;15:3789.
- 8. Wilson JR, Bhoopalam N, Fisher M. Hemolytic anemia associated with intravenous immunoglobulin. *Muscle Nerve* 1997;20:1142-1145.
- 9. Kessary-Shoham H, Levy Y, Shoenfeld Y, Lorber M, Gershon H. *In vivo* administration of intravenous immunoglobulin (IVIg) can lead to enhanced erythrocyte sequestration. *J Autoimmun* 1999;13:129-135.
- 10. Rizk A, Gorson KC, Kenney L, Weinstein R. Transfusion-related acute lung injury after the infusion of IVIG. *Transfusion* 2001;41:264-268.
- 11. Pierce LR, Jain N. Risks associated with the use of intravenous immunoglobulin. *Trans Med Rev* 2003;17:241-251.
- 12. Stucki M, Boschetti N, Schäfer W, et al. Investigations of prion and virus safety of a new liquid IVIG product. *Biologicals* 2008;36:239-247.
- 13. Smith GN, Griffiths B, Mollison D, Mollison PL. Uptake of IgG after intramuscular and subcutaneous injection. *Lancet* 1972;1:1208-1212.
- 14. Waniewski I, Gardulf A, Hammarström L. Bioavailability of γ-globulin after subcutaneous infusions in patients with common variable immunodeficiency. *J Clin Immunol* 1994;14:90-97.
- 15. Bavaresco CS, Streck EL, Netto CA, et al. Chronic hyperprolinemia provokes a memory deficit in the Morris Water Maze Task. *Metabolic Brain Disease* 2005;20:73-80.

700 701

702

703

16.1 How Supplied

16

Hizentra is supplied in a single-use, tamper-evident vial containing 0.2 grams of protein per mL of preservative-free liquid. Each vial label contains a peel-off strip with the vial size and product lot number for use in recording doses in a patient treatment record.

704 705 706

The components used in the packaging for Hizentra contain no latex.

HOW SUPPLIED/STORAGE AND HANDLING

707 708

The following dosage presentations are available:

709 710

711 712

NDC Number	Fill Size (mL)	Grams Protein
44206-451-01	5 mL	1
44206-452-02	10 mL	2
44206-454-04	20 mL	4

713 714 715

16.2 Storage and Handling

When stored at room temperature (up to 25°C [77°F]), Hizentra is stable for up to 30 months, as indicated by the expiration date printed on the outer carton and vial label. DO NOT FREEZE. Do not use product that has been frozen. Do not shake. Keep Hizentra in its original carton to protect it from light.

720 721 722

PATIENT COUNSELING INFORMATION 17

723 724 725

726

727

Self-administration – If self-administration is appropriate, ensure that the patient receives instructions and training on subcutaneous administration in the home or other appropriate setting and has demonstrated the ability to perform subcutaneous infusions.

728 729 730 • Ensure patients understand the importance of adhering to the weekly administration schedule to maintain the steady levels of IgG in their blood. • Instruct patients to keep their treatment diary/log book current by recording.

after each infusion, the time, date, dose, and any reactions, and by removing the peel-off portion of the label (containing the lot number) from the product vial and placing it in the treatment diary/log book.

735 736 737

Tell patients that mild to moderate local (injection-site) reactions (e.g., swelling and redness) are a common side effect of subcutaneous therapy, but to contact their healthcare professional if a local reaction persists for more than a few days.

738 739 740 • Inform patients of the importance of having an infusion needle long enough to reach the subcutaneous tissue and of changing the actual site of injection with each infusion. Explain that Hizentra is for subcutaneous infusion only, and

- must not be injected into a blood vessel. Make sure patients know how to avoid blood vessels and check if the needle has entered a blood vessel.
- Inform patients to consider adjusting the injection-site location, volume per site, and rate of infusion based on how infusions are tolerated.
- **Dose adjustments** Inform patients that they should be tested regularly to make sure they have the correct levels of Hizentra (IgG) in their blood. These tests may result in adjustments to the Hizentra dose.
- **Hypersensitivity** Inform patients of the early signs of hypersensitivity reactions to Hizentra (including hives, generalized urticaria, tightness of the chest, wheezing, hypotension, and anaphylaxis), and advise them to notify their physician if they experience any of these symptoms.
- Thrombotic events Inform patients of the symptoms of a thrombotic or embolic event, including shortness of breath, pain and swelling of a limb, focal neurological deficits, changes in mental status, chest pain, and other manifestations of thrombotic and embolic events.
- **AMS** Inform patients of the signs of AMS, including severe headache, neck stiffness, drowsiness, fever, sensitivity to light, painful eye movements, nausea, and vomiting, and advise them to notify their physician if they experience any of these symptoms.
- Interference with vaccines Inform patients that administration of IgG may interfere with the response to live virus vaccines (e.g., measles, mumps, rubella, and varicella) and to notify their immunizing physician of recent therapy with Hizentra.
- Reactions reported to occur with immune globulin treatment Advise patients to be aware of and immediately report to their physician symptoms of the following potential reactions:
 - Decreased urine output, sudden weight gain, fluid retention/edema, and/or shortness of breath, which may suggest kidney problems
 - Fatigue, increased heart rate, yellowing of the skin or eyes, and dark-colored urine, which may suggest hemolysis
 - Severe breathing problems, lightheadedness, drops in blood pressure, and fever, which may suggest TRALI (a condition typically occurring within 1 to 6 hours following transfusion)
- Transmissible infectious agents Inform patients that Hizentra is made from human plasma (part of the blood) and may contain infectious agents that can cause disease (e.g., viruses and, theoretically, the CJD agent). Explain that the risk that Hizentra may transmit an infectious agent has been reduced by screening

Page 24

the plasma donors, by testing the donated plasma for certain virus infections, and by inactivating and/or removing certain viruses during manufacturing.

The attached Hizentra "Information for Patients" contains more detailed instructions for patients who will be self-administering Hizentra.

Hizentra

Immune Globulin Subcutaneous (Human), 20% Liquid

Information for Patients

This patient package insert summarizes important information about Hizentra. Please read it carefully before using this medicine. This information does not take the place of talking with your healthcare professional, and it does not include all of the important information about Hizentra. If you have any questions after reading this, ask your healthcare professional.

What is the most important information I should know about Hizentra?

Hizentra is supposed to be infused under your skin only. DO NOT inject Hizentra into a blood vessel (vein or artery).

What is Hizentra?

Hizentra (Hi - ZEN - tra) is a prescription medicine used to treat primary immune deficiency (PI). Hizentra is made from human plasma. It contains antibodies, called immunoglobulin G (IgG), that healthy people have to fight germs (bacteria and viruses).

People with PI get a lot of infections. Hizentra helps lower the number of infections you will get.

Who should NOT take Hizentra?

Do not take Hizentra if you have too much proline in your blood (called "hyperprolinemia") or if you have had reactions to polysorbate 80.

Tell your doctor if you have had a serious reaction to other immune globulin medicines or if you have been told that you also have a deficiency of the immunoglobulin called IgA.

Tell your doctor if you have a history of heart or blood vessel disease or blood clots, have thick blood, or have been immobile for some time. These things may increase your risk of having a blood clot after using Hizentra. Also tell your doctor what drugs you are using, as some drugs, such as those that contain the hormone estrogen (for example, birth control pills), may increase your risk of developing a blood clot.

How should I take Hizentra?

You will take Hizentra through an infusion, only under your skin. Make sure that the infusion is not into a blood vessel. You will place up to 4 needles into different areas of

your body each time you use Hizentra. The needles are attached to a pump with an infusion tube. It usually takes about 60 minutes to do one infusion. You will need to have infusions once a week.

833834

835

Instructions for using Hizentra are at the end of this patient package insert (see "How do I use Hizentra?"). Do not use Hizentra by yourself until you have been taught how by your doctor or healthcare professional.

836 837 838

What should I avoid while taking Hizentra?

Vaccines may not work well for you while you are taking Hizentra. Tell your doctor or healthcare professional that you are taking Hizentra before you get a vaccine.

840841842

839

Tell your doctor or healthcare professional if you are pregnant or plan to become pregnant, or if you are nursing.

843844845

What are possible side effects of Hizentra?

The most common side effects with Hizentra are:

846847848

849

850

851852

853

854

857

859

- Redness, swelling, itching, and/or bruising at the injection site
- Headache/migraine
- Nausea and/or vomiting
- Pain (including pain in the chest, back, joints, arms, legs)
- Fatigue
- Diarrhea
 - Stomach ache/bloating
- 855 Cough
- Rash (including hives)
 - Itching
- Fever and/or chills
 - Shortness of breath
 - Dizziness

860861862

863

Tell your doctor right away or go to the emergency room if you have hives, trouble breathing, wheezing, dizziness, or fainting. These could be signs of a bad allergic reaction.

864865866

Tell your doctor right away if you have any of the following symptoms. They could be signs of a serious problem.

867 868 869

870

- Reduced urination, sudden weight gain, or swelling in your legs. These could be signs of a kidney problem.
- Pain, swelling, warmth, redness, or a lump in your legs or arms. These could be signs of a blood clot.

- Page 26
- Numbness or weakness of an arm or leg or one side of your face. Sudden confusion, or trouble speaking or understanding.
 - Bad headache with nausea, vomiting, stiff neck, fever, and sensitivity to light. These could be signs of a brain swelling called meningitis.
 - Brown or red urine, fast heart rate, yellow skin or eyes. These could be signs of a blood problem.
 - Chest pains or trouble breathing.
 - Fever over 100°F. This could be a sign of an infection.

875

876877

878

879

880

Tell your doctor about any side effects that concern you. You can ask your doctor to give you more information that is available to healthcare professionals.

883 884 885

886

887

888

How do I use Hizentra?

Infuse Hizentra only after you have been trained by your doctor or healthcare professional. Below are step-by-step instructions to help you remember how to use Hizentra. Ask your doctor or healthcare professional about any instructions you do not understand.

889 890 891

Instructions for use

Hizentra comes in single-use vials.

892 893 894

Keep Hizentra in the storage box at room temperature.

895 896

897

898

Step 1: Assemble supplies

Gather the Hizentra vial(s), the following disposable supplies (not provided with Hizentra), and other items (infusion pump, sharps or other container, treatment diary or log book):

899 900 901

902

Infusion administration tubing

Needle or catheter sets (for subcutaneous infusion)

- 903 Y-site connectors (if needed)
- Alcohol wipes
- 905 Antiseptic skin preps
- 906 Syringes
- 907 Transfer needles
 - Gauze and tape, or transparent dressing
- Gloves (if recommended by your doctor)

910 911

908

Step 2: Clean surface

Thoroughly clean a table or other flat surface using one of the alcohol wipes.

916

917

918

919 920

922

923

924

925

926

927

928

929 930

931

932

Step 3: Wash hands

- Thoroughly wash and dry your hands (Figure 1).
- If you have been told to wear gloves when preparing your infusion, put the gloves on.





Figure 2

921 **Step 4: Check vials**

Carefully look at the liquid in each vial of Hizentra (Figure 2). It should look clear and be pale yellow to light brown. Check for particles or color changes. Do not use the vial if:

- The liquid looks cloudy, contains particles, or has changed color. The protective cap is missing.
 - The expiration date on the label has passed.



Take the protective cap off the vial (Figure 3).



Figure 3


933 934 935

936

937

938 939

Clean the vial stopper with an alcohol wipe (Figure 4). Let the stopper dry.





Attach a sterile transfer needle to a sterile syringe (Figure 5).



947

948

949

950

951

952


953

954

955

957

- Pull out the plunger of the syringe to fill the syringe with air. The amount of air should be the same as the amount of Hizentra you will transfer from the vial.
- Put the Hizentra vial on a flat surface. Keeping the vial upright, insert the transfer needle into the center of the rubber stopper.
 - Check that the tip of the needle is not in the liquid. Then, push the plunger of the syringe down. This will inject the air from the syringe into the airspace of the vial.
- Leaving the needle in the stopper, carefully turn the vial upside down (Figure 6).
- 956 Slowly pull back on the plunger of the syringe to fill the syringe with Hizentra.





959

960 961

962 963

964

965

966 967

968 969

970

971

972

973

974

975

976

977

978

979 980

981

982 983 984

985

986

987 988

989 990 991

992

993 994

995

996

997

998

999

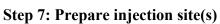
1000 1001 Page 28

Take the filled syringe and needle out of the stopper. Take off the needle and throw it away in the sharps container.

When using multiple vials to achieve the desired dose, repeat this step.

Step 6: Prepare infusion pump and tubing

Prepare the infusion pump (following the manufacturer's instructions) and prime (fill) the infusion tubing. To prime the tubing, connect the syringe filled with Hizentra to the infusion tubing and gently push on the syringe plunger to fill the tubing with Hizentra (Figure 7).

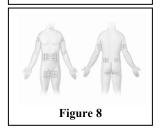


- Select an area on your abdomen, thigh, upper arm, or side of upper leg/hip for the infusion (Figure 8).
- Use a different site from the last time you infused Hizentra. New sites should be at least 1 inch from a previous site.
- Never infuse into areas where the skin is tender, bruised, red, or hard. Avoid infusing into scars or stretch marks.
- If you are using more than one injection site, be sure each site is at least 2 inches apart.
- During an infusion, do not use more than 4 injection sites at the same
- Clean the skin at each site with an antiseptic skin prep (Figure 9). Let the skin dry.

Step 8: Insert needle(s)

- With two fingers, pinch together the skin around the injection site. Insert the needle under the skin (Figure 10).
- Put sterile gauze and tape or a transparent dressing over the injection site (Figure 11). This will keep the needle from coming out.
- Make sure you are not injecting Hizentra into a blood vessel. To test for this, attach a sterile syringe to the end of the infusion tubing. Pull the plunger back gently (Figure 12). If you see any blood flowing back into the tubing, take the needle out of the injection site. Throw away the tubing and needle. Start the infusion over at a different site with new infusion tubing and a new needle.







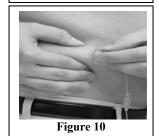
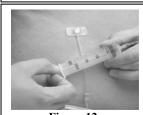


Figure 11



1002 **Step 9: Start infusion**

Follow the manufacturer's instructions to turn on the infusion pump (Figure 13).

1005 1006 1007

1008

1009

1003

1004

Step 10: Record treatment (Figure 14)

Peel off the removable part of the label of the Hizentra vial. Put this label in your treatment diary or log book with the date and time of the infusion. Also include the exact amount of Hizentra that you infused.

1010 1011 1012

1013

1014

1015

1016

1017

1018

Step 11: Clean up

- When all the Hizentra has been infused, turn off the pump.
- Take off the dressing and take the needle out of the injection site. Disconnect the tubing from the pump.
- Throw away any Hizentra that is leftover in the single-use vial, along with the used disposable supplies, in the sharps container (Figure 15).
 - Clean and store the infusion pump, following the manufacturer's instructions.



1022

Be sure to tell your doctor about any problems you have doing your infusions. Your doctor may ask to see your treatment diary or log book, so be sure to take it with you each time you visit the doctor's office.

1023 1024 1025

Call your doctor for medical advice about side effects. You can also report side effects to FDA at 1-800-FDA-1088 or www.fda.gov/medwatch.

1026 1027

- 1028 Manufactured by:
- 1029 **CSL Behring AG**
- 1030 Bern, Switzerland
- 1031 US License No. 1766

- 1033 Distributed by:
- 1034 **CSL Behring LLC**
- 1035 Kankakee, IL 60901 USA



Figure 13





Figure 15