

QUALITY PHYSICAL EDUCATION

MAY 10, 2011

DR. JAYNE GREENBERG
PHYSICAL EDUCATION AND HEALTH LITERACY
MIAMI-DADE COUNTY PUBLIC SCHOOLS

Miami-Dade County Public Schools Miami, Florida

Demographics:

• 341,000 Students

8% White

25% Black, Non-Hispanic

65% Hispanic

2% Asian/Indian/Multiracial

- Fourth Largest School System in the U. S.
- 125 ++ Languages Spoken

PHYSICAL EDUCATION

MISSION STATEMENT

To develop a world class physical education program designed to increase the fitness and physical activity levels of students while reducing the <u>preventable</u> health disparities among our multi-cultural youth population.

FUNDED PARTNERSHIPS

DISTRICT BUDGET ??????

- US DEPARTMENT OF EDUCATION
- US DEPARTMENT OF HEALTH AND HUMAN SERVICES
- CENTERS FOR DISEASE CONTROL AND PREVENTION
- COMMUNITIES PUTTING PREVENTION TO WORK
- NATIONAL RECREATION AND PARK ASSOCIATION
- CHRISTOPHER REEVE FOUNDATION
- MICHAEL AND SUSAN DELL FOUNDATION
- HEALTH FOUNDATION OF SOUTH FLORIDA
- AVENTURA MARKETING COUNCIL (ANCHORS AWAY)
- PEACOCK FOUNDATION
- MIAMI HEAT
- CVS/CAREMARK
- UNITED STATES GOLF ASSOCIATION
- FLORIDA DEVELOPMENTAL DISABILITIES COUNCIL
- UNIVERSITY OF MIAMI, MILLER SCHOOL OF MEDICINE
- SEVERAL LOCAL PHILANTHROPISTS

POLICY

- ALLIANCE FOR A HEALTHIER GENERATION
 - MICHAEL AND SUSAN DELL FOUNDATION
 - PEACKOCK FAMILY FOUNDATION
- FITNESSGRAM HEALTH RELATED FITNESS ASSESSMENT
- SCHOOL HEALTH INDEX
- WELLNESS POLICY (FOOD AND NUTRITION, PHYS. EDUC., P.A.)
- YOUTH RISK BEHAVIOR SURVEY
- CAROL M. WHITE PHYSICAL EDUCATION (PEP) GRANT

Let's Move Mrs. Obama's Initiative

Let's Move in Schools


Let's Move in Communities

Let's Move Outside

Florida Legislation SB 610

- •150 Minutes of Elementary Physical Education Per Week
- One Semester Each Year of Middle School (With Waiver)
- One Credit on Senior High School for Graduation

BUILT ENVIRONMENT



PHYSICAL EDUCATION AVERAGE CLASS SIZE



CAN WE AFFORD NOT TO ADDRESS THE IMPORTANCE OF PHYSICAL EDUCATION ON YOUTH?

ECONOMIC IMPACT

IMPACT ON LEARNING

Economic Impact

- Poor Nutrition, Physical Inactivity, Increased Weight
 - Increased risk of colds or flu
 - On-set asthma, diabetes, joint problems
 - Bullying, low self esteem, depression
 - Increased absenteeism
 - Decrease \$\$\$\$\$
 - Increased Health Care Costs

Impact on Learning

Poor Nutrition, Physical Inactivity, Increased Weight

- Poor nutrition interferes with cognitive function
 - Shortened attention span, irritability, fatigue, difficulty with concentration
 - Physical Activity higher self esteem
 - Increased concentration

FITNESS

Increased Academic Performance

Best Practices in Physical Education

VISIONARY PHYSICAL EDUCATION

- Technology Wellness Centers
- Fitness Education
- Water Sports
- Outdoor Education
- I Can Do It, You Can Do It

Technology in Physical Education

High Tech Fitness/Wellness Centers



Cycles

Steppers



Cross Trainers

Treadmills

Fitness For All

High Tech Fitness



Heart Rate Monitors

Pedometers





Tri-Fit System

High Tech Fitness Game Bike



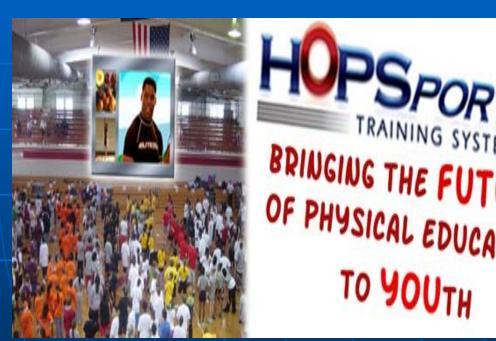
Dance Dance Revolution




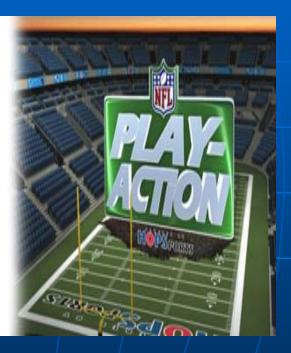
Virtual Teacher



HOPSPORTS







Spinning Cycles





WELLNESS CENTERS




New Learning




INTEGRATING TECHNOLOGY
 INTO EXERCISE

■USING THE SAME
TECHNOLOGY BLAMED IN PART
FOR CHILDHOOD OBESITY TO
ENHANCE FITNESS AND
ACADEMIC ACHIEVEMENT

Academics Integrated into Physical Education





iTouch Nutrition Program













Fitness Education

Traverse Climbing Wall



Stability Ball and Body Bar Training





Ancillary Equipment










Water Sports

HMS FULL SAIL (OpSail 2000)





Water Sports Activities







Sailboats and Kayaks



Kayaking from Coconut Grove Sailing Club to Surrounding Islands



Canoeing the Bay



Snorkeling for Conservation



- •STUDENTS LEARN TO RESPECT THE MARINE LIFE AND VEGETATION
- •STUDENTS LEARN HOW WEATHER CONDITIONS IMPACT THE TOPOGRAPHY OF THE OCEAN FLOOR AND BISCAYNE BAY

Water Sports Activities



Full Inclusion



Exploring Marine Life



Exploring Local Vegetation



Coconut Grove Sailing Club Barrier Island Clean Up – Environmental Education



Lab Time



ANCHORS AWAY A Community Not For Profit Developed to Expand the Sailing Programs Initiated by the PEP Grant







Quantitative & Qualitative Data

FINAL EVALUATION QUANTATIVE EVALUATION

- STUDENTS IMPROVED ON FITNESS TEST SCORES (FITNESSGRAM)
- STUDENTS INCREASED PHYSICAL ACTIVITY TIME (ACTIVITYGRAM)
- STUDENTS IMPROVED ATTITUDES TOWARDS PHYSICAL ACTIVITY (CATPA)
- STUDENTS WHO WERE OVERWEIGHT LOST AN AVERAGE OF 8 POUNDS DURING THE SEMESTER
- STUDENTS WHO WERE UNDERWEIGHT GAINED AN AVERAGE OF 2 POUNDS DURING THE SEMESTER

I CAN DO IT, YOU CAN DO IT!

I CAN DO IT, YOU CAN DO IT!

DR. MARGARET GIANNINI UNITED STATES DEPARTMENT OF HEALTH AND HUMAN SERVICES, OFFICE ON DISABILITY



I Can Do It

Thank You for Giving our Students the World

Dr. Jayne Greenberg jgreenberg@dadeschools.net

305 995-1963

HTTP://PE.DADESCHOOLS.NET

