

### SHOT Show – January 2011

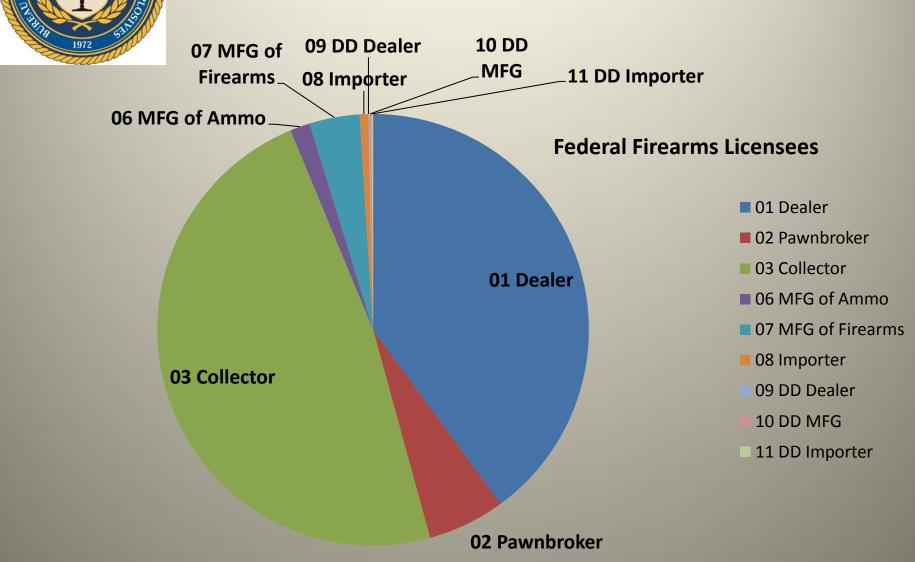


- Inspection Findings



|                    | Number  | Percent |
|--------------------|---------|---------|
| 01 Dealer          | 47,744  | 39.93%  |
| 02 Pawnbroker      | 6,941   | 5.81%   |
| 03 Collector       | 57,393  | 48.01%  |
| 06 MFG of Ammo     | 1,789   | 1.50%   |
| 07 MFG of Firearms | 4,487   | 3.75%   |
| 08 Importer        | 774     | 0.65%   |
| 09 DD Dealer       | 40      | 0.03%   |
| 10 DD MFG          | 242     | 0.20%   |
| 11 DD Importer     | 146     | 0.12%   |
|                    | 119,556 | 100.00% |







## **Compliance Inspections have three purposes:**

- 1. Evaluate the level of compliance and educate the licensee regarding regulatory compliance;
- 2. Promote voluntary internal controls beyond the regulations to prevent diversion; and
- 3. To detect diversion if present.



#### COMPLIANCE INSPECTIONS PERFORMED FY 2010


| No Violations              | 5,293  | 50.23%  |
|----------------------------|--------|---------|
| Report of Violations       | 1,366  | 12.96%  |
| Warning Letter             | 1,408  | 13.36%  |
| Warning Conference         | 820    | 7.78%   |
| Revoke/Deny Renewal        | 67     | 0.64%   |
|                            |        |         |
| Surrendered ILO Revocation | 33     | 0.31%   |
| Out of Business            | 1,373  | 13.03%  |
| Other                      | 178    | 1.69%   |
| Inspections Completed      | 10,538 | 100.00% |

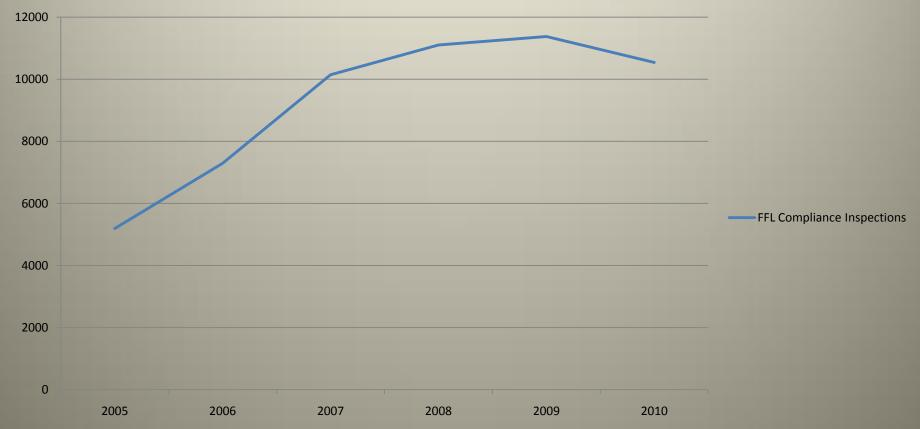


#### **FFL Compliance Inspection Recommendations**

|  | 2005    | 2006   | 2007    | 2008    | 2009    | 2010    |
|--|---------|--------|---------|---------|---------|---------|
| No Violations                          | 38.10%  | 42.50% | 41.19%  | 47.05%  | 53.79%  | 50.23%  |
| Report of Violations                   | 10.60%  | 11.46% | 13.30%  | 11.38%  | 10.60%  | 12.96%  |
| Warning Letter                         | 7.65%   | 9.95%  | 14.34%  | 13.06%  | 11.89%  | 13.36%  |
| Warning Conference                     | 15.05%  | 9.95%  | 10.45%  | 10.13%  | 8.64%   | 7.78%   |
| Revoked/Denied Renewal Surrendered ILO | 2.47%   | 2.07%  | 0.96%   | 0.85%   | 0.63%   | 0.64%   |
| Revocation                             | 3.58%   | 2.58%  | 2.43%   | 1.26%   | 0.35%   | 0.31%   |
| OOB/Not ILO Revocation                 | 19.64%  | 16.70% | 15.44%  | 15.48%  | 14.10%  | 13.03%  |
| Other                                  | 2.91%   | 4.78%  | 1.89%   | 0.80%   | 0.00%   | 1.69%   |
| Total                                  | 100.00% | 99.99% | 100.00% | 100.01% | 100.00% | 100.00% |

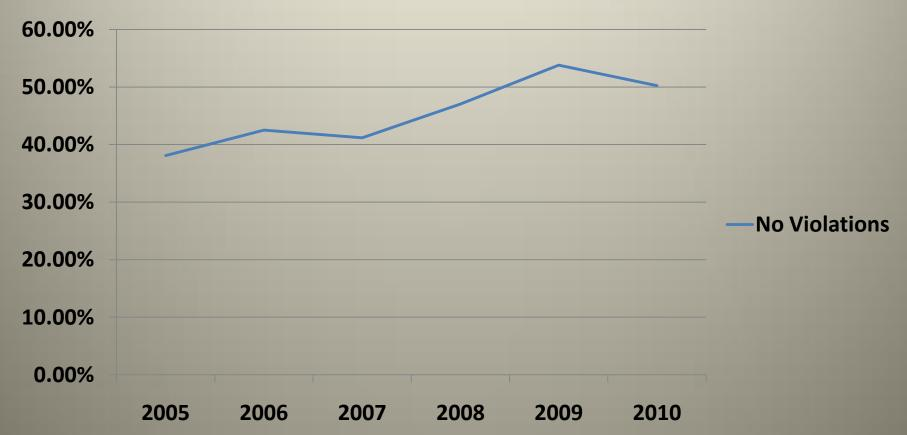






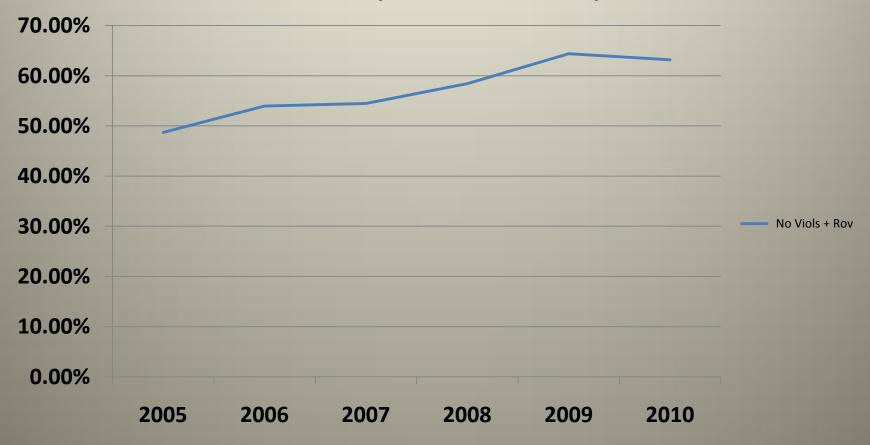




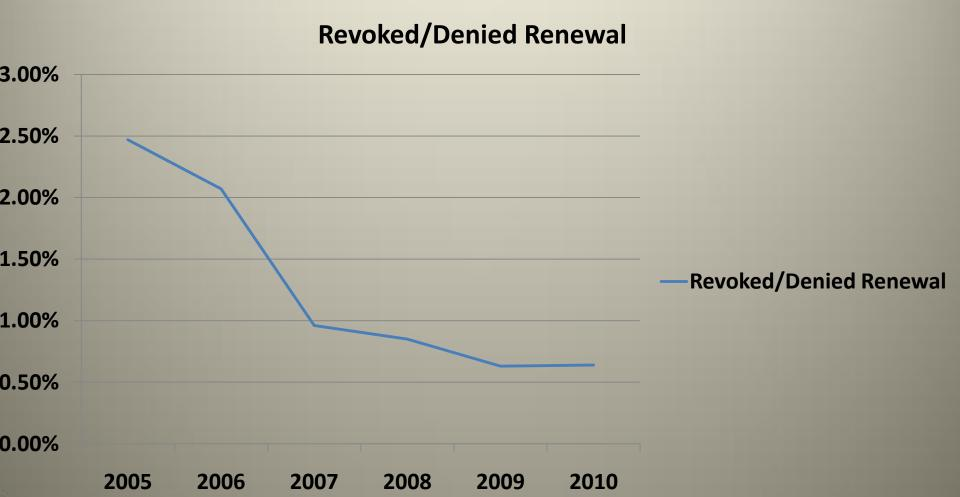




#### **No Violations and Report of Violations Only Combined**









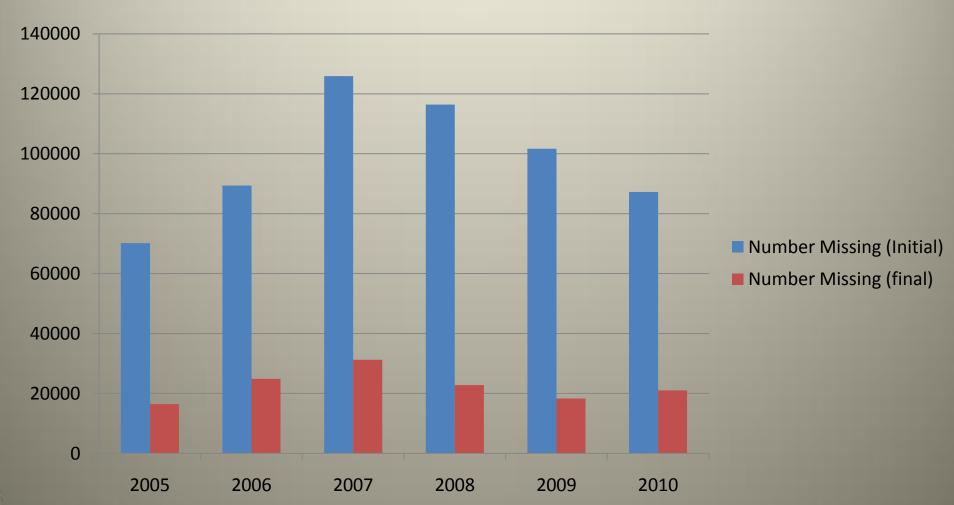
| MOST FREQUE                  | NTLY CITED FIREARMS VIOLATIONS   | YEAR<br>FY 2010 FY 2009 |         |      |         | FY 2008 |         |  |
|------------------------------|--|-------------------------|---------|------|---------|---------|---------|--|
| Citation                     | Violation Description  | No.                     | RANKING | No.  | RANKING | No.     | RANKING |  |
|                              | Failure to timely or accurately record information in bound record (A&D record)  | 2380                    | 1       | 2194 | 1       | 2893    | 1       |  |
| 27 CFR<br>478.124(c)(1)      | Transferee did not properly complete<br>Section A, F 4473  | 1938                    | 2       | 1707 | 2       | 2158    | 2       |  |
| 27 CFR 478.21 - (a)<br>- (b) | Failure to complete forms as indicated in instructions (this violation is often cited when the licensee failed to properly complete a form, but there is not a separate regulatory citation addressing the omitted or erroneously documented item) | 1785                    | 3       | 1578 | 3       | 1846    | 3       |  |
|                              | Licensee did not record on F 4473 the date on which NICS was contacted   | 1540                    | 4       | 1385 | 4       | 1818    | 4       |  |
|                              | Licensee failed to obtain and/or<br>document purchaser's ID  | 1425                    | 5       | 1206 | 5       | 1627    | 5       |  |
| 27 CFR 478.126a              | Licensee failed to report multiple<br>handgun sales  | 1166                    | 6       | 928  | 7       | 1159    | 7       |  |
| 27 CFR<br>478.124(c)(5)      | Licensee did not sign and date F 4473  | 1152                    | 7       | 993  | 6       | 1279    | 6       |  |
|                              | Licensee failed to properly identify firearm on F 4473   | 625                     | 8       | 554  | 8       | 715     | 8       |  |
|                              | Licensee failed to require proper evidence of residency of lawful alien  | 391                     | 9       | 358  | 9       | 500     | 9       |  |
| 27 CFR 478.99(c)             | Licensee disposed of firearm to a person he/she had reasonable cause to believe was prohibited   | 318                     | 10      | 258  | 10      | 267     | 13      |  |



|                 | 2008    | 2009    | 2010   | Total   |
|-----------------|---------|---------|--------|---------|
| Initial Missing |         |         |        |         |
| Firearms        | 116,380 | 101,648 | 87,225 | 305,253 |
| Final Missing   |         |         |        |         |
| Firearms        | 22,770  | 18,323  | 21,041 | 62,134  |



#### **Firearms Inventory Discrepancies**

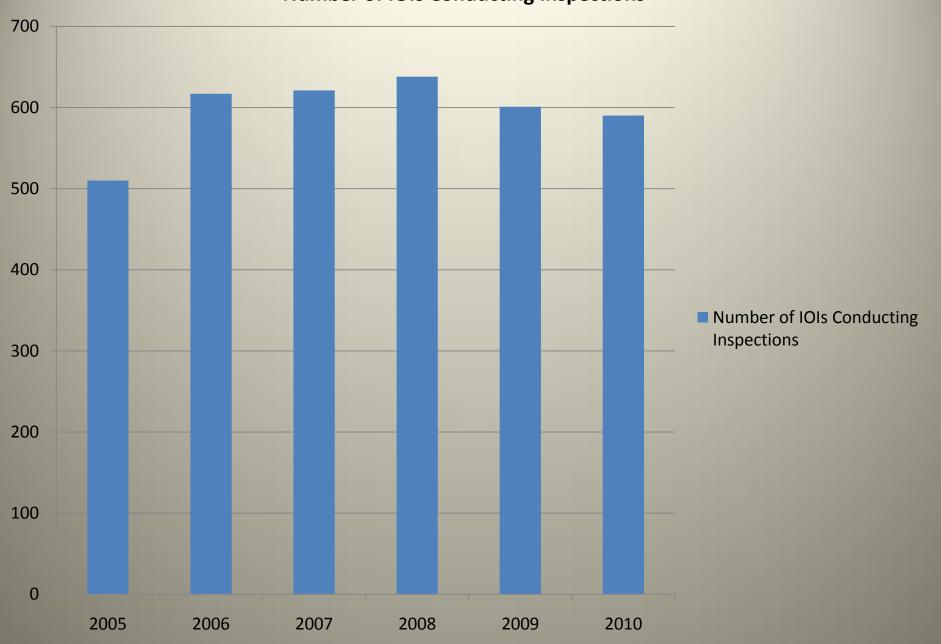




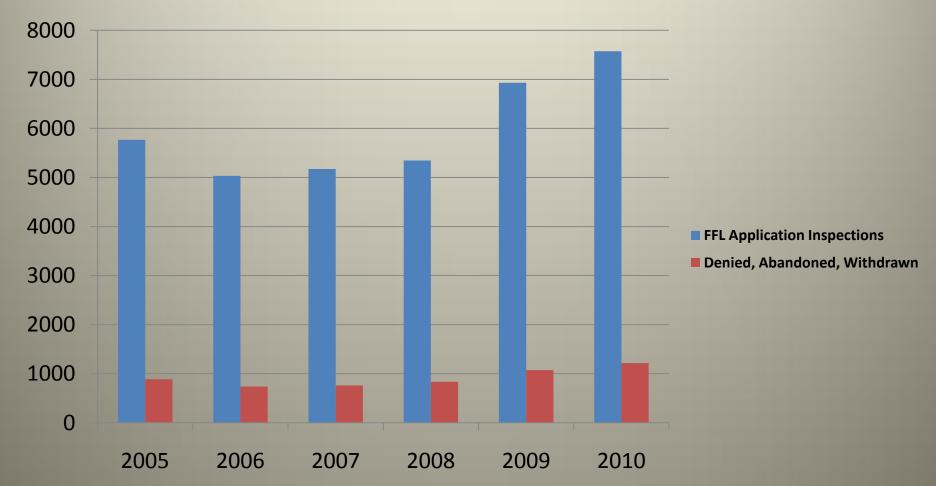
## **IOI Staffing**

BOFY 2011 – 624 Nonsupervisory IOIs

#### **Number of IOIs Conducting Inspections**









## 101 Workload

Federal Explosives Licenses and Permittees

# IOI Workload (Firearms) Priority Order

- Mandatory
  - Firearms Theft Investigations
  - Prohibited Person Verification
  - FFL Qualification (excludes 03 Collectors)
  - 20% of licensed importers and MFGs (excludes 06 MFG of Ammo)
  - Recalls Alternate to Revocation
  - Gun Show and Other Outreach Activities

#### Other Firearms Activities

- Recalls-Warning Conference on Prior Inspection
- High Risk Firearms Field Division choice of what FFLs to Inspect:
  - \* 1 IOI dedicated to support violent crime investigations
  - \* FFIs targeted based upon division intelligence
  - \* FFLs targeted based upon several risk assessment tools such as traces, multiple sale data, NICS denial ratio, weapons recovered in Mexico, FFLs not inspected for more than 5 years, etc.



# Additional Requirements

- -Internal audits
- Outreach
- Special requests
- Collateral inspection requests
- Explosives/Firearms Theft/loss
- ATF Magazines
- Etc, etc., etc...

# Performance Measures What Gets Measured, Gets Done

#### FY 2010 and subsequent:

- \* Percent of industry members who have been inspected (qualification and/or compliance) in the last five years.
- \* Firearms missing from inventory (initial and post reconciliation).
- \* number of compliance inspections conducted annually
- \* % of ATF license actions upheld by judicial rulings
- \* % of license applications acted upon within authorized time frames



Harry L. McCabe
Deputy Assistant Director
Field Operations - (IO)

(202) 648-8410 - Office