AN ALTERNATIVES ASSESSMENT FOR THE FLAME RETARDANT DECABROMODIPHENYL ETHER (DecaBDE)



DRAFT FOR PUBLIC COMMENT

July 2012

** DO NOT CITE OR QUOTE **



Table of Contents

1	Inti	roducti	on	1-1
	1.1	Backg	round	1-1
	1.2	Purpos	se of the Flame-Retardant Alternatives Assessment	1-3
	1.3	Scope	of the Flame-Retardant Alternatives Assessment	1-3
	1.4	Chem	ical Alternatives Assessment as a Risk Management Tool	1-5
2			nd Materials	
	2.1	Mater	ials Outlined in the Scope	2-1
		2.1.1	Polyolefins	2-2
		2.1.2	Styrenics	2-2
		2.1.3	Engineering Thermoplastics	2-2
		2.1.4	Thermosets	
		2.1.5	Elastomers	
		2.1.6	Waterborne Emulsions and Coatings	2-6
	2.2	Uses of	of decaBDE	2-7
		2.2.1	Electrical and Electronic Equipment	2-8
		2.2.2	Textiles	
		2.2.3	Building and Construction	2-9
		2.2.4	Transportation	2-10
		2.2.5	Storage and Distribution Products	
			nability Tests	
3	Bac	kgroui	nd on Flame Retardants	3-1
			al Information on Flame Retardants	
			Retardants Included in this Assessment	
	3.3	Flame	Retardants Not Included in this Assessment	
		3.3.1		
		3.3.2	Inherently Flame Retardant Materials	3-19
		3.3.3	Nanosilicates: Clays and Colloidal Solids	3-22
	3.4	Flame	Retardant Modes of Action	
		3.4.1	Chemical Action in Condensed and Gas Phases	
		3.4.2	Fillers / Diluents	3-26
		3.4.3	Inorganic and Hydrated Compounds and Synergists	3-26
		3.4.4	Melting and Dripping	
		3.4.5	Smoldering (Non-Flaming) Combustion	3-27
4	Haz	zard Ev	valuation of DecaBDE and Alternatives	4-1
	4.1	Toxico	ological and Environmental Endpoints	
		4.1.1	Definitions of Each Endpoint Evaluated Against Criteria	
		4.1.2	Criteria	
		4.1.3	Endpoints Characterized but Not Evaluated	4-7
	4.2	Data S	Sources and Assessment Methodology	
		4.2.1	Identifying and Reviewing Measured Data	4-8
		4.2.2	Hierarchy of Data Adequacy	
		4.2.3	Assessment of Polymers and Oligomers	4-11
	4.3		tance of Physical and Chemical Properties, Environmental Transport, and	
		Biode	gradationgradation	4-12

4.4	Evaluating Human Health Endpoints	4-18
	4.4.1 Endpoints Characterized and Evaluated Against Criteria Based on Med	asured
	Data	
	4.4.2 SAR – Application of SAR and Expert Judgment to Endpoint Criteria	
4.5		
	4.5.1 Aquatic Toxicity	
	4.5.2 Bioaccumulation	
	4.5.3 Environmental Persistence	
46	Endocrine Activity	
	Hazard Summary Table	
4.8	·	
1.0	Aluminum Diethylphosphinate	
	Aluminum Hydroxide	
	Ammonium Polyphosphate	
	Antimony Trioxide	
	Bis(hexachlorocyclopentadieno) Cyclooctane	
	Bisphenol A Bis-(diphenyl phosphate), BAPP	
	Brominated Epoxy Resin End-Capped with Tribromophenol	
	Brominated Polyacrylate	
	Brominated Polystyrene	
	Confidential Brominated Epoxy Polymer #1	
	Confidential Brominated Epoxy Polymer #2	
	Confidential Brominated Epoxy Polymer Mixture #1	
	Confidential Brominated Epoxy Polymer Mixture #2	
	Confidential Brominated Polymer	
	Decabromodiphenyl Ethane	
	Decabromodiphenyl Ether	
	Ethylene Bis-Tetrabromophthalimide (EBTBP)	
	Magnesium Hydroxide	
	Melamine Cyanurate	
	Melamine Polyphosphate	
	N-alkoxy Hindered Amine Reaction Products	
	·	
	Phosphonate Oligomer Polyphosphonate Oligomer	4-4 <i>52</i> 1_170
	Poly[phosphonate-co-carbonate]	
	Red Phosphorus	
	Resorcinol Bis-Diphenylphosphate	4-505 1 528
	Substituted Amine Phosphate Mixture	
	Tetrabromobisphenol A Bis (2,3-dibromopropyl) Ether	
	TBBPA Glycidyl Ether, TBBPA Polymer	
	Triphenyl Phosphate	
	Tris(tribromoneopentyl) Phosphate	
	` I V / I	
	Tris(tribromophenoxy) Triazine	
Com		
	neral Exposure Information and Other Life-Cycle Considerations	
5.1	Potential Exposure Pathways and Routes (General)	3-1

5

		5.1.1	Occupational versus General Population Exposures	5-2
		5.1.2	Inhalation Exposures	
		5.1.3	Dermal Exposures	
		5.1.4	Ingestion Exposures	5-4
		5.1.5	Human and Environmental Exposure to DecaBDE	5-4
		5.1.6	Physical-Chemical Properties for the Alternatives to DecaBDE in	cluded in this
			Assessment that May Impact Exposure	5-6
	5.2	Extrac	ction	5-13
		5.2.1	Inorganic Flame Retardants	5-13
		5.2.2	Halogenated Flame Retardants	5-14
		5.2.3	Phosphorous-Based Flame Retardants	
		5.2.4	Nitrogen-Based Flame Retardants	
			ical Manufacturing	
			ct Manufacturing	
	5.6		f-Life	
		5.6.1	Electronics	5-22
		5.6.2	Textiles	5-26
		5.6.3	Storage and Distribution Products	5-27
6			tions for Selecting Flame Retardants	
	6.1		able Human Health and Environmental Attributes	
			Low Human Health Hazard	
			Low Ecotoxicity	
			Readily Degradable: Low Persistence	
		6.1.4	Low Bioaccumulation Potential	6-5
			Low Exposure Potential	
	6.2	Consi	derations for poorly or incompletely characterized chemicals	6-6
	6.3	Social	Considerations	6-8
	6.4	Perfor	mance Considerations	6-10
	6.5	Econo	omic Considerations	6-10
			ng Towards a Substitution Decision	
	6.7	Releva	ant Resources	6-12
		6.7.1		
			Resources for EPA regulations and activities	
		6.7.3	Resources for global regulations	6-13
	6.8	The E	NFIRO project	6-14
7	Rof	erence		7_1

Appendix A Additional Reading and Background References

List of Acronyms and Abbreviations

ABS Acrylonitrile butadiene styrene

ACR Acute to chronic ratio

ASTM American Society for Testing and Materials

BAF Bioaccumulation factor
BCF Bioconcentration factor
BOD Biochemical oxygen demand

CA - C Chemical action in condensed phase

CA - G Chemical action in gas phase

CASRN Chemical Abstracts Service Registry Number CDC Centers for Disease Control and Prevention

CF Char former

CFR Code of Federal Regulations
CHO Chinese hamster ovary cells

ChV Chronic value

CPE Chlorinated polyethylene

CPSC Consumer Product Safety Commission

D Dilution effect

DecaBDE Decabromodiphenyl ether
DfE Design for the Environment

EC₅₀ Half maximal effective concentration

ECHA European Chemicals Agency

ECOSAR Ecological Structure Activity Relationships EDSP Endocrine Disruptor Screening Program

EEC European Economic Community
EPA U.S. Environmental Protection Agency

EPI Estimations Program Interface EPDM Ethylene propylene diene monomer

ERMA Environmental Risk Management Authority

EU European Union
EVA Ethylene vinyl acetate

FAA Federal Aviation Administration

FM Factory Mutual

FMVSS Federal Motor Vehicle Safety Standard

FOB Functional observational battery

GD Gestation day

GHS Globally Harmonized System of Classification and Labeling of Chemicals

GLP Good Laboratory Practice

HGPRT Hypoxanthine-guanine phosphoribosyl-transferase

HIPS High-impact polystyrene

HPLC High performance liquid chromatography

HPV High Production Volume

HS Heat sink

HSDB Hazardous Substances Data Bank

ICCA International Council of Chemical Associations

I Intumescent

IC2 Interstate Chemicals Clearinghouse

ID₅₀ Median ineffective dose IFR Inherently flame retardant

IRIS Integrated Risk Information System

IUCLID International Uniform Chemical Information Database

K_{oc} Organic carbon/water partition coefficient (a.k.a. soil adsorption coefficient)

K_{ow} Octanol/water partition coefficient

LC₅₀ Median lethal concentration LC₁₀₀ Absolute lethal concentration

 $\begin{array}{lll} LCA & Life \ cycle \ assessment \\ LCP & Liquid \ crystal \ polymer \\ LD_{50} & Median \ lethal \ dose \\ LD & Lactation \ day \\ \end{array}$

LFL Lower limit of flammability

LOAEC Lowest observed adverse effect concentration

LOAEL Lowest observed adverse effect level LOEC Lowest observed effect concentration

LOEL Lowest observed effect level

MF Molecular formula

MITI Japanese Ministry of International Trade and Industry

MSDS Material Safety Datasheet
MSP Mesoporous silicate particle

MW Molecular weight

NAS National Academy of Sciences NCI National Cancer Institute NES No effects at saturation

NFPA National Fire Protection Association NGO Non-governmental organization

NHANES National Health and Nutrition Examination Survey

NHATS National Health and Aging Trends Study

NICNAS National Industrial Chemicals Notification and Assessment Scheme

NOAEC No observed adverse effect concentration

NOAEL No observed adverse effect level NOEC No observed effect concentration

NOEL No observed effect level NTP National Toxicology Program

OECD Organisation of Economic Cooperation and Development

OPP Office of Pesticide Programs

OPPT Office of Pollution Prevention and Toxics
ORD Office of Research and Development
PBDE Polybrominated diphenyl ether

PBT Polybutylene terephthalate

PBT Profiler Persistent, Bioaccumulative, and Toxic Chemical Profiler

PA Polyamide PC Polycarbonate

PC-ABS Polycarbonate-acrylonitrile butadiene styrene

PE Polyethylene

PET Polyethylene terephthalate phr Parts per hundred of resin

PI Polyimides

PMN Premanufacture Notice

PP Polypropylene

PPE-HIPS Polyphenylene ether – high-impact polystyrene

ppm parts per million PS Polystyrene PVC Polyvinyl chloride

QSAR Quantitative Structure Activity Relationships

REACH Registration, Evaluation, Authorisation and Restriction of Chemical substances

RoHS Restriction of Hazardous Substances
SAR Structure Activity Relationship

SF Sustainable Futures

SIDS Screening Information Data Set

SMILES Simplified Molecular-Input Line-Entry System
SPARC Sparc Performs Automated Reasoning in Chemistry

SVHC Substance of Very High Concern

TB Technical Bulletin
TL₅₀ Median tolerance limit
TPU Thermoplastic polyurethane
TRI Toxics Release Inventory
TSCA Toxic Substances Control Act
TSO Technical Standard Order

UCLA University of California, Los Angeles

UFL Upper limit of flammability
UL Underwriters Laboratory
UPE Unsaturated polyester

VCCEP Voluntary Children's Chemical Evaluation Program

THIS PAGE INTENTIONALLY LEFT BLANK

Introduction 1

1.1 **Background**

As part of its effort to enhance the Agency's current chemicals management program, EPA has taken steps to identify chemicals that may pose environmental and health concerns; in 2009-2011 EPA developed action plans to investigate potential regulatory and voluntary actions. In December 2009, EPA released the Polybrominated Diphenyl Ethers (PBDEs) Action Plan that summarizes hazard, exposure, and use information for three commercial PBDE mixtures, including decabromodiphenyl ether (decaBDE). DecaBDE is a flame retardant used in a variety of applications, including textiles, plastics, wiring insulation, and building and construction materials.

As described in the Action Plan, EPA's Design for the Environment (DfE) Program initiated this multi-stakeholder partnership alternatives assessment: Flame Retardant Alternatives for Decabromodiphenyl Ether (decaBDE). DfE's partnerships provide a basis for informed decisionmaking by developing an in-depth comparison of potential human health and environmental impacts of chemical alternatives. The DfE Alternatives Assessment reports provide information of interest to a number of stakeholder groups interested in chemical hazards. As part of the partnership on flame retardant alternatives to decaBDE, representatives from industry, academia, federal and state governments, and non-governmental organizations (NGOs) engaged with DfE to select and evaluate flame retardant alternatives to decaBDE and develop this report. This report is intended to provide information that will enable the selection of safer alternatives to decaBDE, for a variety of products.

DecaBDE has been used at high volume in a broad range of products, but is now being phased out in the U.S. by its manufacturers (U.S. EPA 2010b). The use of decaBDE was restricted in particular electrical and electronic equipment under the European Union Restriction of Hazardous Substances Directive, with some exemptions (Council of the European Union 2003; Council of the European Union 2011). Additionally, in the U.S., the states of Maine, Maryland, Oregon, Vermont, and Washington have imposed restrictions on the manufacture and/or use of decaBDE in certain applications (Washington 2006; Oregon Legislative Assembly 2009; Vermont 2009; Maine 2010; Maryland 2010). Some additional states have proposed legislation restricting the manufacture and/or use of decaBDE; up-to-date information on state regulations can be found in the U.S. State-level Chemicals Policy Database maintained by the Lowell Center for Sustainable Production:

http://www.chemicalspolicy.org/chemicalspolicy.us.state.database.php (Lowell Center for Sustainable Production: University of Massachusetts Lowell 2012). In the private sector, the retailer Wal-Mart has reported that they banned the purchase of all consumer products containing PBDEs, including decaBDE, from their suppliers (Layton 2011).

¹ The Polybrominated Diphenyl Ethers (PBDEs) Action Plan is available online at: http://www.epa.gov/opptintr/existingchemicals/pubs/pbdes ap 2009 1230 final.pdf

Through EPA's Voluntary Children's Chemical Evaluation Program (VCCEP)², industry-sponsored screening level risk assessments for pentaBDE, octaBDE, and decaBDE were developed to evaluate the potential risks to children and prospective parents from potential PBDE exposures (U.S. EPA 2009a). In August 2005, EPA released its Data Needs Decision documents on PBDEs (U.S. EPA 2009a). For decaBDE, EPA indicated a need to further understand fate and transport of decaBDE in the environment, particularly with respect to the significance of its breakdown products, as this could relate to its risk characterization (U.S. EPA 2005d). The decaBDE data needs were not met by the VCCEP sponsors and decaBDE was subsequently terminated from the VCCEP program (U.S. EPA 2009a). EPA then announced its intention to proceed with a test rule under Toxic Substances Control Act (TSCA) section 4 (U.S. EPA 2009a). Before a test rule could be proposed the main manufacturers or importers volunteered to phase out manufacture, import and sales of decaBDE (U.S. EPA 2009a).

DecaBDE is effective in meeting fire safety standards for plastics and textiles that are used for the manufacture of consumer electronics, appliances, wire and cable insulation, building materials (flooring, wall coverings, and roofing), seating, electronics and paneling for cars, buses and airplanes, and storage and distribution products including plastic shipping pallets. Few potential alternatives to decaBDE are "drop-in" replacements (those that require negligible process changes). Use of alternatives may necessitate additional changes in product formulation or movement to different classes of polymers. As companies that have been using decaBDE in their products prepare for the phase out, this alternatives assessment will be an important resource. The information will help reduce the potential for the unintended consequences that could result if functional, but poorly understood alternatives are chosen.

This alternatives assessment evaluated flame retardant alternatives judged by knowledgeable stakeholders as most likely to be used in applications that previously had been filled by decaBDE. The alternatives included in this assessment are viable³ and functional but not necessarily preferable. Selection of a chemical for evaluation in the report does not denote environmental preferability. Rather, the report provides information that will help decision makers consider environmental and human health profiles for available alternatives, so that they can choose the safest possible functional alternative. This information focuses on the potential hazard associated with a particular chemical. This report also presents general information on exposures to flame retardants, life-cycle considerations, and economic, performance, and social factors.

Assessments of alternatives to decaBDE have been conducted by several organizations in the past, including the Swedish Chemicals Inspectorate, European Commission, Danish Ministry of the Environment, State of Illinois, State of Washington, Clean Production Action, and the University of Massachusetts at Lowell (Pure Strategies Inc. for the Lowell Center for Sustainable Production 2005; Illinois Environmental Protection Agency 2006; Clean Production Action 2007; Danish Ministry of the Environment 2007; European Chemicals Bureau 2007; Washington State Department of Health 2008; Pure Strategies Inc. for Maine Department of Environmental Protection 2010). These assessments looked at decaBDE in a range of applications including

_

² Information on VCCEP is available at: http://www.epa.gov/oppt/vccep.

³ Viability refers to the functional performance of a chemical as a flame retardant in certain plastics, not the environmental preferability of the chemical nor other product performance criteria.

television enclosures, other electrical and electronic equipment, textiles, residential upholstered furniture and plastics. A few of the studies acknowledged a lack of key information on a number of chemicals, which prevented them from conducting a full hazard assessment of the potential alternatives. In this alternatives assessment report, DfE filled gaps with modeled data estimations and expert judgment, and included assessment of new-to-market decaBDE alternatives.

1.2 Purpose of the Flame-Retardant Alternatives Assessment

The purpose of this alternatives assessment is to identify functional and viable alternatives for decaBDE, evaluate their human health and environmental profiles, and inform decision makers in order for organizations to choose safer alternatives to decaBDE.

1.3 Scope of the Flame-Retardant Alternatives Assessment

The partnership refined the scope of this assessment from the PBDEs Action Plan with information supplied by experts in industries that use decaBDE in their products and from academics, NGOs and government participants. The assessment provides hazard information (human toxicity, ecotoxicity and environmental fate) on flame retardants that were selected for evaluation in this report as potentially functional alternatives to decaBDE. While this project is not designed to recommend specific flame retardants, it does evaluate potential alternatives to decaBDE that have the potential to be functional and viable in certain applications. Therefore, this evaluation can support informed substitution and has the potential to identify environmentally preferable substitutes.

The partnership on flame retardant alternatives to decaBDE is an assessment of hazards of flame retardant chemicals that are potentially functional and viable³ alternatives to decaBDE. These alternatives have the potential to enable a product to meet relevant flammability standards when used in one or more of the material classes listed below. These materials include those in which decaBDE is currently used or was used in the past. Additionally, polycarbonate and polycarbonate-acrylonitrile butadiene styrene were included because they can be used with some of the alternative flame retardants. The material types that are most relevant to this project include:

- 1. Polyolefins
 - a. Polypropylene (PP)
 - b. Polyethylene (PE)
 - c. Ethylene vinyl acetate (EVA)
- 2. Styrenics
 - a. High-impact polystyrene (HIPS)
 - b. Acrylonitrile butadiene styrene (ABS)
- 3. Engineering thermoplastics
 - a. Polyesters
 - i. Polybutylene terephthalate (PBT)
 - ii. Polyethylene terephthalate (PET)
 - b. Polyamides (PA), e.g., nylon

- c. Polycarbonate (PC) and polycarbonate blends, e.g., polycarbonate-acrylonitrile butadiene styrene (PC-ABS)
- d. Polyphenylene ether high-impact polystyrene (PPE-HIPS)

4. Thermosets

- a. Unsaturated polyesters (UPE)
- b. Epoxies (electronics, building and aerospace applications)
- c. Melamine-based resins

5. Elastomers

- a. Ethylene propylene diene monomer (EPDM) rubber
- b. Thermoplastic polyurethanes (TPUs)
- c. EVA
- 6. Waterborne emulsions and coatings including but not limited to those designed for textile back coatings such as:
 - a. Acrylic emulsions
 - b. Polyvinyl chloride (PVC) emulsions
 - c. Ethylene vinyl chloride emulsions
 - d. Urethane emulsions

The scope was outlined in terms of categories of materials rather than specific applications or end-use products because decaBDE has many varied applications. In this approach, the partnership intended to provide toxicity and environmental fate information on potential flame retardant alternatives for product manufacturers who must make substitution decisions, as well as for other interested or affected parties (e.g., end users, downstream processors).

The alternative flame retardant chemicals⁴ will be evaluated for hazard potential independent of the materials in which they might be used or incorporated. While the assessment will not attempt to include comprehensive life cycle assessment (LCA) information, it will, by both inclusion and by reference, note relevant life-cycle considerations that may aid in the selection of alternatives. Due to these constraints, this assessment does not provide all of the information that a decision maker may need to be able to choose an alternative flame retardant.

The report is organized as follows:

- *Chapter 1 (Introduction):* This chapter provides background on the Partnership on Flame Retardant Alternatives to decaBDE project, including the purpose and scope of the partnership and of this report.
- Chapter 2 (Products and Materials): This chapter describes the products and materials in which decaBDE has been used, as well as technical information about flammability standards and other performance criteria.

⁴ For the purposes of this report, 'chemicals' include both discrete substances that can be represented by a definite structural diagram (such as methane) and reaction mixtures that cannot. Reaction mixtures include those that are well defined with a few components (such as propylene glycol), mixtures that may be difficult to characterize and/or are of variable composition (such as polychlorinated biphenyls or Aroclors), and polymers.

- Chapter 3 (Background on Flame Retardants): This chapter describes chemical flame retardants generally, as well as those specific to this assessment.
- Chapter 4 (Evaluation of Flame Retardants): This chapter explains the chemical assessment method used in this report and summarizes the assessment of hazards associated with each flame retardant chemical.
- Chapter 5 (General Exposure Information and Life Cycle Considerations): This chapter
 includes potential exposure pathways associated with flame retardants along each stage
 of their life-cycle and resources for life cycle impact information that decision makers
 may need.
- Chapter 6 (Considerations for Selecting Flame Retardants): This chapter identifies human health, environmental, economic, performance and social considerations for selecting alternative flame retardants.

1.4 Chemical Alternatives Assessment as a Risk Management Tool

Among other actions, the Agency chose to conduct an alternatives assessment as a suitable risk management tool for decaBDE in the PBDEs Action Plan. The Agency chose this tool to inform the chemical substitution that may occur as an outcome of other activities described in the Action Plan. Chemical alternatives assessments provide information on the environmental and human health profiles of chemicals that may be used as substitutes so that industry and other stakeholders can use this information, in combination with analyses of cost, performance, and other factors to choose alternatives.

Chemical alternatives assessment, LCA, and risk assessment are all tools that can be used to improve the sustainability profiles of chemicals and products. These tools, which can be complementary, should be selected according to the ultimate action they are intended to support and other regulatory and policy considerations. DfE alternatives assessments establish a foundation that other tools, such as risk assessment and LCA, can build upon.

The focus of this DfE alternatives assessment report is a comparative hazard assessment of the chemical alternatives that may be substituted for decaBDE in a variety of uses. Comparative chemical hazard assessment is a comparison of chemicals within the same functional use group (e.g., solvent, surfactant, flame retardant, ink developer) that evaluates alternatives across a consistent and comprehensive set of hazard endpoints. Information about chemical hazards derived from this type of comparative chemical hazard assessment can be used by decision-makers to help them select safer alternative chemicals.

Risk assessment and alternatives assessment are both based on the premise that risk is a function of hazard and exposure. Risk assessment characterizes the nature and magnitude of hazard and exposure from chemical contaminants and other stressors. The DfE alternatives assessment evaluates and compares the nature of the chemical hazards and reflects a view that when exposure is comparable, risk is reduced through the use of less hazardous chemicals. Alternatives

assessment strives to decrease the reliance on exposure controls thus reducing risk even when exposure controls fail.

Chemical alternatives assessment differs substantially from LCA. An LCA can present a robust picture of many environmental impacts associated with the material and energy inputs and outputs throughout the life cycle of a product, and by doing so can identify opportunities for reducing those impacts. However, unlike chemical alternatives assessment, LCA typically provides a limited (if any) review of inherent toxicity.

DfE's 'functional use' approach to alternatives assessment orients chemical evaluations within a given product type and functionality. Under this approach, factors related to *exposure scenarios*, such as physical form and route of exposure, can be constant within a given functional use analysis and will fall out of the comparison so that a reduction in hazard is a reduction of risk. When less hazardous alternatives have different physical-chemical profiles or require different use levels, it may be appropriate to also conduct an exposure assessment. DfE alternatives assessments consider intrinsic properties of chemical substitutes that affect *exposure potential*, including absorption potential, persistence, and bioaccumulation. Under this approach, the health and environmental hazard profiles in the alternatives assessments become the key variable and source of distinguishing characteristics. Information on key properties that can be used to evaluate significant differences in environmental fate and transport, including persistence, bioaccumulation, and physical properties, are included in Chapters 4 and 5.

Chemical alternatives assessment is most useful in identifying safer substitutes when available alternatives meet performance requirements and are expected to present lower hazards for human health and the environment. During decision-making, risk assessment or LCA could be applied to the lower-hazard or potentially preferable alternatives to complement the alternatives assessment findings. Alternatives assessment can identify scenarios in which initial comparisons indicate that there may be no preferable alternatives to the chemical being considered. However, this can guide innovation and product development by understanding the characteristics of a safer alternative.

The DfE chemical alternatives assessment approach is aligned with green chemistry principles⁵. Two of those principles are especially noteworthy:

- Principle 4: Design of safer chemicals "Chemical products should be designed to effect their desired function while minimizing their toxicity," and
- Principle 10: Design for degradability "Chemical products should be designed so that at the end of their function they break down into innocuous degradation products and do not persist in the environment."

DfE incorporates these two green chemistry principles in its criteria and applies them in its assessment of chemical hazard and fate in the environment. This approach enables identification of safer substitutes that emphasize greener chemistry and points the way to innovation in safer chemical design where hazard becomes a part of a performance evaluation.

_

⁵ http://www.epa.gov/sciencematters/june2011/principles.htm

THIS PAGE INTENTIONALLY LEFT BLANK

2 Products and Materials

DecaBDE is used for fire safety in a broad range of plastics and polymers with product applications in diverse sectors. Presented below are the categories of materials (Section 2.1) and sectors and products (Section 2.2) for which decaBDE has been or is currently used. Flammability standards relevant for products containing decaBDE are discussed briefly at the end of the chapter (Section 2.3).

2.1 Materials Outlined in the Scope

The materials included in this section are those in which decaBDE is currently or was used in the past. Additionally, polycarbonate (PC) and polycarbonate-acrylonitrile butadiene styrene (PC-ABS) were included because they can be used with some of the alternative flame retardants. These materials are polymers, made up of chains of repeating monomer units. Table 2-1 displays end-uses by polymer group, each of which may contain several different polymers. A key characteristic of these polymers is whether or not they can be reprocessed and therefore this is touched on in each section. The end-use products and sectors for these materials are discussed in Section 2.2. DecaBDE may not be used in all polymer/end-use application combinations; those relevant to decaBDE are noted in Section 2.2.

Table 2-1: Summary of Polymers and Their End-Use Application

	Ů	End-Use Applications											
Polymer Group	Electronics	Wire and Cable	Public Buildings	Construction Materials	Automotive	Aviation	Storage and Distribution Products	Textiles	Waterborne emulsions & coatings				
Polyolefins	1	V	1	1	✓	✓	✓	✓	✓				
Styrenics	✓		V	✓	✓	✓	✓						
Engineering Thermoplastics	√	√	√	✓	✓	✓		✓	✓				
Thermosets	V		√	✓	✓	✓	✓	✓	✓				
Elastomers	/	√	√	✓	√	√	✓	√	✓				
Waterborne emulsions and coatings ¹	√	✓	√	√	✓			√	√				

Includes acrylic, polyvinyl chloride (PVC), ethylene vinyl chloride, and urethane emulsions *Source:* Personal communication with members of the partnership

2.1.1 Polyolefins

There are a variety of polyolefins but only three in which decaBDE is commonly used: polypropylene (PP), which has the molecular formula $(C_3H_6)_n$; polyethylene (PE), which has the molecular formula $(C_2H_4)_n$; and ethylene vinyl acetate (EVA)⁶, which is a copolymer of ethylene and vinyl acetate, $(C_2H_4)_m$ ($C_4H_6O_2$)_n (Mark 2009). Polyolefins are polymers with single carbon bonds, but are derived from hydrocarbons with carbon-carbon double bonds (e.g., ethylene). The basic repeating unit has the molecular formula of C_nH_{2n} . Polyolefins can soften and eventually melt upon heating. As a result, they can be reprocessed which allows them to be remolded repeatedly (Harper and Modern Plastics 2000; Rex 2011). Polyolefin materials can be flexible and are used for applications such as garbage bags, undergarments for wet suits, foam shoes, seat cushions, arm rests, shrink film, and other products (Mark 2009). Additional important polyolefins applications include wire and cable, electrical connectors, battery casings, foamed sheets and pipes for thermal insulations.

2.1.2 Styrenics

Styrenics are based on styrene monomers, also known as vinyl benzene, which consist of a phenyl group attached to a two-carbon chain, CH₂=CH(C₆H₅). There are several different types of styrene plastics, two of which can contain decaBDE: high-impact polystyrene (HIPS) and acrylonitrile butadiene styrene (ABS). Polystyrene (PS) and styrene copolymers tend to be brittle, so rubber particles are added to increase impact resistance (Howe-Grant 1997a; Rex 2011). Like polyolefins, styrenics can soften and eventually melt upon heating. As a result, they can also be reprocessed which allows them to be remolded repeatedly (Harper and Modern Plastics 2000; Rex 2011). The following descriptions provide an overview of each material and its general application.

HIPS. HIPS is produced by combining PS with rubber particles, which gives it the mechanical properties that make it suitable for use in durable molded items. Its historical use in television casings is a well-known example (Harper and Modern Plastics 2000).

ABS. ABS is a mixture of acrylonitrile, butadiene, and styrene. In general, ABS is widely used in the casing of equipment for telephones, televisions, and computers (Harper and Modern Plastics 2000).

2.1.3 Engineering Thermoplastics

Engineering thermoplastics are materials that are typically not cross-linked, can soften and eventually melt upon heating, and have high levels of mechanical and thermal performance in molded goods when compared to commodity thermoplastics (e.g., PP, PE, HIPS, etc.). As a result, thermoplastics can be reprocessed (Harper and Modern Plastics 2000). This property of thermoplastics allows them to be remolded repeatedly. There are several types of engineering thermoplastics in which decaBDE can be used, including polyester, polyamide (PA), PC, and

-

⁶ EVA is a copolymer of ethylene (an olefin) and vinyl acetate, therefore it is considered to be a polyolefin. However, EVA also has elastomeric properties. For this reason, this report classifies EVA as both a polyolefin and an elastomer. For further discussion on EVA, see Section 2.1.5 on elastomers.

polyethylene ether – high-impact polystyrene (PPE-HIPS). The following descriptions provide an overview of each material and their general applications.

Polyesters. Polyesters (see Figure 2-1) are a broad class of thermoplastics characterized by an ester linkage. Within this class, decaBDE can be used in polybutylene terephthalate (PBT) and polyethylene terephthalate (PET). The only structural difference between PBT and PET is the presence of four methylene repeat units in each PBT repeat unit rather than the two present in each PET repeat unit. PBT has numerous automotive applications such as the exterior as well as connectors for under-the-hood electronic controls. Another major use of PBT is in glass-reinforced grades that are often in switches and connectors for electrical equipment. PET has many commercial applications in injection moldings, blow-molded bottles, and films (Harper and Modern Plastics 2000). Polyesters are also used in commercial and domestic carpeting and textile fibers.

PAs. PAs (see Figure 2-2), also referred to as nylons, are characterized by amide groups along the polymer backbones. There are several types of PAs, the majority of which are used in injection molding applications in information technologies and the transportation industry, mostly for automobiles. PAs are used in automobile exteriors (e.g., wheel covers and handles), interiors (e.g., chair and seat belt mechanisms and light housings), under-the-hood applications, and commercial and domestic carpeting and textile fibers (Howe-Grant 1997d). Glass-reinforced grades also use PAs in electrical switches and connectors.

PCs. PCs (see Figure 2-3) contain a carbonate group and have an excellent combination of mechanical properties, which make them ideal for a variety of applications. PC is a good choice for applications requiring higher use temperatures, lower flammability, and greater impact strength, assuming that the application can afford the higher cost of PC. They are commonly used to manufacture roofing panels, windows for aircraft, trains, and schools, and to make automotive components, such as headlamps and bumpers. Additionally, PC is used to make plastic bottles, CDs & DVDs, electrical equipment, especially connectors, and motorcycle and football helmets. PC is also commonly blended with other materials, such as ABS, to achieve lower cost and improved

properties (Howe-Grant 1997e). For example, sometimes PC is added to polymers to impart improved thermal deflection properties. PC-ABS blends are used for equipment housing and structural parts that require high levels of stiffness, gloss, and impact resistance (Weil and Levchik 2009).

PPE-HIPS. PPE-HIPS, a polymer blend, imparts a higher heat resistance compared to PS. PPE-HIPS is commonly used for dishwashers, washing machines, hair dryers, cameras, instrument housings, and in television accessories (Harper and Modern Plastics 2000).

2.1.4 Thermosets

Thermosets (also referred to as 'thermoset plastics') undergo an irreversible chemical cross-linking reaction upon curing. Unlike styrenics, polyolefins and thermoplastics, thermosets cannot be reprocessed once they cure/polymerize; they are insoluble in most solvents and can only be broken up by breaking chemical bonds (Mark 2009). While the inability to reprocess thermosets presents some drawbacks, it also gives thermoset plastics enhanced properties that are maintained in extreme conditions (Harper and Modern Plastics 2000). There are several types of thermosets in which decaBDE can be used, including unsaturated polyesters (UPEs), epoxies, and melamine-based resins. The following descriptions provide an overview of each material and their general applications.

UPE. UPEs are produced from maleic anhydrides and alcohols, and are used to produce molding compounds. UPEs contain an unsaturated diacid (typically maleic acid or fumaric acid) which can be cross-linked during the curing process; additionally a reactive solvent/monomer is also added before curing (American Composites Manufacturers Association 2004). Other acids and alcohols are added for desired chemical properties. Typical applications include automotive and building components, commercial connectors, and various household articles (Harper and Modern Plastics 2000; Troitzsch 2004).

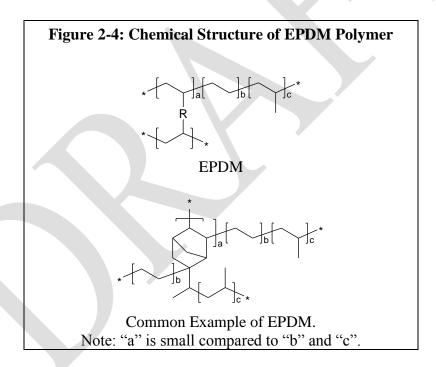
Epoxies. Epoxies are co-polymers formed from the reaction of two chemicals: a resin that consists of a short chain polymer with epoxy groupings at either end, and a hardening or cross linking agent. The reaction forms a three-dimensional lattice. These epoxies have excellent adhesion properties as well as chemical and heat resistance. As a result, they can be used in thermal insulation as well as in electronics (Mark 2009). Epoxies are used broadly, from high-performance military to commodity commercial applications, such as connectors, relays, printed circuit boards, switches, coils, aircraft skins, and satellite parts (Harper and Modern Plastics 2000).

Melamine-Based Resins. Melamine-based resins are a type of amino resin made by combining melamine (C₃H₆N₆) with formaldehyde (CH₂O). Melamine-based resins are used as textile-finishing materials to provide wash-and-wear properties to cellulosic fabrics (Howe-Grant 1997b).

2.1.5 Elastomers

Elastomers are rubberlike materials that can recover their original shape after being stretched or compressed (Howe-Grant 1997c). There are three types of elastomers in which decaBDE can be used: (1) ethylene propylene diene monomer (EPDM) rubber, (2) thermoplastic polyurethanes (TPUs), and (3) EVA⁷. The following descriptions provide an overview of each material and their general applications.

EPDM. EPDM (see Figure 2-4) is a copolymer of ethylene, propylene, and a diene, and is mainly used in automotive applications as radiator hoses and seals; in building and construction as roofing membranes and pond liners; in cable and wire as insulation and jacketing; and in appliances as molded components (Howe-Grant 1997c; Ciesielski 2000).



TPUs. TPUs contain carbamate groups, also referred to as urethane groups, in their backbone structure (Howe-Grant 1997f). The mechanical properties of TPUs fall between rubber polymers and thermoplastics, and they are made into products through injection or extrusion. TPUs have a variety of uses in automobiles, as well as in medical equipment, wire and cable, and other applications (Randall 2010).

⁷ EVA is a copolymer of ethylene (an olefin) and vinyl acetate, therefore it is considered to be a polyolefin. However, EVA also has elastomeric properties. For this reason, this report classifies EVA as both a polyolefin and an elastomer.

EVA. EVA (see Figure 2-5) is typically used in 'hot-melt' formulations. EVA based hot-melts have various applications, such as packaging, bookbinding and labeling (SpecialChem 2011).

2.1.6 Waterborne Emulsions and Coatings

There are three types of waterborne emulsions and coatings in which decaBDE can be used: acrylic, PVC and ethylene vinyl chloride, and urethane. The following descriptions provide an overview of each material and their general applications.

Acrylic. Acrylic emulsions are aqueous, anionic, emulsion-polymerized dispersions of acrylate copolymers. According to a manufacturer website, acrylic emulsions are used for their heat sealability, resistance to heat and light discoloration, good initial color and clarity, and overall durability (Lubrizol 2011). Acrylic emulsions may fade over time, depending on the quality of the colorants or pigments used (Jones 2004; Smithsonian Institution 2011). Acrylic emulsions span a wide range of polymer and end-use properties. While acrylic emulsions are frequently used in nonwoven and paper saturation applications, many are equally applicable for paint and coatings applications. These formulations can be molded into very soft, flexible coatings or very hard, stiff coatings (Friddle 2011).

PVC and Ethylene Vinyl Chloride. Vinyl chloride emulsions are aqueous anionic dispersions of vinyl chloride and copolymers. These emulsions are primarily designed for coating, impregnation and saturation of fibrous materials such as paper, nonwovens and textiles. Their heat reactive nature poses excellent adhesion to various substrates, and they are commonly used in wall covering and resilient flooring (Friddle 2011).

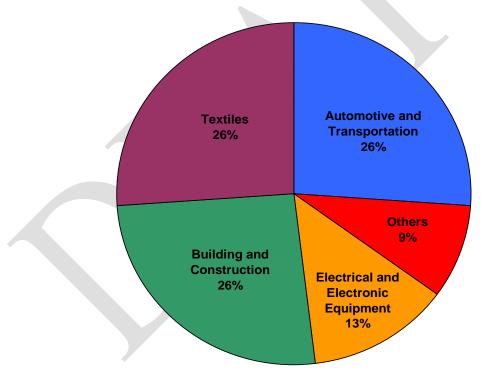
Vinyl chloride polymers are used in textile coatings, nonwovens, paper, paints, and graphic arts applications. Ethylene vinyl chloride polymers are used in a variety of adhesive applications, such as paper packaging, wood bonding, furniture, book binding, wall and ceiling coverings, flooring, consumer glues, and film laminates (Friddle 2011).

Urethane. Polyurethanes (see Figure 2-6) are the most well-known polymers used to make foams, though they can also be elastomers. Polyurethane materials are commonly formulated as paints or finishing coats to protect or seal wood and textiles (Friddle 2011).

2.2 Uses of decaBDE

The purpose of this section is to highlight the various uses of decaBDE. The profile of industries and products using decaBDE has changed in recent years, mainly due to changing international and state-based regulation. A current estimate of the use profile for decaBDE is represented in Figure 2-7. For information on exposure to flame retardants due to the use of these products see Chapter 5.

Figure 2-7: Segmentation of decaBDE Uses, by weight, in the USA¹



¹ Imports of manufactured goods are not included in the chart. *Source*: Levchik 2010

Many electronics manufacturers have moved away from using decaBDE in HIPS, especially in Europe, where the Restriction of Hazardous Substances (RoHS) Directive has banned the use of decaBDE in electronics (Council of the European Union 2003; Washington State Department of

Health 2008; Council of the European Union 2011); with certain exemptions. A use profile such as the one shown in Figure 2-7 for previous years, prior to RoHS, was not available when this report was compiled. However, in 2003 it was estimated that 80 percent of decaBDE was used in electronics (which included television enclosures, central processing unit housing and wire and cable) and 10 to 20 percent of decaBDE was used in textiles (which included upholstered furniture and automotive upholstery) (Hardy 2003). Additionally, although HIPS containing decaBDE was once used in office machines such as printers, copiers, and fax machines, these products are now made using other types of plastics that do not contain decaBDE (Pure Strategies Inc. prepared for the Maine Department of Environmental Protection 2010). Furniture manufacturers are also expected to shift towards barrier technologies (Pure Strategies Inc. prepared for the Maine Department of Environmental Protection 2010). To the best of our knowledge decaBDE was not used in mattresses or polyurethane foam for furniture, but can be used in textile back-coatings for furniture (Trainer 2010). For further information on flame retardants for polyurethane foam, refer to the *Profiles of Chemical Flame-Retardant Alternatives for Low-Density Polyurethane Foam* report (U.S. EPA 2005a).

2.2.1 Electrical and Electronic Equipment

Historically, most decaBDE was used in electrical and electronic equipment in plastic casings, wire and cable and small electrical components to meet fire safety standards (see Table 2-2). The main use of decaBDE was in the front and back panels of televisions made of HIPS (Lowell Center for Sustainable Production 2005). Additionally, decaBDE was often used in electronic connectors made from glass-filled PBT or nylons (Levchik 2010). With the European RoHS Directive, many global companies have phased out decaBDE in these uses.

Box 2-1 DecaBDE is, or has been, used in the following electric and electronic applications:

- Housings and internal components of TVs
- Mobile phones and fax machines
- Audio and video equipment
- Remote controls
- Communications cables
- Capacitor films
- Building cables
- Wire and cable, e.g., heat shrinkable tubes
- Connectors in electrical and electronic equipment
- Circuit breakers
- Coils of bobbins (i.e., for use in transformers)
- Printing and photocopy machine components – e.g., plastic housing for toner cartridges
- Scanner components

Source: Bromine Science and Environmental Forum 2007

Despite this transition, decaBDE is still used in a variety of electronic equipment including household appliances and tools such as vacuum cleaners (in both the casings and internal components) and washing machines (internal components only) because the markets for these products are more domestic than global and European Union regulations have not impacted the use of decaBDE in these products as significantly (Levchik 2010). In these appliances, the housings are typically made from PP, HIPS or ABS.

Another use of decaBDE is in small electrical parts, such as light sockets or decorative lights (e.g., Christmas lights), and wires and cables. These products are usually made from high density PE, PP or PPE (Levchik 2010). DecaBDE is also used in the plastics PBT and PA, which are found in electrical, automotive,

and plumbing parts such as housings, switches and other small inner parts of larger electrical equipment (Weil and Levchik 2009). DecaBDE is also commonly used in electrical components of cars and airplanes, which will be discussed in Section 2.2.4.

2.2.2 Textiles

Another major use of decaBDE is in textiles. Flame retardants are applied to textiles in order to meet required flammability standards (see Table 2-2). They are often applied to the back of a fabric as part of a coating that also contains antimony trioxide in an acrylic or EVA copolymer (Lowell Center for Sustainable Production 2005).

The uses of decaBDE in textiles for the automotive and aviation sectors are discussed in more detail in Section 2.2.4. DecaBDE is not used in consumer clothing (e.g., children's pajamas) (Pure Strategies Inc. for the Lowell Center for Sustainable Production 2005) or in residential carpet (Levchik 2010). Residential carpet is mainly flame retarded by addition of aluminium hydroxide to the back coating. Children's pajamas often meet flammability standards without the use of flame retardants. This is because children's pajamas need to pass the **Consumer Product Safety Commission** (CPSC) ignition test (three seconds of flame exposure), which can be passed by synthetic fabrics without addition of any flame retardant (Levchik 2010).

Box 2-3 DecaBDE is used in the following building and construction applications:

- Pipes
- Lamp holders
- Stadium seats
- Reinforced plastics
- Switches and connectors
- Facing laminates for insulation panel
- Film for use under the roof and to protect building areas
- Electrical ducts and fittings
- Components in analytical equipment in industrial
- Medical laboratories
- Air ducts for ventilation systems
- Pillars for telephone and communication cables

Source: Bromine Science and Environmental Forum 2007

Box 2-2 DecaBDE is or has been used in the following textile applications:

- o Transportation
 - Public transit busses
 - Trains
 - Airplanes
 - Ships
- Public occupancy spaces
 - Draperies of theatres, hotels, conference rooms, student dormitories
- High-risk occupancy areas
 - Furniture of nursing homes, hospitals, prisons, hotels
- Military
 - Tarps
 - Tents
 - Protective clothing

Source: Bromine Science and Environmental Forum 2007

2.2.3 Building and Construction

DecaBDE is used in wall and roof panels, which are typically made from UPE glass composites; floor tiles; and commercial grade carpeting. DecaBDE is also used in insulation materials, foamed polyolefins, and in roofing materials such as membranes and films for use under roofs to protect building areas. DecaBDE can also be found in ducting elements such as the duct covering or insulation.

2.2.4 Transportation

In automobiles, decaBDE is added to plastics used to house and insulate electrical and electronic equipment under the hood. There are no broad federal fire safety standards or regulations for these applications; safety standards are established by each manufacturer. Interior materials, such as cushioning and fabric must meet the Federal Motor Vehicle Safety Standard (FMVSS) No. 302 (U.S. Department of Transportation and National Highway Traffic Safety Administration 1972; Levchik 2010). DecaBDE may also be used in parts of the heating, ventilation, and air conditioning system close to or in contact with electrical parts (Levchik 2010).

In aircraft, decaBDE is used in electrical and electronic equipment (Levchik 2010), and interior components. Materials used on aircraft must meet Federal Aviation Administration (FAA 2010) Technical Standard Orders (TSOs).

DecaBDE was likely also used in electronic parts for trains, ships, and elsewhere in the transportation industry for which there was not direct stakeholder representation in the partnership.

Box 2-4: DecaBDE is used in the following aviation and automotive applications

Aviation uses:

- o Electrical wiring and cables
- Interior components
- Electric & electronic equipment
 - Navigation and telecommunications equipment
 - Computers and computer devices
 - Audio and video equipment
 - Electrical connectors
 - Galley appliances
 - Housings and internal components of entertainment units
 - Remote controls
 - Communications cables
 - Capacitor films
 - Cables
 - Circuit breakers
 - Cartridges and connectors
 - Air ducts for ventilation systems
 - Electrical ducts and fittings
 - Switches and connectors

Automotive uses:

- o Electrical & electronic equipment
 - Battery cases
 - Battery trays
 - Engine controls
 - Electrical connectors
 - Components of radio, disk, GPS and computer systems
- Reinforced plastics
 - Instrument panels
 - Interior trim
- Under hood and internal parts
 - Terminal/fuse block
 - Higher amperage wire and cable jacketing (ignition wires)
- Fabric back coating
 - Rear deck
 - Upholstery
 - Sun visor
 - Head rest
 - Trim panel

Source: Bromine Science and Environmental Forum

2006; Baker 2011

2.2.5 Storage and Distribution Products

There are approximately three billion shipping pallets in use in the U.S., of which over 900 million are plastic (Pure Strategies Inc. prepared for the Maine Department of Environmental Protection 2010). According to the National Fire Protection Association (NFPA), plastic pallets that have not been treated with flame retardants are considered a greater fire hazard than wooden pallets. Plastic pallets are typically made of polyolefins, which are very combustible if they are not flame retarded.

Additionally, the International Fire Code (IFC), a widely adopted fire code but separate from the NFPA, requires plastic pallets be protected by an approved specialized engineered fire protection system unless they meet UL 2335 standards (see Table 2-2). Even though wood ignites at a lower temperature than plastic, once a fire begins, plastic burns at a higher temperature, and thus releases more heat (Pure Strategies Inc. for Maine Department of Environmental Protection 2010). NFPA 13 and IFC provide the basis for all state and local fire prevention laws and regulations governing warehouse construction and management throughout the country (Pure Strategies Inc. for Maine Department of Environmental Protection 2010).

To comply with fire standard NFPA 13, plastic pallets must comply with one of the two following options: (1) users must implement systems such as pallet storage management practices (e.g., how high the pallets are stacked and how close together stacks of pallets are) or sprinkler systems in warehouses that make it as safe as wooden pallets to use non-flame retarded plastic pallets, or (2) the pallets must pass tests consistent with ANSI/FM 4996 (see Table 2-2) that demonstrate that the fire hazard of the plastic pallet is less than or equal to the fire hazard of a wooden pallet (FM Approvals 2007). In order to meet the fire code specifications, flame retardants, often decaBDE, are integrated into plastic pallets to reduce the pallet's fire hazard (Levchik 2010; Pure Strategies Inc. for Maine Department of Environmental Protection 2010).

2.3 Flammability Tests

DecaBDE is used as a flame retardant in certain products either because of state or federal fire safety standards or for insurance purposes. Rather than specifying what flame retardants should be used, such standards specify the performance standards a product must meet under fire stress (Posner and Boras 2005). The stringency of the standard varies depending on the application (e.g., flammability requirements established for aircraft are much more stringent than those for clothing). Furthermore, decaBDE is sometimes added to products even without manufacturer requirements due to concerns for brand image and market pressure (Illinois Environmental Protection Agency 2007). Flammability standards may be developed by a variety of entities, including regulatory agencies such as the CPSC, or companies such as Underwriters Laboratory (UL).

Table 2-2 provides a brief overview of the flammability tests required for a variety of products in which decaBDE is used. This list is not comprehensive but does address many of the standards which lead to the use of decaBDE in the sectors discussed above.

Table 2-2: Summary of Flammability Tests Relevant to decaBDE Uses.

Test	Sectors and Products that Use	sts Relevant to decaBDE Uses. Description
Test	Test	•
UL 94	Electrical and Electronic Equipment: electronic enclosures	Assesses resistance to ignition from small internal (short circuit) or external (candle) ignition source. Small scale ignition resistance test.
UL 746 pt C	Electrical and Electronic Equipment: plastics in electronics and electrical parts	Based on UL 94.
NFPA 701	Textiles: public occupancy spaces: e.g., draperies of theatres, hotels, conference rooms, student dormitories	Assesses the propagation of a flame beyond the area exposed to the ignition source. A burner flame is applied for 45 seconds. To pass the test an average weight loss for ten specimens must be less than forty percent and fallen fragments should not burn more than two seconds.
California Technical Bulletin (TB)-133	Textiles: high risk occupancy areas: e.g., furniture of nursing homes, hospitals, prisons, hotels	Uses a full scale piece of furniture or mock up. Designed as a screening test. The fabric is exposed to a 1.5 inch methane flame for twelve seconds. Drips, burn time and char lengths are monitored along with temperature, mass lost, smoke and carbon monoxide.
Factory Mutual (FM) 4880	Building and Construction: public occupancy decorative wall and roof panels	Uses 750 lbs. of wood crib. The test ends when the flame reaches the structural limits or the crib stops burning. Tested material must not support self-propagating fire reaching structural limits.
American Society for Testing and Materials (ASTM) E- 84	Building and Construction: insulation materials, foamed polyolefins, membranes, films sheets, ducting elements, ducts covering and insulation	Assesses the flame spread and smoke index. The tested material is mounted on the ceiling of the tunnel. Two gas burners are applied for ten minutes. The flame spread index and smoke index are calculated in relation to the flame spread and smoke density of red oak panels and concrete.
ASTM E648-10e1	Building and Construction: public occupancy floor tiles and carpeting	Measures the critical radiant flux, which is the minimum heat flux needed for materials to propagate the flame. The burning distance is converted to a critical radiant flux through the known flux distribution along the length of the test sample.
FMVSS 302	Automotive and Aviation: car seats, headliners, carpets, door panels, dash panels	Assesses flame spread from cigarettes and matches in the passenger compartment. A 1.5 inch flame is applied for fifteen seconds and flame travel and its speed on a horizontal specimen is recorded.
14 Code of Federal Regulations (CFR) Part 25 regulations: Sections 25.853, 25.855, 25.856, 25.869, Appendix F	Aviation: flooring, sidewalls, baggage compartment, insulation, ducting, interior parts, wiring	Materials and parts must successfully pass test(s) in order to show compliance. Nine 9 different tests are specified in the CFR and some materials/parts must pass multiple tests. Variations of configurations require individual testing. For specific details on the flammability tests see Appendix F of 14 CFR Part 25.

Test	Sectors and Products that Use Test	Description
UL 2335	Shipping Pallets	Assesses the performance of plastic pallets under fire stress. The goal of this test is to match the performance of plastic pallets to wood pallets. Six pallet stacks are ignited in the middle. The time to activate the first and last sprinkler, the number of sprinklers activated and the temperature at the ceiling are all recorded. Sprinklers are mounted above the stacks and are activated at 165°F. To pass the test no more than six sprinklers can be activated.
FM 4996	Shipping Pallets	This standard sets fire performance requirements for plastic pallets so that they can be assigned a classification as equivalent to wood pallets in an effort to determine the demand on a sprinkler system in the event of a fire. The test consists of sixteen stacks of pallets placed in a specified arrangement. Ignition is provided by four ignitors placed at the center of the array. The number of sprinklers that operate, the maximum ceiling temperature (gas and steel) at one and five minutes, the extent of the fire damage and the extent of the melted plastic pooling is recorded. These values are than compared to values for idle wood pallets. If the pallets tested meet or exceed the performance criteria limits it is designated "equivalent to wood."

Sources: FM Approvals 2007; Levchik 2010; Baker 2011

THIS PAGE INTENTIONALLY LEFT BLANK

3 Background on Flame Retardants

This chapter begins with background information on flame retardants, including their classification (Section 3.1). Section 3.2 presents the flame retardants included in this assessment and Section 3.3 discusses those which were considered but excluded from the assessment. Section 3.4 presents the mechanisms by which flame retardants reduce or prevent combustion.

3.1 General Information on Flame Retardants

Flame retardants decrease the ignitability of materials and inhibit the combustion process, limiting the amount of heat released. The simplest way, in theory, of preventing polymer combustion is to design the polymer so that it is thermally stable. Thermally stable polymers are less likely to decompose into combustible gases under heat stress, which prevents combustion from initiating. Because thermally stable polymers are often difficult and expensive to process and may have performance limitations, manufacturers use other means, such as flame-retardant chemicals, to impart flame-retardant properties to polymers.

Flame retardants decrease the likelihood of a fire occurring and/or decrease a range of undesirable consequences of a fire (Lyons 1970; Cullis and Hirschler 1981). However, in other instances the incomplete combustion resulting from the use of flame retardants, where oxidation and/or thermal transfer are inhibited, can produce negative by-products (e.g., carbon monoxide). These by-products are in addition to the production of other toxic chemicals (e.g., halogenated dioxins and furans) created by the combustion of materials containing flame retardants.

Fire occurs in three stages: (1) thermal decomposition, where the solid, or condensed phase, breaks down into gaseous decomposition products as a result of heat; (2) combustion chain reactions in the gas phase, where thermal decomposition products react with an oxidant (usually air) and generate more combustion products, which can then propagate the fire and release heat; and (3) transfer of the heat generated from the combustion process back to the condensed phase to continue the thermal decomposition process (Hirschler 1992; Beyler and Hirschler 2002).

The basic mechanisms of flame retardancy will vary depending on the flame retardant and polymer system. Flame retardants can be classified based on the phase (solid or gas) in which they act to reduce or prevent propagation of flame. Other flame retardants may form protective barriers over a polymer which may insulate the flammable polymer from heat or reduce the amount of polymer that is available to burn as fuel. In either state, gaseous or condensed, flame retardants will act to decrease the release rate of heat (Hirschler 1994), thus reducing the burning rate, flame spread, and/or smoke generation (Morose 2006). These mechanisms are discussed further in Section 3.4.

Typically, flame retardants contain one or more of the following elements: chlorine, bromine, aluminum, boron, nitrogen, phosphorus, or silicon (Lyons 1970; Cullis and Hirschler 1981). There are a number of alternatives and synergists that are also effective. Some elements, such as zinc (often used as zinc borate or zinc stannate) and molybdenum (often used as ammonium molybdates), are effective primarily as smoke suppressants in mixtures of flame retardants. In addition, antimony trioxide can serve as an effective synergist in combination with halogenated flame retardants.

The amount of flame retardant needed to pass a given flammability standard varies due to a number of factors. In general, the lowest levels of flame retardants are required with bromine-based chemistries, and higher levels are required when using mineral-type compounds. Ranges of typical "loading levels" (how much of a flame retardant is added to a material) for common flame retardants are shown in Table 3-1. Loading levels also depend on the polymers in which the flame retardant is used. For example, bromine-based flame retardants are used in a wide variety of products (e.g., polyolefins, styrene, polyamides (PAs), polyesters, polycarbonates (PCs) and textiles) and thus have a wide range of loading levels. This is demonstrated by the fact that when used in polyesters, bromine-based flame retardants have a loading level of about 8 percent, whereas when bromine-based flame retardants are used in textiles, they are usually at about a 17 percent loading. On the other hand, the flame retardants that are not used in such a wide variety of products have much smaller loading ranges. For example, chlorophosphates have a 9 percent loading in epoxy resins and a 10 percent loading in polyurethane and are not reportedly used with other polymers (Weil and Levchik 2009).

Table 3-1: Typical Loading Levels⁸ of Common Flame Retardants

Type of Flame Retardant	Loading (wt %)
Bromine-based	2 to 25% ¹
Aluminum Hydroxide	13 to 60%
Magnesium Hydroxide	53 to 60%
Chlorophosphates	9 to 10%
Organophosphorus	5 to 30%

Polyethylene (PE) can require up to 31% of a bromine based flame retardant and 7-8 % antimony trioxide. However, this is rarely practiced in the market thus the upper limit displayed above is 25%.

Source: Weil and Levchik 2009

Flame-Retardant Classification

Flame retardants can be classified into four main categories according to chemical composition:

- Inorganic: This category includes flame retardants and synergists such as silicon dioxide, metal hydroxides (e.g., aluminum hydroxide and magnesium hydroxide), antimony compounds (e.g., antimony trioxide), boron compounds (e.g., zinc borate which is often used as a synergist for both halogenated and non-halogenated flame retardants), and other metal compounds (molybdenum trioxide). As a group, these flame retardants represent the largest fraction of total flame retardants in use (Norwegian Pollution Control Agency 2009).
- Halogenated: These flame retardants are primarily based on bromine and chlorine. Typical halogenated flame retardants are halogenated paraffins, halogenated aliphatic and aromatic compounds, and halogenated polymeric materials. Some halogenated flame retardants also contain other elements, such as phosphorus or nitrogen. The effectiveness

-

⁸ These loading levels can be measured in percent by weight (i.e., percent in relation to the total weight of the components or final product) or in parts per hundred part of resin (phr) (i.e., all phrs will be over 100). Information in Table 3-1 is presented as a percentage of the weight of the final product.

of halogenated additives, as discussed below in Section 3.4, is due to their interference with volatile substances which are created in the combustion process, decreasing their combustibility. Brominated compounds represent approximately 18 to 21 percent (by volume) of the global flame-retardant production (BCC Research 2006; Cusack 2007).

- Phosphorus-based: This category represents about 20 percent (by volume) of the global production of flame retardants and includes organic and inorganic phosphates, phosphonates, and phosphinates as well as red phosphorus, covering a wide range of phosphorus compounds with different oxidation states. There are also halogenated phosphate esters, often used as flame retardants for polyurethane foams or as flame-retardant plasticizers, but not commonly used in electronics applications (Hirschler 1998; Green 2000; Weil and Levchik 2004).
- *Nitrogen-based*: These flame retardants include melamine and melamine derivatives (e.g., melamine cyanurate, melamine polyphosphate). Nitrogen-containing flame retardants are often used in combination with phosphorus-based flame retardants, with both elements in the same molecule (Morose 2006).

Halogenated flame retardants are commonly blended with a synergist, such as antimony trioxide. A synergist multiplicatively enhances the flame retardant effect. Many flame-retardant synergists do not have significant flame-retardant properties by themselves; their addition increases the overall effectiveness of the flame-retardant system. It should also be noted that the synergists may be very system specific; they are not universal. For example, antimony trioxide only shows flame retardant synergism with halogenated flame retardants and has no effect when combined with inorganic, phosphorus, or nitrogen-based flame retardants.

Flame retardants also can be classified by how they are incorporated into a polymer – additively or reactively. No reactive-type flame retardants were identified as alternatives to decabromodiphenyl ether (decaBDE) in this assessment.

- Additive: Additive flame retardants are incorporated into polymers via physical mixing, and are not chemically bound to the polymer. Flame-retardant compounds are mixed with existing polymers without undergoing any chemical reactions. As a result, the polymer/additive mixture is less susceptible to combustion than the polymer alone. Since additive flame retardants can be incorporated into the product up until the final stages of manufacturing, it is usually easier for manufacturers to use additive flame retardants than reactive flame retardants.
- Reactive: Reactive flame retardants are incorporated into polymers via chemical reactions and must be incorporated at an early stage of manufacturing. Once introduced, they become a permanent part of the polymer structure i.e., the chemically-bound reactive flame-retardant chemicals cease to exist as separate chemical entities. As a result, reactive flame retardants have a greater effect on the chemical and physical properties of the polymer into which they are incorporated than do additive flame retardants. For examples of reactive flame retardants, refer to the Flame Retardants in Printed Circuit Boards Draft Report (U.S. EPA 2008c).

Flame retardants can also be coated on the external surface of the polymer to form a protective barrier or to improve their compatibility with the polymeric matrix.

Both reactive and additive flame retardants can significantly change the properties of the polymers into which they are incorporated. Each flame retardant polymer combination is unique. For example, they may change the viscosity, flexibility, density, electrical properties, tensile strength, and flexural strength; and may also increase the susceptibility of the polymers to photochemical and thermal degradation.

3.2 Flame Retardants Included in this Assessment

With the assistance of the partnership, the U.S. Environmental Protection Agency (EPA) identified 32 alternatives to decaBDE which fit the scope of this project: to identify potentially functional, viable alternatives for use in the identified polyolefins, styrenics, engineering thermoplastics, thermosets, elastomers or waterborne emulsions and coatings (see Chapter 1). It is important to stress that these alternatives were not chosen based on environmental preferability but based on their functionality and viability. These alternatives were identified through the following process:

- 1) EPA developed an initial list of alternatives based on a review of the literature (Posner and Boras 2005; Danish Ministry of the Environment 2007; European Chemicals Bureau 2007; Washington State Department of Health 2008; Pure Strategies Inc. prepared for the Maine Department of Environmental Protection 2010) and consultation with industry experts.
- 2) This list was presented to the partnership, and through multiple discussions EPA confirmed which chemicals were viable alternatives and identified any additional alternatives which were not found through the literature review process.
- 3) Chemicals that were initially included as potential alternatives (identified through the literature review) but were not deemed viable by the experts on the partnership were excluded from the assessment (see Section 3.3).

Table 3-2 presents the viable flame retardant alternatives included in this assessment, along with a summary of the polymers in which they are most often used, and end-use products into which the polymers are incorporated. The chemicals in Table 3-2 are additive flame retardants unless otherwise noted. Their modes of flame-retardant action are also given in Table 3-2 and discussed in Section 3.4. These modes of action include:

- CA C: Chemical action in condensed phase,
- CA G: Chemical action in gas phase,
- HS: Heat sink,
- CF: Char former,

- I: Intumescent⁹, and
- D: Dilution effect.



⁹ Intumescence is when a compound swells as a result of heat exposure, thus increasing in volume, and decreasing in density.

Table 3-2: Summary of Chemicals for Assessment with Polymer and End-Use Application

Table 3-2. Summary of	Chemical			25 11101				plications	2			
Flame Retardant Chemicals for Assessment	Abstracts Service Registry Number (CASRN)	Polymer Applications ¹	Electronics	Wire and Cable	Public Buildings	Construction Materials	Automotive	Aviation	Storage and Distribution Products	Textiles	Waterborne emulsions & coatings	Mode of Action ³
		Chlorinated polyethylene (CPE)	√	√								
		Elastomers	√	✓	√	✓	✓	✓				
		Emulsions								√	✓	$C\Lambda$ C
		Engineering Thermoplastic	✓				✓				✓	CA - G + CA - C (with metal hydroxide [HS])
Decabromodiphenyl ether, decaBDE	1163-19-5	High-impact polystyrene (HIPS)	~									
		Polyethylene (PE)	✓	1	V	✓	\checkmark	✓	✓			
		Polypropylene (PP)	✓	/			✓		✓			
		Thermosets	✓		✓	✓						
		Elastomers	✓	✓			✓	✓				
		Epoxy resins	✓				✓	✓				
		Polyamide (PA)	✓				✓	✓		✓		
Aluminum diethylphosphinate	diethylphosphinate 225789-38-8	Polybutylene terephthalate (PBT)	✓				✓	✓				CF + I +HS
	223109-30-0	Polyethylene terephthalate (PET)	✓				✓	✓		✓		
		Thermoplastic polyurethane (TPU)		✓								

¹If a polymer is not listed for any specific flame retardant, then the flame retardant is not functional in that material application

²All categories may include military uses

³CA - C: Chemical action in condensed phase, CA - G: Chemical action in gas phase. Physical action can be HS (Heat sink), CF (Char former), I (Intumescent), or D (Dilution effect)

	Chemical Abstracts Service Registry Number (CASRN)											
Flame Retardant Chemicals for Assessment		Polymer Applications ¹	Electronics	Wire and Cable	Public Buildings	Construction Materials	Automotive	Aviation	Storage and Distribution Products	Textiles	Waterborne emulsions & coatings	Mode of Action ³
		Elastomers		✓	✓	√	✓	✓				
		Emulsions								\		
Aluminum hydroxide	21645-51-2; 8064-00-4	Ethylene vinyl acetate (EVA)		✓	✓	√	✓	✓				HS + I
		PE		✓	✓	\checkmark	✓	\checkmark				
		Thermosets	✓		✓	√	✓	✓			✓	
	68333-79-9; 14728-39-3	Elastomers		✓								CA - C + I
		Emulsions								✓	✓	
Ammonium polyphosphate, APP		PE		✓	✓	✓			✓			
7117		PP	✓	✓	✓	✓	✓		✓			
		Thermosets			✓	✓		✓	✓			
		Elastomers	✓	✓	✓	√	✓	✓	✓		✓	
		Emulsions							✓		✓	
		Engineering Thermoplastic	✓	✓	✓	✓	✓	✓				
Antimony trioxide, antimony	1200 64 4	HIPS	✓	✓	✓	✓	√	✓	✓			CA - G
oxide (Used as a synergist only)	1309-64-4	PE	✓	✓	✓	✓	✓	✓	✓			(synergists)
		PP	✓	✓	✓	✓	✓	✓	✓			
		Polyvinyl chloride (PVC)	✓	✓	✓	✓	✓			✓		
Tro. 1	· C' C	Thermosets	✓		✓	1: 4		. 1 1.	<u></u>			

¹If a polymer is not listed for any specific flame retardant, then the flame retardant is not functional in that material application

²All categories may include military

³CA - C: Chemical action in condensed phase, CA - G: Chemical action in gas phase. Physical action can be HS (Heat sink), CF (Char former), I (Intumescent), or D (Dilution effect)

	Chemical					End-	Use Ap	plications	2			
Flame Retardant Chemicals for Assessment	Abstracts Service Registry Number (CASRN)	Polymer Applications ¹	Electronics	Wire and Cable	Public Buildings	Construction Materials	Automotive	Aviation	Storage and Distribution Products	Textiles	Waterborne emulsions & coatings	Mode of Action ³
		СРЕ	✓	✓							✓	
		Elastomers	✓	✓	✓	✓						$C\Lambda$ G \pm
Bis		Engineering Thermoplastic	✓									CA - G + CF; CA - G + CA - C
(hexachlorocyclopentadieno) 13560-89-9 cyclooctane	HIPS	✓									(with metal	
		PE	✓	✓	✓	✓						hydroxide oxide [HS])
		PP	√	✓								
		Thermosets	✓		✓	✓					✓	
Disphanol A his (diphany)	5945-33-5;	Polyphenylene ether – high- impact polystyrene (PPE-HIPS)	✓									
Bisphenol A bis-(diphenyl phosphate) (reaction products), BAPP, BDP or DPADP 181028-79-5 (reaction products)	Polycarbonate (PC)	✓									CA - C + CF; (synergist)	
		Polycarbonate- acrylonitrile butadiene styrene (PC- ABS)	✓									

If a polymer is not listed for any specific flame retardant, then the flame retardant is not functional in that material application

2All categories may include military

3CA - C: Chemical action in condensed phase, CA - G: Chemical action in gas phase. Physical action can be HS (Heat sink), CF (Char former), I (Intumescent), or D (Dilution effect)

	Chemical					End-	Use Ap	pplications	2			
Flame Retardant Chemicals for Assessment	Abstracts Service Registry Number (CASRN)	Polymer Applications ¹	Electronics	Wire and Cable	Public Buildings	Construction Materials	Automotive	Aviation	Storage and Distribution Products	Textiles	Waterborne emulsions & coatings	Mode of Action ³
		Acrylonitrile butadiene styrene (ABS)	✓									CA - G + CA
Brominated epoxy resin end-	135229-48-0	HIPS	✓									- C (with
capped with tribromophenol		Nylon	✓				✓					metal hydroxide [HS])
		PBT	✓				✓					
		Unsaturated polyesters (UPE)			✓	✓						
		PA	✓				✓					
Durania eta dan alemania ta	59447-57-3	PBT	✓				✓					
Brominated polyacrylate	39447-37-3	PP	✓				✓		✓			CA - G
		PE							✓			
		PA	✓				✓					
		PET	✓									
Draminated malvetyman	00407.56.7	PBT	√									CAC
Brominated polystyrene	-	Thermoplastic polyester	✓									CA - G
		Thermoset polyester	✓									

¹If a polymer is not listed for any specific flame retardant, then the flame retardant is not functional in that material application

²All categories may include military

³CA - C: Chemical action in condensed phase, CA - G: Chemical action in gas phase. Physical action can be HS (Heat sink), CF (Char former), I (Intumescent), or D (Dilution effect)

	Chemical					End-	Use Ap	plications	2			
Flame Retardant Chemicals for Assessment	Abstracts Service Registry Number (CASRN)	Polymer Applications ¹	Electronics	Wire and Cable	Public Buildings	Construction Materials	Automotive	Aviation	Storage and Distribution Products	Textiles	Waterborne emulsions & coatings	Mode of Action ³
Confidential brominated epoxy		ABS	✓									
polymer #1, Confidential brominated epoxy polymer #2,		HIPS	✓									
	Confidential PE	PE							✓			CA - G
		СРЕ	✓	✓							✓	
	Confidential	Elastomers	✓	✓	✓	✓	✓		✓			CA - G
		Emulsions								\checkmark	✓	
Confidential brominated		Engineering Thermoplastics	✓	✓			✓				✓	
polymer		HIPS	✓									
		PE	✓	√	√	√	✓		✓			
		PP	✓	✓			✓		✓		✓	
		Thermosets	√		✓	✓						
		СРЕ	✓	✓							✓	
		Elastomers	✓	√	✓	✓	√		✓			
		Emulsions								✓	✓	CA - G +
Decabromodiphenyl ethane, Ethane 1, 2 – (bispentabromophenyl), EBP, DBDPE	84852-53-9	Engineering Thermoplastics	V	✓			✓				✓	CA - G + CA - C (with metal hydroxide [HS])
		HIPS	✓									
		PE	✓	✓	✓	✓	✓		✓			
		PP	✓	✓			✓		✓		✓	
	. c. cl	Thermosets	✓		√	1: 1		. 1 1				

¹If a polymer is not listed for any specific flame retardant, then the flame retardant is not functional in that material application

²All categories may include military

³CA - C: Chemical action in condensed phase, CA - G: Chemical action in gas phase. Physical action can be HS (Heat sink), CF (Char former), I (Intumescent), or D (Dilution effect)

	Chemical					End-	Use Ap	plications	2			Mode of Action ³
Flame Retardant Chemicals for Assessment	Abstracts Service Registry Number (CASRN)	Polymer Applications ¹	Electronics	Wire and Cable	Public Buildings	Construction Materials	Automotive	Aviation	Storage and Distribution Products	Textiles	Waterborne emulsions & coatings	
		СРЕ		✓							✓	
		Elastomers				✓						CA - G;
Ethylene bis-	32588-76-4	Engineering Thermoplastic	✓									CA - C (Increased
tetrabromophthalimide, EBTBP		HIPS	✓									thermal
		PE	✓	✓	✓	✓	✓		✓			stability)
		PP	✓	✓	✓	✓	√		✓			
		Elastomers		✓	✓	✓	✓	✓				
		EVA		✓	✓	✓	✓	✓				
Magnesium hydroxide ⁴	1309-42-8	PA	✓									CF + HS
		PE		✓	✓	✓	✓	✓	✓			
		PP		✓	✓	✓	✓	✓	✓		✓	
		PA	✓		✓	✓	✓	✓		✓	✓	
	27640 57 6	PBT	✓		✓	✓	✓	✓		✓	✓	IIC + D
	37640-57-6	TPU	✓		✓	✓	✓	✓		✓	✓	HS + D
	C' Cl	UPE	✓		√	✓	✓	√		✓	✓	

¹If a polymer is not listed for any specific flame retardant, then the flame retardant is not functional in that material application ²All categories may include military

³CA - C: Chemical action in condensed phase, CA - G: Chemical action in gas phase. Physical action can be HS (Heat sink), CF (Char former), I (Intumescent), or D (Dilution effect)

⁴ Previously assessed by Design for the Environment (DfE) in other alternatives assessments (http://www.epa.gov/dfe/alternative_assessments.html)

	Chemical					End-	Use Ap	plications	2					
Flame Retardant Chemicals for Assessment	Abstracts Service Registry Number (CASRN)	vice Polymer stry Applications ¹ aber	Electronics	Wire and Cable	Public Buildings	Construction Materials	Automotive	Aviation	Storage and Distribution Products	Textiles	Waterborne emulsions & coatings	Mode of Action ³		
		Epoxy resins	✓		✓	✓	✓	✓			✓			
		PA	✓		✓	✓	✓	✓			✓	HS + D + CF		
		PBT	✓		✓	✓	√	✓			✓			
		PE							✓					
Melamine polyphosphate ⁴ 21	<u> </u>	Phenolic based composites	✓		✓	✓	✓	✓			✓			
		PP							✓					
		TPU	✓		✓	✓	✓	✓			✓			
		UPE	✓		✓	✓	✓	✓			✓			
N-alkoxy hindered amine		PE thin films				✓				✓				
reaction products	191680-81-6	PP thin films and fibers				✓				✓		CA - G		
Phosphonate oligomer ⁵	68664-06-2	Thermosets	✓		✓	\checkmark						CA - C; CF		
	68664-06-2			Elastomers	✓	✓	✓	✓	✓	✓				
Polyphosphonate		Engineering Thermoplastic	✓		✓	√	✓	✓		✓		CA - C; CF		
Poly[phosphonate-co-		Elastomers	✓	✓	✓	\	✓	\						
carbonate]	77226-90-5	Engineering Thermoplastic	✓	1	✓	√	✓	√				CA - C; CF		

¹If a polymer is not listed for any specific flame retardant, then the flame retardant is not functional in that material application ²All categories may include military

³CA - C: Chemical action in condensed phase, CA - G: Chemical action in gas phase. Physical action can be HS (Heat sink), CF (Char former), I (Intumescent), or D (Dilution effect)

⁴Previously assessed by Design for the Environment (DfE) in other alternatives assessments (http://www.epa.gov/dfe/alternative_assessments.html)
⁵Also available as a reactive oligomer to react with the host polymer system

	Chemical					End-	Use Ap	plications	2			Mode of Action ³
Flame Retardant Chemicals for Assessment	Abstracts Service Registry Number (CASRN)	Polymer Applications ¹	Electronics	Wire and Cable	Public Buildings	Construction Materials	Automotive	Aviation	Storage and Distribution Products	Textiles	Waterborne emulsions & coatings	
		Elastomers		✓								
		Emulsions					✓				✓	
Red Phosphorus	7723-14-0	Epoxy resins	✓				✓	✓			✓	CA - G + CA
red i nosphorus	7723 14 0	PA	✓	✓				✓				- C
		PA 66 GF	✓									
		PP	✓	✓								
Resorcinol bis-	125997-21-9;	PPE-HIPS	✓									CA - C + CF;
diphenylphosphate, RDP	57583-54-7	PC-ABS	\checkmark									synergist
		Elastomers	✓	✓	✓	✓	✓	✓	✓			- CA - C; CF + I
0.1.44.4.1	66034-17-1	EVA		✓	✓	✓	✓	✓				
Substituted amine phosphate mixture	and	PE	✓	✓	✓	✓	✓	✓	✓			
	confidential	PP	✓	✓	✓	✓	✓	✓	\checkmark			
		TPU	✓	✓	✓	✓	✓	✓				
	·	Elastomers	√		\checkmark	✓	✓					CA - G + CA
Tetrabromobisphenol A bis (2,3-dibromopropyl ether)	21850-44-2	PP	✓		✓	✓	<					- C (with metal hydroxide [HS])
		ABS	✓									G1 G G1
		HIPS	✓									CA - G + CA - C (with
TBBPA glycidyl ether & TBBPA polymers	68928-70-1	Nylon	✓				✓					metal hydroxide [HS])
		PBT	✓				✓					
		UPE			✓	√						

¹If a polymer is not listed for any specific flame retardant, then the flame retardant is not functional in that material application

²All categories may include military

³CA - C: Chemical action in condensed phase, CA - G: Chemical action in gas phase. Physical action can be HS (Heat sink), CF (Char former), I (Intumescent), or D (Dilution effect)

	Chemical					End-	Use Ap	plications	2			
Flame Retardant Chemicals for Assessment	Abstracts Service Registry Number (CASRN)	Polymer Applications ¹	Electronics	Wire and Cable	Public Buildings	Construction Materials	Automotive	Aviation	Storage and Distribution Products	Textiles	Waterborne emulsions & coatings	Mode of Action ³
Triphonyil phoophoto (TDD) 4	115 06 6	PPE-HIPS	✓									CA - C + CF
Triphenyl phosphate (TPP) ⁴	115-86-6	PC-ABS	✓									CA-C+Cr
Tris(tribromoneopentyl) phosphate	19186-97-1	PP	✓		✓	✓				✓		CA - G + CA - C + CF + I
Tris(tribromophenoxy)	25712 60 4	ABS	✓									CA - G +
triazine, Tris(tribromophenyl) cyanurate	25713-60-4	HIPS	✓									CF + D
		EVA	✓	✓	✓	✓	✓	✓			✓	
Zinc borate (Synergist for halogen and Non-halogen)		PE	✓	✓	✓	✓	√	✓	✓			HS + CF + CA - C
laiogen and ivon-naiogen)	PP	✓	✓	✓	✓	✓	✓	✓			- CA-C	

If a polymer is not listed for any specific flame retardant, then the flame retardant is not functional in that material application ²All categories may include military

³CA - C: Chemical action in condensed phase, CA - G: Chemical action in gas phase. Physical action can be HS (Heat sink), CF (Char former), I (Intumescent), or D (Dilution effect)

^aPreviously assessed by DfE in other alternatives assessments (http://www.epa.gov/dfe/alternative_assessments.html) *Source*: Personal communication with members of the partnership.

3.3 Flame Retardants Not Included in this Assessment

In addition to the chemicals listed in Table 3-2, the partnership considered other flame retardants for the assessment, including individual chemicals and materials. Section 3.3.1 describes chemicals that were identified as possible alternatives to decaBDE and the reasons they were excluded from the assessment. Sections 3.3.2 and 3.3.3 describe two general types of nanomaterials that were not assessed because EPA does not have sufficient experience to apply data from one form of a chemical substance (such as a bulk material) to a particular nanoform of that chemical.

3.3.1 Chemicals That Were Excluded from this Assessment

The chemicals listed in this section were identified as possible alternatives to decaBDE, but were not included in the alternatives assessment. Reasons for exclusion included:

- Not commercially available¹⁰;
- The flame retardant is a blend of which a majority of the chemicals are included in the assessment;
- Compared to other chemicals being assessed, the flame retardant is used or has the potential to be used in only small quantities;
- Outside the scope of the project: not a flame retardant or not relevant to materials in the scope;
- The Hazard Evaluation Criteria (U.S. EPA 2011b) cannot yet be applied to evaluation of nanomaterials;
- Regulatory action has been proposed or implemented making future use unlikely;
- Will be addressed qualitatively in this report;
- Limited use as a decaBDE replacement due to toxic byproducts or regulations; and
- Not functional in materials in which decaBDE has been used.

A summary of the chemicals which were discussed but not included in this assessment are listed in Table 3-3 with the reason for exclusion. Additionally, it is likely that the Partnership omitted some potential alternatives. For example, TBBPA carbonate oligomer (CASRN 94334-64-2; 71342-77-3) was mentioned but not identified as a high priority alternative and tetradecabromo-1,4-diphenoxybenzene (CASRN 58965-66-5) was not brought up during the survey of available alternatives. These chemicals and others not yet identified or currently under development may be included in future versions of this report.

¹⁰ Some flame retardants that are currently in the process of market commercialization are included in the list of flame retardants in Section 3.2.

Table 3-3: Chemicals Considered but Not Included in the Final Alternatives Assessment

Chemical Name	CASRN	Justification for Exclusion
1,2 - bis(pentabromophenoxy) ethane	61262-53-1	This chemical is no longer on the market. Neither is the similar but lower brominated 1,2 - bis(tribromophenoxy) ethane.
Ammonium polyphosphate + melamine + pentaerythritol		The flame retardant is a blend, of which a majority of the chemicals are included in the assessment.
Boehmite (Aluminum hydroxide oxide)	1318-23-6	Compared to other chemicals being assessed, it is used and/or has the potential to be only in small quantities. A similar but different compound to aluminum hydroxide.
Calcium molybdate (Powellite)	7789–82–4	This is more of a smoke suppressant than a stand-alone flame retardant and is for PVC.
Diphenyl cresyl phosphate (DPK)	26444-49-5	DPK is mostly used as plasticizer in PVC, and is not used as a decaBDE replacement.
Ethylenediamine-o-phosphate	14852-17-6	Compared to other chemicals being assessed, it is used and/or has the potential to be used in small quantities.
Green Armor	Unknown	The chemical has not yet completed the Premanufacture Notice (PMN) process at EPA. The manufacturer prefers not to include this substance in the DfE process until PMN review is complete.
Huntite / hydromagnesite Mg ₃ Ca(CO ₃)(OH) ₂ 3H ₂ O		Compared to other chemicals being assessed, it is used and/or has the potential to be used in small quantities.
KSS - Potassium 3- (phenylsulfonyl)benzenesulfonate	63316-43-8 (monosulfonate); 63316-33-6 (disulfonate)	KSS is mainly used in PCs, and not in PC blends.
Mesoporous silicate particles (MSPs)		The DfE Hazard Evaluation Criteria (U.S. EPA 2011b) cannot yet be applied to evaluation of nanomaterials. EPA does not have sufficient experience to apply data from one form of a chemical substance (such as a bulk material) to a particular nanoform of that chemical. These materials are not assessed in this report but they are still of interest and are discussed in Section 3.3.3.

Anyone who plans to manufacture or import a new chemical substance for a non-exempt commercial purpose is required by section 5 of the Toxic Substances Control Act (TSCA) to provide EPA with a PMN which must be submitted at least 90 days prior to the manufacture or import of the chemical.

Chemical Name	CASRN	Justification for Exclusion
Nanoclays		The DfE Hazard Evaluation Criteria (U.S. EPA 2011b) cannot yet be applied to evaluation of nanomaterials. EPA does not have sufficient experience to apply data from one form of a chemical substance (such as a bulk material) to a particular nanoform of that chemical. These materials are not assessed in this report but they are still of interest and are discussed in Section 3.3.3.
Pentaerythritol	115-77-5	In contrast to melamine cyanurate and melamine polyphosphate, which are included in the assessment and can be used as flame retardants by themselves, pentaerythritol must be combined with melamine AND a phosphate to be effective and so is not included in this assessment as a stand-alone flame retardant
Phosphonic acid, (3-{[hydroxymethyl]amino}-3-oxopropyl)-dimethyl ester	20120-33-6	Limited use as a decaBDE replacement: this compound's use in the United States is almost zero because it is used with compounds which can release formaldehyde.
Poly(aryl ether ketone) (PAEK – various suppliers – covers PEK, PEEK, PEKK, etc.)		Will be addressed qualitatively in the report: this is an inherently flame retardant (IFR) polymer (see Section 3.3.2).
Polyetherimde	61128-46-9	Will be addressed qualitatively in the report: this is an IFR polymer (see Section 3.3.2)
PET with built-in phosphorus on polyester backbone	25038-59-9	Not effective in most materials where decaBDE is currently used to meet required flammability standards. Therefore, the use of this chemical is limited and not a priority for assessment.
Short and Medium Chain Chloroparaffins	63449-39-8; 85535-85-9	Regulatory action has been proposed or implemented for short chain chloroparaffins – the chemical will not be on the market in the future. Medium and long chained chloroparaffins are being further evaluated to determine whether their manufacturing, processing, distribution in commerce, and/or use should also be addressed (U.S. EPA 2009b).
Tetrabromobisphenol A	79-94-7	Was not identified as a prevalent alternative to decaBDE. Additionally, a full discussion of TBBPA manufacturing, process and hazard is provided in a previous DfE report (U.S. EPA 2008c).
Tetrakis (hydroxymethyl) phosphonium, urea, chloride salts	124–64–1	Not effective in most materials where decaBDE is currently used to meet required flammability standards. Therefore, the use of this chemical is limited and not a priority for assessment.
Tricresyl phosphate	1330–78–5	Outside of the scope of this project: this is a plasticizer for PVC.

Chemical Name	CASRN	Justification for Exclusion
Tris (1,3-dichloropropyl-2) phosphate	13674–87–8	Previously assessed and limited use as a decaBDE replacement: this chemical is not used as a primary flame retardant in textile backcoatings and TDCPP was reviewed in DfE's Furniture Flame Retardancy Report (U.S. EPA 2005a).
Tris (2-hydroxyethyl) isocyanurate	839-90-7	Not a flame retardant; part of a curing system for coatings.
Zinc molybdate	13767–32–3	Limited use as a decaBDE replacement: this is a potential alternative synergist to antimony trioxide when used in textiles. It is also a smoke suppressant. However, it is not a particularly viable alternative synergist because of cost and municipal water discharge restrictions.



3.3.2 Inherently Flame Retardant Materials

IFR materials meet fire code standards without special processing or chemical additives. IFRs are not flammable, which means that the protection is built into the fiber and is less likely to be worn away or washed out (DuPont 2010). IFRs can be used in a multitude of materials, and are not limited to fibers. IFR technologies are used in textiles, electronics, aircraft, and ground transportation vehicles and may be used in place of decaBDE in some instances. Table 3-4 includes a few examples of IFRs, their attributes, and end-use products relevant to this assessment. This report assessed flame retardant additives, and did not assess polymers in which these additives are used, nor these IFR materials, for their own inherent hazard.



Table 3-4: Examples and Descriptions of Inherently Flame Retardant Materials

Inherently Flame	Description and Attributes	End Uses Relevant to this Assessment
Retardant Material Graphite impregnated foam	 Relatively new technology which is self-extinguishing and highly resistant to combustion. Can meet airline fire safety standards for the seats with a reduced dependency on flame-retarded fabric. (U.S. EPA 2005a) 	 Largely used in niche markets, e.g., general aircraft seating (U.S. EPA 2005a)
Low heat release plastics (Nomex, Teflon)	 Characterized by lower heat release capacities. High melt temperature (if any), hard to process using conventional plastics processing methods. (Walters and Lyon 2003) 	 Aircraft Firefighter apparel Soldier protection fabric Flame retardant tents (Nagarajan 2012)
Polyimides (PI)	 Linear polymers which contain a ring structure along the backbone. This backbone structure gives the polymer good high temperature properties. PIs have excellent physical properties and are used in applications where parts are exposed to harsh environments. Oxidative stability allows them to withstand continuous service in air at temps of 260°C. PIs will burn but they have a self-extinguishing property. (Modern Plastics and Charles A. Harper 1999) 	 Wire enamel Bearings for appliances in aircrafts, seals and gaskets Flexible wiring and electrical motor insulation – used with film version of PI (Modern Plastics and Charles A. Harper 1999)
Polyketones	 Family of aromatic polyether ketones includes structures which vary in the location and number of ketonic and ether linkages on their repeat units including PEK, PEEK, PEEKK and other combinations. All have very high thermal properties due to their aromaticity of their back bones and are readily processed via injection molding. Toughness is high for such high-heat resistance materials. Low moisture absorption and good hydrolytic stability lend these materials to their applications. (Modern Plastics and Charles A. Harper 1999) 	 Airplane and automobile engines (Modern Plastics and Charles A. Harper 1999)

Inherently Flame Retardant Material	Description and Attributes	End Uses Relevant to this Assessment
Geopolymers	 Polysialate family of inorganic matrices. Geopolymer is a two-part system consisting of an alumina liquid and a silica powder that cures at around 150°C. Low curing temperatures, high temperature resistance, and low cost. Compatible with carbon, glass, Kevlar, steel, cellulosics. (Nagarajan 2012) 	 Items with high-use temperatures anticipated Engine exhaust system Aircrafts (Nagarajan 2012)
Liquid Crystal Polymer (LCP)	 Aromatic copolyesters - the presence of phenyl rings in the backbone gives chain rigidity, forming rod-like chain structures. Self-reinforcing with high mechanical properties. Known for high-temperature resistance, particularly heat-distortion temperature. Excellent mechanical properties, especially in flow direction. Good electrical insulation properties and low flammability. LCPs show little dimensional change when exposed to high temperatures and a low coefficient of thermal expansion. Can be high priced and often exhibit poor abrasion resistance. Can be injection molded on conventional equipment and regrind may be used. (Modern Plastics and Charles A. Harper 1999) 	 Automotive Electrical chemical processing Household applications such as in ovens or microwave cookware (Modern Plastics and Charles A. Harper 1999)
Polyarylates	 Amorphous, aromatic polyesters prepared from dicarboxylic acids and bisphenols. Aromatic rings give the polymer good temperature resistance. Shows good toughness and ultraviolet resistance. Transparent and has good electrical properties. Abrasion resistance of polyarylates is superior to PC. Extreme rigidity of polymer chains (due to aromatic rings) leads to difficulty in processing. Polyarylates, while having low heat release, may not be IFR in all fire risk scenarios. (Modern Plastics and Charles A. Harper 1999) 	 Automotive applications such as door handles, brackets, and headlamp and mirror housings Electrical applications for connectors and fuses (Modern Plastics and Charles A. Harper 1999)

3.3.3 Nanosilicates: Clays and Colloidal Solids

Nanosilicate clays and colloidal solids may be relevant considerations for alternative flame retardant formulations. The DfE Hazard Evaluation Criteria cannot yet be applied to evaluation of nanomaterials. EPA does not have sufficient experience to apply data from one form of a chemical substance (such as a bulk material) to a particular nanoform of that chemical. Nanomaterials are not assessed in this report but they are still of interest to the partnership and this section provides a brief overview, including applications and available hazard information on two relevant example materials: organoclays and mesoporous silicate particles (MSPs). The information in this section is not intended to be comprehensive but is rather a starting point to help the reader conduct further research. Additional books and peer-reviewed publication references on nanosilicate flame retardants are provided in Appendix A.

Organoclays

Organoclays were developed in the 1930s and 1940s (Theng 1974) and were originally used as rheological modifiers, additives used to thicken coating materials. They have since been modified and Cloisite organoclays are now designed for use in plastics and rubbers for applications including flame retardant synergists. The use of bentonite (Mehta and Weiss 1978) and organoclays (Jonas 1970; Breitenfellner and Kainmülle 1985; Shain 1987) as additives to flame retardant formulations is claimed in several older patents; just over ten years ago Gilman, Kashiwagi and Lichtenhan (1997) published a paper on "Nanocomposites as a revolutionary new flame retardant approach." However, in the years that followed, it was discovered that adding organoclays to materials does not, by itself, enable materials to pass flame tests (Morgan 2006; Morgan and Wilke 2007). Organoclays improve flame retardant performance through synergistic actions, which has been documented for a variety of flame retardant additive types. When burned, organoclay particles in a nanocomposite move to the surface of the specimen increasing char strength and serving as a drip suppressant through formation of an insulating layer that can delay gasification. The typical loading amount varies between approximately three and six percent by weight (Gilman 1999; Gilman, Jackson et al. 2000)

Organoclays may pose a hazard to human health (minimal to moderate eye irritation, respiratory irritation observed in acute studies using high exposure levels, potential carcinogenicity) (US/International Council of Chemical Associations (ICCA) 2007), but the Organisation of Economic Cooperation and Development (OECD) has determined that organoclays are "of low priority for further work" (US/ICCA 2007).

Mesoporous silicate particles

MSPs can be thought of as holey silica 'beads.' Due to the large size of the pores, polymers interact with both the internal surfaces of the pores and the external surfaces of the particle, thereby forming a physically cross-linked polymer-particle network. The network created by the MSP provides a char barrier during combustion that reduces flame intensity while simultaneously improving the mechanical performance of the polymer into which they are compounded. (Some MSPs have surface areas in the range 200 to 1,200 m²/g, uniform pores in the mesometric size range of 2 to 50 nm, and pore volumes between 0.20 and 2.0 cm³/g (Pinnavaia, Roston et al. 2011)). As with organoclays, MSPs on their own will not typically

result in achieving flame retardancy, but by replacing a portion of the flame retardant loading with about 2 to 8 percent by weight MSPs, flame retardancy may be reached (Roston 2011).

Some MSP materials have been tested in various thermosets (e.g., glassy epoxy and polyester), and thermoplastics (e.g., PP, PE, and nylon 6) to assess their effectiveness as both a flame retardant agent and mechanical reinforcing agent. Some particles have demonstrated the ability to reduce fire intensity while simultaneously increasing the strength of the composite (Pinnavaia, Roston et al. 2011). Test results have also shown a reduction in dripping during fires (Pinnavaia, Roston et al. 2011). Manufacturer brochures state that their MSPs are low-toxicity submicron inorganic compositions that can be easily dispersed in a polymer matrix without the use of organic surface modification (University of California, Los Angeles (UCLA) 2009).

3.4 Flame Retardant Modes of Action

Polymer combustion is a complex process involving a number of interrelated and interdependent stages. It is possible to decrease the overall rate of polymer combustion by interfering with one or more of these stages. The basic mechanisms of flame retardancy will vary depending on the flame retardant and polymer system. Flame retardants can be classified based on the phase (solid or gas) in which they act to reduce or prevent propagation of flame. Other flame retardants may form protective barriers over a polymer which may insulate the flammable polymer from heat or reduce the amount of polymer that is available to burn as fuel.

3.4.1 Chemical Action in Condensed and Gas Phases

During fire, significant polymer degradation can occur due to heat in the condensed phase (1 mm from the flame/polymer interface), giving rise to volatile species that are liberated into the gas phase of the flame. Flame retardant compositions can either act on the condensed phase or the gas phase.

Radical Scavengers in the Gas Phase

Radical scavengers are also classified as chemical action flame retardant additives as they modify the radical process in the gas phase through chemical interaction with highly reactive species.

Halogenated Flame Retardants:

Halogenated flame retardants (e.g., decaBDE) mainly work through this mode of action by interfering with the gas phase of the combustion process (Troitzsch 1998). The mechanism of action of these types of flame retardants is shown in Figure 3-1. First, the flame retardant material breaks down and releases halogen radicals (X*) that react with the polymeric material (RH). The resulting reaction forms the corresponding halide (HX). The highly reactive radicals, hydrogen (H*) and hydroxyl (OH*), are responsible for degradation of volatile polymeric species into low molecular weight fragments. These radicals react with HX to produce less reactive (more stable) species, in some cases water, as shown in Figure 3-1. The addition of a catalytic amount of HX reduces the overall rate of combustion in this chain reaction (Hastie 1973). Consequently, the heat release rate and the heat transferred to the polymer are also reduced.

When the gas phase is saturated with less reactive radicals or species, the conditions for limiting combustion can be reached, thus extinguishing the flame.

Figure 3-1: Mechanism of action of halogenated flame retardant
$$X^{\bullet} + RH \rightarrow R^{\bullet} + HX \\ HX + H^{\bullet} \rightarrow H_2 + X^{\bullet} \\ HX + OH^{\bullet} \rightarrow H_2O + X^{\bullet}$$

Many aliphatic and aromatic halogenated flame retardants have been developed to meet specific compatibility requirements with commercial plastics. Brominated flame retardants are the preferred choice of halogenated flame retardants due to their cost effectiveness, effectiveness at low loading levels, and ease of processing (minimal/no detrimental effect on polymer processing).

Intumescents, Organic Char Forming Compounds and Radical Scavengers in the Condensed Phase

In the condensed phase, flame retardants can form protective barriers, which may be through intumescence or char formation, to prevent the propagation of flames. Phosphorous-based (e.g., ammonium polyphosphate, melamine polyphosphate) and nitrogen-based (e.g., melamine cyanurate) flame retardants both act in this way.

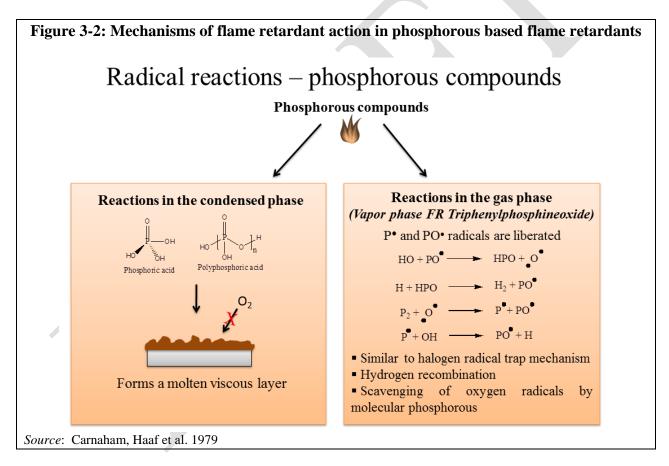
Some flame retardants cover the flammable polymer surface with a non-flammable protective coating. This helps insulate the polymer from the source of heat, reducing the formation of combustible breakdown products and release to the gas phase. The non-flammable coating may also prevent gaseous oxidants (e.g., oxygen from the air) from contacting the polymer surface. Intumescent compounds, which swell as a result of heat exposure, lead to the formation of a protective barrier in which the gaseous products of polymer decomposition are trapped.

Alternatively, a non-flammable layer can be directly applied to the surface of the polymer to form a non-intumescent barrier coating. The formation of a thermally insulating char layer significantly influences subsequent degradation by serving as a protective coating layer preventing oxygen supply to the condensed phase. The properties of the char layer can further be bolstered by the presence of inorganic compounds. Many phosphorus-containing compounds form such non-intumescent surface chars. Char formation has several roles in flame retarding action. Char formation during combustion is an energy intensive process and occurs at the expense of other undesirable degradation reactions. There is dilution of the flame zone, and reduction in the amount of fuel available for further degradation (Kuryla 1979).

As mentioned above, both phosphorous- and nitrogen-based flame retardants work in the condensed phase. Below is a discussion on the modes of actions for these flame retardants.

Phosphorous Based Flame Retardants:

Phosphorous based flame retardants work efficiently in the condensed phase during combustion of a polymer. When heated, phosphorous reacts to produce phosphoric acid derivatives as shown in Figure 3-2. This acid is responsible for the formation of a glassy layer, which prevents flame propagation. Phosphorous-based flame retardants also generate intumescent char which acts as a two way barrier, namely hindering passage of combustible gas from the polymer to the flame and shielding the polymer layer from the flame. A range of phosphorous-based compounds including phosphines, phosphine oxides, phosphonium compounds, phosphonates, phosphinates, elemental red phosphorus, phosphites and phosphates are used as flame retardant additives. Phosphorus based flame retardants also include ammonium polyphosphate, melamine polyphosphate, and phosphate esters. Even though their predominant mode of action is through physical action (charring), there are certain proposed radical reactions that can take place during the combustion process as shown in Figure 3-2 (Carnaham, Haaf et al. 1979).



Inorganic phosphorus compounds are primarily used in PAs and phenolic resins, or as components in intumescent formulations. In the case of an intumescent material, a foamed char is developed on the surface upon combustion. In addition to char, intumescent materials can adhere to molten polymer, and help prevent dripping, which is necessary in fire quenching.

Nitrogen Based Flame Retardants:

Nitrogen-based compounds are often intumescent and were originally used in nitrogen-containing polymers such as polyurethanes and PAs. Melamine, melamine cyanurate, other melamine salts and guanidine compounds are currently the most used group of nitrogen-containing flame retardants. Melamine is used as a flame retardant additive for PP and PE. Melamine cyanurate is used as a flame retardant for PAs and polyesters (PET/PBT), epoxies and polyurethane resins. Melamine phosphate is also used in polyesters (PET/PBT).

3.4.2 Fillers / Diluents

Another mode of action is that exerted by inert solids incorporated into polymers. Such materials are known as fillers. Fillers include minerals like calcium carbonate or wollastonite. Sometimes the term filler gets used with magnesium and aluminum hydroxides due to their mineral structure. These mineral hydroxide fillers that impart flame retardant properties can be categorized as functional fillers. Metal hydroxides decompose with endothermicity when exposed to a fire and dilute the condensed phase of the burning polymer. These additives act as a heat sink, releasing water and/or carbon monoxide that interfere with combustion products in the vapor phase. As a result, fillers keep polymers cool and prevent them from thermally decomposing. Since fillers act predominantly via a physical rather than a chemical process, large loadings of fillers are needed to meet flammability standards.

3.4.3 Inorganic and Hydrated Compounds and Synergists

Metal hydroxides are the largest (by tonnage) class of all flame retardants used commercially and are employed alone or in combination with other flame retardants to achieve necessary improvements in flame retardancy. Metal hydroxides can function both in the condensed and gas phases of a fire by absorbing heat and decomposing to release their water. This process cools both the polymer and the flame and dilutes the flammable gas mixture. The high concentrations (typically 13 to 60 percent or greater by weight) required to impart flame retardants properties often adversely affect the mechanical properties of the polymer into which they are incorporated.

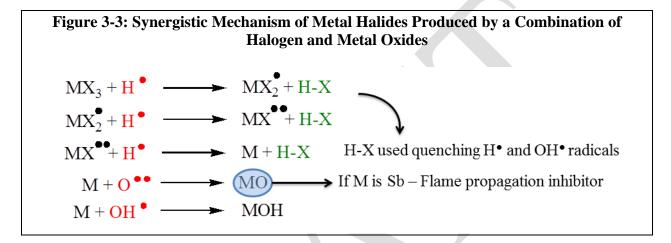
Aluminum hydroxide, also known as alumina trihydrate, is the largest volume flame retardant in use today. The low decomposition temperature (220-230°C), limits the polymers in which it can be incorporated. Magnesium hydroxide is stable to temperatures above 330-350°C and can be processed into several polymers.

Antimony trioxide may not be considered a flame retardant by itself but is often used as a synergist. It is used in plastics, rubbers, textiles, paper and paints with organochlorine and organobromine compounds to diminish the flammability of a wide range of plastics and textiles. Boron compounds display synergism with antimony oxide. Zinc borate can function as a flame retardant and smoke suppressant.

Antimony-based compounds are synergistic co-additives used in combination with halogenated flame retardants, facilitating the reduction in total amount of flame retardants required to achieve a desired level of flame retardancy. Antimony oxides and antimonates are converted to volatile species by halogen acids in the fire. The halogen acids react with the antimony-containing

materials to form antimony trihalide and/or antimony halide oxide. The higher molecular weights of antimony halides in comparison to hydrogen halides, allow them to remain in the combustion zone longer, thus improving the efficiency of flame retardancy. This synergism only occurs in the presence of halogen flame retardants, as antimony does not react to form any other species in the presence of non-halogenated flame retardants.

Antimony oxychloride or trichloride reduces the rate at which the halogen leaves the flame zone, thus increasing the probability of reaction with the reactive species (i.e., hydroxyl radicals). The mechanism of action also involves radical scavenging as shown in Figure 3-3.



Other Metal Based Compounds

Molybdenum compounds have been used as flame retardants in cellulosic materials and PVCs for many years and more recently with other polymers, mainly as smoke suppressants. Zinc compounds, such as zinc stannate and zinc hydroxy-stannate, are also used as synergists and as partial replacements for antimony trioxide.

3.4.4 Melting and Dripping

Some flame-retardant chemicals inhibit combustion by interfering with the transfer of heat from combustion back to the polymer (e.g., melamine cyanurate). Certain chemicals may promote depolymerization, which lowers the molecular weight of the polymer and facilitates melting. As the burning melt drips away from the bulk of the polymer it carries with it a proportion of the heat that would otherwise contribute to polymer decomposition and volatilization. By reducing the release of volatile decomposition products into the gas phase, these flame retardants reduce the amount of gaseous decomposition products available to feed the flame. While enhanced melting should decrease flammability in theory, in practice droplets of burning molten polymer may help spread a fire to other combustible materials.

3.4.5 Smoldering (Non-Flaming) Combustion

Smoldering (non-flaming) combustion and the closely related phenomenon of glowing combustion (i.e., only embers are present) occur primarily with high-surface area polymeric materials that break down during combustion to form a residual carbonaceous char (typically

cellulosic materials). In general, it is possible to inhibit non-flaming combustion either by retarding or preventing the initial breakdown of the polymer to form a char, or by interfering with the further combustion of this char. Boric acid and phosphates are the primary flame retardants used for preventing non-flaming combustion of organic polymers.



THIS PAGE INTENTIONALLY LEFT BLANK

4 Hazard Evaluation of DecaBDE and Alternatives

This chapter summarizes the toxicological and environmental hazards of decabromodiphenyl ether (decaBDE) and each alternative chemical that was identified as a potential functional substitute for decaBDE. In general, the hazard profiles include the assessment of unchanged starting materials, byproducts, and impurities. Evaluations of chemical formulations may also include associated substances if their presence is specifically required to allow that alternative to fully function in the assigned role. This report is a hazard assessment, not a risk assessment. Hazard assessment as a risk management tool is discussed in more detail in Section 1.4.

Toxicological and environmental endpoints included in the hazard profiles are discussed in Section 4.1 along with the criteria used to evaluate each hazard endpoint. Data sources and the review methodology are described in Section 4.2. The report then offers a detailed description of the utility of physical-chemical properties in understanding hazard in Section 4.3. Next, the process of evaluating human health and environmental endpoints are described in Sections 4.4 and 4.5, respectively and a discussion of the evaluation of endocrine activity is included in Section 4.6. The characteristics of each chemical included in the alternatives assessment are summarized in the comparative hazard summary table in Section 4.7. Lastly, the collected data and hazard profile of each chemical are presented in Section 4.8.

4.1 Toxicological and Environmental Endpoints

The assessment of endpoints with the intent to create hazard profiles for a Design for the Environment (DfE) alternatives assessment follows the guidance of the "Alternatives Assessment Criteria for Hazard Evaluation" (U.S. EPA 2011b). The definitions for each endpoint evaluated following these criteria are outlined in Section 4.1.1 and the criteria by which these endpoints are evaluated are outlined in Section 4.1.2. Lastly, there are endpoints which DfE characterizes but does not assign criteria to and these are summarized in Section 4.1.3.

4.1.1 Definitions of Each Endpoint Evaluated Against Criteria

Hazard designations for each chemical discussed in this report were made by direct comparison of the experimental or estimated data to the DfE "Alternatives Assessment Criteria for Hazard Evaluation" (U.S. EPA 2011b). Table 4-1 provides a brief definition of human health toxicity, environmental toxicity and environmental fate endpoints.

Table 4-1: Definitions of Toxicological and Environmental Endpoints for Hazard Assessment

Assessment		
Endpoint Category	Endpoint	Definition
Human Health Effects	Acute mammalian toxicity	Adverse effects occurring following oral or dermal administration of a single dose of a substance, or multiple doses given within 24 hours, or an inhalation exposure of 4 hours.
	Carcinogenicity	Capability of a substance to increase the incidence of malignant neoplasms, reducing their latency, or increasing their severity or multiplicity.
	Mutagenicity/Genotoxicity	Mutagenicity - the ability of an agent to induce permanent, transmissible changes in the amount, chemical properties or structure of the genetic material. These changes may involve a single gene or gene segment, a block of genes, parts of chromosomes, or whole chromosomes. Mutagenicity differs from genotoxicity in that the change in the former case is transmissible to subsequent cell generations. Genotoxicity – the ability of an agent or processes to alter the structure, information content, or segregation of DNA, including those which cause DNA damage by interfering with normal replication process, or which in a non-physiological manner (temporarily) alter its replication.
	Reproductive toxicity	The occurrence of biologically adverse effects on the reproductive systems of females or males that may result from exposure to environmental agents. The toxicity may be expressed as alterations to the female or male reproductive organs, the related endocrine system, or pregnancy outcomes. The manifestation of such toxicity may include, but not limited to, adverse effects on onset of puberty, gamete production and transport, reproductive cycle normality, sexual behavior, fertility, gestation, parturition, lactation, developmental toxicity, premature reproductive senescence, or modifications in other functions that were dependent on the integrity of the reproductive systems.
	Developmental toxicity	Adverse effects in the developing organism that may result from exposure prior to conception (either parent), during prenatal development, or postnatally to the time of sexual maturation. Adverse developmental effects may be detected at any point in the lifespan of the organism. The major manifestations of developmental toxicity include: (1) death of the developing organism, (2) structural abnormality, (3) altered growth, and (4) functional deficiency.
	Neurotoxicity	An adverse change in the structure or function of the central and/or peripheral nervous system following exposure to a chemical, physical, or biological agent.

Endpoint Category	Endpoint	Definition		
	Repeated dose toxicity	Adverse effects (immediate or delayed) that impair normal physiological function (reversible and irreversible) to specific target organs or biological systems following repeated exposure to a chemical substance by any route relevant to humans. Adverse effects include biologically significant changes in body and organ weights, changes that affect the function or morphology of tissues and organs (gross and microscopic), mortality, and changes in biochemistry, urinalysis, and hematology parameters that are relevant for human health; may also include immunological and neurological effects.		
	Respiratory sensitization	Result of a substance that will lead to hypersensitivity of the airways following inhalation of the substance.		
	Skin sensitization	A chemical that elicits a cell-mediated or antibody- mediated allergic response characterized by the presence of inflammation that may result in cell death, following an initial induction exposure to the same chemical substance, i.e., skin allergy.		
	Eye irritation/corrosivity	Irritation or corrosion to the eye following the application of a test substance.		
	Skin irritation/corrosion	Skin irritation is reversible damage to the skin following the application of a test substance for up to 4 hours. Skin corrosion is irreversible damage to the skin namely, visible necrosis through the epidermis and into the dermis following the application of a test substance for up to 4 hours.		
Environmental Toxicity	Adverse effects observed in living organisms that typically inhabit the wild; the assessment is focused on effects in three groups of surrogate aquatic organisms (freshwater fish, invertebrates, and algae).			
	Aquatic toxicity (Acute)	The property of a substance to be injurious to an organism in a short-term, aquatic exposure to that substance.		
	Aquatic toxicity (Chronic)	The property of a substance to cause adverse effects to aquatic organisms during aquatic exposures which were determined in relation to the life-cycle of the organism.		
Environmental Fate	Environmental Persistence	The length of time the chemical exists in the environment, expressed as a half-life, before it is destroyed (i.e., transformed) by natural or chemical processes. For alternative assessments, the amount of time for complete assimilation (ultimate removal) is preferred over the initial step in the transformation (primary removal).		

Endpoint Category	Endpoint	Definition
		The process in which a chemical substance is absorbed in an organism by all routes of exposure as occurs in the natural environment, e.g., dietary and ambient environment sources. Bioaccumulation is the net result of competing processes of chemical uptake into the organism at the respiratory surface and from the diet and chemical elimination from the organism including respiratory exchange, fecal egestion, metabolic biotransformation of the parent compound and growth dilution.

The hazard profile for each chemical contains a summary statement (Section 4.8). For each of the endpoints in Table 4-1 the summary statement gives the hazard designation, the type of data (experimental or estimated), and the rationale. The endpoint summaries may also include explanatory comments, a discussion of confounding factors, or an indication of the confidence in the data to help put the results in perspective.

4.1.2 Criteria

Table 4-2 summarizes the criteria that were used by the U.S. Environmental Protection Agency (EPA) DfE Program to interpret the data presented in the hazard evaluations. The DfE Alternatives Assessment Criteria for Hazard Evaluation underwent internal and public comment, and were finalized in 2011 (U.S. EPA 2011b). A hazard designation for each human health endpoint was not given for each route of exposure but rather was based on the exposure route with the highest hazard designation. Data may have been available for some or all relevant routes of exposure.

The details as to how each endpoint was evaluated are described below and in the DfE full criteria document, DfE Alternatives Assessment Criteria for Hazard Evaluation, available at: http://www.epa.gov/dfe/alternatives_assessment_criteria_for_hazard_eval.pdf.

Table 4-2: Criteria Used to Assign Hazard Designations

Endpoint	Very High	High	Moderate	Low	Very Low
		Human Health	Effects		
Acute mammalian toxicity					
Oral median lethal dose (LD ₅₀) (mg/kg)	≤50	>50-300	>300–2000	>2000	_
Dermal LD ₅₀ (mg/kg)	≤200	>200-1000	>1000–2000	>2000	_
Inhalation median lethal concentration (LC ₅₀) - vapor/gas (mg/L)	≤2	>2-10	>10-20	>20	-
Inhalation LC ₅₀ - dust/mist/ fume (mg/L)	≤0.5	>0.5-1.0	>1-5	>5	_
Carcinogenicity					

Endpoint	Very High	High	Moderate	Low	Very Low
	Known or presumed human carcinogen (equivalent to Globally Harmonized System of Classification and Labeling of Chemicals (GHS) Category 1A and 1B)	Suspected human carcinogen (equivalent to GHS Category 2)	Limited or marginal evidence of carcinogenicity in animals (and inadequate evidence in humans)	Negative studies or robust mechanism- based SAR (as described above)	_
Mutagenicity/Genotoxicity	· T				
Germ cell mutagenicity	GHS Category 1A or 1B: Substances known to induce heritable mutations or to be regarded as if they induce heritable mutations in the germ cells of humans	GHS Category 2: Substances which cause concern for humans owing to the possibility that they may induce heritable mutations in the germ cells of humans OR Evidence of	Evidence of mutagenicity supported by positive results in <i>in vitro</i> OR <i>in vivo</i> somatic cells of humans	Negative for chromosomal aberrations and gene mutations, or no structural alerts.	
Mutagenicity and genotoxicity in somatic cells		mutagenicity supported by positive results in <i>in vitro</i> AND <i>in vivo</i> somatic cells and/or germ cells of humans or animals	or animals	ulci (s).	
Reproductive toxicity					
Oral (mg/kg/day)	_	< 50	50–250	>250-1000	>1000
Dermal (mg/kg/day)	-	<100	100–500	>500-2000	>2000
Inhalation - vapor, gas (mg/L/day)	-	<1	1–2.5	>2.5-20	>20
Inhalation - dust/mist/fume (mg/L/day)	_	<0.1	0.1–0.5	>0.5-5	>5
Developmental toxicity					
Oral (mg/kg/day)	_	<50	50-250	>250-1000	>1000
Dermal (mg/kg/day)	_	<100	100–500	>500-2000	>2000
Inhalation - vapor, gas (mg/L/day)	_	<1	1–2.5	>2.5-20	>20

Endpoint	Very High	High	Moderate	Low	Very Low
Inhalation - dust/mist/fume (mg/L/day)	_	<0.1	0.1-0.5	>0.5-5	>5
Neurotoxicity					
Oral (mg/kg/day)	_	<10	10–100	>100	_
Dermal (mg/kg/day)	_	<20	20–200	>200	_
Inhalation - vapor, gas (mg/L/day)	_	<0.2	0.2-1.0	>1.0	_
Inhalation - dust/mist/fume (mg/L/day)	_	< 0.02	0.02-0.2	>0.2	_
<u>, </u>		Repeated-dose	toxicity	Ž	
Oral (mg/kg/day)	_	<10	10–100	>100	_
Dermal (mg/kg/day)	_	<20	20–200	>200	_
Inhalation - vapor, gas (mg/L/day)	_	<0.2	0.2–1.0	>1.0	_
Inhalation - dust/mist/fume (mg/L/day)	_	<0.02	0.02-0.2	>0.2	_
Sensitization					
Skin sensitization		of sensitization in humans and/or high potency in animals (GHS Category 1A)	Low to moderate frequency of sensitization in human and/or low to moderate potency in animals (GHS Category 1B)	Adequate data available and not GHS Category 1A or 1B	
Respiratory sensitization		Occurrence in humans or evidence of sensitization in humans based on animal or other tests (equivalent to GHS Category 1A and 1B)	Limited evidence including the presence of structural alerts	Adequate data available indicating lack of respiratory sensitization	_
Irritation/corrosivity					
Eye irritation/corrosivity	Irritation persists for >21 days or corrosive	Clearing in 8– 21 days, severely irritating	Clearing in ≤7 days, moderately irritating	Clearing in <24 hours, mildly irritating	Not irritating
Skin irritation/corrosivity	Corrosive	Severe irritation at 72 hours	Moderate irritation at 72 hours	Mild or slight irritation at 72 hours	Not irritating
Endocrine activity					
				racterizations will ata will be prepare	
	Envi	ronmental Toxio	city and Fate		
Aquatic toxicity					

Endpoint	Very High	High	Moderate	Low	Very Low
Acute aquatic toxicity - LC ₅₀ or half maximal effective concentration (EC ₅₀) (mg/L)	<1.0	1–10	>10–100	>100 or No Effects at Saturation (NES)	_
Chronic aquatic toxicity – lowest observed effect concentration (LOEC) or chronic value (ChV) (mg/L)	<0.1	0.1–1	>1-10	>10 or NES	-
	E	nvironmental pe	ersistence		
Persistence in water, soil, or sediment	Half-life >180 days or recalcitrant	Half-life of 60– 180 days	Half-life <60 but ≥16 days	Half-life <16 days OR passes Ready Biodegradability test not including the 10-day window. No degradation products of concern.	Passes Ready Biodegradability test with 10-day window. No degradation products of concern.
Persistence in air (half-life days)	For this endpoint, High/Moderate/Low etc. characterizations will not apply. A qualitative assessment of available data will be prepared.				
Bioaccumulation					
Bioconcentration Factor (BCF)/Bioaccumulation Factor (BAF)	>5000	5000–1000	<1000–100	<100	_
Log BCF/BAF	>3.7	3.7–3	<3-2	<2	

Very High or Very Low designations (if an option for a given endpoint in Table 4-2) were assigned only when there were experimental data located for the chemical under evaluation. In addition, the experimental data must have been collected from a well conducted study specifically designed to evaluate the endpoint under review. If the endpoint was estimated using experimental data from a close structural analog, by professional judgment, or from a computerized model, then the next-level designation was assigned (e.g., use of data from a structural analog that would yield a designation of very high would result in a designation of high for the chemical in review). One exception is for the estimated persistence of polymers with an average molecular weight >1,000, which may result in a Very High designation.

4.1.3 Endpoints Characterized but Not Evaluated

Several additional endpoints were characterized, but not evaluated against hazard criteria. This is because the endpoints lacked a clear consensus concerning the evaluation criteria (endocrine activity), data and expert judgment were limited for industrial chemicals (persistence in air, terrestrial ecotoxicology), or the information was valuable for the interpretation of other toxicity and fate endpoints (including toxicokinetics and transport in the environment).

Table 4-3: Definitions of Endpoints and Information Characterized but Not Evaluated Against Hazard Criteria

Toxicological Endpoint	Definition
Toxicokinetics	The determination and quantification of the time course of absorption, distribution, biotransformation, and excretion of chemicals (sometimes referred to as pharmacokinetics).
Biomonitoring Information	The measured concentration of a chemical in biological tissues where the analysis samples were obtained from a natural or non-experimental setting.
Environmental Transport	The potential movement of a chemical, after it is released to the environment, within and between each of the environmental compartments, air, water, soil, and sediment. Presented as a qualitative summary in the alternative assessment based on physical-chemical properties, environmental fate parameters, and simple volatilization models. Also includes distribution in the environment as estimated from a fugacity model.
Persistence in Air	The half-life for destructive removal of a chemical substance in the atmosphere. The primary chemical reactions considered for atmospheric persistence include hydrolysis, direct photolysis, and the gas phase reaction with hydroxyl radicals, ozone, or nitrate radicals. Results are used as input into the environmental transport models.
Immunotoxicology	Adverse effects on the normal structure or function of the immune system caused by chemical substances (gross and microscopic changes to immune system organs, suppression of immunological response, autoimmunity, hypersensitivity, inflammation, and disruption of immunological mechanistic pathways).
Terrestrial Ecotoxicology	Reported experimental values effects from guideline and nonguideline studies on adverse effects on the terrestrial environment. Studies on soil, plants, birds, mammals, invertebrates were also included.
Endocrine Activity	A change in endocrine homeostasis caused by a chemical or other stressor from human activities (e.g., application of pesticides, the discharge of industrial chemicals to air, land, or water, or the use of synthetic chemicals in consumer products.)

4.2 Data Sources and Assessment Methodology

This section explains how data were collected (Section 4.2.1), prioritized and reviewed (Section 4.2.2) for use in the development of hazard profiles. High-quality experimental studies lead to a thorough understanding of behavior and effects of the chemical in environment and in living organisms. Analog approaches and SAR-based estimation methods are also useful tools and are discussed throughout this Section. Information on how polymers differ from discrete chemicals in terms of how they are evaluated is presented in Section 4.2.3.

4.2.1 Identifying and Reviewing Measured Data

For each chemical assessed, data were collected in a manner consistent with the HPV Chemical Challenge Program guidance (U.S. EPA 1999b) on searching for existing chemical information. This process resulted in a comprehensive search of the literature for available experimental data. For well characterized chemicals this usually resulted in the collection of recent high-quality reviews or peer-reviewed risk assessments. These were supplemented by primary searches of scientific literature published after these secondary sources were released, this explained in

greater detail below. For chemicals that are not as well characterized, that is, where these secondary sources were not available or lacked relevant or adequate data, a comprehensive search of the primary scientific literature was done. Subsequently, these searches led to the collection and review of articles from the scientific literature, industrial submissions, encyclopedic sources, and government reports. In addition, data presented in U.S. EPA public and confidential databases (e.g., integrated risk information system (IRIS)) were obtained for this project. Generally, foreign language (non-English) reports were not used unless they provided information that was not available from other sources.

Chemical assessments were performed by first searching for experimental data for all endpoints in Table 4-2. For most chemicals assessed, high quality secondary sources were not available to assess all endpoints, and a comprehensive search of the literature was performed to identify experimental data. In some cases, confidential studies submitted to EPA by chemical manufacturers were also available to support hazard designations. For those chemicals that were expected to form stable metabolites, searches were performed to identify relevant fate and toxicity information for the metabolite or degradate.

Well Studied Chemicals – Literature Search Strategy

As mentioned above, for chemicals that have been well studied, the literature review focused primarily on the use of secondary sources, such as Agency for Toxic Substances and Disease Registry Toxicological Profiles or IRIS assessments. Using high-quality secondary sources maximized available resources and eliminated potential duplication of effort. However, more than one secondary source was typically used to verify reported values, which also reduced the potential for presenting a value that was transcribed incorrectly from the scientific literature. Although other sources might also contain the same experimental value for an endpoint, effort was not focused on building a comprehensive list of these references, as it would not have enhanced the ability to reach a conclusion in the assessment. When data for a selected endpoint could not be located in a secondary source for an otherwise well-studied chemical, the primary literature was searched by endpoint and experimental studies were assessed for relevant information.

Making Predictions in the Absence of Measured Data

In the absence of primary or secondary data, hazard designations were based on (1) Quantitative Structure Activity Relationships (QSAR)-based estimations from the EPA New Chemical Program's predictive methods; (2) analog data (3) class-based assignments from the EPA Chemical Categories document; and (4) expert judgment by EPA subject matter experts.

For chemicals that lacked experimental information, QSAR assessments were made using either EPA's Estimation Programs Interface (EPISuiteTM) for physical-chemical property and environmental fate endpoints or EPA's Ecological Structure Activity Relationships (ECOSARTM) QSARs for ecotoxicity. For the cancer endpoint, estimates were also obtained from EPA's OncoLogic expert system. These estimation methods have been automated, and are available for free (U.S. EPA 2012c). Often analog data were used to support predictions from

models. These approaches were described in the EPA Pollution Prevention (P2) Framework and Sustainable Futures (SF) program (U.S. EPA 2005c; U.S. EPA 2011e).

For some physical-chemical properties that could not be estimated using EPISuiteTM, such as acid/base dissociation constants, other available methods (e.g., the Sparc website for dissociation constants) were used. All estimation methods employed were limited to those freely available in the public domain.

The methodology and procedures used to assess polymers are described in Section 4.2.3. In addition, the endpoints for impurities or oligomers with a molecular weight (MW) >1,000 were estimated using professional judgment and the results assessed for inclusion in the overall hazard designation. This process is described, as appropriate, under the corresponding endpoints appearing in Section 4.3.

When QSAR models were not available, professional judgment was used to identify hazards for similar chemicals using the guidance from EPA's New Chemicals Categories (U.S. EPA 2010g). The categories identify substances that share chemical and toxicological properties and possess potential health or environmental concerns (U.S. EPA 2010a). In the absence of an identified category, analogs for which experimental data are available were identified using EPA's Analog Identification Methodology (AIM) or by substructure searches of confidential EPA databases (U.S. EPA 2012a). If a hazard designation was still not available, the expert judgment of scientists from EPA's New Chemical Program would provide an assessment of the physical-chemical properties, environmental fate, aquatic toxicity, and human health endpoints to fill remaining data gaps.

4.2.2 Hierarchy of Data Adequacy

Once the studies were obtained they were then evaluated to establish whether the hazard data were of sufficient quality to meet the requirements of the assessment process. The adequacy and quality of the studies identified in the literature review are described in the Data Quality field of the chemical assessments presented in Section 4.8. The tiered approach described below represents a general preferred data hierarchy, but the evaluation of toxicological data also requires flexibility based on expert judgment.

- 1. One or more studies conducted in a manner consistent with established testing guidelines
- 2. Experimentally valid but nonguideline studies (i.e., do not follow established testing guidelines)
- 3. Reported data without supporting experimental details
- 4. Estimated data using SAR methods or professional judgment based on an analog approach
- 5. Expert judgment based on mechanistic and structural considerations

In general, data were considered adequate to characterize an endpoint if they were obtained using the techniques identified in the High Production Volume (HPV) data adequacy guidelines (U.S. EPA 1999b). Studies performed according to Harmonized EPA or Organisation for Economic

Cooperation and Development guidelines were reviewed to confirm that the studies followed all required steps.

Experimental studies published in the open literature were reviewed for their scientific rigor and were also compared and contrasted to guideline studies to identify potential problems arising from differences in the experimental design. Data from adequate, well-performed, experimental studies were used to assign hazard designations in preference to those lacking in sufficient experimental detail. When multiple adequate studies were available for a given endpoint, any conflicts that were identified were addressed using a weight-of-evidence approach to characterize the endpoint whenever possible.

When available, experimental data from guideline or well-performed experimental studies were preferred (items 1 and 2 in the hierarchy list). Information from secondary sources such as Material Safety Data Sheets, or online databases (such as the National Library of Medicine's Hazardous Substances Data Bank) (item 3 in the hierarchy list) was considered appropriate for some endpoints when it included numerical values for effect levels that could be compared to the evaluation criteria.

4.2.3 Assessment of Polymers and Oligomers

The methodology and procedures used to assess polymers was slightly different than that used for oligomers, discrete compounds and simple mixtures. Although experimental data for polymers were identified using the literature search techniques discussed above in Section 4.2.1, in the absence of experimental data, estimates were performed using professional judgment as presented in the SF Polymer Assessment guidance (U.S. EPA 2010d). The polymers are a mixture of molecules with a distribution of components (e.g. different chain lengths) that depend on the monomers used, their molar ratios, the total number of monomeric units in the polymer chain, and the manufacturing conditions. To account for this variation, the average MW profile (also referred to as the number average molecular weight MW_n) was used in their assessment as the individual chains rarely have the same degree of polymerization and weight yet their physical, chemical, and environmental properties are essentially identical for the purposes of this assessment. The polymers evaluated as alternatives typically have average MWs ranging from >1,000 to <100,000 daltons.

For polymers with relatively low average MWs (i.e., those with average MWs generally less than 2,000), the alternative assessment also determined the amount of oligomers and unchanged monomers (starting materials) in the MW profile with MWs <1,000 daltons. Special attention was paid to materials that have a MW <1,000 daltons as these materials often have the highest hazard (potentially bioavailable substances) in the mixture. This type of assessment was similar to the evaluation of the hazards of impurities present in discrete chemical products. Methodological differences between the evaluation of discrete products and polymers are discussed in Section 4.3.

For the Alternatives Assessment, there were chemicals that are mixtures of low MW oligomers comprised of 2 or 3 repeating units. The hazard assessment evaluated all oligomers present. From all the oligomers, the higher concern material was used to assign the hazard designation. This process is essentially identical to the evaluation of the hazards associated with impurities or

byproducts present in discrete chemical products. As a result, the alternatives assessment process determined the amount of oligomers and unchanged monomers (starting materials) present and considered their potential hazards in the alternatives designation.

4.3 Importance of Physical and Chemical Properties, Environmental Transport, and Biodegradation

Physical-chemical properties provide basic information on the characteristics of a chemical substance and were used throughout the alternatives assessment process. These endpoints provide information required to assess potential environmental release, exposure, and partitioning as well as insight into the potential for adverse toxicological effects. The physical-chemical properties are given in the individual chemical hazard profiles presented in Section 4.8. For information on how key physical-chemical properties of alternatives can be used to address the potential for human and environmental exposure, please refer to Table 5-1. Descriptions of relevant physical-chemical properties and how they contribute to the hazard assessments are presented below.

Molecular Weight (MW)

MW informs how a chemical behaves in a physical or biological system including bioavailability and environmental fate. In general, but not strictly, larger compounds tend to be less mobile in biological and environmental systems. Their large size restricts their transport through biological membranes and lowers their vapor pressure. Polymers and oligomers evaluated in this alternatives assessment were mixtures that contain a distribution of components and they may not have a unique MW (see also Section 4.2.3). To account for variation in these mixtures, the average MW or MW_n, determined experimentally (typically using high pressure liquid chromatography, viscosity, or light-scattering), was used in the assessment of polymers. The assessment of polymers also includes oligomers and unchanged monomers (starting materials) that have MW of <1,000 daltons as these were often the highest concern materials (bioavailable substances) in the mixture.

Melting Point and Boiling Point

These two properties provide an indication of the physical state of the material at ambient temperature. Chemicals with a melting point more than 25°C were assessed as a solid. Those with a melting point less than 25°C and a boiling point more than 25°C were assessed as a liquid and those with a boiling point less than 25°C were assessed as a gas. The physical state was used throughout the assessment, such as in the determination of potential routes of human and environmental exposure, as described in Section 5.2. The melting and boiling points were also useful in determining the potential environmental fate, ecotoxicity, and human health hazards of a chemical. For example, organic compounds with high melting points generally have low water solubility and low rates of dissolution. These properties influence a material's bioavailability and were therefore taken into account in both the assessment process and the evaluation of experimental studies. Similarly, chemicals with a low melting point also have a higher potential to be absorbed through the skin, gastrointestinal tract, and lungs.

In the absence of experimental data, the melting point value was not reported and no estimations were performed. If a chemical decomposes before it melts, this information was included in the

assessment. For boiling point, the maximum value reported in the assessment was 300°C for high boiling materials including polymers (U.S. EPA 1999b). Melting points for polymers and/or oligomers were not reported as these materials typically reach a softening point and do not undergo the phase change associated with melting (i.e., solid to liquid).

Vapor Pressure

Vapor pressure is useful in determining the potential for a chemical substance to volatilize to the atmosphere from dry surfaces, from storage containers, or during mixing, transfer, or loading/unloading operations (see Section 5.2). In the assessment process, chemicals with a vapor pressure less than 1 x 10⁻⁶ mm Hg have a low potential for inhalation exposure resulting from gases or vapors. Vapor pressure is also useful for determining the potential environmental fate of a substance. Substances with a vapor pressure more than 1 x 10⁻⁴ mm Hg generally exist in the gas phase in the atmosphere. Substances with a vapor pressure between 1 x 10⁻⁴ and 1 x 10⁻⁸ mm Hg exist as a gas/particulate mixture. Substances with a vapor pressure less than 1 x 10⁻⁸ mm Hg exist as a particulate. The potential atmospheric degradation processes described below in the reactivity section generally occur when a chemical exists in the gas phase. Gases in the atmosphere also have the potential to travel long distances from their original point of release. Materials in the liquid or solid (particulate) phases in the atmosphere generally undergo deposition onto the Earth's surface.

A maximum vapor pressure of 1×10^{-8} mm Hg was assigned for chemicals without experimental data or for those substances that were anticipated by professional judgment to be nonvolatile (U.S. EPA 2011e). The maximum vapor pressure of 1×10^{-8} mm Hg was also the default value reported for the vapor pressure of polymers with a MW >1,000 daltons (U.S. EPA 2010d).

Water Solubility

The water solubility of a chemical provides an indication of its distribution between environmental media, potential for environmental exposure through release to aquatic compartments, and potential for human exposure through ingestion of drinking water; water solubility was also used extensively to determine potential human health and ecotoxicity hazards. In general, chemicals with water solubility less than 1 x 10⁻⁵ g/L indicate a lower concern for both the expression of adverse effects, and potential aquatic and general population exposure due to their low bioavailability. However, chemicals with a low bioavailability also tend to be more environmentally persistent. Low bioavailability is different than no bioavailability, and the two should not be used interchangeably.

Within the context of this alternatives assessment, the following descriptors were used according to ranges of water solubility values: more than 10,000 mg/L was considered very soluble; 1,000–10,000 mg/L represents soluble; 100–1,000 mg/L represents moderately soluble, 1–100 mg/L represents slightly soluble, and less than 1 mg/L represents insoluble, noting that these guidelines were not followed consistently within the scientific literature (U.S. EPA 2011e). Chemicals with higher water solubility were more likely to be transported into groundwater with runoff during storm events, be absorbed through the gastrointestinal tract or lungs, partition to aquatic compartments, undergo atmospheric removal by rain washout, and possess a greater potential for

human exposure through the ingestion of contaminated drinking water. Chemicals with lower water solubility were generally more persistent and have a greater potential to bioconcentrate.

The water solubility of a substance was also used to evaluate the quality of experimental aquatic toxicity and oral exposure human health studies as well as the reliability of aquatic toxicity estimates. If the water solubility of a substance was lower than the reported exposure level in these experiments, then the study was likely to be regarded as inadequate due to potentially confounding factors arising from the presence of un-dissolved material. For aquatic toxicity estimates obtained using SARs, when the estimated toxicity was higher than a chemical's water solubility (i.e., the estimated concentration in water at which adverse effects appear cannot be reached because it was above the material's water solubility), the chemical was described as having NES. When NES occurs, a low ecotoxicity hazard designation was assigned.

While assessing the water solubility of a chemical substance, its potential to disperse in an aqueous solution was also considered. Ideally, a chemicals potential to disperse would be obtained from the scientific literature. In the absence of experimental data, the potential for dispersion can be determined from chemical structure and/or comparison to closely related analogs. There are two general structural characteristics that lead to the formation of dispersions in water: (1) chemicals that have both a hydrophilic (polar) head and a hydrophobic (nonpolar) tail (e.g., surfactants), and (2) molecules that have a large number of repeating polar functional groups (e.g., polyethylene oxide).

The potential for a chemical to disperse influences potential exposure, environmental fate, and toxicity. Dispersible chemicals have greater potential for human and environmental exposure, leachability, and aquatic toxicity than what might be anticipated based on the material's water solubility alone.

Chemicals without experimental data or chemicals that were anticipated by professional judgment to be sufficiently insoluble and thus were not bioavailable were assigned a water solubility maximum value of 1 x 10^{-3} mg/L (U.S. EPA 2011e). A water solubility of 1 x 10^{-3} mg/L is the default value used for discrete organics as well as non-ionic polymers with a MW > 1,000 daltons according to SF Polymer Assessment guidance (U.S. EPA 2010d). This assignment is consistent with an analysis of the chemicals used in the development of the water solubility estimation program in EPA's EPISuiteTM software. The training set for this model included 1,450 chemicals with a MW range 27-628 daltons and experimental water solubilities ranging from miscible to 4 x 10^{-7} mg/L (Meylan, Howard et al. 1996; U.S. EPA 2011i). Given that water solubility decreases with MW, a default value of 1 x 10^{-3} mg/L is consistent with the limited bioavailability expected for materials with a MW >1,000 daltons.

Octanol/Water Partition Coefficient (Kow)

The octanol/water partition coefficient, commonly expressed as its log value (i.e., $\log K_{ow}$) is one of the most useful properties for performing a hazard assessment. The $\log K_{ow}$ provides the partitioning between octanol and water, where octanol is used to mimic fat and other hydrophobic components of biological systems. Chemicals with a $\log K_{ow}$ less than 1 are highly soluble in water (hydrophilic), while those with a $\log K_{ow}$ more than 4 are not very soluble in

water (hydrophobic). A log K_{ow} more than 8 indicates that the chemical is not readily bioavailable and is essentially insoluble in water. In addition, log K_{ow} s greater than approximately 8 may be difficult to obtain experimentally.

The log K_{ow} can be used as a surrogate for the water solubility in a hazard assessment and is frequently used to estimate the water solubility if an experimental value is not available. It can also be used to estimate other properties important to the assessment, including bioconcentration and soil adsorption, and is a required input for SAR models used to estimate ecotoxicity values.

For chemicals without data, that are not within the domain of EPISuite TM or that were expected to be insoluble in water (WS <1 x 10^{-3} mg/L), a minimum value of 10 was assigned for the log K_{ow} (U.S. EPA 2011e). Insoluble chemicals that could be run through EPISuite TM software may use a log K_{ow} >10 if the result appeared to be valid based on expert review. This assignment is consistent with an analysis of the chemicals ("training set") used in the development of the octanol/water partition coefficient estimation program in the EPISuite TM software. The training set for this model included 10,946 chemicals with a MW range 18-720 daltons and experimental log K_{ow} s ranging from -3.89 to 8.70 (Meylan and Howard 1995; U.S. EPA 2011h). Given that log K_{ow} increases with MW, a default value of 10 is consistent with the limited bioavailability expected for materials with a MW >1,000 daltons. A maximum log K_{ow} of -2 was used for water soluble materials. For most polymers and other materials that are anticipated to be insoluble in both water and octanol, the log K_{ow} cannot be measured and was therefore not listed.

Flammability (Flash Point)

The flash point of a substance is defined as the minimum temperature at which the substance emits sufficient vapor to form an ignitable mixture with air. Flash point can be used to identify hazards associated with the handling of volatile chemicals. Substances with a flash point above 37.8°C (100°F) were commonly referred to as non-flammable, as this is the flammability definition used in the shipping industry. There are exceptions to this definition such as chemicals that may form explosive mixtures in the presence of air.

Explosivity

Explosivity refers to the potential for a chemical to form explosive mixtures in air and can be defined using the limits of flammability. The lower limit of flammability (LFL) is defined as the minimum concentration of a combustible substance that is capable of propagating a flame through a homogenous mixture in the presence of an ignition source. The upper limit of flammability (UFL) is similarly defined as the highest concentration that can propagate a flame. LFLs and UFLs are commonly reported as the volume percent or volume fraction of the flammable component in air at 25°C. If the ambient air concentration of the gas (or vapor) is between the upper and lower explosion limit, then the material has the potential to explode if it comes in contact with an ignition source. Knowledge regarding the explosivity of a given material in air is also useful in identifying potential hazards associated with the manufacture and use of that material.

pН

The pH scale measures how acidic or basic a substance is on a range from 0 to 14. A pH of 7 is neutral. A pH less than 7 is acidic, and a pH greater than 7 is basic. It is used primarily to identify potential hazards associated with skin or eye contact with a chemical or its aqueous solutions. The corrosive nature of chemicals that form either strongly basic (high pH) or strongly acidic (low pH) solutions are generally likely to result in harm to skin and other biological membranes. For corrosive chemicals, some experimental studies, such as biodegradation tests, require additional analysis to determine if the tests were performed at concentrations that cause harm to microbes in the test (and, therefore, may result in incorrectly identifying a chemical as persistent in the environment). For chemicals that form moderately basic or acidic solutions in water, the pH of the resulting solution can be used in lieu of a measured dissociation constant.

Dissociation Constant in Water (pKa)

The dissociation constant determines if a chemical will ionize under environmental conditions. The dissociation constant in water provides the amount of the dissociated and undissociated forms of an acid, base, or organic salt in water. Knowledge of the dissociation constant is required to assess the importance of the other physical-chemical properties used in the hazard assessment. As the percentage of ionization increases, the water solubility increases while the vapor pressure, Henry's Law constant, and octanol/water partition coefficient decrease. For acids and bases, the dissociation constant was expressed as the pK_A and pK_B respectively.

Henry's Law Constant

Henry's Law constant is the ratio of a chemical's concentration in the gas phase to that in the liquid phase (at equilibrium). In environmental assessments, the Henry's Law constant is typically measured in water at 25°C. The Henry's Law constant provides an indication of a chemical's volatility from water, which can be used to derive partitioning within environmental compartments and the amount of material removed by stripping in a sewage treatment plant. Henry's Law constants less than 1 x 10⁻⁷ atm-m³/mole indicate slow volatilization from water to air (the Henry's Law constant for the volatilization of water from water is 1 x 10⁻⁷ atm-m³/mole) and values more than 1 x 10⁻³ atm-m³/mole indicate rapid volatilization from water to air. To aid in determining the importance of volatilization, the assessment uses two models based on the Henry's Law constant. These models determine the half-life for volatilization from a model river and a model lake. A maximum value of 1 x 10⁻⁸ atm-m³/mole for the Henry's Law Constant was assigned for chemicals without experimental data or for those that were anticipated by professional judgment to be nonvolatile.

Sediment/Soil Adsorption/Desorption Coefficient (Koc)

The soil adsorption coefficient provides a measure of a chemical's ability to adsorb to the organic portion of soil and sediment. This provides an indication of the potential for the chemical to leach through soil and be introduced into groundwater, which may lead to environmental exposures to wildlife or humans through the ingestion of drinking water drawn from underground sources. Chemicals with high soil adsorption coefficients are expected to be

strongly adsorbed to soil and are unlikely to leach into ground water. The soil adsorption coefficient also describes the potential for a chemical to partition from environmental waters to suspended solids and sediment. The higher the K_{oc} the more strongly a chemical is adsorbed to soil. Strong adsorption may impact other fate processes, such as the rate of biodegradation, by making the chemical less bioavailable.

The soil adsorption coefficient, K_{oc} , is normalized with respect to the organic carbon content of the soil to account for geographic differences. The assignments for the degree that a chemical is adsorbed to soil within the context of the assessment were described qualitatively as very strong (above 30,000), strong (above 3,000), moderate (above 300), low (above 30), and negligible (above 3). When determining the potential for a chemical to adsorb to soil and suspended organic matter, the potential for a chemical to form chemical bonds with humic acids and attach to soil also needs to be considered, although this process is generally limited to a small number of chemical classes.

A maximum value of 30,000 for the K_{oc} was assigned for chemicals without experimental data or for those that were anticipated by professional judgment to be strongly absorbed to soil (U.S. EPA 2011e). A default K_{oc} of 30,000 was used for polymers with a MW >1,000 daltons.

Reactivity

The potential for a substance to undergo irreversible chemical reactions in the environment can be used in the assessment of persistence. The primary chemical reactions considered in an environmental fate assessment are hydrolysis, photolysis, and the gas phase reaction with hydroxyl radicals, ozone, or nitrate radicals. The most important reaction considered in the hazard assessment of organic compounds is hydrolysis, or the reaction of a chemical substance with water. Because the rate of hydrolysis reactions can change substantially as a function of pH, studies performed in the pH range typically found in the environment (pH 5–9) were considered. The second reaction considered in the assessment is photolysis, the reaction of a chemical with sunlight. Both hydrolysis and photolysis occur in air, water, and soil, while only hydrolysis was considered in sediment. The half-lives for reactive processes, if faster than removal via biodegradation, were used to assign the hazard designation by direct comparison to the DfE persistence criteria.

For the atmospheric compartment, persistence also includes the evaluation of oxidative gasphase processes. These processes include the reaction with ozone, hydroxyl radicals, and nitrate radicals. Since the average concentration of these oxidative species in the atmosphere has been measured, the experimental or estimated rate constants were converted to, and reported as, a half-life in the assessment using standard pseudo first-order kinetics (U.S. EPA 2011f; U.S. EPA 2011d).

For inorganic compounds, an additional chemical process was considered, the potential to be reduced or oxidized (undergo a redox reaction) under environmental conditions. Redox reactions change the oxidation state of the species through the transfer of electrons to form another compound (such as the reduction of Cr(VI) to Cr(III). A change in the oxidation state of a metal

or inorganic species can result in significant change in the material's hazard designation, in this example going from Cr(VI) to Cr(III) makes the compound less toxic.

Transport

The persistence of a chemical substance is based on determining the importance of removal processes that may occur once a chemical enters the environment. As noted in Section 4.3, chemicals with a half-life of less than 60 days are expected to be at most a Moderate hazard designation for persistence. Persistence does not directly address the pathways in which a chemical substance might enter the environment (e.g., volatilization or disposal in a landfill) and focuses instead on the removal processes that are expected to occur once it is released into air, water, soil, or sediment. Similarly, the persistence assessment does not address what might happen to a chemical substance throughout its life cycle, such as disposal during incineration of consumer or commercial products. Understanding the environmental transport of a chemical substance can help identify processes relevant to environmental assessment. For example, if a chemical is toxic to benthic organisms and partitions primarily to sediment, its potential release to water should be carefully considered in the selection of alternatives.

Biodegradation

In the absence of rapid hydrolysis or other chemical reactions, biodegradation is typically the primary environmental degradation process for organic compounds. Determining the importance of biodegradation is, therefore, an important component of the assessment. Biodegradation processes are divided into two types. The first is primary biodegradation, in which a chemical substance is converted to another substance. The second is ultimate biodegradation, in which a chemical is completely mineralized to small building-block components (e.g., CO₂ and water). DfE persistence criteria use data that are reported as a percent removal in the guideline ready biodegradability test or as a half-life in other experimental studies; both of these measurements can be compared directly to the DfE criteria in 4.1.2. When considering primary degradation, the assessment process includes an evaluation of the potential for the formation of metabolites that were more persistent than the parent materials. Chemical substances that undergo rapid primary degradation but only slow ultimate biodegradation were considered to have stable metabolites. In the absence of measured data on the substance of interest, DfE will evaluate the potential for biodegradation for chemicals with a MW <1,000 daltons using the EPA EPISuiteTM models. EPISuiteTM estimates the probability for ready biodegradation as well as the potential for primary and ultimate removal, as described in Section 4.3. A default Very High persistence hazard designation was assigned for polymers with a MW >1,000 daltons according to SF Polymer Assessment guidance (U.S. EPA 2010d).

4.4 Evaluating Human Health Endpoints

After data collection and analysis of the physical-chemical properties for the chemicals being assessed the comparison of the data against the hazard criteria can begin. Section. 4.4.1discusses how measured data are used to make hazard designations for human health endpoints and Section 4.2 presents the approach for filling in data gaps to make these hazard designations.

4.4.1 Endpoints Characterized and Evaluated Against Criteria Based on Measured Data

This section provides a short description of how measured data were used to designate the level of hazard for each endpoint. As a reminder, the criteria for the hazard designations are in Table 4-2.

For acute mammalian toxicity the median lethal doses or concentrations were used to assign the hazard designation. Four levels of hazard designation have been defined ranging from Low to Very High.

For cancer the hazard designation was contingent on the level of evidence for increased incidence of cancer, and not potency. The definitions applied in DfE criteria are based on International Agency for Research on Cancer levels of evidence (International Agency for Research on Cancer 2006). For example, a designation of Very High concern requires that the substance be characterized as a "known or presumed human carcinogen", whereas a designation of Low concern requires either negative studies or robust SAR conclusions. A designation of Moderate was applied as a default value when there was an absence of data suggesting High carcinogenicity, and an absence of data supporting Low carcinogenicity (i.e., a lack of negative studies or weak SAR conclusions).

Similarly, the hazard designation for mutagenicity/genotoxicity was also based on the level of evidence rather than potency. Complete data requirements for this endpoint were both gene mutation and chromosomal aberration assays. For instances of incomplete or inadequate mutagenicity/genotoxicity data, a Low hazard designation cannot be given.

For chronic endpoints, such as reproductive, developmental, neurological and repeated dose toxicity, the hazard designation was based on potency. The evaluation considers both lowest observed adverse effect levels (LOAELs) and identification of no observed adverse effect levels (NOAELs) when available. The LOAEL and the NOAEL are experimental dose levels, and their reliability is dictated by the study design. In studies for which the lowest dose tested resulted in an adverse effect (and therefore a NOAEL was not established), and in studies for which the highest dose tested was a NOAEL, a conservative approach using professional judgment was used to address uncertainty regarding the lowest dose or exposure level that might be expected to cause a particular adverse effect. For example, in the absence of an established a NOAEL, an identified LOAEL might fall within the range of a Moderate hazard; however, it is uncertain if a lower dose, such as one that falls within the range of high hazard exists because no lower doses were tested. In such cases, professional judgment was applied to assign a hazard designation when possible. Some degree of uncertainty was evident in results from studies in which a NOAEL may fall within one hazard range (e.g., moderate hazard) and the identified LOAEL falls within a different hazard range (e.g., low hazard) because the true LOAEL may fall in either category, but there were not enough experimental data points to determine the true LOAEL. Professional judgment was also applied to these cases to assign a hazard descriptor when possible and the rationale used was described in the assessment. Developmental neurotoxicity was considered and was evaluated using the developmental toxicity criteria, which are more stringent than the criteria for neurotoxicity, and thus designed to be more protective (U.S. EPA 2011b).

The criteria for skin and respiratory sensitization, which are immune-based responses, consider the frequency and potency of the reactions. For skin sensitization, categories were based on the weight of evidence¹¹ from traditional animal bioassays, but *in vitro* alternative studies were also considered. At this time, there are no standard test methods for respiratory sensitization; as a result there was often no designation for this endpoint.

The evaluation of skin and eye irritation and corrosivity were based on the time to recovery.

4.4.2 SAR – Application of SAR and Expert Judgment to Endpoint Criteria

If measured data pertaining to human health criteria were not available, potential adverse effects were estimated with SAR analysis. To make these estimates, DfE relied on the expertise of scientists in EPA's New Chemicals Program who have reviewed thousands of chemicals and associated data using these methods. SAR uses the molecular structure of a chemical to infer a physicochemical property that can be related to specific effects on human health. These correlations may be qualitative (simple SAR) or quantitative (QSAR). Information on EPA's use of SAR analysis has been published by U.S. EPA (1994a). Public access to free validated quantitative SAR models for human health endpoints is far more limited than physical-chemical properties, environmental fate parameters, or ecotoxicology.

Carcinogenicity

Carcinogenicity was assessed using the OncoLogic expert system that provides a qualitative result directly applicable to the DfE criteria. For other endpoints that required SAR approaches, an analog approach using expert judgment was used as discussed in Section Table 4-2.

The potential for a chemical to cause cancer in humans was estimated using OncoLogic expert system. This program uses a decision tree based on the known carcinogenicity of chemicals with similar chemical structures, information on mechanisms of action, short-term predictive tests, epidemiological studies, and expert judgment. All estimates obtained in this project were reviewed by EPA scientists having appropriate expertise. Estimates for the other human health endpoints were based on expert judgment using an analog approach and not through the use of computerized SAR methodologies.

Polymers Assessment

Estimates for polymers were typically obtained using the SF Polymer Assessment guidance based on the MW profile (U.S. EPA 2010d). Those polymers with MW >1,000 were assessed using an appropriate representative structure that has a MW less than or equal to the average MW. For polymers with an average MW >1,000 daltons and a significant amount of low MW material <1,000 daltons, the low MW components were also assessed for their environmental

¹¹ Generally, weight of evidence is defined as the process for characterizing the extent to which the available data support a hypothesis that an agent causes a particular effect U.S. EPA (1999a). Guidelines for Carcinogen Risk Assessment, Review Draft. Office of Research and Development. **CEA-F-0644**, U.S. EPA (2002). A Review of the Reference Dose and Reference Concentration Processes. Risk Assessment Forum. December 2002 Final Report. Washington, DC, EPA. **EPA/630/P-02/002F**, U.S. EPA (2005b). Guidelines for Carcinogen Risk Assessment. Risk Assessment Forum. Washington, DC, EPA. **EPA/630/P-03/001F**.. T

fate and potential toxicity in order to identify any possible hazards for the most bioavailable fraction. Similarly, the presence of unreacted monomers requires that the assessment consider these components for polymers of any MW range. The properties for polymers with an average MW >1,000 with no low MW components were generally evaluated as a single high MW material for each of the properties described below. In general, polymers with an average MW >1,000 were not amenable to the available SAR estimation methods and based on the SF guidance are assumed to have low to no bioavailability. Polymers with MW >1,000 that were not degradable or reactive are also typically not bioavailable. Polymers with an average MW >10,000 have potential for adverse effects due to lung overloading, fibrosis and or cancer. There may be exceptions to the rules of thumb outlined above and as such this guidance should not be held as absolute thresholds.

Polymers and oligomers with MWs <1,000 were assessed using a representative structure for all the MW species anticipated to be present in the mixture. The procedures were essentially identical to those employed for the evaluation of impurities or byproducts in discrete chemicals, although in this case the oligomer with the highest concern was used to drive the hazard designation. Unreacted monomers, if present, were also assessed and considered in the hazard evaluation.

4.5 Evaluating Environmental Toxicity and Fate Endpoints

As with endpoints previously mentioned, the preferred method for the evaluation of environmental endpoints is the use of experimental data. In their absence, the alternatives assessment uses computerized QSAR models developed by EPA for the evaluation of environmental endpoints that can be directly compared to the DfE criteria. When measured data were unavailable, the hazard designation for aquatic toxicity was estimated using EPA's ECOSARTM software and the persistence designation using models in EPA's EPISuiteTM software. As a direct result of the design of these models and their direct application to DfE criteria, the evaluation of environmental endpoints using experimental or estimated data was discussed together in the following subsections.

4.5.1 Aquatic Toxicity

For ecological toxicity, the alternatives assessment focused on the hazard designations for acute and chronic studies on freshwater species of algae, invertebrates, and fish, (often referred to as the 'three surrogate species'). Aquatic toxicity values were reported in the assessment as follows:

- Acute (estimated or experimental) LC₅₀ in mg/L
- Chronic (experimental) No observed effect concentration (NOEC) in mg/L; and
- Chronic (estimated) ChV, or the geometric mean between the NOEC and the LOEC, in mg/L

Experimental data reported in the alternatives assessment also included information on the species tested. Test data on other organisms (e.g., worms) were included in the assessment if data were readily available. These data would be evaluated using professional judgment to support hazard designations assigned using the three surrogate species; however they were not used by themselves to assign a hazard designation as DfE criteria are not available

If an experimental or estimated effect level exceeded the known water solubility of a chemical substance, or if the log K_{ow} exceeded the estimated ECOSARTM cut-off values for acute and chronic endpoints (which are class specific), NES were predicted for the aquatic toxicity endpoints. NES indicates that at the highest concentration achievable, the limit of a chemical's water solubility, no adverse effects were observed (or would be expected). In these cases, a Low hazard designation was assigned. In the cases where both an estimated water solubility and ECOSARTM estimate were used, then an additional factor of ten was applied to the water solubility before a NES designation was assigned to account for the combined uncertainty in the model estimates.

In the case where an experimental aquatic toxicity value was significantly higher than the chemical's water solubility, it was likely the result of a poorly conducted study. In this circumstance, which is generally more frequent for formulated products or mixtures, additional details were provided in the data quality section to describe why the reported values could not be used to assign a hazard designation.

EPA's ECOSARTM estimation program uses chemical structure to estimate toxicity of a chemical substance using class-specific QSARs. ECOSARTM automatically determines all of the classes that a chemical substance may belong to and, therefore, may provide a number of different ecotoxicity estimates for some or all of the species and durations estimated. Modeled results are dependent on the functional groups present on the molecule as well as the diversity of chemicals with experimental data that were used to build the models. The hazard profiles report every estimated value returned from ECOSARTM. However, the hazard designation was based on the most conservative ECOSARTM estimate, unless expert judgment suggested that an individual substance was better represented by a specific class based on analysis of the operative mechanism of action. Experimental log K_{ow} values were used preferentially as input into ECOSARTM. In their absence, estimated log K_{ow} values from EPISuiteTM were used.

The QSARs for ECOSARTM were built using experimental data for several chemical classes. For a chemical class to be defined within ECOSARTM, sufficient acute experimental data were required to build a QSAR for all three species included in the model. There were instances, however, where sufficient experimental data are not available to build a chronic QSAR for some of the three surrogate species. When ECOSARTM did not provide chronic estimates, the acute value (experimental or estimated) was divided by an acute to chronic ratio (ACR) to arrive at the chronic value. ACRs of 10 were used for fish and daphnid and an ACR of 4 was used for algae (Mayo-Bean, Nabholz et al. 2011) .

An estimate of NES is the default value used for organics, oligomers, or non-ionic polymers with a MW >1,000 daltons in the assignment of aquatic toxicity hazard. In EPA's New Chemical program, aquatic toxicity is not predicted for chemicals with a MW >1,000 daltons as uptake has been found to decrease exponentially with MWs >600 daltons (Nabholz, Clements et al. 1993) due to a decrease in passive absorption through respiratory membranes (Mayo-Bean, Nabholz et al. 2011).

4.5.2 Bioaccumulation

Bioaccumulation is a process in which a chemical substance is absorbed in an organism by all routes of exposure as occurs in the natural environment, e.g., from dietary and ambient environment sources. Bioaccumulation is the net result of the competing processes; this includes uptake, metabolism and elimination of a chemical in an organism. Bioaccumulation can be evaluated using the BAF, the steady state ratio of a chemical in an organism relative to its concentration in the ambient environment, where the organism is exposed through ingestion and direct contact. Experimental BAFs have not been widely available in the scientific literature and, as a result, experimental BCFs are more commonly used to evaluate the bioaccumulation hazard. BCFs are defined as the ratio of the concentration of a chemical in an organism to the concentration of the chemical in the organism's surroundings; BCFs are typically measured for fish (in water) using guideline studies.

Experimental BAF or BCF values can be compared directly to the DfE criteria for this endpoint to assign a hazard designation. The BCF/BAF designations range from <100 for a Low designation to >5,000 for a Very High Designation (see 4.1.2). If experimental values were available for both of these endpoints, and the BCF and BAF were >100 (i.e., above the Low designation), the largest factor was used to assign hazard designation. If experimental BCFs <100 were available, the estimated upper trophic BAF from EPISuite TM was used preferentially if its use resulted in a more conservative hazard designation and the potential for metabolism was accurately accounted for within the model estimates.

In the absence of experimental data, evaluation of bioaccumulation potential can be done using the log K_{ow} and the log octanol/air partition coefficient K_{oa} as estimated by EPISuiteTM. However, analysis using K_{oa} requires the use of metabolism data for higher trophic, air breathing organisms, which can be difficult to obtain from the scientific literature and cannot be readily estimated. BAFs and BCFs from EPISuiteTM were, therefore, typically used for the bioaccumulation hazard designation when experimental data were lacking. These values can be compared directly to DfE criteria and the most conservative result was used for the hazard designation. For chemicals that had estimated bioaccumulation data, available experimental monitoring data were used to provide insight into the reliability of the model results. For example, an estimated Low bioaccumulation potential may be increased to a Moderate designation if a chemical was routinely identified in samples from higher trophic levels, or a High designation if the chemical was routinely measured in animals at the top of the food chain.

An estimate of Low is the default value used for discrete organics with a MW >1,000 daltons in the assignment of bioaccumulation hazard. This assignment is consistent with an analysis of the chemicals used in the development the bioconcentration and bioaccumulation estimation programs in the EPISuiteTM software (U.S. EPA 2011g). The training sets for these models included 527 and 421 chemicals, respectively, with a MW range 68-992 (959 for BAF) daltons. Given that BCF and BAF reach a maximum and then decrease with increasing log K_{ow} , a default value of Low is in general consistent with the limited bioavailability expected for materials with a MW >1,000 daltons. DfE will use all available well-conducted studies when evaluating bioaccumulation potential for materials with a MW >1,000, including environmental biomonitoring data on higher trophic levels.

For polymers with a MW >1,000 daltons, the default bioaccumulation designation was Low, arising from their limited bioavailability (U.S. EPA 2010d).

4.5.3 Environmental Persistence

A chemical's persistence in the environment is evaluated by determining the type and rate of potential removal processes. These removal processes were generally divided into two categories: chemical and biological. Of the chemical degradation processes, an evaluation of environmental persistence includes the reaction of a chemical with water, also known as hydrolysis, because water is ubiquitous in the environment. Hydrolysis rate constants can be obtained from the literature or estimated, and the resulting half-lives can be compared directly to DfE criteria. For commercial chemicals, hydrolysis tends to be a slower environmental removal process than biodegradation. Direct and indirect photolysis also represent other potential chemical degradation processes that are considered in the alternative assessment, and they are discussed later in this section.

Biodegradation, the most prevalent biological removal processes, were divided into two types. The first is primary biodegradation, in which a chemical substance is converted to another substance through a single transformation. The second is ultimate biodegradation, in which a chemical is completely mineralized to small building-block components (e.g., CO₂ and water). DfE criteria utilize ultimate biodegradation preferentially for the persistence hazard designation, although primary removal rates were informative in assigning hazard designations particularly for materials that were transformed slowly, and to a lesser extent for those that are transformed rapidly.

If ultimate biodegradation data were not available, primary removal data were used in some cases. For primary removal processes, the potential for the formation of degradation products that are more persistent than the parent compounds must be considered in the hazard designation. When present, the persistent degradation products should be evaluated for fate and toxicity. Half-life data on the persistent degradation products, if available, were used to determine the assignment for the persistence designation. In the absence of persistent degradation products, primary biodegradation half-life data were compared directly to the DfE criteria to assign a hazard designation.

Biodegradation processes can be classified as either aerobic or anaerobic. Aerobic biodegradation is an oxidative process that occurs in the presence of oxygen. Anaerobic biodegradation is a reductive process that occurs only in the absence of oxygen. Aerobic biodegradation is typically assessed for soil and water, while anaerobic biodegradation is generally assessed in sediment. For determining the persistence hazard, the importance of both aerobic and anaerobic biodegradation as well as partitioning and transport in the environment were considered to determine what removal processes were most likely to occur.

One aspect of the assessment is to determine the potential for biodegradation of a chemical substance within a sewage treatment plant and other environments. In this assessment, the term "ready biodegradability" refers to a chemical's potential to undergo removal in guideline laboratory studies. A positive result in a test for ready biodegradability can be considered as indicative of rapid and ultimate degradation in most environments including biological sewage

treatment plants. Ready tests typically include a 10-day window, beginning when the biodegradation parameter (e.g., dissolved organic carbon, theoretical oxygen demand) reaches 10%. The 10-day window must occur within the 28-day length of the test. If the pass level of the test (typically 60%) is met in the 10-day window, the chemical received a Very Low hazard designation. Those that did not pass the 10-day window criterion but met the pass level in 28 days, received a Low hazard designation. If ready biodegradability test data were available but the chemical did not meet the pass level, the chemical was evaluated based on measured data using the DfE half-life criteria (Table 4-1). These half-life criteria were also used to assign a hazard designation for non-guideline ultimate biodegradation studies reported in the scientific literature.

In the absence of a reported half-life, experimental data were also used to approximate half-life as appropriate. For example, a chemical that undergoes <5% removal in 30 days would be expected to have a half-life >60 days and would be assigned a High persistence concern.

When experimental data on the biodegradation of a chemical substance were not available, the potential of that substance to undergo this removal process was assessed from the results of the EPISuiteTM models. These models fall into one of four classes: Rapid biodegradation models based on linear and non-linear regressions that estimate the probability that a chemical substance will degrade fast; Expert survey models that determine the rate of ultimate and primary biodegradation using semi-quantitative methods; Probability of ready biodegradability; and Probability of rapid biodegradation under anaerobic conditions. Each of these is discussed in the following paragraphs.

The first models (Biowin 5 and 6) used in the screening assessment estimated ready biodegradability (also known as Japanese Ministry of International Trade and Industry (MITI) models), and provided the probability that a material passes this standardized test. Those chemicals that were estimated to pass the ready biodegradability test received a Low persistence designation. If a chemical was not estimated to pass the MITI test, the results of the other EPISuite The biodegradation models were used.

The rapid biodegradation potential models within EPISuiteTM (Biowin 1 and 2) were useful for determining if a chemical substance was expected to biodegrade quickly in the environment. If a chemical was likely to biodegrade quickly, it was generally assigned a Low hazard designation for persistence. The results of the estimates from these models may be used in concert with the semi-quantitative output from a second set of models, which include an ultimate and primary survey models (Biowin 3 and 4) for evaluating persistence. These models provided a numeric result, ranging from 1 to 5, as an indication of the amount of time required for complete mineralization (ultimate degradation) and removal of the parent substance (primary degradation) of the test compound. The numeric result was converted to an estimated half-life for removal that can be compared directly to DfE criteria. If results from different models (other than the MITI models) led to a different hazard designation, then the ultimate biodegradation model results were used preferentially. If the transport properties indicate the potential for the material to partition to sediment, an anoxic compartment, then the results of the anaerobic probability model (Biowin 7) will also be evaluated.

Half-lives for hydrolysis from experimental studies or EPISuiteTM estimates were used in preference to biodegradation data when they suggested that hydrolysis is a more rapid removal process. Hydrolysis half-lives were compared directly to DfE criteria to assign the persistence designation. Similar to primary biodegradation, breakdown products resulting from hydrolysis were evaluated for fate and toxicity when they were expected to be more persistent than the parent compound.

Photolysis may also be an important environmental removal process. In general, environmental removal rates from photolysis do not compete with biodegradation or hydrolysis although there are exceptions such as iodides. Photolysis may be an important removal process for chemicals that were not bioavailable because of their limited water solubility. Estimation methods for photolysis rates were not available using computerized SAR tools. If experimental or suitable analog data were available, the rate of photolysis was evaluated relative to other removal processes.

When evaluating the environmental persistence designation, it should be noted that chemicals with a High or Very High designation can degrade over time, although this process may occur at a very slow rate. As a result, a Very High designation may have been assigned if persistent degradates were expected to be produced, even at a very slow rate, in the absence of experimental biodegradation data for the parent substance.

Chemicals that contain a metal were assigned a High persistence designation in the assessment, as these inorganic moieties are recalcitrant. In this instance, an 'R' footnote was added to the hazard summary table to indicate that the persistence potential was based on the presence of a recalcitrant inorganic moiety. The assessment process also included the evaluation of the potential chemical reactions of metal-containing and inorganic moieties to determine if they were potentially transformed to more or less hazardous forms.

Polymers with a MW >1,000 generally received a Very High persistence designation due to their lack of bioavailability.

4.6 Endocrine Activity

Chemicals included in DfE alternatives assessments were screened for potential endocrine activity, consistent with the DfE Alternatives Assessment Criteria. Chemicals included in DfE alternatives assessments were screened for potential endocrine activity, consistent with the DfE Alternatives Assessment Criteria. **Endocrine activity** refers to a change in endocrine homeostasis caused by a chemical or other stressor. An **endocrine disruptor** is an external agent that interferes in some way with the role of natural hormones in the body, in a manner causing adverse effects. Relevant data were summarized in the hazard assessments for each chemical, located in Section 4.8. Data on endocrine activity were available for decaBDE and some of the alternatives included in this report. For chemicals without available data on endocrine activity, this was acknowledged with a "no data located" statement. When endocrine activity data were available, the data were summarized as a narrative. A unique hazard designation of Low, Moderate or High was not provided in Table 4-2, for reasons discussed below.

The document Special Report on Environmental Endocrine Disruption: An Effects Assessment and Analysis describes EPA's activities regarding the evaluation of endocrine disruption (U.S.

EPA 1997). This report was requested by the Science Policy Council and prepared by EPA's Risk Assessment Forum. This report states that "Based on the current state of the science, the Agency does not consider endocrine disruption to be an adverse endpoint per se, but rather to be a mode or mechanism of action potentially leading to other outcomes, for example, carcinogenic, reproductive or developmental effects, routinely considered in reaching regulatory decisions" (U.S. EPA 1997). The report also states that "Evidence of endocrine disruption alone can influence priority setting for further testing and the assessment of results of this testing could lead to regulatory action if adverse effects are shown to occur" (U.S. EPA 1997).

The 1996 Food Quality Protection Act directed EPA to develop a scientifically-validated screening program to determine whether certain substances may cause hormonal effects in humans. In response, EPA established the Endocrine Disruptor Screening Program (EDSP) (U.S. EPA 2012b). The EDSP is developing requirements for the screening and testing of thousands of chemicals for their potential to affect the endocrine system. When complete, EPA will use these screening and testing approaches to set priorities and conduct further testing when warranted. The science related to measuring and demonstrating endocrine disruption is relatively new, and validated testing methods at EPA are still being developed.

The EDSP uses a two-tiered approach that includes initial screening followed by more in-depth testing when warranted (U.S. EPA 2011a). The Tier 1 screening battery is intended to identify chemicals with the potential to interact with the estrogen, androgen, or thyroid hormone systems through any of several recognized modes of action. Positive findings for Tier 1 tests screen for potential for an interaction with endocrine systems, but do not fully characterize the nature of possible effects in whole animals. Tier 2 testing is intended to confirm, characterize, and quantify the effects for chemicals that interact with estrogen, androgen, and thyroid hormone systems. These test methods must undergo a four-stage validation process (protocol development, optimization/prevalidation, validation, and peer-review) prior to regulatory acceptance and implementation. This validation is ongoing for Tier 1 and Tier 2 methods ¹². Once validated test methods have been established for screening and testing of potential endocrine disruptors, guidance must be developed for interpretation of these test results using an overall weight-of-evidence characterization.

To assess the data on endocrine activity, DfE applies the weight of evidence approach developed by the EDSP (U.S. EPA 2011c). This process integrates and evaluates data, and always relies on professional judgment (U.S. EPA 2011c). To evaluate endocrine activity with this weight of evidence approach, DfE examined multiple lines of evidence (when available) and considered the nature of the effects within and across studies, including number, type, and severity/magnitude of effects, conditions under which effects occurred (e.g., dose, route, duration), consistency, pattern, range, and interrelationships of effects observed within and among studies, species, strains, and sexes, strengths and limitations of the *in vitro* and *in vivo* information, and biological plausibility of the potential for an interaction with the endocrine, androgen, or thyroid hormonal pathways.

Most test data for chemicals in this report consist of *in vitro* assays, but results of *in vitro* assays

4-27

¹² Information on the status of assay development and validation efforts for each assay in EPA's EDSP can be found at: http://www.epa.gov/oscpmont/oscpendo/pubs/assayvalidation/status.htm

alone were not generally expected to provide a sufficient basis to support a hazard designation for endocrine disruption. EPA expects that *in vivo* evidence would typically be given greater overall influence in the weight of evidence evaluation than *in vitro* findings because of the inherent limitations of such assays. Although *in vitro* assays can provide insight into the mode of action, they have limited ability to account for normal metabolic activation and clearance of the compound, as well as normal intact physiological conditions (e.g., the ability of an animal to compensate for endocrine alterations).

As described in the DfE Alternatives Assessment Criteria, endocrine activity was summarized in a narrative, rather than by High, Moderate or Low hazard designation. The endocrine activity summaries can be found in the hazard profiles. This is an appropriate approach because there is no consensus on what constitutes high, moderate or low concern for this endpoint. The summary of endocrine activity largely relies on representative studies and expert review summaries.



4.7 Hazard Summary Table

Table 4-4 Screening Level Hazard Summary for DecaBDE and Brominated Flame Retardant Alternatives

This table only contains information regarding the inherent hazards of flame retardant chemicals. Evaluation of risk considers both the hazard and exposure associated with substance including combustion and degradation byproducts. The caveats listed in the legend and footnote sections must be taken into account when interpreting the hazard information in the table.

VL = Very Low hazard L = Low hazard M = Moderate hazard H = High hazard VH = Very High hazard — Endpoints in colored text (VL, L, M, H, and VH) were assigned based on empirical data. Endpoints in black italics (VL, L, M, H, and VH) were assigned using values from predictive models and/or professional judgment.

§ Based on analogy to experimental data for a structurally similar compound.

			Human Health Effects										iatic icity	Environ Fa		
Chemical (for relevant trade names see the synonym section of the individual profiles in Section 4.8)	CASRN	Acute Toxicity	Carcinogenicity	Genotoxicity	Reproductive	Developmental	Neurological	Repeated Dose	Skin Sensitization	Respiratory Sensitization	Eye Irritation	Dermal Irritation	Acute	Chronic	Persistence	Bioaccumulation
DecaBDE and Brominated Flame Retardant Alternation	atives (BFRs)	D	DDE	1.0.	4 DEI	D. A.14	4•									
Bis(hexachlorocyclopentadieno) Cyclooctane	13560-89-9	Deca	BDE ai	na Disci M [§]	VL	R Altern	atives	M	т		VL	7	7	7	VH	H
Bis(nexaemorocyclopentadieno) Cyclooctane	13300-89-9	L	171	IVI	VL	VL 🧳	L	IVI	L		VL.	L	L	L	۷П	П
Decabromodiphenyl Ethane	84852-53-9	L	M^{\S}	L	L	VL	H^{\S}	L	L		VL	VL	L	\boldsymbol{L}	VH	H
Decabromodiphenyl Ether	1163-19-5	L	M	L	L	Н	H	M	L		L	L	L	L	VH	Н
Ethylene Bis-tetrabromophthalimide	32588-76-4	L	M [§]	L	L	L	M [§]	L	L		VL	VL	L	L	VH	Н
Tetrabromobisphenol A Bis (2,3-dibromopropyl) Ether	21850-44-2	L	М	M	М	М	L	М	M		L	L	L	L	VH	Н
Tris(tribromoneopentyl) Phosphate	19186-97-1	L	M	M	L	Н	Н	M	Н		L	L	L	L	H	М
Tris(tribromophenoxy) Triazine	25713-60-4	L	L	L	L	L	L	L	L		L	VL	L	L	VH	Н

Table 4-4 Continued

VL = Very Low hazard L = Low hazard M = Moderate hazard H = High hazard VH = Very High hazard — Endpoints in colored text (VL, L, M, H, and VH) were assigned based on empirical data. Endpoints in black italics (VL, L, M, H, and VH) were assigned using values from predictive models and/or professional judgment.

d This hazard designation is driven by potential for lung overloading as a result of dust forming operations.

♦ Different formulations of the commercial product are available. One of these many formulations has an average MW of ~1,600 and contains significant amounts of lower MW components. These lower MW components are primarily unchanged starting materials that have hazard potentials different than the polymeric flame retardant, as follows: VERY HIGH-Estimated potential for bioaccumulation; HIGH-Experimental concern for acute aquatic toxicity; HIGH-Estimated potential for chronic aquatic toxicity; MODERATE-Experimental concern for developmental; and MODERATE-Estimated potential for carcinogencity, genotoxicity, repeated dose, reproductive, and skin and respiratory sensitization toxicity

¤ This alternative may contain impurities. These impurities have hazard designations that differ from the flame retardant alternative, Confidential Brominated Polymer, as follows, based on experimental data: HIGH for human health, HIGH for aquatic toxicity, VERY HIGH for bioaccumulation, and VERY HIGH for persistence

T This chemical is subject to testing in an EPA consent order.

7 Time chemical is subject to testing in an EFTT consent			Human Health Effects								Aquatic Toxicity		Environment Fate			
Chemical (for relevant trade names see the synonym section of the individual profiles in Section 4.8)	CASRN	Acute Toxicity	Carcinogenicity	Genotoxicity	Reproductive	Developmental	Neurological	Repeated Dose	Skin Sensitization	Respiratory Sensitization	Eye Irritation	Dermal Irritation	Acute	Chronic	Persistence	Bioaccumulation
Brominated Flame Retardants (BFRs) Continued																
				Polyme	ric BFR	Rs										
Brominated Epoxy Resin End-Capped with Tribromophenol	135229-48-0	L	L	L	L	L	L	M ^d	L		L	VL	L	L	VH	L
Brominated Polyacrylate	59447-57-3	L	L	L	L	L	L	M^{d}	L		L	L	L	L	VH	L
Brominated Polystyrene	88497-56-7	L	L	L	L	L	L	M ^d	L		L	L	L	L	VH	L
Confidential Brominated Epoxy Polymer #1	Confidential	L	L	L	L	L	L	M^{d}	L		L	L	L	L	VH	L
Confidential Brominated Epoxy Polymer #2	Confidential	L	L lack	$L \phi$	L lack	$L \phi$	L	<i>M</i> ♦ ^d	$L \phi$	*	L	\boldsymbol{L}	L lack	$L \blacklozenge$	VH	L lack
Confidential Brominated Epoxy Polymer Mixture #1	Confidential	L	$L \blacklozenge$	$L \phi$	$L \blacklozenge$	$L \blacklozenge$	L	<i>M</i> ♦ ^d	$L \phi$	•	L	\boldsymbol{L}	$L \blacklozenge$	$L \phi$	VH	$L \blacklozenge$
Confidential Brominated Epoxy Polymer Mixture #2	Confidential	L	$L \blacklozenge$	$L \phi$	$L \phi$	$L \blacklozenge$	L	<i>M</i> ♦ ^d	$L \phi$	•	L	L	$L \blacklozenge$	$L \blacklozenge$	VH	$L \blacklozenge$
Confidential Brominated Polymer	Confidential	L	Γ¤	L	Γ¤	Γ¤	Γ¤	Γ¤	L	L	L	VL	L	M^T ¤	VH T	M^T ¤
TBBPA Glycidyl Ether, TBBPA Polymer	68928-70-1	L	$L \phi$	$L \phi$	$L \phi$	$L \phi$	L	<i>M</i> ♦ ^d	$L \phi$	•	L	L	$L \blacklozenge$	$L \phi$	VH	$L \phi$

Table 4-5 Screening Level Hazard Summary for Organic Phosphorus Nitrogen Flame Retardant Alternatives

This table only contains information regarding the inherent hazards of flame retardant chemicals. Evaluation of risk considers both the hazard and exposure associated with substance including combustion and degradation byproducts. The caveats listed in the legend and footnote sections must be taken into account when interpreting the hazard information in the table.

VL = Very Low hazard L = Low hazard M = Moderate hazard H = High hazard VH = Very High hazard — Endpoints in colored text (VL, L, M, H, and VH) were assigned based on empirical data. Endpoints in black italics (VL, L, M, H, and VH) were assigned using values from predictive models and/or professional judgment.

Phosphonate Oligomer, with a MW range of 1,000 to 5,000, may contain significant amounts of an impurity, depending on the final product preparation. This impurity has hazard designations that differ from the polymeric flame retardant, as follows: MODERATE-Experimental concern for repeated dose, skin sensitization and eye irritation; and HIGH-Experimental concern for reproductive, developmental, acute aquatic toxicity.

			Human Health Effects									iatic icity	Environ Fa			
Chemical (for relevant trade names see the synonym section of the individual profiles in Section 4.8)	CASRN	Acute Toxicity	Carcinogenicity	Genotoxicity	Reproductive	Developmental	Neurological	Repeated Dose	Skin Sensitization	Respiratory Sensitization	Eye Irritation	Dermal Irritation	Acute	Chronic	Persistence	Bioaccumulation
Organic Phosphorus or Nitrogen Flame Retardants																
1		Discret	l.	, NFR a			rnatives	1		l e						
Substituted Amine Phosphate Mixture ¹	Confidential	H	M	M	M	M	L	M	M	<i>M</i> [§]	<i>M</i> §	VH	M	L	H	L
Triphenyl Phosphate	115-86-6	L	M	L	L) L	L	M	L		L	VL	VH	VH	L	M
		Poly	ymeric	PFR an	d NFR	Alterna	tives									
Bisphenol A bis-(diphenyl phosphate), BAPP	181028-79-5	L	L	L	L	L^{\S}	L	L	L		L	L	L	L	Н	H^{\diamond}
Melamine Cyanurate ¹	37640-57-6	L	M	M	M [§]	M [§]	L	Н	L		L	L	L	L	VH	L
Melamine Polyphosphate ¹	15541-60-3	L	M	M	L^{\S}	L	L^{\S}	M	L		L	VL	L	L	Н	L
N-alkoxy Hindered Amine Reaction Products	191680-81-6	L	M	L	Н	Н	L	Н	L		L	VL	Н	Н	Н	H^{\ddagger}
Phosphonate Oligomer	68664-06-2	L	M	L^{\S}	$L^{^{\Psi}}$	$L^{^{\Psi}}$	<i>M</i> [‡]	$L^{\S Y}$	$oldsymbol{L}^{\S Y}$		<i>M</i> ^{¥‡}	M^{\ddagger}	$\mathbf{L}^{\mathtt{Y}}$	H^{\ddagger}	VH	H^{\ddagger}
Polyphosphonate	68664-06-2	L	L	L	L	L	L	M^d	L		L	L	L	L	VH	L
Poly[phosphonate-co-carbonate]	77226-90-5	L	L	L	L	L	L	<i>M</i> ^d	L		L	L	L	L	VH	L
Resorcinol bis-diphenylphosphate	125997-21-9	L	M [§]	L	L	VL naludina	M [§]	M	L	aid on h	L	VL	VH	H^{\ddagger}	M	H^{\ddagger}

¹Hazard designations are based upon the component of the salt with the highest hazard designation, including the corresponding free acid or base.

^d This hazard designation is driven by potential for lung overloading as a result of dust forming operations. [§] Based on analogy to experimental data for a structurally similar compound.

[‡] The highest hazard designation of any of the oligomers with MW <1,000. [♦] The highest hazard designation of a representative component of the oligomeric mixture with MWs <1,000. [‡] Phosphonate Oligomer, with a MW range of 1,000 to 5,000, may contain significant amounts of an impurity, depending on the final product preparation. This impurity has hazard

Table 4-6 Screening Level Hazard Summary for Inorganic Flame Retardant Alternatives

This table only contains information regarding the inherent hazards of flame retardant chemicals. Evaluation of risk considers both the hazard and exposure associated with substance including combustion and degradation byproducts. The caveats listed in the legend and footnote sections must be taken into account when interpreting the hazard information in the table.

VL = Very Low hazard L = Low hazard M = Moderate hazard H = High hazard VH = Very High hazard — Endpoints in colored text (VL, L, M, H, and VH) were assigned using values from predictive models and/or professional judgment.

^d This hazard designation is driven by potential for lung overloading as a result of dust forming operations.

* Ongoing studies may result in a change in this endpoint

			Human Health Effects								Aquatic Toxicity		Enviror Fa	nmental ite		
Chemical (for relevant trade names see the synonym section of the individual profiles in Section 4.8)	CASRN	Acute Toxicity	Carcinogenicity	Genotoxicity	Reproductive	Developmental	Neurological	Repeated Dose	Skin Sensitization	Respiratory Sensitization	Eye Irritation	Dermal Irritation	Acute	Chronic	Persistence	Bioaccumulation
Inorganic Flame Retardant Alternatives							_									
Aluminum Diethylphosphinate	225789-38-8	L	L	L	L	M	M	L	L		L	VL	M	M	H^{R}	L
Aluminum Hydroxide	21645-51-2	L	L	L	L	L	M	L	L		VL	VL	M	M	H^{R}	
Ammonium Polyphosphate	68333-79-9	L	L	L	L	L	L	M^{d}	L		VL	L	L	L	VH	L
Antimony Trioxide ¹	1309-64-4	L	L*	L	L	L	L	<u>M</u> *	L		L	M	M	M	H^R	L
Magnesium Hydroxide	1309-42-8	L	L	L	L	L	L	L	L		M	M	L	L	H^{R}	L
Red Phosphorus	7723-14-0	VH	L	M	L	L	L	L	L		M	Н	L	L	Н	L
Zinc Borate	1332-07-6	L	L	Н	M	M	Н	L	L		L	L	Н	Н	HR	L

¹ This compound is included in the ongoing EPA Work Plan evaluation for Antimony and Compounds

Recalcitrant: Substance is comprised of metallic species that will not degrade, but may change oxidation state or undergo complexation processes under environmental conditions.

4.8 Hazard Evaluations

Aluminum Diethylphosphinate

Screening Level Hazard Summary

This table only contains information regarding the inherent hazards of flame retardant chemicals. Evaluation of risk considers both the hazard and exposure associated with substance including combustion and degradation byproducts. The caveats listed in the legend and footnote sections must be taken into account when interpreting the hazard information in the table below.

VL = Very Low hazard L = Low hazard M = Moderate hazard H = High hazard VH = Very High hazard — Endpoints in colored text (VL, L, M, H, and VH) were assigned based on empirical data. Endpoints in black italics (VL, L, M, H, and VH) were assigned using values from estimation software and professional judgment.

Recalcitrant: Substance is comprised of metallic species that will not degrade, but may change oxidation state or undergo complexation processes under environmental conditions

		Human Health Effects								Aqu Toxi			nmental ate			
Chemical	CASRN	Acute Toxicity	Carcinogenicity	Genotoxicity	Reproductive	Developmental	Neurological	Repeated Dose	Skin Sensitization	Respiratory Sensitization	Eye Irritation	Dermal Irritation	Acute	Chronic	Persistence	Bioaccumulation
Aluminum Diethylphosphinate	225789-38-8	L	L	L	L	M	M	L	L		L	VL	M	M	$\boldsymbol{H}^{\mathrm{R}}$	L

Aluminum Diethylphosphinate

O = P - O

OPO AIS

CASRN: 225789-38-8

MW: 390.27

MF: $3 C_4 H_{11} PO_2 \cdot A1$

Physical Forms: Neat: Solid

Use: Flame retardant

SMILES: CCP(=O)(CC)O[Al](OP(=O)(CC)CC)OP(=O)(CC)CC

Synonyms: Exolit OP 930, Aluminium diethylphosphinate, Aluminium tris(diethylphosphinate)

Chemical Considerations: This alternative is an inorganic compound and in the absence of experimental data professional judgment using chemical class and structural considerations were used to complete this hazard profile.

Analog Structure: Not applicable

Polymeric: No

Oligomers: Not applicable

Metabolites, Degradates and Transformation Products: None

Analog: Confidential aluminum metal salts

Endpoint(s) using analog values: Absorption, distribution, metabolism &

excretion, carcinogenicity, reproductive and developmental effects,

immunotoxicity, neurotoxicity

Structural Alerts: Not applicable

Risk Phrases: Not classified by Annex VI Regulation (EC) No 1272/2008 (ESIS, 2011).

Hazard and Risk Assessments: DfE Alternatives Assessment for Flame Retardants in Printed Circuit Boards, Review Draft, November 8, 2008.

U.S. EPA TSCA Regulatory Status: This chemical is not listed on the non-confidential Toxic Substances Control Act (TSCA) Inventory.

	Aluminum Diethylphosphinate CASRN 225789-38-8									
PROPERTY/ENDPOINT	DATA	REFERENCE	DATA QUALITY							
	PHYSICAL/CHEMICAL P	PROPERTIES								
Melting Point (°C)	Decomposes at 315 (Measured)	Submitted confidential study	Adequate.							
	Decomposes at 300 (Measured)	Submitted confidential study								
	Decomposes at 330 (Measured)	De Boysère and Dietz, 2005	Sufficient details were not available to assess the quality of this study.							
	Decomposes at >300 (Measured)	Clariant, 2007	Sufficient details were not available to assess the quality of this study.							
	>400 (Measured)	NICNAS, 2005	Sufficient details were not available to assess the quality of this study.							
Boiling Point (°C)	Expected to decompose before boiling (Estimated)	Professional judgment	Based on available data for melting point.							
Vapor Pressure (mm Hg)	<10 ⁻⁸ (Estimated)	Professional judgment; EPA, 2011	Cutoff value for compounds that are anticipated to be nonvolatile, according to SF assessment guidance.							
Water Solubility (mg/L)	2.5×10 ³ (Measured)	Submitted confidential study	Sufficient details were not available to assess the quality of this study. Aluminum diethylphosphinate has low wettability and very slow dissolution. This gives a kinetically controlled solubility of <1 mg/L by guideline 92/69/EEC A.6. If aluminum diethylphosphinate is formed by precipitation of a soluble salt, the remaining equilibrium solubility of 2.5×10 ³ mg/L is found. This can be assumed to be the true limit of solubility under ideal conditions.							

Aluminum Diethylphosphinate CASRN 225789-38-8										
PROPERTY/ENDPOINT	DATA	REFERENCE	DATA QUALITY							
	<1 (Measured) According to guideline 92/69/EEC A.6	NICNAS, 2005; Submitted confidential study	Guideline study; aluminum diethylphosphinate has low wettability and very slow dissolution. If aluminum diethylphosphinate is formed by precipitation of a soluble salt, the remaining equilibrium solubility of 2.5×10^3 mg/L is found, which can be assumed to be the true limit of solubility under ideal conditions.							
$\mathbf{Log}\;\mathbf{K}_{\mathrm{ow}}$	-0.44 (Estimated)	Stuer-Lauridsen et al., 2007; Beard and Marzi, 2005	Reported in a secondary source; it is unclear whether this value reflects the chemical's low water solubility or its lipophobicity.							
Flammability (Flash Point)	Not readily combustible according to guideline 96/69/EEC, test A.10. (Measured)	Submitted confidential study	Guideline study.							
	No self-ignition below 402°C (Measured)	Submitted confidential study	Adequate.							
Explosivity	Not expected to form explosive mixtures with air (Estimated)	Professional judgment	No data located; based on its use as a flame retardant.							
Pyrolysis	Major products are diethylphosphinic acid, ethylphosphonic acid, phosphoric acid, and their respective salts (Measured)	Beard and Marzi, 2005	Study details and test conditions were not available.							
рН	4.0 (Measured)	Beard and Marzi, 2005	Value was reported in conference presentation authored by Clariant Corp. and UMSICHT. Value suggests the potential for dissolution.							

		Aluminum Diethylphosphinate CAS	SRN 225789-38-8	
PROPER	TY/ENDPOINT	DATA	REFERENCE	DATA QUALITY
pK _a		Dissociated within 24 hours at pH 4.5 during MITI test (Measured)	NICNAS, 2005	Available data suggest that this compound is likely to dissociate under environmental conditions. However, it has potential for dissociation as a function of pH that will have a significant influence on its environmental fate. Available data are not adequate to assess its dissociation under typical environmental conditions.
		HUMAN HEALTH EFF		
Toxicokinetics		Based on estimates of physical and chen diethylphosphinate is determined to not inhalation of dust and oral exposure.		
Dermal Absorption				No data located.
Absorption, Distribution, Metabolism & Excretion	Oral, Dermal or Inhaled	Absorption as neat solid negligible through skin. Absorption good through lungs. Absorption good through gastrointestinal tract. (Estimated)	Professional judgment	Estimates based on physical/chemical properties and confidential analogs.
Acute Mammalian	Toxicity	LOW: Experimental studies indicate the	at oral and dermal routes to rats	do not produce substantial
		mortality at levels up to 2,000 mg/kg. Tl	·	
Acute Lethality	Oral	Rat oral LD ₅₀ >2,000 mg/kg	NICNAS, 2005	Reported in a secondary source. Test substance was Exolit OP 930.
	Dermal	Rat dermal LD ₅₀ >2,000 mg/kg	NICNAS, 2005	Reported in a secondary source. Test substance was Exolit OP 930.
	Inhalation			No data located.
Carcinogenicity		LOW: Aluminum diethylphosphinate is comparison to analogous metal salts and		r carcinogenicity based on
	OncoLogic Results			No data located.
	Carcinogenicity (Rat and Mouse)	Not expected to be carcinogenic (Estimated)	Professional judgment	Estimated based on analogy to confidential metal salts.

Aluminum Diethylphosphinate CASRN 225789-38-8									
PROPEI	RTY/ENDPOINT	DATA	REFERENCE	DATA QUALITY					
	Combined Chronic Toxicity/ Carcinogenicity			No data located.					
Genotoxicity		LOW: Experimental studies indicate the bacteria or chromosomal aberrations in		does not cause gene mutations in					
	Gene Mutation in vitro	Negative, Ames Assay	NICNAS, 2005	Reported in a secondary source.					
	Gene Mutation in vivo			No data located.					
	Chromosomal Aberrations in vitro	Negative, chromosomal aberrations in CHL cells	NICNAS, 2005	Reported in a secondary source.					
	Chromosomal Aberrations in vivo			No data located.					
	DNA Damage and Repair			No data located.					
	Other (Mitotic Gene Conversion)			No data located.					
Reproductive Effe	ects	LOW: Aluminum diethylphosphinate is from the presence of a bioavailable meta analogous metal salts.							
	Reproduction/ Developmental Toxicity Screen	Expected to have low hazard potential for reproductive effects (Estimated)	Professional judgment	Estimated based on analogy to confidential metal salts.					
	Combined Repeated Dose with Reproduction/ Developmental Toxicity Screen			No data located.					
	Reproduction and Fertility Effects			No data located.					

	Aluminum Diethylphosphinate CASRN 225789-38-8										
PROPER	TY/ENDPOINT	DATA	REFERENCE	DATA QUALITY							
Developmental Eff	ects	MODERATE: Aluminum diethylphosphinate is estimated to be of moderate hazard for developmental effects resulting from the presence of a bioavailable metal species, by professional judgment based on a comparison to analogous metal salts.									
	Reproduction/ Developmental Toxicity Screen	Expected to have a moderate hazard potential for developmental effects resulting from the presence of bioavailable metal species. (Estimated)	Professional judgment	Estimated based on analogy to confidential metal salts.							
	Combined Repeated Dose with Reproduction/ Developmental Toxicity Screen			No data located.							
	Prenatal Development			No data located.							
	Postnatal Development			No data located.							
Neurotoxicity		MODERATE: Aluminum diethylphospi to the presence of a bioavailable metal s professional judgment.									
	Neurotoxicity Screening Battery (Adult)	Expected to have a moderate hazard potential for neurotoxic effects resulting from the presence of bioavailable metal species. (Estimated)	Professional judgment	Estimated based on analogy to confidential metal salts.							
		Rat NOAEL >1,000 mg/kg	Beard and Marzi, 2005	Study details and test conditions were not available.							
Repeated Dose Effe	ects	LOW: Experimental studies indicate the 1,000 mg/kg/day.	•	no adverse effects at levels up to							
		28- day NOAEL >1,000 mg/kg/day, rats	NICNAS, 2005	Reported in a secondary source. Test substance was Exolit OP 930.							
Skin Sensitization		LOW: Negative for skin sensitization in									
	Skin Sensitization	Non-sensitizing, guinea pigs	NICNAS, 2005	Reported in a secondary source.							
Respiratory Sensit		No data located.									
	Respiratory Irritation			No data located.							

	Aluminum Diethylphosphinate CASRN 225789-38-8										
PROPER	TY/ENDPOINT	DATA	REFERENCE	DATA QUALITY							
Eye Irritation		LOW: Aluminum diethyphosphinate is	slightly- to non-irritating in rabb	it eyes.							
	Eye Irritation	Slightly irritating, rabbits	NICNAS, 2005	Reported in a secondary source.							
		Not irritating, rabbits (Confidential)	Submitted confidential study	Study reported in a submitted confidential study.							
Dermal Irritation		VERY LOW: Aluminum diethylphosph	inate is not irritating to rabbit sl	xin.							
	Dermal Irritation	Non-irritating, rabbit	NICNAS, 2005	Reported in a secondary source.							
Endocrine Activity	,	No data located.									
				No data located							
Immunotoxicity		Aluminum diethylphosphinate is estima									
		presence of a bioavailable metal species, judgment.	, based on comparison to analogo	ous metal salts and professional							
	Immune System Effects	Expected to have a moderate hazard potential for immunotoxicity effects resulting from the presence of bioavailable metal species. (Estimated)	Professional judgment	Estimated based on analogy to confidential metal salts.							
		ECOTOXICITY									
ECOSAR Class		Not applicable									
Acute Toxicity		MODERATE: The measured green alga									
T1 1 7 G		toxicity values have not been determined									
Fish LC ₅₀		Zebra fish 96-hour LC ₅₀ >11 mg/L (Experimental)	NICNAS, 2005	Reported in a secondary source.							
		Zebra fish 96-hour LC ₅₀ >9.2 mg/L (Experimental, Confidential)	Submitted confidential study	Study reported in a submitted confidential study.							
Daphnid LC ₅₀		Daphnia magna 48-hour LC ₅₀ >33.7 mg/L (Experimental)	NICNAS, 2005	Reported in a secondary source.							
		Daphnia magna 48-hour LC ₅₀ >33 mg/L (Experimental, Confidential)	Submitted confidential study	Study reported in a submitted confidential study.							
Green Algae EC ₅₀		Scenedesmus subspicatus 72-hour E _b C ₅₀ of 60 mg/L (Experimental); Scenedesmus subspicatus 72-hour E _r C ₅₀ of 76 mg/L (Experimental)	NICNAS, 2005	Reported in a secondary source.							

	Aluminum Diethylphosphinate CAS	SRN 225789-38-8	
PROPERTY/ENDPOINT	DATA	REFERENCE	DATA QUALITY
	72-hour $EC_{50} = 50$ mg/L (Experimental, Confidential)	Submitted confidential study	Study reported in a submitted confidential study.
Chronic Aquatic Toxicity	MODERATE: Experimental values for toxicity values for fish and <i>Daphnia</i> are		and 10 mg/L, while measured
Fish ChV	48 mg/L (Estimated, Confidential)	Submitted confidential study	Study reported in a submitted confidential study.
Daphnid ChV	Daphnia magna 21-day EC ₅₀ = 22.3 mg/L for immobility (Experimental) Daphnia magna 21-day EC ₅₀ = 46.2 mg/L for reproduction (Experimental) Daphnia magna 21-day LOEC = 32 mg/L for immobility and reproduction (Experimental) Daphnia magna 21-day NOEC = 10 mg/L for immobility and reproduction (Experimental)	NICNAS, 2005	Reported in a secondary source.
Green Algae ChV	1.8 mg/L (Experimental, Confidential)	Submitted confidential study	Study reported in a submitted confidential study.

Aluminum Diethylphosphinate CASRN 225789-38-8						
PROPERTY/ENDPOINT	DATA	DATA QUALITY				
ENVIRONMENTAL FATE						
Transport	Although the behavior of metal salts under environmental conditions is dependent on the characteristics of the local environment (predominately pH), transport of both the metal species and the organic anion is anticipated to be dominated by leaching through soil, runoff to aqueous environments, adsorption and/or precipitation of the metal ion onto soil or sediment, and wet and dry deposition dust particulates in air to land or surface water. Volatilization of this ionic compound from either wet or dry surfaces is not expected to be an important fate process. Nevertheless, the environmental fate of this organic salt will be dependent on its pH-dependent dissociation, and adequate data are not available.					
Henry's Law Constant (atm-m³/mole)	<10 ⁻⁸ (Estimated)	3 8	Cutoff value for nonvolatile compounds.			
$\begin{tabular}{ll} Sediment/Soil \\ Adsorption/Desorption \\ Coefficient-K_{oc} \end{tabular}$			No data located.			
Level III Fugacity Model			This substance is not amenable to the model.			

Aluminum Diethylphosphinate CASRN 225789-38-8								
PROPERT	Y/ENDPOINT	DATA	REFERENCE	DATA QUALITY				
Persistence		VERY HIGH: For the organic counter-ion, estimates indicate that the half-life for ultimate aerobic biodegradation in water is less than 60 days, which converts to moderate potential for persistence. However, the metal ion is recalcitrant to biodegradation or other typical environmental removal processes.						
Water	Aerobic Biodegradation	Organic counter-ion: Days-weeks (primary survey model) Weeks (ultimate survey model)	Days-weeks (primary survey model)					
		Metal ion: Recalcitrant (Estimated)	Professional judgment	Metal ions will not degrade in the environment.				
		Not inherently biodegradable (Measured)	Stuer-Lauridsen et al., 2007	Sufficient details were not available to assess the quality of this study.				
		Not readily biodegradable (Measured)	NICNAS, 2005	Reported in a secondary source.				
Volatilization Half-life for Model River		Not readily biodegradable (Measured)	Stuer-Lauridsen et al., 2007	Sufficient details were not available to assess the quality of this study.				
		Not a significant fate process (Estimated)	Professional judgment	Based on the magnitude of the estimated Henry's Law Constant.				
	Volatilization Half-life for Model Lake	Not a significant fate process (Estimated)	Professional judgment	Based on the magnitude of the estimated Henry's Law Constant.				
Soil	Aerobic Biodegradation	Respiration inhibition of activated sludge microorganisms $LC_{50} = 1968$ mg/L, NOEC = 483 mg/L. (Measured)	NICNAS, 2005; Submitted confidential study	Reported in a secondary source.				
	Anaerobic Biodegradation	No degradation (Measured)	Stuer-Lauridsen et al., 2007	Sufficient details were not available to assess the quality of this study.				
	Soil Biodegradation w/ Product Identification			No data located.				
	Sediment/Water Biodegradation			No data located.				
Air	Atmospheric Half-life	Not a significant fate process (Estimated)	Professional judgment	This chemical is expected to exist entirely in particulate form in air.				

Aluminum Diethylphosphinate CASRN 225789-38-8										
PROPERT	Y/ENDPOINT	DATA	REFERENCE	DATA QUALITY						
Reactivity	Photolysis	Not a significant fate process (Estimated)	Boethling and Mackay, 2000; Professional judgment	The substance does not contain functional groups that would be expected to absorb light at environmentally significant wavelengths.						
	Hydrolysis	Metal salts form a variety of hydroxylation products as a function of pH. Hydrolysis of the organic counter-ion is not expected to be a significant fate process (Estimated)	Metal salts form a variety of hydroxylation roducts as a function of pH. Hydrolysis f the organic counter-ion is not expected Boethling and Mackay, 2000; The organic counter ion doe contain functional groups the be expected to hydrolyze real part of the organic counter-ion is not expected.							
Environmental Half-l	life	Organic counter-ion: <60 days Metal ion: Recalcitrant (Estimated)	EPI; Professional judgment	Based on estimated biodegradation half-lives for the organic counter-ion and metal ions will not degrade in the environment.						
Bioaccumulation		LOW: Aluminum diethylphosphinate is not expected to have potential for bioaccumulation.								
	Fish BCF	<100 (Estimated)	Professional judgment	Available data suggests this chemical will dissociate under environmental conditions.						
	BAF		No data located.							
	Metabolism in fish		No data located.							
ENVIRONMENTAL MONITORING AND BIOMONITORING										
Environmental Monit	Environmental Monitoring No data located.									
Ecological Biomonito	ring	No data located.								
Human Biomonitorin	Example 2 This chemical was not included in the NHANES biomonitoring report (CDC, 2011).									

Beard, A; Marzi, T. New phosphorus based flame retardants for E&E applications: A case study on their environmental profile in view of European legislation on chemicals and end-of-life (REACH), WEEE, RoHS). In *Addcon 2005*, September 20-21, 2005, Hamburg, Germany. **2005**. http://www.flameretardants-online.com/images/userdata/pdf/175_EN.pdf

Boethling, R.S.; Mackay, D. *Handbook of property estimation methods for chemicals: Environmental and health sciences;* Lewis Publishers: Boca Raton, FL, **2000.**

Clariant. Exolit OP 930 Product Data Sheet; 2007.

De Boysère, J.; Dietz, M. Halogen-free flame retardants for electronic applications. *OnBoard Technology*. [Online] **2005**, 20. http://www.onboard-technology.com/pdf febbraio2005/020505.pdf

CDC (Centers for Disease Control and Prevention). Fourth national report on human exposure to environmental chemicals, updated tables. Department of Health and Human Services. **2011.** http://www.cdc.gov/exposurereport/pdf/Updated_Tables.pdf (accessed on May 10, 2011).

[SF Assessment Guidance] EPA (Environmental Protection Agency). Sustainable Futures Summary Assessment. *Assessment of Discrete Organic Chemicals*. U.S. Environmental Protection Agency; Washington D.C. **2011**. http://www.epa.gov/oppt/sf/pubs/iad_discretes_092011.pdf

EPI (*EPIWIN/EPISUITE*) *Estimation Programs Interface for Windows*, Version 3.20. U.S. Environmental Protection Agency: Washington, DC. http://www.epa.gov/opptintr/exposure/.

ESIS (European chemical Substances Information System) Classification, Labeling and Packaging of Dangerous Substances Annex VI to Regulation (EC) No 1272/2008 [Online] http://esis.jrc.ec.europa.eu/ (accessed on May 10, 2011).

NICNAS (National Industrial Chemicals Notification and Assessment Scheme). Full public report on chemical in Exolit OP 1312. [Online] **2005.**

http://www.nicnas.gov.au/publications/car/new/std/stdfullr/std1000fr/std1168fr.pdf

Stuer-Lauridsen, F.; Karl-Heinz, C.; Andersen, T. T. *Health and Environmental Assessment of Alternatives to Deca-BDE in Electrical and Electronic Equipment*; Environmental Project No. 1142; [Online] Danish Ministry for the Environment, Danish Environmental Protection Agency. **2007.** http://www2.mst.dk/Udgiv/publications/2007/978-87-7052-351-6/pdf/978-87-7052-352-3.pdf



Aluminum Hydroxide

Screening Level Hazard Summary

This table only contains information regarding the inherent hazards of flame retardant chemicals. Evaluation of risk considers both the hazard and exposure associated with substance including combustion and degradation byproducts. The caveats listed in the legend and footnote sections must be taken into account when interpreting the hazard information in the table below.

VL = Very Low hazard L = Low hazard M = Moderate hazard H = High hazard VH = Very High hazard — Endpoints in colored text (VL, L, M, H, and VH) were assigned based on empirical data. Endpoints in black italics (VL, L, M, H, and VH) were assigned using values from estimation software and professional judgment.

Recalcitrant: Substance is comprised of metallic species that will not degrade, but may change oxidation state or undergo complexation processes under environmental conditions

		Human Health Effects				Aquatic Toxicity		Environmental Fate								
Chemical	CASRN	Acute Toxicity	Carcinogenicity	Genotoxicity	Reproductive	Developmental	Neurological	Repeated Dose	Skin Sensitization	Respiratory Sensitization	Eye Irritation	Dermal Irritation	Acute	Chronic	Persistence	Bioaccumulation
										•	_					
Aluminum Hydroxide	21645-51-2	L	L	L	L	L	M	L	L		VL	VL	M	M	H^R	L

Aluminum Hydroxide

	HO	CASRN: 21645-51-2
		MW: 78.01
	AI—OH	MF: AlH ₃ O ₃
	но	Physical Forms: Neat: Solid
		Use: Flame retardant
CMILES, OLAHOO		

SMILES: O[Al](O)O

Synonyms: Aluminum hydroxide (Al(OH)₃) (TSCA Inventory); Aluminum trioxide, Gibbsite, Bayersite, Nordstrandite, Aluminum trihydrate

Chemical Considerations: This alternative is an inorganic compound and in the absence of experimental data professional judgment using chemical class and structural considerations were used to complete this hazard profile.

Polymeric: No

Oligomers: Not applicable

Metabolites, Degradates and Transformation Products: None

Analog: unspecified analogous aluminum compounds were discussed in the structural based professional judgment rationale.

Endpoint(s) using analog values: carcinogenicity, reproductive effects,

immunotoxicity

Structural Alerts: Aluminum compounds (U.S. EPA, 2010).

Risk Phrases: Not classified by Annex I Directive 67/548/EEC & IUCLID (Pakalin, 2007).

Hazard and Risk Assessments: Risk assessment completed for aluminum hydroxide by the National Research Council Subcommittee on Flame-Retardant Chemicals (NRC, 2000). Hazard assessment completed for DfE Alternatives Assessment for Flame Retardants in Printed Circuit Boards, Review Draft, November 8, 2008.

Analog Structure: Not applicable

U.S. EPA TSCA Regulatory Status: This chemical is listed on the non-confidential Toxic Substances Control Act (TSCA) Inventory.

	Aluminum Hydroxide CAS	SRN 21645-51-2								
PROPERTY/ENDPOINT	DATA	REFERENCE	DATA QUALITY							
PHYSICAL/CHEMICAL PROPERTIES										
Melting Point (°C)	Decomposes at approximately 200 (Measured)	European Commission, 2000	Adequate.							
	Decomposes at approximately 150-220 to Al ₂ O ₃ and H ₂ O (Measured)	European Commission, 2000								
	Decomposes (loses water) at 300 (Measured)	Lewis, 2000								
Boiling Point (°C)	The substance is expected to decompose before boiling. (Estimated)	Professional judgment	Based on the values included in the melting point section of this assessment.							
Vapor Pressure (mm Hg)	<10 ⁻⁸ (Estimated)	Professional judgment; EPA, 2011	Cutoff value for compounds that are anticipated to be nonvolatile, according to SF assessment guidance.							
Water Solubility (mg/L)	1.5 at 20°C (Measured)	European Commission, 2000	Measured values were not consistently							
	1.5x10 ⁻² at 20 °C (Measured)	European Commission, 2000	reported, but are sufficient for subsequent components of the hazard assessment.							
	Insoluble in water (Estimated)	Lide, 2006	components of the nazard assessment.							
	Practically insoluble in water (Estimated)	O'Neil, 2001; Lewis, 2000								
	≤0.09 at 20°C, pH 6-7 According to OECD 105 flask method (Measured)	ECHA, 2010	Guideline study reporting non-specific value that is in agreement with other experimental values indicating insolubility.							
Log K _{ow}			No data located. This inorganic compound is not amenable to available estimation methods.							
Flammability (Flash Point)	Not flammable (Estimated)	European Commission, 2000	Adequate.							
Explosivity	Not explosive (Estimated)	European Commission, 2000	Adequate.							
Pyrolysis			No data located.							
рН	pH of a saturated solution in water was 6 to 7 (Measured)	ECHA, 2010	Determined in a water solubility study.							

	Aluminum Hydroxide CASRN 21645-51-2							
PROPER	TY/ENDPOINT	DATA	REFERENCE DATA QUALITY					
pK _a		Not applicable (Estimated)	plicable (Estimated) Professional judgment j					
		HUMAN HEALTH						
Toxicokinetics		exposure. Excretion occurs primarily	netic data suggest that aluminum hydroxide is not readily absorbed in humans following oral. Excretion occurs primarily through feces, and less so in urine. Animal studies indicated that m accumulated in intestinal cells but was not found in other tissues.					
Dermal Absorptio	n <i>in vitro</i>			No data located.				
Absorption, Distribution, Metabolism & Excretion	Oral, Dermal or Inhaled	26Al labeled aluminum hydroxide (in water suspension) was administered to rats by oral gavage. The mean fractional uptake of 26 Al from aluminum hydroxide was 0.025±0.041% Compared to rats injected with 0.19 ng 26Al labeled aluminum citrate in solution, aluminum hydroxide as an insoluble compound is less bioavailable than soluble compounds (mean fractional uptake of 26Al 0.079 ±0.041% 0.0057%).	ECHA 2012	Reported in a secondary source. Adequate, performed in accordance with OECD guidelines and GLP; Aluminium hydroxide, was suspended in water with added 1% carboxymethylcellulose (to maintain a suspension).				
		After rats were exposed to aluminum hydroxide in drinking water for 10 weeks, aluminum accumulated in intestinal cells but not in other tissues. In metabolic studies in humans, 12% of an oral load of aluminum hydroxide was retained, but absorption was not calculated. The absorbed fraction of aluminum hydroxide in two human males dosed orally was 0.01%.	HSDB, 2006 HSDB, 2006	Reported in a secondary source, study details and test conditions were not provided. Reported in a secondary source, study details and test conditions were not provided. Reported in a secondary source, study details and test conditions were not provided.				

		Aluminum Hydroxide CASRN 21645-51-2						
PROPER	TY/ENDPOINT	DATA	REFERENCE	DATA QUALITY				
		Adult humans with renal failure who ingested 1.5–3.0 g aluminum hydroxide per day for 20-32 days absorbed between 100 and 568 mg aluminum per day (7-19% of the dose).	HSDB, 2006	Reported in a secondary source, study details and test conditions were not provided.				
		Adult humans taking aluminum antacids had a 3-fold increase of aluminum levels in the urine; minimal aluminum was absorbed and was mostly excreted in the feces.	ATSDR, 2008	Reported in a secondary source, study details were not provided.				
Acute Mammalian	Toxicity	LOW: Aluminum hydroxide has low						
Acute Lethality	Oral	Rat oral LD ₅₀ >5,000 mg/kg bw.	European Commission, 2000	Reported in a secondary source, study details and test conditions were not provided.				
		Rat oral LD ₅₀ > 2,000 mg/kg bw	ECHA, 2012	Reported in a secondary source. Performed in accordance with OECD guidelines and GLP				
	Dermal			No data located.				
	Inhalation			No data located.				
Carcinogenicity		LOW: Aluminum hydroxide is estima judgment and comparison to analogo		nogenicity based on professional				
	OncoLogic Results Carcinogenicity (Rat and Mouse) Combined Chronic Toxicity/ Carcinogenicity	Low potential for carcinogenicity. (Estimated)	Professional judgment	Estimated based on professional judgment and comparison to analogous aluminum compounds.				
Genotoxicity		LOW: Aluminum hydroxide did not cause mutations in bacteria <i>in vitro</i> and did not cause chromosomal aberrations <i>in vitro</i> .						
	Gene Mutation in vitro	Negative in mouse lymphoma cells with and without metabolic activation	ECHA, 2010	Adequate, performed in accordance with OECD guidelines and GLP.				

		Aluminum Hydroxide CAS	SRN 21645-51-2					
PROPER	TY/ENDPOINT	DATA	REFERENCE	DATA QUALITY				
	Gene Mutation in vivo			No data located.				
	Chromosomal			No data located.				
	Aberrations in vitro							
	Chromosomal	Negative for induction of micronuclei	ECHA 2010	Adequate, performed in accordance				
	Aberrations in vivo	in polychromatic erythrocytes of bone marrow in Sprague-Dawley rats		with OECD guidelines and GLP				
	DNA Damage and Repair			No data located.				
	Other (Mitotic Gene Conversion)			No data located.				
Reproductive Effe		LOW: Aluminum hydroxide is estima	ated to be of low hazard for repro	oductive effects based on professional				
Tropi odden ve zare		LOW: Aluminum hydroxide is estimated to be of low hazard for reproductive effects based on professional judgment and comparison to analogous aluminum compounds.						
	Reproduction/ Developmental Toxicity Screen							
	Combined Repeated			Estimated based on professional				
	Dose with	Low potential for reproductive effects.	Professional judgment	judgment and comparison to analogous				
	Reproduction/	(Estimated)		aluminum compounds.				
	Developmental Toxicity Screen			-				
	Reproduction and Fertility Effects							
Developmental Eff	·	LOW: Aluminum hydroxide does not	show developmental toxicity wh	en administered orally to rats or mice				
_		at dose levels up to 266 mg/kg/day.						
	Reproduction/			No data located.				
	Developmental	, in the second						
	Toxicity Screen							
	Combined Repeated			No data located.				
	Dose with							
	Reproduction/							
	Developmental							
	Toxicity Screen							

		Aluminum Hydroxide CAS	SRN 21645-51-2					
PROPER	TY/ENDPOINT	DATA	REFERENCE	DATA QUALITY				
	Prenatal Development	Mouse, oral, no developmental effects, NOAEL = 266 mg/kg/day (Highest dose tested)	Domingo et al., 1989	Adequate.				
		Mouse, oral, NOAEL = 268 mg/kg/day (Highest dose tested)	Gomez et al., 1989	Abstract only.				
		Mouse, oral, NOAEL = 300 mg/kg/day (Only dose tested)	Colomina et al., 1994	Abstract only.				
		Rat, oral, NOAEL = 768 mg/kg/day (Highest dose tested)	Gomez et al., 1990	Abstract only.				
		Rat, oral, NOAEL = 384 mg/kg/day (Only dose tested)	Llobet et al., 1990	Abstract only.				
	Postnatal Development			No data located.				
Neurotoxicity		MODERATE: Aluminum hydroxide is expected to be of moderate hazard for neurotoxicity based on available experimental data.						
	Neurotoxicity Screening Battery (Adult)	30-day Rat, oral diet, no significant effects noted, NOAEL = 1,252 mg Al/kg/day	ATSDR, 2006	Reported in a secondary source.				
		90-day Rat, oral gavage, impaired learning in a labyrinth maze test, LOAEL = 35 mg Al/kg/day as aluminum hydroxide with citric acid	ATSDR, 2006	Reported in a secondary source.				
Repeated Dose Eff	ects	LOW: Aluminum hydroxide is of low	hazard for repeated dose effects	s based on an experimental study				
-		indicating no adverse effects in rats following oral doses up to 14,470 ppm (302 mg/kg-day). In addition, a low						
		potential for repeated dose effect is estimated based on professional judgment and comparison to analogous aluminum compounds.						
		Low potential for repeated dose	Professional judgment	Estimated based on professional				
		effects. (Estimated)	judgment and comparison to analogous aluminum compounds.					
		28-day Rat (male), oral diet, no systemic effects noted. NOAEL = 14,470 ppm/diet (302 mg aluminum/kg/day)	Hicks et al., 1987	Study details from primary source.				

Aluminum Hydroxide CASRN 21645-51-2									
PROPER	TY/ENDPOINT	DATA	REFERENCE	DATA QUALITY					
Skin Sensitization		LOW: Aluminum hydroxide is not a skin sensitizer.							
	Skin Sensitization	Low potential for skin sensitization. (Estimated)	Professional judgment	Estimated based on professional judgment and comparison to analogous aluminum compounds.					
		Not sensitizing to guinea pigs in an <i>in vivo</i> maximization test	ECHA 2012	Reported in a secondary source; conducted in accordance with OECD guidelines and GLP					
Respiratory Sensit	ization	No data located.							
	Respiratory Sensitization			No data located.					
Eye Irritation		VERY LOW: Aluminum hydroxide is	s not an eye irritant.						
	Eye Irritation	Not irritating, rabbits.	ECHA 2012	Reported in a secondary source; Conducted in accordance with OECD guidelines and GLP					
Dermal Irritation		VERY LOW: Aluminum hydroxide is not irritating to skin.							
Dermal Irritation		Not irritating, rabbits.	ECHA 2012	Reported in a secondary source. Conducted in accordance with OECD guidelines and GLP					
		Not irritating, rabbits, mice and pigs	Reported in a secondary source; non- guideline studies						
Endocrine Activity	7	No data located.							
				No data located.					
Immunotoxicity		Aluminum hydroxide is estimated have potential for immunotoxicity based on professional judgment and comparison to analogous aluminum compounds.							
	Immune System Effects	Moderate potential for immunotoxicity. (Estimated)	Professional judgment	Estimated based on professional judgment and comparison to analogous aluminum compounds.					
		6-Week human, oral, LOAEL = 25 mg Al/kg/day (Reduction in primed cytotoxic T-cells, only dose tested).	ATSDR, 2006	Reported in a secondary source. The toxicological significance of the finding is unknown.					
ECOSAR Class		ECOTOXICI Not applicable	1 Y						
ECUSAR Class		Not applicable							

	Aluminum Hydroxide CASRN 21645-51-2								
PROPERTY/ENDPOINT	DATA REFERENCE DATA QUALITY MODERATE: A luminum buducuida is estimated to be of medicate borond for conta tonicity based on								
Acute Toxicity	MODERATE: Aluminum hydroxide is estimated to be of moderate hazard for acute toxicity based on potential for dissolved aluminum species to cause adverse effects in aquatic species, as described in the New Chemical Categories document which includes inorganic salts of aluminum (Professional judgment)								
Fish LC ₅₀	Salmo trutta 96-hour NOEC >100 mg/L (Experimental)	European Commission, 2000	Reported in a secondary source. The effect concentration is greater than the measured water solubility.						
Daphnid LC50	Daphnia magna 48-hour NOEC >100 mg/L (Experimental)	European Commission, 2000	Reported in a secondary source. Study details and test conditions were not available and the effect concentration is greater than the measured water solubility.						
	Daphnia magna 48-hour NOEC > 0.135 mg/L (measured)	ECHA, 2012	Study conducted with aluminum powder						
	Daphnia magna 48-hr EC50 = 0.8240 mg/L (Measured)	Study incorrectly cited in source; results are for a different test substance, vanadium hydroxide oxide.							
Green Algae EC50	Selenastrum capricornutum 72-hour NOEC >100 mg/L (Experimental)	European Commission, 2000	Reported in a secondary source. The effect concentration is greater than the measured water solubility.						
	Selenastrum capricornutum 96-hr EC50 = 0.6560 mg/L (Measured)	TSCATS, 1996	Study incorrectly cited in source; results are for a different test substance. vanadium hydroxide oxide.						
	Pseudokirchnerella subcapitata 96-hr EC50 = 0.46 mg/L (measured)	ECHA, 2012	Reported in a secondary source. EC ₅₀ range: 0.57 mg/L at pH of 7.6 and 0.46 mg/L at pH of 8.2. The water solubilities of aluminum hydroxide under basic pHs are not available; experimental details are not sufficient to address the confidence limits of these data points.						
	Pseudokirchnerella subcapitata 72- hour NOEC = 0.004 – 0.052 mg/L	ECHA, 2012	Reported in a secondary source. DfE criteria is based on LC and EC ₅₀ values; therefore a NOEC value is not sufficient to determine a hazard designation.						

Aluminum Hydroxide CASRN 21645-51-2								
PROPER'	TY/ENDPOINT	DATA	REFERENCE	DATA QUALITY				
Chronic Aquatic T	oxicity	MODERATE: Aluminum hydroxide is estimated to be of moderate hazard for chronic aquatic toxicity based on potential for dissolved aluminum species to cause adverse effects in aquatic species, as described in the EPA Chemical Categories document which includes inorganic salts of aluminum (Professional judgment).						
Fish ChV		Pimephales promelas 42-da NOEC = 0.102 mg/L, LOEC = 0.209 mg/L (Measured)	TSCATS, 1996	Study incorrectly cited in source; results are for a different test substance, vanadium hydroxide oxide.				
Daphnid ChV		Daphnia magna 21-da NOEC = 0.091 mg/L, LOEC = 0.197 mg/L (Measured)	TSCATS, 1996	Study incorrectly cited in source; results are for a different test substance, vanadium hydroxide oxide.				
Green Algae ChV				No data located.				
Transport		ENVIRONMENTA Although the behavior of aluminum sa						
		of the local environment (predominate dominated by leaching through soil; rumetal ion onto soil or sediment; and wo Volatilization of this ionic compound f process. Under acidic pHs typically enaluminum hydroxide colloids while un predominate. Other factors influencing extend of absorbtion on suspended paragraphs.	unoff to aqueous environments; a et and dry deposition dust partic rom either wet or dry surfaces is countered in the environment, it der basic conditions, anionic alu- g its behavior include the presen	adsorption and/or precipitation of the ulates in air to land or surface water. not expected to be an important fate may form insoluble polymeric minum hydroxide is expected to ce of dissolved organic matter, the aluminum species.				
	Henry's Law Constant (atm-m³/mole)	<10 ⁻⁸ (Estimated)	Professional judgment	Cutoff value for non-volatile compounds.				
	Sediment/Soil Adsorption/Desorption Coefficient – K _{oc}	>30,000 (Estimated)	Professional judgment; EPA, 2011	Cutoff value for non mobile compounds according to SF assessment guidance.				
	Level III Fugacity Model			No data located.				
Persistence			hydroxide does not absorb light a egradation processes for aluminu	to biodegrade or oxidize, under typical at environmentally relevant wavelengths ım hydroxide under typical				

		Aluminum Hydroxide CA	SRN 21645-51-2				
PROPER	TY/ENDPOINT	DATA	REFERENCE	DATA QUALITY			
Water Aerobic Biodegradation		Recalcitrant (Estimated)	Professional judgment	Substance is or contains inorganic elements, such as metal ions or oxides, that are expected to be found in the environment >180 days after release.			
	Volatilization Half-life for Model River	>1 year (Estimated)	Professional judgment	Based on the magnitude of the estimated Henry's Law constant.			
	Volatilization Half-life for Model Lake	>1 year (Estimated)	Professional judgment	Based on the magnitude of the estimated Henry's Law constant.			
Soil	Aerobic Biodegradation	Recalcitrant (Estimated)	Professional judgment	Substance contains inorganic elements.			
	Anaerobic Biodegradation	Recalcitrant (Estimated)	Professional judgment	Substance contains inorganic elements.			
	Soil Biodegradation w/ Product Identification			No data located.			
	Sediment/Water Biodegradation			No data located.			
Air	Atmospheric Half-life	>1 year (Estimated)	Professional judgment	Substance contains inorganic elements.			
Reactivity	Photolysis	Not a significant fate process (Estimated)	Professional judgment	Aluminum hydroxide does not absorb UV light at environmentally relevant wavelengths and is not expected to undergo photolysis.			
	Hydrolysis			Dissociation of aluminum hydroxide in environmental waters is dependent both on the pH and the local concentration of other aluminum species; dissociation will not occur unless in highly acidic waters, e.g., pH 3.			
Environmental Hal	lf-Life			No data located. Inorganic compounds are outside the estimation domain (EPI).			
Bioaccumulation		LOW: Aluminum hydroxide is not expected to bioaccumulate.					

Aluminum Hydroxide CASRN 21645-51-2								
PROPERTY/ENDPOINT	DATA REFERENCE		DATA QUALITY					
Fish BCF	<100 (Estimated)	Professional judgment	Aluminum hydroxide is an inorganic					
BAF	<100 (Estimated)	Professional judgment	compound and is not anticipated to bioaccumulate or bioconcentrate. This inorganic compound is not amenable to available (Q)SAR models.					
Metabolism in Fish			No data located.					
	ENVIRONMENTAL MONITORING	G AND BIOMONITORING						
Environmental Monitoring	No data located.							
Ecological Biomonitoring No data located.								
Human Biomonitoring This chemical was not included in the NHANES biomonitoring report (CDC, 2011).								



ATSDR (Agency for Toxic Substances and Disease Registry). Draft toxicological profile for aluminum. [Online] U.S. Department of Health and Human Services: September **2006.** http://www.atsdr.cdc.gov/toxprofiles/tp22.pdf.

Colomina, M. T.; Gomez, M.; Domingo, J. L.; et al. Lack of maternal and developmental toxicity in mice given high doses of aluminum hydroxide and ascorbic acid during gestation. *Pharmacol Toxicol.* **1994**, 74(4-5):236-239 (Abstract Only).

CDC (Centers for Disease Control and Prevention). Fourth National Report on Human Exposure to Environmental Chemicals, Updated Tables. Department of Health and Human Services. 2011. http://www.cdc.gov/exposurereport/pdf/Updated_Tables.pdf as of May 10, 2011.

Domingo, J. L.; Gomez, M.; Bosque, M. A.; et al. Lack of teratogenicity of aluminum hydroxide in mice. *Life Sciences*. **1989**, 45(3):243-247.

ECHA. European Chemicals Agency. Information on registered substances. **2010.** http://apps.echa.europa.eu/registered/data/dossiers/DISS-9e9ede9a-0fd5-2b35-e044-00144f67d031/DISS-9e9ede9a-0fd5-2b35-e044-00144f67d031_DISS-9e9ede9a-0fd5-2b35-e044-00144f67d031.html (accessed March 29, 2012).

EPA (Environmental Protection Agency). TSCA New Chemicals Program (NCP) Chemical Categories. Washington D.C. 2010. http://www.epa.gov/oppt/newchems/pubs/npcchemicalcategories.pdf (accessed on Sept. 8, 2011).

[SF Assessment Guidance] EPA (Environmental Protection Agency). Sustainable Futures Summary Assessment. *Assessment of Discrete Organic Chemicals*. U.S. Environmental Protection Agency: Washington D.C. **2011**. http://www.epa.gov/oppt/sf/pubs/iad_discretes_092011.pdf

European Commission – Aluminium hydroxide *IUCLID Dataset*. European Chemicals Bureau. 2000.

Gomez, M.; Domingo, J. L.; Bosque, A.; et al. Teratology study of aluminum hydroxide in mice. *Toxicologist* **1989**, 9(1):273 (Abstract Only).

Gomez, M.; Bosque, M. A.; Domingo, J.; et al. Evaluation of the maternal and developmental toxicity of aluminum from high doses of aluminum hydroxide in rats. Vet. Hum. Toxicol. **1990**, 32(6):545-548 (Abstract Only).

Hicks, J. S.; Hackett, D. S.; Sprague, G. L. Toxicity and aluminum concentration in bone following dietary administration of two sodium aluminum phosphate formulations in rats. *Food Chem. Toxic.* **1987**, *25*(7):533-538.

HSDB (Hazardous Substances Data Bank) Aluminum hydroxide. National Library of Medicine. http://toxnet.nlm.nih.gov/cgibin/sis/htmlgen?HSDB (accessed December, 2006).

Lewis, R. L., Sr. Sax's Dangerous Properties of Industrial Materials, 10th ed.; John Wiley & Sons, Inc.: New York, NY. 2000.

Lide, D. R, ed. CRC Handbook of Chemistry and Physics, 86th edition, CRC Press Taylor & Francis: Boca Raton, FL. 2006.

Llobet, J. M.; Gomez, M.; Domingo, J. L.; et al. Teratology studies of oral aluminum hydroxide, aluminum citrate, and aluminum hydroxide together with citric acid in rats. *Teratology* **1990**, 42(2):27A (Abstract Only).

NRC (National Research Council). *Toxicological Risks of Selected Flame Retardant Chemicals*. Subcommittee on Flame-Retardant Chemicals, National Academy Press: Washington D.C. **2000**.

O'Neil, ed. *Merck Index*, 13th ed.; Merck & Co., Inc.: Whitehouse Station, NJ. **2001.**Pakalin, S.; Cole, T.; Steinkellner, J.; et al. Review on production processes of decabromodiphenyl ether (DECABDE) used in polymeric applications in electrical and electronic equipment, and assessment of the availability of potential alternatives to DECABDE. [Online] January **2007.** http://ecb.jrc.ec.europa.eu/documents/Existing-Chemicals/Review on production process of decaBDE.pdf (accessed on January 20, 2011).

TSCATS (Toxic Substance Control Act Test Submission Database). 1996.

Ammonium Polyphosphate

Screening Level Hazard Summary

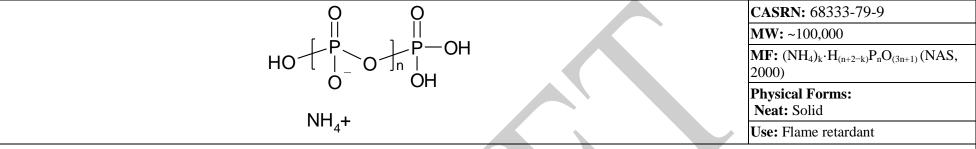
This table only contains information regarding the inherent hazards of flame retardant chemicals. Evaluation of risk considers both the hazard and exposure associated with substance including combustion and degradation byproducts. The caveats listed in the legend and footnote sections must be taken into account when interpreting the hazard information in the table below.

VL = Very Low hazard L = Low hazard M = Moderate hazard H = High hazard VH = Very High hazard — Endpoints in colored text (<math>VL, L, M, H, and VH) were assigned based on empirical data. Endpoints in black italics (VL, L, M, H, and VH) were assigned using values from estimation software and professional judgment.

d This hazard designation is driven by potential for lung overloading as a result of dust forming operations.

			Human Health Effects				Aquatic Toxicity		Environmental Fate							
Chemical	CASRN	Acute Toxicity	Carcinogenicity	Genotoxicity	Reproductive	Developmental	Neurological	Repeated Dose	Skin Sensitization	Respiratory Sensitization	Eye Irritation	Dermal Irritation	Acute	Chronic	Persistence	Bioaccumulation
Ammonium Polyphosphate	68333-79-9	L	L	L	L	L	L	M^d	L		VL	L	L	L	VH	L

Ammonium Polyphosphate



SMILES: This polymer inorganic salt with MW >1,000 and no low MW components is not amenable to SMILES notation.

Synonyms: Polyphosphoric acids, ammonium salts (TSCA Inventory); AP 422, AP 462, APP (fireproofing agent), APP 422, Albaplas AP 95, Amgard CL, Amgard MC, Amgard TR, Ammonium polyphosphate, Ammonium polyphosphates, Antiblaze MC, Antiblaze MCM, Budit 3076, Budit 3076DC, Budit 3077, Budit 365, DFP-I, EINECS 269- 789-9, Exolit 462, Exolit 263, Exolit 422, Exolit 442, Exolit 454, Exolit 455, Exolit 462, Exolit 470, Exolit AP 422, Exolit AP 423, Exolit AP 462, FR-Cros 480, FR-Cros 484, Fire-Trol LCG-R, Flameguard PT 8, Hostaflam 423, Hostaflam AP 420, Hostaflam AP 422, Hostaflam AP 462, Hostaflam AP 464, Hostaflam TP-AP 751, Hostaflam TP-AP 752, Novawhite, Phos-Chek P 30, Phos-Chek P 40, Phos-Chek P 60, Poly-N 10-34-0, Poly-N 11-37-0, Polymetaphosphoric acid, ammonium salt, Sumisafe, Taien A, Taien H

Chemical Considerations: High-molecular ammonium polyphosphate (n>50) with a minimum of water-soluble fractions are being used to an increasing extent in flame retardants (Gard, 2005, Schrödter et al., 2005). These insoluble ammonium polyphosphates are long chain, ionic phosphate polymers with the following molecular formula: $(NH_4)_k \cdot H_{(n+2-k)} P_n O_{(3n+1)}$, where n typically can range from 70 (Wanjie International Co., 2007) to >1,000 (Pinfa, 2010). MWs can be as high as 100,000 g/mole and oligomers with a MW <1,000 are not expected. The high MW inorganic polymer was assessed as a non-bioavailable material. Prior assessments for similar polyphosphates evaluated the lower, water soluble moieties, which also have application as a flame retardant.

Polymeric: Yes

Oligomers: Not applicable

Metabolites, Degradates and Transformation Products: Ammonia

Analog: No analogs Analog Structure: Not applicable

Endpoint(s) using analog values: Not applicable

Structural Alerts: Not applicable

Risk Phrases: Not classified by Annex I Directive 67/548/EEC & IUCLID (Pakalin et al., 2007)

Hazard and Risk Assessments: The Maine Department of Environmental Protection (MDEP) Safer Alternative Assessment for Decabromodiphenyl Ether Flame Retardant in Plastic Pallets includes a Green Screen Assessment of Ammonium Polyphosphate (MDEP, 2007) although these were performed on lower MW materials.

U.S. EPA TSCA Regulatory Status: This chemical is listed on the non-confidential Toxic Substances Control Act (TSCA) Inventory.

Ammonium Polyphosphate CASRN 68333-79-9									
PROPERTY/ENDPOINT	DATA	REFERENCE	DATA QUALITY						
PHYSICAL/CHEMICAL PROPERTIES									
Melting Point (°C)			No data located.						
Boiling Point (°C)	>250, decomposition with evolution of ammonia and phosphoric acid (Measured)	Clariant, 1999	Reported in chemical datasheet, consistent with the high melting point expected for this chemical.						
Vapor Pressure (mm Hg)	<10 ⁻⁸ (Estimated)	Professional judgment; EPA, 2010	Cutoff value for large high MW polymers according to SF polymer assessment guidance.						
Water Solubility (mg/L)	<10 ⁻³ (Estimated)	Professional judgment; EPA, 2010	Cutoff value for large high MW polymers according to SF polymer assessment guidance.						
	0.5 % (w/w) at 25°C (Measured in 10% suspension)	Clariant, 2009	Inadequate. This value likely represents a dispersion and is not an indication of the material's true water solubility.						
	0.5-0.05% max. at 25°C (Measured in 10% suspension)	Wanjie International Co., 2007	Inadequate. This value likely represents a dispersion and is not an indication of the material's true water solubility.						
Log K _{ow}			No data located; polymers with a MW >1,000 are outside the domain of the available estimation methods.						
Flammability (Flash Point)	Non flammable (Estimated)	Professional judgment	No data located; based on its use as a flame retardant.						
Explosivity	Not expected to form explosive mixtures with air (Estimated)	Professional judgment	No data located; based on its use as a flame retardant.						
Pyrolysis			No data located.						
рН	5.5-7.5 (Measured) At 25°C in 10% suspension	Clariant, 1999	Measured by chemical supplier. Data are likely for the formulated material in water, and would be dependent on the ammonium/polyphosphate ratios.						
pK_a	¥		No data located.						

Ammonium Polyphosphate CASRN 68333-79-9									
PROPER	TY/ENDPOINT	DATA	DATA REFERENCE						
		HUMAN HEALTH EF							
Toxicokinetics		Absorption is not expected for any route of exposure. This inorganic polymer moiety is large with a MW							
		>1,000. Based on professional judgment, it is expected to have limited bioavailability and therefore is not							
D 141 4		expected to be readily absorbed, distribu	ited or metabolized in the body.	N. 1. 1					
Dermal Absorptio				No data located.					
Absorption,	Oral, Dermal or	No absorption is expected for all routes	Professional judgment	Estimated based on physical/chemical					
Distribution,	Inhaled	of exposure if insoluble in water		properties and limited bioavailability.					
Metabolism &		(Estimated)							
Excretion	Towieitw	LOW. This relement is lower with NAV	7 × 1 000 T4 in own - 4 - 14 - 1 - 1	wited bisessellebility and themeters.					
Acute Mammalian	1 1 oxicity	LOW: This polymer is large, with a MW							
		of low potential for acute mammalian to							
		median lethal dose (LD ₅₀) of >2,000 mg/k concentration (LC ₅₀) of >5.09 mg/L.	kg, a rat dermai LD ₅₀ of >2,000 m	ig/kg, and a 4-nour rat median lethal					
Acute Lethality	Oral	Rat oral LD ₅₀ >2,000 mg/kg	UNEP, 2008	Although limited study details were					
Acute Lemanty	Orai	Kat 01a1 LD ₅₀ >2,000 Hig/kg	UNEF, 2008	reported in a secondary source, results					
				indicated that LD ₅₀ values were					
				greater than the high dosages tested.					
		Rat oral $LD_{50} = 4,740 \text{ mg/kg}$	IUCLID, 2000; Clariant, 2009	Although limited study details were					
		Rut of at ED ₅₀ = 1,7 to hig/kg	To cello, 2000, chartain, 2009	reported in a secondary source, results					
				indicated that LD ₅₀ values were					
				greater than the high dosages tested;					
				data for commercial mixture Exolit					
				422 (purity not specified).					
		Rabbit oral LD ₅₀ >2,000 mg/kg	UNEP, 2008	Although limited study details were					
				reported in a secondary source, results					
				indicated that LD ₅₀ values were					
				greater than the high dosages tested.					
	Dermal	Rat dermal LD ₅₀ >5,000 mg/kg	IUCLID, 2000; UNEP, 2008	Although limited study details were					
				reported in a secondary source, results					
				indicated that LD ₅₀ values were					
				greater than the high dosages tested;					
				data for commercial mixture Exolit					
				456 (90% ammonium polyphosphate					
				and 10% monoammonium phosphate).					

Ammonium Polyphosphate CASRN 68333-79-9										
PROPER	TY/ENDPOINT	DATA	REFERENCE	DATA QUALITY						
		Rat dermal LD ₅₀ >2,000 mg/kg	UNEP, 2008	Although limited study details were reported in a secondary source, results indicated that LD ₅₀ values were greater than the high dosages tested.						
	Inhalation	Rat Inhalation 4-hour LC ₅₀ >5.09 mg/L	UNEP, 2008	Although limited study details were reported in a secondary source, results indicate that LC ₅₀ values are greater than the highest concentration tested; it is unspecified if the inhaled substance is a vapor/gas or dust/mist/fume.						
Carcinogenicity	<u> </u>	LOW: This polymer is large, with a MW	7 > 1,000. It is expected to have fever	v to no residual monomers.						
		Additionally, crosslinking, swellability, dispersability, reactive functional groups, inhalation potential, and								
		hindered amine groups are not expected. Therefore, there is low potential for carcinogenicity based on								
		professional judgment and the SF polymer assessment guidance. No data located.								
	OncoLogic Results Carcinogenicity (Rat and Mouse) Combined Chronic Toxicity/	Limited bioavailability expected; crosslinking swellability, dispersability, reactive functional groups, inhalation potential, and hindered amine groups are not expected.	Professional judgment; EPA, 2010	Based on SF polymer assessment guidance.						
	Carcinogenicity	(Estimated)								
Genotoxicity	, , ,	LOW: This polymer is large, with a MW >1,000. It is expected to have limited bioavailability and therefore has low potential for genotoxicity.								
	Gene Mutation in vitro	Limited bioavailability expected (Estimated)	Professional judgment; EPA, 2010	Based on SF polymer assessment guidance.						
		Negative, Ames assay, <i>Salmonella Typhimurium</i> TA98. TA100, TA1535, TA1537, TA1538, and <i>E. coli</i> WP2uvrA; with and without metabolic activation	ESIS, 2000	Reported in a secondary source, study details and test conditions were not provided.						
	Gene Mutation in vivo			No data located.						
	Chromosomal Aberrations in vitro			No data located.						

	Ammonium Polyphosphate CA	SRN 68333-79-9	
PROPERTY/ENDPOINT	DATA	REFERENCE	DATA QUALITY
Chromosomal			No data located.
Aberrations in vivo		, v	
DNA Damage and			No data located.
Repair			
Other (Mitotic Gene			No data located.
Conversion)	YOM THE LOND WAY	W 1000 VI	
Reproductive Effects	LOW: This polymer is large, with a MV		
	low potential for reproductive effects baguidance. No data located.	ised on professional Judgment and	the SF polymer assessment
Reproduction/	guidance. No data located.		
Developmental			
Toxicity Screen			
Combined Repeated			
Dose with	Limited bioavailability expected	Professional judgment; EPA,	Based on SF polymer assessment
Reproduction/	(Estimated)	2010	guidance.
Developmental		,	
Toxicity Screen			
Reproduction and		•	
Fertility Effects	YOM THE LOCATION		
Developmental Effects	LOW: This polymer is large, with a MV		
	low potential for developmental effects l No data located.	based on professional judgment a	nd Sr polymer assessment guidance.
Reproduction/	110 data locateu.		
Developmental			
Toxicity Screen			
Combined Repeated			
Dose with	Limited bioavailability expected	Professional judgment; EPA,	Based on SF polymer assessment
Reproduction/	(Estimated)	2010	guidance.
Developmental			
Toxicity Screen			
Prenatal Development			
Postnatal Developmen			

Ammonium Polyphosphate CASRN 68333-79-9								
PROPER	TY/ENDPOINT	DATA REFERENCE DATA QUALITY						
Neurotoxicity			LOW: This polymer is large, with a MW >1,000. It is expected to have limited bioavailability and therefore has low potential for neurotoxicity based on professional judgment and the SF polymer assessment guidance. No data located.					
	Neurotoxicity Screening Battery (Adult)	Limited bioavailability expected (Estimated)	Professional judgment; EPA, 2010	Based on SF polymer assessment guidance.				
Repeated Dose Eff	ects	MODERATE: This polymer is large, with a MW >1,000. It is expected to have limited bioavailability; however, because the number average molecular weight (MW $_{\rm n}$ is >10,000, there is the possibility of lung overloading in dust forming conditions if the compound is insoluble in water. Based on professional judgment and the SF polymer assessment guidance. No data located.						
		Limited bioavailability expected (Estimated)	Professional judgment; EPA, 2010	Based on SF polymer assessment guidance.				
		This polymer MW_n is >10,000; There is uncertain potential for lung effects from lung overload if respirable particles are inhaled; Polymers with a MW >10,000 have the potential for irreversible lung damage as a result of lung overloading. (Estimated)	Professional judgment; EPA, 2010	Based on SF polymer assessment guidance.				
Skin Sensitization		LOW: Not a skin sensitizer in guinea pig						
	Skin Sensitization	Not a skin sensitizer, guinea pigs	Safepharm, 1993	Reported in chemical data sheet; adequate study details provided.				
Respiratory Sensit	ization	No data located.						
	Respiratory Sensitization		No data located.					
Eye Irritation		VERY LOW: Mixtures containing prima	arily ammonium polyphosphate v					
	Eye Irritation	Not irritating, rabbits	UNEP, 2008	Reported in secondary source; study details and test conditions were not provided; data for commercial mixture (70% ammonium polyphosphate and 30% monoammonium phosphate).				

Ammonium Polyphosphate CASRN 68333-79-9						
PROPERT	ΓΥ/ENDPOINT	DATA	REFERENCE	DATA QUALITY		
		Not irritating, rabbits	ESIS, 2000	Reported in a secondary source; study details and test conditions were not provided; data for commercial mixture Exolit 456 (90% ammonium polyphosphate and 10% monoammonium phosphate). Study in accordance with OECD 405 guideline.		
Dermal Irritation		LOW: Mixtures containing primarily an skin of rabbits.	nmonium polyphosphate were no	t irritating to slightly irritating to		
	Dermal Irritation	Not irritating, rabbits 4-hour occlusion Slightly irritating, rabbits; 24-hour occlusive patch test Not irritating	UNEP, 2008 ESIS, 2000; IUCLID, 2000 ESIS, 2000; IUCLID, 2000	Reported in a secondary source; study details and test conditions were not provided; data for commercial mixture (70% ammonium polyphosphate and 30% monoammonium phosphate). Reported in a secondary source; study details and test conditions were not provided; data for commercial mixture Exolit 422 (purity not specified). Reported in a secondary source; study		
		Not irritating	ESIS, 2000; IUCLID, 2000	details and test conditions were not provided; data for commercial mixture Exolit 456 (90% ammonium polyphosphate and 10% monoammonium phosphate). Study in accordance with OECD 404 guideline.		
Endocrine Activity		This polymer is large, with a MW >1,000		rine activity due to its poor		
		bioavailability and inability to be readily				
		Limited bioavailability expected (Estimated)	Professional judgment; EPA, 2010	Based on SF polymer assessment guidance.		

		Ammonium Polyphosphate CA	SRN 68333-79-9				
PROPER	TY/ENDPOINT	DATA REFERENCE DATA QUALITY					
Immunotoxicity		This polymer is large, with a MW >1,000 potential for immunotoxicity based on p data located.					
	Immune System Effects	Limited bioavailability expected (Estimated)	Professional judgment; EPA, 2010	Based on SF polymer assessment guidance.			
7.00.04.7.03		ECOTOXICITY	Z				
ECOSAR Class		Not applicable					
Acute Toxicity		LOW: Water insoluble polymers with a MW >1,000 that do not contain reactive functional groups and are comprised of minimal low MW oligomers are estimated to have no effects at saturation (NES). These polymers have NES because the amount dissolved in water is not anticipated to reach a concentration at which adverse effects may be expressed. Based on professional judgment, guidance for the assessment of aquatic toxicity hazard leads to a low concern for those materials that display NES. Experimental data are also consistent with this hazard designation.					
Fish LC ₅₀		NES	Professional judgment	The large MW, limited bioavailability and low water solubility suggest there will be NES.			
		Oncorhynchus mykiss 96-hour LC ₅₀ >101 mg/L (experimental)	IUCLID, 2000; UNEP, 2008	Inadequate; limited study details reported in a secondary source and value is much greater than the anticipated water solubility.			
		Danio rerio 96-hour LC ₅₀ = 100 – 1,000 mg/L (experimental)	Clariant, 2009	Inadequate; limited study details reported in a secondary source and value is much greater than the anticipated water solubility.			
		Brachydanio rerio 96-hour LC ₅₀ >500 mg/L (experimental)	IUCLID, 2000	Guideline study red in a secondary source with limited study details; OECD 203. Test substance: Exolit 456 (90% ammonium polyphosphate and 10% of ammonium phosphate).			

Ammonium Polyphosphate CASRN 68333-79-9								
PROPERTY/ENDPOINT	DATA	REFERENCE	DATA QUALITY					
Daphnid LC ₅₀	NES	Professional judgment	The large MW, limited bioavailability and low water solubility suggest there will be NES.					
Green Algae EC ₅₀	NES	The large MW, limited bioavailability and low water solubility suggest there will be NES.						
Chronic Aquatic Toxicity	LOW: Water insoluble polymers with a MW >1,000 that do not contain reactive functional groups and are comprised of minimal low MW oligomers are estimated to have NES. These polymers have NES because the amount dissolved in water is not anticipated to reach a concentration at which adverse effects may be expressed. Based on professional judgment, guidance for the assessment of aquatic toxicity hazard leads to a low potential for those materials that display NES.							
Fish ChV	NES	Professional judgment	The large MW, limited bioavailability and low water solubility suggest there will be NES.					
Daphnid ChV	NES	Professional judgment	The large MW, limited bioavailability and low water solubility suggest there will be NES.					
Green Algae ChV	NES	Professional judgment	The large MW, limited bioavailability and low water solubility suggest there will be NES.					

Ammonium Polyphosphate CASRN 68333-79-9						
PROPERT	ΓY/ENDPOINT	DATA	REFERENCE	DATA QUALITY		
		ENVIRONMENTAL	FATE			
Transport		The estimated negligible water solubility is anticipated to partition predominantly <10 ⁻⁸ atm-m ^{3/} mole indicates that it is not of >30,000 indicates that it is not anticipa adsorb to sediment.	to soil and sediment. The estima expected to volatilize from water	ted Henry's Law Constant of to the atmosphere. The estimated K _{oc}		
	Henry's Law Constant (atm-m³/mole)	<10 ⁻⁸ (Estimated)	Professional judgment; EPA, 2010	Cutoff value for large high MW polymers according to SF polymer assessment guidance.		
	$\label{eq:Sediment/Soil} Sediment/Soil \\ Adsorption/Desorption \\ Coefficient-K_{oc}$	>30,000 (Estimated)	Professional judgment; EPA, 2010	High MW polymers are expected to adsorb strongly to soil and sediment according to SF polymer assessment guidance.		
	Level III Fugacity Model			This substance is not amenable to the model.		
Persistence		HIGH: This polymer is large, with a MW bioavailability to microorganisms indicat process in the environment. Hydrolysis is monophosphate unit to form monoammo lengths, but reach a limit when n>50. Qu increases with prolonged exposure to was occur at a rate that would greatly reduce polyphosphates produced for flame retar that impede hydrolysis. The polymer doe at environmentally-relevant wavelengths polymer is >180 days.	ting that biodegradation is not ex s expected for ammonium polyphonium phosphate. Hydrolysis rate alitative statements from manufater and elevated temperatures. The the polymeric chain. Furthermodant applications may be formulated sont contain functional groups the	pected to be an important removal osphates, mainly via end-clipping of a sincrease with increasing chain acturers indicate hydrolysis is slow, but herefore, hydrolysis is not expected to re, long-chain ammonium ated with melamine or other stabilizers hat would be expected to absorb light		
Water	Aerobic Biodegradation	Recalcitrant (Estimated)	Professional judgment; EPA, 2010	Cutoff value for large high MW polymers according to SF polymer assessment guidance.		
	Volatilization Half-life for Model River	>1 year (Estimated)	Professional judgment	Based on the magnitude of the estimated Henry's Law Constant.		

	Ammonium Polyphosphate CASRN 68333-79-9							
PROF	PERTY/ENDPOINT	DATA	REFERENCE	DATA QUALITY				
	Volatilization Half-life for Model Lake	>1 year (Estimated)	Professional judgment	Based on the magnitude of the estimated Henry's Law Constant.				
Soil	Aerobic Biodegradation			No data located.				
	Anaerobic Biodegradation	Recalcitrant (Estimated)	Professional judgment	The substance has a MW >1,000 and is not anticipated to be assimilated by microbial populations; therefore, biodegradation is not expected.				
	Soil Biodegradation w/ Product Identification			No data located.				
	Sediment/Water Biodegradation			No data located.				
Air	Atmospheric Half-life	Not a significant fate process (Estimated)	Professional judgment	This substance is expected to exist entirely in particulate form in air and is not anticipated to undergo gas-phase chemical reactions.				
Reactivity	Photolysis	Not a significant fate process (Estimated)	Boethling and Mackay, 2000; Professional judgment	The substance does not contain functional groups that would be expected to absorb light at environmentally significant wavelengths.				

Ammonium Polyphosphate CASRN 68333-79-9									
PROPERTY/I	ENDPOINT	DATA	REFERENCE	DATA QUALITY					
Н	Iydrolysis		Co., 2007; Pinfa, 2010; EFRA,	Hydrolysis is expected, mainly via end- clipping of a monophosphate unit to form monoammonium phosphate. Qualitative statements from manufacturers indicate hydrolysis is slow, but increases with prolonged exposure to water and elevated temperatures. Hydrolysis is not expected to occur at a rate that would greatly reduce the polymeric chain to a MW <1,000 g/mole.					
Environmental Half-life		>180 days (Estimated)		The substance has a MW >1,000 and is not anticipated to be assimilated by microorganisms. Therefore, biodegradation is not expected to be an important removal process. It is also not expected to be removed by other degradative processes under environmental conditions because of limited water solubility and limited partitioning to air.					

	Ammonium Polyphosphate CASRN 68333-79-9							
PROPER	ΓΥ/ENDPOINT	DATA	REFERENCE	DATA QUALITY				
Bioaccumulation		LOW: This ionic polymer is large, with a bioavailability indicating that it will have						
	Fish BCF	<100 (Estimated)	Professional judgment	The substance has a MW >1,000 and is not anticipated to be assimilated by aquatic organisms; therefore, bioconcentration is not expected.				
	BAF			No data located.				
	Metabolism in Fish			No data located.				
		ENVIRONMENTAL MONITORING A	AND BIOMONITORING					
Environmental Mon	Environmental Monitoring No data located.							
Ecological Biomonit	oring	No data located.						
Human Biomonitori	ing	This chemical was not included in the NHANES biomonitoring report (CDC, 2011).						

Boethling, R., Mackay, D. *Handbook of Property Estimation Methods for Chemicals, Environmental Health Sciences*. Boca Raton: Lewis Publishers. **2000**.

Clariant. Clariant Additives Exolit AP 422. 1999. Available: www.kraski-laki.ru/pdf/ExolitAP422.pdf

Clariant. Exolit AP 422 Safety Data Sheet. **2009.** Available: ec.europa.eu/environment/waste/stakeholders/individual_bus/clariant/att_4a.pdf

Centers for Disease Control and Prevention (CDC). Fourth National Report on Human Exposure to Environmental Chemicals, Updated Tables. Department of Health and Human Services. **2011.** Available at: http://www.cdc.gov/exposurereport/pdf/Updated_Tables.pdf as of May 10, 2011.

[Polymer Assessment Guidance] EPA (Environmental Protection Agency). Sustainable Futures Summary Assessment. *Interpretive Assistance Document for Assessment of Polymers*. U.S. Environmental Protection Agency: Washington D.C. **2010.** http://www.epa.gov/oppt/sf/pubs/iad_polymers_042010.pdf as of September 2, 2011.

European Chemical Substances Information System (ESIS). IUCLID Dataset for ammonium polyphosphate. European Commission Joint Research Centre. **2000.** Available: ecb.jrc.ec.europa.eu/iuclid-datasheet/68333799.pdf

European Flame Retardants Association (EFRA). Flame Retardants Fact Sheet: Ammonium polyphosphate (APP). Available at: http://www.cefic-efra.com/images/stories/factsheet/6APPFactSheetAB-1 00.pdf. As of March 2, 2001

Gard, D.R. *Phosphoric Acids and Phosphates*. Kirk-Othmer Encyclopedia of Chemical Technology. Wiley-Interscience. **2005**. Published Online: July 15, 2005.

Schrödter, K., Bettermann, G., Staffel, T., et al. *Phosphoric Acid and Phosphates* Ullmann's Encyclopedia of Industrial Chemistry. Wiley-Interscience. **2005.** Published Online: July 15, 2005.

IUCLID. Polyphosphoric acids, ammonium salts. CAS No. 68333-79-9. European Commission – European Chemicals Bureau. 2000.

Maine Department of Environmental Protection (MDEP). Decabromodiphenyl ether flame retardant in plastic pallets. A safer alternatives assessment. Appendices. Prepared by Pure Strategies, Inc., Gloucester, MA. 2007.

National Academy of Sciences (NAS). Toxicological risks of selected flame-retardant chemicals. Subcommittee on Flame-Retardant Chemicals, Committee on Toxicology, Board on Environmental Studies and Toxicology, National Research Council. **2000.** Available: www.nap.edu/catalog/9841.html.

Pakalin, S., Cole, T., Steinkellner, J., et al. Review on production processes of decabromodiphenyl ether (DECABDE) used in polymeric applications in electrical and electronic equipment, and assessment of the availability of potential alternatives to DECABDE. [Online] **2007.** Available at:

http://publications.jrc.ec.europa.eu/repository/bitstream/111111111/5259/1/EUR%2022693.pdf as of January 20, 2011.

Pinfa. Flame Retardant Fact Sheet. 2010. Available: www.pinfa.eu/uploads/Documents/Exolit_AP.pdf

Safepharm Laboratories, Ltd (Safepharm). AMGARD LR4: *Magnusson & Kligman Maximization study in the guinea pig*. Project 74/162. Derby, UK. **1993.** As described in NAS 2000.

United Nations Environmental Programme (UNEP). Screening Information Dataset (SIDS) for ammonium polyphosphate. Organization for Economic Development (OECD). **2008.** http://webnet.oecd.org/Hpv/UI/handler.axd?id=a394f471-d429-4a3a-a4cc-556e354363b7

Wanjie International Co., Ltd. Product fact sheet for ammonium polyphosphate. **2007.** Available at: http://www.wuzhouchem.com/cataloged/indu/ammonium_polyphosphate.htm as of February 16, 2011.

Antimony Trioxide

Screening Level Hazard Summary

This table only contains information regarding the inherent hazards of flame retardant chemicals. Evaluation of risk considers both the hazard and exposure associated with substance including combustion and degradation byproducts. The caveats listed in the legend and footnote sections must be taken into account when interpreting the hazard information in the table below.

VL = Very Low hazard L = Low hazard M = Moderate hazard H = High hazard VH = Very High hazard — Endpoints in colored text (VL, L, M, H, and VH) were assigned based on empirical data. Endpoints in black italics (VL, L, M, H, and VH) were assigned using values from estimation software and professional judgment. § Based on analogy to experimental data for a structurally similar compound.

Recalcitrant: Substance is comprised of metallic species that will not degrade, but may change oxidation state or undergo complexation processes under environmental conditions.

* Ongoing studies may result in a change in this endpoint

			Human Health Effects				Aquatic Toxicity			nmental ate						
Chemical	CASRN	Acute Toxicity	Carcinogenicity	Genotoxicity	Reproductive	Developmental	Neurological	Repeated Dose	Skin Sensitizer	Respiratory Sensitization	Eye Irritation	Dermal Irritation	Acute	Chronic	Persistence	Bioaccumulation
Antimony Trioxide	1309-64-4	L	$\Gamma*$	L	L	L	L	M *	L		L	M	M	M	H^R	L

Antimony Trioxide

O Sb O Sb

CASRN: 1309-64-4

MW: 291.5

MF: Sb₂O₃ (Empirical)

Physical Forms: Neat: Solid

Use: Flame retardant synergist

Representative Structure

SMILES: O=[Sb]O[Sb]=O (Empirical)

Synonyms: Antimony oxide (TSCA Inventory); Antimony white; Antimony (III) oxide; Antimonious oxide; Antimony sesquioxide; C.I. Pigment White 11; Diantimony trioxide; Patox C; Thermoguard B; Timonox; Timonox White Star; Flowers of antimony; Exitelite; Senarmonite; Valentinite; Weiss-piessglanz

Chemical Considerations: This alternative is an inorganic compound. In the absence of experimental data, professional judgment using chemical class and structural considerations were used to complete this hazard profile.

Polymeric: No

Oligomers: Not applicable

Metabolites, Degradates and Transformation Products: None

Analog: Confidential antimony-containing salts and compounds

Endpoint(s) using analog values: Chronic aquatic toxicity; reproductive and

neurological toxicity

Analog Structure: The analogs are confidential and cannot be suitably represented here.

Structural Alerts: None

Risk Phrases: R40: Limited evidence of a carcinogenic effect (EU RAR, 2008) and H351 – suspected of causing cancer by inhalation (ESIS, 2012)

Hazard and Risk Assessments: Risk assessment completed for antimony trioxide by the European Union in 2008 (EU RAR, 2008) and the Subcommittee on Flame-Retardant Chemicals (NRC, 2000).

U.S. EPA TSCA Regulatory Status: This chemical is listed on the non-confidential Toxic Substances Control Act (TSCA) Inventory.

	Antimony Trioxide CASRN	1309-64-4								
PROPERTY/ENDPOINT	DATA	REFERENCE	DATA QUALITY							
PHYSICAL/CHEMICAL PROPERTIES										
Melting Point (°C)	656 (Measured)	ICSC, 2005	Adequate; measured in the absence							
	655 (Measured)	OECD SIAP, 2008	of oxygen.							
	655 for the mineral valentinite 570 for the mineral senarmontite (Measured)	Lide, 2008								
Boiling Point (°C)	1,425 (Measured)	ICSC, 2005; Lide, 2008; O'Neil, 2011	Adequate; decomposes on heating.							
	1,550 (Measured)	ATSDR, 1992; ICSC, 2005; OECD SIAP, 2008	Reported as sublimation temperature.							
Vapor Pressure (mm Hg)	<10 ⁻⁸ (Estimated)	Professional judgment; EPA, 2011	Cutoff value for compounds that are anticipated to be nonvolatile, according to SF assessment guidance.							
	1 mm Hg at 574°C (Measured)	Sax, 1979; EU RAR, 2008	Value measured at a nonstandard temperature. Result consistent with a vapor pressure below criteria cutoffs.							
Water Solubility (mg/L)	14 at 30°C (Measured)	ICSC, 2005	Water solubility of antimony trioxide is pH dependent; pH for this measurement not provided.							
	20 at pH 5; 30 at pH 9 (Measured)	Umwelt Bundes Amt, 2001	Reported values, which span a relatively narrow range, are consistently reported in secondary							
	19.7 at pH 5; 25.6 at pH 7; 28.7 at pH 9 Ten grams of the Sb ₂ O ₃ was mixed with 100 mL distilled water; agitated for 24 hours at 20°C, filtered an analyzed using atomic absorption. (Measured)	EU RAR, 2008	sources.							

Antimony Trioxide CASRN 1309-64-4							
PROPERTY/ENDPOINT	DATA	REFERENCE	DATA QUALITY				
	2.76 at pH 8 100 mg Sb ₂ O ₃ in 1-L reconstituted water after 7 days (Measured)	Canada, 2010; OECD SIAP, 2008	This value, reported in secondary sources with limited details, is one order of magnitude (10 times) less than other reported values listed above. The difference between these values (approximately 3 and 30 mg) has no impact on the other endpoints in this assessment and may be a result of a typographical error in either study, differences in study methods, analysis, or reporting.				
	<28.7 (Measured)	Sufficient details were not available to assess the quality of this study.					
	Dissolution in water decreases from pH 1 to pH 7. Above pH 7, the solubility increases rapidly to pH 8, at which point a new equilibrium is established. (Measured)	OECD SIAP, 2008	Within multiple studies the data demonstrate the pH dependency of antimony trioxide solubility.				
Log K _{ow}			No data located; inorganic compounds are outside the estimation domain of EPI.				
Flammability (Flash Point)	Not combustible (Measured)	ICSC, 2005	Adequate.				
Explosivity	Not expected (Estimated)	d (Estimated) Professional judgment No da a flam					
Pyrolysis	Not applicable (Estimated)	Professional judgment	Inorganic compounds do not undergo pyrolysis.				
рН		Professional judgment	This substance is not expected to produce ions that would alter the pH of the solution in aqueous conditions.				

Antimony Trioxide CASRN 1309-64-4				
PROPERTY/ENDPOINT		DATA	REFERENCE	DATA QUALITY
pK _a				Not applicable; inorganic compounds are outside the estimation domain of SPARC.
		HUMAN HEALTH EFF	ECTS	
Toxicokinetics		Antimony trioxide is expected to have no absorption through skin and has poor absorption through the lungs and gastrointestinal (GI) tract according to experimental data. Following oral exposure, the majority of antimony trioxide is excreted in the feces. The compound accumulates in lungs with inhalation exposure due to slow absorption and clearance.		
Dermal Absorption in vitro		A percutaneous study in human skin showed 0.26% absorption.	OECD SIAP, 2008	Reported in a secondary source, limited study details provided.
Absorption, Distribution, Metabolism & Excretion	Oral, Dermal, or Inhaled	Not absorbed through the skin; poor absorption through the lung and GI tract (Estimated by analogy)	Professional judgment	Based on closely related confidential analogs with similar structures, functional groups, and physical/chemical properties.
Excretion		Absorption in rats orally administered 2% antimony trioxide in the diet was distributed to the thyroid, GI contents, spleen, heart, bone, muscle, lungs, liver, and GI tissue. The highest concentrations (concentrations not specified) were found in the whole blood, thyroid, and bones. The majority (99%) is excreted in the feces and also in urine within 7 days post-exposure.	NTP, 2005; OECD SIAP, 2008	Reported in a secondary source, limited study details provided.

Antimony Trioxide CASRN 1309-64-4				
PROPERTY/ENDPOINT	DATA	REFERENCE	DATA QUALITY	
	Six groups of Sprague-Dawley rats were administered antimony trioxide i.p., i.v., or by gavage (100 or 1,000 mg/kg-bw). Following oral administration, antimony trioxide had low absorption (0.3% of 100 mg/kg-bw; 0.05% of 1,000 mg/kg-bw), with a C _{max} at 24 hours and slower elimination from the blood. Antimony underwent significant distribution to the tissues with the majority being found in bone marrow and thyroid, followed by the ovaries, spleen, liver, lung, heart, femur, and skin. The majority of antimony trioxide was excreted in the feces and also in urine.	ECHA, 2011	Reported in a secondary source.	
	Occupationally exposed smelter workers had increased (unspecified) levels of antimony in blood and urine following inhalation exposure Antimony has been detected in low (unspecified) amounts in human breast milk, placenta, amniotic fluid, umbilical cord blood, and fetal liver.	OECD SIAP, 2008	Reported in a secondary source, occupational reports, no exposure or duration details; detected concentrations not specified. Reported in a secondary source, limited study details provided. Detected concentrations not specified.	
Dermal			No data located.	
Inhalation	Occupational studies measured elevated antimony levels in the lungs of smelter workers both deceased and still living (retired ~20 years) indicating that antimony accumulates and is retained in the lungs long after exposure stopped; measured antimony in the lungs of deceased smelter workers were 12 times greater than unexposed referents	IRIS, 2002; NTP, 2005	Reported in a secondary source, limited study details provided. Detected concentrations not specified.	

Antimony Trioxide CASRN 1309-64-4				
PROPERTY/ENDPOINT	DATA	REFERENCE	DATA QUALITY	
	Fischer 344 rats (65/sex/group) were exposed (whole-body) to antimony trioxide dust at target concentrations of 0, 0.05, 0.5, or 5.0 mg/m³ (duration-adjusted concentrations: 0, 0.01, 0.09, or 0.80 mg/m³) for 6 hours/day, 5 days/week, for 1 year. The mass median aerodynamic diameter (MMAD) was 3.7 microns, and sigma g was 1.7 for all concentrations. Some animals were held for an additional 1-year recovery period and interim sacrifices were made at the end of 6 and 12 months during exposure as well as the end of the 6- and 12-month post-exposure recovery time. Lung clearance times were 2.3, 3.6, and 9.5 months for the low, mid-, and high-concentration groups, exposed animals retained 10.6, 120, and 1,460 micrograms/g lung tissue in the three exposure groups, respectively, after 1 year of exposure	IRIS, 2002; Newton et al., 1994	The antimony trioxide atmosphere for treated rats was generated using fluidizing bed generators; resulting dust-laden streams were then delivered into inhalation chambers.	
	Hamsters were exposed to pure antimony trioxide (volume median diameter of 7.0 microns) or dust containing 1.6% antimony (by weight) via intratracheal instillation and lung clearance was determined. The half-life of elimination from hamster lungs was 20–40 days.	IRIS, 2002	Reported in a secondary source, limited study details provided.	

Antimony Trioxide CASRN 1309-64-4				
PROPERTY/ENDPOINT		DATA	REFERENCE	DATA QUALITY
Acute Mammalian Toxicity		LOW: Antimony trioxide is considered of low acute toxicity for oral, dermal, and inhalation exposure.		
Acute Lethality	Oral	No deaths were reported in rats administered antimony trioxide in food at $\leq 16,714$ mg/kg-day	ATSDR, 1992	Reported in a secondary source, limited study details provided.
		Rat oral LD ₅₀ > 20,000 mg/kg	EU RAR, 2008	Reported in a secondary source
	Dermal	Rabbit dermal LD ₅₀ >8,300 mg/kg-bw	OECD SIAP, 2008	Reported in a secondary source, limited study details provided.
	Inhalation	Rat 4-hour LC ₅₀ >5,200 mg/m ³ dust (5.2 mg/L)	OECD SIAP, 2008	Reported in a secondary source, limited study details provided.
Carcinogenicity		LOW: Based on the absence of carcinogenicity following inhalation to antimony trioxide dust in rats for 1 year. Inadequate inhalation studies reported a potential for lung tumors; however, these studies are considered unreliable due to study limitations and are not sufficient for determining a hazard designation. No data was located on the potential carcinogenicity of antimony trioxide to humans or on potential carcinogenicity to animals following oral or dermal exposure. A 2 year cancer bioassay is in progress at NTP.		
	OncoLogic Results			No data located. This inorganic compound is not amenable to available estimation methods.
	Carcinogenicity (Rat and Mouse)			No data located.

Antimony Trioxide CASRN 1309-64-4				
REFERE	NCE DATA QUALITY			
were exposed cide dust ration = 9.4 ration = 9.4 ration = 9.4 ration = 7.9 ratio 52 weeks ration. Interim ratio 6, 9, and 12 rationer for 20 reight, and rationals rat				
	were exposed dide dust ration = 9.4 and 36–40 mg/m³ usted = 7.9 to 52 weeks at. Interim at 6, 9, and 12 the remaining cover for 20 reight, and llow foci prfaces in imals is, alveolar-thyperplasia, cell the affected 12 months creased after which is a fixed by the second secon			

Antimony Trioxide CASRN 1309-64-4				
PROPERTY/ENDPOINT	DATA	REFERENCE	DATA QUALITY	
	Rats exposed via inhalation to 4.01 mg antimony/m³ as antimony trioxide dust for 6 hours/day, 5 days/week, 1 year did not exhibit an increase the incidence of lung tumors.	Newton et al. 1994; ATSDR, 1992; IRIS, 2002	Reported in a secondary source, limited study details provided. Units measured as mg antimony/m³ as antimony trioxide.	
	Increased incidence of lung tumors were observed in female rats exposed to 4.2 or 36 mg antimony/m³ as antimony trioxide dust 6 hours/day, 5 days/week, for 1 year.	Watt, 1980, 1983; ATSDR, 1992	Reported in a secondary source, limited study details provided. Units measured as mg antimony/m³ as antimony trioxide. Only female rats were tested. Study conducted prior to the implementation of guideline studies developed from standardized methodologies.	
Genotoxicity	LOW: Antimony trioxide does not appear to cause gene mutations in bacteria or mouse lymphoma cells in vitro. While positive results were found in vitro for induction of sister chromatid exchange (SCE) in human lymphocytes and Chinese hamster V79 cells, in vivo inhalation exposure to mice and rats does not induce chromosomal aberrations and micronuclei. The potential for clastogenicity was reported in vivo; however, these studies are inadequate due to study limitations.			
Gene Mutation in vitro	Negative in two Ames tests using Salmonella strains TA1535, TA1537, TA100, TA98, and E. coli strains WP2PuvrA and WP2P.	EU RAR, 2008	Reported in a secondary source. Performed according to OECD Guideline 471 and GLP).	
	Negative in the mouse lymphoma L5178Y mutation assay	EU RAR, 2008	Reported in a secondary source. Performed according to OECD Guideline 476 and GLP).	
Gene Mutation in vivo			No data located.	

Antimony Trioxide CASRN 1309-64-4			
PROPERTY/ENDPOINT	DATA	REFERENCE	DATA QUALITY
Chromosomal Aberrations in vitro	Positive in a cytogenetic assay using human lymphocytes isolated from two different donors, with and without metabolic activation.	EU RAR, 2008	Reported in a secondary source. Performed according to OECD Guideline 473 and GLP.
	Positive for inducing SCE in human lymphocytes and V79 Chinese hamster cells.	EU RAR, 2008	Reported in a secondary source.
Chromosomal Aberrations in vivo	Positive in micronucleus bone marrow and peripheral blood assay in B6C3F1	NTP, 2011	Reported in a secondary source. This study is not sufficient for
	male and female mice, inhalation exposure.		determining a hazard designation because antimony trioxide appears
			to have effects on erythroid colony development.
	Negative for an increase in the incidence of micronuclei in CD-1 mice following	EU RAR, 2008	Reported in a secondary source. Performed according to OECD
	single (5,000 mg/kg) or repeat (400, 667, or 1,000 mg/kg/day; males only) oral		Guideline 474 and GLP). No lethality reported.
	administration of antimony trioxide (bone marrow micronucleus assay)		
	Negative in a chromosomal aberrations test in mouse bone marrow following	EU RAR, 2008	Reported in a secondary source. No positive control was used and
	single gavage administration of 400, 667 or 1,000 mg/kg bw to male and female		is inadequate for determining hazard designation.
	Swiss albino mice (5/sex/group). Observations were made 6, 12, 18 and		
	24 hours post exposure.		

	Antimony Trioxide CASRN 1309-64-4				
PROPERTY/ENDPOINT	DATA	REFERENCE	DATA QUALITY		
	Positive in a chromosomal aberrations test in mouse bone marrow following repeated gavage administration of 400, 667 or 1,000 mg/kg bw to male Swiss albino mice (5/sex/group) daily for 21 days. Observations were made on days 7, 14, and 21. Frequencies of chromosomal aberrations were significantly increased in a dose dependent manner, but did not show a duration-dependent association.	EU RAR, 2008	Reported in a secondary source. Only male mice tested. Exposure to the highest dose was lethal by day 20 of treatment. No positive control was used. Lethality in this study was not seen in other studies at similar doses. Due to lethality, no chromosomal aberrations were evaluated in the high dose group on the day 21 observation. The EU RAR considers these results to be questionable due to the unexplained lethality in the high dose group, and inconsistencies in reporting.		
	Negative for chromosome aberrations and micronuclei in the bone marrow of male and female Sprague-Dawley rats (6/group) administered 250, 500, or 1,000 mg/kg bw/day for 21 days. The mitotic index and percentage of polychromatic erythrocytes showed no evidence of bone marrow toxicity.	EU RAR, 2008	Reported in a secondary source. No lethality reported.		
DNA Damage and Repair	Positive in two <i>Bacillus subtilis</i> Rec assays using strains H17 (Rec ⁺) and M45 (Rec ⁻). Negative in a rat liver unscheduled DNA	EU RAR, 2008 EU RAR, 2008	Reported in a secondary source. Performed according to OECD		
	synthesis study in male Alderly Park AlPk:ApfSD rats (5/dose) following a single oral dose of 3,200 or 5,000 mg/kg.	, and the second	Guideline 486 and GLP.		
Other (Mitotic Gene Conversion)			No data located.		

Antimony Trioxide CASRN 1309-64-4			
PROPERTY/ENDPOINT	DATA REFERENCE DATA QUALITY		
Reproductive Effects	LOW: There were no effects on reproductive organs in available repeated dose studies. However, there is uncertainty because the studies did not conduct a comprehensive evaluation of reproductive parameters. Reproductive effects following inhalation exposure to antimony trioxide cannot be ruled out at this time.		
Reproduction/ Developmental Toxicity Screen	1		No data located.
Combined Repeated Dose with Reproduction/ Developmental Toxicity Screen		X	No data located.
Reproduction and Fertility Effects	Rats exposed to 250 mg antimony trioxide dust/m³ for 4-hours/day beginning 3–5 days before estrus, through mating and gestation until 3-5 days before birth (total 63–78 days) had difficulty conceiving and delivered reduced numbers of offspring. LOAEC = 209 mg/m³ (0.21 mg/L)	ATSDR, 1992; IRIS, 2002	Reported in secondary sources; a NOAEC was not identified. There is uncertainty as to the lowest concentration effects might occur. It is possible effects may occur at lower concentrations. Only one concentration was tested. Study conducted prior to the implementation of guideline studies developed from standardized methodologies.
	Changes in menstrual cycles, spontaneous late abortions, and early interruption of pregnancies were reported for female workers exposed to antimony dusts at an antimony metallurgical plant. Rat and Mouse, oral (gavage), 4-week repeated dose study; No effects on testicular toxicity. NOAEL = 1200 mg/kg-day (Highest dose tested)	ATSDR, 1992; IRIS, 2002 OECD SIAP, 2008	Occupational exposures involving mixed compounds, undefined control group; reported in a secondary source, limited study details provided. Reported in a secondary source; study was not designed as a reproductive study; It was not specified if other reproductive parameters were examined.

Antimony Trioxide CASRN 1309-64-4			
PROPERTY/ENDPOINT	DATA	REFERENCE	DATA QUALITY
	Wistar rats, male and female, dietary exposure 84–1879 mg/kg/day for 90 days. No effects in testes ≤ 1686 mg/kg-day; No effects in ovaries and uterus ≤ 1879 mg/kg-day. NOAEL = 1686 mg/kg/day (male) NOAEL = 1,879 mg/kg/day (female) LOAEL = not identified.	OECD SIAP, 2008	Reported in a secondary source, study details and test conditions were not provided. Did not conduct a comprehensive evaluation of reproductive parameters, but did examine reproductive organs. Sources cited four significant figures in results.
Developmental Effects	LOW: Low potential for developmental effects based on expert judgment. Available data are insufficient to determine a hazard designation for this endpoint. The highest concentration tested was identified as a NOAEC (0.0063 mg/L), but a LOAEC was not identified. It is possible that effects could occur at concentrations that could be designated as a hazard concern if tested at higher concentrations.		
Reproduction/ Developmental Toxicity Screen	Low potential for developmental effects. (Estimated)	Expert judgment	Estimated based on expert judgment.
Combined Repeated Dose with Reproduction/ Developmental Toxicity Screen			No data located.

	Antimony Trioxide CASRN 1309-64-4			
PROPERTY/ENDPOINT	DATA	REFERENCE	DATA QUALITY	
PROPERTY/ENDPOINT Prenatal Development			DATA QUALITY Reported in secondary source; a LOAEL for developmental toxicity was not identified in the study. The highest dose tested did not result in developmental effects.	
	No evidence of fetotoxicity was observed on GD 20 for implantation rate, fetal sex ratios, fetal body weights or crown-rump length, or fetal external, visceral, or skeletal examinations. Maternal gross examination revealed no treatment-related effects for clinical signs, food consumption or body weight changes; however, histopathologic examination found increased lung weight (24%, 31%, and 39% over controls at 2.6, 4.4, or 6.3 mg/m³, respectively) at every dose level, with			
	diffuse accumulation of pigmented alveolar macrophages, likely due to phagocytosis and accumulation of particulate matter of the test substance. NOAEC developmental = 6.3 mg/m³ (0.0063 mg/L, highest dose tested) LOAEC developmental = not established NOAEC maternal toxicity = not established LOAEC maternal toxicity = 2.6 mg/m³ (0.0026 mg/L)			

	Antimony Trioxide CASRN 1309-64-4			
PROP	PERTY/ENDPOINT	DATA	REFERENCE	DATA QUALITY
		Increased incidence of spontaneous abortions in female workers at an antimony metallurgy plant.	ATSDR, 1992	Reported in a secondary source, limited study details provided. Occupational exposures involving mixed compounds, undefined control group.
Neurotoxicity	Postnatal Development	LOW: Potential for neurotoxicity based	l on professional judgment. The ev	No data located.
Neurotoxicity		mg/kg-day) for dogs and rabbits fall int		sperimental LOALL values (0,544
	Neurotoxicity Screening Battery (Adult)			No data located.
	Developmental Neurotoxicity			
	Other Neurotoxicity			
		Dogs developed muscle weakness and difficulty moving the hind limbs when administered antimony trioxide by gavage for 32 days. LOAEL = 6,544 mg/kg/day (only dose tested)	ATSDR, 1992	Reported in a secondary source, no study details and test conditions provided. A NOEL was not identified. There is uncertainty as to the lowest dose effects might occur. It is possible effects may occur at lower doses that would warrant a moderate or high hazard designation.
		Abnormal gait was observed in rabbits following a single dermal application LOAEL= 6,685 mg/kg/day (only dose tested).	ATSDR, 1992	Reported in a secondary source, limited study details provided. This was a lethal dose in the range finding study. A NOEL was not identified. There is uncertainty as to the lowest dose effects might occur. It is possible effects may occur at lower doses that would warrant a moderate or high hazard designation.

Antimony Trioxide CASRN 1309-64-4				
PROPERTY/ENDPOINT	DATA	REFERENCE	DATA QUALITY	
Repeated Dose Effects	MODERATE: Based on experimental studies in which lung overload was reported. Toxicity following inhalation of antimony trioxide dust is due to impaired lung clearance and particle overload followed by inflammatory responses and fibrosis. LOAEC values indicate a low concern for repeated dose effects following oral administration and toxicokinetic studies indicate that antimony trioxide is poorly absorbed when administered orally. A 2-year inhalation cancer bioassay in rats and mice is in progress at NTP.			
	Several occupational studies examined mine and smelter workers exposed to airborne dust concentrations of up to 138 mg/m³ antimony trioxide (0.138 mg/L), and particle size averaging <5 mm, concentrated in the mid lung region. A common finding in the subjects examined was antimony pneumoconiosis characterized by diffuse, densely distributed punctuate opacities, having a round, polygonal or irregular shape, and averaging <1 mm diameter.	IRIS, 2002	Reported in a secondary source; occupational exposures to airborne mixtures of antimony trioxide and/or pentoxide.	

	Antimony Trioxide CASRN 1309-64-4			
PROPERTY/ENDPOINT	DATA	REFERENCE	DATA QUALITY	
	24 guinea pigs were exposed to 45.4 mg/m³ antimony trioxide dust (approximately 38.1 mg antimony/m³) 2 hours/day, 7 days/week for 2 weeks followed by 3 hours/day for 8–265 days. Particle size was assumed to be <1 micron. Necropsy revealed increased lung weight, interstitial pneumonitis, and subpleural petechial hemorrhages in animals exposed for ≥ 30 days. Increased liver weight, fatty degeneration, and cloudy swelling of the liver were noted in animals exposed for ≥48 days, and decreased white blood counts and splenic hypertrophy and hyperplasia were seen in about 50% of the exposed animals. LOAEC = 45.4 mg/m³ (0.045 mg/L)	IRIS, 2002	Reported in a secondary source, study details and test conditions were not provided. Only one concentration tested. Study conducted prior to the implementation of guideline studies developed from standardized methodologies.	
	Inhalation exposure of rats, 6 hours/day, 5 day/week ≥ 13 weeks resulted in proliferation of alveolar macrophages. LOAEC = 0.92 mg/m³ (0.00092 mg/L) Dogs developed severe diarrhea and	ATSDR, 1992 ATSDR, 1992	Reported in a secondary source, study details and test conditions were not provided. Study conducted prior to the implementation of guideline studies developed from standardized methodologies. Reported in a secondary source,	
	muscle weakness when administered antimony trioxide by gavage for 32 days. LOAEL = 6,544 mg/kg/day	1110011, 1772	study details and test conditions were not provided.	

Antimony Trioxide CASRN 1309-64-4			
PROPERTY/ENDPOINT DATA	REFERENCE	DATA QUALITY	
	REFERENCE et al., 1994; IRIS, 2002	Reported in a secondary source.	

Antimony Trioxide CASRN 1309-64-4				
PROPERTY/ENDPOINT DA	ATA F	REFERENCE	DATA QUALITY	
Fischer 344 rats (65 exposed (whole-bot trioxide at target co 0.05, 0.5, or 5.0 mg adjusted concentrat 0.80 mg/ m³) for 61 days/week, 1 year. held for an addition period and interims at the end of 6 and exposure as well as 12-month post-expo Gross and histopath examinations were animals and hemate performed on subgr 24 months. Ophthalmoscopic e 11, 2, 28 and 32% i cataracts from lowe concentration, response Interstitial inflamm granulomatous infla observed at all concanalysis indicated a in incidence and set at the high-exposur	Newton et dy) to antimony ncentrations of 0, /m³ (durationions: 0, 0.01, 0.09, or hours/day, 5 Some animals were al 1-year recovery sacrifices were made 12 months during the end of the 6- and osure recovery time. Itological conducted on all cology analyses were roups at 12, 18, and Invaluation found an increased incidence of est to highest test ectively. Invalidation and increase verity in these effects in both sexes. It was decreased by incentration group and increased increased of months.	al., 1994; IRIS, 2002	Reported in a secondary source, not a guideline study.	

Antimony Trioxide CASRN 1309-64-4			
PROPERTY/ENDPOINT	DATA	REFERENCE	DATA QUALITY
PROFERITIENDFOINT	Wistar rats (50 females/group) and Sinclair S-1 miniature pigs (3 females/group) to 0, 1.9, or 5.0 mg/m³ (duration-adjusted concentrations = 0, 0.3, and 0.9 mg/m³, respectively) antimony trioxide for 6 hours/day, 5 days/week, 1 year. Particle size was 0.44 and 0.40 microns for the low and high concentrations, respectively. Survival, hematology and clinical chemistry were not affected by exposure for either species. Lung weights were increased and pulmonary focal fibrosis, adenomatous hyperplasia, multinucleated giant cells, cholesterol clefts, pneumonocyte hyperplasia, and pigmented macrophages were observed. Necropsy revealed pulmonary discoloration and increased alveolar-intralveolar macrophages in both exposure groups, while focal subacute-chronic interstitial inflammation and granulomatous inflammation observed in the high-exposure group. LOAEL = 1.9 mg/m³ (0.0019 mg/L, lowest concentration tested)	IRIS, 2002	Reported in a secondary source. Study conducted prior to the implementation of guideline studies developed from standardized methodologies.

Antimony Trioxide CASRN 1309-64-4			
PROPERTY/ENDPOINT	DATA	REFERENCE	DATA QUALITY
TROI ERIT/ENDI ONI	Wistar rats, male and female, dietary exposure of 0, 1,000, 5,000, or 20,000 ppm (male: 0, 84, 421, 1,686 mg/kg-day; female: 0, 97, 494, 1,879 mg/kg-day) for 90 days. In high-dose males: increased triglycerides, red blood cells (RBC), and urine volume; decreased alkaline phosphatase activity. In high-dose females: increased RBC, urine volume, serum cholesterol, and aspartate and alanine aminotransferase; decreased alkaline phosphatase activity (mid-dose too) and urine specific gravity. NOAEL = 94 mg/kg/day LOAEL = 20,000 ppm (1,879 and 1,686	NTP, 2005	Reported in a secondary source.
	mg/kg/day in females and males, respectively) Male Wistar rats, dietary exposure, 500 or 1,000 mg antimony trioxide/kg/day, 24 weeks. Decreased red blood cell count; increased serum glutamic oxaloacetic transaminase LOAEL=500 mg/kg/day	NTP, 2005	Reported in a secondary source, study details and test conditions were not provided.
	Rats (strain and sex not given), dietary exposure, 670 mg antimony trioxide/kg/day, 12 weeks. Decreased weight gain, spleen weight, and heart weight; increased lung weight LOAEL = 670 mg/kg/day (only dose tested)	NTP, 2005	Reported in a secondary source, study details and test conditions were not provided.

Antimony Trioxide CASRN 1309-64-4							
PROPERTY/ENDPOINT	DATA	REFERENCE	DATA QUALITY				
	Rats (strain and sex not given), dietary exposure, 420–490 mg antimony trioxide/kg/day, 24 weeks. Decreased weight gain, decreased RBC and cloudy swelling in hepatic cords. LOAEL = 418 mg/kg/day	ATSDR, 1992; NTP, 2005	Reported in a secondary source, study details and test conditions were not provided.				
Skin Sensitization	LOW: Antimony trioxide was not sensit	tizing in guinea pigs.					
Skin Sensitization	Not sensitizing to guinea pigs.	OECD SIAP, 2008	Reported in a secondary source, limited study details provided.				
Respiratory Sensitization	No data located.						
Respiratory Sensitization			No data located.				
Eye Irritation	LOW: Antimony trioxide is mildly irritating to rabbit eyes.						
Eye Irritation							
	Instillation of 34.5–83.6 mg antimony	ATSDR, 1992	Reported in a secondary source,				
	(as antimony trioxide) into the eyes of		limited study details provided.				
	rabbits did not produce irritation.	,					
	Two studies showed reversible mild eye	OECD SIAP, 2008	Reported in a secondary source,				
	irritation in rabbits.		limited study details provided.				
Dermal Irritation	MODERATE: Antimony trioxide is rep		workers, but no data were				
	located regarding skin irritation studies						
Dermal Irritation	Human case study reports have indicated	OECD SIAP, 2008	Reported in a secondary source,				
	that antimony trioxide may cause		human case study reports.				
	dermatitis on damp skin; irritation						
	associated with sweat ducts.						
Endocrine Activity	No data located.						
			No data located.				

Antimony Trioxide CASRN 1309-64-4									
PROPI	ERTY/ENDPOINT	DATA	DATA REFERENCE DAT						
Immunotoxicity		Inhalation exposure to antimony trioxide caused decreased white blood counts and splenic hypertrophy and hyperplasia in guinea pigs.							
	Immune System Effects	24 guinea pigs were exposed to 45.4 mg/m³ antimony trioxide dust (approximately 38.1 mg antimony/m³) 2 hours/day, 7 days/week for 2 weeks followed by 3 hours/day for 8–265 days. Particle size was assumed to be <1 micron. Decreased white blood counts and splenic hypertrophy and hyperplasia were seen in about 50% of the exposed animals. LOAEC = 45.4 mg/m³ (0.045 mg/L)	IRIS, 2002	Reported in a secondary source, no study details and test conditions were provided. Only one concentration tested.					
		ECOTOXICITY							
ECOSAR Class		Not applicable.							
Acute Toxicity		MODERATE: Based on an experimenta Sb/L in <i>Chlorohydra viridissima</i> would i be suitable for determining hazard designaphnia exceed the water solubility of the	ndicate a HIGH hazard designatio gnations. Other experimental aqua	on; however, this species may not atic toxicity values for fish and					
Fish LC ₅₀		Lepomis macrochirus 96-hour LC ₅₀ >530 mg/L	ECOTOX	Inadequate; data exceeds measured water solubility of compound; limited data make it difficult to determine whether the data refer to antimony ion or antimony trioxide.					
		Danio rerio 96-hour LC ₅₀ >1,000 mg/L	IUCLID, 2000	Inadequate; data exceeds measured water solubility of compound; limited data make it difficult to determine whether the data refer to antimony ion or antimony trioxide.					

Antimony Trioxide CASRN 1309-64-4							
PROPERTY/ENDPOINT	DATA	REFERENCE	DATA QUALITY				
	Pimephales promelas 96-hour LC ₅₀ > 80 mg/L	ECOTOX	Inadequate; data exceeds measured water solubility of compound; limited data make it difficult to determine whether the data refer to antimony ion or antimony trioxide.				
	<i>Pimephales promelas</i> 96-hour LC ₅₀ = 14.4 mg Sb/L	EU RAR, 2008	Reported in a secondary source. Test substance identified as SbCl ₃ .				
	Pagrus major 96-hour $LC_{50} = 12.4 \text{ mg}$ Sb/L	EU RAR, 2008	Reported in a secondary source. Test substance identified as SbCl _{3.}				
Daphnid LC ₅₀	Daphnia magna 48-hour EC ₅₀ = 423 mg/L	ECOTOX	Inadequate; data exceeds measured water solubility of compound; limited data make it difficult to determine whether the data refer to antimony ion or antimony trioxide.				
	Daphnia magna 48-hour EC ₅₀ >1,000 mg/L	IUCLID, 2000	Inadequate; data exceeds measured water solubility of compound; limited data make it difficult to determine whether the data refer to antimony ion or antimony trioxide.				
	Daphnia magna 48-hour LC ₅₀ = 12.1 mg Sb/L	EU RAR, 2008	Reported in a secondary source.				
	Chlorohydra viridissima (hydra), 96- hour LC ₅₀ = 1.77 – 1.95 mg Sb/L; measured filtered)	EU RAR, 2008	Reported in a secondary source. Test substance identified as SbCl ₃				
Green Algae EC ₅₀	Pseudokirchneriella subcapitata 72-hour $EC_{50} = 0.73$ mg /L (based on chlorophyll A concentration)	ECOTOX	Inadequate; reported in a secondary source; not a traditional endpoint for determining hazard concern; <i>Pseudokirchneriella subcapitata</i> is, more recently known as <i>Raphidocelis subcapitata</i> .				

Antimony Trioxide CASRN 1309-64-4							
PROPERTY/ENDPOINT	DATA	REFERENCE	DATA QUALITY				
	Raphidocelis subcapitata 72-hour EC ₅₀ > 36.6 mg Sb/L (growth rate) NOEC = 2.11 mg Sb/L	EU RAR, 2008	Reported in a secondary source. Test substance identified as SbCl ₃				
	Raphidocelis subcapitata 72-hour EC ₅₀ > 2.4 mg Sb/L (growth rate) NOEC = 0.396 mg Sb/L LOEC = 1.32 mg Sb/L	EU RAR, 2008	Reported in a secondary source. Test substance identified as Sb_2O_3				
	Lemma minor 96-hour $EC_{50} > 25.5$ mg Sb/L; NOEC = 12.5 mg Sb/L LOEC = 25.5 mg Sb/L (reduction in frond production)	EU RAR, 2008	Reported in a secondary source. Test substance identified as SbCl ₃				
Chronic Aquatic Toxicity	MODERATE: Based on experimental I	OECs ranging from 2.31 to 4.50	mg Sb/L in fish and daphnia.				
Fish ChV	Pimephales promelas 28-day NOEC= 2.31 mg/L; LOEC 4.50 mg Sb/L (growth – weight)	EU RAR, 2008	Reported in a secondary source. Test substance identified as SbCl ₃				
	Pimephales promelas 28- day NOEC= 1.13 mg/L (growth – length); LOEC = 2.31 mg Sb/L.	EU RAR, 2008	Reported in a secondary source. Test substance identified as SbCl ₃				
	Pimephales promelas 28- day NOEC >0.0075 mg Sb/L (growth)	EU RAR, 2008	Reported in a secondary source. There were no effects reported at the highest dose tested. Test substance identified as Sb ₂ O ₃				
Daphnid ChV	Daphnia magna 21-day NOEC = 1.74 mg Sb/L; LOEC = 3.13 mg Sb/L	EU RAR, 2008	Reported in a secondary source. Test substance identified as SbCl ₃				
	Daphnia ChV = 3.8 mg/L (Estimated)	EPI; Professional judgment	Based on SARs (not computerized) developed for confidential antimony salts.				
Green Algae ChV			No data located.				
	ENVIRONMENTAL I	FATE					

4-102

Antimony Trioxide CASRN 1309-64-4							
PROPERTY/ENDPOINT DATA REFERENCE DATA QU							
Transport		The limited mobility observed under experimental conditions and the low vapor pressure indicates antimony trioxide is anticipated to partition predominantly to soil and sediment. It will not volatility water. Soil mobility and sediment adsorption tests indicate that antimony trioxide will be immobiled and therefore will not be expected to migrate into groundwater.					
	Henry's Law Constant(atm-m³/mole)	<10 ⁻⁸ (Estimated)	Professional judgment	Cutoff value for non volatile compounds. This inorganic compound is not amenable to available estimation methods.			
	$\label{eq:sediment/Soil} Sediment/Soil \\ Adsorption/Desorption \\ Coefficient-K_{oc}$	No significant evidence of mobility in sand, clay, or sandy and silt loams when tested at 100-µL concentration after 24 hours (Non-TSCA Protocol/Guideline) (Measured)	EPA, 2006; EPA, 2011	Although not a guideline study, the data suggest that antimony trioxide will have a $K_{\rm oc}$ above >30,000, the SF guidance cutoff value for nonmobile substances.			
	Level III Fugacity Model			Not all input parameters for this model were available to run the estimation software (EPI).			
Persistence		HIGH: Antimony trioxide is an inorganithe environment for more than 180 days Based on water solubility studies under resulting in the release of antimony ions states. Additionally, results from a pure may be oxidized by bacteria. Antimony conditions. Antimony trioxide does not c significant wavelengths, and therefore is trioxide under typical environmental contributions.	after release, resulting in a very his a range of pH values, antimony trice and, depending on pH, be oxidized culture study using autotrophic batrioxide is not anticipated to under ontain functional groups expected not expected to photolyze. No degree	igh persistence hazard assignment. oxide is expected to slowly dissolve I or reduced to other oxidation octerium indicate that antimony go hydrolysis under environmental to absorb light at environmentally			
Water	Aerobic Biodegradation			No data located.			
	Volatilization Half-life for Model River			No data located.			
	Volatilization Half-life for Model Lake			No data located.			

	Antimony Trioxide CASRN 1309-64-4							
PROPERTY	//ENDPOINT	DATA	REFERENCE	DATA QUALITY				
	Aerobic Biodegradation	Autotrophic bacteria, <i>Stibiobacter</i> senarmontii, were grown in a mineral medium containing antimony trioxide during a pure culture study. Antimony trioxide was oxidized at rates of 45.5–51.6 and 13.5–19.3 mg/month for senarmonite and valentinite, respectively; little oxidation occurred in the sterile medium. (Measured)	EPA, 1985	Nonguideline study that demonstrated that the half-life of antimony trioxide is anticipated to be >180 days.				
	Anaerobic Biodegradation			No data located.				
	Soil Biodegradation w/ Product Identification			No data located.				
	Sediment/Water Biodegradation	10 and 100 ppm antimony trioxide with added nutrients were incubated with natural bottom sediment from Puget Sound under aerobic or anaerobic conditions for up to 120 days. Three organoantimony biotransformation products were found in solution after 60 days. Two of these were identified as methylstibonic acid and dimethylstibonic acid. No determination of rate or conditions affecting the transformation was made. However, it was estimated that much less than 0.1% of the antimony present was transformed. (Measured)	ATSDR, 1992	Nonguideline study reported in a secondary source that demonstrated limited biodegradation.				
Air	Atmospheric Half-life			No data located.				

		Antimony Trioxide CASRN	1309-64-4					
PROPERT	Y/ENDPOINT	DATA	REFERENCE	DATA QUALITY				
Reactivity Photolysis		Not a significant fate process (Estimated)	Boethling and Mackay, 2000; Professional judgment	The substance does not contain functional groups that would be expected to absorb light at environmentally significant wavelengths.				
	Hydrolysis	Reacts with acids producing Sb ³⁺ compounds and bases producing [Sb(OH) ₄] (Measured)	Umwelt Bundes Amt, 2001	Although hydrolysis may occur upon contact with strong acids or bases, these data do not address the potential for hydrolysis under environmental conditions.				
Environmental Half-I	Life	>180 days (Estimated)	Professional judgment	Antimony trioxide is an inorganic compound. Antimony ions, oxides, or hydroxides are expected to be found in the environment >180 days after release.				
Bioaccumulation		LOW: Antimony trioxide is an inorganic compound and is not expected to bioaccumulate.						
	Fish BCF	<100 (Estimated)	Professional judgment	Antimony oxide is an inorganic				
		No reliable bioaccumulation or bioconcentration studies located.	OECD SIAP, 2008	compound and is not anticipated to bioaccumulate or bioconcentrate.				
	BAF	<100 (Estimated)	Professional judgment	This inorganic compound is not amenable to available (Q)SAR models.				
	Metabolism in Fish			No data located.				
		ENVIRONMENTAL MONITORING AN	ND BIOMONITORING					
Environmental Monit	coring	Antimony trioxide has been detected in dust samples collected downwind from a copper smelting plant in Washington state (Crecelius et al., 1975). Antimony is thought to oxidize to antimony trioxide in combustion incineration processes (EU RAR, 2008). Antimony trioxide is found naturally occurring in ores such as senar valentinite and exitelite (Canada, 2010).						
Ecological Biomonito	ring	No data located.						

Antimony Trioxide CASRN 1309-64-4								
PROPERTY/ENDPOINT	DATA REFERENCE DATA QUALIT							
	Women working in an antimony metallurgi antimony, and antimony pentasulfides were plant workers had ten times the antimony coperformed on urine, breast milk, placental the chemical was not included in the NHANES antimony has been found in fetal liver as we blood (EU RAR, 2008).	e compared with a similar group of woncentration in their blood compared issue, amniotic fluid and umbilical componitoring report (CDC, 2011).	romen not exposed to antimony. The I to controls; additional sampling ord blood samples (EPA, 1985). This Additionally, it was reported that					



ATSDR (Agency for Toxic Substances and Disease Registry). Toxicological profile for antimony and compounds. 1992.

Boethling, R.; McKay, D. *Handbook of Property Estimation Methods for Chemicals, Environmental Health Sciences*. Boca Raton: Lewis Publishers. **2000**.

Canada. Environment Canada Health Canada *Screening Assessment for the Challenge for Antimony trioxide*. **2010.** http://www.ec.gc.ca/ese-ees/9889ABB5-3396-435B-8428-F270074EA2A7/batch9_1309-64-4_en.pdf (accessed on May 16, 2011).

Crecelius E.; Bothner, M.; Carpenter, R. Geochemistries of arsenic, antimony, mercury, and related elements in sediments of Puget Sound. *Environ. Sci. Technol.* **1975**, 9(4):325-33 as cited in EPA; Health and environmental effects profile for antimony oxides. 1985. EPA 600/x-85/271.

CDC (Centers for Disease Control and Prevention). *Fourth National Report on Human Exposure to Environmental Chemicals, Updated Tables.* Department of Health and Human Services. **2011.** http://www.cdc.gov/exposurereport/pdf/Updated_Tables.pdf as of May 10, 2011.

ECOTOX database. U.S. Environmental Protection Agency. http://cfpub.epa.gov/ecotox/. (Accessed May 16, 2011).

ECHA (European Chemicals Agency). 2011. http://apps.echa.europa.eu/registered/registered-sub.aspx#search.

ELF Atochem North America Inc. Initial submission: Acute toxicity studies of antimony oxide. . U.S. EPA/OPTS OTS0555447. 1992.

EPA. TSCA Section 4 Chemicals; Antimony Compounds. http://www.epa.gov/oppt/chemtest/pubs/antim.pdf 2006.

EPA. Health and environmental effects profile for antimony oxides. 1985. EPA 600/x-85/271

[SF Assessment Guidance] EPA (Environmental Protection Agency). Sustainable Futures Summary Assessment. *Assessment of Discrete Organic Chemicals*. U.S. Environmental Protection Agency: Washington D.C. **2011**. http://www.epa.gov/oppt/sf/pubs/iad_discretes_092011.pdf

EPI (*EPIWIN/EPISUITE*) Estimations Programs Interface for Windows, Version 4.00. U.S. Environmental Protection Agency: Washington D.C. http://www.epa.gov/opptintr/exposure/.

ERMA (Environmental Risk Management Authority). New Zealand. HSNO Chemical Classification Information Database (Antimony trioxide). **2011.** www.ermanz.govt.nz.

European chemical Substances Information System (ESIS) Classification, Labeling and Packaging of Dangerous Substances Annex VI to Regulation (EC) No 1272/2008 [Online] available at: http://ecb.jrc.ec.europa.eu/esis/index.php?PGM=cla as of January 19, **2012**.

EU RAR. Draft European Union Risk Assessment Report for Diantimony Trioxide. **2008**. http://esis.jrc.ec.europa.eu/doc/existing-chemicals/risk_assessment/REPORT/datreport415.pdf as of March 14, 2012.

IUCLID. Dataset for diantimony trioxide. European Commission – European Chemicals Bureau. 2000

ICSC. IPCS INCHEM. Antimony trioxide. http://www.inchem.org/documents/icsc/icsc/eics0012.htm. 2005.

International Antimony Oxide Industry Association. TSCA Section 8(e) Notification on Antimony Oxide (CAS No. 1309-64-4). Doc. No. 8EHQ-04-15523. Received by U.S. EPA OPPT Feb. 4, 2004.

IRIS (Integrated Risk Information System). Toxicological review of antimony trioxide (1309-64-4). **2002.** http://www.epa.gov/iris/subst/0676.htm (accessed on May 16, 2011).

Lide, D. R., ed. CRC Handbook of Chemistry and Physics, 88th edition, CRC Press: Boca Raton. 2008.

Monsanto Co. Initial submission: Letter from Monsanto Co to USEPA regarding toxicity studies of antimony trioxide with attachments and letter dated 081392. 1992. U.S. EPA/OPTS OTS0570571

Newton P., Bolte H., Daly I., et al. Subchronic and chronic inhalation toxicity of antimony trioxide in the rat. Fundam. Appl. Toxicol. **1994**. 22:561-576.

NRC (National Research Council). Subcommittee on Flame-Retardant Chemicals; *Toxicological risks of selected flame retardant chemicals*. Washington D.C.: National Academy Press **2000**.

NTP (National Toxicology Program). Antimony Trioxide. Brief review of toxicological literature. 2005.

NTP (National Toxicology Program). Database search application; micronucleus: study summary. [Online] Available online at: http://ntp-

apps.niehs.nih.gov/ntp_tox/index.cfm?current%5Fstrain%5Fid=B6C3F1&activetab=summary&endpointlist=MN&fuseaction=micron_ucleus%2EmicronucleusData&cas%5Fno=1309%2D64%2D4&study%5Fno=G10676B as of May 16, 2011.

OECD SIDS Initial Assessment Profile (SIAP) **2008.** http://webnet.oecd.org/Hpv/UI/handler.axd?id=13e93c97-6605-4eac-961f-8af23cc6ad32 (access on May 16, 2011).

O'Neil, M.; Heckelman, P.E.; Koch, C.B.; et al. eds. e-Merck Index. 14th ed. Basic Search. Whitehouse Station, NJ: Merck & Co., Inc. 2011. https://themerckindex.cambridgesoft.com/TheMerckIndex/index.asp (accessed on May 16, 2011).

Sax, N.I. Dangerous properties of industrial materials. 5th ed. New York: Van Nostrand Rheinhold, 1979.

SPARC. *SPARC On Line Calculator pKa/property server*. Ver 4.5 September, 2009. Available from, http://ibmlc2.chem.uga.edu/sparc/ (accessed on March 14, 2012).

Umwelt Bundes Amt. Substituting Environmentally Relevant Flame Retardants: Assessment Fundamentals. Results and summary overview. Environmental Research of the Federal Ministry of the Environment, Nature Conservation and Nuclear Industry. Berlin, **2001**.

Bis(hexachlorocyclopentadieno) Cyclooctane

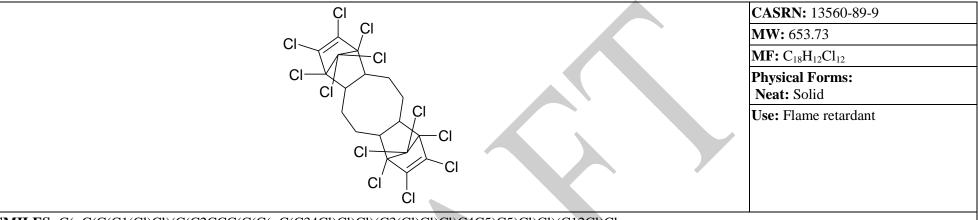
Screening Level Hazard Summary

This table only contains information regarding the inherent hazards of flame retardant chemicals. Evaluation of risk considers both the hazard and exposure associated with substance including combustion and degradation byproducts. The caveats listed in the legend and footnote sections must be taken into account when interpreting the hazard information in the table below.

VL = Very Low hazard L = Low hazard M = Moderate hazard H = High hazard VH = Very High hazard — Endpoints in colored text (VL, L, M, H, and VH) were assigned based on empirical data. Endpoints in black italics (VL, L, M, H, and VH) were assigned using values from estimation software and professional judgment. § Based on analogy to experimental data for a structurally similar compound.

					Í	Human	Health	Effects					_	iatic icity		nmental ate
Chemical	CASRN	Acute Toxicity	Carcinogenicity	Genotoxicity	Reproductive	Developmental	Neurological	Repeated Dose	Skin Sensitization	Respiratory Sensitization	Eye Irritation	Dermal Irritation	Acute	Chronic	Persistence	Bioaccumulation
Bis(hexachlorocyclopentadieno) Cyclooctane	13560-89-9	L	M [§]	M^{\S}	VL	VL	L	M	L		VL	L	L	L	VH	Н

Bis(hexachlorocyclopentadieno) Cyclooctane



SMILES: C(=C(C(C1(C1)C1)(C(C2CCC(C(C(=C(C34C1)C1)C1)(C3(C1)C1)C1)C4C5)C5)C1)C1)(C12C1)C1

Synonyms: 1,4:7,10-Dimethanodibenzo[a,e]cyclooctene, 1,2,3,4,7,8,9,10,13,13,14,14-dodecachloro-1,4,4a,5,6,6a,7,10,10a,11,12,12a-dodecahydro- (TSCA Inventory); 1,2,3,4,7,8,9,-10,13,13,14,14-Dodecachloro-1,4,4a,5,6,6a,7,10,10a,11,12,12a-dodechydro-1,4:7,10-dimethanodibenzo[a,e]cyclooctene; 1,4:7,10-Dimethanodibenzo(a,e)cyclooctene,1,2,3,4,7,8,9,10,13,13,14,14-dodecachloro-1,4,4a,5,6,6a,7,10,10a,11,12,12a-dodecahydro-; 1,6,7,8,9,14,15,16,17,17,18,18-Dodecachloropentacyclo(12.2.1.16,9.02,13.05,10)octadeca-7,15-diene; Bis(hexachlorocyclopentadieno)cyclooctane; Dechlorane Plus 25; Dechlorane Plus 2520; Dechlorane Plus 35; Dechlorane Plus 515;

Dodecachlorododecahydrodimethanodibenzocyclooctane; Dodecachlorododecahydrodimethanodibenzocyclooctene; Dodecachloropenta-cycloctadeca-7,15 diene

Chemical Considerations: This is a discrete organic chemical with a MW below 1,000. EPI v 4.0 was used to estimate physical/chemical and environmental fate values due to an absence of experimental data. Measured values from experimental studies were incorporated into the estimations.

Polymeric: No

Oligomers: Not applicable

Metabolites, Degradates and Transformation Products: None

Analogs: Chlordane (57-74-9), decabromodiphenyl ether (1163-19-5,

organochlorine pesticides, and confidential structures

Endpoint(s) using analog values: Carcinogenicity, Genotoxicity, Repeated Dose

Analog Structures:

Br Br Br Br Br

Chlordane (57-74-9)

Decabromodiphenyl ether (1163-19-5)

Structural Alerts: Aliphatic halogenated hydrocarbons, cyclic halogenated hydrocarbons for neurotoxicity, and chlorinated hydrocarbons for reproductive toxicity (U.S. EPA, 2011a).

Risk Phrases: Not classified by Annex I Directive 67/548/ EEC & IUCLID (Pakalin, 2007).

Hazard and Risk Assessments: Risk assessment completed for bis(hexachlorocyclopentadieno) cyclooctane by the European Chemicals Bureau in 2007 (Pakalin, 2007).

U.S. EPA TSCA Regulatory Status: This chemical is listed on the non-confidential Toxic Substances Control Act (TSCA) Inventory.

Bis(hexachlorocyclopentadieno) Cyclooctane CASRN 13560-89-9									
PROPERTY/ENDPOINT	DATA	REFERENCE	DATA QUALITY						
PHYSICAL/CHEMICAL PROPERTIES									
Melting Point (°C)	Decomposes at 350°C (Measured)	Occidental Chemical Company, 2009	Material decomposes before melting.						
Boiling Point (°C)	Decomposes at 350°C (Measured)	Occidental Chemical Company, 2009	Material decomposes before boiling.						
Vapor Pressure (mm Hg)	<10 ⁻⁸ (Estimated)	EPI; EPA, 2011b	Cutoff value for nonvolatile compounds according to SF assessment guidance.						
	0.006 at 200°C (Measured)	Occidental Chemical Company, 2009	Value reported at an elevated temperature.						
Water Solubility (mg/L)	4.4x10 ⁻⁵ (Measured)	Occidental Chemical Company, 2009	Adequate, nonguideline study.						
	2.49x10 ⁻⁴ (Measured)	Occidental Chemical Company, 2009							
	2.07x10 ⁻⁴ to 5.72x10 ⁻⁴ (Measured)	Chou et al., 1979							
$\operatorname{Log} \mathbf{K}_{\operatorname{ow}}$	>10 (Estimated)	EPI; EPA, 2011b	Cutoff value used according to SF assessment guidance.						
Flammability (Flash Point)	Non flammable (Estimated)	Professional judgment	No data located; based on its use as a flame retardant.						
Explosivity	Not expected to form explosive mixtures with air (Estimated)	Professional judgment	No data located; based on its use as a flame retardant.						
Pyrolysis			No data located.						
рН	Not applicable	Professional judgment	Does not contain functional groups that are expected to ionize in environmental conditions.						
pK_a	Not applicable	Professional judgment	Does not contain functional groups that are expected to ionize in environmental conditions.						

Bis(hexachlorocyclopentadieno) Cyclooctane CASRN 13560-89-9								
PROPE	RTY/ENDPOINT	DATA	REFERENCE	DATA QUALITY				
HUMAN HEALTH EFFECTS								
Toxicokinetics		As a neat material, bis(hexachlorocyclopentadieno) cyclooctane is estimated to not be absorbed through skin and it is also estimated to have poor skin absorption when in solution. This compound is expected poorly absorbed via the lungs and gastrointestinal tract. Bis(hexachlorocyclopentadieno) cyclooctane is easily absorbed in the gastrointestinal tract with 93-98% of an administered dose excreted through the unchanged. Plasma levels peaked at 10 hours after administration; the highest levels of bis(hexachlorocyclopentadieno) cyclooctane were found in the liver, where metabolism is thought to taplace, and in the ovaries. Bis(hexachlorocyclopentadieno) cyclooctane is excreted slowly if it is absorbed						
Dermal Absorption				No data located.				
Absorption, Distribution, Metabolism & Excretion	Oral, Dermal, or Inhaled	Not absorbed through the skin as the neat material; poor skin absorption if in solution; poor absorption from the lung and gastrointestinal tract. (Estimated) In a toxicokinetic study, most excretion occurred through the feces unchanged (93-98%), less than 0.1% was excreted in urine and 0.004% excreted in expired air; plasma levels peaked at 10 hours, and tissue levels did not increase proportionally with dose; after 4 days, 26% of radiolabeled chemical was remaining in carcass; the highest levels were found in the ovaries and liver.	Professional judgment IUCLID, 2003	Based on closely related confidential analogs with similar structures, functional groups, and physical/chemical properties. Guideline study.				
	Oral	In a toxicokinetic study in rats, very little of the chemical is absorbed in the gastro-intestinal tract; 95% of administered radioactive dose was excreted in the feces; the small amount of chemical that did absorb was then excreted slowly; after absorption, the highest amount was found in the liver where metabolism takes place.	Chou et al., 1979	Unpublished study, but sufficient study details reported.				

Bis(hexachlorocyclopentadieno) Cyclooctane CASRN 13560-89-9								
PROPE	RTY/ENDPOINT	DATA	REFERENCE	DATA QUALITY				
Acute Mammalia	n Toxicity	LOW: Based on the acute oral and dermal toxicity values $>3,160$ mg/kg in rats and $>8,000$ mg/kg in rabbits, respectively. Although the acute inhalation study in rats produced no deaths, the LC ₅₀ value of >2.25 mg dust/L air (highest concentration tested) was not included in the hazard call because there is uncertainty regarding the potential for adverse effects between 2.25 and 5 mg/L.						
Acute Lethality	Oral	Rat (Shermal-Wistar) oral LD ₅₀ >25,000 mg/kg; no mortalities at highest dose tested (25,000 mg/kg) Rat (Sprague-Dawley) oral LD ₅₀ >3,160 mg/kg; no mortalities at the highest dose tested (3,160 mg/kg)	IUCLID/Occidental Chem Corp., 1992 IUCLID, 2003	Not specified as a guideline study, but follows general OECD guidelines. Not specified as a guideline study and reported in a secondary source, but follows general OECD guidelines.				
	Dermal	Rabbit dermal LD ₅₀ >8,000 mg/kg; no mortalities at highest dose tested (8,000 mg/kg)	IUCLID/Occidental Chem Corp., 1992	Not specified as a guideline study, but follows general OECD guidelines.				
	Inhalation	Rat inhalation 1-hour LC ₅₀ >300 mg dust /L air; no mortalities at highest dose tested (300 mg dust /L air) Rat inhalation 4-hour LC ₅₀ >2.25 mg	IUCLID, 2003 IUCLID/Occidental Chem	Limited study details reported in a secondary source; not the preferred 4-hour exposure. Not specified as a guideline study,				
		dust/L air (2,250 mg/m³); no mortalities at highest dose tested (2.25 mg dust/L air)	Corp., 1992	but follows general OECD guidelines.				
Carcinogenicity		MODERATE: There is potential for carcinogenicity based on analogy to chlordane and decabromodiphenyl ether, the latter for expression of adverse effects in longer term studies. No carcinogenicity data regarding exposure to Bis(hexachlorocyclopentadieno) cyclooctane located.						
	OncoLogic Results			Not amenable to available estimation method.				
	Carcinogenicity (Rat and Mouse)	There is potential for oncogenicity. (Estimated by analogy)	Professional judgment	Estimated by analogy to chlordane.				

Bis(hexachlorocyclopentadieno) Cyclooctane CASRN 13560-89-9				
PROPERTY/ENDPOINT		DATA	REFERENCE	DATA QUALITY
	Combined Chronic	Potential for carcinogenicity; increased incidence of neoplastic nodules of the liver in rats; equivocal evidence of increased incidences of hepatocellular adenomas or carcinomas and thyroid gland follicular cell adenomas or carcinomas in male mice. (Estimated by analogy)	Professional judgment	Estimated based on the high potential for bioaccumulation and by analogy to observations on decabromodiphenyl ether where adverse effects were not present in 90-day studies but were expressed following chronic exposure in a NTP study. No data located.
	Toxicity/ Carcinogenicity			No data located.
Genotoxicity		MODERATE: There is estimated to be an uncertain potential for mutagenicity based on analogy to chlordane. Bis(hexachlorocyclopentadieno) cyclooctane did not cause mutations in bacterial cells or mammalian cells <i>in vitro</i> . A moderate hazard designation is assigned because of the uncertain potential for genotoxicity based on chlordane and because there were no data located regarding the potential for bis(hexachlorocyclopentadieno) cyclooctane to cause chromosomal aberrations.		
	Gene Mutation in vitro	Uncertain potential for mutagenicity (Estimated by analogy) Negative, Ames assay in <i>Salmonella typhimurium</i> strains TA98, TA100, TA1535, TA1537, TA1538 with and without metabolic activation.	Professional judgment IUCLID, 2003	Estimated by analogy to chlordane. Not specified as a guideline study and reported in a secondary source, but follows general OECD guidelines.
		Negative, Mouse lymphoma assay in L5178Y TK +/- cells with and without metabolic activation.	IUCLID, 2003	Not specified as a guideline study and reported in a secondary source, but follows general OECD guidelines.
	Gene Mutation in vivo			No data located.
	Chromosomal Aberrations in vitro			No data located.
	Chromosomal Aberrations in vivo DNA Damage and Repair			No data located. No data located.

Bis(hexachlorocyclopentadieno) Cyclooctane CASRN 13560-89-9				
PROPERTY/ENDPOINT	DATA	REFERENCE	DATA QUALITY	
Other (Mitotic Gene Conversion)			No data located.	
Reproductive Effects	``	VERY LOW: Bis(hexachlorocyclopentadieno) cyclooctane did not cause reproductive effects at oral doses as high as 5,000 mg/kg-day in a combined repeated dose/reproduction/developmental toxicity study in rats.		
Reproduction/ Developmental Toxici Screen	ity		No data located.	
Combined Repeated Dose with Reproducti Developmental Toxici Screen		Brock et al., 2010	Guideline study (OECD 422).	
Reproduction and Fertility Effects			No data located.	
Developmental Effects	``	VERY LOW: Bis(hexachlorocyclopentadieno) cyclooctane did not cause developmental effects at oral doses as high as 5,000 mg/kg-day in a combined repeated dose/reproduction/developmental toxicity study in rats.		
Reproduction/ Developmental Toxici Screen			No data located.	

Bis(hexachlorocyclopentadieno) Cyclooctane CASRN 13560-89-9				
PROPERTY/ENDPOINT	DATA	REFERENCE	DATA QUALITY	
Combined Repeated Dose with Reproduction/ Developmental Toxicity Screen	No adverse effects were observed in an oral (gavage) developmental and reproductive toxicity study in male and female rats (exposure to males: 21 days premating, 14 day mating period, and 28 days after completion of mating period; exposure to females: 21 days premating, 14 days mating, and up to 25 days after mating [GD 0–LD 3]; no effects on fetal development through LD 4, and no effects on external and visceral examinations through GD 20. NOEL = 5,000 mg/kg-day (highest dose tested)	Brock et al., 2010	Guideline study (OECD 422).	
Prenatal Development			No data located.	
Postnatal Development			No data located.	

Bis(hexachlorocyclopentadieno) Cyclooctane CASRN 13560-89-9				
PROPERTY/ENDPOINT		DATA	REFERENCE	DATA QUALITY
Neurotoxicity		LOW: Bis(hexachlorocyclopentadieno) cyclooctane did not cause neurotoxic effects at oral doses as high as		
		5,000 mg/kg-day in a combined repeated dose/reproduction/developmental toxicity study in rats.		
Neurotoxici	ty Screening	No adverse effects were observed in a	Brock et al., 2010	Guideline study (OECD 422).
Battery (Ad	lult)	28-day oral (gavage) study in male and		
		female rats; no effects observed in FOB		
		evaluations (activity/arousal, autonomic,		
		neuromuscular, physiological, and		
		sensimotor); a significant lower		
		frequency of urination was observed in		
		females exposed to 750 and 5,000 mg/kg-		
		day, but was not considered biologically		
		significant; a significant increase in		
		rearing counts for males exposed to 1,500		
		mg/kg-day during 20-30-min. trials, but		
		was considered not to be treatment		
		related.		
		NOEL = 5,000 mg/kg-day (highest dose		
		tested)		

Bis(hexachlorocyclopentadieno) Cyclooctane CASRN 13560-89-9				
PROPERTY/ENDPOINT	DATA	REFERENCE	DATA QUALITY	
Repeated Dose Effects	MODERATE: Bis(hexachlorocyclopentadieno) cyclooctane caused adverse liver and lung effects in rats following inhalation exposure to 0.64 mg dust/L (lowest concentration tested). No NOAEL was identified in this study so it is possible that effects could occur at lower concentrations. Bis(hexachlorocyclopentadieno) cyclooctane did not cause systemic effects at oral doses up to 5,000 mg/kg-day in a 28-day combined repeated dose/reproduction/developmental toxicity study in rats, in a 90-day dietary exposure study in rats at concentrations up to 100,000 ppm in the diet, or in a 28-day dermal exposure study in rabbits at doses up to 2,000 mg/kg-day. There is potential for chloracne estimated by analogy to organochlorine pesticides and potential for systemic effects estimated based on the high potential for bioaccumulation and potential for expression of adverse effects in longer term studies by analogy to decabromodiphenyl ether.			
	There is a potential for chloracne. (Estimated by analogy)	Professional judgment	Estimated by analogy to organochlorine pesticides.	
	No adverse effects were observed in a 28-day oral (gavage) study in male and female rats; no effects on in-life parameters (clinical signs, food consumption, body weight), clinical pathology (hematology, coagulation, clinical chemistry), or anatomic pathology (organ weight, abnormalities, microscopic). NOEL = 5,000 mg/kg-day (highest dose tested)	Brock et al., 2010	Guideline study (OECD 422).	

Bis(hexachlorocyclopentadieno) Cyclooctane CASRN 13560-89-9				
PROPERTY/ENDPOINT	DATA	REFERENCE	DATA QUALITY	
	In a 28-day inhalation (dust) study (6 hour/day, 5 day/week) in rats, a significantly increased absolute liver weight with hepatocytomegaly of centrilobular hepatocytes, increased absolute lung weights, and increased numbers of macrophages in the alveoli in both males and females were observed. There were no effects on body weight, signs of toxicity, urinalysis, hematology, clinical chemistry, or gross pathology. LOAEC = 0.64 mg/L (lowest concentration tested)	IUCLID/Occidental Chem Corp. 1992	Not specified as a guideline study, but follows general OECD guidelines.	
	In a 90-day oral (dietary) study in rats, there were no significant treatment-related effects observed; no effects on body or organ weights, urinalysis, clinical chemistry or hematology; there was a non-significant increased absolute and relative liver weights that were not associated with histopathological lesions. NOAEL = 100,000 ppm (highest dose tested)	IUCLID/Occidental Chem Corp. 1992	Not specified as a guideline study, but follows general OECD guidelines.	

Bis(hexachlorocyclopentadieno) Cyclooctane CASRN 13560-89-9			
PROPERTY/ENDPOINT	DATA	REFERENCE	DATA QUALITY
	In a 28-day dermal exposure (5 day/week, on shaved abraded skin) study in rabbits, no significant treatment-related adverse effects were observed. No effects on body weights, urinalysis, hematology, clinical chemistry, gross pathology, or histopathology; a significant decrease in liver and ovary weights were reported in female rats, though there were no associated changes in absolute organ weights or histopathological effects. NOAEL = 2,000 mg/kg-day (highest dose tested)	IUCLID/Occidental Chem Corp. 1992	Not specified as a guideline study, but follows general OECD guidelines.
	Potential for repeated dose effects (Estimated by analogy and bioaccumulation).	Professional judgment	Estimated based on the high potential for bioaccumulation and by analogy to observations on decabromodiphenyl ether where adverse effects were not present in 90-day studies but were expressed following chronic exposure in a NTP study.
Skin Sensitization	LOW: Bis(hexachlorocyclopentadieno) cyclooctane was not a skin sensitizer in one study of Guinea pigs.		
Skin Sensitization	Negative for skin sensitization, Guinea pigs	IUCLID/Brett, 1975	Not specified as a guideline study, but follows general OECD guidelines (modified Buehler).
Respiratory Sensitization	No data located.		
Respiratory Sensitization			No data located.

Bis(hexachlorocyclopentadieno) Cyclooctane CASRN 13560-89-9						
PROPER'	TY/ENDPOINT	DATA	REFERENCE	DATA QUALITY		
Eye Irritation		VERY LOW: Bis(hexachlorocyclopenta		irritant in rabbits .		
	Eye Irritation	Non-irritant, rabbit	IUCLID/Occidental Chem Corp., 1992	Not specified as a guideline study, but follows general OECD guidelines.		
Dermal Irritation		LOW: Estimated not to cause dermal irr	ritation based on expert judgmer	nt.		
	Dermal Irritation	Low potential for dermal irritation. (Estimated)	Expert judgment	Estimated based on expert judgment.		
Endocrine Activity		No data located.				
				No data located.		
Immunotoxicity		No potential immunotoxic effects identif	ied by expert judgment.			
	Immune System Effects			No data located.		
		ECOTOXICITY				
ECOSAR Class		Vinyl/allyl halides				
Acute Toxicity		LOW: Estimated data suggest no effects experimental study details provided are consistent with this hazard call.				
Fish LC ₅₀		Lepomis macrochirus (bluegill) 96-hour $TL_{50} \ge 100 \text{ mg/L}$ - highest dose tested (flow-through conditions)	IUCLID, 2003	Sufficient details were not available to assess the quality of this study (non- GLP, study was given a Klimish code of 3 - invalid).		
		Lepomis macrochirus (bluegill) 96-hour $TL_{50} \ge 100 \text{ mg/L}$ - highest dose tested (static conditions)	IUCLID, 2003	Sufficient details were not available to assess the quality of this study (non-GLP, study was given a Klimish code of 3 - invalid).		
		Fish 96-hour $LC_{50} = 1.89 \times 10^{-6}$ mg/L (Estimated) ECOSAR: vinyl/allyl halides	EPI	NES: The log $K_{\rm ow}$ of 11.27 for this chemical exceeds the SAR) limitation for log $K_{\rm ow}$ of 5.0; NES are predicted for these endpoints.		
		Fish 96-hour LC ₅₀ = 7.2x10 ⁻⁶ mg/L (Estimated) ECOSAR: neutral organic	EPI	NES: The log $K_{\rm ow}$ of 11.27 for this chemical exceeds the SAR limitation for log $K_{\rm ow}$ of 5.0; NES are predicted for these endpoints.		

	Bis(hexachlorocyclopentadieno) Cyclooctane CASRN 13560-89-9							
PROPERTY/ENDPOINT	DATA	REFERENCE	DATA QUALITY					
Daphnid LC ₅₀	Daphnid 96-hour $LC_{50} = 2.07 \times 10^{-8} \text{ mg/L}$	EPI	NES: The log K_{ow} of 11.27 for this					
	(Estimated)		chemical exceeds the SAR					
	ECOSAR: vinyl/allyl halides		limitation for log K _{ow} of 5.0; NES					
			are predicted for these endpoints.					
	Daphnid 96-hour $LC_{50} = 1.27 \times 10^{-5} \text{ mg/L}$	EPI	NES: The log K_{ow} of 11.27 for this					
	(Estimated)	,	chemical exceeds the SAR					
	ECOSAR: neutral organics		limitation for log K _{ow} of 5.0; NES					
			are predicted for these endpoints.					
Green Algae Green Algae EC ₅₀	Green algae 96-hour $EC_{50} =$	EPI	NES: The log K_{ow} of 11.27 for this					
	5.4x10 ⁻⁶ mg/L		chemical exceeds the SAR					
	(Estimated)		limitation for log K _{ow} of 6.4; NES					
	ECOSAR: vinyl/allyl halides		are predicted for these endpoints.					
	Green algae 96-hour $EC_{50} =$	EPI	NES: The log K_{ow} of 11.27 for this					
	0.00025 mg/L		chemical exceeds the SAR					
	(Estimated)		limitation for log K _{ow} of 6.4; NES					
	ECOSAR: neutral organics		are predicted for these endpoints.					
Chronic Aquatic Toxicity	LOW: Estimated data suggest no effects	at saturation (NES) for chronic	aquatic toxicity endpoints.					
Fish ChV	Fish 30-day ChV = 1.31×10^{-8} mg/L	EPI	NES: The log K_{ow} of 11.27 for this					
	(Estimated)		chemical exceeds the SAR					
	ECOSAR: vinyl/allyl halides		limitation for log K _{ow} of 8.0; NES					
			are predicted for these endpoints.					
	Fish 30-day ChV = 5.57×10^{-7} mg/L	EPI	NES: The log K_{ow} of 11.27 for this					
	(Estimated)		chemical exceeds the SAR					
	ECOSAR: neutral organics		limitation for log K _{ow} of 8.0; NES					
			are predicted for these endpoints.					
Daphnid ChV	Daphnid ChV = 6.06×10^{-6} mg/L	EPI	NES: The log K_{ow} of 11.27 for this					
	(Estimated)		chemical exceeds the SAR					
	ECOSAR: neutral organic		limitation for log K _{ow} of 8.0; NES					
			are predicted for these endpoints.					

	Bis(hexachlorocyclopentadieno) Cyclooctane CASRN 13560-89-9						
PROPERTY/ENDPOINT	DATA	REFERENCE	DATA QUALITY				
Green Algae ChV	Green algae ChV = 6.52x10 ⁻⁵ mg/L (Estimated) ECOSAR: vinyl/allyl halides	EPI	Chemical may not be soluble enough to measure this predicted effect; the toxicity value was determined from a predicted SAR using established acute-to-chronic ratios and ECOSAR regression techniques; NES: the log K _{ow} of 11.27 for this chemical exceeds the SAR limitation for log K _{ow} of 8.0; NES are predicted for these endpoints.				
	Green algae ChV = 0.00049 mg/L (Estimated) ECOSAR: neutral organics	EPI	Chemical may not be soluble enough to measure this predicted effect; the toxicity value was determined from a predicted SAR using established acute-to-chronic ratios and ECOSAR egression techniques; NES: the log K _{ow} of 11.27 for this chemical exceeds the SAR limitation for log K _{ow} of 8.0; NES are predicted for these endpoints.				
	ENVIRONMENTAL FA	ATE					
Transport	Based on the Level III fugacity models in bis(hexachlorocyclopentadieno) cycloocta Bis(hexachlorocyclopentadieno) cycloocta Estimated volatilization half-lives indicat Volatilization from dry surface is also not bis(hexachlorocyclopentadieno) cycloocta estimated vapor pressure. Particulates m	ane is expected to partition prima ane is expected to be immobile in e that it will be moderately volat t expected based on its estimated ane is expected to exist solely in that ay be removed from air by wet o	arily to soil. a soil based on its estimated $K_{\rm oc}$. ile from surface water. vapor pressure. In the atmosphere, he particulate phase, based on its				
Henry's Law Constant (atm-m³/mole)	7.4x10 ⁻⁶ (Estimated)	EPI					

	Bis(hexachlorocyclopentadieno) Cyclooctane CASRN 13560-89-9							
PROPER	RTY/ENDPOINT	DATA	REFERENCE	DATA QUALITY				
	$\label{eq:Sediment/Soil} Sediment/Soil \\ Adsorption/Desorption \\ Coefficient-K_{oc}$	>30,000 (Estimated)	EPI; EPA, 2011b	Cutoff value for non mobile compounds according to SF assessment guidance.				
		4,500,000 (Measured)	IUCLID, 2003 (citing from Chou et al., 1979)	Insufficient details were reported to assess the quality of this nonguideline study; however the results are consistent with other high MW, highly halogenated compounds.				
	Level III Fugacity Model	$Air \le 1\%$ (Estimated) Water = 5% Soil = 92% Sediment = 3%	EPI					
Persistence		VERY HIGH: The persistence concern fexperimental degradation studies and es (QSARs). Studies with aerobic and anaer 2-3 to 6 weeks, respectively. Bis(hexachle hydrolysis is not expected to be an important bridgehead locations which renders the important removal process with a measure degradation endpoints suggest a half-life very high persistence. Bis(hexachlorocyclincluding remote Arctic and Antarctic local contents and according to the contents of the cont	timations based on quantitative s robic sewage-sludge microorgani procyclopentadieno) cyclooctane be tant fate process; the two allylic nem resistant to displacement. Phared degradation rate of <10% af i >180 days. Environmental moni lopentadieno) cyclooctane has be	tructure-activity relationships sms reported no biodegradation in has low water solubility and chlorines capable of hydrolysis are otolysis is not expected to be an ter 168 hours. Compiled, these toring data supports a concern for				
Water	Aerobic Biodegradation	0% degradation after 21 days; 0.001 and 100 mg/L bis(hexachlorocyclopentadieno) cyclooctane dilutions made in water inoculated with 2 ml/L settled sewage- sludge containing microorganisms (Measured)	IUCLID, 2003; Occidental Chemical Company, 2009	Adequate, nonguideline study.				
		0% after 14 days; not readily biodegradable (Measured)	IUCLID, 2003; Occidental Chemical Company, 2009	Adequate, nonguideline study.				

		Bis(hexachlorocyclopentadieno) Cycloocta	nne CASRN 13560-89-9	
PROP	ERTY/ENDPOINT	DATA	REFERENCE	DATA QUALITY
	Volatilization Half-life for Model River	8 days (Estimated)	ЕРІ	
	Volatilization Half-life for Model Lake	100 days (Estimated)	EPI	
Soil	Aerobic Biodegradation	<1% degradation after 2 weeks; OECD 301C measuring BOD; 100 ppm bis(hexachlorocyclopentadieno) cyclooctane with 30 ppm activated sludge inoculum (Measured)	MITI, 1998	Adequate, guideline study.
	Anaerobic Biodegradation	Not probable (Anaerobic-methanogenic biodegradation probability model)	EPI	
		0% after 2-6 weeks; Using C-14 labeled bis(hexachlorocyclopentadieno) cyclooctane; with anaerobic sewage sludge inoculum (Measured)	IUCLID, 2003; Occidental Chemical Company, 2009	Nonguideline study; sufficient details were not available to assess the quality of this study.
	Soil Biodegradation w/ Product Identification			No data located.
	Sediment/Water Biodegradation			No data located.
Air	Atmospheric Half-life	5.6 hours (Estimated)	EPI	
Reactivity	Photolysis	Half-life: >24 years (Measured) Reported as <10% after 168 hours	IUCLID, 2003	Adequate; nonguideline study.
	Hydrolysis	Not a significant fate process (Estimated)	Boethling and Mackay, 2000; Professional judgment	The substance does not contain functional groups that would be expected to hydrolyze readily under environmental conditions.
Environmental Half-life		>180 days (Estimated)	EPI; PBT Profiler	Half-life estimated for the predominant compartment, as determined by EPI and the PBT Profiler methodology.

	Bis(hexachlorocyclopentadieno) Cyclooctane CASRN 13560-89-9						
PROPERT	Y/ENDPOINT	DATA	REFERENCE	DATA QUALITY			
Bioaccumulation		HIGH: Estimated BAF and available monitoring data suggest very high potential for bis(hexachlorocyclopentadieno) cyclooctane bioaccumulation.					
Fish BCF		23 to 121 (carp) (Measured); 14 to 96 (bluegill) (Measured)	MITI, 1998	Guideline study measured at a water solubility of 0.0027 mg/L.			
		1.97 at 96 hours to 7.02 at 48 hours Lepomis macrochirus (Measured)	IUCLID, 2003	Nonguideline study.			
	BAF	23,000 (Estimated)	EPI				
	Metabolism in Fish			No data located.			
		ENVIRONMENTAL MONITORING AN	ND BIOMONITORING				
Environmental Monit	toring	Bis(hexachlorocyclopentadieno) cyclooctar the Great Lakes region; in Lake Erie and L along the Pacific coast (Kubota, 1979); in G indoor dust collected from an e-waste recyclet al., 2010); in atmosphere and seawater sa Atlantic, toward Antarctica (Moller et al., 2010)	ake Michigan sediment (Hoh et al. Ottawa, Canada residential indoor cling area and two control areas (re amples taken from East Greenland	dust samples (Zhu et al., 2007); in ural and urban) in South China (Zheng			
Ecological Biomonito	ring	Bis(hexachlorocyclopentadieno) cyclooctane has been detected in archived fish (walleye) samples from Lake Erie (Hoh et al., 2006); fish from Lake Winnipeg and Lake Ontario food webs; five different fish species in South Korea; and plasma of nestling bald eagles (Sverko et al., 2011 citing Tomy, 2007; Kang, 2009 and Venier, 2010).					
Human Biomonitorin	ng	This chemical was not included in the NHANES biomonitoring report (CDC, 2011). Bis(hexachlorocyclopentadieno) cyclooctane was measured in human hair and indoor dust collected from an e-waste recycling area and two control areas in South China (Zheng et al., 2010); it was detected in serum sample in Guiyu and Haojiang, respectively (Ren et al., 2009).					

Boethling, R.S.; Mackay, D. *Handbook of property estimation methods for chemicals: Environmental and health sciences.* Lewis Publishers: Boca Raton, FL, **2000**.

Brett, B. Report to Hooker Chemical Corporation. Skin sensitization tests with five samples in albino Guinea pigs. Industrial Bio-Test Laboratories, Inc. TSCATS submission OTS0205956. **1975**.

Brock, W.J.; Schroeder, R.R.; McKnight, C.A.; et al. Oral repeat dose and reproductive toxicity of the chlorinated flame retardant dechlorane plus. *Int. J. Toxicol.* **2010**, 29(6):582-593.

Chou, T.W.; Liu, D.H.; Mabey, W.R.; et al. Metabolism and environmental screening studies on Dechlorane Plus. Hooker Research Center. TSCATS submission OTS0535793. **1979**.

CDC (Centers for Disease Control and Prevention). Fourth national report on human exposure to environmental chemicals, updated tables. Department of Health and Human Services. **2011.** http://www.cdc.gov/exposurereport/pdf/Updated_Tables.pdf (accessed on May 10, 2011).

EPA (Environmental Protection Agency) Sustainable Futures. *Using NonCancer Screening within the SF Initiative*. Environmental Protection Agency: Washington DC. **2011a**. http://www.epa.gov/opptintr/sf/pubs/noncan-screen.htm#systemic (accessed on February 09, 2011).

[SF Assessment Guidance] EPA (Environmental Protection Agency). Sustainable Futures Summary Assessment. *Assessment of Discrete Organic Chemicals*. U.S. Environmental Protection Agency: Washington D.C. **2011b**. http://www.epa.gov/oppt/sf/pubs/iad_discretes_092011.pdf

EPI (EPIWIN/EPISUITE) Estimations Programs Interface for Windows, Version 4.0. U.S. Environmental Protection Agency: Washington D.C. http://www.epa.gov/opptintr/exposure/.

Hoh, E.; Zhu, L.; Hites, R. Dechlorane Plus, a chlorinated flame retardant, in the Great Lakes. *Environ. Sci. Technol.* **2006**, 40:1184-1189.

IUCLID (International Uniform Chemical Information Database). Dataset for Dechlorane Plus. European Commission – European Chemicals Bureau. **2003**

Kang, J. H.; Kim, J. C.; Chang, Y. S. Dechlorane Plus in fish from urban-industrial rivers. Organohalogen Compd. 2009, 71, 1356–1359.

Kubota, Y. Experience with the chemical substances control law in Japan. Ecotoxicol. Environ. Saf. 1979, 3:256-268

MITI (Japanese Ministry of International Trade and Industry). Biodegradation and bioaccumulation data of existing chemicals based on the CSCL Japan. 1998, Compiled under the supervision of Chemical Products Safety Division, Basic Industries Bureau, Ministry of International Trade & Industry, Japan; Chemicals Inspection & Testing Institute, Japan. Ed.; Japan Chemical Industry Ecology-Toxicology & Information Center. **1998**.

Moller, A.; Xie, Z.; Sturm, R.; et al.; Large-scale distribution of dechlorane plus in air and seawater from the Arctic to Antarctica. *Environ. Sci. Technol.* **2010**, 44(23):8977-8982.

Moller, A.; Xie, Z.; Cai, M.; et al. Polybrominated diphenyl ethers vs. alternate brominated flame retardants and dechloranes from East Asia to the Arctic. *Environ. Sci. Technol.* **2011**, 45(16):6793-6799.

NTP. Toxicology and carcinogenesis studies of decabromodiphenyl oxide (CAS NO. 1163-19-5) in F344/N rats and B6C3F1 mice (feed studies). National Toxicology Program, Research Triangle Park, NC. NIH Publication No. 83-2565. **1986**.Occidental Chem Corp. Initial submission: Letter submitting toxicological reviews on Dechlorane Plus and 2,5-dichlorobenzotrifluoride with attachments. TSCATS submission. OTS0537030. **1992**.

Occidental Chemical Company. Revised test plan and robust summary for Dechlorane Plus. **2009.** http://www.epa.gov/chemrtk/pubs/summaries/dechlorp/c15635tc.htm (accessed on January 6, 2011).

PBT Profiler *Persistent (P)*, *Bioaccumulative (B)*, and *Toxic (T) Chemical (PBT)Profiler*. U.S. Environmental Protection Agency: Washington D.C. www.pbtprofiler.net.

Pakalin, S., Cole, T., Steinkellner, J., et al. Review on production processes of decabromodiphenyl (DECABDE) used in polymeric applications in electrical and electronic equipment, and assessment of the availability of potential alternatives to DECABDE. European Chemicals Bureau. **2007.** http://ecb.jrc.ec.europa.eu/documents/Existing-Chemicals/Review on production process of decaBDE.pdf (accessed on February 08, 2011).

Ren, G.; Yu, Z.; Ma, S.; et al. Determination of Dechlorane Plus in serum from electronics dismantling workers in south china. *Environ. Sci. Technol.* **2009**, 43:9453-9457.

Sverko, E.; Tomy, G.T.; Reiner, E.J.; Li, Y-F.; McCarry, B.E.; Arnot, J.A.; Law, R.J. and A. Hites, R.A. Dechlorane Plus and Related Compounds in the Environment: A Review. *Environmental Science & Technology*. **2011**, 45:5088-5098.

Tomy, G. T.; Pleskach, K.; Ismail, N.; Whittle, D. M.; Helm, P. A.; Sverko, E.; Zaruk, D.; Marvin, C. H. Isomers of Dechlorane Plus in Lake Winnipeg and Lake Ontario food webs. *Environ. Sci. Technol.* 2007, 41, 2249–2254.

Venier, M.; Wierda, M.; Bowerman, W.; et al. Flame retardants and organochlorine pollutants in bald eagle plasma from the Great Lakes region. *Chemosphere* **2010**, 80(10):1234-1240.

Zheng, J.; Wang, J.; Luo, X.; et al. Dechlorane Plus in human hair from an e-waste recycling area in South China: Comparison with dust. *Environ. Sci. Technol.* **2010**, 44:9298-9303.

Zhu J.; Feng Y.; Shoeib M. Detection of Dechlorane Plus in residential indoor dust in the city of Ottawa, Canada. *Environ. Sci. Technol.* **2007**, 41:7694-7698.

Bisphenol A Bis-(diphenyl phosphate), BAPP

Screening Level Hazard Summary

This table only contains information regarding the inherent hazards of flame retardant chemicals. Evaluation of risk considers both the hazard and exposure associated with substance including combustion and degradation byproducts. The caveats listed in the legend and footnote sections must be taken into account when interpreting the hazard information in the table below.

VL = Very Low hazard L = Low hazard M = Moderate hazard H = High hazard VH = Very High hazard — Endpoints in colored text (VL, L, M, H, and VH) were assigned based on empirical data. Endpoints in black italics (VL, L, M, H, and VH) were assigned using values from estimation software and professional judgment. § Based on analogy to experimental data for a structurally similar compound.

The highest hazard designation of a representative component of the oligomeric mixture with MWs <1,000.

			Human Health Effects			Aquatic Toxicity		Environmental Fate								
Chemical	CASRN	Acute Toxicity	Carcinogenicity	Genotoxicity	Reproductive	Developmental	Neurological	Repeated Dose	Skin Sensitization	Respiratory Sensitization	Eye Irritation	Dermal Irritation	Acute	Chronic	Persistence	Bioaccumulation
	-	•														•
Bisphenol A Bis-(diphenyl phosphate), BAPP	181028-79-5	L	L	L	L	$oldsymbol{L}^{\S}$	L	L	L		L	L	L	L	Н	H^{\diamond}

BAPP

SMILES: c1(C(C)(C)c2ccc(OP(=O)(Oc3ccccc3)Oc3ccccc3)cc2)ccc(OP(=O)(Oc2cccc2)Oc2cccc2)cc1 (n = 1; CASRN 5945-33-5)

Synonyms: Phosphoric trichloride, reaction products with bisphenol A and phenol (TSCA Inventory); Phosphoric acid, isopropylidenedi-p-phenylene tetraphenyl ester; 2,2-Bis[4-[bis(phenoxy)phosphoryloxy]phenyl]propane; 4,4'-(Isopropylidenediphenyl) bis(diphenyl phosphate); Bisphenol A bis(diphenyl phosphate); Bisphenol A tetraphenyl diphosphate; BADP; BPADP; Fyrolflex BDP

Phosphoric acid, P,P'-[(1-methylethylidene)di-4,1-phenylene] P,P,P',P'-tetraphenyl ester (TSCA Inventory) for 5945-33-5

Chemical Considerations: This alternative is a polymer. The oligomer where n = 1 (also referred to as CASRN 5945-33-5) has a MW <1,000 and is amenable to EPI v4.0 estimation methods for physical/chemical and environmental fate values in the absence of experimental data. In commerce, CASRN 5945-33-5 is used interchangeably with 181028-79-5 and both represent in practice a substance that is 80+% BAPP with higher homologues (n=1,2 or 3). The higher MW oligomers that have MWs >1,000 are assessed together using the Sustainable Futures (SF) polymer assessment criteria (U.S. EPA, 2010).

Polymeric: Yes

Oligomers: The n = 1 structure comprises 85% of the mixture, with the balance primarily made up of higher oligomers (n = 2, 3, 4, etc.). The commercial mixture

contains triphenyl phosphate as an impurity.

Metabolites, Degradates and Transformation Products: None

Analogs: Confidential compounds

Analog Structures: No structure provided for confidential compounds.

Endpoint(s) using analog values: Developmental effects

Structural Alerts: None

Risk Phrases: For CASRN 5945-33-5 R53- May cause long-term adverse effects in the aquatic environment (ESIS, 2012).

Hazard and Risk Assessments: Risk assessment completed for BAPP by the National Industrial Chemicals Notification and Assessment Scheme (NICNAS NA/869, 2000; NICNAS NA/773, 2000).

U.S. EPA TSCA Regulatory Status: 181028-79-5 was a commenced Premanufacture Notice submission. Both chemicals (181028-79-5 and 5945-33-5) are listed on the non-confidential Toxic Substances Control Act (TSCA) Inventory.

Bisphenol A Bis-(diphenyl phosphate) CASRN 181028-79-5 and 5945-33-5									
PROPERTY/ENDPOINT	DATA	REFERENCE	DATA QUALITY						
PHYSICAL/CHEMICAL PROPERTIES									
Melting Point (°C)	41.3-68.6 (Measured)	Hogg, 1997; NICNAS NA/773, 2000	Results from DSC analysis were originally reported as a boiling point range of 41.3-68.6°C in the NICNAS document. The melting point range is likely from a commercial product or mixture.						
	7 (Measured OECD 102)	Chemtura, 2011	Reported for oligomer where n=1 CASRN 5945-33-5.						
Boiling Point (°C)	>201 (decomposes) (Measured)	Hogg, 1997	Reported to decompose without boiling at temperatures above 201°C.						
	>240 – 250 (Measured)	Lightbody, 1999	Inadequate; the reported data are for a commercial mixture.						
	Decomposes above 350 without boiling (OECD 103)	Chemtura, 2011	Reported for oligomer where n=1 CASRN 5945-33-5.						
Vapor Pressure (mm Hg)	<9x10 ⁻⁶ at 25°C (Extrapolated)	Tremain, 1997	Although a definitive value could not be reported in this study, the test chemical contained 1-3% triphenyl phosphate and residual phenol, which may have contributed to scatter in the data. These results suggest, however, that the EPI estimates for this endpoint are reasonable.						
	2.1x10 ⁻⁸ (Estimated, n = 1)	EPI; EPA, 2010	Although the higher MW oligomers are outside the domain of the available estimation methods, their vapor pressures are anticipated to be below the cutoff values according to SF assessment guidance.						

Bisp	Bisphenol A Bis-(diphenyl phosphate) CASRN 181028-79-5 and 5945-33-5							
PROPERTY/ENDPOINT	DATA	REFERENCE	DATA QUALITY					
	2.3x10 ⁻¹⁸ at 25°C (Extrapolated)	Tremain, 2000; EPA, 2010	Inadequate; the data are for the commercial mixture extrapolated to 25°C. However, the data are consistent with a vapor pressure below the cutoff values for the higher MW oligomers according to SF assessment guidance.					
	1x10 ⁻⁶ (Measured OECD 104)	Chemtura, 2011	Reported for oligomer where n=1 CASRN 5945-33-5.					
Water Solubility (mg/L)	0.389 – 0.462 (Measured)	Hogg, 1997	Although the commercial mixture was likely used as test material, the reported value provides an upper boundary for the most soluble component of the mixture, the oligomer with n = 1. The experiment was performed in acidic conditions (pH 5.5-6) and the purity of the test chemical was not specified.					
	<10 ⁻³ (Estimated)	EPI; EPA, 2010	Estimated data based on the predominant oligomer component, n = 1, representing 85% of the commercial mixture. Although the higher MW oligomers are outside the domain of the available estimation methods, their water solubilities are anticipated to be below the cutoff values according to SF assessment guidance.					
	<2x10 ⁻² (Measured)	Lightbody, 1999	Inadequate; the reported data are for a commercial mixture.					

Bisphenol A Bis-(diphenyl phosphate) CASRN 181028-79-5 and 5945-33-5							
PROPERTY/ENDPOINT	DATA	REFERENCE	DATA QUALITY				
Log K _{ow}	>6 (Measured)	Iwami, 1995	The commercial mixture was likely used as test material; cutoff too low to address endpoints for the hazard assessment.				
	>10 (Estimated)	EPI; EPA, 2010	Estimated data based on the predominant oligomer component, $n=1$, representing 85% of the commercial mixture. Although the higher MW oligomers are outside the domain of the available estimation methods, their $K_{\rm ow}$ values are anticipated to be above the cutoff values.				
	4.0 (n = 1); 5.2 (n = 2) (Measured)	Lightbody, 1999	Inadequate; the reported data are for a commercial mixture. The results are more consistent with the measured value for the triphenyl phosphate impurity (log K_{ow} =4.59) than with the BAPP oligomers.				
	4.5, >4.9 (Measured OECD 107)	Chemtura, 2011	Reported for oligomer where n=1 CASRN 5945-33-5.				
Flammability (Flash Point)	>300 (Measured)	NICNAS NA/773, 2000	Reported in a secondary source,				
	>360, closed cup (Measured)	NICNAS NA/869, 2000	study details and test conditions were not provided.				
	281 (Measured EEC method No A9)	Chemtura, 2011	Reported for oligomer where n=1 CASRN 5945-33-5.				
Explosivity	Not explosive (Measured to EEC method No A14)	Chemtura, 2011	Reported for oligomer where n=1 CASRN 5945-33-5.				
Pyrolysis			No data located.				

	Bisphenol A Bis-(diphenyl phosphate) CASRN 181028-79-5 and 5945-33-5						
PROPE	RTY/ENDPOINT	DATA	REFERENCE	DATA QUALITY			
рН		Not applicable	Professional judgment	Does not contain functional groups that are expected to ionize under environmental conditions.			
pK _a		Not applicable	Professional judgment	Does not contain functional groups that are expected to ionize under environmental conditions.			
		HUMAN HEALTH EFFE					
Toxicokinetics		Based on professional judgment, absorpt					
Decree al Alexandé	!: !4	Poor absorption of the low MW fraction	in solution can be expected in all	No data located.			
Dermal Absorption		No shoomtion is supported for any payte of	Duefaccional indoment				
Absorption,	Oral, Dermal or Inhaled	No absorption is expected for any route of	Professional judgment	Based on closely related			
Distribution, Metabolism &		exposure; poor absorption of low MW		confidential analogs with similar			
		fraction (0% <500, 85% <1,000) in		structures, functional groups, and			
Excretion		solution by all routes (Estimated by analogy)		physical/chemical properties.			
Acute Mammalia	m Towicity		shop of > 2 000 mg/kg in yota for	both the commercial misture and			
Acute Manimana	in Toxicity	LOW: Based on oral and dermal LD_{50} values of >2,000 mg/kg in rats for both the commercial mixture and its predominant component. No data located regarding the acute inhalation hazard.					
A auto T otholitu	Onel	Rat oral LD ₅₀ >2,000 mg/kg	NICNAS NA/869, 2000	Reported in a secondary source.			
Acute Lethality	Oral	Rat oral LD ₅₀ >2,000 mg/kg	NICNAS NA/809, 2000	Study conducted according to OECD guidelines (OECD 401). Data are for commercial mixture.			
		Rat oral LD ₅₀ >2,000 mg/kg	NICNAS NA/773, 2000	Reported in a secondary source. Study conducted according to EEC/OECD guidelines (OECD 401). Data are for the predominant component.			
	Dermal	Rat dermal LD ₅₀ >2,000 mg/kg	NICNAS NA/869, 2000	Reported in a secondary source. Study conducted according to EEC/OECD guidelines (OECD 402). Data are for commercial mixture.			

Bisphenol A Bis-(diphenyl phosphate) CASRN 181028-79-5 and 5945-33-5						
PROPE	RTY/ENDPOINT	DATA	REFERENCE	DATA QUALITY		
	Inhalation	Rat dermal LD ₅₀ >2,000 mg/kg	NICNAS NA/773, 2000	Reported in a secondary source. Study conducted according to EEC/OECD guidelines (OECD 402). Data are for the predominant component. No data located.		
Carcinogenicity	Imaaton	LOW: Estimated to have low potential for	or carcinogenicity based on exper			
	OncoLogic Results			No data located; not amenable to available estimation methods.		
	Carcinogenicity (Rat and Mouse) Combined Chronic Toxicity/ Carcinogenicity	Low potential for carcinogenicity. (Estimated)	Expert judgment	Estimated based on expert judgment.		
Genotoxicity		LOW: There is uncertain potential for m mixture nor the predominant component did not induce chromosomal aberrations increase micronucleated polychromatic e	t induced gene mutations in sever in CHO or CHL cells <i>in vitro</i> . The	ral <i>in vitro</i> assays in bacteria and he commercial mixture did not		
	Gene Mutation in vitro	Negative, Ames assay (standard plate) in <i>Salmonella typhimurium</i> strains TA98, TA100, TA1537, TA1535, and <i>E. coli</i> WP2uvrA with and without metabolic activation	NICNAS NA/869, 2000	Sufficient study details were reported in a secondary source; used OECD test guidelines (OECD 471 & 472). Data are for commercial mixture.		
		Negative, Ames assay (standard plate) in Salmonella typhimurium strains TA98, TA100, TA1537, TA1535, and E. coli WP2uvrA with and without metabolic activation	NICNAS NA/773, 2000	Sufficient study details were reported in a secondary source; used OECD test guidelines (OECD 471 & 472). Data are for the predominant component.		
	Gene Mutation in vivo			No data located.		
	Chromosomal Aberrations in vitro	Uncertain potential for mutagenicity based on a positive result for chromosome aberrations in CHL cells (Estimated by analogy)	Professional judgment	Based on a structurally similar confidential analog.		

Bisphenol A Bis-(diphenyl phosphate) CASRN 181028-79-5 and 5945-33-5								
PROPERTY/EI	NDPOINT	DATA	REFERENCE	DATA QUALITY				
		Negative, did not produce chromosomal aberrations in CHO cells with and without metabolic activation	NICNAS NA/869, 2000	Sufficient study details were reported in a secondary source; used OECD test guidelines (OECD 473). Data are for commercial mixture.				
		Negative, did not produce chromosomal aberrations in CHL cells with and without metabolic activation	NICNAS NA/773, 2000	Sufficient study details were reported in a secondary source; used EC/EEC test guidelines (EC Directives 87/18/EEC and 88/320/EEC). Data are for the predominant component.				
	mosomal cations <i>in vivo</i>	Negative; did not increase micronucleated polychromatic erythrocytes in bone marrow cells of mice treated with 2,000 mg/kg at 0 and 24 hours. No mortalities or adverse effects were observed in treated animals.	NICNAS NA/869, 2000	Sufficient study details were reported in a secondary source; used OECD test guidelines (OECD 474). Data are for commercial mixture.				
DNA I Repai	Damage and			No data located.				
Other	· (Mitotic Gene ersion)			No data located.				
Reproductive Effects		LOW: Estimated to have low potential fo	r reproductive effects based on e	xpert judgment. No data located.				
Develo Screen Comb Dose v Develo Screen Repro	oined Repeated with Reproduction/ opmental Toxicity	Low potential for reproductive effects. (Estimated)	Expert judgment	Estimated based on expert judgment.				

Bisphenol A Bis-(diphenyl phosphate) CASRN 181028-79-5 and 5945-33-5						
PROPE	ERTY/ENDPOINT	DATA	REFERENCE	DATA QUALITY		
Developmental F	Effects	LOW: Estimated to have low potential for developmental effects based on a structurally similar confidential analog. No fetal effects reported. Experimental data located are inadequate to designate hazard concern for this endpoint.				
	Reproduction/ Developmental Toxicity Screen	Oral, developmental study; no fetal effects reported. (Estimated by analogy) Professional judgment		Based on a structurally similar confidential analog.		
	Combined Repeated Dose with Reproduction/ Developmental Toxicity Screen			No data located.		
	Prenatal Development	14-day developmental study in rats via oral gavage NOAEL: 1,000 mg/kg-day	Illinois EPA, 2007; WA Department of Health, 2006	Insufficient study details reported in a secondary source. Data are for commercial mixture.		
	Postnatal Development			No data located.		
Neurotoxicity		LOW: There were no neurotoxic effects observed at doses up to 1,000 mg/kg-day following 28-da administration of the commercial mixture to rats.				
	Neurotoxicity Screening Battery (Adult)	In a 28-day oral (gavage) study of Sprague-Dawley rats, there were no treatment-related changes in any of the parameters measured (body weight gain, food consumption, clinical signs, neurotoxicology parameters, organ weights, clinical chemistry, hematology, gross necropsy, histopathology) NOEL ≥1,000 mg/kg-day (highest dose tested)	NICNAS NA/869, 2000; Washington Department of Health, 2006	Sufficient study details were reported; used OECD test guidelines (OECD 407). Data are for commercial mixture.		

Bisphenol A Bis-(diphenyl phosphate) CASRN 181028-79-5 and 5945-33-5							
PROPERTY/ENDPOINT	DATA REFERENCE DATA QUALITY						
Repeated Dose Effects	LOW: There were no treatment-related changes in systemic toxicity parameters measured at doses up to						
	1,000 mg/kg-day in a 28-day oral study in						
	studied, these were comprehensive OECI either the commercial mixture or its pred) or EEC guideline studies that i lominant component	ound no dose-related effects for				
	In a 28-day oral (gavage) study in	NICNAS NA/869, 2000	Sufficient study details were				
	Sprague-Dawley rats, there were no	111011115 11111000, 2000	reported; used OECD test				
	treatment-related changes in any of the		guidelines (OECD 407). Data are				
	parameters measured (body weight gain,		for commercial mixture.				
	food consumption, clinical signs,						
	neurotoxicology parameters, organ						
	weights, clinical chemistry, hematology,						
	gross necropsy, histopathology)						
	NOEL ≥1,000 mg/kg-day (highest dose						
	tested)	NYGNAG NA /550 2000					
	In a 28-day oral (gavage) study in NICNAS NA/773, 2000 Sufficient study details						
	Sprague-Dawley rats, there were no treatment-related changes in any of the		reported; used EEC test guidelines (EEC Directive 92/69/EEC,				
	parameters measured (clinical signs,		Method B7). Data are for the				
	organ weights, clinical chemistry,		predominant component.				
	hematology, gross necropsy,		prodominant component				
	histopathology)						
	NOEL ≥1,000 mg/kg-day (highest dose						
	tested)						
Skin Sensitization	LOW: Commercial mixture and its prede	ominant component were not ski	n sensitizers in two studies of				
	guinea pigs.						
Skin Sensitization	Non-sensitizing, guinea pig	NICNAS NA/869, 2000	Conducted according to				
			EEC/OECD guidelines (OECD 406). Data are for commercial				
			mixture.				
	Non-sensitizing, guinea pig	NICNAS NA/773, 2000	Conducted according to				
	Tron sensitizing, guinea pig	111CIVAD 11A/1/3, 2000	EEC/OECD guidelines (OECD				
			406). Data are for the predominant				
	•		component.				

	Bisphenol A Bis-(diphenyl phosphate) CASRN 181028-79-5 and 5945-33-5						
PROPER	RTY/ENDPOINT	DATA	REFERENCE	DATA QUALITY			
Respiratory Sensi	tization	No data located.					
	Respiratory Sensitization			No data located.			
Eye Irritation		LOW: Commercial mixture was slightly	irritating and predominant comp	ponent was non-irritating to			
		rabbit skin.					
	Eye Irritation	Slightly irritating, rabbit	NICNAS NA/869, 2000	Conducted according to EEC/OECD guidelines (OECD 405). Data are for commercial mixture.			
		Non-irritant, rabbit	NICNAS NA/773, 2000	Conducted according to EEC/OECD guidelines (OECD 405). Data are for the predominant component.			
Dermal Irritation		LOW: Commercial mixture was slightly irritating and predominant component was non-irritating to rabbit skin.					
	Dermal Irritation	Slightly irritating, rabbit	NICNAS NA/869, 2000	Conducted according to EEC/OECD guidelines (OECD 404). Data are for commercial mixture.			
		Non-irritant, rabbit	NICNAS NA/773, 2000	Conducted according to EEC/OECD guidelines (OECD 404). Data are for the predominant component.			
Endocrine Activit	у	BAPP is not expected to affect endocrine activity based on expert judgment. BAPP does not release bisphenol A. No data located.					
		Low potential for endocrine activity. (Estimated) Expert judgment		Estimated based on expert judgment.			
Immunotoxicity		Estimated to have low potential for immunotoxicity based on expert judgment. No data local					
	Immune System Effects	Low potential for immunotoxicity. (Estimated)	Expert judgment	Estimated based on expert judgment.			
		ECOTOXICITY					
ECOSAR Class		Esters, Esters (phosphate)					

Bisphenol A Bis-(diphenyl phosphate) CASRN 181028-79-5 and 5945-33-5								
PROPERTY/ENDPOINT	DATA REFERENCE DATA QUALITY							
Acute Toxicity	LOW: Experimental data for both the predominant component $(n = 1)$ and the commercial mixture for							
	fish, daphnia, and algae indicate no effects up to the limits of the water solubility.							
Fish LC ₅₀	Oncorhynchus mykiss (rainbow trout), 96-	Conducted according to OECD						
	hour $LC_{50} > 0.025 \text{ mg/L}$		guidelines (OECD 203); not toxic					
	NOEC = 0.025 mg/L		up to the limits of its water					
			solubility.					
	Oncorhynchus mykiss (rainbow trout), 96-	NICNAS NA/773, 2000	Conducted according to OECD					
	hour LC ₅₀ >1 mg/L		guidelines (OECD 203); not toxic					
	NOEC >1 mg/L		up to the limits of its water					
	(Experimental)		solubility. Data are for the					
			predominant component.					
Daphnid LC ₅₀	Daphnia magna, 48-hour EC ₅₀	NICNAS NA/869, 2000	Conducted according to OECD					
	>0.034 mg/L;		guidelines (OECD 202); not toxic					
	NOEC = 0.034 mg/L		up to the limits of its water					
	(immobilization)		solubility. Data are for					
	(Experimental)	·	commercial mixture.					
	Daphnia magna, 48-hour EC ₅₀ >1 mg/L;	NICNAS NA/773, 2000	Conducted according to OECD					
	NOEC >1 mg/L		guidelines (OECD 202); not toxic					
	(immobilization)		up to the limits of its water					
	(Experimental)		solubility. Data are for the					
			predominant component.					
Green Algae EC ₅₀	Selanastrum subspicatus 72-hour EbC ₅₀	NICNAS NA/869, 2000	Conducted according to OECD					
	>0.02 mg/L;		guidelines (OECD 201); not toxic					
	NOEC = 0.02 mg/L		up to the limits of its water					
	(growth)		solubility. Data are for					
	(Experimental)		commercial mixture.					
	Selanastrum subspicatus 72-hour EbC ₅₀	NICNAS NA/773, 2000	Conducted according to OECD					
	>1 mg/L;		guidelines (OECD 201); not toxic					
	NOEC >1 mg/L		up to the limits of its water					
	(growth)		solubility. Data are for the					
	(Experimental)		predominant component.					
Chronic Aquatic Toxicity	LOW: Experimental data for the comme		•					
	limits of the water solubility. Estimates for	or fish and algae also suggest no	effects at saturation (NES).					

	Bisphenol A Bis-(diphenyl phosphate) CASRN	181028-79-5 and 5945-33-5	
PROPERTY/ENDPOINT	DATA	REFERENCE	DATA QUALITY
Fish ChV	Fish ChV = NES (Estimated) ECOSAR: neutral organic	EPI	Estimated data based on the high K _{ow} of the predominant oligomer component, n = 1, representing 85% of the commercial mixture. Although the higher MW oligomers are outside the domain of the estimation method, they are also anticipated to display NES.
Daphnid ChV	Daphnia magna, 21-day EC ₅₀ >0.02 mg/L; NOEC = 0.02 mg/L (reproduction test) (Experimental)	NICNAS NA/869, 2000	Conducted according to OECD guidelines (OECD 211); not toxic up to the limits of its water solubility. Data are for commercial mixture.
Saltwater Invertebrate ChV			No data located.
Green Algae ChV	Green algae ChV = NES (Estimated) ECOSAR: esters, esters (phosphate), and neutral organic	EPI	Estimated data based on the high $K_{\rm ow}$ of the predominant oligomer component, $n=1$, representing 85% of the commercial mixture. Although the higher MW oligomers are outside the domain of the estimation method, they are also anticipated to display NES.
	ENVIRONMENTAL F		
Transport	The environmental fate is described usin predominant component. Based on the L property data, the lowest MW oligomer is expected to be immobile in soil based on not expected to be an important transposwill be nonvolatile from surface water. V pressure. In the atmosphere, BAPP is expapor pressure. Particulates may be rem of the commercial mixture are anticipate	evel III fugacity models incorposis expected to partition primarilits estimated K _{oc} . Leaching of Brt mechanism. Estimated volatilization from dry surface is pected to exist solely in the partioved from air by wet or dry dep	orating the available experimental y to soil and sediment. BAPP is APP through soil to groundwater is ization half-lives indicate that BAPP s also not expected based on its vapor iculate phase, based on its estimated position. The higher MW components

	Bisphenol A Bis-(diphenyl phosphate) CASRN 181028-79-5 and 5945-33-5							
PROPERT	Y/ENDPOINT	DATA	REFERENCE	DATA QUALITY				
	Henry's Law Constant (atm-m ³ /mole)	Predominant component (5945-33-5): <10 ⁻⁸ (Estimated)	EPI; Professional judgment	Estimated data based on the predominant oligomer component, n = 1, representing 85% of the commercial mixture. The higher MW oligomers are also expected to have Henry's Law Constant values below this cutoff.				
	$\label{eq:sediment/Soil} Sediment/Soil \\ Adsorption/Desorption \\ Coefficient - K_{oc}$	>3.39x10 ⁴ (Measured)	Hogg, 1997	Data obtained using an HPLC method similar to OECD TGP/94.75 method. Although a commercial mixture was likely used as test material, the reported value provides a lower boundary for the most mobile component of the mixture, the oligomer with n = 1.				
		Predominant component (5945-33-5): 30,000 (Estimated)	EPI	Estimated data based on the predominant oligomer component, n = 1, representing 85% of the commercial mixture.				
	Level III Fugacity Model	Air = <1% (Estimated) Water = 1.1% Soil = 42% Sediment = 57%	EPI	Estimated data based on the predominant oligomer component, n = 1, representing 85% of the commercial mixture.				
Persistence		HIGH: Experimental studies on the comm BAPP, determined BAPP to be not readily biodegradation occurred over 28 days in a therefore not release bisphenol A at appro- hydrolyze. The hydrolysis half-life of the contain chromophores that absorb at way direct photolysis by sunlight. The atmospi expected to exist primarily in the particul	y biodegradable by a MITI-I (Ol sewage sludge. BAPP is not exper eciable rates, as it does not conta commercial mixture was >1 year relengths >290 nm, and therefore heric half-life of BAPP is estimat	ECD TG 301C) test as 6% cted to undergo hydrolysis and in functional groups that readily at pH 5 to 9. BAPP does not is not expected to be susceptible to				

Bisphenol A Bis-(diphenyl phosphate) CASRN 181028-79-5 and 5945-33-5							
PROPE	CRTY/ENDPOINT	DATA	REFERENCE	DATA QUALITY			
Water	Aerobic Biodegradation	Days-weeks (Primary survey model) Months (Ultimate survey model)	EPI	Estimated data based on the predominant oligomer component, n = 1, representing 85% of the commercial mixture.			
		6% biodegradation detected after 28 days in activated sludge according to a MITI-I Ready Test (OECD TG 301C) (Measured)	Iwami, 1994	The commercial mixture was likely used as test material.			
		2% biodegradation detected after 28 days in sewage sludge according to Ready Test Modified Sturm Test (OECD TG 301). (Measured)	Armstrong and White, 1999	The data are for the commercial mixture.			
	Volatilization Half-life for Model River	>1 year (Estimated)	EPI	Estimated data based on the predominant oligomer component, n = 1, representing 85% of the commercial mixture.			
	Volatilization Half-life for Model Lake	>1 year (Estimated)	EPI	Estimated data based on the predominant oligomer component, n = 1, representing 85% of the commercial mixture.			
Soil	Aerobic Biodegradation			No data located.			
	Anaerobic Biodegradation	Not probable (Anaerobic-methanogenic biodegradation probability model)	EPI	Estimated data based on the predominant oligomer component, n = 1, representing 85% of the commercial mixture.			
	Soil Biodegradation with Product Identification			No data located.			
	Sediment/Water Biodegradation			No data located.			

Bisphenol A Bis-(diphenyl phosphate) CASRN 181028-79-5 and 5945-33-5								
PROPER	RTY/ENDPOINT	DATA	REFERENCE	DATA QUALITY				
Air	Atmospheric Half-life	5.5 hours (Estimated)	EPI	Estimated data based on the predominant oligomer component, $n = 1$, representing 85% of the commercial mixture.				
Reactivity	Photolysis		Boethling and Mackay, 2000; Professional judgment	The substance does not contain functional groups that would be expected to absorb light at environmentally significant wavelengths.				
	Hydrolysis	At 25°C, >1 year at pH 4.0, 7.0 and 9.0 (Measured)	Hogg, 1997	The commercial mixture was likely used as test material. Data indicate the resistance of the material to hydrolysis under environmental conditions. Purity of the test chemical was not specified.				
Environmental Half-Life		>1 year (Estimated)	EPI; PBT Profiler	Half-life estimated for the predominant compartment, as determined by EPI and the PBT Profiler methodology for the predominant oligomer component, n = 1, representing 85% of the commercial mixture.				
Bioaccumulation		HIGH: The estimated BAF of 1,100 for th MW <1,000, suggests that BAPP may bioa						
	Fish BCF	BCF range: <= 1.1 - <= 159 BCF range: 6.8 - 62 (Estimated by analogy)	Chemtura, 2011	Reported for oligomer where n=1 CASRN 5945-33-5.				
		66 (Estimated)	EPI	Estimated data based on the predominant oligomer component, n = 1, representing 85% of the commercial mixture.				

Bisphenol A Bis-(diphenyl phosphate) CASRN 181028-79-5 and 5945-33-5						
PROPERTY/ENDPOINT	DATA	REFERENCE	DATA QUALITY			
BAF	1,100 (Estimated)	EPI	Estimated data based on the predominant oligomer component, n = 1, representing 85% of the commercial mixture.			
Metabolism in fish		No data located.				
	ENVIRONMENTAL MONITORING AN	D BIOMONITORING				
Environmental Monitoring	onmental Monitoring No data located.					
Ecological Biomonitoring	No data located.					
Human Biomonitoring	This chemical was not included in the NHANES biomonitoring report (CDC, 2011).					



Armstrong, K.; White, D. *NcendX P-30 Determination of Ready Biodegradability by Modified Sturm Test.* Inveresk Report No. 18, Inveresk Research. **1999**.

Boethling, R.; Mackay, D. *Handbook of Property Estimation Methods for Chemicals, Environmental Health Sciences*. Boca Raton: Lewis Publishers. **2000**.

CDC (Centers for Disease Control and Prevention). Fourth national report on human exposure to environmental chemicals, updated tables. Department of Health and Human Services. **2011**. http://www.cdc.gov/exposurereport/pdf/Updated_Tables.pdf (accessed on May 10, 2011).

EPI (*EPIWIN/EPISUITE*) Estimations Programs Interface for Windows. Version 4.0. U.S. Environmental Protection Agency: Washington D.C. http://www.epa.gov/opptintr/exposure/.

ESIS (European chemical Substances Information System). Classification, labeling and packaging of dangerous substances annex VI to regulation (EC) No 1272/2008. [Online] http://esis.jrc.ec.europa.eu/index.php?PGM=cla (accessed on April 6, **2012**).

Hogg, A.S. *Determination of General Physico-Chemical Properties*. Project No. 106/010, Safepharm Laboratories Limited, Derby. **1997**.

Illinois Environmental Protection Agency. Report on Alternatives to Flame Retardant DecaBDE: Evaluation of Toxicity, Availability, Affordability, and Fire Safety Issues. A report to the governor and general assembly. **2007**.

Iwami, S. *Ready Biodegradability Test of E-890*. Project No. 4F020G, Mitsubisi-kasei Institute of Environmental Science, Japan. **1994**.

Iwami, S. Determination of 1-octanol/water Partition Coefficient of E-890 by HPLC Method. Project No. Mitsubishi Chemical Safety Institute Ltd, Japan. 1995.

Lightbody, S.M. *Physico-Chemical Testing with NcendX P-30 (Boiling Point, Water Solubility, Partition Co-efficient, Adsorption/Desorption Co-efficient)*. Inveresk Report No. 17979, Inveresk Research. **1999**.

NICNAS NA/773. National Industrial Chemicals Notification and Assessment Scheme. *Phosphoric acid*, (1-methylethylidene) di-4,1-phenylene tetraphenyl ester (Fyrolflex BDP). File No. NA/773. **2000**.

NICNAS NA/869. National Industrial Chemicals Notification and Assessment Scheme. *Phosphoric Trichloride, Reaction Products with Bisphenol A and Phenol*). File No. NA/869. **2000**.

Pakalin, S.; Cole, T.; Steinkellner, J.; et al. Review on Production Processes of Decabromodiphenyl Ether (DECABDE) used in Polymeric Applications in Electrical and Electronic Equipment, and Assessment of the Availability of Potential Alternatives to DECABDE. [Online] January 2007. http://publications.jrc.ec.europa.eu/repository/bitstream/1111111111/5259/1/EUR%2022693.pdfaccessed on January 20, 2011).

PBT Profiler. *Persistent (P), Bioaccumulative (B), and Toxic (T) Chemical (PBT) Profiler*. U.S. Environmental Protection Agency: Washington D.C. <u>www.pbtprofiler.net</u>.

[SF Assessment Guidance] Environmental Protection Agency (EPA) Sustainable Futures Summary Assessment. *Interpretive Assistance Document for Assessment of Polymers*. U.S. Environmental Protection Agency: Washington D.C. **2010**. http://www.epa.gov/oppt/sf/pubs/iad_polymers_042010.pdf as of September 2, 2011.

Tremain, S.P. Determination of Vapour Pressure. Project No. 106/012, Safepharm Laboratories Limited, Derby. 1997.

Tremain, S.P. Determination of Vapour Pressure. SPL Project No. 685/013, Safepharm Laboratories Limited. 2000.

Washington Department of Health. *Washington State polybrominated diphenyl ether (PBDE) chemical action plan: Final plan.* DecaBDE alternatives assessment. Washington State Department of Health. January 19, 2006. Department of Health publication No. 334-079. **2006**.

Brominated Epoxy Resin End-Capped with Tribromophenol

Screening Level Hazard Summary

This table only contains information regarding the inherent hazards of flame retardant chemicals. Evaluation of risk considers both the hazard and exposure associated with substance including combustion and degradation byproducts. The caveats listed in the legend and footnote sections must be taken into account when interpreting the hazard information in the table below.

VL = Very Low hazard L = Low hazard M = Moderate hazard H = High hazard VH = Very High hazard — Endpoints in colored text (VL, L, M, H, and VH) were assigned based on empirical data. Endpoints in black italics (VL, L, M, H, and VH) were assigned using values from estimation software and professional judgment.

d This hazard designation is driven by potential for lung overloading as a result of dust forming operations.

		Human Health Effects							Aquatic Toxicity		Environmental Fate					
Chemical	CASRN	Acute Toxicity	Carcinogenicity	Genotoxicity	Reproductive	Developmental	Neurological	Repeated Dose	Skin Sensitization	Respiratory Sensitization	Eye Irritation	Dermal Irritation	Acute	Chronic	Persistence	Bioaccumulation
Brominated Epoxy Resin End-Capped with Tribromophenol	135229-48-0	L	L	L	L	L	L	M ^d	L		L	VL	L	L	VH	L

Brominated Epoxy Resin End-Capped with Tribromophenol

SMILES: This polymer with MW >1,000 and no low MW components is not amenable to SMILES notation.

Synonyms: 2,2'-[(1-Methylethylidene)bis[(2,6-dibromo-4,1-phenylene)oxymethylene]]bisoxirane polymer with 2,2',6,6'-tetrabromo-4,4'-isopropylidenediphenol and 2,4,6-tribromophenol; Phenol, 4,4'-(1-methylethylidene)bis[2,6-dibromo-, polymer with (chloromethyl)oxirane and 2,4,6-tribromophenol

Chemical Considerations: This alternative is a polymer. The extent of polymerization and thus average MW is formulation dependent. The higher MW oligomers with a MW >1,000 are assessed together using the Sustainable Futures (SF) polymer assessment criteria (U.S. EPA, 2010). Additionally, lower MW formulations of brominated epoxy resin end-capped with tribromophenol exist and the simplest oligomer, comprised of each monomer, has a MW of 970. Although below the cutoff of 1,000 used in the polymer assessment criteria, this oligomer is anticipated to possess physical/chemical properties similar to that of the higher MW material, including limited absorption in biological systems. As a result, the assessment of the oligomers with a MW <1,000 will be performed in a manner identical to the remaining components of the polymer.

Polymeric: Yes

Oligomers: This substance is a brominated epoxy polymer end-capped with tribromophenol. Tribromophenol end-capped epoxy polymer typically consists of oligomers with an average MW of 15,000 with 0% MW <1,000. The MW of the simplest oligomer comprised of each monomer is 970.

Metabolites, Degradates and Transformation Products: None

, ·g ·	
Analog: No analog	Analog Structure: Not applicable
Endpoint(s) using analog values: Not applicable	

Structural Alerts: None identified

Risk Phrases: Not classified by Annex VI Regulation (EC) No 1272/2008 (ESIS, 2011).

Hazard and Risk Assessments: A Hazard Characterization was completed for Brominated epoxy resin end-capped with tribromophenol in 2010 (U.S. EPA, 2010)

U.S. EPA TSCA Regulatory Status: Listed on the TSCA Chemical Inventory as EPA Acc. No. 153958 CASRN 534584-61-7 (ICL Industrial Products, 2009). This chemical is not listed on the non-confidential TSCA Inventory.

Brominated Epoxy Resin End-Capped with Tribromophenol CASRN 135229-48-0				
PROPERTY/ENDPOINT	DATA	REFERENCE	DATA QUALITY	
PHYSICAL/CHEMICAL PROPERTIES				
Melting Point (°C)	180–220 (Measured)	ICL Industrial Products, 2009	The melting points reported cover a broad range and are anticipated to be formulation specific liquid-glass transition temperatures for the commercial product F-3100	
	105–120 (Measured)	NICNAS, 2006	The melting points reported cover a broad range and are anticipated to be formulation specific liquid-glass transition temperatures for the commercial product F-3020, the brominated epoxy resin end-capped with tribromophenol with low MW oligomers that is expected to behave similarly to the high MW polymer.	
Boiling Point (°C)	>300 (Estimated)	Professional judgment	Cutoff value used for large, high MW non-ionic polymers.	
	Decomposition temperature: 340 (Measured)	ICL Industrial Products, 2009	The melting points reported cover a broad range and are anticipated to be formulation specific liquid-glass transition temperatures for the commercial product F-3100.	
Vapor Pressure (mm Hg)	<10 ⁻⁸ (Estimated)	Professional judgment; EPA, 2010	Cutoff value for large, high MW non- ionic polymers according to SF polymer assessment guidance.	
Water Solubility (mg/L)	<10 ⁻³ (Estimated)	Professional judgment; EPA, 2010	Cutoff value for non-ionic polymers according to SF polymer assessment guidance.	

Brominated Epoxy Resin End-Capped with Tribromophenol CASRN 135229-48-0			
PROPERTY/ENDPOINT	DATA	REFERENCE	DATA QUALITY
Log K _{ow}			No data located; polymers with a MW >1,000 are outside the domain of the available estimation methods.
Flammability (Flash Point)	Non flammable (Estimated)	Professional judgment	No data located; based on its use as a flame retardant.
Explosivity	Not expected to form explosive mixtures with air (Estimated)	Professional judgment	No data located; based on its use as a flame retardant.
Pyrolysis			No data located.
рН	Not applicable	, , , , , , , , , , , , , , , , , , ,	Does not contain functional groups that are expected to ionize under environmental conditions.
pK _a	Not applicable		Does not contain functional groups that are expected to ionize under environmental conditions.

Brominated Epoxy Resin End-Capped with Tribromophenol CASRN 135229-48-0					
PROPERTY/ENDPOINT		DATA	REFERENCE	DATA QUALITY	
	HUMAN HEALTH EFFECTS				
		expected to have limited bioavailability	ny route of exposure. This polymer is large, with a MW >1,000. It is y and therefore is not expected to be readily absorbed, distributed or		
Dermal Absorption	in vitro			No data located.	
Absorption, Distribution, Metabolism & Excretion	Oral, Dermal or Inhaled	No absorption is expected for all routes of exposure (Estimated)	Professional judgment	Estimated based on limited bioavailability and professional judgment.	
Acute Mammalian Toxicity		LOW: This polymer is large, with a M	W > 1,000. It is expected to have l	imited bioavailability and	
		therefore is of low potential for acute m			
	Oral	Rat Oral LD ₅₀ >2,000 mg/kg (Acute Oral Toxicity-Limit Test).	NICNAS, 2006	Reported in a secondary source. Conducted according to OECD TG 401 guideline study for the commercial product F-3020, the brominated epoxy resin end-capped with tribromophenol with low MW oligomers that is expected to behave similarly to the high MW polymer.	
	Dermal			No data located.	
	Inhalation	This polymer's MW _n is >10,000; potential for irreversible lung damage as a result of lung overloading (Estimated)	Professional judgment; EPA, 2011	Based on SF polymer assessment guidance.	
Carcinogenicity		LOW: This polymer is large, with a MW >1,000. It is expected to have few to no residual monomers, crosslinking, swellability, dispersability, reactive functional groups, potential for inhalation nor hindered amine groups and therefore has low potential for carcinogenicity.			
	OncoLogic Results			No data located.	
	Carcinogenicity (Rat and Mouse) Combined Chronic Toxicity/	Limited bioavailability expected (Estimated)	Professional judgment; EPA, 2010	Based on SF polymer assessment guidance.	
	Carcinogenicity				

Brominated Epoxy Resin End-Capped with Tribromophenol CASRN 135229-48-0			
PROPERTY/ENDPOINT	DATA	REFERENCE	DATA QUALITY
Genotoxicity	LOW: This polymer is large, with a M		
	therefore has low potential for genotoxicity. Bacterial reverse mutation test is negative for gene mutations.		
Gene Mutation in vitro	Negative for gene mutations in	NICNAS, 2006	Reported in secondary sources.
	Salmonella typhimurium strains		Guideline study according to
	TA1535, TA1537, TA1538, TA100,		OECD TG 471 for the commercial
	TA98 with and without exogenous		product F-3020, the brominated
	metabolic activation		epoxy resin end-capped with
			tribromophenol with low MW
			oligomers that is expected to
			behave similarly to the high MW
			polymer.
Gene Mutation in vivo			No data located.
Chromosomal			No data located.
Aberrations in vitro			
Chromosomal			No data located.
Aberrations in vivo			
DNA Damage and			No data located.
Repair		*	
Other (Mitotic Gene			No data located.
Conversion)			
Reproductive Effects	LOW: This polymer is large, with a MW >1,000. It is expected to have limited bioavailability and		
	therefore has low potential for reproductive effects.		
Reproduction/			
Developmental Toxicity			
Screen			
Combined Repeated	Limited bioavailability expected	Professional judgment; EPA,	Based on SF polymer assessment
Dose with Reproduction/	(Estimated)	2010	guidance.
Developmental Toxicity	(Estimated)	2010	guidance.
Screen			
Reproduction and			
Fertility Effects			

Brominated Epoxy Resin End-Capped with Tribromophenol CASRN 135229-48-0					
PROPERTY/ENDPOINT		DATA	REFERENCE	DATA QUALITY	
Developmental Effects		LOW: This polymer is large, with a M	LOW: This polymer is large, with a MW >1,000. It is expected to have limited bioavailability and		
		therefore has low potential for developmental effects.			
	Reproduction/ Developmental Toxicity Screen				
	Combined Repeated	Limited biogneilebility avacated	Professional judgments EDA	Pagad on SE polymor assassment	
	Dose with Reproduction/	Limited bioavailability expected (Estimated)	Professional judgment; EPA, 2010	Based on SF polymer assessment guidance.	
	Developmental Toxicity	(Estimated)	2010	guidance.	
	Screen				
	Prenatal Development				
	Postnatal Development				
· ·		LOW: This polymer is large, with a MW >1,000. It is expected to have limited bioavailability and			
	therefore has low potential for neurotoxicity.				
	Neurotoxicity Screening			No data located.	
D (I D E)	Battery (Adult)	MODED AND THE	101 2514 1 000 711		
		MODERATE: This polymer is large, with a MW >1,000. It is expected to have limited bioavailability;			
		however, because the MW_n is >10,000 there is the possibility of lung overloading in dust forming conditions.			
		This polymer MW_n is >10,000;	Professional judgment; EPA,	Based on SF polymer assessment	
		potential for irreversible lung damage as	2011	guidance.	
		a result of lung overloading	2011	guidance.	
		(Estimated)			
Skin Sensitization		LOW: No evidence of reactions indicative of skin sensitization to brominated epoxy resin end-capped with			
Same Same Same Same Same Same Same Same		tribromophenol in a study of guinea pigs.			
	Skin Sensitization	No evidence of reactions indicative of	NICNAS, 2006	Reported in a secondary source.	
		skin sensitization, guinea pig skin		Conducted according to OECD TG	
		sensitization – Magnusson & Kligman		406 guideline study for the	
		maximization test.		commercial product F-3020, the	
				brominated epoxy resin end-capped	
				with tribromophenol with low MW	
				oligomers that is expected to	
				behave similarly to the high MW	
				polymer.	

Brominated Epoxy Resin End-Capped with Tribromophenol CASRN 135229-48-0					
PROPER	RTY/ENDPOINT	DATA	REFERENCE	DATA QUALITY	
Respiratory Sensit	ization	No data located.			
	Respiratory Sensitization		·	No data located.	
Eye Irritation		LOW: Brominated epoxy resin end-cap	pped with tribromophenol is a m	ild eye irritant in rabbits; irritation	
		begins to clear within 24 hours and is c	ompletely cleared within 48 hou		
	Eye Irritation	Minimally irritating, rabbit clearing within 24 hours acute eye irritation/corrosion.	NICNAS, 2006	Reported in a secondary source. Conducted according to OECD TG 405 guideline study for the commercial product F-3020, the brominated epoxy resin end-capped with tribromophenol with low MW oligomers that is expected to behave similarly to the high MW polymer.	
Dermal Irritation		VERY LOW: Brominated epoxy resin rabbits.	end-capped with tribromopheno	ol is not irritating to the skin of	
	Dermal Irritation	Non-irritating to the skin of rabbits, acute dermal irritation/corrosion study.	NICNAS, 2006	Reported in a secondary source. Conducted according to OECD TG 404 guideline study for the commercial product F-3020, the brominated epoxy resin end-capped with tribromophenol with low MW oligomers that is expected to behave similarly to the high MW polymer.	
Endocrine Activity	7	This polymer is large, with a MW >1,0	00. It is not expected to have end	1 1 7	
•		bioavailability and inability to be readi		•	
		Limited bioavailability expected (Estimated)	Professional judgment; EPA, 2010	Based on SF polymer assessment guidance.	

	Brominated Epoxy Resin End-Capped with Tribromophenol CASRN 135229-48-0						
PROPER	RTY/ENDPOINT	DATA	REFERENCE	DATA QUALITY			
Immunotoxicity		This polymer is large, with a MW >1,0 low potential for immunotoxicity.	00. It is expected to have limited	bioavailability and therefore is of			
	Immune System Effects	Limited bioavailability expected (Estimated)	Professional judgment; EPA, 2010	Based on SF polymer assessment guidance.			
		ECOTOXICITY					
ECOSAR Class		Not applicable					
Acute Toxicity LOW: Non-ionic polymers with a MW >1,000 that do not contain reactive functional groups and comprised of minimal low MW oligomers are estimated to display no effects at saturation (NES). polymers display NES because the amount dissolved in water is not anticipated to reach a concern which adverse effects may be expressed. Guidance for the assessment of aquatic toxicity hazard low potential for acute toxicity for those materials that display NES.							
Fish LC ₅₀		NES	Professional judgment	The large MW, limited bioavailability and low water solubility suggest there will NES.			
Daphnid LC ₅₀		NES	Professional judgment	The large MW, limited bioavailability and low water solubility suggest there will be NES.			
Green Algae EC ₅₀		NES	Professional judgment	The large MW, limited bioavailability and low water solubility suggest there will be NES.			
Chronic Aquatic T	oxicity	LOW: Non-ionic polymers with a MW >1,000 that do not contain reactive functional groups and are comprised of minimal low MW oligomers are estimated to display NES. These polymers display NES because the amount dissolved in water is not anticipated to reach a concentration at which adverse effects may be expressed. Guidance for the assessment of aquatic toxicity hazard leads to a low potential for chronic aquatic toxicity for those materials that display NES.					
Fish ChV		NES	Professional judgment	The large MW, limited bioavailability and low water solubility suggest there will be NES.			

Brominated Epoxy Resin End-Capped with Tribromophenol CASRN 135229-48-0				
PROPERT	TY/ENDPOINT	DATA	REFERENCE	DATA QUALITY
Daphnid ChV		NES	Professional judgment	The large MW, limited bioavailability and low water solubility suggest there will be NES.
Green Algae ChV		NES	Professional judgment	The large MW, limited bioavailability and low water solubility suggest there will be NES.
		ENVIRONMENTAL F	ATE	
Transport		The estimated negligible water solubility is anticipated to partition predominantly atm-m³/mole indicates that it is not experience >30,000 indicates that it is not anticipate to adsorb to sediment.	y to soil and sediment. The estimected to volatilize from water to t	hated Henry's Law Constant of $<10^{-8}$ he atmosphere. The estimated K_{oc} of
	Henry's Law Constant (atm-m³/mole)	<10 ⁻⁸ (Estimated)	Professional judgment; EPA, 2010	High MW polymers are expected to have low vapor pressure and are not expected to undergo volatilization according to polymer assessment guidance.
		>30,000(Estimated)	Professional judgment; EPA, 2010	Cutoff value used for large, high MW polymers. High MW polymers are expected to absorb strongly to soil and sediment according to polymer assessment guidance.
	Level III Fugacity Model			No data located.
Persistence		VERY HIGH: This polymer is large, wi and poor bioavailability to microorgani expected to be important removal proce photodegradation of polybrominated be ultimate removal of the material. As a r potential for very high persistence.	sms indicating that neither biode esses in the environment. Althoug enzenes has been observed, this p	gradation nor hydrolysis are gh debromination by rocess is not anticipated to lead to

	Brominated Epoxy Resin End-Capped with Tribromophenol CASRN 135229-48-0							
PROPERTY/ENDPOINT		DATA	REFERENCE	DATA QUALITY				
Water	Aerobic Biodegradation	Recalcitrant (Estimated)	Professional judgment; EPA, 2010	Cutoff value for large, high MW polymers according to SF polymer assessment guidance.				
	Volatilization Half-life for Model River	>1 year (Estimated)	Professional judgment	Based on the magnitude of the estimated Henry's Law Constant.				
	Volatilization Half-life for Model Lake	>1 year (Estimated)	Professional judgment	Based on the magnitude of the estimated Henry's Law Constant.				
Soil	Aerobic Biodegradation			No data located.				
	Anaerobic Biodegradation			No data located.				
	Soil Biodegradation with Product Identification			No data located.				
	Sediment/Water Biodegradation			No data located.				
Air	Atmospheric Half-life			No data located.				
Reactivity	Photolysis	Not a significant fate process (Estimated)	Professional judgment	Bromine substituents are susceptible to photolysis however; this is expected to be a relatively slow process for brominated epoxy resin end-capped with tribromophenol and is not anticipated to lead to ultimate removal of the material.				
	Hydrolysis	>1 year (Estimated)	Professional judgment	Given the limited solubility estimated for this material, hydrolysis is not anticipated to occur to an appreciable extent.				

Brominated Epoxy Resin End-Capped with Tribromophenol CASRN 135229-48-0					
PROPERTY/ENDPOINT	DATA	REFERENCE	DATA QUALITY		
Environmental Half-Life	Professional judgment The substance has a MW >1,000 a is not anticipated to be assimilated microorganisms. Therefore, biodegradation is not expected to be an important removal process. Oth degradative processes under environmental conditions are not anticipated to be facile.				
Bioaccumulation	LOW: Due to the large size and water insolubility of this high MW polymer, it is of low potential for bioconcentration or bioaccumulation.				
Fish BCF	<100 (Estimated)	Professional judgment	Cutoff value for large, high MW, insoluble polymers according to SF polymer assessment guidance.		
BAF			No data located.		
Metabolism in Fish			No data located.		
· · ·	ENVIRONMENTAL MONITORING AN	D BIOMONITORING			
Environmental Monitoring	Environmental Monitoring No data located.				
Ecological Biomonitoring	No data located.				
Human Biomonitoring	This chemical was not included in the NH	ANES biomonitoring report (CDC	, 2011).		

CDC (Centers for Disease Control and Prevention). Fourth national report on human exposure to environmental chemicals, updated tables. Department of Health and Human Services. **2011.** http://www.cdc.gov/exposurereport/pdf/Updated_Tables.pdf (accessed on May 10, 2011).

[SF Assessment Guidance] EPA (Environmental Protection Agency). Sustainable Futures Summary Assessment. *Assessment of Discrete Organic Chemicals*. U.S. Environmental Protection Agency: Washington D.C. **2011**. http://www.epa.gov/oppt/sf/pubs/iad_discretes_092011.pdf

U.S. EPA (Environmental Protection Agency). Office of Pollution Prevention and Toxics. *Screening-Level Hazard Characterization Document for Phosphoryl Chloride*, *Polymer with Resorcinol Phenyl Ester (CASRN 125997-21-9)*. Environmental Protection Agency: Washington D.C. http://www.epa.gov/opptintr/sf/pubs/noncan-screen.htm#systemic (accessed February 09, **2011**).

EPA (Environmental Protection Agency). Sustainable Futures. *Using NonCancer Screening within the SF Initiative*. Environmental Protection Agency: Washington D.C. **2010**.

 $http://www.epa.gov/chemrtk/hpvis/hazchar/125997219_Phosphoryl\%20chloride, \%20polymer\%20with\%20resorcinol\%20phenyl\%20ester_\%20June\%202010.pdf (accessed April 5, 2012).$

ESIS (European chemical Substances Information System) Classification, labeling and packaging of dangerous substances annex VI to regulation (EC) No 1272/2008 [Online] available at: http://ecb.jrc.ec.europa.eu/esis/index.php?PGM=cla as of May 10, **2011**.

ICL Industrial Products. Material Safety Data Sheet (MSDS) for *F-3100*. www.icl-ip.com. 2009.

ICL Industrial Products. Material Safety Data Sheet (MSDS) for *F-3014*. www.icl-ip.com. **2010**.

NICNAS (National Industrial Chemicals Notification and Assessment Scheme). *Phenol*, 4,4'-(1-methylethylidene)bis[2,6-dibromo-, polymer with (chloromethyl)oxirane and 2,4,6-tribromophenol (F-3020). File No. LTD/1261. **2006.**

Brominated Polyacrylate

Screening Level Hazard Summary

This table only contains information regarding the inherent hazards of flame retardant chemicals. Evaluation of risk considers both the hazard and exposure associated with substance including combustion and degradation byproducts. The caveats listed in the legend and footnote sections must be taken into account when interpreting the hazard information in the table below.

VL = Very Low hazard L = Low hazard M = Moderate hazard H = High hazard VH = Very High hazard — Endpoints in colored text (VL, L, M, H, and VH) were assigned based on empirical data. Endpoints in black italics (VL, L, M, H, and VH) were assigned using values from estimation software and professional judgment.

d This hazard designation is driven by potential for lung overloading as a result of dust forming operations.

						Human	Health	Effects					_	atic icity		nmental ate
Chemical	CASRN	Acute Toxicity	Carcinogenicity	Genotoxicity	Reproductive	Developmental	Neurological	Repeated Dose	Skin Sensitization	Respiratory Sensitization	Eye Irritation	Dermal Irritation	Acute	Chronic	Persistence	Bioaccumulation
Brominated Polyacrylate	59447-57-3	\boldsymbol{L}	L	L	L	L	L	M^{d}	L		L	\boldsymbol{L}	L	L	VH	L

Brominated Polyacrylate

| CASRN 59447-57-3 | MW: 80,000 (Measured); 0% <1,000 | MF: (C₁₀H₃Br₅O₂)_n | Physical Forms: Neat: Solid | Use: Flame retardant |

SMILES: This polymer with MW >1,000 and no low MW components is not amenable to SMILES notation.

Synonyms: 2-Propenoic acid, (2,3,4,5,6-pentabromophenyl)methyl ester, homopolymer (TSCA Inventory); 2-Propenoic acid, (pentabromophenyl)methyl ester, homopolymer; Ameribrom FR 1025; FR 1025P; PBB-PA; Pentabromo-benzyl-acrylate, polymer; (Poly)pentabromobenzyl acrylate; Poly(2,3,4,5,6-pentabromobenzyl acrylate); Polymer of 2,3,4,5,6-pentabromobenzyl acrylate; Pentabromobenzyl acrylate homopolymer; Ameribrom FR 1025; FR 1025P; PBB-PA

Chemical Considerations: This alternative is a high molecular weight polymer. The high MW (MW >1,000) oligomers were assessed together using the Sustainable Futures (SF) polymer assessment criteria (U.S. EPA, 2010a).

Polymeric: Yes

Oligomers: The formula for this polymer is $(C_{10}H_5Br_5O_2)_n$ and the average MW is approximately 80,000 daltons (NICNAS, 2001) with oligomers below 500 or 1,000 not expected.

Metabolites, Degradates and Transformation Products: None

Analog: No analog

Analog Structure: Not applicable

Endpoint(s) using analog values: Not applicable

Risk Phrases: Not classified by Annex I Directive 67/548/EEC & IUCLID (Pakalin et al., 2007).

Hazard and Risk Assessments: None identified

Structural Alerts: None identified

U.S. EPA TSCA Regulatory Status: This chemical is listed on the non-confidential Toxic Substances Control Act (TSCA) Inventory and is a commenced Premanufacture Notice substance. This chemical is exempt from reporting under the Chemical Data Reporting rule (CDR).

Brominated Polyacrylate CASRN 59447-57-3								
PROPERTY/ENDPOINT	REFERENCE	DATA QUALITY						
PHYSICAL/CHEMICAL PROPERTIES								
Melting Point (°C)	180 (glass transition temperature) (Measured)	Sigma-Aldrich, 2011	The melting points reported cover a broad range and are anticipated to be					
	190-220 (glass transition temperature) (Measured)	National Industrial Chemicals Notification and Assessment Scheme (NICNAS), 2001; Mack, 2004	formulation specific liquid-glass transition temperatures.					
Boiling Point (°C)	>300 (Estimated)	Professional judgment	Cutoff value used for large, high MW solid.					
Vapor Pressure (mm Hg)	<10 ⁻⁸ (Estimated)	Professional judgment; EPA, 2010b	Cutoff value for large, high MW polymers according to SF polymer assessment guidance.					
	<0.075 (Measured)	NICNAS, 2001	Reported in a secondary source. Insufficient information provided to assess the quality of the data.					
Water Solubility (mg/L)	<10 ⁻³ (Estimated)	Professional judgment; EPA, 2010b	Cutoff value for large, high MW polymers according to SF polymer assessment guidance.					
	3.5-3.8 (Measured)	NICNAS, 2001	Reported in a secondary source; value inconsistent with that expected for a highly halogenated polymer with a MW >10,000.					
Log K _{ow}			No data located; polymers with a MW >1,000 are outside the domain of the available estimation methods.					
Flammability (Flash Point)	Non flammable (Estimated)	Professional judgment	No data located; based on its use as a flame retardant.					
Explosivity	Not expected to form explosive mixtures with air (Estimated)	Professional judgment	No data located; based on its use as a flame retardant.					

		Brominated Polyacrylate CASR	N 59447-57-3				
PROPE	RTY/ENDPOINT	DATA	REFERENCE	DATA QUALITY			
Pyrolysis				No data located.			
pН				No data located.			
pK _a				No data located.			
		HUMAN HEALTH EFF	ECTS				
Toxicokinetics		Brominated polyacrylate has a MW >1, any route of exposure for this compound metabolized in the body. The lack of about the body.	d; therefore is not expected to be	absorbed, distributed or			
Dermal Absorption	n <i>in vitro</i>			No data located.			
Absorption, Distribution, Metabolism & Excretion	Oral, Dermal or Inhaled	No absorption is expected for all routes of exposure (Estimated by analogy)	Professional judgment	Estimated based on professional judgment.			
Acute Mammalian	Toxicity	LOW: This polymer is large, with a MW >1,000. It is expected to have limited bioavailability and therefore					
	1	has a low potential for acute mammalia	n toxicity. No data located.				
Acute Lethality	Oral Dermal Inhalation	Limited bioavailability expected (Estimated)	Professional judgment; EPA, 2010b	Based on SF polymer assessment guidance.			
Carcinogenicity		Additionally, crosslinking, swellability,	LOW: This polymer is large, with a MW >1,000. It is expected to have few to no residual monomers. Additionally, crosslinking, swellability, dispersability, reactive functional groups, inhalation potential, and hindered amine groups are not expected and therefore the carcinogenicity hazard for this chemical has a low potential for carcinogenicity. No data located.				
	OncoLogic Results Carcinogenicity (Rat and Mouse) Combined Chronic Toxicity/ Carcinogenicity	Limited bioavailability expected (Estimated)	Professional judgment; EPA, 2010b	Based on SF polymer assessment guidance.			
Genotoxicity		LOW: This polymer is large, with a MV		mited bioavailability and therefore			
	Gene Mutation in vitro	has a low potential for genotoxicity. No	data located.				
	Gene Mutation in vivo Chromosomal Aberrations in vitro	Limited bioavailability expected (Estimated)	Professional judgment; EPA, 2010b	Based on SF polymer assessment guidance.			

		Brominated Polyacrylate CASF	RN 59447-57-3	
PROP	ERTY/ENDPOINT	DATA	REFERENCE	DATA QUALITY
	Chromosomal Aberrations in vivo DNA Damage and Repair Other (Mitotic Gene Conversion)			
Reproductive Eff	ects	LOW: This polymer is large, with a MV	$\overline{V} > 1,000$. It is expected to have li	mited bioavailability and therefore
		has a low potential for reproductive effe	ects. No data located.	
	Reproduction/ Developmental Toxicity Screen Combined Repeated Dose with Reproduction/ Developmental Toxicity Screen Reproduction and Fertility Effects	Limited bioavailability expected (Estimated)	Professional judgment; EPA, 2010b	Based on SF polymer assessment guidance.
Developmental E	ffects	LOW: This polymer is large, with a MV has a low potential for developmental e		mited bioavailability and therefore
	Reproduction/ Developmental Toxicity Screen Combined Repeated Dose with Reproduction/ Developmental Toxicity Screen Prenatal Development Postnatal Development	Limited bioavailability expected (Estimated)	Professional judgment; EPA, 2010b	Based on SF polymer assessment guidance.
Neurotoxicity		LOW: This polymer is large, with a MV		mited bioavailability and therefore
		has a low potential for neurotoxicity. N		
	Neurotoxicity Screening Battery (Adult)	Limited bioavailability expected (Estimated)	Professional judgment; EPA, 2010b	Based on SF polymer assessment guidance.

	Brominated Polyacrylate CASRN 59447-57-3					
PROPER	RTY/ENDPOINT	DATA	REFERENCE	DATA QUALITY		
Repeated Dose Effect	ets	MODERATE: This polymer is large, wi				
		however, because the number average noverloading in dust forming conditions.		00 there is the possibility of lung		
				December of the CE of the		
		Limited bioavailability expected	Professional judgment; EPA,	Based on SF polymer assessment		
		(Estimated)	2010b	guidance.		
		This polymer MW_n is >10,000; potential		Based on SF polymer assessment		
		for irreversible lung damage as a result of	2010b	guidance.		
		lung overloading				
		(Estimated by analogy)				
Skin Sensitization		LOW: Estimated to not have potential f	or skin sensitization based on exp			
	Skin Sensitization	Low potential for skin sensitization.	Expert judgment	Estimated based on expert judgment.		
		(Estimated)				
Respiratory Sensitiz	ation	No data located.				
	Respiratory Sensitization			No data located.		
Eye Irritation		LOW: Estimated to not have potential f	or eye irritation based on expert	judgment.		
	Eye Irritation	Low potential for skin sensitization.	Expert judgment	Estimated based on expert judgment.		
		(Estimated)		2 0		
Dermal Irritation		LOW: Estimated to not have potential f	or dermal irritation based on exp	pert judgment.		
	Dermal Irritation	Low potential for skin sensitization.		Estimated based on expert judgment.		
		(Estimated)		1 3 0		
Endocrine Activity		This polymer is large, with a MW >1,00	0. It is not expected to have endo	crine activity due to its limited		
J		bioavailability and inability to be readily		·		
				No data located.		
Immunotoxicity		This polymer is large, with a MW >1,00	0. It is expected to have limited b	ioavailability and therefore has a		
		low potential for immunotoxicity. No da		·		
	Immune System Effects	Limited bioavailability expected	Professional judgment; EPA,	Based on SF polymer assessment		
		(Estimated)	2010b	guidance.		
		ECOTOXICITY				
ECOSAR Class		Not applicable				
_ CONTINUE CAMEDO		1 101 app.134010				

	Brominated l	Polyacrylate CASR	N 59447-57-3			
PROPERTY/ENDPOINT	DAT	DATA REFERENCE DATA QUALITY				
Acute Toxicity	comprised of minima polymers display NE which adverse effects	V: Non-ionic polymers with a MW >1,000 that do not contain reactive functional groups and are orised of minimal low MW oligomers are estimated to display no effects at saturation (NES). These mers display NES because the amount dissolved in water is not anticipated to reach a concentration at h adverse effects may be expressed. Guidance for the assessment of aquatic toxicity hazard results in a categorization for those materials that display NES.				
Fish LC ₅₀	NES		Professional judgment	The large MW, limited bioavailability and low water solubility suggest there will be NES.		
Daphnid LC ₅₀	NES		Professional judgment	The large MW, limited bioavailability and low water solubility suggest there will be NES.		
Green Algae EC ₅₀	NES		Professional judgment	The large MW, limited bioavailability and low water solubility suggest there will be NES.		
Chronic Aquatic Toxicity	comprised of minima because the amount of	l low MW oligome lissolved in water i uidance for the ass	essment of aquatic toxicity hazar	These polymers display NES entration at which adverse effects		
Fish ChV	NES		Professional judgment	The large MW, limited bioavailability and low water solubility suggest there will be NES.		
Daphnid ChV	NES	7	Professional judgment	The large MW, limited bioavailability and low water solubility suggest there will be NES.		
Green Algae ChV	NES		Professional judgment	The large MW, limited bioavailability and low water solubility suggest there will be NES.		

	Brominated Polyacrylate CASRN 59447-57-3						
PROF	PERTY/ENDPOINT	DATA	REFERENCE	DATA QUALITY			
		ENVIRONMENTAL F	ATE				
Transport		The estimated negligible water solubility and estimated negligible vapor pressure indicate that this polymer is anticipated to partition predominantly to soil and sediment. The estimated Henry's Law Constant of $<10^{-8}$ atm-m³/mole indicates that it is not expected to volatilize from water to the atmosphere. The estimated $K_{\rm oc}$ of $>30,000$ indicates that it is not anticipated to migrate from soil into groundwater and also has the potential to adsorb to sediment.					
	Henry's Law Constant (atm-m³/mole)	<10 ⁻⁸ (Estimated)	Professional judgment; EPA, 2010b	High MW polymers are expected to have low vapor pressure and are not expected to undergo volatilization according to polymer assessment guidance.			
	$\label{eq:Sediment/Soil} Sediment/Soil \\ Adsorption/Desorption \\ Coefficient-K_{oc}$	>30,000 (Estimated)	Professional judgment; EPA, 2010b	High MW polymers are expected to adsorb strongly to soil and sediment according to SF polymer assessment guidance.			
	Level III Fugacity Model			No data located.			
Persistence		VERY HIGH: This polymer is large, wi and limited bioavailability to microorga expected to be important removal proce polybrominated benzenes has been obse the material. As a result, a half-life for the high persistence.	nisms indicating that neither bio esses in the environment. Althoug erved, this process is not anticipat	degradation nor hydrolysis are th photodegradation of ted to lead to ultimate removal of			
Water	Aerobic Biodegradation	Recalcitrant (Estimated)	Professional judgment; EPA, 2010b	High MW polymers are expected to be non-biodegradable according to SF polymer assessment guidance.			
	Volatilization Half-life for Model River	>1 year (Estimated)	Professional judgment	Based on the magnitude of the estimated Henry's Law Constant.			
	Volatilization Half-life for Model Lake	>1 year (Estimated)	Professional judgment	Based on the magnitude of the estimated Henry's Law Constant.			
Soil	Aerobic Biodegradation			No data located.			

	Brominated Polyacrylate CASRN 59447-57-3						
PROI	PERTY/ENDPOINT	DATA	REFERENCE	DATA QUALITY			
	Anaerobic Biodegradation			No data located.			
	Soil Biodegradation with Product Identification			No data located.			
	Sediment/Water Biodegradation			No data located.			
Air	Atmospheric Half-life			No data located.			
Reactivity	Photolysis		Professional judgment	Bromine substituents are susceptible to photolysis; however this is expected to be a relatively slow process for brominated polyacrylate and is not anticipated to lead to ultimate removal of the material.			
	Hydrolysis	>1 year (Estimated)	Professional judgment	Given the limited solubility estimated for this material, hydrolysis is not anticipated to occur to an appreciable extent.			
Environmental l	Half-Life	>180 days (Estimated)	Professional judgment	The substance has a MW >1,000 and is not anticipated to be assimilated by microorganisms. Therefore, biodegradation is not expected to be an important removal process. Other degradative processes under environmental conditions are also not anticipated.			
Bioaccumulation	1	LOW: Due to the large size and limited bioavailability of this polymer, it is of low potential for bioconcentration or bioaccumulation.					
	Fish BCF	<100 (Estimated)	Professional judgment	Cutoff value for large, high MW, insoluble polymers according to SF polymer assessment guidance.			

Brominated Polyacrylate CASRN 59447-57-3						
PROPERTY/ENDPOINT	DATA	REFERENCE	DATA QUALITY			
BAF			No data located.			
Metabolism in Fish			No data located.			
E	NVIRONMENTAL MONITORING AN	D BIOMONITORING				
Environmental Monitoring	Environmental Monitoring No data located.					
Ecological Biomonitoring No data located.						
Human Biomonitoring This chemical was not included in the NHANES biomonitoring report (CDC, 2011).						



CDC (Centers for Disease Control and Prevention). Fourth national report on human exposure to environmental chemicals, updated tables. Department of Health and Human Services. **2011.** http://www.cdc.gov/exposurereport/pdf/Updated_Tables.pdf (accessed on May 10, 2011).

[Polymer Assessment Guidance] EPA (Environmental Protection Agency). Sustainable Futures Summary Assessment. *Interpretive Assistance Document for Assessment of Polymers*. U.S. Environmental Protection Agency: Washington D.C. **2010b**. http://www.epa.gov/oppt/sf/pubs/iad_polymers_042010.pdf as of September 2, 2011.

EPA (Environmental Protection Agency) Sustainable Futures. *Using NonCancer Screening within the SF Initiative*. Environmental Protection Agency: Washington D.C. **2010a**. http://www.epa.gov/opptintr/sf/pubs/noncan-screen.htm#systemic (accessed February 09, 2011).

Mack, A. *Flame retardants, Halogenated*. Kirk-Othmer Encyclopedia of Chemical Technology. Wiley-Interscience. Published Online: July 15, 2004.

NICNAS (National Industrial Chemicals Notification and Assessment Scheme). Priority Existing Chemical Assessment Report No. 20. Polybrominated Flame Retardants (PBFRs) [Online] June **2001.** http://www.nicnas.gov.au/publications/car/pec/pec20/pec_20_full_report_pdf.pdf

Pakalin, S., Cole, T., Steinkellner, J., et al. Review on production processes of decabromodiphenyl ether (DECABDE) used in polymeric applications in electrical and electronic equipment, and assessment of the availability of potential alternatives to DECABDE. [Online] January 2007. http://ecb.jrc.ec.europa.eu/documents/Existing-Chemicals/Review on production process of decaBDE.pdf (accessed on January 20, 2011).

Sigma-Aldrich. On-line Catalog 2011. http://www.sigmaaldrich.com/catalog/ (accessed on April 14, 2011).

Brominated Polystyrene

Screening Level Hazard Summary

This table only contains information regarding the inherent hazards of flame retardant chemicals. Evaluation of risk considers both the hazard and exposure associated with substance including combustion and degradation byproducts. The caveats listed in the legend and footnote sections must be taken into account when interpreting the hazard information in the table below.

VL = Very Low hazard L = Low hazard M = Moderate hazard H = High hazard VH = Very High hazard — Endpoints in colored text (VL, L, M, H, and VH) were assigned based on empirical data. Endpoints in black italics (VL, L, M, H, and VH) were assigned using values from estimation software and professional judgment.

d This hazard designation is driven by potential for lung overloading as a result of dust forming operations.

			Human Health Effects				iatic icity		nmental ate							
Chemical	CASRN	Acute Toxicity	Carcinogenicity	Genotoxicity	Reproductive	Developmental	Neurological	Repeated Dose	Skin Sensitization	Respiratory Sensitization	Eye Irritation	Dermal Irritation	Acute	Chronic	Persistence	Bioaccumulation
Brominated Polystyrene	88497-56-7	L	L	L	L	L	L	M^d	L		L	L	L	L	VH	L

Brominated Polystyrene

* In Br

CASRN 88497-56-7

Molecular Weight (MW): 80,000 – 800,000 (Measured); 0%<1,000

Molecular Formula: $(C_8H_{8-m}Br_m)_n$

Physical Forms: Neat: Solid

Use: Flame retardant

Representative Structure

SMILES: This polymer with MW >1,000 and no low MW components is not amenable to SMILES notation.

Synonyms: Benzene, ethenyl-, homopolymer, brominated (TSCA Inventory); 2-Propenoic acid, (2,3,4,5,6-pentabromophenyl)methyl ester, homopolymer; Brominated ethenylbenzene homopolymer; Firemaster BP 41; Firemaster BP-411; Firemaster CP-44HF; FR 803; FR-803P; PDBS 80; Polystyrene, brominated; Pyro-Chek 68PB/BC; Saytex HP-775; Saytex HP-3010; Saytex HP-7010; Saytex HP-7010P; Saytex HP-7010G; Saytex HP-3010

Chemical Considerations: This alternative is a high MW polymer. The number and locations of the bromines on the phenyl rings are unspecified and expected to be a variable mixture of mono, di, tri and tetra brominated materials. The ratio of m and n in the molecular formula $(C_8H_{8-m}Br_m)_n$ are product specific; although bromine content of 66-68% (m = 2.6-2.7) are typical (Mack 2004). These high MW oligomers were assessed together using the Sustainable Futures (SF) polymer assessment criteria (U.S. EPA 2010f). Closely related materials are indicated in the analog section

Polymeric: Yes

Oligomers: The general formula for this polymer is $(C_8H_{8-m}Br_m)_n$ and the average MW is 80,000 to 800,000 daltons (NICNAS, 2001) with oligomers MW <1,000 not expected.

Metabolites, Degradates and Transformation Products: None

Analog: Tribrominated polystyrene (CASRN 57137-10-7); Benzene, ethenyl-, arbromo derivs., homopolymers (CASRN 148993-99-1)

Endpoint(s) using analog values: Decomposition

Analog Structures:

Representative Structure CASRN 57137-10-7 CASRN 148993-99-1

Structural Alerts: None identified

Risk Phrases: Not classified by Annex I Directive 67/548/EEC & IUCLID (Pakalin, Cole et al. 2007).

Hazard and Risk Assessments: None identified

U.S. EPA TSCA Regulatory Status: This chemical is listed on the non-confidential Toxic Substances Control Act (TSCA) Inventory and is a commenced

Premanufacture Notice substance. This chemical is exempt from reporting under the Chemical Data Reporting rule (CDR).



Brominated Polystyrene CASRN 88497-56-7								
PROPERTY/ENDPOINT	DATA	REFERENCE	DATA QUALITY					
PHYSICAL/CHEMICAL PROPERTIES								
Melting Point (°C)	195 (glass transition temperature) (Measured)	Ioffe and Kampf, (2002)	The melting points reported cover a broad range and are anticipated to be formulation specific liquid-glass transition temperature.					
	130-140 (glass transition temperature) (Measured)	Ioffe and Kampf, (2002)						
Boiling Point (°C)	Decomposes (Estimated by analogy)	Professional judgment	Based on data from 148993-99-1.					
Vapor Pressure (mm Hg)	<10 ⁻⁸ (Estimated)	Professional judgment; EPA, 2010	Cutoff value for large, high MW polymers according to SF polymer assessment guidance.					
Water Solubility (g/L)	<10 ⁻⁶ (Estimated)	Professional judgment; EPA, 2010	Cutoff value for large, high MW non- ionic polymers according to SF polymer assessment guidance.					
Log K _{ow}			No data located; polymers with a MW >1,000 are outside the domain of the available estimation methods.					
Flammability (Flash Point)	Non flammable (Estimated)	Professional judgment	No data located; based on its use as a flame retardant.					
Explosivity	Not expected to form explosive mixtures with air (Estimated)	Professional judgment	No data located; based on its use as a flame retardant.					
Pyrolysis			No data located.					
рН	Not applicable	Professional judgment	Does not contain functional groups that are expected to ionize under environmental conditions.					
$\mathbf{pK_a}$	Not applicable	Professional judgment	Does not contain functional groups that are expected to ionize under environmental conditions.					

	Brominated Polystyrene CASRN 88497-56-7						
PROPE	RTY/ENDPOINT	DATA	REFERENCE	DATA QUALITY			
		HUMAN HEALTH	I EFFECTS				
Toxicokinetics				olymer is large, with a MW >1,000. It is			
		1	nilability and therefore is not expec	ted to be readily absorbed, distributed			
		or metabolized in the body.					
Dermal Absorption i				No data located.			
Absorption,	Oral, Dermal or Inhaled		Professional judgment	Estimated based on professional			
Distribution,		any route of exposure		judgment.			
Metabolism &		(Estimated)					
Excretion							
Acute Mammalian T	oxicity		ith a MW >1,000. It is expected to				
			acute mammalian toxicity as confi				
Acute Lethality	Oral		Industrial Bio-Test Laboratories,	Guideline study.			
			(1977b)				
			Industrial Bio-Test Laboratories,	Guideline study.			
		6 6	(1977a)				
	Inhalation	Rat Inhalation (dust) 4-hour	Springborn Labs Inc., (1991)	Guideline study.			
		LC ₅₀ >5.25 mg/L					
		No gross tissue changes were	· ·				
		observed					
	· ·	(a mean aerodynamic diameter					
C		of 3.8 ± 1.97 microns)	*41 MAYY. 1 000 D	. 1. 1 (7			
Carcinogenicity				sional judgment, It is expected to have			
				ity, dispersability, reactive functional			
			nd hindered amine groups are not e	xpected. Therefore there is low			
	OncoLogic Results	potential for carcinogenicity. N Limited bioavailability expected;					
	Carcinogenicity (Rat and	crosslinking swellability,	1				
	Mouse)	dispersability, reactive					
	Combined Chronic Toxicity/		Professional judgment; EPA, 2010	Based on SF polymer assessment			
	Carcinogenicity	potential, and hindered amine	l Totessional judgment, Li A, 2010	guidance.			
	Caremogenicity	groups are not expected.					
		(Estimated)					
		(Listinated)					

Brominated Polystyrene CASRN 88497-56-7						
PROPERTY/ENDPOINT	DATA	REFERENCE	DATA QUALITY			
Genotoxicity		ith a MW >1,000. It is expected to				
		genotoxicity. In vitro Ames test is n				
Gene Mutation in vitro	Limited bioavailability expected	Professional judgment; EPA, 2010	Based on SF polymer assessment			
	(Estimated)		guidance.			
	Negative for gene mutations in	Microbiological Associates, (1978)	Guideline study.			
	Salmonella typhimurium strains					
	TA1535, TA1537, TA1538,					
	TA100, and TA98 with and					
	without exogenous metabolic					
	activation					
Gene Mutation in vivo			No data located.			
Chromosomal Aberration			No data located.			
in vitro						
Chromosomal Aberration			No data located.			
in vivo						
DNA Damage and Repair			No data located.			
Other (Mitotic Gene			No data located.			
Conversion)						
Reproductive Effects		ith a MW >1,000. It is expected to				
	therefore has a low potential fo	r reproductive effects. No data loca	ated.			
Reproduction/						
Developmental Toxicity						
Screen						
Combined Repeated Dose	Limited bioavailability expected		Based on SF polymer assessment			
with Reproduction/	(Estimated)	Professional judgment; EPA, 2010	guidance.			
Developmental Toxicity	(Estimated)		Surdanico.			
Screen						
Reproduction and Fertility						
Effects						

	Brominated Polystyrene CASRN 88497-56-7						
PROPERTY/ENDPOINT	DATA	REFERENCE	DATA QUALITY				
Developmental Effects		ith a MW >1,000. It is expected to					
	therefore has a low potential fo	r developmental effects. No data lo	cated.				
Reproduction/ Developmental Toxicity Screen							
Combined Repeated Dowith Reproduction/ Developmental Toxicity	(Estimated)	Professional judgment; EPA, 2010	Based on SF polymer assessment guidance.				
Screen							
Prenatal Development							
Postnatal Development Neurotoxicity		rith a MW > 1,000. It is expected to	have limited biogyailability and				
Neur otoxicity	therefore has a low notantial fo	r neurotovicity. No data located	nave ininted bloavanability and				
Neurotoxicity Screening Battery (Adult)	g Limited bioavailability expected (Estimated)	Professional judgment; EPA, 2010	Based on SF polymer assessment guidance.				
Repeated Dose Effects			ected to have limited bioavailability;				
			>10,000 there is the possibility of lung				
	overloading in dust forming co						
	Limited bioavailability expected (Estimated)	Professional judgment; EPA, 2010	Based on SF polymer assessment guidance.				
	This polymer MW _n is >10,000; potential for irreversible lung damage as a result of lung overloading (Estimated by analogy)	Professional judgment; EPA (2011j)0	Based on SF polymer assessment guidance.				
Skin Sensitization		otential for skin sensitization based	l on expert judgment. No data located.				
Skin Sensitization		Expert judgment	Estimated based on expert judgment.				
Respiratory Sensitization	No data located.						
Respiratory Sensitization			No data located.				
Eye Irritation	LOW: Brominated polystyreno and is completely cleared within		ritation begins to clear within 24 hours				

	Brominated Polystyrene CASRN 88497-56-7						
PROPE	RTY/ENDPOINT	DATA	REFERENCE	DATA QUALITY			
	Eye Irritation	•	Industrial Bio-Test Laboratories, (1977b)	Adequate, guideline study.			
Dermal Irritation				able experimental data are inadequate			
		to make a hazard designation f					
	Dermal Irritation	•	Expert judgment	Estimated based on expert judgment.			
		irritant					
		(Estimated)					
		5	Industrial Bio-Test Laboratories,	Result likely due to the presence of an			
			(1977a)	impurity.			
		pale red to red, well-defined					
		erythema and moderate to					
		severe edema that subsided by 7					
		days. Slight desquamation at					
		test skin site at 14 days. (Test					
		substance was administered as a					
		fine powder in a slurry	,				
		containing 1.0% aqueous					
		methylcellulose)					
Endocrine Activity				e endocrine activity due to its poor			
			readily metabolize in the body. No				
			Professional judgment; EPA, 2010	1 2			
		(Estimated)		guidance.			
Immunotoxicity				nited bioavailability and therefore has a			
		low potential for immunotoxici					
	Immune System Effects		Professional judgment; EPA, 2010	Based on SF polymer assessment			
		(Estimated)		guidance.			
		ECOTOXIO	CITY				
ECOSAR Class		Not applicable					
Acute Toxicity				reactive functional groups and are			
				y no effects at saturation (NES) because			
				tration at which adverse effects may be			
			nited because this chemical cannot	be absorbed through membranes due to			
		large size.					

Brominated Polystyrene CASRN 88497-56-7							
PROPERTY/ENDPOINT	DATA	REFERENCE	DATA QUALITY				
Fish LC ₅₀	Fish (<i>Orizias latipes</i>) 48-hour TLm >500 mg/L	Nissan Ferro Organic Chem Inc, (1990)	Inadequate; OECD guidelines recommend study duration of 96-hours for this endpoint. Units are not applicable to screening methodology.				
	NES	Professional judgment	The large MW, limited bioavailability and low water solubility suggest there will be NES.				
Daphnid LC ₅₀		Professional judgment	The large MW, limited bioavailability and low water solubility suggest there will be NES.				
Green Algae EC ₅₀	NES	Professional judgment	The large MW, limited bioavailability and low water solubility suggest there will be NES.				
Chronic Aquatic Toxicity	comprised of minimal low MW water is not anticipated to reac	oligomers. These polymers display ha concentration at which adverse	reactive functional groups and are NES because the amount dissolved in effects may be expressed. d through membranes due to large size.				
Fish ChV	NES	Professional judgment	The large MW, limited bioavailability and low water solubility suggest there will be NES.				
Daphnid ChV	NES	Professional judgment	The large MW, limited bioavailability and low water solubility suggest there will be NES.				
Saltwater Invertebrate ChV			No data located.				
Green Algae ChV	NES	Professional judgment	The large MW, limited bioavailability and low water solubility suggest there will be NES.				

	Brominated Polystyrene CASRN 88497-56-7						
	PROPERTY/ENDPOINT	DATA	REFERENCE	DATA QUALITY			
		ENVIRONMENT	AL FATE				
Transport		polymer is anticipated to partit Constant of <10 ⁻⁸ atm-m ³ /mole	dicates that it is not anticipated to				
	Henry's Law Constant (atm-m³/mole)	<10 ⁻⁸ (Estimated)	Professional judgment; EPA, 2010	High MW polymers are expected to have low vapor pressure and are not expected to undergo volatilization according to polymer assessment guidance.			
	$\label{eq:sediment/Soil Adsorption/Desorption} Sediment/Soil Adsorption/ \\ Desorption \\ Coefficient - K_{oc}$	>30,000 (Estimated)	Professional judgment; EPA, 2010	Cutoff value used for large, high MW polymers. High MW polymers are expected to adsorb strongly to soil and sediment according to SF polymer assessment guidance.			
	Level III Fugacity Model			No data located.			
Persistence		and poor bioavailability to mic expected to be important remo brominated polystyrenes has be	roorganisms indicating that neither val processes in the environment. A een observed, this process is not an	ected to have negligible water solubility r biodegradation nor hydrolysis are although photodegradation of ticipated to lead to ultimate removal of 180 days leads to the potential for very			
Water	Aerobic Biodegradation	Recalcitrant (Estimated)	Professional judgment; EPA, 2010	High MW polymers are expected to be non-biodegradable according to SF polymer assessment guidance.			
	Volatilization Half-life for Model River	>1 year (Estimated)	Professional judgment	Based on the magnitude of the estimated Henry's Law Constant.			
	Volatilization Half-life for Model Lake	>1 year (Estimated)	Professional judgment	Based on the magnitude of the estimated Henry's Law Constant.			
Soil	Aerobic Biodegradation			No data located.			
	Anaerobic Biodegradation			No data located.			

	Brominated Polystyrene CASRN 88497-56-7						
PROPEI	RTY/ENDPOINT	DATA	REFERENCE	DATA QUALITY			
	Soil Biodegradation with Product Identification			No data located.			
	Sediment/Water Biodegradation			No data located.			
Air	Atmospheric Half-life			No data located.			
Reactivity	Photolysis	Photodegradation observed based on a decreased MW of brominated polystyrene (Measured)	Kaeriyama, Shimura et al., (1972)	The bromine substituent is susceptible to photolysis; however, this is expected to be a relatively slow process for brominated polystyrene and is not anticipated to lead to ultimate removal of the material.			
	Hydrolysis	>1 year (Estimated)	Professional judgment	Given the limited solubility estimated for this material, hydrolysis is not anticipated to occur to an appreciable extent.			
Environmental Half-	life	>180 days (Estimated)	Professional judgment	The substance has a MW >1,000 and is not anticipated to be assimilated by microorganisms. Therefore, biodegradation is not expected to be an important removal process. Other degradative processes under environmental conditions are also not anticipated.			
Bioaccumulation		LOW: Due to the large size and bioconcentration or bioaccumu		V polymer, it is of low potential for			
	Fish BCF	<100 (Estimated)	Professional judgment; EPA, 2010	Cutoff value for large, high MW, insoluble polymers according to SF polymer assessment guidance.			
	BAF			No data located.			
	Metabolism in Fish			No data located.			

Brominated Polystyrene CASRN 88497-56-7							
PROPERTY/ENDPOINT DATA REFERENCE DATA QUALITY							
ENVIRONMENTAL MONITORING AND BIOMONITORING							
Environmental Monitoring	No data located.						
Ecological Biomonitoring	No data located.						
Human Biomonitoring This chemical was not included in the NHANES biomonitoring report (CDC 2011)).							



CDC (2011). Fourth national report on human exposure to environmental chemicals, updated tables. Department of Health and Human Services. 2011.

[Polymer Assessment Guidance] EPA (Environmental Protection Agency). Sustainable Futures Summary Assessment. Interpretive Assistance Document for Assessment of Polymers. U.S. Environmental Protection Agency: Washington D.C. 2010. http://www.epa.gov/oppt/sf/pubs/iad_polymers_042010.pdf

Industrial Bio-Test Laboratories Inc. (1977a). Report to Ferro Corporation, Acute dermal toxicity study with JM-631 in Albino rabbits. EPA Document No. 86-900000142, Fiche No. OTS0522213.

Industrial Bio-Test Laboratories Inc. (1977b). Report to Ferro Corporation, Acute toxicity studies with Jm-631. <u>EPA Document No.</u> 86-900000140, Fiche No. OTS0522211.

Ioffe, D. and A. Kampf (2002). Bromine - Organic Compounds. Kirk-Othmer Encyclopedia of Chemical Technology, Wiley-Interscience.

Kaeriyama, K., Y. Shimura, et al. (1972). "Photodegradation of brominated polystyrene." J. Appl. Polym. Sci. 16(11): 3035-3038.

Mack, A. G. (2004). Flame Retardants, Halogenated. Kirk-Othmer Encyclopedia of Chemical Technology., Wiley-Interscience.

Microbiological Associates (1978). Report to Ferro Corporation, Activity of JM-631 in the Salmonella/Microsomal assay for bacterial mutagenicity. EPA Document No. 86-90000014, Fiche No. OTS0522214.

Nissan Ferro Organic Chem Inc. (1990). Toxic level test and bioaccumulation test with brominated polystyrene (Sample \$S-346) in fish with test data. <u>EPA Document No. 86-900000145</u>, Fiche No. OTS0522216.

Pakalin, S., T. Cole, et al. (2007). Review on production processes of decabromodiphenyl ether (DECABDE) used in Polymeric applications in electrical and electronic equipment, and assessment of the availability of potential alternatives to DECABDE. European Commission Joint Research Centre.

Springborn Labs Inc. (1991). Acute inhalation toxicity study in rats with Pyro-Chek LM (amended final report). <u>EPA Document No.</u> 86-910000862, Fiche No. OTS0530450.

Confidential Brominated Epoxy Polymer #1

Screening Level Hazard Summary

This table only contains information regarding the inherent hazards of flame retardant chemicals. Evaluation of risk considers both the hazard and exposure associated with substance including combustion and degradation byproducts. The caveats listed in the legend and footnote sections must be taken into account when interpreting the hazard information in the table below.

VL = Very Low hazard L = Low hazard M = Moderate hazard H = High hazard VH = Very High hazard — Endpoints in colored text (VL, L, M, H, and VH) were assigned based on empirical data. Endpoints in black italics (VL, L, M, H, and VH) were assigned using values from estimation software and professional judgment.

d This hazard designation is driven by concern for lung overloading as a result of dust forming operations.

		Human Health Effects					Aquatic Toxicity		Environmental Fate							
Chemical	CASRN	Acute Toxicity	Carcinogenicity	Genotoxicity	Reproductive	Developmental	Neurological	Repeated Dose	Skin Sensitization	Respiratory Sensitization	Eye Irritation	Dermal Irritation	Acute	Chronic	Persistence	Bioaccumulation
Confidential Brominated Epoxy Polymer #1	Confidential	L	L	L	L	L	L	M^{d}	\boldsymbol{L}		L	L	L	\boldsymbol{L}	VH	L

Confidential Brominated Epoxy Polymer #1

CASRN: Confidential CASRN

MW: Average MW 50,000;

0% MW <1,000

MF: Confidential MF

Physical Forms: Neat: Solid

Use: Flame retardant

SMILES: This mixture containing confidential material is not amenable to the generation of a single SMILES notation.

Synonyms: Polyquel 240

Chemical Considerations: This alternative is a high MW polymer. These high molecular weight oligomers, with a MW > 1,000, are assessed using the Sustainable Futures (SF) polymer assessment criteria in this report (U.S. EPA, 2010).

Polymeric: Yes

Oligomers: The confidential commercial product is comprised of high molecular weight epoxy-terminated oligomers.

Metabolites, Degradates and Transformation Products: None

Analog: Confidential Structure: Not applicable

Endpoint(s) using analog values: Boiling point

Structural Alerts: None identified

Risk Phrases: Not classified by Annex VI Regulation (EC) No 1272/2008 (ESIS, 2011).

Hazard and Risk Assessments: None identified

U.S. EPA TSCA Regulatory Status: The components of this mixture are listed on the Toxic Substances Control Act (TSCA) Inventory and are exempt from reporting under the Chemical Data Reporting rule (CDR).

Confidential Brominated Epoxy Polymer #1							
PROPERTY/ENDPOINT	DATA	REFERENCE	DATA QUALITY				
	PHYSICAL/CHEMICAL PR	OPERTIES					
Melting Point (°C)	145-155 (Measured)	Warmington, 2010	Formulation specific liquid-glass transition temperatures for the commercial product Polyquel 240.				
Boiling Point (°C)	Decomposes (Estimated)	Professional judgment	Based on analogy to a confidential polymer with a similar structure and functional groups.				
	>300 (Estimated)	Professional judgment	Cutoff value used for large, high molecular weight solids.				
Vapor Pressure (mm Hg)	<10 ⁻⁸ (Estimated)	Professional judgment; EPA, 2010	Cutoff value for large, high molecular weight non-ionic polymers according to SF polymer assessment guidance.				
Water Solubility (mg/L)	<10 ⁻³ (Estimated)	Professional judgment; EPA, 2010	Cutoff value for large, high molecular weight non-ionic polymers according to SF polymer assessment guidance.				
Log K _{ow}			No data; polymers with a MW >1,000 are outside the domain of the available estimation methods.				
Flammability (Flash Point)	Non flammable (Estimated)	Professional judgment	No data located; based on its use as a flame retardant.				
Explosivity	Not expected to form explosive mixtures with air (Estimated)	Professional judgment	No data located; based on its use as a flame retardant.				
Pyrolysis			No data located.				
рН	Not applicable	Professional judgment	Does not contain functional groups that are expected to ionize under environmental conditions.				
pK_a	Not applicable		Does not contain functional groups that are expected to ionize under environmental conditions.				

Confidential Brominated Epoxy Polymer #1									
PROPERTY/ENDPOINT		DATA	REFERENCE	DATA QUALITY					
		HUMAN HEALTH EFFECTS							
Toxicokinetics		There is no absorption expected for any route of exposure. This polymer is large, with a MW >1,000. It is expected to have limited bioavailability and therefore is not expected to be readily absorbed, distributed or metabolized in the body.							
Dermal Absorption	on <i>in vitro</i>			No data located.					
Absorption,	Oral	No absorption is expected for any route	Professional judgment	Estimated based on professional					
Distribution,		of exposure		judgment.					
Metabolism &		(Estimated)							
Excretion									
Acute Mammalia	n Toxicity	LOW: This polymer is large, with a MV is of low potential for acute mammalian		mited bioavailability and therefore					
Acute Lethality	Oral	Limited bioavailability expected	Professional judgment; EPA,	Based on SF polymer assessment					
	Dermal	(Estimated)	2010	guidance.					
	Inhalation								
Carcinogenicity		LOW: This polymer is large, with a MW >1,000. It is expected to have few to no residual monomers, crosslinking, swellability, dispersability, potential for inhalation, nor hindered amine groups and therefore has low potential for carcinogenicity.							
	OncoLogic Results			No data located.					
	Carcinogenicity (Rat and		Professional judgment; EPA,	Based on SF polymer assessment guidance.					
	Mouse)	Limited bioavailability expected							
	Combined Chronic	(Estimated)	2010						
Toxicity/ Carcinogenicity									
Genotoxicity		LOW: This polymer is large, with a MW >1,000. It is expected to have limited bioavailability and therefore has low potential for genotoxicity.							
	Gene Mutation in vitro			Based on SF polymer assessment guidance.					
	Gene Mutation in vivo								
	Chromosomal								
	Aberrations in vitro	Limited bioavailability expected	Professional judgment; EPA,						
	Chromosomal	(Estimated)	2010						
	Aberrations in vivo								
	DNA Damage and								
	Repair								

Confidential Brominated Epoxy Polymer #1									
PROPERTY/ENDPOINT	DATA	REFERENCE	DATA QUALITY						
Other (Mitotic Gene Conversion)									
Reproductive Effects		LOW: This polymer is large, with a MW >1,000. It is expected to have limited bioavailability and therefore							
<u> </u>	has low potential for reproductive effect	has low potential for reproductive effects.							
Reproduction/ Developmental Toxi Screen	city								
Combined Repeated Dose with Reproduce Developmental Toxi Screen	etion/ Elimited bloavallability expected (Estimated)	Professional judgment; EPA, 2010	Based on SF polymer assessment guidance.						
Reproduction and Fertility Effects									
Developmental Effects		LOW: This polymer is large, with a MW >1,000. It is expected to have limited bioavailability and therefore							
	has low potential for developmental eff	has low potential for developmental effects.							
Reproduction/ Developmental Toxi Screen	city								
Combined Repeated Dose with Reproduce Developmental Toxic	etion/ Estimated)	Professional judgment; EPA, 2010	Based on SF polymer assessment guidance.						
Screen Prenatal Developme Postnatal Developm									
Neurotoxicity 1 ostnatal Developing	LOW: This polymer is large, with a MV	W > 1.000. It is expected to have li	imited bioavailability and therefore						
- Cult of Care and Ca	has low potential for neurotoxicity.								
Neurotoxicity Scree Battery (Adult)		Professional judgment; EPA, 2010	Based on SF polymer assessment guidance.						

Confidential Brominated Epoxy Polymer #1								
PROPERTY/ENDPOINT	DATA	DATA QUALITY						
Repeated Dose Effects	MODERATE: This polymer is large, with a MW >1,000. It is expected to have limited bioavailability;							
	however, because the MW_n is >10,000 there is the possibility of lung overloading in dust forming conditions. This polymer MW_n is >10,000; potential Professional judgment; EPA, Based on SF polymer assessment							
	This polymer MW_n is >10,000; potential							
	for irreversible lung damage as a result	2011	guidance.					
	of lung overloading							
	(Estimated)							
Skin Sensitization	LOW: Estimated not to have potential for skin sensitization based on expert judgment. No data located.							
Skin Sensitization	Low potential for skin sensitization.	Expert judgment	Estimated based on expert					
	(Expected)		judgment.					
Respiratory Sensitization	No data located.							
Respiratory Sensitization	,		No data located.					
Eye Irritation	LOW: Estimated not to have potential for eye irritation based on expert judgment. No data located.							
Eye Irritation	Low potential for skin sensitization.	Expert judgment	Estimated based on expert					
	(Expected)		judgment.					
Dermal Irritation	LOW: Estimated not to have potential for dermal irritation based on expert judgment. No data located.							
Dermal Irritation	Low potential for skin sensitization.	Expert judgment	Estimated based on expert					
	(Expected)		judgment.					
Endocrine Activity	This polymer is large, with a MW >1,000. It is not expected to have endocrine activity due to its poor							
	bioavailability and inability to be readily metabolized in the body.							
	Limited bioavailability expected	Professional judgment; EPA,	Based on SF polymer assessment					
	(Estimated)	2010	guidance.					
Immunotoxicity	This polymer is large, with a MW >1,000. It is expected to have limited bioavailability and therefore has							
	low potential for immunotoxicity.							
Immune System Effects	Limited bioavailability expected	Professional judgment; EPA,	Based on SF polymer assessment					
	(Estimated)	2010	guidance.					
	ECOTOXICITY							
ECOSAR Class	Not applicable							
Acute Toxicity								
	effects at saturation (NES). These polymers display NES because the amount dissolved in water is not							
	anticipated to reach a concentration at which adverse effects may be expressed. Guidance for the							
	assessment of aquatic toxicity hazard leads to a low potential for those materials that display NES.							

Confidential Brominated Epoxy Polymer #1						
PROPERTY/ENDPOINT	DATA	REFERENCE	DATA QUALITY			
Fish LC ₅₀	NES	Professional judgment	The large MW, limited bioavailability and low water solubility suggest there will be NES.			
Daphnid LC ₅₀	NES	Professional judgment	The large MW, limited bioavailability and low water solubility suggest there will be NES.			
Green Algae EC ₅₀	NES	Professional judgment	The large MW, limited bioavailability and low water solubility suggest there will be NES.			
Chronic Aquatic Toxicity	LOW: Non-ionic polymers with a MW These polymers display NES because the concentration at which adverse effects hazard leads to a low potential for those	ne amount dissolved in water is no may be expressed. Guidance for t	ot anticipated to reach a			
Fish ChV	NES	Professional judgment	The large MW, limited bioavailability and low water solubility suggest there will be NES.			
Daphnid ChV	NES	Professional judgment	The large MW, limited bioavailability and low water solubility suggest there will be NES.			
Green Algae ChV	NES	Professional judgment	The large MW, limited bioavailability and low water solubility suggest there will be NES.			

	Confidential Brominated Epoxy Polymer #1						
PROP	ERTY/ENDPOINT	DATA	REFERENCE	DATA QUALITY			
		ENVIRONMENTAL I	FATE				
Transport		The estimated negligible water solubility is anticipated to partition predominantly $<10^{-8}$ atm-m³/mole indicates that it is not $K_{\rm oc}$ of $>30,000$ indicates that it is not ant potential to adsorb to sediment.	y to soil and sediment. The estimate expected to volatilize from water	nted Henry's Law Constant of r to the atmosphere. The estimated			
	Henry's Law Constant (atm-m³/mole)	<10 ⁻⁸ (Estimated)	Professional judgment; EPA, 2010	High MW polymers are expected to have low vapor pressure and are not expected to undergo volatilization according to polymer assessment guidance.			
	$\begin{tabular}{ll} Sediment/Soil \\ Adsorption/Desorption \\ Coefficient-K_{oc} \\ \end{tabular}$	>30,000 (Estimated)	Professional judgment; EPA, 2010	Cutoff value used for large, high MW polymers. High MW polymers are expected to adsorb strongly to soil and sediment according to SF polymer assessment guidance.			
	Level III Fugacity Model			No data located.			
Persistence		VERY HIGH: This polymer is large, wi poor bioavailability to microorganisms is be important removal processes in the e polybrominated benzenes has been obse material. As a result, a half-life for this lapersistence.	indicating that neither biodegrad nvironment. Although debromina erved, this process is not anticipat	ation nor hydrolysis are expected to ation by photodegradation of ed to lead to ultimate removal of the			
Water	Aerobic Biodegradation	Recalcitrant (Estimated)	Professional judgment; EPA, 2010	High MW polymers are expected to be non-biodegradable according to SF polymer assessment guidance.			
	Volatilization Half-life for Model River	>1 year (Estimated)	Professional judgment	Based on the magnitude of the estimated Henry's Law Constant.			
	Volatilization Half-life for Model Lake	>1 year (Estimated)	Professional judgment	Based on the magnitude of the estimated Henry's Law Constant.			

	Confidential Brominated Epoxy Polymer #1					
PROP	ERTY/ENDPOINT	DATA	REFERENCE	DATA QUALITY		
Soil	Aerobic Biodegradation			No data located.		
	Anaerobic Biodegradation			No data located.		
	Soil Biodegradation with Product Identification			No data located.		
	Sediment/Water Biodegradation			No data located.		
Air	Atmospheric Half-life			No data located.		
Reactivity	Photolysis	Not a significant fate process (Estimated)	Professional judgment	Bromine substituents may be susceptible to photolysis in the environment; however, this is expected to be a relatively slow process for a high MW brominated epoxy polymer and is not anticipated to result in the ultimate degradation of this substance.		
	Hydrolysis	>1 year (Estimated)	Professional judgment	Given the limited solubility estimated for this material, hydrolysis is not anticipated to occur to an appreciable extent.		
Environmental F	Half-Life	>180 days (Estimated)	Professional judgment	The substance is a high MW polymer and is not anticipated to be assimilated by microorganisms. Therefore, biodegradation is not expected to be an important removal process. It is also not expected to undergo removal by other degradative processes under environmental conditions.		

Confidential Brominated Epoxy Polymer #1					
PROPERT	Y/ENDPOINT	DATA	REFERENCE	DATA QUALITY	
Bioaccumulation		LOW: Due to the large size and limited bioavailability of the high MW confidential brominated epoxy polymer #1, it is of low potential for bioconcentration or bioaccumulation.			
	Fish BCF	<100 (Estimated)		Cutoff value for large, high MW, insoluble polymers according to SF polymer assessment guidance.	
	BAF			No data located.	
	Metabolism in Fish			No data located.	
		ENVIRONMENTAL MONITORING AN	ND BIOMONITORING		
Environmental Monit	Environmental Monitoring No data located.				
Ecological Biomonito	ogical Biomonitoring No data located.				
Human Biomonitorin	This chemical was not included in the NHANES biomonitoring report (CDC, 2011).				

CDC (Centers for Disease Control and Prevention). *Fourth national report on human exposure to environmental chemicals, updated tables*. Department of Health and Human Services. **2011.** http://www.cdc.gov/exposurereport/pdf/Updated_Tables.pdf (accessed on May 10, 2011).

ESIS (European chemical Substances Information System) Classification, labeling and packaging of dangerous substances annex VI to regulation (EC) No 1272/2008 [Online]. http://ecb.jrc.ec.europa.eu/esis/index.php?PGM=cla (accessed on May 10, 2011).

Sustainable Futures Summary Assessment. *Interpretive Assistance Document for Assessment of Polymers*. U.S. Environmental Protection Agency: Washington D.C. 2010. http://www.epa.gov/oppt/sf/pubs/iad polymers 042010.pdf as of September 2, 2011.

Warmington, A (ed). Speciality Chemicals Magazine. Quartz business Media ltd., September 2010, v.30(9) p. 40-1. 2010.



Confidential Brominated Epoxy Polymer #2

Screening Level Hazard Summary

This table only contains information regarding the inherent hazards of flame-retardant chemicals. Evaluation of risk considers both the hazard and exposure associated with substance including combustion and degradation byproducts. The caveats listed in the legend and footnote sections must be taken into account when interpreting the hazard information in the table below.

VL = Very Low hazard L = Low hazard M = Moderate hazard H = High hazard VH = Very High hazard — Endpoints in colored text (<math>VL, L, M, H, and VH) were assigned based on empirical data. Endpoints in black italics (VL, L, M, H, and VH) were assigned using values from estimation software and professional judgment.

This hazard designation is driven by concern for lung overloading as a result of dust forming operations.

♦ Different formulations of the commercial product are available. One of these many formulations has an average MW of ~1,600 and contains significant amounts of lower MW components. These lower MW components are primarily unchanged starting materials that have hazard potentials different than the polymeric flame retardant, as follows: VERY HIGH- Estimated potential for bioaccumulation; HIGH-Experimental concern for acute aquatic toxicity; HIGH-Estimated potential for chronic aquatic toxicity; MODERATE-Experimental concern for developmental; and MODERATE-Estimated potential for carcinogencity, genotoxicity, repeated dose, reproductive, and skin and respiratory sensitization toxicity.

						Human	Health	Effects					Aqu Toxi			nmental ate
		ity	city	7	e.	tal		eso es	zation		u	ation				ation
		Toxicity	nogeni	toxicity	eproductiv	opmen	urological	ited Do	Sensitiz	ratory ization	rritation	al Irrita		nic	tence	cumulation
Chemical	CASRN	Acute	Carci	Genot	Repro	Develo	Neurc	Repes	Skin S	Respi Sensit	Eye Ir	Derm	Acute	Chroi	Persist	Bioace
Confidential Brominated Epoxy Polymer #2	Confidential	L	$L \blacklozenge$	L lack	$L \phi$	L lack	L	$M \blacklozenge d$	L lack	•	\boldsymbol{L}	\boldsymbol{L}	L lack	L lack	VH	L lack

CASDN. Confidential CASDNa

Confidential Brominated Epoxy Polymer #2

	CASRN: Confidential CASRNs				
	MW: Average MW 40,300;				
	<5% MW <1,000				
	MF: Confidential MFs				
	Physical Forms:				
	Neat: Solid				
	Use: Flame retardant				
SMILES: This confidential material is not amenable to the generation of a single SMILES notation.					
Synonyms: Polyquel 241					
Chemical Considerations: This alternative is a polymer; the majority of this polymer is comprised of high molecular weight oligomers. The higher molecular weight oligomers, with a MW > 1,000, are assessed together using the Sustainable Futures (SF) polymer assessment criteria in this report (U.S. EPA, 2010). However, it should be noted that $<5\%$ of this commercial product consists of components with a MW $<1,000$. A summary of the hazards of the MW $<1,000$ materials are provided in Table 4-4 as a footnote (\blacklozenge).					
Polymeric: Yes Oligomers: The majority of this confidential commercial product (>95%) is comprised of high molecular weight	ht epoxy-terminated oligomers.				
Metabolites, Degradates and Transformation Products: None					

Analog Structure: Not applicable

Structural Alerts: None identified

Analog: Confidential

Risk Phrases: Not classified by Annex VI Regulation (EC) No 1272/2008 (ESIS, 2011).

Exposure Considerations: Not expected to be distinguishing.

Life-Cycle Considerations: Not expected to be distinguishing.

Hazard and Risk Assessments: None identified

Endpoint(s) using analog values: Boiling point

U.S. EPA TSCA Regulatory Status: The components of this mixture are listed on the Toxic Substances Control Act (TSCA) Inventory and are exempt from reporting under the Chemical Data Reporting rule (CDR).

Confidential Brominated Epoxy Polymer #2									
PROPERTY/ENDPOINT	DATA	REFERENCE	DATA QUALITY						
PHYSICAL/CHEMICAL PROPERTIES									
Melting Point (°C)	145-155 (Measured)	Warmington, 2010	Formulation specific liquid-glass transition temperatures for the commercial product Polyquel 241.						
Boiling Point (°C)	Decomposes	ICL Industrial, 2011	Based on analogy to a confidential polymer with a similar structure and functional groups.						
	>300 (Estimated)	Professional judgment	Cutoff value used for large, high molecular weight solids.						
Vapor Pressure (mm Hg)	<10 ⁻⁸ (Estimated)	Professional judgment; EPA, 2010	Cutoff value for large, high molecular weight non-ionic polymers according to SF polymer assessment guidance.						
Water Solubility (mg/L)	<10 ⁻³ (Estimated)	Professional judgment; EPA, 2010	Cutoff value for large, high molecular weight non-ionic polymers according to SF polymer assessment guidance.						
Log K _{ow}			No data; polymers with a MW >1,000 are outside the domain of the available estimation methods.						
Flammability (Flash Point)	Non flammable (Estimated)	Professional judgment	No data located; based on its use as a flame retardant.						
Explosivity	Not expected to form explosive mixtures with air (Estimated)	Professional judgment	No data located; based on its use as a flame retardant.						
Pyrolysis			No data located.						
рН	Not applicable	Professional judgment	Does not contain functional groups that are expected to ionize under environmental conditions.						
pK_a	Not applicable	Professional judgment	Does not contain functional groups that are expected to ionize under environmental conditions.						

Confidential Brominated Epoxy Polymer #2						
PROPE	RTY/ENDPOINT	DATA	REFERENCE	DATA QUALITY		
		HUMAN HEALTH EFF	ECTS			
Toxicokinetics There is no absorption expected for any route of exposure. This polymer is large, with a MW >1 expected to have limited bioavailability and therefore is not expected to be readily absorbed, dismetabolized in the body. However, there are formulations of the commercial product availar may contains significant amounts of lower MW components; absorption may occur more in this case.						
Dermal Absorpti	on in vitro			No data located.		
Absorption, Distribution, Metabolism & Excretion	Oral	No absorption is expected for any route of exposure (Estimated)	Professional judgment	Estimated based on professional judgment.		
Acute Mammalia	n Toxicity	LOW: This polymer is large, with a MV is of low potential for acute mammalian		mited bioavailability and therefore		
Acute Lethality	Oral Dermal Inhalation	Limited bioavailability expected (Estimated)	Professional judgment; EPA, 2010	Based on SF polymer assessment guidance.		
Carcinogenicity		LOW: This polymer is large, with a MW >1,000. It is expected to have few to no residual monomers, crosslinking, swellability, dispersability, potential for inhalation, nor hindered amine groups and therefore has low potential for carcinogenicity.				
	OncoLogic Results			No data located.		
	Carcinogenicity (Rat and Mouse) Combined Chronic Toxicity/ Carcinogenicity	Limited bioavailability expected (Estimated)	Professional judgment; EPA, 2010	Based on SF polymer assessment guidance.		
Genotoxicity						
	Gene Mutation in vitro Gene Mutation in vivo Chromosomal Aberrations in vitro Chromosomal Aberrations in vivo	Limited bioavailability expected (Estimated)	Professional judgment; EPA, 2010	Based on SF polymer assessment guidance.		

	Confidential Brominated Epoxy Polymer #2						
PROPER	RTY/ENDPOINT	DATA	REFERENCE	DATA QUALITY			
	DNA Damage and Repair Other (Mitotic Gene						
D I4' E66-	Conversion)	I OW This land is large with a MY	V . 1 000 T4 :4 - 1 4 - 1 1:				
Reproductive Effe	ects	LOW: This polymer is large, with a MV has low potential for reproductive effec	and the state of t	mited bloavailability and therefore			
	D 1 4: /	nas low potential for reproductive effect	is.	T			
	Reproduction/ Developmental Toxicity Screen						
	Combined Repeated Dose with Reproduction/ Developmental Toxicity Screen	Limited bioavailability expected (Estimated)	Professional judgment; EPA, 2010	Based on SF polymer assessment guidance.			
	Reproduction and Fertility Effects						
Developmental Ef	fects	LOW: This polymer is large, with a MV	and the state of t	mited bioavailability and therefore			
		has low potential for developmental effe	ects.				
	Reproduction/ Developmental Toxicity Screen						
	Combined Repeated Dose with Reproduction/ Developmental Toxicity Screen	Limited bioavailability expected (Estimated)	Professional judgment; EPA, 2010	Based on SF polymer assessment guidance.			
	Prenatal Development						
	Postnatal Development						
Neurotoxicity		LOW: This polymer is large, with a MV has low potential for neurotoxicity.	V >1,000. It is expected to have li	mited bioavailability and therefore			
	Neurotoxicity Screening	Limited bioavailability expected	Professional judgment; EPA,	Based on SF polymer assessment			
	Battery (Adult)	(Estimated)	2010	guidance.			

Confidential Brominated Epoxy Polymer #2					
PROPERTY/ENDPOINT	DATA	REFERENCE	DATA QUALITY		
Repeated Dose Effects	MODERATE: This polymer is large, w	ith a MW >1,000. It is expected to	have limited bioavailability;		
	however, because the MW_n is >10,000 th				
	This polymer MW_n is >10,000; potential	Professional judgment; EPA,	Based on SF polymer assessment		
	for irreversible lung damage as a result	2011	guidance.		
	of lung overloading				
	(Estimated)				
Skin Sensitization	LOW: Estimated not to have potential f	for skin sensitization based on ex			
Skin Sensitization	Low potential for skin sensitization.	Expert judgment	Estimated based on expert		
	(Expected)		judgment.		
Respiratory Sensitization	No data located.				
Respiratory Sensitization	,		No data located.		
Eye Irritation	LOW: Estimated not to have potential f				
Eye Irritation	Low potential for skin sensitization.	Expert judgment	Estimated based on expert		
	(Expected)		judgment.		
Dermal Irritation	LOW: Estimated not to have potential for dermal irritation based on expert judgment. No data located.				
Dermal Irritation	Low potential for skin sensitization.	Expert judgment	Estimated based on expert		
	(Expected)		judgment.		
Endocrine Activity	This polymer is large, with a MW >1,000. It is not expected to have endocrine activity due to its poor				
	bioavailability and inability to be readil	y metabolized in the body.			
	Limited bioavailability expected	Professional judgment; EPA,	Based on SF polymer assessment		
	(Estimated)	2010	guidance.		
Immunotoxicity	This polymer is large, with a MW >1,00	0. It is expected to have limited b	ioavailability and therefore has		
	low potential for immunotoxicity.				
Immune System Effects	Limited bioavailability expected	Professional judgment; EPA,	Based on SF polymer assessment		
	(Estimated)	2010	guidance.		
	ECOTOXICITY				
ECOSAR Class	Not applicable				
Acute Toxicity	LOW: Non-ionic polymers with a MW				
	effects at saturation (NES). These polyn				
	anticipated to reach a concentration at				
	assessment of aquatic toxicity hazard le	ads to a low potential for those m	aterials that display NES.		

Confidential Brominated Epoxy Polymer #2							
PROPERTY/ENDPOINT	DATA	REFERENCE	DATA QUALITY				
Fish LC ₅₀	NES	Professional judgment	The large MW, limited bioavailability and low water solubility suggest there will be NES.				
Daphnid LC ₅₀	NES	Professional judgment	The large MW, limited bioavailability and low water solubility suggest there will be NES.				
Green Algae EC ₅₀	NES	Professional judgment	The large MW, limited bioavailability and low water solubility suggest there will be NES.				
Chronic Aquatic Toxicity	LOW: Non-ionic polymers with a MW: These polymers display NES because th concentration at which adverse effects r hazard leads to a low potential for those	e amount dissolved in water is no nay be expressed. Guidance for t	t anticipated to reach a				
Fish ChV	NES	Professional judgment	The large MW, limited bioavailability and low water solubility suggest there will be NES.				
Daphnid ChV	NES	Professional judgment	The large MW, limited bioavailability and low water solubility suggest there will be NES.				
Green Algae ChV	NES	Professional judgment	The large MW, limited bioavailability and low water solubility suggest there will be NES.				

	Confidential Brominated Epoxy Polymer #2							
PROPI	ERTY/ENDPOINT	DATA	REFERENCE	DATA QUALITY				
	ENVIRONMENTAL FATE							
Transport		The estimated negligible water solubility is anticipated to partition predominantly $<10^{-8}$ atm-m³/mole indicates that it is not $K_{\rm oc}$ of $>30,000$ indicates that it is not ant potential to adsorb to sediment.	y to soil and sediment. The estima expected to volatilize from water	ted Henry's Law Constant of to the atmosphere. The estimated				
	Henry's Law Constant (atm-m³/mole)	<10 ⁻⁸ (Estimated)	Professional judgment; EPA, 2010	High MW polymers are expected to have low vapor pressure and are not expected to undergo volatilization according to polymer assessment guidance.				
	$\begin{tabular}{ll} Sediment/Soil \\ Adsorption/Desorption \\ Coefficient-K_{oc} \\ \end{tabular}$	>30,000 (Estimated)	Professional judgment; EPA, 2010	Cutoff value used for large, high MW polymers. High MW polymers are expected to adsorb strongly to soil and sediment according to SF polymer assessment guidance.				
	Level III Fugacity Model			No data located.				
Persistence		VERY HIGH: This polymer is large, with poor bioavailability to microorganisms is be important removal processes in the expolybrominated benzenes has been observaterial. As a result, a half-life for this lapersistence.	ndicating that neither biodegrad nvironment. Although debromina rved, this process is not anticipat	ation nor hydrolysis are expected to ation by photodegradation of ed to lead to ultimate removal of the				
Water	Aerobic Biodegradation	Recalcitrant (Estimated)	Professional judgment; EPA, 2010	High MW polymers are expected to be non-biodegradable according to SF polymer assessment guidance.				
	Volatilization Half-life for Model River	>1 year (Estimated)	Professional judgment	Based on the magnitude of the estimated Henry's Law Constant.				
	Volatilization Half-life for Model Lake	>1 year (Estimated)	Professional judgment	Based on the magnitude of the estimated Henry's Law Constant.				

		Confidential Brominated Epox	y Polymer #2	
PROP	ERTY/ENDPOINT	DATA	REFERENCE	DATA QUALITY
Soil	Aerobic Biodegradation			No data located.
	Anaerobic Biodegradation			No data located.
	Soil Biodegradation with Product Identification			No data located.
	Sediment/Water Biodegradation			No data located.
Air	Atmospheric Half-life			No data located.
Reactivity	Photolysis	Not a significant fate process (Estimated)	Professional judgment	Bromine substituents may be susceptible to photolysis in the environment; however, this is expected to be a relatively slow process for a high MW brominated epoxy polymer and is not anticipated to result in the ultimate degradation of this substance.
	Hydrolysis	>1 year (Estimated)	Professional judgment	Given the limited solubility estimated for this material, hydrolysis is not anticipated to occur to an appreciable extent.
Environmental I	Half-Life	>180 days (Estimated)	Professional judgment	The substance is a high MW polymer and is not anticipated to be assimilated by microorganisms. Therefore, biodegradation is not expected to be an important removal process. It is also not expected to undergo removal by other degradative processes under environmental conditions.

	Confidential Brominated Epoxy Polymer #2						
PROPERT	Y/ENDPOINT	DATA	REFERENCE	DATA QUALITY			
Bioaccumulation		LOW: Due to the large size and limited bioavailability of the confidential brominated epoxy polymer #2, it is of low potential for bioconcentration or bioaccumulation.					
	Fish BCF	<100 (Estimated)	2010	Cutoff value for large, high MW, insoluble polymers according to SF polymer assessment guidance.			
	BAF			No data located.			
	Metabolism in Fish			No data located.			
		ENVIRONMENTAL MONITORING AN	ND BIOMONITORING				
Environmental Monit	toring	No data located.					
Ecological Biomonito	ring	No data located.					
Human Biomonitorin	ng	This chemical was not included in the NHANES biomonitoring report (CDC, 2011).					

CDC (Centers for Disease Control and Prevention). *Fourth national report on human exposure to environmental chemicals, updated tables.* Department of Health and Human Services. **2011.** http://www.cdc.gov/exposurereport/pdf/Updated_Tables.pdf (accessed on May 10, 2011).

[Polymer Assessment Guidance] EPA (Environmental Protection Agency). Sustainable Futures Summary Assessment. *Interpretive Assistance Document for Assessment of Polymers*. U.S. Environmental Protection Agency: Washington D.C. **2010**. http://www.epa.gov/oppt/sf/pubs/iad_polymers_042010.pdf as of September 2, 2011.

ESIS (European chemical Substances Information System) Classification, labeling and packaging of dangerous substances annex VI to regulation (EC) No 1272/2008 [Online]. http://ecb.jrc.ec.europa.eu/esis/index.php?PGM=cla (accessed on May 10, 2011).

Sustainable Futures Summary Assessment. *Interpretive Assistance Document for Assessment of Polymers*. U.S. Environmental Protection Agency: Washington D.C. 2010. http://www.epa.gov/oppt/sf/pubs/iad_polymers_042010.pdf as of September 2, 2011.

Warmington, A (ed). Speciality Chemicals Magazine. Quartz business Media ltd., September 2010, v.30(9) p. 40-1. 2010.

Confidential Brominated Epoxy Polymer Mixture #1

Screening Level Hazard Summary

This table only contains information regarding the inherent hazards of flame retardant chemicals. Evaluation of risk considers both the hazard and exposure associated with substance including combustion and degradation byproducts. The caveats listed in the legend and footnote sections must be taken into account when interpreting the hazard information in the table below.

VL = Very Low hazard L = Low hazard M = Moderate hazard H = High hazard VH = Very High hazard — Endpoints in colored text (<math>VL, L, M, H, and VH) were assigned based on empirical data. Endpoints in black italics (VL, L, M, H, and VH) were assigned using values from estimation software and professional judgment.

This hazard designation is driven by concern for lung overloading as a result of dust forming operations.

♦ Different formulations of the commercial product are available. One of these many formulations has an average MW of ~1,600 and contains significant amounts of lower MW components. These lower MW components are primarily unchanged starting materials that have hazard potentials different than the polymeric flame retardant, as follows: VERY HIGH-Estimated potential for bioaccumulation; HIGH-Experimental concern for acute aquatic toxicity; HIGH-Estimated potential for chronic aquatic toxicity; MODERATE-Experimental concern for developmental; and MODERATE-Estimated potential for carcinogencity, genotoxicity, repeated dose, reproductive, and skin and respiratory sensitization toxicity.

		Human Health Effects			Aquatic Toxicity											
Chemical	CASRN	Acute Toxicity	Carcinogenicity	Genotoxicity	Reproductive	Developmental	Neurological	Repeated Dose	Skin Sensitization	Respiratory Sensitization	Eye Irritation	Dermal Irritation	Acute	Chronic	Persistence	Bioaccumulation
												•				
Confidential Brominated Epoxy Polymer Mixture #1	Confidential	L	L	$L \blacklozenge$	$L \phi$	$L \phi$	L	<i>M</i> ♦ ^d	$L \blacklozenge$	L	L	•	$L \phi$	$L \phi$	VH	$L \phi$

Confidential Brominated Epoxy Polymer Mixture #1

CASRN: Confidential CASRNs
MW: Average MW 61,200; <1% MW <1,000
MF: Confidential MFs
Physical Forms: Neat: Solid
Use: Flame retardant

SMILES: This mixture containing confidential material is not amenable to the generation of a single SMILES notation.

Synonyms: Polyquel 145

Chemical Considerations: This alternative is a confidential mixture comprised of three high molecular weight polymers. All components are high molecular weight oligomers, with a MW > 1,000, and are assessed using the Sustainable Futures (SF) polymer assessment criteria (U.S. EPA, 2010). The final hazard evaluation, presented in Table 4-4, is based on the most hazardous material typically present in the commercial product, using a conservative approach. However, it should be noted that <1% of this commercial product consists of components with a MW <1,000. A summary of the hazards of the MW <1,000 materials are provided in Table 4-4 as a footnote (\blacklozenge).

Polymeric: Yes

Oligomers: This commercial product is a confidential mixture comprised of three high molecular weight polymers: a brominated epoxy polymer, an end capped brominated epoxy polymer and a brominated polyacrylate.

Metabolites, Degradates and Transformation Products: None

Analog: Confidential

Endpoint(s) using analog values: Boiling point

Analog Structure: Confidential structure

Structural Alerts: None identified

Risk Phrases: Not classified by Annex VI Regulation (EC) No 1272/2008 (ESIS, 2011).

Hazard and Risk Assessments: None identified

U.S. EPA TSCA Regulatory Status: The components of this mixture are listed on the Toxic Substances Control Act (TSCA) Inventory and were either existing chemicals or commenced after PMN review. Some components are exempt from reporting under the Chemical Data Reporting rule (CDR).

	Confidential Brominated Epoxy Polymer Mixture #1									
PROPERTY/ENDPOINT	DATA	REFERENCE	DATA QUALITY							
	PHYSICAL/CHEMICAL PROPERTIES									
Melting Point (°C)			No data located.							
Boiling Point (°C)	Decomposes (Estimated)	Professional judgment	Based on analogy to a confidential polymer with a similar structure and functional groups.							
	>300 (Estimated)	Professional judgment	Cutoff value used for large, high molecular weight solids.							
Vapor Pressure (mm Hg)	<10 ⁻⁸ (Estimated)	Professional judgment; EPA, 2010	Cutoff value for large, high molecular weight non-ionic polymers according to SF polymer assessment guidance.							
Water Solubility (mg/L)	<10 ⁻³ (Estimated)	Professional judgment; EPA, 2010	Cutoff value for large, high molecular weight non-ionic polymers according to SF polymer assessment guidance.							
Log K _{ow}			No data located. Polymers with a MW >1,000 are outside the domain of the available estimation methods.							
Flammability (Flash Point)	Non flammable (Estimated)	Professional judgment	No data located; based on its use as a flame retardant.							
Explosivity	Not expected to form explosive mixtures with air (Estimated)	Professional judgment	No data located; based on its use as a flame retardant.							
Pyrolysis			No data located.							
рН	Dissociation is not expected; the chemical does not contain ionizable functional groups (Estimated)	Professional judgment	This polymer mixture does not contain functional groups that would be expected to ionize.							
pK_a	Dissociation is not expected; the chemical does not contain ionizable functional groups (Estimated)	Professional judgment	This polymer mixture does not contain functional groups that would be expected to ionize.							

	Confidential Brominated Epoxy Polymer Mixture #1								
PROPE	RTY/ENDPOINT	DATA	REFERENCE	DATA QUALITY					
		HUMAN HEALTH EFF	ECTS						
Toxicokinetics		There is no absorption expected for any							
		They are expected to have limited bioav	ailability and therefore is not exp	ected to be readily absorbed,					
		distributed or metabolized in the body.	distributed or metabolized in the body.						
Dermal Absorption				No data located.					
Absorption,	Oral	No absorption is expected for any route	Professional judgment	Estimated based on professional					
Distribution,		of exposure		judgment.					
Metabolism &		(Estimated)							
Excretion									
Acute Mammalia	n Toxicity	LOW: These polymers are large, with M		have limited bioavailability and					
		therefore are of low potential for acute	mammalian toxicity.						
Acute Lethality	Oral	Limited bioavailability expected	Professional judgment; EPA,	Based on SF polymer assessment					
	Dermal	(Estimated)	2010	guidance.					
	Inhalation	(Estimated)	2010	guidance.					
Carcinogenicity		LOW: These polymers are large, with MW >1,000. They are expected to have few to no residual monomers,							
		crosslinking, swellability, dispersability, potential for inhalation, nor hindered amine groups and therefore							
		have low potential for carcinogenicity.							
	OncoLogic Results			No data located.					
	Carcinogenicity (Rat and			Donad on CE polymor assessment					
	Mouse)	Limited bioavailability expected	Professional judgment; EPA,	Based on SF polymer assessment					
	Combined Chronic	(Estimated)	2010	guidance.					
	Toxicity/ Carcinogenicity								
Genotoxicity		LOW: These polymers are large, with M	MW >1,000. They are expected to	have limited bioavailability and					
		therefore have low potential for genotox	cicity.						
	Gene Mutation in vitro								
	Gene Mutation in vivo								
	Chromosomal	The state of the s							
	Aberrations in vitro	Limited bioavailability expected	Professional judgment; EPA,	Based on SF polymer assessment					
	Chromosomal	(Estimated)	2010	guidance.					
	Aberrations in vivo	(Zounated)		garanico.					
	DNA Damage and								
	Repair								
	_								

	Confidential Brominated Epoxy Polymer Mixture #1						
PROPERTY/ENI	OPOINT	DATA	REFERENCE	DATA QUALITY			
Other (N Convers	Mitotic Gene sion)						
Reproductive Effects		LOW: These polymers are large, with M		have limited bioavailability and			
		therefore have low potential for reprod	uctive effects.				
Reprodu Develop Screen	uction/ mental Toxicity						
Dose wit	ed Repeated th Reproduction/ mental Toxicity	Limited bioavailability expected (Estimated)	Professional judgment; EPA, 2010	Based on SF polymer assessment guidance.			
Reprodu Fertility	uction and Effects						
Developmental Effects		LOW: These polymers are large, with MW >1,000. They are expected to have limited bioavailability and					
		therefore have low potential for developmental effects.					
Screen Combin Dose wit Develop Screen	ed Repeated th Reproduction/ mental Toxicity	Limited bioavailability expected (Estimated)	Professional judgment; EPA, 2010	Based on SF polymer assessment guidance.			
	al Development						
Neurotoxicity		LOW: These polymers are large, with Mathematical three	exicity.	_			
Neuroto Battery	exicity Screening (Adult)	Limited bioavailability expected (Estimated)	Professional judgment; EPA, 2010	Based on SF polymer assessment guidance.			

	Confidential Brominated Epoxy Polymer Mixture #1						
PROPEI	RTY/ENDPOINT	DATA	REFERENCE	DATA QUALITY			
Repeated Dose Ef	fects	MODERATE: These polymers are larg bioavailability; however, because the M forming conditions.					
		The polymer mixture MW _n is >10,000; potential for irreversible lung damage as a result of lung overloading (Estimated)	Professional judgment; EPA, 2011	Based on SF polymer assessment guidance.			
Skin Sensitization		LOW: Estimated not to have potential f	or skin sensitization based on exp	pert judgment. No data located.			
	Skin Sensitization	Low potential for skin sensitization. (Expected)	Expert judgment	Estimated based on expert judgment.			
Respiratory Sensi	tization	No data located.					
	Respiratory Sensitization			No data located.			
Eye Irritation		LOW: Estimated not to have potential f	or eye irritation based on expert	judgment. No data located.			
	Eye Irritation	Low potential for skin sensitization. (Expected)	Expert judgment	Estimated based on expert judgment.			
Dermal Irritation		LOW: Estimated not to have potential for dermal irritation based on expert judgment. No data located.					
	Dermal Irritation	Low potential for skin sensitization. (Expected)	Expert judgment	Estimated based on expert judgment.			
Endocrine Activit	у	These polymers are large, with MW >1,000. They are not expected to have endocrine activity due to poor bioavailability and inability to be readily metabolized in the body.					
		Limited bioavailability expected (Estimated)	Professional judgment; EPA, 2010	Based on SF polymer assessment guidance.			
Immunotoxicity		These polymers are large, with MW >1, have low potential for immunotoxicity.	000. They are expected to have li	mited bioavailability and therefore			
	Immune System Effects	Limited bioavailability expected (Estimated)	Professional judgment; EPA, 2010	Based on SF polymer assessment guidance.			
		ECOTOXICITY					
ECOSAR Class		Not applicable					
Acute Toxicity		LOW: Non-ionic polymers with a MW: effects at saturation (NES). These polyn anticipated to reach a concentration at assessment of aquatic toxicity hazard le	ners display NES because the amo which adverse effects may be exp	ount dissolved in water is not ressed. Guidance for the			

	Confidential Brominated Epoxy	Polymer Mixture #1	
PROPERTY/ENDPOINT	DATA	REFERENCE	DATA QUALITY
Fish LC ₅₀	NES	Professional judgment	The large MW, limited bioavailability and low water solubility suggest there will be NES.
Daphnid LC ₅₀	NES	Professional judgment	The large MW, limited bioavailability and low water solubility suggest there will be NES.
Green Algae EC ₅₀	NES	Professional judgment	The large MW, limited bioavailability and low water solubility suggest there will be NES.
Chronic Aquatic Toxicity	LOW: Non-ionic polymers with a M These polymers display NES becaus concentration at which adverse effect hazard leads to a low potential for the	e the amount dissolved in water is a cts may be expressed. Guidance for	
Fish ChV	NES	Professional judgment	The large MW, limited bioavailability and low water solubility suggest there will be NES.
Daphnid ChV	NES	Professional judgment	The large MW, limited bioavailability and low water solubility suggest there will be NES.
Green Algae ChV	NES	Professional judgment	The large MW, limited bioavailability and low water solubility suggest there will be NES.

	Confidential Brominated Epoxy Polymer Mixture #1						
PROP	ERTY/ENDPOINT	DATA	REFERENCE	DATA QUALITY			
		ENVIRONMENTAL I	FATE				
Transport		The estimated negligible water solubility and estimated negligible vapor pressure indicate that these polymers are anticipated to partition predominantly to soil and sediment. The estimated Henry's Law Constant of $<10^{-8}$ atm-m³/mole indicates that they are not expected to volatilize from water to the atmosphere. The estimated $K_{\rm oc}$ of $>30,000$ indicates that they are not anticipated to migrate from soil into groundwater and also have the potential to adsorb to sediment.					
	Henry's Law Constant (atm-m³/mole)	<10 ⁻⁸ (Estimated)	Professional judgment; EPA, 2010	High MW polymers are expected to have low vapor pressure and are not expected to undergo volatilization according to polymer assessment guidance.			
	$\begin{tabular}{ll} Sediment/Soil \\ Adsorption/Desorption \\ Coefficient-K_{oc} \\ \end{tabular}$	>30,000 (Estimated)	Professional judgment; EPA, 2010	Cutoff value used for large, high MW polymers. High MW polymers are expected to adsorb strongly to soil and sediment according to SF polymer assessment guidance.			
	Level III Fugacity Model			No data located.			
Persistence		VERY HIGH: These polymers are large solubility and poor bioavailability to mid are expected to be important removal photodegradation of polybrominated be ultimate removal of the material. As a repotential for very high persistence.	croorganisms indicating that neither coesses in the environment. Althorozenes has been observed, this pr	her biodegradation nor hydrolysis ough debromination by ocess is not anticipated to lead to			
Water	Aerobic Biodegradation	Recalcitrant (Estimated)	Professional judgment; EPA, 2010	High MW polymers are expected to be non-biodegradable according to SF polymer assessment guidance.			
	Volatilization Half-life for Model River	>1 year (Estimated)	Professional judgment	Based on the magnitude of the estimated Henry's Law Constant.			
	Volatilization Half-life for Model Lake	>1 year (Estimated)	Professional judgment	Based on the magnitude of the estimated Henry's Law Constant.			

		Confidential Brominated Epoxy Po	lymer Mixture #1			
PROP	ERTY/ENDPOINT	DATA	REFERENCE	DATA QUALITY		
Soil	Aerobic Biodegradation			No data located.		
	Anaerobic Biodegradation			No data located.		
	Soil Biodegradation with Product Identification			No data located.		
	Sediment/Water Biodegradation			No data located.		
Air	Atmospheric Half-life			No data located.		
Reactivity	Photolysis	Not a significant fate process (Estimated)	Professional judgment	Bromine substituents may be susceptible to photolysis in the environment; however, this is expected to be a relatively slow process for a high MW brominated epoxy polymer and is not anticipated to result in the ultimate degradation of this substance.		
	Hydrolysis	>1 year (Estimated)	Professional judgment	Given the limited solubility estimated for this material, hydrolysis is not anticipated to occur to an appreciable extent.		
Environmental I	Half-Life	>180 days (Estimated)	Professional judgment	The substance is a high MW polymer and is not anticipated to be assimilated by microorganisms. Therefore, biodegradation is not expected to be an important removal process. It is also not expected to undergo removal by other degradative processes under environmental conditions.		

	Confidential Brominated Epoxy Polymer Mixture #1						
PROPERT	Y/ENDPOINT	DATA	REFERENCE	DATA QUALITY			
Bioaccumulation			LOW: Due to the large size and limited bioavailability of the high MW confidential brominated epoxy polymer mixture #1, it is of low potential for bioconcentration or bioaccumulation.				
	Fish BCF		2010	Cutoff value for large, high MW, insoluble polymers according to SF polymer assessment guidance.			
	BAF			No data located.			
	Metabolism in Fish			No data located.			
		ENVIRONMENTAL MONITORING AN	ND BIOMONITORING				
Environmental Monitoring		No data located.					
Ecological Biomonito	oring	No data located.					
Human Biomonitorii	ng	This chemical was not included in the NHANES biomonitoring report (CDC, 2011).					

CDC (Centers for Disease Control and Prevention). Fourth national report on human exposure to environmental chemicals, updated tables. Department of Health and Human Services. **2011.** http://www.cdc.gov/exposurereport/pdf/Updated_Tables.pdf (accessed on May 10, 2011).

[Polymer Assessment Guidance] EPA (Environmental Protection Agency). Sustainable Futures Summary Assessment. *Interpretive Assistance Document for Assessment of Polymers*. U.S. Environmental Protection Agency: Washington D.C. **2010**. http://www.epa.gov/oppt/sf/pubs/iad_polymers_042010.pdf as of September 2, 2011

ESIS (European chemical Substances Information System) Classification, labeling and packaging of dangerous substances annex VI to regulation (EC) No 1272/2008 [Online]. http://ecb.jrc.ec.europa.eu/esis/index.php?PGM=cla (accessed on May 10, 2011).



Confidential Brominated Epoxy Polymer Mixture #2

Screening Level Hazard Summary

This table only contains information regarding the inherent hazards of flame-retardant (FR) chemicals. Evaluation of risk considers both the hazard and exposure associated with substance including combustion and degradation byproducts.

The caveats listed in the legend and footnote sections must be taken into account when interpreting the hazard information in the table below.

VL = Very Low hazard L = Low hazard M = Moderate hazard H = High hazard VH = Very High hazard — Endpoints in colored text (<math>VL, L, M, H, and VH) were assigned based on empirical data. Endpoints in black italics (VL, L, M, H, and VH) were assigned using values from estimation software and professional judgment.

d This hazard designation is driven by concern for lung overloading as a result of dust forming operations.

♦ Different formulations of the commercial product are available. One of these many formulations has an average MW of ~1,600 and contains significant amounts of lower MW components. These lower MW components are primarily unchanged starting materials that have hazard potentials different than the polymeric flame retardant, as follows: VERY HIGH-Estimated potential for bioaccumulation; HIGH-Experimental concern for acute aquatic toxicity; HIGH-Estimated potential for chronic aquatic toxicity; MODERATE-Experimental concern for developmental; and MODERATE-Estimated potential for carcinogencity, genotoxicity, repeated dose, reproductive, and skin and respiratory sensitization toxicity.

			Human Health Effects					Aquatic Toxicity		Environmental Fate						
Chemical	CASRN	Acute Toxicity	Carcinogenicity	Genotoxicity	Reproductive	Developmental	Neurological	Repeated Dose	Skin Sensitization	Respiratory Sensitization	Eye Irritation	Dermal Irritation	Acute	Chronic	Persistence	Bioaccumulation
		,						, ,		, , 52			<u> </u>			
Confidential Brominated Epoxy Polymer Mixture #2	Confidential	L	L♦	$L \phi$	L+	$L \phi$	L	<i>M</i> ♦ ^d	$L \phi$	•	L	L	$L \phi$	$L \phi$	VH	$L \phi$

Confidential Brominated Epoxy Polymer Mixture #2

	CASRN: Confidential CASRNs
	MW: Average MW 45,000; <2% MW <1,000
	MF: Confidential MFs
	Physical Forms: Neat: Solid
	Use: Flame retardant
CANTI EC. This sign and in the Calabia and in the Calabia and in the Calabia and the Calabia a	

SMILES: This mixture containing confidential material is not amenable to the generation of a single SMILES notation.

Synonyms: Polyquel 146

Chemical Considerations: This alternative is a confidential mixture comprised of two high molecular weight polymers: a brominated epoxy polymer and a brominated polyacrylate. Both components are high molecular weight oligomers, with a MW > 1,000, and are assessed using the Sustainable Futures (SF) polymer assessment criteria (U.S. EPA, 2010). The final hazard evaluation, presented in Table 4-4 is based on the most hazardous material typically present in the commercial product, using a conservative approach. However, it should be noted that <2% of this commercial product consists of components with a MW <1,000. A summary of the hazards of the MW <1,000 materials are provided in Table 4-4 as a footnote (♦).

Polymeric: Yes

Oligomers: This commercial product is a confidential mixture comprised of two high molecular weight polymers: a brominated epoxy polymer and a brominated polyacrylate.

Metabolites, Degradates and Transformation Products: None

Analog: Confidential

Endpoint(s) using analog values: Boiling point

Analog Structure: Confidential structure

Structural Alerts: None identified

Risk Phrases: Not classified by Annex VI Regulation (EC) No 1272/2008 (ESIS, 2011).

Hazard and Risk Assessments: None identified

U.S. EPA TSCA Regulatory Status: The components of this mixture are listed on the Toxic Substances Control Act (TSCA) Inventory and were either existing chemicals on commenced after PMN review.

Confidential Brominated Epoxy Polymer Mixture #2									
PROPERTY/ENDPOINT	DATA	REFERENCE	DATA QUALITY						
PHYSICAL/CHEMICAL PROPERTIES									
Melting Point (°C)			No data						
Boiling Point (°C)	Decomposes (Estimated)	Professional judgment	Based on analogy to a confidential polymer with a similar structure and functional groups.						
	>300 (Estimated)	Professional judgment	Cutoff value used for large, high molecular weight.						
Vapor Pressure (mm Hg)	<10 ⁻⁸ (Estimated)	Professional judgment, EPA, 2010	Cutoff value for large, high molecular weight non-ionic polymers according to SF polymer assessment guidance.						
Water Solubility (mg/L)	<10 ⁻³ (Estimated)	Professional judgment; EPA, 2010	Cutoff value for large, high molecular weight non-ionic polymers according to SF polymer assessment guidance.						
Log K _{ow}			No data; polymers with a MW >1,000 are outside the domain of the available estimation methods.						
Flammability (Flash Point)	Non flammable (Estimated)	Professional judgment	No data located; based on its use as a flame retardant.						
Explosivity	Not expected to form explosive mixtures with air (Estimated)	Professional judgment	No data located; based on its use as a flame retardant.						
Pyrolysis			No data located.						
рН	Dissociation is not expected; the chemical does not contain ionizable functional groups (Estimated)	Professional judgment	This polymer mixture does not contain functional groups that would be expected to ionize.						
pK _a	Dissociation is not expected; the chemical does not contain ionizable functional groups (Estimated)	Professional judgment	This polymer mixture does not contain functional groups that would be expected to ionize.						

Confidential Brominated Epoxy Polymer Mixture #2								
PROPERTY/ENDPOINT		DATA	REFERENCE	DATA QUALITY				
	HUMAN HEALTH EFFECTS							
Toxicokinetics		There is no absorption expected for any route of exposure. These polymers are large, with MW >1,000. They are expected to have limited bioavailability and therefore is not expected to be readily absorbed, distributed or metabolized in the body.						
Dermal Absorption	on in vitro			No data located.				
Absorption, Distribution, Metabolism & Excretion	Oral	No absorption is expected for any route of exposure (Estimated)	Professional judgment	Estimated based on professional judgment.				
Acute Mammalia	n Toxicity	LOW: These polymers are large, with MW >1,000. They are expected to have limited bioavailability and therefore are of low potential for acute mammalian toxicity.						
Acute Lethality	Oral Dermal Inhalation	Limited bioavailability expected (Estimated)	Professional judgment; EPA, 2010	Based on SF polymer assessment guidance.				
Carcinogenicity LOW: These polymers are large, with MW >1,000. They are expected to have few to no res crosslinking, swellability, dispersability, potential for inhalation, nor hindered amine group have low potential for carcinogenicity.								
	OncoLogic Results			No data located.				
	Carcinogenicity (Rat and Mouse)	Limited bioavailability expected	Professional judgment; EPA,	Based on SF polymer assessment guidance.				
	Combined Chronic Toxicity/ Carcinogenicity	(Estimated)	2010					

	Confidential Brominated Epoxy Polymer Mixture #2					
PROPE	RTY/ENDPOINT	DATA	REFERENCE	DATA QUALITY		
Genotoxicity		LOW: These polymers are large, with MW >1,000. They are expected to have limited bioavailability and therefore have low potential for genotoxicity.				
	Gene Mutation in vitro Gene Mutation in vivo Chromosomal Aberrations in vitro Chromosomal Aberrations in vivo DNA Damage and Repair Other (Mitotic Gene Conversion)	Limited bioavailability expected (Estimated)	Professional judgment; EPA, 2010	Based on SF polymer assessment guidance.		
Reproductive Eff	ects	LOW: These polymers are large, with MW >1,000. They are expected to have limited bioavailability and therefore have low potential for reproductive effects.				
	Reproduction/ Developmental Toxicity Screen Combined Repeated Dose with Reproduction/ Developmental Toxicity Screen Reproduction and Fertility Effects	Limited bioavailability expected (Estimated)	Professional judgment; EPA, 2010	Based on SF polymer assessment guidance.		

	Confidential Brominated Epoxy Polymer Mixture #2						
PROPERT	Y/ENDPOINT	DATA	REFERENCE	DATA QUALITY			
Developmental Effect	cts	LOW: These polymers are large, with M	TW >1,000. They are expected to	have limited bioavailability and			
		therefore have low potential for develop	mental effects.				
D S C D D D S	Reproduction/ Developmental Toxicity Coreen Combined Repeated Dose with Reproduction/ Developmental Toxicity Coreen Coreen	Limited bioavailability expected (Estimated)	Professional judgment; EPA, 2010	Based on SF polymer assessment guidance.			
	Postnatal Development						
Neurotoxicity		LOW: These polymers are large, with M		have limited bioavailability and			
	J	therefore have low potential for neuroto		Doord on CE nolymon accessment			
	Neurotoxicity Screening Sattery (Adult)	Limited bioavailability expected (Estimated)	Professional judgment; EPA, 2010	Based on SF polymer assessment guidance.			
Repeated Dose Effect	· /		2000	\mathcal{C}			
Repeated Dose Effect	tts	MODERATE: These polymers are large, with MW >1,000. They are expected to have limited bioavailability; however, because the MW_n is >10,000 there is the possibility of lung overloading in dust forming conditions.					
		The polymer mixture MW _n is >10,000; potential for irreversible lung damage as a result of lung overloading (Estimated)	Professional judgment; EPA, 2011	Based on SF polymer assessment guidance.			
Skin Sensitization		LOW: Estimated not to have potential for skin sensitization based on expert judgment. No data located.					
S	kin Sensitization	Low potential for skin sensitization. (Expected)	Expert judgment	Estimated based on expert judgment.			
Respiratory Sensitiz	ation	No data located.					
	Respiratory Sensitization			No data located.			
Eye Irritation		LOW: Estimated not to have potential f	or eye irritation based on expert				
	Eye Irritation	Low potential for skin sensitization. (Expected)	Expert judgment	Estimated based on expert judgment.			
Dermal Irritation		LOW: Estimated not to have potential f	or dermal irritation based on exp	• 0			
D	Dermal Irritation	Low potential for skin sensitization. (Expected)	Expert judgment	Estimated based on expert judgment.			

Confidential Brominated Epoxy Polymer Mixture #2							
PROPERTY/ENDPOINT		DATA REFERENCE		DATA QUALITY			
Endocrine Activity		These polymers are large, with MW >1,		ve endocrine activity due to poor			
		bioavailability and inability to be readil Limited bioavailability expected	Professional judgment; EPA,	Based on SF polymer assessment			
		(Estimated)	2010	guidance.			
Immunotoxicity		These polymers are large, with MW >1,		<u>C</u>			
immunotoxicity		have low potential for immunotoxicity.	ooo. They are expected to have h	inited bloavanability and therefore			
Immune Sy	stem Effects	Limited bioavailability expected	Professional judgment; EPA,	Based on SF polymer assessment			
		(Estimated)	2010	guidance.			
		ECOTOXICITY					
ECOSAR Class		Not applicable					
Acute Toxicity		LOW: Non-ionic polymers with a MW					
		effects at saturation (NES). These polymers display NES because the amount dissolved in water is not					
		anticipated to reach a concentration at					
		assessment of aquatic toxicity hazard le					
Fish LC ₅₀		NES	Professional judgment	The large MW, limited			
				bioavailability and low water			
				solubility suggest there will be			
			*	NES.			
Daphnid LC ₅₀		NES	Professional judgment	The large MW, limited			
				bioavailability and low water			
				solubility suggest there will be			
				NES.			
Green Algae EC ₅₀		NES	Professional judgment	The large MW, limited			
				bioavailability and low water			
				solubility suggest there will be			
				NES.			
Chronic Aquatic Toxicity		LOW: Non-ionic polymers with a MW					
		These polymers display NES because the					
		concentration at which adverse effects r		he assessment of aquatic toxicity			
		hazard leads to a low potential for those	e materials that display NES.				

Confidential Brominated Epoxy Polymer Mixture #2						
PROPERTY/ENDPOINT	DATA	REFERENCE	DATA QUALITY			
Fish ChV	NES	Professional judgment	The large MW, limited bioavailability and low water solubility suggest there will be NES.			
Daphnid ChV	NES	Professional judgment	The large MW, limited bioavailability and low water solubility suggest there will be NES.			
Green Algae ChV	NES	Professional judgment	The large MW, limited bioavailability and low water solubility suggest there will be NES.			
	ENVIRONMENTAL I	FATE				
Transport	The estimated negligible water solubility polymers are anticipated to partition proconstant of $<10^{-8}$ atm-m³/mole indicates atmosphere. The estimated $K_{\rm oc}$ of $>30,00$ groundwater and also have the potential	edominantly to soil and sediment. that they are not expected to vola 0 indicates that they are not antio	The estimated Henry's Law stilize from water to the			
Henry's Law Constant (atm-m³/mole)	<10 ⁻⁸ (Estimated)	Professional judgment; EPA, 2010	High MW polymers are expected to have low vapor pressure and are not expected to undergo volatilization according to polymer assessment guidance.			
	>30,000 (Estimated)	Professional judgment; EPA, 2010	Cutoff value used for large, high MW polymers. High MW polymers are expected to adsorb strongly to soil and sediment according to SF polymer assessment guidance.			
Level III Fugacity Model			No data located.			

		Confidential Brominated Epoxy Po	lymer Mixture #2			
PROP	ERTY/ENDPOINT	DATA	REFERENCE	DATA QUALITY		
Persistence		VERY HIGH: These polymers are large, with MW >1,000. They are expected to have negligible water solubility and poor bioavailability to microorganisms indicating that neither biodegradation nor hydrolysis are expected to be important removal processes in the environment. Although debromination by photodegradation of polybrominated benzenes has been observed, this process is not anticipated to lead to ultimate removal of the material. As a result, a half-life for these high MW polymer of >180 days leads to a potential for very high persistence.				
Water	Aerobic Biodegradation	Recalcitrant (Estimated)	Professional judgment; EPA, 2010	High MW polymers are expected to be non-biodegradable according to SF polymer assessment guidance.		
	Volatilization Half-life for Model River	>1 year (Estimated)	Professional judgment	Based on the magnitude of the estimated Henry's Law Constant.		
	Volatilization Half-life for Model Lake	>1 year (Estimated)	Professional judgment	Based on the magnitude of the estimated Henry's Law Constant.		
Soil	Aerobic Biodegradation			No data located.		
	Anaerobic Biodegradation			No data located.		
	Soil Biodegradation with Product Identification			No data located.		
	Sediment/Water Biodegradation			No data located.		
Air	Atmospheric Half-life			No data located.		
Reactivity	Photolysis	Not a significant fate process (Estimated)	Professional judgment	Bromine substituents may be susceptible to photolysis in the environment; however, this is expected to be a relatively slow process for a high MW brominated epoxy polymer and is not anticipated to result in the ultimate degradation of this substance.		

	Confidential Brominated Epoxy Polymer Mixture #2						
PROPERTY/ENDPOIN	T DATA	REFERENCE	DATA QUALITY				
Hydrolysis	>1 year (Estimated)	Professional judgment	Given the limited solubility estimated for this material, hydrolysis is not anticipated to occur to an appreciable extent.				
Environmental Half-Life	>180 days (Estimated)	Professional judgment	The substance is a high MW polymer and is not anticipated to be assimilated by microorganisms. Therefore, biodegradation is not expected to be an important removal process. It is also not expected to undergo removal by other degradative processes under environmental conditions.				
Bioaccumulation		nited bioavailability of the high MW c tential for bioconcentration or bioacc					
Fish BCF	<100 (Estimated)	Professional judgment; EPA, 2010	Cutoff value for large, high MW, insoluble polymers according to SF polymer assessment guidance.				
BAF			No data located.				
Metabolism	in Fish		No data located.				
ENVIRONMENTAL MONITORING AND BIOMONITORING							
Environmental Monitoring	Environmental Monitoring No data located.						
Ecological Biomonitoring	No data located.						
Human Biomonitoring	This chemical was not included in the	e NHANES biomonitoring report (CDC	, 2011).				

CDC (Centers for Disease Control and Prevention). Fourth national report on human exposure to environmental chemicals, updated tables. Department of Health and Human Services. **2011.** http://www.cdc.gov/exposurereport/pdf/Updated_Tables.pdf (accessed on May 10, 2011).

[Polymer Assessment Guidance] EPA (Environmental Protection Agency). Sustainable Futures Summary Assessment. *Interpretive Assistance Document for Assessment of Polymers*. U.S. Environmental Protection Agency: Washington D.C. **2010**. http://www.epa.gov/oppt/sf/pubs/iad_polymers_042010.pdf as of September 2, 2011.

ESIS (European chemical Substances Information System) Classification, labeling and packaging of dangerous substances annex VI to regulation (EC) No 1272/2008 [Online]. http://ecb.jrc.ec.europa.eu/esis/index.php?PGM=cla (accessed on May 10, 2011).



Confidential Brominated Polymer

Screening Level Hazard Summary

This table only contains information regarding the inherent hazards of flame retardant chemicals. Evaluation of risk considers both the hazard and exposure associated with substance including combustion and degradation byproducts. The caveats listed in the legend and footnote sections must be taken into account when interpreting the hazard information in the table below.

VL = Very Low hazard L = Low hazard M = Moderate hazard H = High hazard VH = Very High hazard — Endpoints in colored text (VL, L, M, H, and VH) were assigned based on empirical data. Endpoints in black italics (VL, L, M, H, and VH) were assigned using values from estimation software and professional judgment.

¤ This alternative may contain impurities. These impurities have hazard designations that differ from the flame retardant alternative, Confidential Brominated Polymer, as follows, based on experimental data: HIGH for human health, HIGH for aquatic toxicity, VERY HIGH for bioaccumulation, and VERY HIGH for persistence.

T This chemical is subject to testing in an EPA consent order.

	Human Health Effects				an Health Effects				Aquatic Toxicity		Environ Fa					
Chemical	CASRN	Acute Toxicity	Carcinogenicity	Genotoxicity	Reproductive	Developmental	Neurological	Repeated Dose	Skin Sensitizer	Respiratory Sensitization	Eye Irritation	Dermal Irritation	Acute	Chronic	Persistence	Bioaccumulation
Confidential Brominated Polymer	Confidential	L	L^{\bowtie}	L	L^{lpha}	L¤	L¤	L¤	L	L	L	VL	\boldsymbol{L}	M^T ¤	VH T	M^T ¤

Confidential Brominated Polymer

CASRN: Confidential CASRN

MW: >1,000

MF: Confidential MF

Physical Forms:
Neat: Solid

Use: Flame retardant

SMILES: Confidential SMILES notation; not amenable to the generation of a SMILES notation

Synonyms: Emerald Innovation 1000TM

Chemical Considerations: This material was assessed using guidance from HPV and Sustainable Futures criteria and by analysis of confidential materials with similar structures, substituents, and molecular weights, in the absence of experimental values (EPA, 1999; EPA, 2011).

Impurities have been found in analogous substances and could potentially be present in this substance. A summary of the hazard designations for the impurities are provided in the hazard summary table.

This chemical is subject to testing for the bioaccumulation and chronic aquatic toxicity endpoints. Testing for the presence of these impurities is required under consent order.

Polymeric: No

Oligomers: Not applicable

Metabolites, Degradates and Transformation Products: None

Analog: None Analog Structure: Not applicable

Endpoint(s) using analog values: Not applicable

Structural Alerts: None identified

Risk Phrases: Not classified by Annex VI Regulation (EC) No 1272/2008 (ESIS, 2012).

Hazard and Risk Assessments: None identified

U.S. EPA TSCA Regulatory Status: This chemical is not listed on the non-confidential Toxic Substances Control Act (TSCA) Inventory.

	Confidential Brominated	Polymer	
PROPERTY/ENDPOINT	DATA	REFERENCE	DATA QUALITY
	PHYSICAL/CHEMICAL PR	OPERTIES	
Melting Point (°C)	270-329 (Measured) According to an OECD guideline study.	Submitted confidential study	Adequate, OECD guideline study.
	>180 (Measured) According to OECD Guideline 102	Submitted confidential study	Adequate, OECD guideline study.
Boiling Point (°C)	>300 (Estimated)	Professional judgment; EPA, 1999	Cutoff value used for large, high MW solid.
	>400 (Measured) According to OECD Guideline 103	Submitted confidential study	Cutoff value obtained from guideline study.
Vapor Pressure (mm Hg)	<10 ⁻⁸ (Estimated)	Professional judgment; EPA, 2011	Cutoff value for nonvolatile compounds according to SF assessment guidance.
	<1.5x10 ⁻⁶ (Measured) According to OECD Guideline 104	Submitted confidential study	Cutoff value obtained from guideline study.
Water Solubility (mg/L)	<10 ⁻³ (Estimated)	Professional judgment; EPA, 1999	Cutoff value for nonsoluble compounds according to HPV assessment guidance.
	<0.1 (Measured) According to OECD Guideline 105	Submitted confidential study	Cutoff value obtained from guideline study.
Log K _{ow}	>10 (Estimated)	Professional judgment; EPA, 2011	Cutoff value used according to SF assessment guidance.
	>9 (Measured) According to HPLC Method for OECD Guideline Method 117	Submitted confidential study	Cutoff value obtained from guideline study.
Flammability (Flash Point)	Not highly flammable (Measured) According to Method A10 Flammability (Solids) of Commission Regulation (EC) No 440/2008	Submitted confidential study	Adequate, guideline studies.

Confidential Brominated Polymer					
PROPERTY/ENDPOINT	DATA	REFERENCE	DATA QUALITY		
	No relative self-ignition temperature below its melting temperature (Measured) According to a study comparable to method A16 Relative Self-Ignition Temperature for Solids of Commission Regulation (EC) No 44012008	Submitted confidential study			
Explosivity	Not expected to form explosive mixtures with air (Estimated)	Professional judgment	No experimental data located; based on its use as a flame retardant.		
Pyrolysis			No data located.		
рН	7 (Measured)	Submitted confidential study	This material does not contain any function groups that are anticipated to ionize in solution.		
pK _a	Not applicable	Professional judgment	Does not contain functional groups that are expected to ionize under environmental conditions.		

		Confidential Brominated	Polymer		
PROPE	ERTY/ENDPOINT	DATA REFERENCE		DATA QUALITY	
		HUMAN HEALTH EFI	FECTS		
Toxicokinetics		No absorption is expected for any route of exposure. This substance is large, with a MW >1,000. I expected to have limited bioavailability and therefore is not expected to be readily absorbed, distributed in the body. No data located.			
Dermal Absorptio	n <i>in vitro</i>			No data located.	
Absorption, Distribution, Metabolism & Excretion	Oral, Dermal or Inhaled	No absorption is expected for all routes of exposure based on physical/chemical properties (Estimated)	f Professional judgment	Professional judgment based on the analysis of confidential materials with similar structures, substituents, and MW.	
Acute Mammalian	1 Toxicity	LOW: This material has a MW >1,000 and limited water solubility. It is expected to have limited bioavailability and therefore is of low potential for acute mammalian toxicity. No experimental data located.			
Acute Lethality	Oral	Limited bioavailability expected	Professional judgment	Professional judgment based on the	
	Dermal	(Estimated)		analysis of confidential materials	
	Inhalation			with similar structures, substituents, and MW.	
Carcinogenicity		LOW: This material has a MW >1,000 and limited water solubility. It is expected to have limited bioavailability and few to no low MW components. Additionally, no crosslinking, swellability, dispersability, reactive functional groups, potential for inhalation, or hindered amine groups are expected and therefore this chemical has a low potential for carcinogenicity. No experimental data located.			
	OncoLogic Results			No data located.	
	Carcinogenicity (Rat and Mouse)	Limited bioavailability expected (Estimated)	Professional judgment	Professional judgment based on the analysis of confidential materials	
	Combined Chronic Toxicity/ Carcinogenicity			with similar structures, substituents, and MW.	
Genotoxicity		LOW: This material did not cause gene lymphocyte cells <i>in vitro</i> . In addition, the expected to have limited bioavailability	nis material has a MW >1,000 and	d limited water solubility. It is	

		Confidential Brominated I	Polymer	
PROPERTY	//ENDPOINT	DATA	REFERENCE	DATA QUALITY
	Gene Mutation in vitro	Negative, Ames assay of <i>Salmonella typhimurium</i> strains TA98, TA100, TA1535, TA1537 and <i>Escherichia coli</i> WP2 <i>uvrA</i> both with and without metabolic activation.	Submitted confidential study	Study conducted according to OECD test guideline 471.Test substance purity: 100%.
	Gene Mutation in vivo	Limited bioavailability expected (Estimated)	Professional judgment	Based on professional judgment based on the analysis of confidential materials with similar structures, substituents, and molecular weight.
	Chromosomal Aberrations <i>in vitro</i>	Negative for chromosomal aberrations in human lymphocytes both with and without metabolic activation.	Submitted confidential study	Study conducted according to OECD test guideline 473. Test substance purity: 100%.
	Chromosomal Aberrations <i>in vivo</i>	Limited bioavailability expected (Estimated)	Professional judgment	Based on professional judgment based on the analysis of confidential materials with similar structures, substituents, and MW.
	DNA Damage and Repair			No data located.
	Other			No data located.
Reproductive Effects		LOW: This material has a MW >1,000 a bioavailability and therefore is of low po		
	Reproduction/ Developmental Toxicity Screen			
	Combined Repeated Dose with Reproduction/ Developmental Toxicity Screen	Limited bioavailability expected (Estimated)	Professional judgment	Based on professional judgment based on the analysis of confidential materials with similar structures, substituents, and MW.
	Reproduction and Fertility Effects			

	Confidential Brominated	Polymer	
PROPERTY/ENDPOINT	DATA	REFERENCE	DATA QUALITY
Developmental Effects	LOW: This material has a MW >1,000 bioavailability and therefore is of low p		
Reproduction/ Developmental Toxicity Screen			
Combined Repeate Dose with Reproduction/ Developmental Toxicity Screen Prenatal Developm	Limited bioavailability expected (Estimated) ent	Professional judgment	Based on professional judgment based on the analysis of confidential materials with similar structures, substituents, and MW.
Postnatal Developr			
Neurotoxicity	LOW: This material has a MW >1,000 bioavailability and therefore is of low p		
Neurotoxicity Screening Battery (Adult)	Limited bioavailability expected (Estimated)	Professional judgment	Based on professional judgment based on the analysis of confidential materials with similar structures, substituents, and MW.
Repeated Dose Effects	LOW: This material has a MW >1,000 bioavailability and therefore is of low p	· · · · · · · · · · · · · · · · · · ·	<u> </u>
	Limited bioavailability expected (Estimated)	Professional judgment	Based on professional judgment based on the analysis of confidential materials with similar structures, substituents, and MW.
Skin Sensitization	LOW: Estimated to have low potential	for skin sensitization based on ex	pert judgment.
Skin Sensitization	Low potential for skin sensitization (Estimated)	Expert judgment	Based on professional judgment based on the analysis of confidential materials with similar structures, substituents, and MW.
Respiratory Sensitization	LOW: Estimated to have low potential	for respiratory sensitization base	d on expert judgment.

		Confidential Brominated	Polymer	
PROPERT	Y/ENDPOINT	DATA	REFERENCE	DATA QUALITY
Respiratory Sensitization		Low potential for skin sensitization (Estimated)	Expert judgment	Based on professional judgment based on the analysis of confidential materials with similar structures, substituents, and MW.
Eye Irritation		LOW: This material was a minimal eye	e irritant in rabbits.	
	Eye Irritation	Minimally irritating in rabbits; clearing within 24hours.	Submitted confidential study	Study conducted according to OECD test guideline 405. Test substance purity: 100%.
Dermal Irritation		VERY LOW: This material was not a s	skin irritant in rabbits.	
	Dermal Irritation	No evidence of skin irritation in rabbits.	Submitted confidential study	Study conducted according to OECD test guideline 404; single 4-hour, semi-occluded application to intact skin. Test substance purity: 100%.
Endocrine Activity		No data located. This material has a M endocrine activity due to its poor bioav		•
		Limited bioavailability expected (Estimated)	Professional judgment	Based on professional judgment based on the analysis of confidential materials with similar structures, substituents, and MW.
Immunotoxicity		This material has a MW >1,000 and lin and therefore is of low potential for im		
	Immune System Effects	Limited bioavailability expected (Estimated)	Professional judgment	Based on professional judgment based on the analysis of confidential materials with similar structures, substituents, and MW.
		ECOTOXICITY		
ECOSAR Class		Not applicable		

	Confidential Brominated Polymer					
PROPERTY/ENDPOINT	DATA	REFERENCE	DATA QUALITY			
Acute Toxicity	LOW: Non-ionic solids with a MW >1,000 that do not contain reactive functional groups and are comprised of minimal low MW components are estimated to display no effects at saturation. These solids display no effects at saturation because the amount dissolved in water is not anticipated to reach a concentration at which adverse effects may be expressed. Guidance for the assessment of aquatic toxicity hazard leads to a low concern for those materials that display no effects at saturation.					
Fish LC ₅₀	NES	Professional judgment	The large MW, limited bioavailability and low water solubility suggest there will be NES.			
Daphnid LC ₅₀	NES	Professional judgment	The large MW, limited bioavailability and low water solubility suggest there will be NES.			
Green Algae EC ₅₀	NES	Professional judgment	The large MW, limited bioavailability and low water solubility suggest there will be NES.			
Chronic Aquatic Toxicity	MODERATE: Test data regarding chropotential for hazard is uncertain. EPA hased upon physical-chemical properties evaluation of the environmental effects at to provide test data on this substance us months from commencement of manufawhichever comes later. In addition, the notice of commencement toxicity, chronic daphnia toxicity and all Pended testing must be submitted only in	nas predicted the behavior of this is and data on structurally similar and potential degradation producing the OECD 231 test guideline acture or prior to a confidential part of this substance includes pengal toxicity (OPPTS 850.1400, 85	s substance in the environment or chemicals. To enable a reasoned cts, EPA requires the manufacturer for amphibian metamorphosis 24 production volume trigger, ded testing for fish early life stage 50.1300 and 850.5400 respectively).			
Fish ChV	NES	Professional judgment	The large MW, limited bioavailability and low water solubility suggest there will be NES.			
Daphnid ChV	NES	Professional judgment	The large MW, limited bioavailability and low water solubility suggest there will be NES.			

	Confidential Brominated	l Polymer	
PROPERTY/ENDPOINT	DATA	REFERENCE	DATA QUALITY
Green Algae ChV	NES	Professional judgment	The large MW, limited bioavailability and low water solubility suggest there will be NES.
	ENVIRONMENTAL	FATE	
Transport	The estimated negligible water solubil substance is anticipated to partition p Constant of $<10^{-8}$ atm-m ³ /mole indica The estimated $K_{\rm oc}$ of $>30,000$ indicate also has the potential to adsorb to sed	redominantly to soil and sedimen tes that it is not expected to volati s that it is not anticipated to migr	t. The estimated Henry's Law ize from water to the atmosphere.
Henry's Law Constan (atm-m³/mole)	t <10 ⁻⁸ (Estimated)	Professional judgment	Cutoff value for nonvolatile compounds.
$\begin{tabular}{ll} Sediment/Soil \\ Adsorption/Desorptio \\ Coefficient-K_{oc} \end{tabular}$	>30,000 (Estimated)	EPA, 2011; Professional judgment	Cutoff value for nonmobile compounds according to SF assessment guidance.
	logK _{oc} >5 (Experimental) According to OECD Guideline 121	Submitted confidential study	Cutoff value obtained from guideline study.
Level III Fugacity Model			No data located.

		Confidential Brominated	Polymer	
PROPERT	Y/ENDPOINT	DATA	REFERENCE	DATA QUALITY
Persistence		VERY HIGH: This substance has a MV bioavailability to microorganisms indic processes in the environment. One expedegradation after 28 days. Estimated hy important environmental removal prochas been observed, this process is not an half-life for this high MW solid is expect. While test data from environmental fat behavior in the environment based upochemicals. To enable a reasoned evalua substance and potential degradation processes are using the OPPTS 835.4400 terms commencement of manufacture of	ating that biodegradation is not extimental biodegradation test using drolysis half-lives of >1 year indexs. Although photodegradation enticipated to lead to ultimate remeted to be >180 days. The studies were not located on this in physical-chemical properties and tion of the human health and envolucts, EPA requires the manufact guideline on anaerobic metabolic	expected to be an important removal ng activated sludge resulted in no icate that this will not be an of brominated aromatic compounds loval of the material. As a result, a substance, EPA has predicted its and data on structurally similar vironmental effects of the PMN acturer to provide test data on this olism in aquatic sediment 24 months
Water	Aerobic Biodegradation	Not readily degradable (Measured) 0% degraded/BOD after 28 days; activated sludge ready biodegradability test Using a Method Relating to New Chemical Substances - Biodegradability Test of Chemical Substances by Microorganisms	Submitted confidential study	Study performed according to a standardized method.
		Recalcitrant (Estimated)	Professional judgment	High MW solids are expected to be non-biodegradable due to their limited bioavailability.
	Volatilization Half-life for Model River	>1 year (Estimated)	Professional judgment	Based on the magnitude of the estimated Henry's Law constant.
	Volatilization Half-life for Model Lake	>1 year (Estimated)	Professional judgment	Based on the magnitude of the estimated Henry's Law constant.

	Confidential Brominated Polymer					
PRO	PERTY/ENDPOINT	DATA	REFERENCE	DATA QUALITY		
Soil Aerobic Biod	Aerobic Biodegradation	Recalcitrant (Estimated)	Professional judgment	High MW solids are expected to be nonbiodegradable due to their limited bioavailability.		
	Anaerobic Biodegradation	Recalcitrant (Estimated)	Professional judgment	High MW solids are expected to be resistant to removal under anoxic conditions biodegradable due to their limited bioavailability.		
	Soil Biodegradation w/ Product Identification			No data located.		
	Sediment/Water Biodegradation			No data located.		
Air	Atmospheric Half-life	Not a significant fate process (Estimated)	Professional judgment	This chemical is expected to exist in the particulate phase in the atmosphere.		
Reactivity	Photolysis	Not a significant fate process (Estimated)	Professional judgment	The bromine substituent is susceptible to photolysis however; this is expected to be a relatively slow process and is not anticipated to lead to ultimate removal of the material.		
	Hydrolysis	>1 year (Estimated)	Professional judgment	Given the limited solubility estimated for this material, hydrolysis is not anticipated to occur to an appreciable extent.		

Confidential Brominated Polymer						
PROPERTY/ENDPOINT	DATA	REFERENCE	DATA QUALITY			
Environmental Half-Life	>180 days (Estimated)	Professional judgment	The substance has a MW greater than 1,000 and is not anticipated to be assimilated by microorganisms. Therefore, biodegradation is not expected to be an important removal process. It is also not expected to be readily removed by other degradative processes under environmental conditions because of limited water solubility and lack of reactive functional groups.			
Bioaccumulation	MODERATE: The bioaccumulation designation for this compound is based upon physical-chemical properties and by analogy to structurally similar chemicals. This substance is large and insoluble in water As test data regarding bioaccumulation were not located on this substance, the potential for bioconcentration or bioaccumulation is uncertain. To enable a reasoned evaluation of the human health a environmental effects of the PMN substance and potential degradation products, EPA requires the manufacturer to provide test data on this substance using the OECD 305 test guideline for bioaccumulation fish with dietary exposure, 36 months from commencement of manufacture or prior to attaining a confidential production volume whichever comes later.					
Fish BCF	<100 (Estimated)	Professional judgment	The substance has a MW >1,000 and is not anticipated to be assimilated by aquatic organisms; therefore, bioconcentration is not expected.			
BAF	<1000 (Estimated by analogy)	Professional judgment	This compound is outside the MW domain of the corresponding EPI models. The BAF estimate was based on analogy to a structurally similar confidential analog that has a Moderate hazard designation.			
Metabolism in Fish			No data located.			
	ENVIRONMENTAL MONITORING AN	D BIOMONITORING				
Environmental Monitoring	No data located.					

Confidential Brominated Polymer						
PROPERTY/ENDPOINT DATA REFERENCE DATA QUALITY						
Ecological Biomonitoring	No data located.					
Human Biomonitoring	This chemical was not included in the NHANES biomonitoring report (CDC, 2011).					



CDC (Centers for Disease Control and Prevention). Fourth national report on human exposure to environmental chemicals, updated tables. Department of Health and Human Services. **2011.** http://www.cdc.gov/exposurereport/pdf/Updated_Tables.pdf (accessed on January 16, 2112).

ESIS (European chemical Substances Information System) Classification, labeling and packaging of dangerous substances annex VI to Regulation (EC) No 1272/2008 [Online] http://esis.jrc.ec.europa.eu/index.php?PGM=cla (accessed on accessed on January 16, 2112).

U.S. EPA (Environmental Protection Agency) Sustainable Futures. *Using NonCancer Screening within the SF Initiative*. Environmental Protection Agency: Washington D.C. http://www.epa.gov/opptintr/sf/pubs/noncan-screen.htm#systemic (accessed on January 16, 2112).

U.S. EPA (Environmental Protection Agency). High Production Volume (HPV) Challenge. *Determining the Adequacy of Existing Data*. U.S. Environmental Protection Agency: Washington D.C. **1999**. http://www.epa.gov/hpv/pubs/general/datadfin.htm

U.S. EPA (Environmental Protection Agency). Sustainable Futures Summary Assessment. *Interpretive Assistance Document for Assessment of Polymers*. U.S. Environmental Protection Agency: Washington D.C. **2010a**. http://www.epa.gov/oppt/sf/pubs/iad_polymers_042010.pdf as of September 2, 2011.

U.S. EPA (Environmental Protection Agency). Sustainable Futures Summary Assessment. *Assessment of Discrete Organic Chemicals*. U.S. Environmental Protection Agency: Washington D.C. **2011.** http://www.epa.gov/oppt/sf/pubs/iad_discretes_092011.pdf

U.S. EPA (Environmental Protection Agency). TSCA New Chemicals Program (NCP) Chemical Categories. U.S. Environmental Protection Agency: Washington D.C. **2010b**. http://www.epa.gov/oppt/newchems/pubs/npcchemicalcategories.pdf (accessed on Sept. 8, 2011).

Decabromodiphenyl Ethane

Screening Level Hazard Summary

This table only contains information regarding the inherent hazards of flame retardant chemicals. Evaluation of risk considers both the hazard and exposure associated with substance including combustion and degradation byproducts. The caveats listed in the legend and footnote sections must be taken into account when interpreting the hazard information in the table below.

VL = Very Low hazard L = Low hazard M = Moderate hazard H = High hazard VH = Very High hazard — Endpoints in colored text (VL, L, M, H, and VH) were assigned based on empirical data. Endpoints in black italics (VL, L, M, H, and VH) were assigned using values from estimation software and professional judgment. § Based on analogy to experimental data for a structural similar compound.

			Human Health Effects			Aquatic Toxicity			nmental ate							
Chemical	CASRN	Acute Toxicity	Carcinogenicity	Genotoxicity	Reproductive	Developmental	Neurological	Repeated Dose	Skin Sensitization	Respiratory Sensitization	Eye Irritation	Dermal Irritation	Acute	Chronic	Persistence	Bioaccumulation
Decabromodiphenyl Ethane	84852-53-9	L	M§	L	L	VL	H§	L	L		VL	VL	L	\boldsymbol{L}	VH	Н

Decabromodiphenyl Ethane

| CASRN: 84852-53-9 | MW: 971.2 | MF: C₁₄H₄Br₁₀ | Physical Forms: Neat: Solid | Use: Flame retardant

SMILES: c1(Br)c(Br)c(Br)c(Br)c(Br)c1CCc1c(Br)c(Br)c(Br)c(Br)c1Br

Synonyms: Benzene, 1,1'-(1,2-ethanediyl)bis[2,3,4,5,6-pentabromo-] (TSCA Inventory); Ethane 1,2-(bispentabromophenyl); EBP; Bis(pentabromophenyl) ethane; 1,1'-(ethane-1,2-diyl)bis[pentabromobenzene]; Decabromodiphenyl ethane; DBDP-Ethane; DBDPE; Saytex 8010; Firemaster 2100

Chemical Considerations: This is a discrete organic chemical with a MW below 1000. EPI v 4.0 was used to estimate physical/chemical and environmental fate values due to an absence of experimental data. Measured values from experimental studies were incorporated into the estimations.

Polymeric: No

Oligomers: Not applicable

Metabolites, Degradates and Transformation Products: Lower brominated congeners

Analog: Decabromodiphenyl ether, confidential analogs

Endpoint(s) using analog values: Carcinogenicity; Neurotoxicity, Absorption,

distribution, metabolism & excretion

Analog Structure:

Br Br Br Br

Decabromodiphenyl ether (1163-19-5)

Structural Alerts: Immunotoxicity, polyhalogenated aromatic hydrocarbons (U.S. EPA, 2011); test data are available to address this category.

Risk Phrases: Not classified by Annex I Directive 67/548/EEC & IUCLID (Pakalin et al., 2007)

Hazard and Risk Assessments: An environmental risk evaluation report was completed by the UK government Environment Agency (Dungey et al., 2007)

U.S. EPA TSCA Regulatory Status: This chemical is listed on the non-confidential Toxic Substances Control Act (TSCA) Inventory and is a commenced Premanufacture Notice substance. It was subject to a Consent Order that contained a Significant New Use Rule regulating the chemical as follows: this product cannot be released into U.S. waters. This requirement does not apply once the flame retardant substance has been incorporated into a resin.

	Decabromodiphenyl Ethane CASRN 84852-53-9							
PROPERTY/ENDPOINT	DATA	REFERENCE	DATA QUALITY					
PHYSICAL/CHEMICAL PROPERTIES								
Melting Point (°C)	350 (Measured)	Mack, 2004	Adequate.					
Boiling Point (°C)	>350 (Estimated)	Professional judgment	Based on the reported experimental melting point value.					
Vapor Pressure (mm Hg)	<7.5 x10 ⁻⁷ (Measured)	Hardy, 2004	Adequate.					
Water Solubility (mg/L)	7.2x10 ⁻⁴ (Measured)	Hardy, 2004	Adequate.					
$\operatorname{Log} \mathbf{K}_{\operatorname{ow}}$	>10 (Estimated)	EPI; EPA, 2011	Cutoff value used according to SF assessment guidance.					
	3.55 According to column elution method OPPTS 830.7560. The concentration in the water phase was very close to the measured water solubility it was noted that a higher stock solution concentration could have led to a higher K _{OW} value using this technique. (Measured)	Dungey et al., 2007	The value was reported in a secondary source and was obtained using a guideline study however, it is considered unreliable based on comparison to other substances that contain multiple bromine atoms.					
Flammability (Flash Point)	Non flammable (Estimated)	Professional judgment	No experimental data located; based on its use as a flame retardant.					
Explosivity	Not expected to form explosive mixtures with air (Estimated)	Professional judgment	No experimental data located; based on its use as a flame retardant.					
Pyrolysis			No data located.					
рН	Not applicable	Professional judgment	Does not contain functional groups that are expected to ionize under environmental conditions.					
pK _a	Not applicable	Professional judgment	Does not contain functional groups that are expected to ionize under environmental conditions.					

	Decabromodiphenyl Ethane CASRN 84852-53-9						
PROPE	RTY/ENDPOINT	DATA	REFERENCE	DATA QUALITY			
	HUMAN HEALTH EFFECTS						
Toxicokinetics		Decabromodiphenyl ethane, as a neat material, is estimated to not be absorbed through the skin a poor skin absorption when in solution. Decabromodiphenyl ethane is expected to have poor absorted lungs and gastrointestinal (GI) tract. Decabromodiphenyl ethane is poorly absorbed in the GI following oral exposure and is mainly excreted in the feces. If absorption does occur, decabromod ethane is distributed to the serum, liver, kidney, and adipose tissues and undergoes biotransformatorm metabolites.					
Dermal Absorption				No data located.			
Absorption, Distribution, Metabolism & Excretion	Oral, Dermal or Inhaled	Not absorbed through the skin as the neat material; poor absorption through skin if in solution; poor absorption from the lung and GI tract. (Estimated by analogy)	Professional judgment	Based on closely related confidential analogs with similar structures, functional groups, and physical/chemical properties.			
		In an acute (single dose) oral study in rats, decabromodiphenyl ethane was poorly absorbed (if at all) in the GI tract and was excreted in the feces. There were no detectable levels of decabromodiphenyl ethane in bile, blood or urine. This finding is consistent with the poor solubility and the MW of decabromodiphenyl ethane.	Hardy, 2004	Guideline study (performed according to GLP, reported in a secondary source; test substance: Saytex 8010.			
		Rats, 90-day oral exposure; decabromodiphenyl ethane was found to be distributed to the tissues examined (serum, liver, kidney, and adipose); biotransformation occurred in rats, though debromination to lower brominated bromodiphenyl ethanes was not the primary metabolic pathway; proposed metabolites were identified as MeSO ₂ -nona-BDPE and EtSO ₂ -nona BDPE.	Wang et al. 2010	There was an absence of measurable radioactivity in samples taken during study that suggest decabromodiphenyl ethane is poorly absorbed by the oral route.			

	Decabromodiphenyl Ethane CASRN 84852-53-9						
PROPE	RTY/ENDPOINT	DATA	REFERENCE	DATA QUALITY			
Acute Mammalia	n Toxicity	LOW: Based on a rat oral LD ₅₀ of >5,0 inhalation hazard data located.	00 mg/kg and a rabbit dermal LDs	of >2,000 mg/kg. No acute			
Acute Lethality	Oral	Rat oral LD ₅₀ >5,000 mg/kg	Hardy et al. 2002; Hardy, 2004	Guideline study; test substance: Saytex 8010.			
	Dermal	Rabbit dermal LD ₅₀ >2,000 mg/kg	Hardy et al. 2002; Hardy, 2004	Guideline study, reported in a secondary source; test substance: Saytex 8010.			
	Inhalation			No data located.			
Carcinogenicity		MODERATE: Potential for carcinoger judgment. No experimental carcinogen					
	OncoLogic Results			Structure could not be evaluated by OncoLogic.			
	Carcinogenicity (Rat and Mouse)	Potential for carcinogenicity; increased incidence of neoplastic nodules of the liver in rats; equivocal evidence of increased incidences of hepatocellular adenomas or carcinomas and thyroid gland follicular cell adenomas or carcinomas in male mice. (Estimated by analogy)	Professional judgment	Estimated based on the high potential for bioaccumulation and by analogy to decabromodiphenyl ether which resulted in potential carcinogenic effects following chronic exposure in a NTP study.			
	Combined Chronic Toxicity/ Carcinogenicity			No data located.			

	Decabromodiphenyl Ethane CASRN 84852-53-9						
PROPEI	RTY/ENDPOINT	DATA	REFERENCE	DATA QUALITY			
Genotoxicity		LOW: Based on negative experimental		onella and chromosomal			
		aberrations in Chinese hamster ovary (
	Gene Mutation in vitro	Negative for gene mutations in Salmonella typhimurium strains TA98, TA100, TA1535, TA1537 and Escherichia coli WP2 uvrA with and without exogenous metabolic activation.	Hardy et al. 2002; Hardy, 2004	Guideline study (according to Japanese MITI and GLP guidelines), reported in a secondary source; test substance: Saytex 8010.			
	Gene Mutation in vivo			No data located.			
	Chromosomal Aberrations in vitro	Negative for chromosomal aberrations in CHO cells with and without metabolic activation.	Hardy et al. 2002; Hardy, 2004	Guideline study (according to Japanese MITI and GLP guidelines), reported in a secondary source; test substance: Saytex 8010.			
	Chromosomal Aberrations in vivo			No data located.			
	DNA Damage and Repair			No data located.			
	Other (Mitotic Gene Conversion)			No data located.			
Reproductive Effe	ects	LOW: The located data suggest no rep	roductive effects based on a NOEL	for maternal and fetal toxicity of			
		≥1,250 mg/kg/day in rats and rabbits. I exposure was of subchronic (gestational reproduction toxicity screen or combination)	l) duration and the studies were no	ot experimentally designed as a			
	Reproduction/ Developmental Toxicity Screen			No data located.			
	Combined Repeated Dose with Reproduction/ Developmental Toxicity Screen			No data located.			

	Decabromodiphenyl Ethane CASRN 84852-53-9						
PROPERT	Y/ENDPOINT	DATA	REFERENCE	DATA QUALITY			
	Reproduction and Fertility Effects	There was no evidence of treatment- related adverse effects on the reproductive system in two developmental toxicity studies in rats and rabbits. NOEL (maternal and fetal) ≥1,250 mg/kg/day (highest dose tested) LOEL: not established	Hardy, 2004, Hardy et al., 2010	Guideline study (according to US TSCA Guidelines and GLP) reported in a secondary source; test substance: Saytex 8010.			
Developmental Effec	ets	VERY LOW: There were no maternal	or fetal toxicity effects in rats or ra	abbits exposed during gestation to			
		doses up to 1,250 mg/kg/day.		r r r			
	Reproduction/ Developmental Toxicity Screen			No data located.			
	Combined Repeated Dose with Reproduction/ Developmental Toxicity Screen			No data located.			
P	Prenatal Development	In two developmental oral gavage studies in mated female rats (GD 6-15) and rabbits (GD 6-18), there were no treatment-related fetal malformations or developmental variations. No maternal toxicity was evident. NOEL (maternal and fetal) ≥1,250 mg/kg/day (highest dose tested) LOEL: Not established	Hardy et al. 2002; Hardy, 2004; Hardy et al. 2010	Guideline study (according to US TSCA Guidelines and GLP) reported in a secondary source; test substance: Saytex 8010.			
P	Postnatal Development			No data located.			
Neurotoxicity		HIGH: Estimated to have potential for ether and professional judgment.	neurobehavioral effects based on a	analogy to decabromodiphenyl			
	Neurotoxicity Screening Battery (Adult)	Mice as neonates (day 3, 10, 19), single oral dose; neurobehavioral effects. (Estimated by analogy)	Professional judgment	Estimated based on analogy to decabromodiphenyl ether.			

Decabromodiphenyl Ethane CASRN 84852-53-9						
PROPERTY/ENDPOINT	DATA	REFERENCE	DATA QUALITY			
Repeated Dose Effects	LOW: Based on a NOAEL and LOAEI Experimental data for decabromodiphe and transient hepatocellular vacuolizat was associated with minimal to slight he resolved after a 28-day recovery period established in the 28-day study, as the head decabromodiphenyl ether and with the adverse effects in longer term studies.	enyl ethane reported increased live ion following a 90-day oral exposu epatocellular vacuolation, which has at the highest doses tested (1,000 managed) aighest doses tested did not produc	er weights associated with minimal re. The increase in liver weights ad no long-term effect and was mg/kg/day). A LOAEL was not e adverse effects. By analogy to			
	In a 28-day oral gavage study in rats, there was no mortality or clinical signs of toxicity, and no treatment-related statistically significant effects for changes in body weight, food consumption, body weight gain, hematology, serum chemistry, urinalysis, gross necropsy, relative and absolute organ weight, or histopathology. NOAEL >1,250 mg/kg/day (highest dose tested) LOAEL: not established	Hardy, 2004	Guideline study (according to US TSCA Guidelines and GLP), reported in a secondary source Organisation for Economic Cooperation and Development (OECD) 407; test substance: Saytex 8010.			

	Decabromodiphenyl Ethane CASRN 84852-53-9							
PROPERTY/ENDPOINT	DATA	REFERENCE	DATA QUALITY					
	In a 90-day oral gavage study in rats, there was no mortality, clinical or systemic signs of toxicity or ocular lesions; no changes in urine or serum chemistry, hematology, body weight, body weight gain or food consumption. Mean liver weights increased in males at the highest dose tested (but not at lower doses). Increased liver weight was associated with minimal to slight hepatocellular vacuolation and minimal to slight centrilobular hepatocytomegaly; liver changes returned to normal after a 28-day recovery period; no changes in female rat livers. NOAEL ≥ 320 mg/kg/day LOAEL = 1,000 mg/kg/day (highest dose tested)	Hardy et al. 2002; Hardy, 2004	Guideline study(according to US TSCA Guidelines and GLP), reported in a secondary source; OECD 408; test substance: Saytex 8010.					
	In a 90-day oral study in rats, there were no significant changes in body weight, or absolute and relative liver and kidney weights; hepatotoxicity indicated by changes in serum chemistry including Increased TBA levels, decreased Cr, AST, and ALP activities; increased serum T3 thyroid hormone levels; increased CYP3A2 mRNA expression. LOAEL = 100 mg/kg/day (only dose tested)	Wang et al. 2010	Only one dose tested; a NOAEL was not established; no histopathological assessments were made on the liver; data are insufficient to determine a hazard designation for this endpoint.					

Decabromodiphenyl Ethane CASRN 84852-53-9						
POINT	DATA	REFERENCE	DATA QUALITY			
	-	nodiphenyl ethane was negative fo	or skin sensitization in the guinea			
<u> </u>						
nsitization		Hardy et al. 2002; Hardy, 2004	Guideline study, reported in a			
	pigs		secondary source; test substance:			
			Saytex 8010.			
	No data located.					
tory Sensitization			No data located.			
	VERY LOW: Decabromodiphenyl etha	nne is not an eye irritant in rabbits	S.			
tation	Non-irritant, rabbit	Hardy et al. 2002; Hardy, 2004	Guideline study, reported in a			
			secondary source; test substance:			
			Saytex 8010.			
	VERY LOW: Decabromodiphenyl ethane is not a skin irritant in rabbits.					
Irritation	Non-irritant, rabbit	Hardy et al. 2002; Hardy, 2004	Guideline study, reported in a			
			secondary source; test substance:			
			Saytex 8010.			
	There were limited data located for this	s endpoint.				
	90-day oral study in rats; increased	Wang et al. 2010	Only one dose tested; a NOAEL			
	serum T3 thyroid hormone levels; no		was not established, so it is			
	effects on thyroxine levels		uncertain where effects would			
			occur; did not evaluate thyroid			
			weight, or histopathology.			
	There were no immunotoxicity effects r	noted in a 90-day oral gavage stud	y in rats.			
e System Effects	There were no immunotoxicity effects,	Hardy et al. 2002; Hardy, 2004	Guideline study(according to US			
	noted in a 90-day oral gavage study in		TSCA Guidelines and GLP),			
	rats.		reported in a secondary source;			
			OECD 408; test substance: Saytex			
	The state of the s		8010.			
	tory Sensitization tation Irritation	LOW: Experimental data for decabron pig. Negative for skin sensitization, guinea pigs No data located. VERY LOW: Decabromodiphenyl ethat ation VERY LOW: Decabromodiphenyl ethat Non-irritant, rabbit VERY LOW: Decabromodiphenyl ethat Non-irritant, rabbit There were limited data located for this 90-day oral study in rats; increased serum T3 thyroid hormone levels; no effects on thyroxine levels There were no immunotoxicity effects or the esystem Effects There were no immunotoxicity effects, noted in a 90-day oral gavage study in	DPOINT LOW: Experimental data for decabromodiphenyl ethane was negative for pig. Negative for skin sensitization, guinea pigs No data located. VERY LOW: Decabromodiphenyl ethane is not an eye irritant in rabbits tation VERY LOW: Decabromodiphenyl ethane is not a skin irritant in rabbits Hardy et al. 2002; Hardy, 2004 VERY LOW: Decabromodiphenyl ethane is not a skin irritant in rabbits Hardy et al. 2002; Hardy, 2004 There were limited data located for this endpoint. 90-day oral study in rats; increased serum T3 thyroid hormone levels; no effects on thyroxine levels There were no immunotoxicity effects noted in a 90-day oral gavage stud in a 90-day oral gavage stud; in Hardy et al. 2002; Hardy, 2004			

Decabromodiphenyl Ethane CASRN 84852-53-9								
PROPERTY/ENDPOINT	DATA	REFERENCE	DATA QUALITY					
	ECOTOXICITY							
ECOSAR Class								
Acute Toxicity	LOW: Experimental values for daphnic invertebrate suggest that decabromodip acutely toxic to fish, daphnia or green a	phenyl ethane exhibits no effects at						
Fish LC ₅₀	Rainbow trout ($Oncorhynchus mykiss$) 96-hour $LLR_{50} > 110$ mg/L (static, nominal) Fish 96-hour $LC_{50} = 4.29E-008$ mg/L $ECOSAR$: Neutral Organics (Estimated)	Hardy, 2004 EPI	The reported value was determined using a water accommodated fraction (WAF). According to OECD guidelines, WAFs should only be used to determine toxicity of multi-component substances. As a result, the reported value is greater than this material's water solubility. NES: The log K _{ow} of 13.64 for this chemical exceeds the SAR limitation for log K _{ow} of 5.0; NES are predicted for these endpoints.					

Decabromodiphenyl Ethane CASRN 84852-53-9			
PROPERTY/ENDPOINT	DATA	REFERENCE	DATA QUALITY
Daphnid LC ₅₀	Daphnia (<i>Daphnia magna</i>) 48-hour LLR ₅₀ >110 mg/L (static, nominal)	Hardy, 2004	The reported value was determined using a WAF. According to OECD guidelines, WAFs should only be used to determine toxicity of multicomponent substances. As a result, the reported value is greater than this material's water solubility.
	Daphnia ($Daphnia \ magna$) 48-hour $EC_{50} = 19 \ \mu g/L$ (0.019 mg/L, nominal)	Nakari and Huhtala, 2010	Although in a guideline study (ISO 6341, 1996), the reported value is greater than the substance's water solubility (0.72 µg/L).
	Daphnia 48-hour LC ₅₀ = 1.35x10 ⁻⁷ mg/L ECOSAR: Neutral Organics (Estimated)	EPI	NES: The log K_{ow} of 13.64 for this chemical exceeds the SAR limitation for log K_{ow} of 5.0; NES are predicted for these endpoints.
Saltwater Invertebrate LC ₅₀	Mysid Shrimp 96-hour LC ₅₀ = 28 mg/L ECOSAR: Neutral Organics (Estimated)	EPI	NES: The log K _{ow} of 13.64 for this chemical exceeds the SAR limitation for log K _{ow} of 5.0; NES are predicted for these endpoints.
Green Algae EC ₅₀	Green Algae (<i>Psuedokirchneriella</i> subcapitata) 96-hour EL ₅₀ and NOAEL >110 mg/L (static, nominal)	Hardy, 2004	The reported value was determined using a WAF. According to OECD guidelines, WAFs should only be used to determine toxicity of multicomponent substances. As a result, the reported value is greater than this material's water solubility.
	Green Algae 96-hour EC ₅₀ = 1.01x10 ⁻⁵ mg/L ECOSAR: Neutral Organics (Estimated)	EPI	NES: The log $K_{\rm ow}$ of 13.64 for this chemical exceeds the SAR limitation for log $K_{\rm ow}$ of 6.4; NES are predicted for these endpoints.

Decabromodiphenyl Ethane CASRN 84852-53-9			
PROPERTY/ENDPOINT	DATA	REFERENCE	DATA QUALITY
Chronic Aquatic Toxicity	LOW: Estimated data suggest NES	for chronic aquatic toxicity end	points.
Fish Chronic Value (ChV)	Zebra fish (<i>Danio rerio</i>) static-renewal (48-hr renewal intervals) egg-larvae test: $LOEC = 12.5 \ \mu g/L \ (0.0125 \ mg/L, nominal) based on mortality of eggs and hatched larvae; NOEC < 12.5 \ \mu g/L \ (0.0125 \ mg/L, nominal) Fish 30-day ChV = 9.76 \times 10^{-9} \ mg/L$	Nakari and Huhtala, 2010 EPI	Not a standard test for the determination of hazard for which emphasis is strongly placed on whole organism studies; Supporting information presented in a non-standard, guideline study (ISO 12890, 1999) with insufficient study details. The solvent dimethyl sulfoxide was used to solubilize test substance into solution. Non-standard dilution water was used. Test concentrations were above the identified water solubility value (0.72 µg/L). NES: The log K _{ow} of 13.64 for this
	ECOSAR: Neutral Organics (Estimated)		chemical exceeds the SAR limitation for log K _{ow} of 8.0; NES
Daphnid ChV	Daphnid ChV = 9. 91x10 ⁻⁸ mg/L ECOSAR: Neutral Organics (Estimated)	EPI	are predicted for these endpoints. NES: The log K_{ow} of 13.64 for this chemical exceeds the SAR limitation for log K_{ow} of 8.0; NES are predicted for these endpoints.

Decabromodiphenyl Ethane CASRN 84852-53-9				
PROPERTY/ENDPOINT	DATA	REFERENCE	DATA QUALITY	
Saltwater Invertebrate ChV	Mysid Shrimp ChV = 2.91x10 ⁻¹⁴ mg/L ECOSAR: Neutral Organics (Estimated)	EPI	NES: The log K _{ow} of 13.64 for this chemical exceeds the SAR limitation for log K _{ow} of 8.0; NES are predicted for these endpoints.	
Green Algae ChV	Green Algae ChV = 2.68x10 ⁻⁵ mg/L (ECOSAR Estimate, Class: Neutral Organics (Estimated)	EPI	NES: The log K_{ow} of 13.64 for this chemical exceeds the SAR limitation for log K_{ow} of 8.0; NES are predicted for these endpoints.	
Sediment Dwelling Organisms ChV	Midge (<i>Chironmus riparius</i>) 28-day NOEC = 5,000 mg/kg dry sediment (highest concentration tested)	Hardy, 2004	Adequate, guideline study (according to OECD, OPPTS and GLP) although full study details not available.	
	Oligochaete (<i>Lumbriculus variegates</i>) 28-day NOEC = 5,000 mg/kg dry sediment (highest concentration tested)	Hardy, 2004	Adequate, guideline study (according to OECD, OPPTS and GLP) although full study details not available.	
Earthworm Subchronic Toxicity	Earthworm 28-day survival and reproduction test: NOEC (survival) = 3,720 mg/kg dry soil (highest dose tested); LOEC (reproduction) = 3720 mg/kg dry soil; NOEC (reproduction) = 1,910 mg/kg dry soil	Hardy, 2004	Adequate, guideline study (according to OECD, OPPTS and GLP) although full study details not available.	

Decabromodiphenyl Ethane CASRN 84852-53-9					
PROPERTY/ENDPOINT		DATA	REFERENCE	DATA QUALITY	
	ENVIRONMENTAL FATE				
Transport		Based on the Level III fugacity models incorporating the located experimental property data, decabromodiphenyl ethane is expected to partition primarily to soil. Decabromodiphenyl ethane is expected to be immobile in soil based on its estimated K_{oc} . Leaching of decabromodiphenyl ethane through soil to groundwater is not expected to be an important transport mechanism. Estimated volatilization half-lives indicate that it will be non-volatile from surface water. Volatilization from dry surface is also not expected based on its vapor pressure. In the atmosphere, decabromodiphenyl ethane is expected to exist solely in the particulate phase, based on its estimated vapor pressure. Particulates may be removed from air by wet or dry deposition.			
	Henry's Law Constant (atm-m³/mole)	<10 ⁻⁸ (Estimated)	EPI; Professional judgment	Cutoff value for non volatile compounds based on the ionic nature of the material.	
	$ \begin{array}{c} \textbf{Sediment/Soil} \\ \textbf{Adsorption/Desorption} \\ \textbf{Coefficient} - \textbf{K}_{oc} \end{array} $	>30,000 (Estimated)	EPI; EPA, 2011	Cutoff value for non mobile compounds according to SF assessment guidance.	
	Level III Fugacity Model	Air = <1% Water = 4.5% Soil = 95% Sediment = <1% (Estimated)	EPI		
Persistence		VERY HIGH: Very high persistence of decabromodiphenyl ethane is expected based on experimental biodegradation data. Decabromodiphenyl ethane was determined to not be readily biodegradable in a 28-day MITI test nor was it inherently degradable in a 90-day aerobic sewage/soil test using pre-exposed innocula. Decabromodiphenyl ethane is not expected to undergo hydrolysis since it does not contain hydrolysable functional groups. The atmospheric half-life of decabromodiphenyl ethane is estimated to be 4.5 days, although it is expected to exist primarily in the particulate phase in air. Laboratory studies have demonstrated photolysis of decabromodiphenyl ethane, although the rate of this process under environmental conditions has not been established.			

	Decabromodiphenyl Ethane CASRN 84852-53-9				
PRO	PERTY/ENDPOINT	DATA	REFERENCE	DATA QUALITY	
Water	Aerobic Biodegradation	Not inherently biodegradable according to OECD, 2000 guideline study (Measured). The decabromodiphenyl ethane treated bottles evolved an amount of the theoretical inorganic carbon (ThIC) equivalent to that of the untreated controls. Transformation of [14C]-labeled decabromodiphenyl ethane was not observed in the 90-d aerobic study	Hardy, 2011	Adequate, guideline study.	
		Not readily biodegradable by activated sewage sludge over 28 days (Japanese MITI/OECD 301C Modified MITI) (Measured)	Hardy, 2004	Adequate, guideline study.	
	Volatilization Half-life for Model River	>1 year (Estimated)	EPI		
	Volatilization Half-life for Model Lake	>1 year (Estimated)	EPI		
Soil	Aerobic Biodegradation			No data located.	
	Anaerobic Biodegradation	Probable (Anaerobic-methanogenic biodegradation probability model)	EPI		
	Soil Biodegradation w/ Product Identification			No data located.	
	Sediment/Water Biodegradation			No data located.	
Air	Atmospheric Half-life	4.5 days (Estimated)	EPI		

Decabromodiphenyl Ethane CASRN 84852-53-9				
PROPERTY/ENDPOINT		DATA	REFERENCE	DATA QUALITY
Reactivity	Photolysis	Debrominated congeners identified by a photolytic degradation with a 125W high-pressure mercury lamp experiment using GC/EI-MS and GC/ECNIMS analysis. (Measured)	Wang et al. 2010	Non guideline study that demonstrates the potential for both direct and indirect photolysis in the environment. The significance of the laboratory removal rates under environmental conditions cannot be determined.
	Hydrolysis	Not a significant fate process (Estimated)	Boethling and Mackay, 2000; Professional judgment	The substance does not contain functional groups that would be expected to hydrolyze readily under environmental conditions.
Environmental Half-Life		>1 year (Estimated)	EPI	Half-life estimated for the predominant compartment, as determined by EPI and the PBT Profiler methodology.
Bioaccumulation		HIGH: Monitoring data suggest that de terrestrial species. Two experimental B bioaccumulation may be low in fish.		
	Fish BCF	<2.5 at a concentration of 0.5 mg/L after 8 weeks in carp (<i>Cyprnus carpio</i>) (Measured)	Hardy, 2004	Adequate.
		<25 at a concentration of 0.05 mg/L after 8 weeks in carp (<i>Cyprnus carpio</i>) (Measured)	Hardy, 2004	Adequate.
	BAF	62 (Estimated)	EPI	
	Metabolism in Fish			No data located.

Decabromodiphenyl Ethane CASRN 84852-53-9				
PROPERTY/ENDPOINT	DATA	REFERENCE	DATA QUALITY	
ENVIRONMENTAL MONITORING AND BIOMONITORING				
	Decabromodiphenyl ethane was reported in sludge, sediment, and collected from 2001-2002 (Kierkegaard, 2004). The presence of decabromodiphenyl ethane was reported in Swedish lake sediment (Ricklund et al., 2010). The presence of decabromodiphenyl ethane in sludge from countries worldwide (Ricklund et al., 2008). A review article by Betts (2009) refers to a number of articles reporting decabromodiphenyl ethane in the environment.			
Ecological Biomonitoring	A review article by Betts (2009) notes detections of decabromodiphenyl ethane in North American seagulls, five species of Chinese water birds, giant and red pandas from China, fish from Lake Winnipeg, and herring gull eggs.			
Human Biomonitoring	This chemical was not included in the NHANES biomonitoring report (CDC, 2011)			



Betts, K. Glut of data on "new" flame retardant documents its presence all over the world. Environ. Sci. Technol. 2009, 43:236-237.

Boethling, R., Mackay, D. *Handbook of Property Estimation Methods for Chemicals, Environmental Health Sciences*. Boca Raton: Lewis Publishers. **2000**.

CDC (Centers for Disease Control and Prevention). *Fourth National Report on Human Exposure to Environmental Chemicals, Updated Tables*. Department of Health and Human Services **2011**. Available at: http://www.cdc.gov/exposurereport/pdf/Updated Tables.pdf as of May 10, 2011.

Dungey, S.; Akintoye, L. *Environmental risk evaluation report:* 1,1'- (*Ethane-1*,2-diyl)bis[penta-bromobenzene] CAS: 84852-53-9. Environment Agency, Wallingford, Oxfordshire. 2007. http://publications.environment-agency.gov.uk/PDF/SCHO0507BMOR-E-pdf

EPI (EPIWIN/EPISUITE) Estimations Programs Interface for Windows, Version 4.0. U.S. Environmental Protection Agency: Washington D.C. http://www.epa.gov/opptintr/exposure/.

[SF Assessment Guidance] EPA (Environmental Protection Agency). Sustainable Futures Summary Assessment. *Assessment of Discrete Organic Chemicals*. U.S. Environmental Protection Agency; Washington D.C. **2011**. http://www.epa.gov/oppt/sf/pubs/iad_discretes_092011.pdf

EPA Sustainable Futures. *Using NonCancer Screening within the SF Initiative*. Environmental Protection Agency: Washington D.C. available at: http://www.epa.gov/opptintr/sf/pubs/noncan-screen.htm#systemic as of February 09, 2011.

Hardy, M. L. *Saytex* ® 8010 Flame Retardant. Health, Safety and Environment Department; Toxicology and Regulatory Affairs. July 13, **2004** (Updated Sept 2005, Feb 2010, January 2011).

Hardy, M. L., Margitich D., Ackerman L., Smith R.L. The subchronic oral toxicity of ethane, 1,2-Bis(pentabromophenyl) (Saytex 8010) in rats. *Int. J. Toxicol.* **2002**, 21:165-170.

Hardy, M. L., Mercieca M., Rodwell D., et al. Prenatal developmental toxicity of decabromodiphenyl ethane in the rat and rabbit. *Birth Defects Res. B Dev. Reprod. Toxicol.* **2010**, 89:139-146.

Hua, I., Kang, N., Jafvert, C. T., et al. Heterogeneous photochemical reactions of decabromodiphenyl ether. *Environ. Toxicol. Chem.* **2003**, 22:798–804.

Kierkegaard, A., Björklund J, Fridén U. Identification of the flame retardant decabromodiphenyl ethane in the environment. *Environ Sci Technol.* **2004**, 38(12):3247-53.

Mack, A. G. *Flame Retardants, Halogenated.* Kirk-Othmer Encyclopedia of Chemical Technology. New York, NY: John Wiley & Sons; **2004.** Online Posting Date: September 17, 2004.

Nakari, T., Huhtala, S. In vivo and in vitro toxicity of decabromodiphenyl ethane, a flame retardant. *Environ. Toxicol.*, **2010**, 25:333–338.

OECD. Guidance document on aquatic toxicity testing of difficult substances and mixtures. OECD Environmental Health and Safety Publication: Series on Testing and Assessment, No. 23. Organization for Economic Co-operation and Development. Paris. **2000.** ENV/JM/MONO(2000)6.

PBT Profiler. *Persistent (P), Bioaccumulative (B), and Toxic (T) Chemical (PBT) Profiler*. U.S. Environmental Protection Agency: Washington D.C. <u>www.pbtprofiler.net</u>.

Pakalin, S., Cole, T., Steinkellner, J., et al. Review on production processes of decabromodiphenyl ether (DECABDE) used in polymeric applications in electrical and electronic equipment, and assessment of the availability of potential alternatives to DECABDE. [Online] **2007.** Available at: http://ecb.jrc.ec.europa.eu/documents/Existing-Chemicals/Review_on_production_process_of_decaBDE.pdf as of January 20, 2011.

Ricklund, N., Kierkegaard, A., McLachlan, M. S. An international survey of decabromodiphenyl ethane (deBDethane) and decabromodiphenyl ether (decaBDE) in sewage sludge samples. *Chemosphere* **2008**, 73:1799-1804.

Ricklund, N., Kierkegaard, A., McLachlan, M. Levels and potential sources of decabromodiphenyl ethane (DBDPE) and decabromodiphenyl ether (DecaBDE) in lake and marine sediments in Sweden. *Environ. Sci. Technol.*, **2010**, 44(6):1987–1991.

Wang, F., Wang, J., Dai, J., et al. Comparative tissue distribution, biotransformation and associated biological effects by decabromodiphenyl ethane and decabrominated diphenyl ether in male rats after a 90-day oral exposure study. *Environ. Sci. Technol.* **2010** 44:5655-5660.

Decabromodiphenyl Ether

Screening Level Hazard Summary
This table only contains information regarding the inherent hazards of flame retardant chemicals. Evaluation of risk considers both the hazard and exposure associated with substance including combustion and degradation byproducts. The caveats listed in the legend and footnote sections must be taken into account when interpreting the hazard information in the table below.

VL = Very Low hazard L = Low hazard M = Moderate hazard H = High hazard VH = Very High hazard — Endpoints in colored text (VL , L , M , H , and VH) were assigned based on empirical data. Endpoints in black italics (VL , L , M , H , and VH) were assigned using values from estimation software and professional judgment.																
		Human Health Effects Aquatic Toxicity Fate				mental										
Chemical	CASRN	Acute Toxicity	Carcinogenicity	Genotoxicity	Reproductive	Developmental	Neurological	Repeated Dose	Skin Sensitization	Respiratory Sensitization	Eye Irritation	Dermal Irritation	Acute	Chronic	Persistence	Bioaccumulation
						•										
Decabromodiphenyl Ether	1163-19-5	L	M	L	L	H	H	M	L		L	L	\boldsymbol{L}	\boldsymbol{L}	VH	H

Decabromodiphenyl Ether



SMILES: O(c1c(c(c(c(c1Br)Br)Br)Br)Br)Br)c1c(c(c(c(c1Br)Br)Br)Br)Br

Synonyms: Benzene, 1,1'-oxybis[2,3,4,5,6-pentabromo- (TSCA Inventory); 1,1'-Oxybis(2,3,4,5,6-pentabromobenzene); Adine 505; AFR 1021; BDE 209; BDE-209; BR 55N; Berkflam B; Bis(pentabromophenyl) ether, Bis(pentabromophenyl) oxide; Bromkal 82-0DE; Bromkal 83-10DE; Caliban F/R-P 39P; DB 10; DB 101; DB 102; Decabromodiphenyl oxide (DBDPO); DE 83; De 83R; DP 10F; Decabromodiphenyl ether; Decabromodiphenyl oxide; Decabromobiphenyl oxide; Decabromobiphenyl oxide; B 10FP; EB 10W; EB 10WS; EBR 700; F/R-P 53; Fire Cut 83D; Flame Cut 110R; Flame Cut Br 100; FR 10; FR 300; FR 300BA; FR-PE; FR-PE(H); FRP 53; Nonnen DP 10; Nonnen DP 10(F); PBED 209; Planelon DB 100; Planelon DB 101; Plasafety EB 10; Plasafety EBR 700; Saytex 102E; Tardex 100

Chemical Considerations: This is a discrete organic chemical with a MW below 1000. EPI v 4.0 was used to estimate physical/chemical and environmental fate values in the absence of experimental data. Measured values from experimental studies were incorporated into the estimations.

Polymeric: No

Oligomers: Not applicable

Metabolites, Degradates and Transformation Products: Lower brominated diphenyl ether (BDE) congeners: a range of penta- to nonaBDEs (with 2,2',4,4',5,6'-hexabromodiphenyl ether being most prevalent). Polybrominated dibenzofurans (European Chemicals Bureau, 2002)

Analog: No analog

Analog Structure: Not applicable

Endpoint(s) using analog values: Not applicable

Structural Alerts: Polyhalogenated aromatic hydrocarbons, immunotoxicity (U.S. EPA 2011a); test data are available to address this category.

Risk Phrases: Not classified by Annex VI Regulation (EC) No 1272/2008 (ESIS, 2012).

Hazard and Risk Assessments: U.S. EPA IRIS - Toxicological Review of Decabromodiphenyl ether (2008). Assessments were prepared for decabromodiphenyl ether by the Washington Department of Ecology and Department of Health (Washington DOE, 2008), Illinois Environmental Protection Agency (Illinois EPA, 2007), Danish Environmental Protection Agency (Danish, 2007), European Chemicals Bureau (European Chemicals Bureau, 2002), German Federal Ministry of the Environment (German Federal Ministry of the Environment, 2001), and the National Academy of Sciences National Research Council (NAS, 2000). The Maine Department of Environmental Protection, Safer Alternatives Assessment for Decabromodiphenyl Ether Flame Retardant in Plastic Pallets, includes a Green Screen Assessment of decabromodiphenyl ether (Maine DEP, unpublished). Decabromodiphenyl ether was also part of the High Production Volume (HPV) Data Summary and Test Plan (U.S. EPA, 2005) and the Voluntary Childrens' Chemical Evaluation Program (VCCEP) (U.S. EPA, 2012).

U.S. EPA TSCA Regulatory Status: This chemical is listed on the non-confidential Toxic Substances Control Act (TSCA) Inventory and is subject to a Section 4 test rule. Decabromodiphenyl ether is part of the Polybrominated Diphenyl Ether (PBDEs) Action Plan which addresses the voluntary phase-out of manufacture and import of decabromodiphenyl ether by manufacturers in the U.S.; development of a Significant New Use Rule (SNUR) and combined Section 4 test rule where the significant new use would be manufacture, (including import) of decabromodiphenyl ether or articles to which decabromodiphenyl ether has been added; and the addition of commercial PBDE mixtures and/or the congeners they contain to the Concern List under TSCA section 5(b)(4) as chemicals that present or may present an unreasonable risk of injury to health or the environment (U.S. EPA, 2009).

	Decabromodiphenyl Ether CAS	SRN 1163-19-5					
PROPERTY/ENDPOINT	DATA	REFERENCE	DATA QUALITY				
	PHYSICAL/CHEMICAL PROPERTIES						
Melting Point (°C)	300-310 (Measured)	European Chemicals Bureau, 2000; European Chemicals Bureau, 2002	Adequate; consistent values, which span a relatively narrow range, have been reported in a secondary sources.				
	305 (Measured)	Lide, 2008	Adequate value cited from standard reference source.				
	307 (Measured)	Fu and Suuberg, 2011	Adequate value obtained from differential scanning calorimeter.				
Boiling Point (°C)	>320 (decomposes) (Measured)	European Chemicals Bureau, 2002	Adequate; reported in a secondary source.				
Vapor Pressure (mm Hg)	3.5×10 ⁻⁸ at 21°C (Measured) GLP Spinning Rotor Method	European Chemicals Bureau, 2002	Adequate, guideline study.				
	9.02x10 ⁻¹³ at 25°C (Extrapolated) Knudsen Effusion Method	Fu and Suuberg, 2011	Adequate value for low volatility substance; obtained using an indirect measurement technique.				
Water Solubility (mg/L)	<1.00×10 ⁻⁴ at 25°C (Measured) GLP Column Elution Method Value reported was the detection limit	European Chemicals Bureau, 2002	Adequate; value reported in a secondary source.				
	2×10^{-3} to 3×10^{-3} (Measured)	European Chemicals Bureau, 2000	Sufficient details were not available to assess the quality of this study reported in a secondary source.				
Log K _{ow}	6.27 (Measured) GLP Generator Column Method	European Chemicals Bureau, 2002	Adequate; value reported in a secondary source.				
Flammability (Flash Point)	Not flammable (Estimated)	European Chemicals Bureau, 2000	Adequate; value reported in a secondary source.				
Explosivity	Not expected to form explosive mixtures with air (Estimated)	Professional judgment	No experimental data located; based on its use as a flame retardant.				
Pyrolysis			No data located.				

Decabromodiphenyl Ether CASRN 1163-19-5					
PROPERTY/ENDPOINT	DATA	REFERENCE	DATA QUALITY		
рН	Not applicable	Professional judgment	Does not contain functional groups that are expected to ionize under environmental conditions.		
$\mathbf{p}\mathbf{K}_{\mathbf{a}}$	Not applicable	Professional judgment	Dissociation is not expected; the chemical does not contain ionizable functional groups.		
Toxicokinetics	HUMAN HEALTH EFF Although experimental findings in huma				
	absorbed following oral and dermal adm physiologically relevant due to its chemic the body in the feces with ≤ 0.01% excre unchanged parent compound but may al- compound may be mediated by intestina volunteers demonstrate that decabromod secreted in human breast milk during land	cal properties. 99% of decabromoted in urine. Decabromodiphenyl so be excreted in the form of metal epithelium or microflora. Monitaliphenyl ether can be absorbed, d	ediphenyl ether is eliminated from ether is mainly excreted as abolites. Some conversion of parent coring studies with human		
Dermal Absorption in vitro	Female hairless mice were exposed in a flow-through diffusion cell system to carrier-free ¹⁴ C-labeled decabromodiphenyl ether (>98% pure) at doses of 6, 30 or 60 nmol. % absorption was determined at 6, 12, 18 and 24 hours. Most of dose was taken up within the first 6 hours and very little compound was absorbed (0.04-0.34%). Total dose retained in the skin and transported to receptor fluid was 20.5%, 3.3% and 1.9% for 6, 30 and 60 nmol doses, respectively.		Reported in a secondary source. The results of this may overestimate the amount of decabromodiphenyl ether that would be absorbed by human skin, as mouse skin has been found to be more permeable to several chemicals.		

D	ecabromodiphenyl Ether CASI	RN 1163-19-5	
PROPERTY/ENDPOINT	DATA	REFERENCE	DATA QUALITY
F344/N ma unlabeled I the diet on day 8. Averestimated to 91.3% of rathe feces 7/2 Recovery with dose. Low and fat (0.0 liver for low 0.157 and 0 dose, respective for low unlabeled I 9-11 and 14 were equived mg/kg-day. 82.5% of rathe feces. Record administered was ≤ 0.01 were found with the high liver, kidned DBDPO and detected in increased with the displacements.	DATA le rats fed 238 to 51,000 ppm DBDPO (97.9-99.2% pure) in days 1-7 and ¹⁴ C DBDPO on rage daily consumption to be 3,718 mg/kg-day. adioactivity was recovered in 2 hours after exposure. It was not related to administered level of radioactivity in the liver 164% and 0.008% of dose in what and high dose, respectively; 10.09% in fat for low and high ctively) le rats fed 277 or 48,000 ppm DBDPO on days 1-7 and 9-10 or C DBDPO on day 8. Doses alent to 22-25 and 4500-5000	REFERENCE European Chemicals Bureau, 2002	Study details reported in a secondary source. Study details reported in a secondary source.

	Decabromodiphenyl Ether CASRN 1163-19-5				
PROPERTY/ENDPOINT	DATA	REFERENCE	DATA QUALITY		
	Intravenous study in F344/N rats injected with 1.07 mg/kg ¹⁴ C DBDPO 75% of intra-venous dose was detected in feces and gut contents after 72 hours (suggests biliary excretion). Remaining ¹⁴ C DBDPO was detected in tissues, mainly in muscle, skin, liver and fat. Trace amounts of radioactivity were detected in urine, the spleen and brain. Excreted material in the feces was primarily unchanged DBDPO.		Study details reported in a secondary source; 9.5% of the administered dose was found in the tail indicating that the dose was delivered incompletely and an unknown amount was given through the tail vein.		
			Study details reported in a secondary source; 5.38 % of the administered dose was found in the tail indicating that the dose was delivered incompletely and an unknown amount was given through the tail vein.		

	Decabromodiphenyl Ether CASRN 1163-19-5					
PROPERTY/ENDPOINT	DATA	REFERENCE	DATA QUALITY			
PROPERTY/ENDPOINT	DATA Sprague-Dawley rats given single oral dose of 6 μmol/kg (~2.9 mg/kg) ¹⁴ C DBDPO. Major route of excretion (~90% of the dose within 3 days) was via the feces, with only minor amounts (<0.05% of the dose) excreted via urine. Excretion via bile was ~9.5% of dose within 3 days. ~3% of total administered radioactivity was detected in tissues 3 days after dosing (liver (~0.9%), muscle (~0.7%), skin (~0.4%), adipose tissue (~0.3%), colon	REFERENCE European Chemicals Bureau, 2002	_			
	wall (~0.25%), jejunum wall (~0.05%), jejunum content (~0.05%), with minor amounts (<0.05%) in plasma, kidney, heart, lung, adrenals, testis, red blood cells, thymus and spleen). 8 phenolic metabolites were present in feces, but the majority of radioactivity was identified as unchanged DBDPO. DBDPO was metabolized via debromination					
		Darnerud, 2001	Sufficient study details reported in a secondary source.			

	Decabromodiphenyl Ether CASRN 1163-19-5				
PROPEI	RTY/ENDPOINT	DATA	REFERENCE	DATA QUALITY	
	Inhalation	Although pulmonary exposure may occur as a result of small particle size (<5 µm), systemic absorption via this route is unknown.	European Chemicals Bureau, 2002	Brief statement reported in a secondary source.	
	Other			Reported in a secondary source. Information is from monitoring data in human populations. No measured dosing studies have been conducted to determine if BDE-209 distributes to other tissues as well.	
				Reported in a secondary source. Information is from monitoring data in human populations. No measured dosing studies have been conducted to determine if BDE-209 distributes to other tissues as well.	
Acute Mammalian	Toxicity	LOW: Based on acute oral and dermal I LC ₅₀ >48.2 mg/L in rats.	LD ₅₀ values >2000 mg/kg in rats ar	nd rabbits and an acute inhalation	
Acute Lethality	Oral	Rat LD ₅₀ >2,000 mg/kg	European Chemicals Bureau, 2002	guideline study.	
		Rat LD ₅₀ >5,000 mg/kg	European Chemicals Bureau, 2002	Reported in a secondary source; non- guideline study; necropsies were not performed.	
	Dermal	Rabbit LD ₅₀ >2,000 mg/kg	European Chemicals Bureau, 2002	Reported in a secondary source; non- guideline study. Clinical signs of toxicity were not reported and necropsies were not performed.	

	Decabromodiphenyl Ether CASRN 1163-19-5				
PROPER	TY/ENDPOINT	DATA	REFERENCE	DATA QUALITY	
	Inhalation	Rat 1-hour LC ₅₀ >48.2 mg/L dust Spartan rats exposed for 1 hour to 2,000 or 48,200 mg/m³ (2.0 or 48.2 mg/L) dust; No deaths or effect on body weight; Dyspnea, ocular discharge, and eye squint, increased motor activity were observed at	European Chemicals Bureau, 2002	Reported in a secondary source; non-guideline study. Necropsy was not performed and the particle size distribution was not given.	
		48.2 mg/L Single intratracheal injection to male Sprague Dawley rats (n = 50) Dose: 20 mg decabromodiphenyl ether (77.4%) dust (length mean diameter 3.17 μm). Scattered focal aggregates of alveolar macrophages in the lungs showing clear, angulated, cytoplasmic vacuoles; slight thickening of the interalveolar septae.		Reported in a secondary source; non-guideline study.	
Carcinogenicity		MODERATE: Based on NTP determinat			
		incidence of hepatocelluar adenomas or o			
		carcinomas) and some evidence of carcinogenicity in male and female rats (increased incidences of non-neoplastic nodules in the liver). Classified as "Suggestive evidence of carcinogenic potential" by IRIS.			
	OncoLogic Results	neopiastic notaties in the liver). Classific		No data located.	
	Carcinogenicity (Rat and Mouse)			No data located.	

	Decabromodiphenyl Ether CASRN 1163-19-5						
PROPERTY/ENDPOINT	DATA	REFERENCE	DATA QUALITY				
Combined Chronic	2-year carcinogenicity study (dietary) in	NTP, 1986; European Chemicals	Study details provided in secondary				
Toxicity/ Carcinogenicity	B6C3F1 mice (50/sex/group).	Bureau, 2002	sources; guideline study in				
	Doses: 0, 25,000, 50,000 ppm		accordance with GLP procedures.				
	Average daily consumption:						
	Males: 0, 3,200 and 6,650 mg/kg		NTP concludes that there was				
	Females: 0, 3,760 and 7,780 mg/kg	,	equivocal evidence of				
			carcinogenicity for male mice based				
	Increased incidence of granulomas in the		on increased combined incidence of				
	liver (25,000 ppm, males);		both hepatocelluar adenomas and				
	centrilobular hypertrophy with enlarged		carcinomas in the low dose group				
	hepatocytes with frothy vacuolated		and on thyroid gland follicular cells				
	cytoplasm (25,000 and 50,000 ppm,		adenomas or carcinomas (combined)				
	males); follicular cell hyperplasia of the		in both groups.				
	thyroid gland (25,000 and 50,000 ppm, males); and increased incidence of stomach						
	ulcers (50,000 ppm, females).						
	uicers (50,000 ppin, remaies).						
	No clinical signs of toxicity and no adverse						
	effects on survival, food consumption or						
	body weight.						
	No evidence of carcinogenicity in females.						
	The contents of careinogenerity in formation						
	NOAEL: not established						
	LOAEL: 25,000 ppm based on increased						
	incidence of non neoplastic lesions in						
	several tissues in males						

	Decabromodiphenyl Ether CASRN 1163-19-5					
PROPERT	ΓΥ/ENDPOINT	DATA	REFERENCE	DATA QUALITY		
		2-year carcinogenicity study (dietary) in Fisher 344/N rats (50/sex/group) Doses: 0, 25,000, 50,000 ppm Average daily consumption: Males: 0, 1,120 and 2,240 mg/kg Females: 0, 1,200 and 2,550 mg/kg Increased incidence of thrombosis and degeneration in the liver without foci of necrosis associated and fibrosis of the spleen and lymphoid hyperplasia of the mandibular lymph nodes (50,000 ppm, males); hematopoiesis in the spleen (25,000 and 50,000, female); acanthosis of the fore stomach (25,000 and 50,000, males); and dose dependent decreased incidence of C-cell hyperplasia of the thyroid gland (males). No clinical signs of toxicity and no compound-related effects on survival. NOAEL (systemic): 25,000 ppm LOAEL (systemic): 50,000 ppm based on neoplastic lesions, degeneration in the liver, spleen fibrosis, lymphoid hyperplasia of the mandibular lymph nodes LOAEL (local effects): 25,000 ppm based on the slight increase in fore stomach acanthosis		Study details provided in secondary sources; guideline study in accordance with GLP procedures. NTP concludes that there was some evidence of carcinogenicity for male and female rats based on increased incidences of non-neoplastic nodules in the liver in the low dose males and high dose males and females.		

Decabromodiphenyl Ether CASRN 1163-19-5				
PROPERTY/ENDPOINT	DATA	REFERENCE	DATA QUALITY	
	Classified as "Suggestive evidence of carcinogenic potential" by EPA IRIS; weight of evidence suggests carcinogenicity and the potential for possible carcinogenic effects in humans	EPA, 2008	Summary of overall weight of evidence reviewed by IRIS.	
Genotoxicity	LOW: Based on negative results for gene		malian cells and lack of	
	chromosomal aberrations in CHO cells in			
Gene Mutation in vitro	Negative in <i>Salmonella typhimurium</i> strains TA98, TA100, TA1535, TA1537 and <i>Escherichia coli</i> WP2 <i>uvrA</i> in the presence or absence of exogenous metabolic activation. No evidence of cytotoxicity.	European Chemicals Bureau, 2002; EPA, 2008	Guideline study in accordance with GLP procedures; study details reported in a secondary source.	
	Positive in <i>Salmonella typhimurium</i> strains TA1535, TA98, TA100) in the presence or absence of exogenous metabolic activation. Doses: 50, 150, 500, 1500, 5000 µg/plate		Positive results were only observed at 500 μg/plate and may be a result of the presence of an impurity. In addition, the purity decabromodiphenyl ether used in the study is unknown (data reported in a secondary source).	
	Negative in <i>Saccharomyces cerevisiae</i> with and without metabolic activation Negative, mouse lymphoma L 5178 Y/TK+/- assay Doses: 7, 8, 9, 10 µg/plate in DMSO	Darnerud, 2001 European Chemicals Bureau, 2002; EPA, 2008	Study details provided in summary reported in a secondary source. Guideline study in accordance with GLP procedures. Results may be weighted less heavily due to the narrow range of test concentrations	
Gene Mutation in vivo			used in the study; study details reported in a secondary source. No data located.	
Chromosomal Aberrations in vitro	Negative, sister chromatid exchange/chromosomal aberrations in CHO cells in the presence or absence of exogenous metabolic activation. Doses: 50, 100, 200, 500 µg/ml in DMSO	European Chemicals Bureau, 2002; EPA, 2008	Guideline study in accordance with GLP procedures; study details reported in a secondary source.	

	Decabromodiphenyl Ether CASRN 1163-19-5					
PROPERTY/ENDPOINT	DATA	REFERENCE	DATA QUALITY			
Chromosomal Aberrations in vivo	Negative, mammalian chromosomal aberration test in rat bone marrow cells. Doses: 3, 30, 100 mg/kg/day in diet	European Chemicals Bureau, 2002	Limited study details reported in a secondary source.			
DNA Damage and Repair			No data located.			
Other (Mitotic Gene Conversion)			No data located.			
Reproductive Effects	LOW: Based on a LOAEL of 500 mg/kg-reproductive effects following 13 week an					
Reproduction/ Developmental Toxicity Screen			No data located.			
Combined Repeated Dose with Reproduction/ Developmental Toxicity Screen			No data located.			
Reproduction and Fertility Effects	One generation reproductive study in Sprague Dawley rats (10 males, 20 females in low dose groups; 15 males, 30 females in high dose groups). Doses: 0, 3, 30 or 100 mg decabromodiphenyl ether/kg body weight/day in the diet. Study duration: 60 days prior to mating, 15 days during mating, and throughout gestation and weaning. No adverse effects on fertility NOAEL: 100 mg/kg/day LOAEL: not established as highest dose tested did not produce adverse effects	European Chemicals Bureau, 2002	Reported in a secondary source. Results may be weighted less heavily due to the fact that the highest dose tested did not produce parental toxicity. In addition, individual data were not available (only a summary provided in secondary source).			

	Decabromodiphenyl Ether CASRN 1163-19-5			
PROPERTY/ENDPO	OINT	DATA	REFERENCE	DATA QUALITY
	(I	Oral gavage study in male CD-1 mice (50/group) Doses: 0, 10, 100, 500 or 1500 mg/kg-day on PNDs 21-70	EPA, 2008	Study details reported in a secondary source.
	c r	Reduced amplitude of sperm lateral head displacement, reduced sperm mitochondrial membrane potential, ancreased sperm H2O2 generation.		
	\mathbf{I}	NOAEL: 100 mg/kg-day LOAEL: 500 mg/kg-day		
	i		NTP, 1986; European Chemicals Bureau, 2002	Guideline studies reported in a secondary source.
	ĥ	produce adverse macroscopic or histological changes in the testes, prostate ovaries, or uterus.		
	I 5	Doses: 0, 3,100, 6,200, 12,500, 25,000, 50,000 ppm (13 week study) or 0, 25,000 pr 50,000 ppm (2 year studies)		
Developmental Effects	I G r	HIGH: A number of rodent development published and are listed below. The haza conservative NOAEL and LOAEL values reduced thyroid hormone levels and abnormance.	rd designation for this endpoint was in the located studies. The adveroimal behavior activity. This alig	vas assigned based upon the most rse effects in these studies were
-		published by EPA's Integrated Risk Info	rmation System (IRIS).	.
Reproducti Developme Screen	on/ ntal Toxicity			No data located.
Combined with Repro	Repeated Dose duction/ ntal Toxicity			No data located.

Decabromodiphenyl Ether CASRN 1163-19-5				
PROPERTY/ENDPOINT	DATA	REFERENCE	DATA QUALITY	
	Oral gavage study in pregnant Sprague Dawley rats (n = 20) Dose: 0, 10, 100 or 1,000 mg decabromodiphenyl ether/kg body weight/day Study duration: GD 6-15 Statistically significant increase in resorptions (10 mg/kg/day) No gross external abnormalities. Significant increase in the numbers of litters with subcutaneous edema and delayed ossification of normally developed bones of the skull (1,000 mg/kg/day) NOAEL (maternal) = 1,000 mg/kg/day LOAEL (conceptus) = 10 mg/kg/d		Study results may be weighted less heavily due to the low compound purity; test substance identified as a commercial mixture (77.4% decabromodiphenyl ether, 21.8% nonabromodiphenyl ether, 0.8% octabromodiphenyl ether) used in the study), which is lower than the purity of the products currently supplied in the EU. Study details reported in a secondary source.	

Decabromodiphenyl Ether CASRN 1163-19-5				
PROPERTY/ENDPOINT	DATA	REFERENCE	DATA QUALITY	
	Oral gavage study in pregnant Sprague	European Chemicals Bureau, 2002; EPA, 2008	Guideline study in accordance with GLP procedures. Study details reported in a secondary source.	

Decabromodiphenyl Ether CASRN 1163-19-5				
PROPERTY/ENDPOINT	DATA	REFERENCE	DATA QUALITY	
	Oral gavage (corn oil) study in rats, 0, 100, 300, 1,000 mg/kg/day, (half exposed GD6-20, other half exposed GD6-through LD 4).	Biesemeier et al. 2010	LOAEL not identified.	
	No maternal treatment-related effects on mortality, clinical signs of toxicity, body weight, body weight gain, or food consumption.			
	No effects on gestational or litter parameters (mean gestational length, mean number of pups born, percentage of males at birth, mean live litter size, postnatal			
	survival, mean offspring body weight and weight gains through PND 21). NOAEL = 1,000 mg/kg/day (highest dose tested)			
	Rat, neurodevelopmental study, oral (gavage) administered 0, 1, 10, 100, or 1,000 mg/kg/day, GD 6 through weaning.	Biesemeier et al. 2011	LOAEL not identified.	
	No treatment-related neurobehavioral effects were observed (startle response, learning, and memory tests assessed); No changes in were reported in motor activity evaluations at 2,4, or 6 months of			
	activity evaluations at 2,4, or 6 months of age; No neuropathological or morphometric changes reported.			
	NOAEL = 1,000 mg/kg/day (highest dose tested)			

	Decabromodiphenyl Ether CASRN 1163-19-5			
PROPERTY/ENDPOINT	DATA	REFERENCE	DATA QUALITY	
Postnatal Exposure	Evaluation of locomotor activity in C57BL6/J mice Dose: 0, 6 or 20 mg/kg on PNDs 2-15 with observation after placement in a novel environment on PND70 No adverse effects on developmental endpoints (on pinnae detachment, incisor eruption, eye opening, vaginal opening or testes descent). Declined locomotor activity in males and females on PND70 (decline was significantly different for males at 6 and 20 mg/kg compared to controls); Decreased % of pups performing the palpebral reflex on PND 14, increased struggling behavior (males) on PND20, decreased T4 levels (males) on PND70. NOAEL: not established LOAEL: 6 mg/kg-day (based on decreased T4 levels in male mice and effects on locomotor activity in male mice on PND 70	EPA, 2008; Washington DOE, 2008	Study details reported in a secondary source.	

Decabromodiphenyl Ether CASRN 1163-19-5				
PROPERTY/ENDPOINT	DATA	REFERENCE	DATA QUALITY	
	Single dose gavage in male Sprague Dawley rats (20 rats from 3-5 litters/group) Doses: 0, 6.7 or 20.1 mg/kg on PND3 Dose-related disruption in habituation (changes in locomotion, rearing, total activity) at both doses.	EPA, 2008	Each dose administered a single time; not a guideline study. Study details reported in a secondary source.	
	NOAEL: Not established LOAEL: 6.7 mg/kg			
	NMRI male mice (10 mice from 3-5 litters/group) gavaged with decabromodiphenyl ether (99% pure) at 0, 2.22, or 20.1 mg/kg on PNDs3-19 or 0, 1.34, 13.4 or 20.1 mg/kg on PND10. Dose-related disruption in habituation (changes in locomotion, rearing, total activity) at 2, 4, and 6 months following exposure to 20.1 mg/kg on PND3. NOAEL (NMRI mice): 2.22 mg/kg LOAEL (NMRI mice: 20.1 mg/kg	EPA, 2008	Each dose administered a single time; not a guideline study. Study details reported in a secondary source.	
Neurotoxicity	HIGH: A number of rodent development published and are listed below. The haza conservative NOAEL and LOAEL value reduced thyroid hormone levels and abno published by EPA's Integrated Risk Info	rd designation for this endpoint is in the located studies. The adveormal behavior activity. This alig	was assigned based upon the most rse effects in these studies were	
Neurotoxicity Screeni Battery (Adult)		(No data located.	

	Decabromodiphenyl Ether CASI	RN 1163-19-5	
PROPERTY/ENDPOINT	DATA	REFERENCE	DATA QUALITY
Developmental Neurotoxicity C.S. Developmental Neurotoxicity C.S. Developmental Neurotoxicity C.S. Developmental Neurotoxicity No. Services Inc. Servic	valuation of locomotor activity in	EPA, 2008; Washington DOE, 2008	Study details reported in a secondary source.

	Decabromodiphenyl Ether CASRN 1163-19-5			
PROPERTY/ENDPOINT	DATA	REFERENCE	DATA QUALITY	
	DATA Single dose gavage in male Sprague Dawley rats (20 rats from 3-5 litters/group) Doses: 0, 6.7 or 20.1 mg/kg on PND3 Dose-related disruption in habituation (changes in locomotion, rearing, total activity) at both doses at 2,4, and 6 months of age. NOAEL: not established LOAEL: 6.7 mg/kg Rat, neurodevelopmental study, oral (gavage) administered 0, 1, 10, 100, or 1,000 mg/kg/day, GD 6 through weaning; No treatment-related neurobehavioral effects were observed (startle response, learning, and memory tests assessed); No changes in were reported in motor	REFERENCE EPA, 2008	Each dose administered a single time; not a guideline study. Study details reported in a secondary source. A LOAEL was not identified.	

Decabromodiphenyl Ether CASRN 1163-19-5				
PROPERTY/ENDPOINT	DATA	REFERENCE	DATA QUALITY	
	NMRI male mice (10 mice from 3-5	European Chemicals Bureau,	Each dose administered a single	
	litters/group) gavaged with	2002; EPA, 2008	time; not guideline study. Study	
	decabromodiphenyl ether (99% pure) at 0,		details reported in a secondary	
	2.22, or 20.1 mg/kg on PNDs 3 and 19 or		source.	
	0, 1.34, 13.4 or 20.1 mg/kg on PND 10			
	Dose-related disruption in habituation			
	(changes in locomotion, rearing, total			
	activity) at 2, 4, and 6 months following			
	exposure to 20.1 mg/kg on PND3.			
	NOAEL (NMRI mice): 2.22 mg/kg			
	LOAEL (NMRI mice: 20.1 mg/kg			

Decabromodiphenyl Ether CASRN 1163-19-5				
PROPERTY/ENDPOINT	DATA	REFERENCE	DATA QUALITY	
Repeated Dose Effects	MODERATE: Based on a LOAEL of 80 oral exposure in rats. A NOAEL was not mg/kg/day yields uncertainty to the dose appear consistent with the observed chro	established in the 2-year carcinos levels where adverse effects may	genicity study. The LOAEL of 3,200 begin. These subchronic effects	
	30-day dietary study in male Sprague-Dawley rats (number/group not specified) Doses: 0, 100, 1,000, 10,000 ppm (~0, 8, 80, 800 mg/kg/day) Enlarged livers (1,000 ppm); thyroid hyperplasia (1,000 and 10,000 ppm); hepatic centrilobular cytoplasmic enlargement and vacuolisation and renal hyaline degenerative cytoplasmic changes (10,000 ppm). No clinical signs of toxicity and no adverse effects on food consumption, body weight, organ weight or hematological/urinary parameters. NOAEL: 100 ppm (8 mg/kg/day) LOAEL: 1,000 ppm (80 mg/kg/day) based on incidence of enlarged livers	2002; EPA, 2008	Results may be weighted less heavily due to the low compound purity (77.4% decabromodiphenyl ether - 21.8% nonabromodiphenyl oxide) used in the study, which is lower than the purity of the products currently supplied in the EU; study details reported in a secondary source.	

	Decabromodiphenyl Ether CASRN 1163-19-5			
PROPERTY/ENDPOINT	DATA	REFERENCE	DATA QUALITY	
	14-day dietary study in B6C3F1 mice and	European Chemicals Bureau,	Guideline study in accordance with	
	F344/N rats (5/sex/group).	2002; Maine, unpublished; EPA,	GLP procedures; study details	
	Doses: 0, 5,000, 10,000, 20,000, 50,000,	2008	reported in a secondary source.	
	or 100,000 ppm decabromodiphenyl			
	ether (99% purity).			
	Estimated average doses:			
	Mice: 0, 1,027, 2,143, 4,246, 10,536, or			
	20,994 mg/kg-day in male mice and 0,			
	1,146, 2,286, 4,627, 11,348, or 23,077			
	mg/kg-day in female mice.			
	Rats: 0, 472, 928, 1,846, 4,569, or 9,326			
	mg/kg-day in male rats and 0, 538, 1,061,			
	2,137, 5,323, or 10,853 mg/kg-day in			
	female rats.			
	No adverse effects on health, survival body			
	weight, clinical signs or gross pathology.			
	NOATH () 20 004 () 1			
	NOAEL (mice): 20,994 mg/kg-day in male			
	mice and 23,077 mg/kg-day in female mice			
	LOAEL: Not established, as highest dose			
	tested did not produce adverse effects			
	NOAEL (****), 0.226 // 1 1 1			
	NOAEL(rats): 9,326 mg/kg-day in male			
	rats and 10,853 mg/kg-day in female rats			
	LOAEL: Not established, as highest dose			
	tested did not produce adverse effects			

	Decabromodiphenyl Ether CASRN 1163-19-5			
PROPERTY/ENDPOINT	DATA	REFERENCE	DATA QUALITY	
	13-week dietary study in B6C3F1 mice and		Guideline study in accordance with	
	F344/N rats (10/sex/group)	2002; Maine, unpublished; EPA,	GLP procedures; study details	
	Doses: 0, 3,100, 6,200, 12,500, 25,000,	2008	reported in a secondary source.	
	50,000 ppm			
	Estimated average doses:			
	Mice: 0, 666, 1,355, 2,659, 5,278, or			
	10,233 mg/kg-day in males and 0, 702,			
	1,437, 2,899, 5,687, or 11,566 mg/kg-day			
	in females			
	Rats: 0, 191, 372, 781, 1,536, or 3,066			
	mg/kg-day in male rats and 0, 238, 504,			
	967, 1,955, or 3,944 mg/kg-day in female			
	rats			
	No adverse effects on health, survival body			
	weight, clinical signs or gross pathology.			
	NOAEL (mice): 10,233 mg/kg-day in			
	males and 11,566 mg/kg-day in females			
	LOAEL (mice): Not established, as highest			
	dose tested did not produce adverse effects			
	NOAEL (rats): 3,066 mg/kg-day in male			
	rats and 3,944 mg/kg-day in female rats			
	LOAEL (rats): Not established, as highest			
	dose tested did not produce adverse effects			

Decabromodiphenyl Ether CASRN 1163-19-5			
PROPERTY/ENDPOINT	DATA	REFERENCE	DATA QUALITY
	28-day dietary study in F344/N rats	European Chemicals Bureau, 2002; EPA, 2008	Guideline study; study details reported in a secondary source.
	NOAEL: 1,000 ppm (70 or 80 mg/kg-day for males and females, respectively) LOAEL: Not established, as highest dose tested did not produce adverse effects		



Decabromodiphenyl Ether CASRN 1163-19-5				
PROPERTY/ENDPOINT	DATA	REFERENCE	DATA QUALITY	
	2-year carcinogenicity study (dietary) in B6C3F1 mice (50/sex/group)	European Chemicals Bureau, 2002; EPA, 2008	Guideline study in accordance with GLP procedures; study details	
	Doses: 0, 25,000, 50,000 ppm		reported in a secondary source.	
	Average daily consumption:			
	Males: 0, 3,200 and 6,650 mg/kg/day			
	Females: 0, 3,760 and 7,780 mg/kg/day			
	Increased incidence of granulomas in the			
	liver (25,000 ppm, males); centrilobular			
	hypertrophy with enlarged hepatocytes			
	with frothy vacuolated cytoplasm (25,000			
	and 50,000 ppm, males); follicular cell			
	hyperplasia of the thyroid gland (25,000			
	and 50,000 ppm, males); increased			
	incidence of stomach ulcers (50,000 ppm,			
	females)			
	No clinical signs of toxicity and no adverse			
	effects on survival, food consumption or			
	body weight.			
	NOAEL: Not established			
	LOAEL: 25,000 ppm (3,200 mg/kg-day)			
	based on increased incidence of non			
	neoplastic lesions in several tissues			

Decabromodiphenyl Ether CASRN 1163-19-5			
PROPERTY/ENDPOINT	DATA	REFERENCE	DATA QUALITY
PROPERTY/ENDPOINT	2-year carcinogenicity study (dietary) in Fisher 344/N rats (50/sex/group) Doses: 0, 25,000, 50,000 ppm Average daily consumption: Males: 0, 1,120 and 2,240 mg/kg Females: 0, 1,200 and 2,550 mg/kg Increased incidence of thrombosis and degeneration in the liver without foci of necrosis associated, fibrosis of the spleen and lymphoid hyperplasia of the mandibular lymph nodes (50,000 ppm, males); hematopoiesis in the spleen (25,000 and 50,000, female); acanthosis of the fore stomach (25,000 and 50,000, males); dose dependent decreased incidence of C-cell hyperplasia of the thyroid gland (males). No clinical signs of toxicity and no compound-related effects on survival NOAEL (systemic): 25,000 ppm (1,120 mg/kg-day) based on neoplastic lesions, degeneration in the liver, spleen fibrosis, lymphoid hyperplasia of the mandibular lymph nodes LOAEL (local effects): 25,000 ppm (1,120 mg/kg-day) based on the slight increase in fore stomach acanthosis	European Chemicals Bureau, 2002; EPA, 2008	Guideline study in accordance with GLP procedures; study details reported in a secondary source.

Decabromodiphenyl Ether CASRN 1163-19-5			
PROPERTY/ENDPOINT	DATA	REFERENCE	DATA QUALITY
	4-day oral gavage study in Long-Evans female weanling rats (8/group). Doses: 0, 0.3, 1, 3, 10, 30, 60 or 100 mg/kg-day No dose-related effects on body weight, liver weight or changes in T3 or T4 levels.	EPA, 2008	A 4-day exposure study may not a good indicator of chronic exposure effects; study details reported in a secondary source.
	NOAEL: 100 mg/kg/day LOAEL: not established, as highest dose tested did not produce adverse effects		
Skin Sensitization	LOW: Based on negative results for skin		
Skin Sensitization	Negative, guinea pigs Negative, human volunteers	European Chemicals Bureau, 2002 European Chemicals Bureau, 2002	study was performed using a mixture of polybrominated diphenyl oxides (commercial octaBDE) which comprised of <3% decabromodiphenyl ether.
		European Chemicais Bureau, 2002	concentrations tested were very low (2-5%).
Respiratory Sensitization	No data located.		
Respiratory Sensitization	TOW D		No data located.
Eye Irritation Eye Irritation	LOW: Decabromodiphenyl ether is a mil Transient, mild irritation, rabbits (reversible in 48 hours)	European Chemicals Bureau, 2002	Reported in a secondary source; guideline study in accordance with GLP procedures.
Dermal Irritation	LOW: Decabromodiphenyl ether is a slig		
Dermal Irritation	Non-irritant, rabbit Slight irritation, human volunteers	European Chemicals Bureau, 2002 European Chemicals Bureau, 2002	guideline study using commercial decabromodiphenyl ether as dry solid.

Decabromodiphenyl Ether CASRN 1163-19-5				
PROPERTY/ENDPOINT	DATA	REFERENCE	DATA QUALITY	
Endocrine Activity	Limited studies were located on the ability of decabromodiphenyl ether to interact with the endocrine system. However, some metabolites of decabromodiphenyl ether are known to produce estrogenic effects. In addition, decabromodiphenyl ether is listed as a potential endocrine disrupter on the EU Priority List of Suspected Endocrine Disrupters and on the Red List of chemicals.			
	 Pimephales promelas (fathead minnows) fed 0.16 μg/g BDE-209 for 28 days. Reduced rates of outer and inner ring deiodination of thyroxine (74%). Significantly increased thyroid follicular epithelial cell heights 	Noyes et al., 2011	Study details from primary source.	
	Ongoing unpublished studies at the University of Southern Maine indicate effects on blood concentrations of hormone T_4 in male mice and no effects on treated females.	Maine, unpublished	This is an ongoing study at the University of Southern Maine. No definitive conclusions regarding the potential for decabromodiphenyl ether to produce endocrine disruption have been made.	
	Decabromodiphenyl ether is listed as a potential endocrine disruptor on the EU Priority List of Suspected Endocrine Disruptors.	European Commission, 2012	"Potential for endocrine disruption. In vitro data indicating potential for endocrine disruption in intact organisms. Also included effects invivo that may, or may not, be endocrine disruption-mediated. May include structural analyses and metabolic considerations".	

Decabromodiphenyl Ether CASRN 1163-19-5				
PROPER	RTY/ENDPOINT	DATA	REFERENCE	DATA QUALITY
Immunotoxicity		Histological changes in lymphoid organs	occurred at 2,240 mg/kg-day in a	chronic study of rats.
	Immune System Effects	In chronic dietary studies in male rats,	EPA, 2008	Study details reported in a secondary
		decabromodiphenyl ether has caused		source.
		histological changes in lymphoid organs		
		(spleen, mandibular lymph nodes) at 2,240		
		mg/kg-day.		
		No cytotoxic effects in splenocytes from	EPA, 2008	Study details reported in a secondary
		C57BL/6 mice incubated in culture with 3		source.
		μmol/L decabromodiphenyl ether (purity		
		not specified).		
		No attenuation of interleukin-2-receptor α		
		chain (CD25) expression (demonstrating a		
		lack of effect on the immune system in an		
		immunosuppressive manner).		
		ECOTOXICITY		
TGOGA P. GI		Aquatic Toxicity		
ECOSAR Class		VOVV THE LEVY AND LIKE		1 0700
Acute Toxicity		LOW: The log K _{ow} of the compound (6.2		
		therefore, no effects at saturation (NES)		
		and green algae, they were considered to		from standard protocols and
Etal. I C		resulting toxicity values that exceed the c		OECD avidalinas for couts associa
Fish LC ₅₀		Oryzias latipes 48 hour LC ₅₀ >500 mg/L	European Chemicais Bureau, 2002	OECD guidelines for acute aquatic
				toxicity (203) state that the preferred
		06 hour I C - 0 120 - 7	EDI	exposure duration is 96 hours.
		96 hour $LC_{50} = 0.129 \text{ mg/L}$	EPI	The log K _{ow} exceeds the ECOSAR cutoff value of 5.0 for acute
		(ECOSAR: neutral organics)		
		(Estimated)		endpoints and therefore, no effects at
				saturation are predicted.

Decabromodiphenyl Ether CASRN 1163-19-5				
PROPERTY/ENDPOINT	DATA	REFERENCE	DATA QUALITY	
Daphnid LC ₅₀	48 hour LC ₅₀ = 0.137 mg/L (ECOSAR: neutral organics) (Estimated)	EPI	The log K _{ow} exceeds the ECOSAR cutoff value of 5.0 for acute endpoints and therefore, no effects at saturation are predicted.	
Other Freshwater Invertebrate LC ₅₀	Mysid shrimp 96 hour LC ₅₀ = 0.006 mg/L (ECOSAR: neutral organics) (Estimated)	EPI	The log $K_{\rm ow}$ exceeds the ECOSAR cutoff value of 5.0 for acute endpoints and therefore, no effects at saturation are predicted.	
Green Algae EC ₅₀	Skeletonema costatum, Thalassiosira pseudonana 72 hour EC ₅₀ >1 mg/L		Reported in a secondary source; the reported toxicity limit exceeds the compound's water solubility.	
	<i>Chlorella sp.</i> 96 hour EC ₅₀ >1 mg/L	European Chemicals Bureau, 2002	Reported in a secondary source, the reported toxicity limit exceeds the compound's water solubility.	
	96 hour EC ₅₀ = 0.416 mg/L (ECOSAR: neutral organics) (Estimated)	EPI	The log K _{ow} exceeds the ECOSAR cutoff value of 5.0 for acute endpoints and thus, no effects at saturation are predicted.	
Chronic Aquatic Toxicity	LOW: Based on estimated values for fish therefore predicted to have no effects at		•	
Fish ChV	30-day ChV = 0.018 mg/L (ECOSAR: neutral organics) (Estimated)	EPI	The ChV value exceeds the water solubility by more than a factor of 10, and therefore, no effects at saturation are predicted.	
Daphnid ChV	ChV = 0.031 mg/L (ECOSAR: neutral organics) (Estimated)	EPI	The ChV value exceeds the water solubility by more than a factor of 10 and therefore, no effects at saturation are predicted.	
Saltwater Invertebrate ChV	Mysid shrimp ChV = 0.00015 mg/L (ECOSAR: neutral organics) (Estimated)	EPI	This chemical may not be soluble enough to measure this predicted effect.	

Decabromodiphenyl Ether CASRN 1163-19-5			
PROPERTY/ENDPOINT	DATA	REFERENCE	DATA QUALITY
Green Algae ChV	ChV = 0.324 mg/L (ECOSAR: neutral organics) (Estimated)	EPI	The ChV value exceeds the water solubility by more than a factor of 10, and therefore, no effects at saturation are predicted.
Sediment Dwelling Organisms ChV	Lumbriculus variegatus NOEC ≥5,000 mg/kg dry weight based on nominal concentrations	European Chemicals Bureau, 2002	Reported in a secondary source; guideline study (ASTM 1706-95b and OPPTS No. 850.1736). EPA-DfE has not established hazard criteria for studies based on sediment concentrations nor sediment dwelling organisms at the time of this report.
	Terrestrial Ecotoxici		
Chicken embryo toxicity	Chicken embryo $LD_{50} = 740 \text{ ng/g ww}$	Sifleet 2009	Test substance identified a BDE-209.
Earthworm Subchronic Toxicity	56-day NOEC (survival or reproduction) >4,910 mg/kg dry weight using nominal concentrations ENVIRONMENTAL F	European Chemicals Bureau, 2002	Reported in a secondary source; guideline study (OECD 207 test guideline).
Transport Henry's Law Constant	The transport evaluation for decabromodiphenyl ether is based on both estimated and experimental physical and chemical properties. Based on the Level III fugacity models incorporating the located experimental property data, decabromodiphenyl ether is expected to partition primarily to soil. It is not expected to dissociate at environmentally-relevant pHs. Decabromodiphenyl ether is expected to have low mobility in soil based on its estimated $K_{\rm oc}$. Therefore, leaching of decabromodiphenyl ether through soil to groundwater is not expected to be an important transport mechanism. Estimated volatilization half-lives for a model river indicate that it will have moderate potential to volatilize from surface water. Volatilization potential from a model lake is expected to be low. In the atmosphere, decabromodiphenyl ether is expected to exist in both the vapor and particulate phase. Vapor-phase decabromodiphenyl ether is expected to have limited potential for photodegradation. Particulate phase decabromodiphenyl ether will be removed from air by wet or dry deposition.		
Henry's Law Constant (atm-m³/mole)	4.4×10 ⁻⁴ at 25°C (Estimated)	EPI	Value was obtained from the measured vapor pressure and water solubility.

Decabromodiphenyl Ether CASRN 1163-19-5				
PROPERT	ΓΥ/ENDPOINT	DATA	REFERENCE	DATA QUALITY
	Sediment/Soil Adsorption/Desorption Coefficient – K _{oc}	2.8x10 ⁵ (Estimated)	EPI	
	Level III Fugacity Model	Air = <1% (Estimated) Water = 1.5% Soil = 63% Sediment = 35%	EPÍ	In addition to EPI estimates, these results were obtained by using the measured vapor pressure, $\log K_{\rm ow}$, and water solubility.
Persistence		VERY HIGH: The persistence concern for decabromodiphenyl ether is very high; it is not expected to degrade rapidly under aerobic conditions. Slow degradation through debromination may occur under anaerobic conditions. The anaerobic experimental results are indicative of limited removal but at very low rates that are possibly background level degradation under the test conditions. Experimental studies indicate no degradation after 2 weeks in a ready biodegradation test, but no data were located for soil or water. Results from biodegradation estimation models also suggest decabromodiphenyl ether is recalcitrant under aerobic conditions. Non-guideline experimental studies indicate decabromodiphenyl ether is capable of undergoing anaerobic biodegradation; however the removal rate also suggests very high persistence. The initially formed degradation products are also expected to be persistent. Decabromodiphenyl ether is not expected to hydrolyze in the environment based on experimental data. Experimental data indicate that decabromodiphenyl ether undergoes debromination via photolysis and metabolism to lower brominated diphenyl oxides. Data concerning the kinetics of these reactions were not readily located.		
Water		No degradation after 2 weeks (Measured) OECD Test Guideline 301C	MITI, 1998	Guideline study; reported 80% retention in water (control) and sludge. Study hypothesized that loss of compound is due to decabromodiphenyl ether converting to an intermediate product under the study conditions.
	Volatilization Half-life for Model River	7.3 hours (Estimated)	EPI	Estimation model was calculated using all applicable measured input values and the Henry's Law Constant obtained from the measured vapor pressure and water solubility.

	Decabromodiphenyl Ether CASRN 1163-19-5						
PROPE	ERTY/ENDPOINT	DATA	REFERENCE	DATA QUALITY			
	Volatilization Half-life for Model Lake	340 days (Estimated)	EPI	Estimation model was calculated using all applicable measured input values and the Henry's Law Constant obtained from the measured vapor pressure and water solubility.			
Soil	Aerobic Biodegradation			No data located.			
	Anaerobic Biodegradation	No degradation after 4 months in incubated, acclimated anaerobic sediments (Measured)	European Chemicals Bureau, 2002	Reported in a secondary source with limited study details.			
		<1% degradation after 32 weeks in anaerobic river sediments (Measured)	European Chemicals Bureau, 2002	Reported in a secondary source. Study used C-14 labeled test substance, analyzed by HPLC.			
		Decabromodiphenyl ether in sewage sludge was broken down into octa and nonaBDE; study run with and without organic chemical primers; half-life ~700 days with primers, longer without primers. (Measured)	Illinois EPA, 2007 citing Gerecke et al., 2006.	Reported in a secondary source with limited study details.			
		Breakdown to hexa- and nona-BDEs in anaerobic sediment cultures after 3.5 years. Half-life = 10 years. (Measured)	Illinois EPA, 2007 citing Nies et al. 2005	Reported in a secondary source with limited study details.			
		Rapid breakdown to nonaBDEs in anaerobic sediment cultures in the presence of organic solvents. (Measured)	Illinois EPA, 2007 citing Skoczynska et al., 2005	Reported in a secondary source with limited study details.			

Decabromodiphenyl Ether CASRN 1163-19-5					
PROPERT	Y/ENDPOINT	DATA	REFERENCE	DATA QUALITY	
		Debromination of decabromodiphenyl ether was found to occur in species specific studies with <i>Sulfurospillum multivorans</i> to hepta- and octaBDEs in the presence of trichloroethylene. Dehalococcoides species were not able to debrominate decabromodiphenyl ether. (Measured)	Illinois EPA, 2007 citing He et al., 2006	Reported in a secondary source with limited study details.	
	Soil Biodegradation w/ Product Identification			No data located.	
	Sediment/Water Biodegradation			No data located.	
Air	Atmospheric Half-life	320 days (Estimated)	EPI		
Reactivity	Photolysis	Degradation to lower brominated diphenyl ether congeners and sometimes polybrominated dibenzofurans reported under varying conditions in several laboratory studies using UV and natural sunlight. (Measured)	European Chemicals Bureau, 2002	Based on a summary of several laboratory studies under varying conditions, using UV and natural light.	
		DecaBDE absorbed into clays and organic rich sediments experienced debromination in UV and natural light. Debromination of decabromodiphenyl ether absorbed on three metal oxides did not occur. (Measured)		Reported in a secondary source with limited study details.	
		No evidence of light-mediated debromination of decabromodiphenyl ether applied to soil in sewage sludge. (Measured)	Illinois EPA, 2007 citing Sellstrom et al., 2005	Reported in a secondary source with limited study details.	
	Hydrolysis	No degradation at pH 5 and 7 at 100°C after six weeks. (Measured)	European Chemicals Bureau, 2002	Reported in a secondary source.	

Decabromodiphenyl Ether CASRN 1163-19-5					
PROPERTY/ENDPOINT	DATA	REFERENCE	DATA QUALITY		
Environmental Half-life	360 days (Estimated)	PBT Profiler, Professional judgment	Half-life estimated for the predominant compartment, as determined by EPI and the PBT Profiler methodology.		
Bioaccumulation	HIGH: Based on estimated BAF values suggesting that the potential for bioaccumulation is high and located monitoring data indicating that decabromodiphenyl ether has been detected in higher trophic level organisms. Experimental studies indicate limited uptake from food. Decabromodiphenyl ether degradation, transformation and metabolism products also contribute to the high bioaccumulation hazard designation. These compounds are lower brominated congeners and also have been detected in monitoring studies (ATSDR, 2004).				
Fish BCF	<5 to <50 (Measured) Using MITI Test; 6 week exposure in Cyprinus carpio with Decabromodiphenyl ether concentrations of 60 ppb and 6 ppb, respectively	MITI, 1998	Guideline study that may have been performed above the water solubility of the test substance.		
BAF	49,000 (Estimated)	EPI			
Metabolism in Fish	Little or no uptake from water phase exposure; limited uptake (~0.02-0.13%) observed when exposed from food, after 120-day exposure period. (Measured)	European Chemicals Bureau, 2002	Reported in a secondary source.		
	Found to be metabolized in juvenile fathead minnows and to accumulate after 28-day treatment at 9.8 µg/g food. A range of penta- to octaBDEs metabolites were detected with 2,2',4,4',5,6'-hexabromodiphenyl ether being most prevalent (Measured)		Adequate, non guideline study.		
	ENVIRONMENTAL MONITORING AN	D BIOMONITORING			
Environmental Monitoring	Detected in surface water particulates; wet and dry deposition samples; sludge and effluents from wastewater treatment plants; sediments and soils worldwide; urban, rural, and suburban atmospheric air; indoor air (HSDB, 2011).				

Decabromodiphenyl Ether CASRN 1163-19-5						
PROPERTY/ENDPOINT	DATA	REFERENCE	DATA QUALITY			
	Detected in tree bark; fish and shellfish worldwide; in cats; owl and peregrine falcon eggs in Belgium and Sweden, respectively (HSDB, 2011); peregrine falcon eggs in California (Park et al., 2009); birds of prey, herbivore and predator mammals, marine fish, marine invertebrates, marine mammals, marine/aquatic/other birds and vegetation (Canada, 2010).					
Human Biomonitoring	Detected in breast milk (HSDB, 2011). This chemical was not included in the NHANES biomonitoring report (CDC, 2011).					



ATSDR (Agency for Toxic Substances and Disease Registry). Toxicological Profile for Polybrominated Biphenyls and Polybrominated Diphenyl Ethers. U.S. Department of Health and Human Services: September 2004. http://www.atsdr.cdc.gov/toxprofiles/tp68.pdf

Biesemeier J., Beck M., Silberberg H., et al. Effects of dose, administration route, and/or vehicle on decabromodiphenyl ether concentrations in plasma of maternal, fetal, and neonatal rats and in milk of maternal rats. Drug Metab. Dispos. **2010.** 38(10):1648-1654.

Biesemeier J., Beck M., Silberberg H., et al. 2011. An oral developmental neurotoxicity study of decabromodiphenyl ether (DecaBDE) in rats. *Birth Defects Res B Dev Reprod Toxicol* 92(1):17-35 (abstract).

CDC (Centers for Disease Control and Prevention). Fourth national report on human exposure to environmental chemicals, updated tables. Department of Health and Human Services. **2011.** http://www.cdc.gov/exposurereport/pdf/Updated_Tables.pdf (accessed on May 10, 2011).

Canada, 2010. Ecological State of the Science Report on Decabromodiphenyl Ether (decaBDE) September 7, 2010. Environment Canada. Available at: http://www.ec.gc.ca/lcpe-cepa/default.asp?lang=En&n=B901A9EB&offset=9&toc=show as Sept 14, 2011.

Clean Production Action (CPA). 2009. Red List of Chemicals.

Danish Environmental Protection Agency. Health and Environmental Assessment of Alternatives to Deca-BDE in Electrical and Electronic Equipment. DHI Water and Environmental Project No. 1142. **2007**.

Darnerud PO; Erikson GS; Jóhannesson T; et al. Vilukela M. Polybrominated diphenyl ethers: Occurrence, dietary exposure, and toxicology. *Environ. Health. Perspect.* **2001**, 109(1):49-68.

EPA (Environmental Protection Agency). High Production Volume (HPV) Data Summary for benzene 1,1'-ioxybis[2,3,4,5-pentabromo (a.k.a.Decabromodiphenyl oxide, Decabromodiphenyl ether). **2005**.

EPA (Environmental Protection Agency). Toxicological Review of Decabromodiphenyl ether (BDE-209) (CAS No. 1163-19-5). In Support of Summary Information on the Integrated Risk Information System (IRIS). EPA/635/R-07/008F. **2008**.

EPA (Environmental Protection Agency). Polybrominated Diphenyl Ethers (PBDEs) Project Plan. **2006**. http://www.epa.gov/opptintr/pbde/pubs/proj-plan32906a.pdf.

EPA (Environmental Protection Agency). Polybrominated Diphenyl Ethers (PBDEs) Action Plan. **2009**. http://www.epa.gov/opptintr/existingchemicals/pubs/actionplans/pbdes_ap_2009_1230_final.pdf.

EPA (Environmental Protection Agency) Sustainable Futures. *Using NonCancer Screening within the SF Initiative*. Environmental Protection Agency: Washington DC. **2011**. http://www.epa.gov/opptintr/sf/pubs/noncan-screen.htm#systemic (accessed on February 09, 2011).

EPA (Environmental Protection Agency) Polybrominated Diphenyl Ethers (PBDEs) Action Plan Summary. Office of Pollution Prevention and Toxics. Available at: http://www.epa.gov/opptintr/existingchemicals/pubs/actionplans/pbde.html#current as of September, 15, 2011. **2009.**

EPA, 2012. Voluntary Children's Chemical Evaluation Program (VCCEP): Decabromodiphenyl Ether (A.K.A. Decabromodiphenyl Oxide (DBDPO). CAS # 1163-19-5. Available at: http://www.epa.gov/oppt/vccep/pubs/chem21.html

EPI (*EPIWIN/EPISUITE*) Estimations Programs Interface for Windows, Version 4.0. U.S. Environmental Protection Agency: Washington D.C. http://www.epa.gov/opptintr/exposure/.

European Chemicals Bureau. EU Risk Assessment Report for Bis(Pentabromophenyl) Ether. CAS No. 1163-19-5. EINECS No. 214-604-9. **2002**.

European Chemicals Bureau. IUCLID Dataset: Bis(Pentabromophenyl) Ether. **2000**. http://ecb.jrc.ec.europa.eu/esis/ (accessed on March 1, 2011).

European Commission. EU priority list of suspected endocrine disruptors. 2012. http://ec.europa.eu/environment/endocrine/strategy/substances_en.htm#priority_list (accessed April, 2012).

Fu, J; Suuberg, E.M. Vapor pressure of solid polybrominated diphenyl ethers determined via Knudsen effusion method. *Environ. Sci. Technol.* **2011**, 30:2216-2219.

German Federal Ministry of the Environment. Substituting Environmentally Relevant Flame Retardants: Assessment Fundamentals: Results and summary overview. Berlin, Germany: Federal Environmental Agency (Umweltbundesamt), June 2001.

HSDB, 2011. Decabromodipheyl ether (CASRN: 1163-19-5). Hazardous Substances Data Bank. Database if the National Library of Medicine's TOXNET system. http://toxnet.nlm.nih.gov. (Accessed on July 18, 2011).

Illinois Environmental Protection Agency. Report on alternatives to the flame retardant decaBDE: evaluation of toxicity, availability, affordability, and fire safety issues: A report to the governor and the general assembly. **2007**. Citing:

Ahn M-Y, Filley TR, Jafvert CT, et al. Photodegradation of decabromodiphenyl ether adsorbed onto clay minerals, metal oxides, and sediment. *Environ. Sci. Technol.* **2006**, 40: 215-220;

Sellstrom U, DeWit CA, Lundgren N, et al. Effect of sewage-sludge application on concentrations of higher-brominated diphenyl ethers in soil and earthworms. *Environ. Sci. Technol.* **2005**, 39: 9064-9070;

Gerecke AC, Giger W, Hartmann PC, et al. Anaerobic degradation of brominated flame retardants in sewage sludge. *Chemosphere* **2006**, 64: 311-317;

Skoczynska E, Zegers B, deVoogt P, et al. Reductive debromination of polybrominated diphenyl ethers (PBDEs) by anaerobic sediment microorganisms. *Organohal. Comp.* **2005**, 67: 572-574;

He J, Robrock KR, and Alverez-Cohen L. Microbial reductive debromination of polybrominated diphenyl ethers (PBDEs). *Environ. Sci. Technol.* **2006**, 40: 4429-4434;

Nies L, Ahn M-Y, Filley T, et al. Progress Report: Anaerobic microbial reductive debromination of polybrominated diphenyl ethers. U.S. EPA National Center for Environmental Research. EPA Grant No. R830251. **2005**.

Lide, D.R. CRC Handbook of Chemistry and Physics 88TH Edition 2007-2008. CRC Press, Taylor & Francis, Boca Raton, FL, p. 3-134. **2008**.

Maine, unpublished. Decabromodiphenyl Ether Flame Retardant in Plastic Pallets. A Safer Alternatives Assessment Maine Department of Environmental Protection; Maine Center for Disease Control & Prevention.

MITI. Biodegradation and bioaccumulation data of existing chemicals based on the CSCL Japan. Compiled under the supervision of Chemical Products Safety Division, Basic Industries Bureau, Ministry of International Trade & Industry, Japan; Chemicals Inspection & Testing Institute, Japan. Ed.; Japan Chemical Industry Ecology- Toxicology & Information Center. 1998.

NAS (National Academy of Sciences) Toxicological risks of selected flame-retardant chemicals. Washington, DC: The National Academies Press, p. 131-145. **2000.** http://www.nap.edu/openbook.php?record_id=9841&page=139#p2000a45a9960139001 (accessed June 23, 2008).

Noyes, P; Hinton, D; Stapleton H. Accumulation and debromination of decabromodiphenyl 1 ether (BDE-209) in juvenile fathead minnows (*Pimephales promelas*) induces thyroid disruption and liver alterations. *Toxicol. Sci.* In Press. **2011**.

NTP. Toxicology and carcinogenesis studies of decabromodiphenyl oxide (CAS NO. 1163-19-5) in F344/N rats and B6C3F1 mice (feed studies). National Toxicology Program, Research Triangle Park, NC. NIH Publication No. 83-2565. **1986**.

Park, J; Holden, A; Chu, V; et al. Time-trends and congener profiles of PBDEs and PCBs in California Peregrine Falcons (Falco peregrinus). *Environ. Sci. Technol.* 43 (23):8744–8751. **2009.**

PBT Profiler *Persistent (P), Bioaccumulative (B), and Toxic (T) Chemical (PBT) Profiler.* U.S. Environmental Protection Agency: Washington D.C. www.pbtprofiler.net.

Sifleet S. Toxicology of decabromodiphenyl ether in avian embryos: disposition of the flame retardant BDE-209 in yolk-injected chicken embryos (*Gallus gallus*). **2009.** A thesis presented to the Faculty of the School of Marine Science; College of William and Mary, Virginia; Master of Science thesis. http://web.vims.edu/library/Theses/Sifleet09.pdf

Washington Department of Ecology. Alternatives to Deca-BDE in Televisions and Computers and Residential Furniture. Implementation of RCW 70.76: Identifying safer and technically feasible alternatives to the flame retardant called Deca-BDE used in the electronic enclosures of televisions and computers and in residential upholstered furniture Final report. Department of Ecology Publication No. 09-07-041; Department of Health Publication No. 334-181. **2008**. Available at: http://www.ecy.wa.gov/biblio/0907041.html.

Ethylene Bis-Tetrabromophthalimide (EBTBP)

Screening Level Hazard Summary

This table only contains information regarding the inherent hazards of flame retardant chemicals. Evaluation of risk considers both the hazard and exposure associated with substance including combustion and degradation byproducts. The caveats listed in the legend and footnote sections must be taken into account when interpreting the hazard information in the table below.

VL = Very Low hazard L = Low hazard M = Moderate hazard H = High hazard VH = Very High hazard — Endpoints in colored text (VL, L, M, H, and VH) were assigned based on empirical data. Endpoints in black italics (VL, L, M, H, and VH) were assigned using values from estimation software and professional judgment. § Based on analogy to experimental data for a structurally similar compound.

			Human Health Effects				iatic icity		nmental ate							
Chemical	CASRN	Acute Toxicity	Carcinogenicity	Genotoxicity	Reproductive	Developmental	Neurological	Repeated Dose	Skin Sensitization	Respiratory Sensitization	Eye Irritation	Dermal Irritation	Acute	Chronic	Persistence	Bioaccumulation
Ethylene Bis-Tetrabromophthalimide	32588-76-4	L	M^{\S}	L	L	L	<i>M</i> [§]	L	L		VL	VL	L	L	VH	Н

Ethylene Bis-Tetrabromophthalimide (EBTBP)

Br O Br Br Br O Br

CASRN: 32588-76-4

MW: 951.5

 $MF: C_{18}H_4Br_8N_2O_4$

Physical Forms: Solid

Neat:

Use: Flame retardant

SMILES: O=C1N(C(=O)c2c(c(c(c(c12)Br)Br)Br)Br)Br)Br)CCN1C(=O)c2c(c(c(c(c2Br)Br)Br)Br)C1=O

Synonyms: 1H-Isoindole-1,3(2H)-dione, 2,2'-(1,2-ethanediyl)bis[4,5,6,7-tetrabromo- (TSCA Inventory); Saytex BT 93; Ethylene bis(tetrabromophthalimide); 2,2'-(1,2-Ethanediyl)bis(4,5,6,7-tetrabromo-1H-isoindole-1,3(2H)-dione); N,N'-Ethylenebis(3,4,5,6-tetrabromophthalimide)

Chemical Considerations: This alternative is a discrete organic chemical with a MW below 1000. EPI v 4.1 was used to estimate physical-chemical and fate values. No measured values were incorporated due to an absence of experimental data.

Polymeric: No

Oligomers: Not applicable

Metabolites, Degradates and Transformation Products: None

Analog: Decabromodiphenyl ether (1163-19-5) and other confidential analogs

Endpoint(s) using analog values: Neurotoxicity; Carcinogenicity

Analog Structure:

Decabromodiphenyl ether 1163-19-5

Additional analogs are confidential and cannot be suitably represented here.

Structural Alerts: None identified

Risk Phrases: Not classified by Annex I Directive 67/548/EEC & IUCLID (Pakalin, 2007)

Hazard and Risk Assessments: Risk assessment completed for Ethylene bis-tetrabromophthalimide (EBTBP) by Denmark in 2007 (Stuer-Lauridsen, 2007) and a dossier was completed by Albemarle Corporation for EPA's High Production Program (HPV, 2008).

U.S. EPA TSCA Regulatory Status: This chemical is listed on the non-confidential Toxic Substances Control Act (TSCA) Inventory.

Ethylene Bis-Tetrabromophthalimide CASRN 32588-76-4							
PROPERTY/ENDPOINT	DATA	REFERENCE	DATA QUALITY				
PHYSICAL/CHEMICAL PROPERTIES							
Melting Point (°C)	446 (Measured)	NIEHS, 1999	Non guideline study, yet established method considered sufficient for a screening assessment.				
Boiling Point (°C)	>300 (Estimated)	EPI; EPA, 1999	Cutoff value for high boiling point compounds according to HPV assessment guidance.				
Vapor Pressure (mm Hg)	<10 ⁻⁸ (Estimated)	EPI; EPA, 2011	Cutoff value for non volatile compounds according to SF assessment guidance.				
Water Solubility (mg/L)	<10 ⁻³ (Estimated)	EPI; EPA, 1999	Cutoff value for non soluble compounds according to HPV assessment guidance.				
$\operatorname{Log} \mathbf{K}_{\operatorname{ow}}$	9.8 (Estimated)	EPI; EPA, 2011	Near cutoff value for non soluble compounds according to SF assessment guidance.				
Flammability (Flash Point)	Non flammable (Estimated)	Professional judgment	No experimental data located; based on its use as a flame retardant.				
Explosivity	Not expected to form explosive mixtures with air (Estimated)	Professional judgment	No experimental data located; based on its use as a flame retardant.				
Pyrolysis			No data located.				
рН	Not applicable	Professional judgment	Does not contain functional groups that are expected to ionize under environmental conditions.				
pK_b	5.48 (Estimated)	SPARC					
	HUMAN HEALTH EF						
Toxicokinetics	Ethylene bis-tetrabromophthalimide as						
	exposure and is expected to have poor a tetrabromophthalimide is distributed t						
	primarily in the feces and urine. There						
Dermal Absorption in vitro			No data located.				

	Ethylene Bis-Tetrabromophthalimide CASRN 32588-76-4							
PROPE	RTY/ENDPOINT	DATA	REFERENCE	DATA QUALITY				
Absorption, Distribution, Metabolism & Excretion	Oral, Dermal or Inhaled	No absorption through all routes as neat material; poor absorption through all routes when in solution	Professional judgment	Based on closely related confidential analogs with similar structures, functional groups, and physical/chemical properties.				
		Rat, oral (gavage), 14-day exposure to 14C-labelled BT93; excreted primarily in the feces (65% of total dose) and urine (15% of total dose); minor amounts of 14C-label was found in tissues, but dissipated within the 30-day withdrawal period.	NIEHS 1999; IUCLID 2000	Reported in a secondary source with limited study details.				
Acute Mammalia	an Toxicity	LOW: Based on acute oral and dermal LD ₅₀ values of >2000 mg/kg and the inhalation LC ₅₀ value of >20 mg/L.						
Acute Lethality	Oral	Rat oral LD ₅₀ >5,000 mg/kg Rat oral LD ₅₀ >7,500 mg/kg	IUCLID 2000 NIEHS 1999; HPV 2008	Reported in a secondary source; limited study details provided. Reported in a secondary source; some study details provided.				
	Dermal	Rabbit dermal LD ₅₀ >2,000 mg/kg	IUCLID 2000	Reported in a secondary source; some study details provided.				
	Inhalation	Rat inhalation 1 hr LC ₅₀ >203 mg/L	NIEHS 1999; IUCLID 2000	Reported in a secondary source; limited study details provided; not the preferred 4-hour exposure.				
Other Acute Effects		Rat 1-hour inhalation to a dust atmosphere of ehtylenebis (tetrabromophthalimide) of 4,500 ± 3,000 mg/m³ resulted in dyspnea, and dry, red, brown matter around the muzzle. There were no changes in body weight gain during a 14-day observation period. LOAEL = 4,500± 3,000 mg/m³	NIEHS 1999	Reported in a secondary source; limited study details provided; the rats were only exposed to one concentration of the test substance and the mean concentration the rats were exposed to was quite variable, as indicated by a large standard deviation.				

		Ethylene Bis-Tetrabromophthalimide	e CASRN 32588-76-4		
PROPE	RTY/ENDPOINT	DATA	REFERENCE	DATA QUALITY	
Carcinogenicity		MODERATE: Estimated to have a marginal potential for carcinogenicity based on professional judgment. There is potential for carcinogenicity estimated based on the high potential for bioaccumulation and potential for expression of adverse effects in longer term studies. No experimental carcinogenicity data regarding exposure to ethylene bis-tetrabromophthalimide were located.			
	OncoLogic Results			Not amenable to available estimation method.	
	Carcinogenicity (Rat and Mouse)	Marginal potential for oncogenicity. (Estimated by analogy)	Professional judgment	Based on closely related confidential analogs with similar structures, functional groups, and physical/chemical properties.	
		Potential for carcinogenicity; increased incidence of neoplastic nodules of the liver in rats; equivocal evidence of increased incidences of hepatocellular adenomas or carcinomas and thyroid gland follicular cell adenomas or carcinomas in male mice. (Estimated by analogy)	Professional judgment	Estimated based on the high potential for bioaccumulation and by analogy to observations on decabromodiphenyl ether where adverse effects were not present in 90-day studies but were expressed following chronic exposure in a NTP study.	
	Combined Chronic Toxicity/ Carcinogenicity	(Zeathanda ey allangy)		No data located.	
Genotoxicity	, , , , , , , , , , , , , , , , , , ,	LOW: Ethylene bis-tetrabromophthalin aberrations in mammalian cells in vitro.		ncterial cells or chromosomal	
	Gene Mutation in vitro	Negative, <i>S. typhimurium</i> TA98, TA100, TA1535, TA1537, TA1538; <i>E. coli</i> WP2uvrA with and without metabolic activation.	NIEHS 1999; IUCLID 2000; HPV 2008; CCRIS 2011; NTP 2011	Reported in secondary sources; sufficient study details provided.	
		Negative, <i>S. typhimurium</i> TA98, TA1535, TA1537 with and without metabolic activation.	Zeiger et al. 1985	Reported in a primary source; adequate study details provided.	
		Negative, <i>S. typhimurium</i> TA98, TA100, TA1535, TA1537, TA1538; <i>S. cerevisiae</i> D4 with and without metabolic activation.	NIEHS 1999; IUCLID 2000; HPV 2008	Reported in a secondary source; sufficient study details provided.	
	Gene Mutation in vivo			No data located.	

Ethylene Bis-Tetrabromophthalimide CASRN 32588-76-4						
PROPERTY/ENDPOINT	DATA	REFERENCE	DATA QUALITY			
Chromosomal Aberrations in vitro	Negative, Chinese hamster ovary (CHO) cells with and without metabolic activation.	HPV 2008	Reported in a secondary source; sufficient study details provided.			
Chromosomal Aberrations in vivo			No data located.			
DNA Damage and Repair			No data located.			
Other (Mitotic Gene Conversion)			No data located.			
Reproductive Effects	LOW: Based on professional judgment	, there is no potential for reproduc	ctive toxicity.			
Reproduction/ Developmental Toxic Screen Combined Repeated Dose with Reproduct Developmental Toxic Screen Reproduction and Fertility Effects	ion/ ity Low potential for reproductive toxicity. (Estimated)	Expert judgment	Estimated based on expert judgment.			
Developmental Effects	LOW: Ethylene bis-tetrabromophthalingestational exposure at oral doses as hig no potential for developmental toxicity.	gh as 1,000 mg/kg bw-day. Based o				
Reproduction/ Developmental Toxic Screen	There is no evidence of developmental toxicity (Estimated by analogy)	Professional judgment	Based on closely related confidential analogs with similar structures, functional groups, and physical/chemical properties.			
Combined Repeated Dose with Reproduct Developmental Toxic Screen			No data located.			

Ethylene Bis-Tetrabromophthalimide CASRN 32588-76-4							
DATA	REFERENCE	DATA QUALITY					
Sprague-Dawley rats (25/group) were administered ethylene bistetrabromophthalimide by gavage at 0, 100, 500, 1,000 mg/kg bw-day on GD 6-15. There were no treatment-related effects on maternal survival, body weight gains, food consumption. There were no treatment-related changes in intrauterine survival and fetal weight, and no changes in the incidence of developmental malformations and variations compared to controls Parental toxicity: NOAEL >1,000 mg/kg bw-day (highest dose tested) Reproductive toxicity: NOAEL >1,000 mg/kg bw-day (highest	NIEHS 1999; IUCLID 2000; HPV 2008	Reported in secondary sources; sufficient study details provided; follows OECD guidelines. The study is in accordance with EPA OPPTS method 870.3700.					
	DATA Sprague-Dawley rats (25/group) were administered ethylene bistetrabromophthalimide by gavage at 0, 100, 500, 1,000 mg/kg bw-day on GD 6-15. There were no treatment-related effects on maternal survival, body weight gains, food consumption. There were no treatment-related changes in intrauterine survival and fetal weight, and no changes in the incidence of developmental malformations and variations compared to controls Parental toxicity: NOAEL >1,000 mg/kg bw-day (highest dose tested) Reproductive toxicity:	Sprague-Dawley rats (25/group) were administered ethylene bistetrabromophthalimide by gavage at 0, 100, 500, 1,000 mg/kg bw-day on GD 6-15. There were no treatment-related effects on maternal survival, body weight gains, food consumption. There were no treatment-related changes in intrauterine survival and fetal weight, and no changes in the incidence of developmental malformations and variations compared to controls Parental toxicity: NOAEL >1,000 mg/kg bw-day (highest dose tested) Reproductive toxicity: NOAEL >1,000 mg/kg bw-day (highest					

	Ethylene Bis-Tetrabromophthalimide CASRN 32588-76-4							
PROPERTY/ENDPOINT	DATA	REFERENCE	DATA QUALITY					
	New Zealand white rabbits (20/group) were administered ethylene bistetrabromophthalimide by gavage at 0, or 1,000 mg/kg bw-day on GD 7-19. There were no treatment-related effects on maternal survival, body weight gains, food consumption. There were no treatment-related changes in intrauterine survival and fetal weight, and no changes in the incidence of developmental malformations and variations compared to controls Parental toxicity: NOAEL >1,000 mg/kg bw-day (highest dose tested Reproductive toxicity: NOAEL >1,000 mg/kg bw-day (highest dose tested	NIEHS 1999; IUCLID 2000; HPV 2008	Reported in secondary sources; sufficient study details provided. The study is in accordance with OPPTS method 870.3700; only one dose level tested.					
Postnatal Development		_	No data located.					

		Ethylene Bis-Tetrabromophthalimide	CASRN 32588-76-4	
PROPERTY/EN	NDPOINT	DATA	REFERENCE	DATA QUALITY
Neurotoxicity		MODERATE: There is potential for neu	irobehavioral effects estimated ba	sed on analogy to
		decabromodiphenyl ether and profession		
	toxicity Screening	Mice as neonates (day 3, 10, 19), single	Professional judgment	Estimated based on analogy to
Batter	y (Adult)	oral dose; neurobehavioral effects		decabromodiphenyl ether.
		(Estimated by analogy)		
Repeated Dose Effects		LOW: A 28- or 90-day dietary exposure		
		1,000 mg/kg bw-day did not cause adver		
		and weight ratios, or macro and micro p		
		potential for bioaccumulation, there is p		
		Potential for repeated dose effects	Professional judgment	Estimated based on the high
		(Estimated by analogy and		potential for bioaccumulation and
		bioaccumulation)		by analogy to observations on
				decabromodiphenyl ether where
				adverse effects were not present in 90-day studies but were expressed
				following chronic exposure in a
				NTP study.
		In a 28-day oral (dietary) study in male	NIEHS 1999; IUCLID 2000;	Reported in a secondary source;
		rats (10/group) fed 0, 0.01, 0.1, or 1%	HPV 2008	sufficient study details provided.
		ethylene bis-tetrabromophthalimide,		The study does not conform to
		there were no treatment-related changes		current guidelines.
		in growth parameters or food		
		consumption, clinical chemistry,		
		terminal organ weights or weight ratios,		
		or gross and microscopic tissues.		
		NOAEL >1% in diet (> 1,000 mg/kg-		
		bw-day) (highest dose tested)		

Ethylene Bis-Tetrabromophthalimide CASRN 32588-76-4								
PROPERTY/ENDPOINT	DATA	REFERENCE	DATA QUALITY					
	In a 90-day oral (dietary) study in rats fed 0, 0.01, 0.1, or 1% ethylene bistetrabromophthalimide, there were no treatment-related changes in growth parameters or food consumption, clinical chemistry, terminal organ weights or weight ratios, or gross and microscopic tissues; there were unspecified changes in urinalysis. NOAEL >1% in diet (> 1,000 mg/kg bw-day) (highest dose tested)	NIEHS 1999; IUCLID 2000; HPV 2008	Reported in a secondary source; sufficient study details provided. The study does not conform to current guidelines.					
Skin Sensitization	LOW: Estimated to have Low potential							
Skin Sensitization	Low potential for skin sensitization.	Expert judgment	Estimated based on expert judgment.					
Respiratory Sensitization	No data located.							
Respiratory Sensitiz			No data located.					
Eye Irritation	VERY LOW: Ethylene bis-tetrabromop							
Eye Irritation	Not irritating, New Zealand white rabbit Not irritating, albino rabbit	NIEHS 1999; IUCLID 2000 IUCLID 2000	Reported in a secondary source; some study details provided. Reported in a secondary source;					
			limited study details provided.					
Dermal Irritation	VERY LOW: Ethylene bis-tetrabromop	ohthalimide is not a skin irritant.						
Dermal Irritation	Not irritating, rabbit; 24-hour occlusive dressing. Not irritating, rabbit; 24-hour abraded	IUCLID 2000 NIEHS 1999; IUCLID 2000	Reported in a secondary source; limited study details provided. Reported in secondary sources;					
	and nonabraded sites; 24-hour occlusive dressing		sufficient study details provided.					
Endocrine Activity	No data located.							
			No data located.					
Immunotoxicity	Estimated to have no potential for imm							
Immune System Eff	Expected to not have potential for immunotoxicity. (Estimated)	Expert judgment	Estimated based on expert judgment.					

Ethylene Bis-Tetrabromophthalimide CASRN 32588-76-4							
PROPERTY/ENDPOINT	DATA REFERENCE DATA QUALIT						
	ECOTOXICITY						
ECOSAR Class	Imides; Amides	· ·					
Acute Toxicity	LOW: Estimated data suggest no effects	s at saturation (NES) for the acute	aquatic toxicity endpoints;				
	experimental results are too short a dur	ation to assess the hazard of acute	aquatic toxicity, but are consistent				
	with this hazard designation.						
Fish LC ₅₀	Oryzias latipes (orange-red killifish)	NIEHS 1999; IUCLID 2000;	48-hour exposure study as opposed				
	48-hour LC ₅₀ > 500 mg/L (static)	HPV 2008	to preferred 96-hour study;				
	(Experimental)		according to MITI guidelines.				
	Fish	EPI	NES: The log K _{ow} of 9.8 for this				
	96-hour $LC_{50} = 0.000084 \text{ mg/L}$		chemical exceeds the SAR				
	(Estimated)		limitation for log K _{ow} of 5.0; NES				
	ECOSAR: Amides		are predicted for these endpoints.				
	Fish	EPI	NES: The log K _{ow} of 9.8 for this				
	96-hour $LC_{50} = 0.00022$ mg/L		chemical exceeds the SAR				
	(Estimated)		limitation for log K _{ow} of 5.0; NES				
	ECOSAR: Imides		are predicted for these endpoints.				
	Fish	EPI	NES: The log K _{ow} of 9.8 for this				
	96-hour $LC_{50} = 0.00019 \text{ mg/L}$		chemical exceeds the SAR				
	(Estimated)		limitation for log K _{ow} of 5.0; NES				
	ECOSAR: neutral organics		are predicted for these endpoints.				

	Ethylene Bis-Tetrabromophthalimide	e CASRN 32588-76-4	
PROPERTY/ENDPOINT	DATA	REFERENCE	DATA QUALITY
Daphnid LC ₅₀	Daphnid	EPI	NES: The log K _{ow} of 9.8 for this
	48 -hour $LC_{50} = 0.000274 \text{ mg/L}$		chemical exceeds the SAR
	(Estimated)		limitation for log K _{ow} of 5.0; NES
	ECOSAR: Neutral organic		are predicted for these endpoints.
	Daphnid	EPI	NES: The log K_{ow} of 9.8 for this
	48-hour $LC_{50} = 0.000469 \text{ mg/L}$		chemical exceeds the SAR
	(Estimated)		limitation for log K_{ow} of 5.0; NES
	ECOSAR: Imides		are predicted for these endpoints.
	Daphnid	EPI	NES: The log K_{ow} of 9.8 for this
	48-hour $LC_{50} = 0.000695 \text{ mg/L}$		chemical exceeds the SAR
	(Estimated)		limitation for log K _{ow} of 5.0; NES
	ECOSAR: Amides		are predicted for these endpoints.
Green Algae EC ₅₀	Green algae	EPI	NES: The log K_{ow} of 9.8 for this
	96-hour $EC_{50} = 0.003 \text{ mg/L}$		chemical exceeds the SAR
	(Estimated)		limitation for log K _{ow} of 6.4; NES
	ECOSAR: Neutral organic	·	are predicted for these endpoints.
	Green algae	EPI	NES: The log K_{ow} of 9.8 for this
	96-hour $EC_{50} = 0.02 \text{ mg/L}$		chemical exceeds the SAR
	(Estimated)		limitation for log K _{ow} of 6.4; NES
	ECOSAR: Imides		are predicted for these endpoints.
	Green algae	EPI	NES: The log K_{ow} of 9.8 for this
	96-hour $EC_{50} = 0.014 \text{ mg/L}$		chemical exceeds the SAR
	(Estimated)		limitation for log K _{ow} of 6.4; NES
	ECOSAR: Amides		are predicted for these endpoints.
Chronic Aquatic Toxicity	LOW: Estimated data suggest NES for o		
Fish ChV	Fish	EPI	NES: The log K_{ow} of 9.8 for this
	30-day ChV = 0.000000494 mg/L		chemical exceeds the SAR
	(Estimated)		limitation for log K _{ow} of 8.0; NES
	ECOSAR: Amides		are predicted for these endpoints.
	Fish	EPI	NES: The log K_{ow} of 9.8 for this
	30-day ChV = 0.0000196 mg/L		chemical exceeds the SAR
	(Estimated)		limitation for log K _{ow} of 8.0; NES
	ECOSAR: Imides		are predicted for these endpoints.

Ethylene Bis-Tetrabromophthalimide CASRN 32588-76-4								
PROPERTY/ENDPOINT	DATA	REFERENCE	DATA QUALITY					
	Fish 30-day ChV = 0.0000148 mg/L (Estimated) ECOSAR: Neutral organics	EPI	NES: The log K_{ow} of 9.8 for this chemical exceeds the SAR limitation for log K_{ow} of 8.0; NES are predicted for these endpoints.					
Daphnid ChV	Daphnid ChV = 0.00000917 mg/L (Estimated) ECOSAR: Amides	EPI	NES: The log K _{ow} of 9.8 for this chemical exceeds the SAR limitation for log K _{ow} of 8.0; NES are predicted for these endpoints.					
	Daphnid ChV = 0.000115 mg/L (Estimated) ECOSAR: Imides	EPI	NES: The log K_{ow} of 9.8 for this chemical exceeds the SAR limitation for log K_{ow} of 8.0; NES are predicted for these endpoints.					
	Daphnid ChV = 0.000101 mg/L (Estimated) ECOSAR: Neutral organics	EPI	NES: The log K_{ow} of 9.8 for this chemical exceeds the SAR limitation for log K_{ow} of 8.0; NES are predicted for these endpoints.					
Green Algae ChV	Green algae ChV = 0.004 mg/L (Estimated) ECOSAR: Neutral organic	EPI	NES: The log K_{ow} of 9.8 for this chemical exceeds the SAR limitation for log K_{ow} of 8.0; NES are predicted for these endpoints.					
	Green algae ChV = 0.008 mg/L (Estimated) ECOSAR: Imides	EPI	NES: The log K_{ow} of 9.8 for this chemical exceeds the SAR limitation for log K_{ow} of 8.0; NES are predicted for these endpoints.					
	Green algae ChV = 1.59 mg/L (Estimated) ECOSAR: Amides	EPI	NES: The log $K_{\rm ow}$ of 9.8 for this chemical exceeds the SAR limitation for log $K_{\rm ow}$ of 8.0; NES are predicted for these endpoints.					

	Ethylene Bis-Tetrabromophthalimide CASRN 32588-76-4						
PROPER	TY/ENDPOINT	DATA	REFERENCE	DATA QUALITY			
ENVIRONMENTAL FATE							
Transport		The transport evaluation for ethylene bis properties. Based on the Level III fugaci ethylene bis-tetrabromophthalimide is even environmentally-relevant pH. Ethylene based on its estimated $K_{\rm oc}$. Therefore, lead groundwater is not expected to be an impindicate that it will be non-volatile from tetrabromophthalimide is expected to exparticulates will be removed from air by	ty models incorporating the locate spected to partition primarily to so is-tetrabromophthalimide is expeaching of ethylene bis-tetrabromoportant transport mechanism. Est surface water. In the atmosphere, ist in the particulate phase, based wet or dry deposition.	ed experimental property data, oil. It is not expected to dissociate at cted to have low mobility in soil ohthalimide through soil to imated volatilization half-lives ethylene bis-			
	Henry's Law Constant (atm-m³/mole)	<10 ⁻⁸ (Estimated)	EPI; Professional judgment	Cutoff value for non volatile compounds.			
	$\label{eq:Sediment/Soil} Sediment/Soil \\ Adsorption/\\ Desorption \\ Coefficient - K_{oc}$	>30,000 (Estimated)	EPI; EPA, 2011	Cutoff value for non mobile compounds according to SF assessment guidance.			
	Level III Fugacity Model	Air ≤ 1% Water = 5.4% Soil = 95% Sediment ≤ 1%	EPI				
Persistence		VERY HIGH: The very high persistence experimental data and QSAR estimates. test, indicating it is not biodegradable ur provided similar results and indicate that degradation under methanogenic conditions-tetrabromophthalimide is estimated particulate phase in air. Resistance to metetrabromophthalimide is expected to be	No degradation observed in activated the stringent test conditions. In it it will be recalcitrant under aerolions is not considered probable. The be 3.3 hours, although it is expense the environmental fate processes in	Ated sludge during a Japanese MITI Results from biodegradation models bic conditions. Anaerobic he atmospheric half-life of ethylene cted to exist primarily in the			
Water	Aerobic Biodegradation	Recalcitrant (Primary and Ultimate Survey Model)	ЕРІ	_			
	Volatilization Half-life for Model River	>1 year (Estimated)	ЕРІ				

·	Ethylene Bis-Tetrabromophthalimide CASRN 32588-76-4								
PROPE	RTY/ENDPOINT	DATA	REFERENCE	DATA QUALITY					
	Volatilization Half-life for Model Lake	>1 year (Estimated)	EPI						
Soil	Aerobic Biodegradation	0% after 28 days Japanese MITI test (Measured)	HPV, 2008	Guideline study reported in a secondary source.					
	Anaerobic Biodegradation	Not probable (Anaerobic-methanogenic biodegradation probability model)	EPI						
	Soil Biodegradation w/ Product Identification			No data located.					
	Sediment/Water Biodegradation			No data located.					
Air	Atmospheric Half-life	3.3 hours	EPI						
Reactivity	Photolysis			No data located.					
	Hydrolysis			No data located.					
Environmental H	alf-life	>180 days (Estimated)	EPI; PBT Profiler	Half-life estimated for the predominant compartment, as determined by EPI and the PBT Profiler methodology.					
Bioaccumulation		HIGH: The potential for bioaccumulation estimated BAF. When a single BCF mea BAF values are used in a conservative and MW chemicals with a high degree of brooks.	surement is available DfE assessn pproach. The BAF estimate is con	nent criteria indicate that estimated					
	Fish BCF	<0.3 - <3 (Measured) in Japanese carp using OECD Test Guideline 305C	Hardy, 2004	Adequate guide line study reported in a secondary source.					
	BAF	1.7×10 ⁵ (Estimated)	EPI						
	Metabolism in Fish			No data located.					

Ethylene Bis-Tetrabromophthalimide CASRN 32588-76-4							
PROPERTY/ENDPOINT DATA REFERENCE DATA QUALITY							
ENVIRONMENTAL MONITORING AND BIOMONITORING							
Environmental Monitoring	No data located.						
Ecological Biomonitoring	No data located.						
Human Biomonitoring	This chemical was not included in the NHANES biomonitoring report (CDC, 2011).						



CCRIS. *Chemical Carcinogenesis Research Information System*. 1,2-bis(tetrabromophthalimide) ethane. **2011.** http://toxnet.nlm.nih.gov (Accessed on March, 2011).

Centers for Disease Control and Prevention (CDC). Fourth National Report on Human Exposure to Environmental Chemicals, Updated Tables. Department of Health and Human Services **2011.** Available at: http://www.cdc.gov/exposurereport/pdf/Updated_Tables.pdf as of May 10, 2011.

[SF Assessment Guidance] EPA (Environmental Protection Agency). Sustainable Futures Summary Assessment. *Assessment of Discrete Organic Chemicals*. U.S. Environmental Protection Agency: Washington D.C. **2011.** http://www.epa.gov/oppt/sf/pubs/iad_discretes_092011.pdf

[HPV Assessment Guidance] EPA (Environmental Protection Agency). *Determining the Adequacy of Existing Data*. U.S. Environmental Protection Agency: Washington D.C. **1999.** http://www.epa.gov/hpv/pubs/general/datadeqfn.pdf

EPI (*EPIWIN/EPISUITE*) Estimations Programs Interface for Windows, Version 4.10. U.S. Environmental Protection Agency: Washington D.C. http://www.epa.gov/opptintr/exposure/.

Hardy, ML. A comparison of the fish bioconcentration factors for brominated flame retardants with their nonbrominated analogues. *Environ Toxicol Chem* **2004**, 23:657-661.

HPV. Environmental Protection Agency, High Production Volume Challenge. Robust summaries and test plans: 1H-isonindole-1,3(2H)-dione, 2,2'-(1,2-ethanediyl)bis(4,5,6,7-tetrabromo-. (2008) http://www.epa.gov/chemrtk/pubs/summaries/1hisoind/c15090tc.htm

IUCLID (International Uniform Chemical Information Database). N,N'-ethylenebis(3,4,5,6-tetrabromophthalimide (32588-76-4). European Commission. European Chemicals Bureau. **2000.** http://ecb.jrc.ec.europa.eu/iuclid-datasheet/32588764.pdf

NIEHS. Ethylenebis(tetrabromophthalimide) [CASRN 32588-76-4]. Review of toxicological literature. National Institute of Environmental Health Sciences 1999. http://ntp.niehs.nih.gov/ntp/htdocs/Chem_Background/ExSumPdf/Ethylenebistet.pdf

NTP. Genetic toxicology studies for ethylenebis(tetrabromophthalimide). National Toxicology Program. **2011**. http://ntp-apps.niehs.nih.gov/ntp_tox/index.cfm?searchterm=32588-76-4&fuseaction=ntpsearch.searchresults

PBT Profiler *Persistent (P), Bioaccumulative (B), and Toxic (T) Chemical (PBT) Profiler.* U.S. Environmental Protection Agency: Washington D.C. <u>www.pbtprofiler.net</u>.

Pakalin, S., Cole, T., Steinkellner, J., et al. Review on production processes of decabromodiphenyl ether (DECABDE) used in Polymeric applications in electrical and electronic equipment, and assessment of the availability of potential alternatives to DECABDE. [Online] **2007.** Available at: http://ecb.jrc.ec.europa.eu/documents/Existing-Chemicals/Review_on_production_process_of_decaBDE.pdf as of January 20, 2011.

SPARC. *SPARC On Line Calculator pKa/property server*. Ver 4.5 September, 2009. Available from, http://archemcalc.com/sparc/ as of May 10, 2011.

Stuer-Lauridsen, F; Cohr, K-H; Andersen T.T. *Assessment of Alternatives to Deca-BDE in Electrical and Electrical Equipment.* Danish Ministry of the Environment. Health and Environmental **2007.** Environmental Project No. 1142.

Zeiger E., Haworth S., Mortelmans K, et al. Mutagenicity testing of di(2-ethylhexyl)phthalate and related chemicals in Salmonella. *Environ. Mutagen.* **1985**, 7:213-232

Magnesium Hydroxide

Screening Level Hazard Summary

This table only contains information regarding the inherent hazards of flame retardant chemicals. Evaluation of risk considers both the hazard and exposure associated with substance including combustion and degradation byproducts. The caveats listed in the legend and footnote sections must be taken into account when interpreting the hazard information in the table below.

VL = Very Low hazard L = Low hazard M = Moderate hazard H = High hazard VH = Very High hazard — Endpoints in colored text (VL, L, M, H, and VH) were assigned based on empirical data. Endpoints in black italics (VL, L, M, H, and VH) were assigned using values from estimation software and professional judgment.

Recalcitrant: Substance is comprised of metallic species that will not degrade, but may change oxidation state or undergo complexation processes under environmental conditions

			Human Health Effects				Aquatic Environme Toxicity Fate									
Chemical	CASRN	Acute Toxicity	Carcinogenicity	Genotoxicity	Reproductive	Developmental	Neurological	Repeated Dose	Skin Sensitization	Respiratory Sensitization	Eye Irritation	Dermal Irritation	Acute	Chronic	Persistence	Bioaccumulation
Magnesium Hydroxide	1309-42-8	L	L	L	L	L	L	L	\boldsymbol{L}		M	M	L	L	H^R	L

Magnesium Hydroxide



SMILES: O[Mg]O

Synonyms: Magnesium hydroxide (Mg(OH)2) (TSCA Inventory); Brucite, Milk of Magnesia; Alcanex NHC 25, Asahi Glass 200-06, Baschem 12, Combustrol 500, Duhor, Duhor N, Ebson RF, FloMag H, FloMag HUS, Hydro-mag MA, Hydrofy G 1.5, Hydrofy G 2.5, Hydrofy N, Kisuma 4AF, Kisuma 5A, Kisuma 5B, Kisuma 5B-N, Kisuma 5BG, Kisuma 5E, Kisuma 78, Kisuma S 4, Kyowamag F, Lycal 96 HSE, Mag Chem MH 10, Magnesia hydrate, MagneClear 58, Magnesia magma, Magnesiamaito, Magnesium dihydroxide, Magnesium hydroxide gel, Magnesium(II) hydroxide, Magnifin H 10, Magox, Marinco H, Marinco H 1241, Martinal VPF 8812, Milmag, Mint-O-Mag, Nemalite, Oxaine M, Phillips Magnesia Tablets, Phillips Milk of Magnesia Liquid, Reachim, Star 200, Versamag

Chemical considerations: This alternative is an inorganic compound. In the absence of experimental data, professional judgment using chemical class and structural considerations were used to complete this hazard profile.

Polymeric: No

Oligomers: Not applicable

Metabolites, Degradates and Transformation Products: Not applicable

Analog: No analogs; Mg²⁺ ions are expected to form when Mg(OH) ₂ and other magnesium containing compounds dissociate in aqueous conditions. Studies included in this assessment demonstrate the hazards associated with Mg²⁺ from other sources like MgCl₂.

Endpoint(s) using analog values: Not applicable

Analog Structure: Not applicable

Structural Alerts: None

Risk Phrases: Not classified by Annex VI Regulation (EC) No 1272/2008 (ESIS, 2011).

Hazard and Risk Assessments: Risk assessment completed for magnesium hydroxide by the National Academy of Sciences in 2000 (NAS, 2000).

U.S. EPA TSCA Regulatory Status: This chemical is listed on the non-confidential Toxic Substances Control Act (TSCA) Inventory

	Magnesium Hydroxide CASRN 1309-42-8									
PROPERTY/ENDPOINT	DATA	REFERENCE	DATA QUALITY							
PHYSICAL/CHEMICAL PROPERTIES										
Melting Point (°C)	Decomposes at 350 (Measured)	Hodgman, 1959; Lewis, 1997; Lewis, 2000	MgO and H ₂ O are decomposition products.							
	Decomposes at 380 (Measured)	IUCLID, 2000								
	350 (Measured)	Lide, 2000; Aldrich, 2006								
Boiling Point (°C)	Will decompose before boiling (Measured)	IUCLID, 2000	Decomposition occurs upon melting as described in additional sources above.							
Vapor Pressure (mm Hg)	<10 ⁻⁸ (Estimated)	Professional judgment; EPA, 2011	Cutoff value for nonvolatile compounds according to SF assessment guidance. This inorganic compound is not amenable to available estimation methods.							
Water Solubility (mg/L)	1.78 at 20°C, pH 8.3 (Measured) According to OECD 105 column elution method.	ECHA, 2010	Guideline study; results are in agreement with other experimental values.							
	9 at 18°C (Measured)	Hodgman, 1959; IUCLID, 2000	Measured values, which span a							
	1 at 20°C (Measured)	IUCLID, 2000	relatively narrow range, are							
	6 at 20°C (Measured)	IUCLID, 2000	consistently reported in numerous sources.							
	<8 at 20°C (Measured)	IUCLID, 2000	sources.							
	40 at 100°C (Measured)	Hodgman, 1959	Value obtained at an elevated temperature.							
Log K _{ow}			No data located; inorganic compounds are outside the estimation domain of EPI.							
Flammability (Flash Point)	Not flammable (Estimated)	IUCLID, 2000	Adequate.							
Explosivity	Not explosive (Estimated)	IUCLID, 2000	Adequate.							

Magnesium Hydroxide CASRN 1309-42-8								
PROPE	RTY/ENDPOINT	DATA	REFERENCE	DATA QUALITY				
Pyrolysis		Not applicable (Estimated)	Professional judgment	Inorganic compounds do not undergo pyrolysis.				
pН		9.5-10.5 (Measured)	O'Neil et al., 2011	Adequate.				
		pH of a saturated solution in water was 8.3 (Measured)	ECHA, 2010	Reported in a secondary source, determined from a water solubility study.				
pK _a			λ	No data located; inorganic compounds are outside the estimation domain of the SPARC model.				
		HUMAN HEALTH E	EFFECTS					
Toxicokinetics		Some magnesium hydroxide is absorb	ed following ingestion and is excre					
Dermal Absorption				No data located.				
Absorption,	Oral, Dermal or Inhaled	The magnesium ion is poorly absorbed;	IUCLID, 2000	Reported in a secondary source,				
Distribution,		when taken orally, only 5-15% of the		limited study details provided.				
Metabolism &		magnesium from a dose of magnesium						
Excretion		hydroxide is absorbed and this						
		magnesium is readily excreted in the						
		urine, if kidney function is normal.						
Acute Mammalia	n Toxicity	LOW: Acute lethality values suggest that magnesium hydroxide is of low concern for acute toxicity for oral						
		exposure. There were no data located regarding acute dermal and inhalation exposure.						
Acute Lethality	Oral	Rat oral $LD_{50} = 8,500 \text{ mg/kg-bw}$	Lewis, 2000	Reported in a secondary source, limited study details provided.				
		Mouse oral $LD_{50} = 8,500 \text{ mg/kg-bw}$	Lewis, 2000	Reported in a secondary source, limited study details provided.				
		Human infant oral TD _{Lo} (behavioral) = 2,747 mg/kg	Lewis, 2000	Reported in a secondary source, limited study details provided.				
		Probable human oral lethal dose = 5-15 g/kg-bw	HSDB, 2008	Reported in a secondary source, limited study details provided.				
	Dermal			No data located.				
Inhalation		Rat inhalation $LC_{50} > 2.1 \text{ mg/L}$	ECHA, 2010	Reported in a secondary source. There was no mortality at the highest dose tested (2.1 mg/L).				

		Magnesium Hydroxide CAS	SRN 1309-42-8						
PROPER	RTY/ENDPOINT	DATA	REFERENCE	DATA QUALITY					
Carcinogenicity		LOW: Experimental studies indicate that magnesium hydroxide is of low concern for carcinogenicity.							
	OncoLogic Results			Structure could not be evaluated by OncoLogic.					
	Carcinogenicity (Rat and Mouse)	5-week, repeated-dose/carcinogenicity study, oral (diet), rat; Decreased number of carcinogeninduced DNA synthesis in the large bowel epithelial cells. NOAEL >2,000 ppm (approximately 100 mg/kg/day, highest dose tested)	BIBRA, 1993	Reported in a secondary source, limited study details provided.					
	Combined Chronic Toxicity/ Carcinogenicity	96-week chronic toxicity/carcinogenicity study on MgCl ₂ , oral, mouse; no significant differences in tumor incidence between treated and control animals except for dose-related decrease in the incidence of hepatocellular carcinomas in males.	Kurata et al., 1989	Sufficient study details reported in a primary source.					
		227-day, chronic toxicity/ carcinogenicity study, oral (diet), rat; decreased number of colon tumors in rats pretreated with a known colon carcinogen. NOAEL >50 mg/kg/day (highest dose tested)	BIBRA, 1993	Reported in a secondary source, limited study details provided.					
		16-week carcinogenicity study, oral (diet), rat; inhibitory effects on colon carcinogenesis, carcinogen-induced expression of <i>c-myc</i> proto-oncogene and cell proliferation. NOAEL = 0.2% in diet (highest concentration tested)	Wang et al., 1993	Sufficient study details reported in a primary source.					

Magnesium Hydroxide CASRN 1309-42-8							
PROPERTY	/ENDPOINT	DATA	REFERENCE	DATA QUALITY			
		Inhalation exposure of male rats to short (4.9 x 0.31 mm) or long (12 x 0.44 mm) MgSO ₄ /5Mg(OH) ₂ 3H ₂ 0 filaments for 6 hour/day, 5 day/week for up to 1 year did not increase the incidence of any tumor types in animals sacrificed 1 day or 1 year after cessation of exposure.	NAS, 2000	Reported in a secondary source, limited study details provided.			
Genotoxicity		LOW: Experimental studies indicate the					
		cells in vitro and does not cause chrome					
Ger	ne Mutation <i>in vitro</i>	Negative, Ames Assay in Salmonella and Escherichia coli	BIBRA, 1993	Reported in a secondary source, limited study details provided. Only 3 strains of <i>Salmonella</i> were tested; current regulatory guidelines suggest that at least 4 strains be used in Ames tests.			
		Negative; mouse lymphoma assay, L5178Y cells; with and without metabolic activation	ECHA, 2010	Reported in a secondary source.			
Ger	ne Mutation in vivo		>	No data located.			
_	romosomal errations <i>in vitro</i>	Negative; did not induce chromosomal aberrations in human lymphocytes; with and without metabolic activation	ECHA, 2010	Reported in a secondary source.			
	romosomal errations <i>in vivo</i>			No data located.			
	IA Damage and pair			No data located.			
Oth	her (Mitotic Gene nversion)			No data located.			
Reproductive Effects LOW: Magnesium hydroxide is expected to be of low concern for reproductive effects be nonstandard experimental study indicating magnesium chloride produces no adverse eff performance or outcomes at levels up to 96 mg/kg/day of Mg ²⁺ ion. In addition, there were effects observed in rats in a repeated dose toxicity study with the reproduction/development at doses as high as 1,000 mg/kg-day.							

Magnesium Hydroxide CASRN 1309-42-8				
PROPERTY/ENDPOINT	DATA	REFERENCE	DATA QUALITY	
Reproduction/ Developmental Toxicity Screen	10-day (GD 6-15) reproductive/developmental study on MgCl ₂ , oral, rat; no maternal or reproductive effects. NOAEL >96 mg/kg/day for Mg ²⁺ ion (highest dose tested)	NAS, 2000	Reported in a secondary source, limited study details provided.	
Combined Repeated Dose with Reproduction/ Developmental Toxicity Screen	Repeated dose toxicity study with the reproduction/developmental toxicity screen; rat, oral (gavage), 0, 110, 330, 1000 mg/kg-day. Males exposed for 29 days: 2 weeks prior to mating, during mating and up to termination; females exposed for 41-45 days: 2 weeks premating, during mating, post coitum, and 4 days of lactation. There were no reproductive effects observed in any dose group. NOAEL = > 1,000 mg/kg-day LOAEL = Not established	ECHA, 2010	Reported in a secondary source. Study conducted according to OECD 422.	
Reproduction and Fertility Effects			No data located.	

Magnesium Hydroxide CASRN 1309-42-8					
PROPERTY/ENDPOINT	DATA	REFERENCE	DATA QUALITY		
Developmental Effects	LOW: Magnesium hydroxide is expected to be of low concern for developmental effects based on weight a nonstandard experimental study indicating magnesium chloride produces no adverse effects on developmental outcomes at levels up to 96 mg/kg/day of Mg ²⁺ ion and an experimental study from a secondary source showing no effect on human newborns. In addition, there were no developmental effects observed in rats in a repeated dose toxicity study with the reproduction/developmental toxicity screen at doses as high as 1,000 mg/kg-day.				
Reproduction/ Developmental Toxicity Screen	10-day (GD 6-15) reproductive/developmental study on MgCl ₂ , oral, rat; no maternal or reproductive effects. NOAEL >96 mg/kg/day for Mg ²⁺ ion (highest dose tested)	NAS, 2000	Reported in a secondary source, limited study details provided.		
Combined Repeated Dose with Reproduction/ Developmental Toxicity Screen	Repeated-dose/developmental study (fetal exposure at unspecified dose levels during 3 rd trimester), 27 hypertensive women treated with magnesium hydroxide, no effect on newborns except slightly increased body weight and hypermagnesiumemia. Cord serum Mg levels reported to be 70-100% of maternal levels after treatment (potentially causing neurological depression in neonate, characterized by respiratory depression, muscle weakness, decreased reflexes). Prolonged magnesium treatment during pregnancy may be associated with maternal and fetal hypocalcemia and adverse effects on fetal bone mineralization.	HSDB, 2008	Reported in a secondary source, limited study details provided. Maternal treatment doses not specified.		

Magnesium Hydroxide CASRN 1309-42-8				
PROPE	RTY/ENDPOINT	DATA	REFERENCE	DATA QUALITY
		Repeated dose toxicity study with the reproduction/developmental toxicity screen; rat, oral (gavage), 0, 110, 330, 1000 mg/kg-day. Males exposed for 29 days: 2 weeks prior to mating, during mating and up to termination; females exposed for 41-45 days: 2 weeks premating, during mating, post coitum, and 4 days of lactation. There were no developmental effects observed in any dose group. NOAEL = > 1,000 mg/kg-day LOAEL = Not established	ECHA, 2010	Reported in a secondary source. Study conducted according to OECD 422.
	Prenatal Development			No data located.
	Postnatal Development		,	No data located.
Neurotoxicity		LOW: Magnesium hydroxide is expected to be of low hazard for neurotoxicity based on expert judgment.		
	Neurotoxicity Screening	Low potential for neurotoxicity.	Expert judgment	Estimated based on expert judgment.
	Battery (Adult)	(Estimated)		

Magnesium Hydroxide CASRN 1309-42-8				
PROPERTY/ENDPOINT	DATA	REFERENCE	DATA QUALITY	
Repeated Dose Effects	LOW: Experimental studies indicate		e systemic effects in rats or mice at	
	magnesium levels ≥1,000 mg/kg/day of magnesium hydroxide.			
	96-week repeated-dose study for	Kurata et al., 1989	Adequate, primary source.	
	MgCl ₂ , oral, mouse; decreased body			
	weight gain, increased food/water			
	consumption and increased relative			
	brain, heart and kidney weights in high			
	dose females, no effects in males.			
	Female:			
	LOAEL = 470 mg/kg/day for Mg^{2+} ion			
	NOAEL = $87 \text{ mg/kg-day for Mg}^{2+}$ ion Male:			
	NOAEL = $336 \text{ mg/kg-day for Mg}^{2+}$ ion			
	(highest dose tested)			
	LOAEL = not established			
	90-day repeated-dose study for MgCl ₂ ,	NAS, 2000	Reported in a secondary source, no	
	oral, mouse; decreased body weight	1,115, 2000	study details provided.	
	gain in males and females at highest			
	doses tested; renal tubular vacuolation			
	in males administered 650 mg/kg/day			
	for Mg ²⁺ ion.			
	Female:			
	$LOAEL = 1,660 \text{ mg/kg/day for Mg}^{2+}$			
	ion			
	$NOAEL = 817 \text{ mg/kg/day for Mg}^{2+} \text{ ion}$			
	Male:			
	LOAEL = $650 \text{ mg/kg/day for Mg}^{2+}$ ion			
	NOAEL = $322 \text{ mg/kg/day for Mg}^{2+}$ ion			

Magnesium Hydroxide CASRN 1309-42-8							
PROPERTY/ENDPOINT	DATA	REFERENCE	DATA QUALITY				
	90-day repeated-dose study for MgCl ₂ , oral, mouse; decreased body weight gain, renal tubular vacuolation in males. Female: NOAEL = 587 mg/kg/day for Mg ²⁺ ion Male: LOAEL = 840 mg/kg-day	NAS, 2000	Reported in a secondary source, no study details provided.				
	NOAEL = 420 mg/kg/day for Mg ²⁺ ion 32-week repeated-dose study, diet, rat; no effects on body weight or liver weight. NOAEL >1,000 ppm (approximately 50 mg/kg/day)	BIBRA, 1993	Reported in a secondary source, no study details provided.				
	Inhalation exposure of male rats to short (4.9 x 0.31 mm) or long (12 x 0.44 mm) MgSO ₄ /5Mg(OH) ₂ ·3H ₂ O filaments for 6 hour/day, 5 day/week for up to 1 year (concentration not specified) exhibited a slight increase in the incidence of pulmonary lesions 1 year after cessation of exposure. Histopathological examination revealed a slight increase in segmental calcification of the pulmonary artery and thickening of the lung pleura in rats exposed to both short and long filaments for 4 weeks or 1 year. There were no effects on survival or body, lung, liver, kidney and spleen weights of animals sacrificed 1 day or 1 year	NAS, 2000	Reported in a secondary source, no study details provided.				

Magnesium Hydroxide CASRN 1309-42-8							
PROPERTY/ENDPOINT	DATA	REFERENCE	DATA QUALITY				
	4-week repeated-dose study, oral, human; caused diarrhea, abdominal discomfort, and increased serum magnesium levels. LOAEL = 400 mg/day	BIBRA, 1993	Reported in a secondary source, no study details provided.				
	Repeated dose toxicity study with the reproduction/developmental toxicity screen; rat, oral (gavage), 0, 110, 330, 1000 mg/kg-day. Males exposed for 29 days: 2 weeks prior to mating, during mating and up to termination; females exposed for 41-45 days: 2 weeks premating, during mating, post coitum, and 4 days of lactation. There were no toxicologically relevant changes in any of the parental parameters examined. NOAEL = > 1,000 mg/kg-day LOAEL = Not established	ECHA, 2010	Reported in a secondary source. Study conducted according to OECD 422.				
	Human systemic effects: chlorine level changes, coma, somnolence.	Lewis, 2000	Reported in a secondary source, no study details provided.				
	Repeated use in humans may rarely cause rectal stones composed of magnesium carbonate and magnesium hydroxide.	IUCLID, 2000	Reported in a secondary source, no study details provided.				
Skin Sensitization	LOW: Magnesium hydroxide is not est	timated to cause skin sensitization	based on professional judgment.				
Skin Sensitization	Does not cause skin sensitization Professional judgment (Estimated)		Estimated by professional judgment.				
Respiratory Sensitization							
Respiratory Sensitization			No data located.				
Eye Irritation	MODERATE: Based on irritation and days.	damage to the corneal epithelium	in rabbits that cleared within 2-3				

	Magnesium Hydroxide CA	SRN 1309-42-8				
PROPERTY/ENDPOINT	DATA	REFERENCE	DATA QUALITY			
Eye Irritation	Moderately irritating to rabbit eyes.	IUCLID, 2000	Reported in a secondary source, limited study details provided.			
	Administration of milk of magnesia	HSDB, 2008	Reported in a secondary source,			
	twice a day for 3-4 days caused damage		limited study details provided. Milk			
	to corneal epithelium of rabbit eyes;		of magnesia is a mixture containing			
	however, effects disappeared within 2-3		magnesium hydroxide and inactive			
	days.		ingredients.			
Dermal Irritation	MODERATE: Magnesium hydroxide					
	expert judgment considering the basic	ity of a saturated aqueous solution	n and a secondary source indicating			
	that it causes skin irritation.					
Dermal Irritation	Moderate potential for dermal irritation	Expert judgment	Estimated based on expert judgment.			
	based on experimental aqueous pH values. (Estimated)					
	Causes skin irritation	Fisher Scientific, 2007	Reported in a secondary source, no experimental study was identified or study details provided.			
	Not corrosive in an <i>in vitro</i> human skin corrosion test.	ECHA, 2010	Reported in a secondary source. Study conducted according to OECD guideline 431.			
	Not irritating in an <i>in vitro</i> skin irritation test.	ECHA, 2010	Reported in a secondary source. <i>In vitro</i> skin irritation: reconstructed human epidermis model test.			
Endocrine Activity	No data located.	1	naman epiderinis moder test.			
Emuorimo ricurity	110 unu locuteur	l l	No data located.			
Immunotoxicity	Magnesium hydroxide is expected to b	Le of low hazard for immunotoxici				
Immune System Effects	Low potential for immunotoxicity. (Estimated)	Expert judgment	Estimated based on expert judgment.			
	ECOTOXICIT	TY				
ECOSAR Class						
= *****						
Acute Toxicity	LOW: Estimated LC ₅₀ values for all of	the species in the standard toxici	ty profile are greater than 100 mg/L.			

Magnesium Hydroxide CASRN 1309-42-8								
PROPERTY/ENDPOINT	DATA	REFERENCE	DATA QUALITY					
Fish LC ₅₀	96-hour $LC_{50} = 1,110 \text{ mg/L}$ (Estimated)	Mount et al., 1997	Estimated from the measured LC ₅₀ s for MgCl ₂ and MgSO ₄ , modified by a MW adjustment for Mg(OH) ₂ ; expected to display NES because the amount dissolved in water is not anticipated to reach a concentration at which adverse effects may be expressed.					
	Pimephalis promelas 96-hour LC ₅₀ = 511 mg/L; static conditions (Experimental)	ECHA, 2010	Reported in a secondary source. Test material diluted to 61% in aqueous suspension.					
	Onchorinchus mykiss 96-hour LC ₅₀ = 775.8 mg/L; static conditions (Experimental)	ECHA, 2010	Reported in a secondary source. Test material diluted to 61% in aqueous suspension.					
Daphnid LC ₅₀	$\begin{array}{c} 48\text{-hour LC}_{50} = 648 \text{ mg/L} \\ \text{(Estimated)} \end{array}$	Biesinger and Christensen, 1972; Mount et al., 1997	Estimated from the measured LC ₅₀ s for MgCl ₂ and MgSO ₄ , modified by a MW adjustment for Mg(OH) ₂ ; expected to display NES because the amount dissolved in water is not anticipated to reach a concentration at which adverse effects may be expressed.					
	Daphnia magna 48-hour LC ₅₀ = 284.76 mg/L; static conditions (Experimental)	ECHA, 2010	Reported in a secondary source. Test material diluted to 61% in aqueous suspension.					
Other Freshwater Invertebrate LC ₅₀	Gammarus lacustris $LC_{50} = 64.7 \text{ mg/L}$ (Experimental)	O'Connell et al., 2004	Reported in a secondary source, study details and test conditions were not provided. Not a standard test species.					
Green Algae EC ₅₀	96-hour $EC_{50} = 2,111 \text{ mg/L}$ (Estimated)	Professional judgment	Estimated using an acute to chronic ratio of 4; expected to display NES because the amount dissolved in water is not anticipated to reach a concentration at which adverse effects may be expressed.					

Magnesium Hydroxide CASRN 1309-42-8								
PROPERTY/ENDPOINT	DATA	REFERENCE	DATA QUALITY					
	Scenedesmus subspicatus and Delenastrum capricornutum 72-hour EC ₅₀ > 100 mg/L (for growth and biomass) (Experimental)	ECHA, 2010	Reported in a secondary source.					
Chronic Aquatic Toxicity	LOW: Estimated chronic values (ChV solubility, suggesting NES.) are all >10 mg/L. ChVs are much	greater than the anticipated water					
Fish ChV	403 mg/L (Estimated)	Professional judgment	Estimated using an acute to chronic ratio of 3:3; expected to display NES because the amount dissolved in water is not anticipated to reach a concentration at which adverse effects may be expressed.					
Daphnid ChV	197 mg/L (Estimated)	Suter, 1996	Estimated from the measured ChV for Mg ²⁺ ion, modified by a MW adjustment for Mg(OH) ₂ ; expected to display NES because the amount dissolved in water is not anticipated to reach a concentration at which adverse effects may be expressed.					
Green Algae ChV	528 mg/L (Estimated)	ECOTOX database	Estimated from the measured NOEC and LOEC for MgSO ₄ , modified by a MW adjustment for Mg(OH) ₂ ; expected to display NES because the amount dissolved in water is not anticipated to reach a concentration at which adverse effects may be expressed.					
	ENVIRONMENTAL	L FATE						
Transport The low water solubility, the estimated vapor pressure of $<1x10^{-8}$ mm Hg, estimated K_{oc} of $>30,000$ and estimated Henry's Law Constant of $<1x10^{-8}$ atm-m³/mole indicate that magnesium hydroxide will be relatively immobile in the environment. Magnesium hydroxide is a mineral occurring naturally in the environment.								

	Magnesium Hydroxide CASRN 1309-42-8					
PROI	PERTY/ENDPOINT	DATA	REFERENCE	DATA QUALITY		
	Henry's Law Constant (atm-m³/mole)	<10 ⁻⁸ (Estimated)	Professional judgment	Cutoff value for nonvolatile compounds. This inorganic compound is not amenable to available estimation methods.		
	$\label{eq:sediment/Soil} Sediment/Soil \\ Adsorption/Desorption \\ Coefficient-K_{oc}$	>30,000 (Estimated)	Professional judgment; U.S. EPA, 2011	Cutoff value for nonmobile compounds according to SF assessment guidance. This inorganic compound is not amenable to available estimation methods.		
	Level III Fugacity Model			Not all input parameters for this model were available to run the estimation software (EPI).		
Persistence		undergo hydrolysis under envir environmentally relevant wavel and it is expected to be found in	and, magnesium hydroxide is not expected conmental conditions. Magnesium hydroxidengths and is not expected to photolyze. Not the environment >180 days after release. See and form complexes in environmental was an environmental was and form complexes in environmental was an environ	de does not absorb light at Iagnesium hydroxide is recalcitrant As a naturally occurring compound, it		
Water	Aerobic Biodegradation	Recalcitrant (Estimated)	Professional judgment	Substance is or contains inorganic elements, such as metal ions or oxides, that are expected to be found in the environment >180 days after release.		
	Volatilization Half-life for Model River	>1 year (Estimated)	Professional judgment	Based on the magnitude of the estimated Henry's Law Constant.		
	Volatilization Half-life for Model Lake	>1 year (Estimated)	Professional judgment	Based on the magnitude of the estimated Henry's Law Constant.		
Soil	Aerobic Biodegradation	Recalcitrant (Estimated)	Professional judgment	This inorganic compound is not amenable to available estimation methods.		
	Anaerobic Biodegradation	Recalcitrant (Estimated)	Professional judgment	This inorganic compound is not amenable to available estimation methods.		

Magnesium Hydroxide CASRN 1309-42-8							
PROPE	RTY/ENDPOINT	DATA	REFERENCE	DATA QUALITY			
	Soil Biodegradation with Product Identification			No data located.			
	Sediment/Water Biodegradation			No data located.			
Air	Atmospheric Half-life	>1 year (Estimated)	Professional judgment	Substance does not contain functional groups amenable to atmospheric degradation processes.			
Reactivity	Photolysis	Not a significant fate process (Estimated)	Professional judgment	Magnesium hydroxide does not absorb UV light at environmentally relevant wavelengths and is not expected to undergo photolysis.			
	Hydrolysis	Not a significant fate process (Estimated)	Professional judgment	Substance does not contain functional groups amenable to hydrolysis.			
Environmental Ha	alf-life			Not all input parameters for this model were available to run the estimation software (EPI).			
Bioaccumulation		LOW: Magnesium hydroxide is not expected to bioaccumulate based on professional judgment.					
	Fish BCF	<100 (Estimated)	Professional judgment	This inorganic compound is not amenable to available estimation methods.			
	BAF	<100 (Estimated)	Professional judgment	This inorganic compound is not amenable to available estimation methods.			
	Metabolism in Fish			No data located.			
		ENVIRONMENTAL MONITORING	AND BIOMONITORING				
Environmental M	onitoring	Magnesium hydroxide is a mineral that oc	ecurs naturally in the environment.				
Ecological Biomor	nitoring	No data located.					
Human Biomonite	oring	This chemical was not included in the NH	ANES biomonitoring report (CDC,	2011).			

Aldrich. 2007-2008 Handbook of Fine Chemicals. Milwaukee, WI: Aldrich Chemical Co. 2006.

BIBRA International. Toxicity profile: Magnesium hydroxide, 1st Ed. Great Britain: BIBRA. 1993.

Biesinger, K.E.; Christensen, G.M. Effects of various metals on survival, growth, reproduction and metabolism of Daphnia magna. *J. Fish Res. Board Can.* **1972**, 29(12):1691-1700.

CDC (Centers for Disease Control and Prevention). *Fourth national report on human exposure to environmental chemicals, updated tables.* Department of Health and Human Services. **2011.** http://www.cdc.gov/exposurereport/pdf/Updated_Tables.pdf (accessed on May 10, 2011).

ECHA. European Chemicals Agency. Information on registered substances. **2010.** http://apps.echa.europa.eu/registered/data/dossiers/DISS-9ea79197-1fe4-5688-e044-00144f67d031/AGGR-b7f868f3-337e-48ac-8f47-d5d7445c8973_DISS-9ea79197-1fe4-5688-e044-00144f67d031.html#L-9adf9459-3347-4fcc-b1c9-47f4c891001f (accessed March 29, 2012).

ECOTOX database. U.S. Environmental Protection Agency. http://cfpub.epa.gov/ecotox/. (Accessed July 3, 2008).

[SF Assessment Guidance] EPA (Environmental Protection Agency). Sustainable Futures Summary Assessment. *Assessment of Discrete Organic Chemicals*. U.S. Environmental Protection Agency: Washington D.C. **2011**. http://www.epa.gov/oppt/sf/pubs/iad_discretes_092011.pdf

EPI (EPIWIN/EPISUITE) Estimations Programs Interface for Windows, Version 4.0. U.S. Environmental Protection Agency: Washington D.C. http://www.epa.gov/opptintr/exposure/.

ESIS (European chemical Substances Information System). Classification, labelling and packaging of dangerous substances annex VI to regulation (EC) No 1272/2008 [Online] http://esis.jrc.ec.europa.eu/index.php?PGM=cla (accessed on May 10, 2011).

Fisher Scientific. Magnesium hydroxide. Material Safety Data Sheet. **2007.** https://fscimage.fishersci.com/msds/13405.htm. (accessed on May 13, 2011).

Hodgman, C.D., ed. 1959-1960 CRC handbook of chemistry and physics, 41st ed. Cleveland, OH: Chemical Rubber Publishing Company. **1959.**

HSDB (Hazardous Substances Data Bank). National Library of Medicine. http://toxnet.nlm.nih.gov/. (Accessed June 24, 2008)

IUCLID. *Dataset for magnesium hydroxide*. International Uniform Chemical Information Database. European Commission – European Chemicals Bureau. **2000.**

Kurata, Y.; Tamano, S.; Shibata, M.-A.; et al. Lack of carcinogenicity of magnesium chloride in a long-term feeding study in B6C3F1 mice. *Food Chem. Toxicol.* **1989,** 27(9):559-563.

Lewis, R.J. Sr., ed. Hawley's condensed chemical dictionary. 13th ed. New York, NY: John Wiley & Sons, Inc., p. 691. 1997.

Lewis, R.J., Sr., ed. Sax's dangerous properties of industrial materials. 10th ed. New York: John Wiley & Sons, Inc. 2000.

Lide, D.R., ed. 2000-2001 CRC Handbook of Chemistry and Physics, 81st ed. Boca Raton, 2000.

O'Neil, M.; Heckelman, P.E.; Koch, C.B.; et al. eds. e-Merck Index. 14th ed. Basic Search. Whitehouse Station, NJ: Merck & Co., Inc. **2011.** https://themerckindex.cambridgesoft.com/TheMerckIndex/index.asp (accessed on May 16, 2011).

Mount, D.R.; Gulley, D.D.; Hockett, J.R.; et al. Statistical models to predict the toxicity of major ions to *Ceriodaphnia dubia*, *Daphnia magna* and *Pimephales promelas* (Fathead Minnows). *Environ. Toxicol. Chem.* **1997**, 16:2009-2019.

NAS (National Academy of Sciences) Toxicological risks of selected flame-retardant chemicals. Washington, DC: The National Academies Press, p. 131-145. **2000.** http://www.nap.edu/openbook.php?record_id=9841&page=139#p2000a45a9960139001 (accessed June 23, 2008).

O'Connell, S.; Whitley, A.; Burkitt, J.; et al. DfE Phase II Rev 0.6. Scottsdale, AZ: HDP User Group International, Inc. **2004.** http://www.dell.com/downloads/global/corporate/environ/HDPUG_DfE_2.pdf (accessed June 23, 2008).

Oncologic. U.S. EPA and LogiChem, Inc. 2005, Version 7.0. 2008.

SPARC. SPARC On Line Calculator pKa/property server. Ver 4.6 October, 2011. Available from, http://ibmlc2.chem.uga.edu/sparc/ as of March 16, 2012.

Suter, G.W. II. Toxicological benchmarks for screening contaminants of potential concern for effects on freshwater biota. *Environ. Toxicol. Chem.* **1996.** 15:1232-1241.

Wang, A.; Yoshimi, N.; Tanaka, T.; et al. Inhibitory effects of magnesium hydroxide on c-myc expression and cell proliferation induced by methylazoxymethanol acetate in rat colon. *Cancer Lett.* **1993**, 75:73-78.

Melamine Cyanurate

Screening Level Hazard Summary

This table only contains information regarding the inherent hazards of flame retardant chemicals. Evaluation of risk considers both the hazard and exposure associated with a substance including combustion and degradation byproducts. The caveats listed in the legend and footnote sections must be taken into account when interpreting the hazard information in the table below.

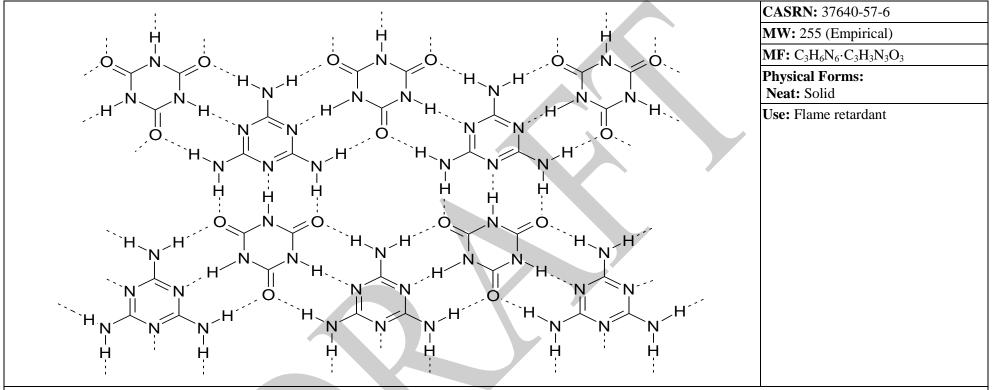
VL = Very Low hazard L = Low hazard M = Moderate hazard H = High hazard VH = Very High hazard — Endpoints in colored text (<math>VL, L, M, H, and VH) were assigned based on empirical data. Endpoints in black italics (VL, L, M, H, and VH) were assigned using values from estimation software and professional judgment.

§ Based on analogy to experimental data for a structurally similar compound.

					Hu	man I	Iealth	ı Effe	cts					iatic icity	Environ Fat	
Chemical	CASRN	Acute Toxicity	Carcinogenicity	Genotoxicity	Reproductive	Developmental	Veurological	Repeated Dose	Skin Sensitization	Respiratory Sensitization	Eye Irritation	Dermal Irritation	Acute	Chronic	Persistence	Bioaccumulation
	1	<u> </u>		1 -						<u>,</u>	. ¬		1 ,			
Melamine Cyanurate ¹	37640-57-6	\boldsymbol{L}	M	M	M §	M§	L	H	L		L	L	L	L	VH	L

Hazard designations are based upon the component of the salt with the highest hazard designation, including the corresponding free acid or base.

Melamine Cyanurate



SMILES: n1c(N)nc(N)nc1N(H)(H)(H)N2C(=O)NC(=O)NC2=O (Empirical)

Synonyms: 1,3,5-Triazine-2,4,6(1H,3H,5H)-trione, compd. with 1,3,5-triazine-2,4,6-triamine (1:1) (TSCA Inventory); 1,3,5-triazinane-2,4,6-triamine-2,4,6-triamine (1:1); Melapur MC XL; Melamine isocyanurate

Chemical Considerations: This alternative is an organic salt of melamine (CASRN 108-78-1) and cyanuric acid (CASRN 108-80-5) organized in a well ordered crystalline complex, with extensive intramolecular hydrogen bonding. The abundance of complimentary hydrogen bonds effectively link melamine and cyanuric acid into stable lattice chains. The potential for dissolution of these chains are dependent on pH. The simplest 1:1 melamine cyanurate complex has an empirical molecular weight of 255; although higher molecular weight networks are expected because the integrated melamine cyanurate complex has a higher degree of stabilization than isolated components (Perdigáo, 2006). This assessment will consider the worst case hazard concerns which may include those from the dissolution of melamine and cyanuric acid from the complex.

Polymeric: No

Oligomers: Not applicable

Metabolites, Degradates and Transformation Products: Melamine (CASRN 108-78-1); cyanuric acid (CASRN 108-80-5)

Analogs: Confidential analog, nitrogen heterocycles

Endpoint(s) using analog values: Reproductive Effects, Development Effects

Analog Structures: Confidential; nitrogen heterocycles is a class of cyclic compounds that have nitrogen atoms and at least one other element as members of its ring.

Structural Alerts: Aromatic amine (U.S. EPA, 2011a)

Risk Phrases: Xn- harmful; R48/22 - harmful: danger of serious damage to health by prolonged exposure if swallowed (ECHA, 2011a).

Hazard and Risk Assessments: None identified

U.S. EPA TSCA Regulatory Status: This chemical is listed on the non-confidential Toxic Substances Control Act (TSCA) Inventory and is a commenced Premanufacture Notice substance.

Melamine Cyanurate CASRN 37640-57-6									
PROPERTY/ENDPOINT	DATA	REFERENCE	DATA QUALITY						
PHYSICAL/CHEMICAL PROPERTIES									
Melting Point (°C)			No data located.						
Boiling Point (°C)	>350 decomposes (Measured)	Leisewitz et al., 2001; ECHA, 2011a	Based on the reported thermal stability value.						
Vapor Pressure (mm Hg)	<10 ⁻⁸ (Estimated)	Professional judgment; EPA, 2011b	Cutoff value for non volatile compounds according to SF assessment guidance; based on the ionic nature of the material.						
Water Solubility (mg/L)	Approximately 27 at 20°C (OECD 105) (Measured)	ECHA, 2011a	Guideline study.						
	10 at 20°C (Measured)	ECHA, 2011a	Non-guideline studies at neutral pH						
	1 at 20°C (Measured)	ECHA, 2011a	that substantiate the limited solubility						
	2 at 25°C (Measured)	Ciba, 2001	anticipated under neutral conditions.						
	1.5 at 37°C (Measured)	ECHA, 2011a							
	cyanuric acid form a stable and insoluble information		Non-quantitative supporting information that describes the behavior of the compound in water.						
	Very insoluble in water (Measured)	Crews, 2006	Inadequate; qualitative, nonspecific						
	Not soluble at room temperature (Measured)	ICL Industrial Products (IP), 2011	Value.						
Log K _{ow}	Melamine Cyanurate: < 0 (Estimated) Melamine: -1.37 (Measured) Cyanuric Acid: -0.47 (Measured)	ECHA, 2011a; Hansch, 1995; Kaune et al., 1998; Pakalin et al., 2007	Inadequate, based on experimental water solubility data. These values are not applicable for the melamine cyanurate complex.						
Flammability (Flash Point)	Self-ignition temperature: >400°C (Measured)	ECHA, 2011a	Adequate.						
Explosivity	Not expected to form explosive mixtures with air (Estimated)								
Pyrolysis			No data located.						

Melamine Cyanurate CASRN 37640-57-6							
PROPERTY/ENDPOINT	DATA	REFERENCE	DATA QUALITY				
рН	5-6 (Measured)		Inadequate, these data are not				
	5.5 (Measured)	Cloa, 2001	consistent with the well conducted water solubility studies; purity of test material not reported.				
L **	Melamine: 5 (Measured) Cyanuric Acid: 6.88, 11.4, 13.5 (Measured)		Inadequate, these data values are not applicable for the melamine cyanurate complex.				



	Melamine Cyanurate CASRN 37640-57-6							
PROPEI	RTY/ENDPOINT	DATA	REFERENCE	DATA QUALITY				
		HUMAN HEALTH EFF	ECTS					
Toxicokinetics								
Dermal Absorption	n <i>in vitro</i>			No data located.				
Absorption,	Oral, Dermal or Inhaled	Melamine cyanurate: Not absorbed	Professional judgment.	Estimated based on limited				
Distribution,		through skin; poor absorption through		bioavailability and not expected to				
Metabolism &		lung and gastrointestinal tract		be readily absorbed; however,				
Excretion		(Estimated) ingested melamine cyanurate be dissociated to form melan						
				and cyanuric acid in the low pH				
				environment found in the stomach.				

Melamine Cyanurate CASRN 37640-57-6						
PROPERTY/ENDPOINT	DATA	REFERENCE	DATA QUALITY			
	Melamine and cyanuric acid co- exposure: The solubility of melamine and cyanuric acid in urine was higher than in water suggesting a pH dependent effect. The lowest solubility was at a pH of 5–5.5; Solubility in human urine was in the range of 250 mg/L at pH 3 and 8. The solubility limits for melamine and cyanurate increased with increasing pH over the range of 5-8.3 and solubility at pH 5 was 30 mg/L in rats. There is a pH dependent precipitation of melamine and cyanuric acid in rat and human urine. No difference in crystal formation was observed at the 1-	ECHA, 2011a	Study details reported in a secondary source.			
	Melamine and cyanuric acid coexposure: Melamine and cyanuric acid orally (gavage) administered separately formed crystals of melamine cyanurate in the kidneys of rats. There was decreased creatinine clearance, increased in serum creatinine and Blood Urea Nitrogen (BUN) ratio; increased absolute and relative kidney weight. Melamine: The elimination phase half-life calculated from plasma data was 2.7 hours, and the urinary half-life was 3.0 hours. The renal clearance was determined to be 2.5 mL/min.	ECHA, 2011a Mast et al., 1983	Sufficient details reported in a secondary source. For melamine; adequate, nonguideline study.			

	Melamine Cyanurate CASRN 37640-57-6			
PROPEI	RTY/ENDPOINT	DATA	REFERENCE	DATA QUALITY
		Melamine: Distributed to stomach, small intestine, cecum, and large intestine, and found in blood and urine of rats.	ECHA, 2011b	Study details reported in a secondary source.
		Cyanuric acid: There was 98% recovery of ingested cyanuric acid in urine of 2 volunteers; elimination half-life estimated to be 2.2–3.5 hours; consistent with the one-compartment open model with first order input and elimination; cyanuric acid is excreted rapidly and nearly completely after	OECD SIDS, 1999b	Study details reported in a secondary source.
		ingestion. Cyanuric acid: Distributes rapidly following oral administration to rats; highest concentrations found in blood, liver and kidney with maximum concentrations 30 minutes after dosing; excreted primarily in urine as unchanged substance; poor dermal absorption.	ECHA, 2011b	Sufficient details reported in a secondary source; test substance identified as 2,4,6-isocyanuric acid.
Acute Mammalian	Toxicity	LOW: Estimated based on measured a products melamine and cyanuric acid. bioavailability and water solubility tha of exposure.	The melamine cyanurate comple	x is also estimated to have limited
Acute Lethality	Oral	Melamine: Rat $LD_{50} = 3,161$ mg/kg b.w. (male), 3,828 mg/kg (female) Melamine: Mouse $LD_{50} = 3,296$ mg/kg (male), 7,014 mg/kg (female)	NTP, 1983; Melnick et al., 1984 NTP, 1983; Melnick et al., 1984	Sufficient study details reported. Sufficient study details reported.
		Melamine: Mouse $LD_{50} = 4,550 \text{ mg/kg}$ Melamine: Rat $LD_{50} = 3,160 \text{ mg/kg}$	American Cyanamid Company, 1955; May, 1979; Trochimowicz et al., 2001 Trochimowicz et al., 2001	Sufficient study details were not available. Reported in secondary sources. Sufficient study details were not
		(male), 3,850 mg/kg (female)		reported.

	Melamine Cyanurate CASRN 37640-57-6			
PROPERTY/ENDPOINT	DATA	REFERENCE	DATA QUALITY	
	Melamine: Rat LD ₅₀ >6,400 mg/kg	BASF, 1969	Sufficient study details were not available.	
	Melamine: $LD_{50} \approx 4,800 \text{ mg/kg}$	Hoechst, 1963	Sufficient study details were not available.	
	Cyanuric acid: Rat LD ₅₀ >5,000 mg/kg	ECHA, 2011b	Sufficient study details reported in a secondary source; OECD guideline 420.	
	Cyanuric acid: Rat LD ₅₀ = 7,700 mg/kg	OECD SIDS, 1999b	Reported in a secondary source with limited study details provided; purity unknown.	
	Cyanuric acid: Mouse $LD_{50} = 3,400$ mg/kg	OECD SIDS, 1999b	Reported in a secondary source with limited study details provided; purity unknown.	
	Cyanuric acid: Rabbit LD ₅₀ >10 mg/kg	OECD SIDS, 1999b	Reported in a secondary source with limited study details provided; purity unknown.	
Dermal	Melamine cyanurate: Estimated to have limited bioavailability and therefore is of low potential for the dermal route of exposure.	Professional judgment	Based on physical chemical properties including limited bioavailability and low water solubility.	
	Melamine: Rabbit LD ₅₀ >1,000 mg/kg	Unknown, 1990	Sufficient study details were not available.	
	Cyanuric acid: Rabbit LD ₅₀ >7,940 mg/kg	OECD SIDS, 1999b	Reported in a secondary source with limited study details provided; purity unknown.	
	Cyanuric acid: Rabbit LD ₅₀ >5,000 mg/kg	ECHA, 2011b	Sufficient study details reported in a secondary source; OECD guideline 402.	
Inhalation	Melamine cyanurate: Estimated to have limited bioavailability and therefore is of low potential for the inhalation route of exposure.	Professional judgment	Based on physical chemical properties including limited bioavailability and low water solubility.	

	Melamine Cyanurate CASRN 37640-57-6			
PROPEI	RTY/ENDPOINT	DATA	REFERENCE	DATA QUALITY
		Melamine: Rat $LC_{50} = 3.248 \text{ mg/L}$	Ubaidullajev 1993	The study details, if present, were not translated into English.
		Cyanuric acid: Rat $LC_{50} > 5.25 \text{ mg/L}$	ECHA, 2011b	Sufficient study details reported in a secondary source; OECD
				guideline 403.
Carcinogenicity		MODERATE: Estimated based on the dissolution product melamine. There is evidence that oral melamine exposure causes carcinogenicity in experimental animals; however, there was no evidence located as to its carcinogenicity to humans. Tumor formation in animals appears to happen in a mechanical nature under conditions in which it produces bladder calculi. Cyanuric acid is not carcinogenic. There were no data located as to the carcinogenic potential of the melamine cyanurate complex. IARC classifies melamine as Group 3: not classifiable as to its carcinogenicity to humans.		
	OncoLogic Results	Melamine: Marginal (Estimated)	OncoLogic, 2005	
	Carcinogenicity (Rat and Mouse)	Melamine: Group 3: melamine is not classifiable as to its carcinogenicity to humans; there is inadequate evidence in humans for the carcinogenicity of melamine, and there is sufficient evidence in experimental animals for the carcinogenicity of melamine under conditions in which it produces bladder calculi.	IARC, 1999	IARC classification statement.

Melamine Cyanurate CASRN 37640-57-6			
PROPERTY/ENDPOINT	DATA	REFERENCE	DATA QUALITY
PROPERTY/ENDPOINT	Melamine: Significant formation of transitional cell carcinomas in the urinary bladder of dosed male rats and significant chronic inflammation in the kidney of dosed female rats were observed following exposure in the feed for up to 103 weeks. Carcinoma formation was significantly correlated with the incidence of bladder stones. A transitional-cell papilloma was observed in the urinary bladder of a single high dose male rat, and compound related lesions were observed in the urinary tract of dosed animals. Based on the mechanical	NTP, 1983; Huff, 1984; Melnick et al., 1984	Sufficient study details reported.
	nature of tumor formation, FDA and EPA considered melamine noncarcinogenic. Melamine: Increased incidence of acute and chronic inflammation and epithelial hyperplasia of the urinary bladder was observed in male mice following oral (feed) exposure for up to 103 weeks. Bladder stones and compound related lesions were observed in the urinary tract of test animals. There was no evidence of	NTP, 1983; Huff, 1984; Melnick et al., 1984	Sufficient study details reported.
	bladder tumor development. Melamine was not considered carcinogenic.		

	Melamine Cyanurate CASRN 37640-57-6				
PROPERTY/ENDPOINT	DATA	REFERENCE	DATA QUALITY		
	Melamine: Melamine-induced proliferative lesions of the rat urinary tract were directly due to the irritant stimulation of calculi, and not to molecular interactions between melamine or its metabolites with the bladder epithelium.	Okumura et al., 1992	Sufficient study details reported.		
	Melamine: Water intake, used as an index of urinary output, was increased by NaCl treatment. Calculus formation resulting from melamine administration was suppressed dose-dependently by the simultaneous NaCl treatment. The main constituents of calculi were melamine and uric acid (total contents 61.1–81.2%). The results indicate that melamine-induced proliferative lesions of the urinary tract of rats were directly due to the irritation induced-stimulation of calculi, and not molecular interactions between melamine itself or its metabolites with the bladder epithelium.	Ogasawara et al., 1995	Sufficient study details reported.		
	Melamine: As an initiator, melamine caused no significant increase in papillomas per mouse when compared to controls.	Perrella and Boutwell, 1983	Sufficient study details reported; non-guideline study.		

Melamine Cyanurate CASRN 37640-57-6			
PROPERTY/ENDPOINT	DATA	REFERENCE	DATA QUALITY
	Melamine: Diffuse papillary hyperplasia of the bladder epithelium and bladder calculi were observed in all melamine treated rats. Elevated spermidine/spermine N1-acetyltransferase (SAT) activity following melamine treatment was considered to be an indicator of cell proliferation.	Matsui-Yuasa et al., 1992	Sufficient study details reported; non-guideline study.
	Melamine: Decreased antitumor activity was correlated with increasing demethylation; melamine was considered inactive as an antitumor drug.	Rutty and Connors, 1977	Sufficient study details were not available.
	Melamine: In an <i>in vitro</i> cytotoxicity study in cultured ADJ/PC6 plasmacytoma ascites tumor cells the ID ₅₀ was 470 μg/mL after 72 hours of treatment.	Rutty and Abel, 1980	Sufficient study details were not available.
Combined Chronic Toxicity/ Carcinogenicity	Melamine: No effects were observed in rats fed 1,000 ppm of melamine. Four of the 10 rats fed 10,000 ppm of melamine had bladder stones associated with the development of benign papillomas.	Anonymous, 1958	Sufficient study details were not available.
	Melamine: Increased incidence of urinary bladder stones (6/20 rats) was noted in the 10,000 ppm dose group, and was associated with an increase in benign papillomata. The NOAEL was determined to be 1,000 ppm (67 mg/kg).	American Cyanamid Company, 1955	Sufficient study details were not available.

	Melamine Cyanurate CASRN 37640-57-6			
PROPER	RTY/ENDPOINT	DATA	REFERENCE	DATA QUALITY
		Cyanuric acid: Rat, oral (drinking water), 2-year toxicity and oncogenicity study; there was no evidence of treatment-related carcinogenic effects in tissues or organs in any treatment group.	ECHA, 2011b	Sufficient study details reported in a secondary source; EU Method B.33 (combined chronic toxicity/carcinogenicity test); test substance identified as strazinetriol, monosodium salt (monosodium cyanurate monohydrate) 99.7% (equivalent to
Genotoxicity		Cyanuric acid: Mouse, oral (drinking water), 2-year toxicity and oncogenicity study; there was no evidence of treatment-related carcinogenic effects in tissues or organs in any treatment group. MODERATE: Estimated based on pos	ECHA, 2011b	77.4% cyanuric acid). Sufficient study details reported in a secondary source; EU Method B.33 (combined chronic toxicity/carcinogenicity test); test substance identified as monosodium cyanurate monohydrate (equivalent to 77.5% cyanuric acid).
- Concrete		the dissolution product melamine. The Hela S3 cell and genetic toxicity in <i>Esch</i>	re were also positive results <i>in viti</i> herichia coli WP2s in a microscre	ro for DNA synthesis-inhibition in een assay following melamine
		exposure. Cyanuric acid does not cause no data located for melamine cyanurat		
	Gene Mutation in vitro	Melamine: Bacterial forward mutation assay: Negative with and without liver activation	Haworth et al., 1983; NCI/NTP, 2007	Sufficient study details reported.
		Melamine: Bacterial forward mutation assay: Negative	Seiler, 1973	Sufficient study details were not available.
		Melamine: Bacterial reverse mutation assay: Negative with and without liver activation	Lusby et al., 1979	Sufficient study details were not available.
		Melamine: Bacterial reverse mutation assay: Negative with and without unspecified metabolic activation	Mast et al., 1982a	Sufficient study details were not available.

Melamine Cyanurate CASRN 37640-57-6			
PROPERTY/ENDPOINT	DATA	REFERENCE	DATA QUALITY
	Melamine: <i>In vitro</i> mouse lymphoma test: Negative with and without liver activation	McGregor et al., 1988; NCI/NTP, 2007	Sufficient study details reported.
	Melamine: CHO/HGPRT forward mutation assay: Negative with and without liver activation	Mast et al., 1982a	Sufficient study details were not available.
	Cyanuric acid: Negative for mutagenicity to <i>S. typhimurium</i> TA1535, TA1537, TA98, TA100 with and without metabolic activation	OECD SIDS, 1999b	Reported in a secondary source with limited study details provided; purity unknown.
	Cyanuric acid: Negative for bacteriophage Lambda induction in <i>E. coli</i> with and without metabolic activation	OECD SIDS, 1999b	Reported in a secondary source with limited study details provided; purity unknown.
Gene Mutation in vivo			No data located.
Chromosomal Aberrations in vitro	Melamine cyanurate: In vitro chromosomal aberrations test: Negative in Chinese hamster lung fibroblasts (V79) with and without metabolic activation	ECHA, 2011a	OECD guideline 473.
	Melamine: In vitro chromosomal aberrations test: Negative in CHO with and without liver activation	Galloway et al., 1987; NCI/NTP, 2007	Sufficient study details reported.
	Melamine: In vitro sister chromatid exchange assay: Negative in CHO with and without liver activation	Galloway et al., 1987; NCI/NTP, 2007	Sufficient study details reported.
	Melamine: <i>In vitro</i> sister chromatid exchange assay: Negative in CHO with and without liver activation	Mast et al., 1982a	Sufficient study details were not available.
	Cyanuric acid: Negative for chromosomal aberrations in Chinese hamster lung cells with and without metabolic activation	OECD SIDS, 1999b	Reported in a secondary source with limited study details provided; 99.5% purity.

	Melamine Cyanurate CASRN 37640-57-6			
PROPERTY/E	NDPOINT	DATA	REFERENCE	DATA QUALITY
		Cyanuric acid: Negative for sister chromatid exchange in CHO cells with and without metabolic activation	OECD SIDS, 1999b; ECHA, 2011b	Sufficient study details reported in secondary sources; purity equivalent to 77% cyanurate.
	omosomal rrations <i>in vivo</i>	Melamine: <i>In vivo</i> mouse micronucleus test: The initial test gave a positive trend ($P = 0.003$) for chromosomal damage; however, both peripheral blood smears and the repeat bone marrow test were negative. The overall conclusion was that melamine does not induce chromosomal damage.	NTP, 1983; Shelby et al., 1993	Sufficient study details reported.
		Melamine: In vivo mouse micronucleus test: Negative without activation Melamine: In vivo chromosome aberrations test in mice: Positive Melamine: In vivo sister chromatid	Mast et al., 1982b NCI/NTP, 2007 NCI/NTP, 2007	Sufficient study details were not available. Sufficient study details reported. Sufficient study details reported.
DNA Repa	Damage and hir	exchange assay in mice: Positive Melamine: In vivo and in vitro unscheduled DNA synthesis (UDS) test: None of the tested chemicals, including melamine, were genotoxic hepatocarcinogens in the in vivo assay, and melamine was negative for UDS in the in vitro assay	Mirsalis et al., 1983	Sufficient study details were not available.
		Melamine: SOS/umu test: Negative for its ability to result in DNA damage and induce the expression of the umu operon Melamine: DNA synthesis-inhibition test in Hela S3 cells: Inhibits DNA synthesis by 50% (DI ₅₀) at >300 μM	Reifferscheid and Heil, 1996 Heil and Reifferscheid, 1992	Non-guideline study. Sufficient study details were not available.

Melamine Cyanurate CASRN 37640-57-6				
PROPERTY/ENDPOINT	DATA	REFERENCE	DATA QUALITY	
Other	Melamine: Sex-linked recessive lethal/reciprocal translocation: Results were considered equivocal based on 0.18% and 0.36% total lethal following oral and injection exposure, respectively, compared to control total lethal of 0.07% for oral and 0.09% for injection	NCI/NTP, 2007	Sufficient study details reported.	
	Melamine: Drosophila Muller-5 test: Negative for mutagenicity	Rohrborn, 1959	Sufficient study details were not available.	
	Melamine: Drosophila melanogaster Sex-linked recessive lethal: No mutagenic effects were observed.	Luers and Rohrborn, 1963	Sufficient study details were not available.	
	Melamine: In vitro flow cytometric DNA repair assay: Negative for genotoxic effects	Seldon et al., 1994	Non-guideline study.	
	Melamine: Microscreen assay: Positive for genetic toxicity in <i>E.coli</i> WP2s	Rossman et al., 1991	Non-guideline study.	
	Melamine: Growth and genotoxic effects to bacteria (Salmonella typhimurium) and yeast (Saccharomyces cerevisiae): Nonmutagenic in S.typhimurium with or without S-9 mix. The growth of eight out of nine strains tested was delayed by 10 mM melamine during 24-hour cultivation. S.cerevisiae strain was tested, and did not recover its growth following 48-hour cultivation.	Ishiwata et al., 1991	Sufficient study details were not available.	

Melamine Cyanurate CASRN 37640-57-6			
PROPERTY/ENDPOINT	DATA	REFERENCE	DATA QUALITY
Reproductive Effects	MODERATE: Potential for reproductive toxicity estimated based on data for a confidential analog that reports a NOAEL of 1,600 ppm (191-341 mg/kg/day) in rats orally exposed. Data based on the dissolution products indicate no effects on reproductive parameters in rats orally exposed to cyanuric acid for up to 3 generations or when exposed to melamine in a 13-week toxicity study. There were no data located regarding reproductive toxicity following exposure to melamine cyanurate.		
Reproduction/ Developmental Toxicity Screen	Rat, oral; potential for reproductive toxicity NOAEL = 1,600 ppm (191-341 mg/kg/day) (Estimated by analogy)	Professional judgment	Estimated based on analogy to confidential analog; LOAEL not identified; study details not provided.
Combined Repeated Dose with Reproduction/ Developmental Toxicity Screen	Cyanuric acid: Rat, oral (gavage), males exposed for 45 days, females exposed from 14 days prior to mating to LD 3; there were no effects on reproductive parameters including copulation index, fertility index, gestation length, numbers of corpora lutea or implantations, implantation index, gestation index, delivery index and behavior at delivery and lactation. NOAEL ≥600 mg/kg/day (highest dose tested)	OECD SIDS, 1999b	Reported in a secondary source; conducted according to OECD guidelines; 99.8% purity. LOAEL not established for reproductive toxicity.

Melamine Cyanurate CASRN 37640-57-6			
PROPERTY/ENDPOINT	DATA	REFERENCE	DATA QUALITY
Reproduction and Fertility Effects	Cyanuric acid: Rat, oral, exposure initiated at 36 days of age to F_0 generation, 21 days to F_1 and F_2 parents and administered until termination of each generation; F_0 males and females exposed minimum of 100 days, F_1 and F_2 male and females exposed a minimum of 120 days; There were no treatment-related reproductive effects observed. NOAEL $F_0 \ge \sim 470$ mg/kg-day (male) NOAEL $F_0 \ge \sim 950$ mg/kg-day (female) Melamine: There were no treatment-related macroscopic or microscopic effects on mammary glands, ovaries, prostate, seminal vesicles, testes and uterus in rats and mice in a 13-week	OECD, 1999a	Sufficient study details reported in secondary source; EU Method B.35 (two-generation reproduction toxicity test); test substance identified as sodium salt of cyanuric acid (equivalent to 77.5% cyanuric acid. Study details, including administered dose information, were not provided.
Developmental Effects	MODERATE: Estimated based on and melamine and cyanuric acid indicate n melamine during gestation. There were exposure to melamine cyanurate.	o developmental effects in rats or	rally exposed to cyanuric acid or
Reproduction/ Developmental Tox Screen	Potential for developmental toxicity (Estimated by analogy)	Professional judgment	Estimated based on analogy to nitrogen heterocycles.

Melamine Cyanurate CASRN 37640-57-6			
PROPERTY/ENDPOINT	DATA	REFERENCE	DATA QUALITY
Combined Repeated Dose with Reproduction/ Developmental Toxicity Screen	Cyanuric acid: Rat, oral (gavage), males exposed for 45 days, females exposed from 14 days prior to mating to LD 3. There were no effects in offspring parameters including number sex ratio, live birth and viability indices, body weight, or incidences of external and visceral abnormalities. NOAEL ≥600 mg/kg/day (highest dose tested)	OECD SIDS, 1999b	Reported in a secondary source; conducted according to OECD guidelines; 99.8% purity. LOAEL not established for developmental toxicity.
	Cyanuric acid: Rat, oral, exposure initiated at 36 days of age to F_0 generation, 21 days to F_1 and F_2 parents and administered until termination of each generation; F_0 males and females exposed minimum of 100 days, F_1 and F_2 male and females exposed a minimum of 120 days. There were no treatment-related developmental effects observed. NOAEL $F_0 \ge \sim 470$ mg/kg-day (male) NOAEL $F_0 \ge \sim 950$ mg/kg-day (female)	ECHA, 2011b	Sufficient study details reported in secondary source; EU Method B.35 (two-generation reproduction toxicity test); test substance identified as sodium salt of cyanuric acid (equivalent to 77.5% cyanuric acid).
Prenatal Development	Melamine: Signs of maternal toxicity at 136 mg/kg-day included decreased body weight and feed consumption, hematuria (23/25 rats), indrawn flanks (7/25 rats), and piloerection (1/25 rats). No adverse effects on gestational parameters and no signs of developmental toxicity were noted. NOAEL ≥1,060 mg/kg-day	Hellwig et al., 1996	Study details reported in a secondary source.

Melamine Cyanurate CASRN 37640-57-6				
PROPE	RTY/ENDPOINT	DATA	REFERENCE	DATA QUALITY
		Cyanuric acid: Rat, oral (gavage); exposure on GD 6-15; There were no developmental effects observed. NOAEL = 5,000 mg/kg-day (highest dose tested)	ECHA, 2011b	Sufficient study details reported in a secondary source; EU method B.31 (prenatal developmental toxicity study); test substance identified as monosodium cyanurate monohydrate; 99% purity (equivalent to 77.4% cyanuric acid).
77	Postnatal Development			No data located.
Neurotoxicity	Neurotoxicity Screening Battery (Adult)	LOW: Estimated to not have potential Potential for neurotoxicity is expected to be low (Estimated)	Expert judgment	Estimated based on expert judgment.
		HIGH: Based on kidney toxicity following repeated oral exposure to melamine cyanurate and simultaneous co-exposure to melamine and cyanuric acid in rats. Kidney effects included increased plasma BUN and creatinine levels, the formation of precipitates in the kidney and acute renal failure. Repeated oral exposure to the dissolution product melamine also results in urinary bladder stones at doses in the moderate hazard range. The hazard designation for cyanuric acid is considered to be low.		
		Melamine cyanurate: Rat, 7-day feeding study. Increased plasma BUN and creatinine levels at 666 ppm (66.6 mg/kg/day (nominal); severe kidney toxicity at 2,000 ppm (200 mg/kg-day); formation of precipitates in the kidney. There were also mortality, signs of toxicity, decreased body weight and food consumption, changes in organ weights, gross pathology and nonneoplastic histopathology at higher doses. NOEL: 200 ppm (~ 10 mg/kg-day) LOAEL: 660 ppm (~ 66.6 mg/kg-day) – based on increased plasma BUN and creatinine levels.	ECHA, 2011a	Reported in a secondary source. Study designed to test kidney toxicity; test substance identified as melaminzyanurat; purity > 99%.

Melamine Cyanurate CASRN 37640-57-6				
PROPERTY/ENDPOINT	DATA	REFERENCE	DATA QUALITY	
PROPERTY/ENDPOINT			Both melamine and cyanurate were added to feed with a 1:1 ratio; primary source.	
	administered melamine (200 mg/kg-day) or cyanuric acid (200 mg/kg-day) alone. NOAEL: 10 mg/kg-day LOAEL: 33 mg/kg-day (based on kidney toxicity)			

	Melamine Cyanurate CASRN 37640-57-6			
PROPERTY/ENDPOINT	DATA	REFERENCE	DATA QUALITY	
	Melamine and cyanuric acid co- exposure: Melamine and cyanuric acid orally (gavage) administered separately formed crystals of melamine cyanurate in kidney of rats. There was decreased creatinine clearance, increased in serum	ECHA, 2011a	Reported in a secondary sources. Effect levels not identified.	
	creatinine and BUN; increased absolute and relative kidney weight Melamine: Rat 28-day dietary toxicity	RTI, 1983	Sufficient study details reported.	
	study: Clinical signs included a dose- related increase in pilo-erection, lethargy, bloody urine spots in the cage			
	and on the pelage of animals, and chromodacryorrhea. The incidence of urinary bladder calculi and urinary bladder hyperplasia in treated animals			
	was dose dependent, with a significant relationship between the calculi and hyperplasia. Calculi composition			
	indicated the presence of an organic matrix containing melamine, phosphorus, sulfur, potassium, and			
	chloride. Crystals of dimelamine monophosphate were identified in the urine.			
	NOAEL: 2,000 ppm (240 mg/kg/day), excluding the observed increase in water consumption and the incidence of			
	crystalluria. LOAEL: 4,000 ppm (475 mg/kg/day) based on the formation of calculi.			

Melamine Cyanurate CASRN 37640-57-6			
PROPERTY/ENDPOINT	DATA	REFERENCE	DATA QUALITY
	Melamine: Rabbit and dog 28-day dietary toxicity study: No significant rise in the body temperature of rabbits was noted. Gross histological examination of the heart, lung, liver, spleen, thyroid, pancreas, intestines, kidneys and bladder did not show pathological changes. A zone of fat was found in the inner part of the renal cortex in two dogs, but also in the kidneys of 3 control dogs.	Lipschitz and Stokey, 1945	Sufficient study details were not available.
	Melamine: Rat 28-day dietary toxicity study: Incidence and size of bladder stones were directly related to the amount of substance administered. The larger stones were found to be unchanged melamine in a matrix of protein, uric acid and phosphate. Lowest effect dose (LED): 1,500 ppm (~125 mg/kg) in males.	American Cyanamid Company, 1984	Sufficient study details were not available.

Melamine Cyanurate CASRN 37640-57-6			
PROPERTY/ENDPOINT	DATA	REFERENCE	DATA QUALITY
	Melamine: Rat 90-day dietary toxicity	NTP, 1983; Melnick et al.,	Sufficient study details reported.
	study: One male rat receiving 18,000	1984; ECHA, 2011a	
	ppm and two males receiving 6,000		
	ppm died. Mean body weight gain and		
	feed consumption were reduced. Stones		
	and diffuse epithelial hyperplasia in the		
	urinary bladders were observed in male		
	rats of all treatment groups. Focal		
	epithelial hyperplasia was observed in		
	only 1 male. A second and third 13-		
	week repeated dose toxicity study was		
	conducted in rats at a dose range of 750		
	to 18,000 ppm; bladder stones were		
	observed at all dose levels. At 18,000		
	ppm, stones occurred in diets with and		
	without the addition of ammonium		
	chloride to drinking water.		
	LOAEL = 700 ppm (72 mg/kg/day)		

Melamine Cyanurate CASRN 37640-57-6			
PROPERTY/ENDPOINT	DATA	REFERENCE	DATA QUALITY
	Melamine: Mouse 90-day dietary toxicity study: a single female mouse died after receiving 9,000 ppm. Mean body weight gain relative to controls was depressed. The incidence of mice with bladder stones was dose-related and was greater in males than in females. Sixty percent of mice having bladder ulcers also had urinary bladder stones. Bladder ulcers were multifocal or associated with inflammation (cystitis). Epithelial hyperplasia and bladder stones were observed together in 2 mice. Also, epithelial cell atypia was seen. NOAEL: 6,000 ppm (600 mg/kg-day).	NTP, 1983; Melnick et al., 1984	Sufficient study details reported.
	LOAEL: 9,000 ppm (900 mg/kg-day) Melamine: Increased incidence of acute and chronic inflammation and epithelial hyperplasia of the urinary bladder was observed in mice following oral (feed) exposure for up to 103 weeks. There was also increased incidence of bladder stones in male mice. LOAEL = 2,250 mg/kg diet (lowest dose tested) Melamine: Dog 1-year dietary toxicity	NTP, 1983; ECHA, 2011a American Cyanamid Company,	Repeated dose effects described in a carcinogenicity bioassay study. Sufficient study details were not
	study: crystalluria started 60 to 90 days into treatment, and persisted during the study period. No other effects attributable to melamine were observed.	1955	available.

Melamine Cyanurate CASRN 37640-57-6				
PROPERTY/ENDPOINT	DATA	REFERENCE	DATA QUALITY	
	Melamine: Rat 30-month dietary toxicity study: Neither accumulation of	Mast et al., 1982c	Sufficient study details were not available.	
	calculi nor any treatment-related urinary bladder lesions were found.			
	Melamine: Rat 24- to 30-month dietary toxicity study: A dose related trend for	American Cyanamid Company, 1983	Sufficient study details were not available.	
	dilated glands in glandular gastric mucosa and inflammation in non			
	glandular gastric mucosa was observed.			
	Urinary bladder calculi formation was not observed.			



Melamine Cyanurate CASRN 37640-57-6				
PROPERTY/ENDPOINT DATA	REFERENCE	DATA QUALITY		
PROPERTY/ENDPOINT Cyanuric acid: Rat, oral (gavage), combined repeat dose and reproductive/developmental toxicity screening test; males exposed for 44 days, females exposed from 14 days prior to mating to LD day 3. Toxic effects included: reddish urine, decreased body weight gain (males), increased erythrocytes and leukocytes in urine, decreased erythrocyte count, hemoglobin, and heatocrit (male), increased urea nitrogen and creatinine, decreased sodium (male), dilation of renal tubules, necrosis or hyperplasia of the tubular epithelium, increased basophilic tubules, neutrophilic infiltration, mineralization and fibrosis in the kids, hyperplasia of the mucosal epithelium in urinary bladder and vacuolization of the zona fasciculate in the adrenals, increased absolute and relative kidney weight and relative adrenal weights (both sexes), atrophic thymus (females). NOAEL = 150 mg/kg/day	OECD SIDS, 1999b	Reported in a secondary source with limited study details provided; 99.8% purity.		

Melamine Cyanurate CASRN 37640-57-6			
PROPERTY/ENDPOINT	DATA	REFERENCE	DATA QUALITY
	Cyanuric acid: Rat, oral (drinking water), 2-year toxicity and oncogenicity study; red urine in males at the highest dose was observed (371 mg/kg-day); there were no treatment-related changes in hematology, clinical chemistry, urinalysis, or organ weights; nonneoplastic lesion in urinary tracts and heart and urinary tract lesions of males exposed to 5,375 ppm (371 mg/kg-day) for 6-12 months; There were no treatment-related lesions in rats exposed for 18 or 24 months. NOAEL = 154 mg/kg-day (male) LOAEL = 371 mg/kg-day (male)	ECHA, 2011b	Sufficient study details reported in a secondary source; EU Method B.33 (combined chronic toxicity/carcinogenicity test); test substance identified as strazinetriol, monosodium salt (monosodium cyanurate monohydrate) 99.7% (equivalent to 77.4% cyanuric acid).
	Cyanuric acid: Mouse, oral (drinking water), 2-year toxicity and oncogenicity study; there were no treatment-related effects. NOAEL ≥ 1,520 mg/kg-day (male) NOAEL ≥ 1,580 mg/kg-day (female)	ECHA, 2011b	Sufficient study details reported in a secondary source; EU Method B.33 (combined chronic toxicity/carcinogenicity test); test substance identified as monosodium cyanurate monohydrate (equivalent to 77.5% cyanuric acid).
	Cyanuric acid: Mouse, oral (drinking water), 13-week subchronic toxicity study; there were no treatment related effects at doses as high as 1,523 mg/kg-day (males) and 1,582 mg/kg-day (females) NOAEL ≥1,523 mg/kg-day (male) NOAEL ≥1,582 mg/kg-day (female)	ECHA, 2011b	Sufficient study details reported in a secondary source; test substance identified as s-trazinetriol, monosodium salt (monosodium cyanurate monohydrate) 99.5% (equivalent to 76.9% cyanuric acid).

Melamine Cyanurate CASRN 37640-57-6			
PROPERTY/ENDPOINT	DATA	REFERENCE	DATA QUALITY
	Cyanuric acid: Rat, oral (drinking water, 13-week toxicity study; there were no treatment-related effects NOAEL ≥521 mg/kg-day (male) NOAEL ≥717 mg/kg-day (female)	ECHA, 2011b	Sufficient study details reported in a secondary source; test substance identified as s-trazinetriol, monosodium salt (monosodium cyanurate monohydrate) (equivalent to 77.34% cyanuric acid.
Skin Sensitization	LOW: Estimated based on evidence of	mild skin sensitization following	exposure to the dissolution product
	cyanuric acid. Melamine, also a dissolu		
	humans or guinea pigs. There was no d		
Skin Sensitization	Melamine: No evidence of primary dermal irritation or sensitization in a human patch test	American Cyanamid Company, 1955; Trochimowicz et al., 2001	Sufficient study details were not available.
	Melamine: Non-sensitizing to guinea	Fasset et al.,1963/1981;	Sufficient study details were not
	pigs	Trochimowicz et al., 2001	available.
	Cyanuric acid: Borderline or mild skin sensitization in mice.	ECHA, 2011b	Sufficient study details reported in a secondary source; OECD guideline 429.
Respiratory Sensitization	No data located.		
Respiratory Sensitization			No data located.
Eye Irritation	LOW: Estimated based on mild-to-moo products melamine and cyanuric acid. irritation.	There was no data located for mo	elamine cyanurate for eye
Eye Irritation	Melamine: Non-irritating to rabbit eyes	BASF, 1969	Sufficient study details were not available.
	Melamine: Non-irritating to rabbit eyes following 0.5 mL of 10% melamine	American Cyanamid Company, 1955; Trochimowicz et al., 2001	Sufficient study details were not available.
	Melamine: Mild irritant to rabbit eyes following exposure to 30 mg of dry powder	American Cyanamid Company, 1955; Trochimowicz et al., 2001	Sufficient study details were not available.
	Melamine: Slightly irritating to rabbit eyes	Marhold, 1972	Sufficient study details were not available.

Melamine Cyanurate CASRN 37640-57-6					
PROPER	RTY/ENDPOINT	DATA	REFERENCE	DATA QUALITY	
		Cyanuric acid: Slightly to moderately irritating to rabbit eyes	OECD SIDS, 1999b	Sufficient study details reported in secondary source; OECD guideline 405.	
		Cyanuric acid: Slightly irritating to rabbit eyes	ECHA, 2011b	Sufficient study details reported in a secondary source; OECD guideline 405; fully reversible within: 3 days.	
Dermal Irritation		LOW: Estimated based on slight irrita			
		cyanuric acid. Melamine, also a dissolu			
		skin. There were no data located for m			
	Dermal Irritation	Melamine: Not irritating to rabbit skin	Rijcken, 1995	OECD 404 guideline study.	
		Melamine: Not irritating to rabbit skin	BASF, 1969	Sufficient study details were not available.	
		Melamine: Not irritating to rabbit skin	American Cyanamid Company, 1955; Trochimowicz et al., 2001	Sufficient study details were not available.	
		Melamine: Not irritating to rabbit skin	Fasset et al., 1963/1981; Trochimowicz et al., 2001;	Sufficient study details were not available.	
		Cyanuric acid: Slightly irritating to rabbit skin	OECD SIDS, 1999b, ECHA, 2011b	Sufficient study details reported in a secondary source; OECD guideline 404.	
Endocrine Activity	,	There were insufficient data located to			
		In one study, melamine did not exhibit estrogenic activity <i>in vitro</i> in a yeast two-hybrid assay.			
		Melamine: Showed no estrogenic activity (no change in B-galactosidase activity) in an <i>in vitro</i> yeast two-hybrid assay in <i>Saccharomyces cerevisia</i> Y 190	ECHA, 2011a	Reported in a secondary source. Non-guideline study.	

Melamine Cyanurate CASRN 37640-57-6					
PROPEI	RTY/ENDPOINT	DATA REFERENCE DATA QUALITY			
Immunotoxicity		Located data were not sufficient to determine the hazard potential for this endpoint.			
	Immune System Effects	Melamine: Did not inhibit the mitogenesis of B- and T- lymphocytes in an <i>in vitro</i> mouse lymphocyte mitogenesis test.	ECHA, 2011a	Reported in a secondary source. Unclear how well mitogenesis test assesses immunotoxicity of chemicals.	
		ECOTOXICITY			
ECOSAR Class		Melamine: Anilines (amino-meta), Melan	mines; Cyanuric acid: Aromatic tria	azines	
Acute Toxicity		LOW: Melamine cyanurate has low water solubility and therefore it is estimated that it will display no effects at saturation (NES) because the amount dissolved in water is not anticipated to reach a concentration at which adverse effects may be expressed. A low hazard concern is also assigned for the dissociation products, melamine and cyanuric acid, based on experimental data.			
Fish LC ₅₀		Melamine cyanurate:	No data located.	Not amenable to estimation by available models that cannot accept chemicals with complex organic cations and anions.	
		Melamine cyanurate: Melamine cyanurate has low water solubility and therefore it is estimated that it will display NES.	Professional judgment	The amount of melamine cyanurate dissolved in water is not anticipated to reach a concentration at which adverse effects may be expressed.	
		Melamine : Leuciscus idus melanotus 48-hour LC ₅₀ >500 mg/L (Experimental)	OECD SIDS, 1999a	Study details reported in a secondary source.	
		Melamine: <i>Oryzias latipes</i> 48-hour LC ₅₀ = 1,000 mg/L (Experimental)	OECD SIDS, 1999a	Study details reported in a secondary source.	
		Melamine: <i>Poecilia reticulata</i> 96-hour LC ₅₀ >3,000 mg/L (Experimental)	OECD SIDS, 1999a	Study details reported in a secondary source.	
		Melamine: Poecilia reticulata 4,400 mg/L dose lethal to <10% (Experimental)	OECD SIDS, 1999a	Study details reported in a secondary source.	

Melamine Cyanurate CASRN 37640-57-6			
PROPERTY/ENDPOINT	DATA	REFERENCE	DATA QUALITY
	Melamine : Fish 96-hour LC ₅₀ = 2,680 mg/L (Estimated) ECOSAR: Anilines (amino-meta)	EPI	
	Melamine : Fish 96-hour LC ₅₀ = 391 mg/L (Estimated) ECOSAR: Melamines	EPI	
	Melamine : Fish 96-hour LC ₅₀ = 14,272 mg/L (Estimated) ECOSAR: Neutral organics	EPI	
	Cyanuric acid: Oryzias latipes 96-hour LC ₅₀ >100 mg/L Semi-static and flow-through open conditions (Experimental)	OECD SIDS 1999b	Cyanuric acid (99.7% purity); study details reported in a secondary source; separate experiments conducted with flow-through and semi-static conditions according to OECD TG203 guidelines.
	Cyanuric acid: Lepomis macrochirus (fathead minnow) 96-hour LC ₅₀ >1,000 mg/L Static conditions (Experimental)	ECHA, 2011b	Cyanuric acid; purity unknown; not a guideline study but well reported in a secondary source.
	Cyanuric acid: Pimephales promelas (bluegill sunfish) 96-hour LC ₅₀ >2,100 mg/L Static conditions (Experimental)	ECHA, 2011b	Cyanuric acid; well reported in a secondary source.
	Cyanuric acid: Fish 96-hour LC ₅₀ = 72.04 mg/L (Estimated) ECOSAR: Aromatic triazines	EPI	

Melamine Cyanurate CASRN 37640-57-6			
PROPERTY/ENDPOINT	DATA	REFERENCE	DATA QUALITY
	Cyanuric acid : Fish 96-hour $LC_{50} =$	EPI	
	116.98 mg/L		
	(Estimated)		
	ECOSAR: Neutral organics		



Melamine Cyanurate CASRN 37640-57-6			
PROPERTY/ENDPOINT	DATA	REFERENCE	DATA QUALITY
Daphnid LC ₅₀	Melamine cyanurate:	No data located.	Not amenable to estimation by available models that cannot accept chemicals with complex organic cations and anions.
	Melamine cyanurate: Melamine cyanurate has low water solubility and therefore it is estimated that it will display NES. Cyanuric acid: Daphnia magna 48-	Professional judgment OECD SIDS 1999b	The amount of melamine cyanurate dissolved in water is not anticipated to reach a concentration at which adverse effects may be expressed. Cyanuric acid (99.7% purity); study
	hour $EC_{50} = 1,000 \text{ mg/L}$ (immobilization); static, open-system conditions (Experimental)		details reported in a secondary source; study conducted according to OECD TG202 guidelines; 1,000 mg/L was the highest dose tested.
	Cyanuric acid: Daphnia magna 48- hour LC ₅₀ >1,000 mg/L Static conditions (Experimental)	ECHA, 2011b	Cyanuric acid; not a guideline study, but well reported in a secondary source; purity not known.
	Cyanuric acid: Daphnid 48-hour LC ₅₀ = 34.65 mg/L (Estimated) ECOSAR: Aromatic triazines	EPI	
	Cyanuric acid: Daphnid 48-hour LC ₅₀ = 61.33 mg/L (Estimated) ECOSAR: Neutral organics	EPI	
	Melamine: Daphnid 48-hour LC ₅₀ = 6.23 mg/L (Estimated) ECOSAR: Anilines (amino-meta)	EPI	
	Melamine: Daphnid 48-hour LC ₅₀ = 144.34 mg/L (Estimated) ECOSAR: Melamines	EPI	

	Melamine Cyanurate CASRN	37640-57-6	
PROPERTY/ENDPOINT	DATA	REFERENCE	DATA QUALITY
	Melamine: Daphnid 48-hour LC ₅₀ = 4,805 mg/L (Estimated) ECOSAR: Neutral organics	EPI	
Green Algae EC ₅₀	Melamine cyanurate:	No data located.	Not amenable to estimation by available models that cannot accept chemicals with complex organic cations and anions.
	Melamine cyanurate: Melamine cyanurate has low water solubility and therefore it is estimated that it will display NES.	Professional judgment	The amount of melamine cyanurate dissolved in water is not anticipated to reach a concentration at which adverse effects may be expressed.
	Melamine: Scenedesmus pannonicus 4-day EC ₅₀ = 940 mg/L (Experimental); 4-day NOEC = 320 mg/L (Experimental)	OECD SIDS, 1999a	Reported in a secondary source, study details and test conditions were not provided.
	Melamine: Green algae 96-hour EC ₅₀ = 2.79 mg/L (Estimated) ECOSAR class: Anilines (amino-meta)	EPI	
	Melamine: Green algae 96-hour EC ₅₀ = 325 mg/L (Estimated) ECOSAR class: Melamines	EPI	
	Melamine : Green algae 96-hour EC ₅₀ = 4,396 mg/L (Estimated) ECOSAR class: Neutral organics	EPI	
	Cyanuric acid: Selenastrum capricornutum 72-hour EC ₅₀ = 620 mg/L (biomass) 72-hour NOEC = 62.5 mg/L (Experimental)	OECD SIDS, 1999b	Cyanuric acid (99.7% purity); study details reported in a secondary source; study conducted according to OECD TG201 guidelines.

Melamine Cyanurate CASRN 37640-57-6			
PROPERTY/ENDPOINT	DATA	REFERENCE	DATA QUALITY
	Cyanuric acid: Green algae 96-hour EC ₅₀ = 0.11 mg/L (Estimated) ECOSAR: Aromatic triazines	EPI	
	Cyanuric acid: Green algae 96-hour EC ₅₀ = 56.87 mg/L (Estimated) ECOSAR: Neutral organics	EPI	
Chronic Aquatic Toxicity	LOW: Melamine cyanurate has low was because the amount dissolved in water may be expressed. A low hazard concercyanuric acid, based on experimental distributions.	is not anticipated to reach a conc rn is also for assigned for the diss	entration at which adverse effects
Fish ChV	Melamine cyanurate:	No data located.	Not amenable to estimation by available models that cannot accept chemicals with complex organic cations and anions.
	Melamine cyanurate: Melamine cyanurate has low water solubility and therefore it is estimated that it will display NES.	Professional judgment	The amount of melamine cyanurate dissolved in water is not anticipated to reach a concentration at which adverse effects may be expressed.
	Melamine: Jordanella floridae 35-day NOEC ≥ 1,000 mg/L (Experimental)	OECD SIDS, 1999a	Reporteded in a secondary source, study details and test conditions were not provided.
	Melamine: Salmo gairdneri NOEC (macroscopic) = 500 mg/L (Experimental); NOEC (microscopic) <125 mg/L (Experimental)	OECD SIDS, 1999a	Reported in a secondary source, study details and test conditions were not provided.
	Melamine: Daphnia magna 21-day LC ₅₀ = 32-56 mg/L, 21-day LC ₁₀₀ = 56 mg/L, 21-day NOEC = 18 mg/L (Experimental)	OECD SIDS, 1999a	Reported in a secondary source, study details and test conditions were not provided.

Melamine Cyanurate CASRN 37640-57-6			
PROPERTY/ENDPOINT	DATA	REFERENCE	DATA QUALITY
	Melamine: Fish ChV = 263 mg/L (Estimated) ECOSAR: Anilines (amino-meta)	ЕРІ	The toxicity value was estimated through application of acute-to-chronic ratios.
	Melamine: Fish ChV = 1,102 mg/L (Estimated) ECOSAR: Melamines	EPI	
	Melamine: Fish ChV = 1,076 mg/L (Estimated) ECOSAR: Neutral organics	EPI	
	Cyanuric acid: Oncorhynchus mykiss (rainbow trout) 28-day LOEC ≥1,000 mg/L (based on growth rate) Semi-static conditions (Experimental)	ECHA, 2011b	Cyanuric acid; OECD guideline 215; well reported in a secondary source; >97% purity.
	Cyanuric acid: Fish ChV = 1.85 mg/L (Estimated) ECOSAR: Aromatic triazines	EPI	
	Cyanuric acid: Fish ChV = 11.38 mg/L (Estimated) ECOSAR: Neutral organics	EPI	
Daphnid ChV	Melamine cyanurate:	No data located.	Not amenable to estimation by available models that cannot accept chemicals with complex organic cations and anions.
	Melamine cyanurate: Melamine cyanurate has low water solubility and therefore it is estimated that it will display NES.	Professional judgment	The amount of melamine cyanurate dissolved in water is not anticipated to reach a concentration at which adverse effects may be expressed.

	Melamine Cyanurate CASRN 37640-57-6							
PROPERTY/ENDPOINT	DATA	REFERENCE	DATA QUALITY					
	Cyanuric acid: Daphnia magna 21-day EC ₅₀ = 65.9 mg/L (reproduction rate); NOEC = 32.0 mg/L Semi-static, open-system conditions (Experimental)	OECD SIDS 1999b	Cyanuric acid (99.7% purity); study details reported in a secondary source; study conducted according to OECD TG202 guidelines.					
	Cyanuric acid: Daphnia magna 21-day EC ₅₀ = 2,117 mg/L cyanuric acid (immobilization) LOEC = 378 mg/L cyanuric acid (mortality and reproduction) NOEC = 121 mg/L cyanuric acid	ECHA, 2011b	Cyanuric acid; OECD guideline 211; well reported in a secondary source; >97% purity.					
	Static conditions (Experimental)							
	Cyanuric acid: Daphnid ChV = 1.49 mg/L (Estimated) ECOSAR class: Aromatic triazines	EPI						
	Cyanuric acid: Daphnid ChV = 6.37 mg/L (Estimated) ECOSAR: Neutral organics	EPI						
	Melamine: Daphnid ChV = 0.078 mg/L (Estimated) ECOSAR class: Anilines (amino-meta)	EPI						
	Melamine: Daphnid ChV = 14.85 mg/L (Estimated) ECOSAR: Melamines	EPI	The toxicity value was estimated through application of acute-to-chronic ratios.					
	Melamine: Daphnid ChV = 343.93 mg/L (Estimated) ECOSAR: Neutral organics	EPI						

Melamine Cyanurate CASRN 37640-57-6								
PROPERTY/ENDPOINT	DATA	REFERENCE	DATA QUALITY					
Green Algae ChV	Melamine cyanurate:	No data located.	Not amenable to estimation by available models that cannot accept chemicals with complex organic cations and anions.					
	Melamine cyanurate: Melamine cyanurate has low water solubility and therefore it is estimated that it will display NES.	Professional judgment	The amount of melamine cyanurate dissolved in water is not anticipated to reach a concentration at which adverse effects may be expressed.					
	Melamine: Green algae ChV = 0.70 mg/L (Estimated) ECOSAR: Anilines (amino-meta)	EPI	The toxicity value was estimated through application of acute-to-chronic ratios.					
	Melamine: Green algae ChV = 81.26 mg/L (Estimated) ECOSAR: Melamines	EPI	The toxicity value was estimated through application of acute-to-chronic ratios.					
	Melamine: Green algae ChV = 313.17 mg/L (Estimated) ECOSAR: Neutral organics	EPI						

Melamine Cyanurate CASRN 37640-57-6							
PROPERTY/ENDPOINT	DATA	REFERENCE	DATA QUALITY				
	Cyanuric acid: Navicula pelliculosa 72-hour EC ₅₀ = 2,041 mg/L cyanuric acid (biomass) 96-hour EC ₅₀ >3,780 mg/L cyanuric acid (biomass) 72-hour EC ₅₀ >3,780 mg/L cyanuric acid (growth rate) 96-hour EC ₅₀ >3,780 mg/L cyanuric acid (growth rate) 72-hour NOEC= 945 mg/L cyanuric acid 96-hour NOEC= 3,780 mg/L cyanuric acid Static conditions (Experimental)	ECHA, 2011b	Cyanuric acid; ISO 10253; well reported in a secondary source; 99.1% purity.				
	Cyanuric acid: Selenastrum capricornutum 24-hour $EC_{50} > 1,000 \text{ mg/L}$ (based on decreased in vivo chlorophyll alpha) 48-hour $EC_{50} > 1,000 \text{ mg/L}$ (based on decreased in vivo chlorophyll alpha) 72-hour $EC_{50} = 872 \text{ mg/L}$ (based on decreased number of cells) 96-hour $EC_{50} > 712 \text{ mg/L}$ (based on decreased number of cells) (Experimental)	ECHA, 2011b	Cyanuric acid; not a guideline study, but test procedures followed those of U.S. EPA Algal Assay Procedure: Bottle test (1971); well reported in a secondary source; 77.5% purity.				
	Cyanuric acid: Green algae ChV = 0.06 mg/L (Estimated) ECOSAR: Aromatic triazines	EPI					
	Cyanuric acid: Green algae ChV = 12.55 mg/L (Estimated) ECOSAR: Neutral organics	EPI					

Melamine Cyanurate CASRN 37640-57-6						
PROPE	RTY/ENDPOINT	DATA	REFERENCE	DATA QUALITY		
		ENVIRONMENTAL F	ATE			
Transport The measured low water solubility and estimated low vapor pressure indicate that melamine of anticipated to partition predominantly to soil and sediment. Melamine cyanurate is not expect from soil to groundwater; aromatic amines tend to bind with humic matter in soil. It is not expected based on its vapor pressure, melamine cyanurate is expected to exist solely in the particulate phase, based on its vapor pressure. Particulates may be removed from air by wet or dry deposition.						
	Henry's Law Constant (atm-m³/mole)	<10 ⁻⁸ (Estimated)	Professional judgment	Cutoff value for non volatile compounds based on the ionic nature of the material.		
	Adsorption/Desorption	>1,000 (Estimated)	Professional judgment	Driven by structural analysis of melamine; aromatic amines form covalent bonds to humic matter in soils and sediments, binding irreversibly.		
	Level III Fugacity Model			Not all input parameters for this model were available to run the estimation software (EPI) for the hydrogen bonded melamine cyanurate complex.		

Melamine Cyanurate CASRN 37640-57-6						
PRO	OPERTY/ENDPOINT	DATA	REFERENCE	DATA QUALITY		
Persistence	VERY HIGH: Based on an experimental biodegradation study (OECD 301B) that demo not readily biodegradable. This result is consistent with its negligible water solubility so it is not likely to be readily assimilated by microorganisms. Other degradative processes are to be operative under environmental conditions. Melamine cyanurate is not expected to complete dissolution under neutral conditions, nor under the pHs typically found in environment. However, it rapidly dissociates under pH extremes. It is least soluble at soluble at pH 3.5 and below. Melamine cyanurate does not contain chromophores that abswavelengths >290 nm, indicating that it is not expected to be susceptible to direct photolysis dissociation products, melamine and cyanuric acid salts, have experimental studies ind they are not expected to biodegrade under aerobic conditions when assessed as their neutral organic components. However, experimental studies indicate that cyanuric a degrade in anoxic environs.					
Water	Aerobic Biodegradation	Melamine cyanurate: Not readily biodegradable according to OECD Guideline 301 B (Ready Biodegradability: CO2 Evolution Test) (Measured)	ECHA, 2011a	Adequate, guideline study.		
	Volatilization Half-life for Model River	>1 year (Estimated)	3 0	Based on the magnitude of the estimated Henry's Law Constant.		
	Volatilization Half-life for Model Lake	>1 year (Estimated)	Professional judgment	Based on the magnitude of the estimated Henry's Law Constant.		

	Melamine Cyanurate CASRN 37640-57-6							
PROPERTY/ENDPOINT	DATA	REFERENCE	DATA QUALITY					
Soil Aerobic Biodegradation	Melamine: Not readily biodegradable: 0% biodegradation detected after 2 weeks with 100 ppm in 30 ppm activated sludge (OECD TG 301C) (Measured); 0% degradation after 28 days with 100 mg DOC/L in activated sludge (Zahn-Wellens test, OECD 302B) (Measured) Cyanuric Acid: Not readily biodegradable: 0% biodegradation detected after 2 weeks with 100 ppm in 30 ppm activated sludge (0% BOD; 7.8% TOC) (OECD TG 301C) (Measured)	MITI, 1998; OECD SIDS, 1999a	Adequate values from guideline studies for the melamine cyanurate complex components.					
Anaerobic Biodegradation	Melamine: Not probable (Anaerobic-methanogenic biodegradation probability model) Cyanuric Acid: 100% degradation after 72-96 hours in anaerobic sewage at 10 μg/mL (Measured); 0% methane production after 1-year incubation in anoxic aquifer slurries (Measured)		Inadequate, these data values are not applicable for the melamine cyanurate complex.					
Soil Biodegradation w/ Product Identification Sediment/Water	Melamine: Nitrification of melamine occurs in soil at a low rate (0.7 % organic N found as NO ₃ -N in week 10, and 0 % in week 28). (Measured) Cyanuric Acid: 35 % nitrification at week 10 and 73 % at week 28. (Measured)		Non-guideline studies for the melamine cyanurate complex components. No data located.					
Biodegradation			no data focaled.					
Air Atmospheric Half-life	Melamine: 16 days (Estimated) Cyanuric Acid: 43 hours (Estimated)	EPI						

	Melamine Cyanurate CASRN 37640-57-6						
PROPER	TY/ENDPOINT	DATA	REFERENCE	DATA QUALITY			
		Melamine Cyanurate: The test substance was found to be thermally stable within the range 40-290°C according to a method similar to OECD Guideline 113 (Screening Test for Thermal Stability and Stability in Air)	ECHA, 2011a	Non-guideline study.			
Reactivity Photolysis		Melamine Cyanurate, Melamine and Cyanuric acid: Not a significant fate process (Estimated)	Boethling and Mackay, 2000; Professional judgment	These substances do not contain functional groups that would be expected to absorb light at environmentally significant wavelengths.			
	Hydrolysis	Melamine Cyanurate: The effect of pH on the solubility of melamine cyanurate has established that the minimum lies at pH 5. Decreasing the pH results in the formation of melamine cations and cyanuric acid in solution at pH 3.5 and below. Increasing the pH from 5 to 7.5 results in only a marginal increase in the dissolution of the melamine cyanurate complex. (Measured)	WHO, 2009	These results are consistent with that expected in a closed system. Under environmental conditions, infinite dilution may alter the equilibrium of the process towards enhanced dissolution.			
Environmental Half-life		Melamine Cyanurate: >1 year (Estimated) Melamine: 75 days (Estimated) Cyanuric Acid: 30 days (Estimated)	Professional judgment; EPI; PBT Profiler	Melamine cyanurate is not anticipated to be assimilated by microorganisms. Therefore, biodegradation is not expected to be an important removal process. It is also not expected to be removed by other degradative processes under environmental conditions because of its limited water solubility and limited partitioning to air.			

	Melamine Cyanurate CASRN 37640-57-6							
PROPERTY/ENDPOINT	DATA	REFERENCE	DATA QUALITY					
Bioaccumulation	have poor bioavailability resulting in lo for the organic components of melamin	LOW: Melamine cyanurate has negligible water solubility under near neutral conditions and is expected to have poor bioavailability resulting in low potential for bioaccumulation. In addition, experimental BCF data for the organic components of melamine cyanurate, melamine and cyanuric acid are <100. These experimental values also indicate a low potential for bioaccumulation.						
Fish BCF	Melamine Cyanurate: <100 (Estimated)	Professional judgment	This estimated value is based on the BCF results for the components melamine and cyanurate.					
	Melamine: <0.38 in carp (<i>Cyprinus carpio</i>) after 6 weeks at 2.0 ppm concentration; <3.8 in carp (<i>Cyprinus carpio</i>) after 6 weeks at 0.2 ppm concentration (OECD 302B) (Measured) Cyanuric Acid: <0.1 in carp (<i>Cyprinus carpio</i>) after 6 weeks at 10 ppm concentration; <0.5 in carp (<i>Cyprinus carpio</i>) after 6 weeks at 1 ppm concentration (Measured)	MITI, 1998	Adequate values from guideline studies for the melamine cyanurate complex components.					
BAF	Melamine: <1 (Measured) Cyanuric Acid: 2.1 (Estimated)	OECD SIDS, 1999a; IUCLID, 2000; EPI	These values are for the individual components.					
Metabolism in Fish	Melamine: Uptake, bioaccumulation and elimination study with ¹⁴ C-melamine in fathead minnow (BCF = 0.48 and 0.26) and rainbow trout (BCF = 0.11, 0.05, 0.03) (Measured)	ECHA, 2011a	Non-guideline studies that support the low bioaccumulation concern for this substance.					
	ENVIRONMENTAL MONITORING AN	ID BIOMONITORING						
Environmental Monitoring	No data located.							
Ecological Biomonitoring	No data located.							
Human Biomonitoring	This chemical was not included in the NH	ANES biomonitoring report (CDC,	2011).					

Adrian, NR; Suflita, JM. Anaerobic biodegradation of halogenated and nonhalogenated N-, S-, and other O-heterocyclic compounds in aquifer slurries. *Environ. Toxicol. Chem.* **1994**, 13:1551-1557.

American Cyanamid Company. Melamine: acute and chronic toxicity; Report 55-21, Unpublished data, 1955.

American Cyanamid Company. Summary of company study, 1984.

Anonymous. *AERO Melamine, In-House publication*. American Cyanamid Company: Wayne, NJ, 1958 (as cited in TSCA Section 8(e) Substantial Risk Notice. U.S. EPA. 8EHQ-0192-1995). **1992**.

BASF AG, Department of Toxicology. (XIX/5). Unpublished data, (as cited in Melamine OECD SIDS document and Melamine IUCLID document). **1969**.

Boethling, R., Mackay, D. *Handbook of Property Estimation Methods for Chemicals, Environmental Health Sciences*. Boca Raton: Lewis Publishers. **2000**.

Ciba. *Technical Support Handbook DSM Melapur Plastics Additives*. **2001.** Available at http://www.hansolfine.co.kr/melapur.pdf as of March 12, 2012.

Crews, GM. *Ullmann's Encyclopedia of Industrial Chemistry*. 7th ed. New York, NY: John Wiley & Sons; Melamine and Guanamines. Online Posting Date: July 15, 2006. **2006**.

CDC (Centers for Disease Control and Prevention). *Fourth national report on human exposure to environmental chemicals, updated tables*. Department of Health and Human Services. **2011.** http://www.cdc.gov/exposurereport/pdf/Updated_Tables.pdf (accessed on May 10, 2011).

EPA (Environmental Protection Agency) Sustainable Futures. *Using NonCancer Screening within the SF Initiative*. Environmental Protection Agency: Washington DC. **2011a**. http://www.epa.gov/opptintr/sf/pubs/noncan-screen.htm#systemic (accessed on February 09, 2011).

[SF Assessment Guidance] EPA (Environmental Protection Agency). Sustainable Futures Summary Assessment. *Assessment of Discrete Organic Chemicals*. U.S. Environmental Protection Agency: Washington D.C. **2011b**. http://www.epa.gov/oppt/sf/pubs/iad_discretes_092011.pdf

EPI (*EPIWIN/EPISUITE*) Estimations Programs Interface for Windows, Version 4.00. U.S. Environmental Protection Agency: Washington D.C. http://www.epa.gov/opptintr/exposure/.

European Chemicals Agency (ECHA). *Melamine cyanurate*. Registered Substances Database. **2011a**. http://apps.echa.europa.eu/registered/data/dossiers/DISS-9eb230bf-9ed0-1955-e044-00144f67d031.html (assessed on June 14, 2011).

European Chemicals Agency (ECHA) *Cyanuric acid*. Registered Substances Database. **2011b**. http://apps.echa.europa.eu/registered/data/dossiers/DISS-9c7f523d-20c7-373f-e044-00144f67d249.html#AGGR-3fddcbaa-68ea-4e97-bb90-7c0133a13252 (assessed on June 14, 2011).

Fasset, DW; Roudabush, RL. Unpublished Data, Lab. of Ind. Med., Eastman Kodak Co.: (Unpublished data referenced by Melamine OECD SIDS document and Trochimowicz, 2001) **1963/1981**.

Galloway, SM; Armstrong, MJ; Reuben, C; et al. Chromosome Aberrations and Sister Chromatid Exchanges in Chinese hamster ovary cells: evaluations of 108 chemicals. *Environ. Mol. Mutagen.* **1987**, 10(suppl. 10), 1-175.

Hansch, C, Leo AD. Exploring QSAR - hydrophobic, electronic, and steric constants. Washington, DC: American Chemical Society., p. 6. **1995.**

Haworth, S; Lawlor, T; Mortelmans, K; et al. Salmonella Mutagenicity Test Results for 250 Chemicals. *Environ. Mutagen.* **1983**, Suppl. 1, 3-142.

Heil, J; Reifferscheid, G. Detection of mammalian carcinogens with an immunological DNA synthesis-inhibition test. *Carcinogenesis* **1992**, 13(12):2389-2394.

Hellwig, J; Gembrandt, C; Hildebrandt, B. *Melamine – Prenatal toxicity in Wistar rats after oral administration (diet)*; Project No. 32R0242/94007. (as cited in Melamine OECD SIDS document). [also cited as BASF AG, Department of Toxicology: unpublished report, (32RO242/94007), 04.15.1996, sponsors: Agrolinz, A-4021 Linz, Austria; BASF AG, Ludwigshafen, Germany]. **1996**.

Hoechst, AG. *Unveroffentl. Unters. Ber.* **1963**, 5(7). (Cited in Melamine IUCLID document.)

Huff, JE. Carcinogenesis Results on Seven Amines, Two Phenols, and One Diisocyanate Used in Plastics and Synthetic Elastomers. *Ind. Haz. Plast. Syth. Elast.* **1984**.

IARC. International Agency for Research on Cancer. Summary and evaluations. Melamine. Vol. 73, p. 329. 1999.

ICL IP. ICL Industrial Products. FR-6120; Melamine Cyanurate. 2011.

IUCLID (International Uniform Chemical Information Database). *Dataset for Melamine*. European Commission – European Chemicals Bureau. **2000**.

Ishiwata, H; Sugita, T; Kozaki, M.; et al. Inhibitory effects of melamine on the growth and physiological activities of some microorganisms. *J. Food Hyg. Soc. Japan.* **1991,** 32(5):408-413.

Jacob, C, Reunschuessel R, Von Tungeln L, et al. Dose-response assessment of nephrotoxicity from a 7-day combined exposure to melamine and cyanuric acid in F344 rats. *Toxicol. Sci.* **2011**, 119(2):391-397.

Kaune, A; Bruggeman, R; Kettrup, A. "High-performance liquid chromatographic measurement of the octanol-water partition coefficient of s-triazine herbicides and some of their degradation products", *J. Chromatogr. A.* **1998**, 805(1-2):119-126.

Leisewitz, A; Kruse, H; Schramm, E. Substituting Environmentally Relevant Flame Retardants: Assessment Fundamentals. Results and summary overview. Federal Environmental Agency. Germany June. **2001**.

Lipshitz, W. L; Stokey, E. The mode of action of three new diuretics: Melamine, Adenine and Formoguanamine. *J. Pharmacol. Exp. Therap.* **1945**, 83, 235-249.

Luers, H; Rohrborn, G. The mutagenic activity of ethylenimine derivatives with different numbers of reactive groups. In *Genetic Today*, Proceedings of the 11th International Congress, Vol 1, pp 64-65. **1963**.

Lusby, AF; Simmons, Z; McGuire, PM. Variation in Mutagenicity of s-Triazine Compounds Tested on Four Salmonella Strains. *Envirn. Mutag.* **1979**, 1:287-290.

Marhold, JV. *Sbornik vysledku toxixologickeho vysetreni latek a pripravku*. Institut Pro Vychovu Vedoucicn Pracovniku Chemickeho Prumyclu Praha: Czechoslovakia, pp. 153 (in Czechoslovakian). (as found in the RTECS and IUCLID documents). **1972**.

Mast, RW; Friedman, MA; Finch, RA. Mutagenicity testing of melamine. Toxicologist. 1982a, 2:172.

Mast, RW; Naismith, RW; Friedman, MA. Mouse micronucleus assay of melamine. Environ. Mutag. 1982b, 4:340-341.

Mast, RW; Boyson, BG; Giesler, PJ; et al. *Evaluation of the Chronic Toxicity of Melamine in a 30 Month Fischer 344 Rat Feeding Study*. Society of Toxicology Abstract: (Cited in TSCA Section 8(e) Substantial Risk Notice. 1992. U.S. EPA. 8EHQ-0192-1995). **1982c.**

Mast, RW; Jeffcoat, AR; Sadler, BM; et al. Metabolism, disposition and excretion of [14C]melamine in male Fischer 344 rats. *Food Chem Toxicol.* **1983**, 21(5):807-810.

Matsui-Yuasa, I; Otani, S; Yano, Y; et al. Spermidine/Spermine N1-Acetyltransferase, a new Biochemical Marker for Epithelial Proliferation in Rat Bladder. *Jpn. J. Cancer Res.* **1992**, 83:1037-1040.

May, DR. Cyanamids. In *Kirk-Othmer encyclopedia of chemical technology*, 3rd ed.; John Wiley and Sons: New York, Vol 7, pp 291-306. [data also cited as Patel, B. K. 2000. Cyanamids. In Kirk-Othmer encyclopedia of chemical technology, Online ed., posting date: December 4, 2000.] **1979**.

McGregor, DB; Brown, A; Cattanach, P; et al. Responses of the L5178Y tk+/tk- Mouse Lymphoma Cell Forward Mutation Assay: III. 72 Coded Chemicals. *Environ. Mol. Mutagen.* **1988**, 12:85-154.

Melnick, RL; Boorman, GA; Haseman, JK; et al. Urolithiasis and bladder carcinogenicity of melamine in rodents. *Toxicol. Appl. Pharmacol.* **1984**, 72:292-303.

Mirsalis, J; Tyson, K; Beck, J; et al. Spalding, J. Induction of unscheduled DNA synthesis (UDS) in hepatocytes following *in vitro* and *in vivo* treatment. *Environ. Mutagen.* **1983**, 5:482.

MITI. *Biodegradation and bioaccumulation data of existing chemicals based on the CSCL Japan*. Compiled under the supervision of Chemical Products Safety Division, Basic Industries Bureau, Ministry of International Trade & Industry, Japan; Chemicals Inspection & Testing Institute, Japan. Ed.; Japan Chemical Industry Ecology-Toxicology & Information Center: **1998**.

National Cancer Institute/National Toxicology Program (NCI/NTP). *Carcinogenesis Technical Report Series, Melamine*. U.S. Department of Health and Human Services. TR-245 Y83. **2007**.

http://ntpapps.niehs.nih.gov/ntp_tox/index.cfm?fuseaction=ntpsearch.searchresults&searchterm=1 08-78-1 (accessed on July, 12 2007).

National Toxicological Program (NTP). NTP Carcinogenesis Bioassay of Melamine (CAS No. 108-78-1) in F344/N Rats and B6C3F1 Mice (Feed Study); TR No. 245; National Toxicological Program: Research Triangle Park, NC, **1983**.

OECD SIDS. *Full SIDS Dossier on the HPV Phase 2 Chemical: Melamine*. Austria. **1999a**. http://www.chem.unep.ch/irptc/sids/OECDSIDS/108781.pdf.

OECD SIDS. Full SIDS Dossier on the HPV Phase 2 Chemical: Isocyanuric acid (CAS No: 108-80-5). SIDS Initial Assessment Report of 9th SIAM; France, June 29–July 1. **1999b**.

Ogasawara, H; Imaida, K; Ishiwata, H; et al. Urinary bladder carcinogenesis induced by melamine in F344 male rats: correlation between carcinogenicity and urolith formation. *Carcinogenesis* **1995**, 16:2773-2777.

Okumura, M; Hasegawa, R; Shirai, T; et al. Relationship between calculus formation and carcinogenesis in the urinary bladder of rats administered the non-genotoxic agents, thymine or melamine. *Carcinogensis* **1992**, 13(6):1043-1045.

OncoLogic. U.S. EPA and LogiChem, Inc., Version 6.0. 2005.

Pakalin, S, Cole, T, Steinkellner, J, et al. Review on production processes of decabromodiphenyl ether (DECABDE) used in polymeric applications in electrical and electronic equipment, and assessment of the availability of potential alternatives to DECABDE. [Online] **2007.** http://ecb.jrc.ec.europa.eu/documents/Existing-Chemicals/Review on production process of decaBDE.pdf (accessed on January 20, 2011).

PBT Profiler. *Persistent (P), Bioaccumulative (B), and Toxic (T) Chemical (PBT) Profiler*. U.S. Environmental Protection Agency: Washington D.C. <u>www.pbtprofiler.net</u>.

Perdigáo, L; Champness, N; Beton, P. Surface self-assembly of the cyanuric acid–melamine hydrogen bonded network. *Chem. Commun.* **2006**, 538-540.

Perrella, FW; Boutwell, RK. Triethylenemelamine: an initiator of two-stage carcinogenesis in mouse skin which lacks the potential of a complete carcinogen. *Cancer Lett.* **1983,** 21(1):37-41.

Reifferscheid G; Heil, J. Validation of the SOS/*umu* test using test results of 486 chemicals and comparison with the Ames test and carcinogenicity data. *Mutat. Res.* **1996**, 369:129-145.

Rijcken, WRP. *Primary skin irritation/corrosion study with melamine in the rabbit*; Confidential NOTOX project 146205 for DSM Melamine; 1995. (Cited in Melamine OECD SIDS document).

Rohrborn, G. Mutation tests with melamine and trimethylolmelamine. *Dros. Info. Serv.* **1959**, 33:156 (reference cites an abstract).

Rossman, TG.; Molina, M; Meyer, L; et al. Performance of 133 compounds in the lambda prophage induction endpoint of the Microscreen assay and a comparison with S.typhimurium mutagenicity and rodent carcinogenicity assays. *Mutat. Res.* **1991**, 260:349-367.

Rovner, S. "Anatomy of A Pet Food Catastrophe" Chemical and Engineering News. May 12, 2008, 86(18):41-43.

Research Triangle Institute (RTI). Evaluation of Urolithiasis Induction by Melamine (CAS No. 108-78-1) in Male Weanling Fischer 344 Rats. *Parts I and II: In-Life Observations, Necropsy, and Histopathology of Urinary Bladders and Analysis of Plasma, Urine and Calculi.* RTI: Research Triangle Park, N.C., 1983. [Additional citations for the above reference include the following: TSCA Section 8(e) Substantial Risk Notice. 2004. U.S. EPA. TSCATS 8EHQ-0192-1995A. http://www.epa.gov/oppt/tsca8e; American Cyanamid Co. 1982 Evaluation of Urolithiasis by Melamine (CAS No. 108-78-1) in Male Weanling Fischer 344 Rats. Unpublished data]. 1983.

Rutty, CJ; Connors, TA. In vitro studies with hexamethylmelamine. Biochem. Pharmacol. 1977, 26(24):2385-2391.

Rutty, CJ; Abel, G. In vitro cytotoxicity of the methylmelamines. Chem. Biol. Interact. 1980, 29(2):235-246.

Saldick J. Biodegradation of cyanuric acid. Appl. Microbiol. 1974, 28:1004-1008.

Seiler, JP. A survey on the Mutagenicity of Various Pesticides. Experientia. 1973, 29:622-623.

Seldon, JR; Dolbeare, F; Clair, JH; et al. Validation of a flow cytometric *in vitro* DNA repair (UDS) assay in rat hepatocytes. *Mutat. Res.* **1994**, 315(2):147-167.

Shelby, MD; Erexson, GL; Hook, GJ; et al. Evaluation of a three-exposure mouse bone marrow micronucleus protocol: results with 49 chemicals. *Environ. Mol. Mutagen.* **1993,** 21:160-179.

Trochimowicz, HJ; Kennedy, GL; Krivanek, ND; Alkylpyridines and Miscellaneous Organic Nitrogen Compounds. [Online] Patty's Toxicology. [DOI: 10.1002/0471435139.tox060]. **2001**.

Ubaidullajev, RU. Gigiena i Sanitariya, 1993, 58:14-16 (in Russian).

Unknown. Acute toxicity data. J. American College Toxicol. 1990, 1:100.

WHO, 2009. World Health Organization. Toxicological and Health Aspects of Melamine and Cyanuric Acid. Geneva, **2009**. http://www.who.int/foodsafety/publications/chem/Melamine report09.pdf (accessed on July 19, 2011).



Melamine Polyphosphate

Screening Level Hazard Summary

This table only contains information regarding the inherent hazards of flame-retardant chemicals. Evaluation of risk considers both the hazard and exposure associated with a substance, including combustion and degradation byproducts. The caveats listed in the legend and footnote sections must be taken into account when interpreting the hazard information in the table below.

VL = Very Low hazard L = Low hazard M = Moderate hazard H = High hazard VH = Very High hazard — Endpoints in colored text (VL, L, M, H, and VH) were assigned based on empirical data. Endpoints in black italics (VL, L, M, H, and VH) were assigned using values from estimation software and professional judgment.

§ Based on analogy to experimental data for a structurally similar compound.

Human Health Effects

Aquatic
Toxicity
Fate

			Human Health Effects				Aquatic Environments Toxicity Fate									
Chemical	CASRN	Acute Toxicity	Carcinogenicity	Genotoxicity	Reproductive	Developmental	Neurological	Repeated Dose	Skin Sensitization	Respiratory Sensitization	Eye Irritation	Dermal Irritation	Acute	Chronic	Persistence	Bioaccumulation
Melamine Polyphosphate ¹	15541-60-3	L	M	M	L^{\S}	L	L^{\S}	M	L		L	VL	L	L	Н	L

¹ Hazard designations are based upon the component of the salt with the highest hazard designation, including the corresponding free acid or base.

Melamine Polyphosphate

CAS No. 15541-60-3

MW: >1,000

MF: $C_3H_6N_6 \cdot (H_3PO_4)_n$

Physical Forms: Neat: Solid

Use: Flame retardant

SMILES: n(c(nc(n1)N)N)c1N(H)(H)OP(=O)(O)OP(=O)(O)O (n = 1)

Synonyms: Diphosphoric acid, compound with 1,3,5-triazine-2,4,6-triamine; Polyphosphoric acids, compounds with melamine. The CASRN for the compound melamine pyrophosphate is on the TSCA inventory, 15541-60-3. The CASRN 218768-84-4 is associated with the product Melapur 200, not the chemical melamine polyphosphate

Chemical Considerations: This alternative contains a polymeric moiety. Although the chain length of the polyphosphoric acid is not specified, the smaller, water-soluble polyphosphate ions were used in assessment (generally as the diphosphate ion, n=1). Melamine polyphosphate will freely dissociate under environmental conditions. Measured values from studies on the dissociated components were used to supplement data gaps as appropriate and EPI v 4.0 was used to estimate physical/chemical and environmental fate values in the absence of experimental data. Measured values from experimental studies were incorporated into the estimations.

Polymeric: Yes

Oligomers: Melamine polyphosphate is a complex mixture consisting of melamine and polyphosphate chains of varying length.

Metabolites, Degradates and Transformation Products: Melamine

Analogs: Confidential structurally similar polymers; Polyphosphoric acid (8017-16-1) and melamine (108-78-1) are the dissociated components of this salt

Endpoint(s) using analog values: Reproductive Effects, Neurotoxicity, immunotoxicity

Analog Structure:

Structural Alerts: Aromatic amine, genetic toxicity (U.S. EPA, 2011)

Risk Phrases: Not classified by Annex I Directive 67/548/EEC & IUCLID (Pakalin et al., 2007).

Hazard and Risk Assessments: Australian Safety and Compensation Council National Industrial Chemicals Notification and Assessment Scheme (NICNAS), October 30, 2006 (Australia, 2006); U.S. EPA DfE Alternatives Assessment for Flame Retardants in Printed Circuit Boards, Review Draft, November 8, 2008.

U.S. EPA TSCA Regulatory Status: This chemical is listed on the non-confidential Toxic Substances Control Act (TSCA) Inventory.



Melamine Polyphosphate CASRN 15541-60-3									
PROPERTY/ENDPOINT	DATA	REFERENCE	DATA QUALITY						
PHYSICAL/CHEMICAL PROPERTIES									
Melting Point (°C)	> 400 (Measured, Confidential)	Submitted confidential study	Adequate; value for the melamine polyphosphate salt.						
	> 400 (Measured)	Australia, 2006	Adequate; value for the melamine polyphosphate salt.						
Boiling Point (°C)	>300 (Estimated)	EPI; Professional judgment	As an organic salt, it is expected to decompose before boiling.						
Vapor Pressure (mm Hg)	<10 ⁻⁸ (Estimated)	EPI; EPA, 2011	Cutoff value for non volatile compounds according to SF assessment guidance.						
Water Solubility (mg/L)	20,000 (Measured, Confidential)	Submitted confidential study	Adequate; value for the melamine polyphosphate salt.						
	20,000 (Measured) Australia, 2006		Adequate.						
Log K _{ow}	< -2 (Estimated)	EPI	Cutoff value for highly water soluble substances.						
Flammability (Flash Point)	Not highly flammable (Measured, Confidential)	Submitted confidential study	Adequate.						
Explosivity	Not a potential explosive (Measured, Confidential)	Submitted confidential study	Adequate.						
	Not a potential explosive (Measured)	Australia, 2006	Adequate.						
Pyrolysis			No data located.						
рН			No data located.						
pK_a			No data located.						
	HUMAN HEALTH EFF								
Toxicokinetics	No toxicokinetic data located for melamir								
Donnal Absorption in vitro	indicate an elimination phase half-life of 2	2.7 nours from plasma and 3.0 no	No data located.						
Absorption, Oral, Dermal or Inhaled Distribution,	Melamine polyphosphate: Low for all routes (Estimated)	Professional judgment	Estimates based on physical/chemical properties.						

Melamine Polyphosphate CASRN 15541-60-3							
PROPER	TY/ENDPOINT	DATA	REFERENCE	DATA QUALITY			
Metabolism &		Melamine: The elimination phase half-life	Mast et al., 1983	For melamine; adequate, non-			
Excretion		calculated from plasma data was 2.7 hours,		guideline study.			
		and the urinary half-life was 3.0 hours. The					
		renal clearance was determined to be 2.5					
		mL/minute (Measured)					
		Melamine: Distributed to stomach, small	ECHA, 2011b	Study details reported in a secondary			
		intestine, cecum, and large intestine, and		source.			
		found in blood, and urine of rats					
Acute Mammalian	Toxicity	LOW: Melamine polyphosphate is expect	ed to be of low hazard for acute t	oxicity based on experimental			
		evidence for melamine polyphosphate, ph	osphoric acids and melamine. Th	e weight of evidence indicates that			
		when administered orally and dermally to	rats, mice and rabbits, melamin	e polyphosphate, polyphosphoric			
		acid, and melamine do not produce substa					
Acute Lethality	Oral	Melamine polyphosphate: Rat (Gavage)	Ciba, 2005	Sufficient study details reported.			
		$LD_{50} > 2,000 \text{ mg/kg}$					
		Melamine polyphosphate: Rat LD ₅₀	NOTOX B.V., 1998	Limited study details reported.			
		>2,000 mg/kg b.w.					
		Melamine polyphosphate: Rat (Gavage)	Submitted confidential study	Study details reported in a			
		LD ₅₀ >2,000 mg/kg (Confidential)		confidential study.			
		Melamine polyphosphate: Rat LD ₅₀ >2000	Submitted confidential study	Limited study details reported in a			
		mg/kg. (Confidential)		confidential study.			
		Polyphosphoric acid: $LD_{50} = 4,000 \text{ mg/kg}$	ARZNAD, 1957	Limited study details reported. The			
		(species unknown)		test substance was identified as			
				polyphosphates, and was described as			
				containing 1/3 Kurrol's potassium salt			
				and 2/3 pyrophosphate.			

	Melamine Polyphosphate CASRN 15541-60-3							
PROPER	TY/ENDPOINT	DATA	REFERENCE	DATA QUALITY				
		Melamine: Rat $LD_{50} = 3,161$ mg/kg (male), 3,828 mg/kg (females)		Sufficient study details reported.				
		Melamine: Mouse $LD_{50} = 3,296 \text{ mg/kg}$ (male), 7,014 mg/kg (female)	NTP, 1983; Melnick et al., 1984	Sufficient study details reported.				
		Melamine: Mouse $LD_{50} = 4,550 \text{ mg/kg}$	Trochimowicz et al., 2001; American Cyanamid Company, 1955; May, 1979	Limited study details reported.				
		Melamine: Rat $LD_{50} = 3,160 \text{ mg/kg (male)}$ and 3,850 mg/kg (female)	Trochimowicz et al., 2001	Limited study details reported.				
			BASF, 1969	Limited study details reported.				
		Melamine: $LD_{50} \approx 4,800 \text{ mg/kg}$	Hoechst AG, 1963	Limited study details reported.				
	Dermal	Melamine: Rabbit $LD_{50} > 1,000 \text{ mg/L}$	Unknown, 1990	Limited study details reported.				
	Inhalation	Melamine: Rat $LC_{50} = 3.248 \text{ mg/L}$	Ubaidullajev, 1993	Limited study details reported.				
Carcinogenicity		MODERATE: Estimated based on the dissolution product melamine. There is experimental evidence that oral						
		melamine exposure causes carcinogenicity						
		carcinogenicity in humans. Tumor format						
		conditions in which it produced bladder ca						
	1	located. IARC classifies melamine as Grou		inogenicity to humans.				
	OncoLogic Results	Melamine: Marginal (Estimated)	OncoLogic, 2005					
	Carcinogenicity (Rat and		IARC, 1999	IARC classification statement.				
	Mouse)	classifiable as to its carcinogenicity to						
		humans; there is inadequate evidence in						
		humans for the carcinogenicity of						
		melamine, and there is sufficient evidence						
		in experimental animals for the						
		carcinogenicity of melamine under						
		conditions in which it produces bladder calculi.						

Melamine Polyphosphate CASRN 15541-60-3						
PROPERTY/ENDPOINT	DATA	REFERENCE	DATA QUALITY			
	Melamine: Significant formation of transitional cell carcinomas in the urinary bladder of male rats and significant chronic inflammation in the kidney of dosed female rats were observed. Carcinoma formation was significantly correlated with the incidence of bladder stones. A transitional-cell papilloma was observed in the urinary bladder of a single high dose male rat, and compound related lesions were observed in the urinary tract of dosed animals. Based on the mechanical nature of the tumor	NTP, 1983; Huff, 1984; Melnick et al., 1984	Sufficient study details reported.			
	formation, FDA and EPA considered melamine noncarcinogenic. Melamine: Increased incidence of acute and chronic inflammation and epithelial hyperplasia of the urinary bladder was observed in male mice. Bladder stones and compound-related lesions were observed in the urinary tract of test animals. Melamine was not considered carcinogenic.	et al., 1984				
	Melamine: Melamine-induced proliferative lesions of the rat urinary tract were directly due to the irritant stimulation of calculi, and not to molecular interactions between melamine or its metabolites with the bladder epithelium.		Sufficient study details reported.			

Melamine Polyphosphate CASRN 15541-60-3					
PROPERTY/ENDPOINT	DATA	REFERENCE	DATA QUALITY		
PROPERTY/ENDPOINT	Melamine: Water intake, used as an index of urinary output, was increased by NaCl treatment. Calculus formation resulting from melamine administration was suppressed dose-dependently by the simultaneous NaCl treatment. The main constituents of calculi were melamine and uric acid (total contents 61.1–81.2%). The results indicate that melamine-induced proliferative lesions of the urinary tract of rats were directly due to the irritation stimulation of calculi, and not molecular	Ogasawara et al., 1995	Sufficient study details reported.		
	interactions between melamine itself or its metabolites with the bladder epithelium. Melamine: As an initiator, melamine caused no significant increase in papillomas per mouse when compared to controls.		Non-guideline study.		
	Melamine: Diffuse papillary hyperplasia of the bladder epithelium and bladder calculi were observed in all melamine treated rats. Elevated spermidine/spermine N1-acetyltransferase activity following melamine treatment was considered to be an indicator of cell proliferation.		Non-guideline study.		
	Melamine: Decreased antitumor activity was correlated with increasing demethylation; melamine was considered inactive as an antitumor drug. Melamine: In an <i>in vitro</i> cytotoxicity study		Limited study details reported. Limited study details reported.		
	in cultured ADJ/PC6 plasmacytoma ascites tumor cells, the ID ₅₀ was 470 µg/mL after 72 hours of treatment.	Rutty and Auci, 1700	Elimica study actans reported.		

Melamine Polyphosphate CASRN 15541-60-3					
PROPERTY	Y/ENDPOINT	DATA	REFERENCE	DATA QUALITY	
	oxicity/ Carcinogenicity	Melamine: No effects were observed in rats fed 1,000 ppm of melamine. 4 of the 10 rats fed 10,000 ppm melamine had bladder stones associated with the development of benign papillomas.	Anonymous, 1958	Limited study details reported.	
		Melamine: Increased incidence of urinary	American Cyanamid Company, 1955	Limited study details reported.	
Genotoxicity		MODERATE: Melamine polyphosphate is on the data for melamine. For melamine, pasister chromatid exchange assays conducted was conducted with metabolic activation spotential activation from bladder epithelia metabolic activation system from bladder Communication, 2007; 2008).	positive results were observed for ed by NTP in 1988 and 1989. Ava ystems from the liver. NTP sugge al cells, which is the target organ.	in vivo chromosome aberration and ilable in vitro genotoxicity testing ests this may not account for Proposed genotoxicity testing using	
G	ene Mutation in vitro	Melamine: Bacterial forward mutation assay: Negative with and without liver activation	2007	Sufficient study details reported.	
		Melamine: Bacterial forward mutation assay: Negative	Seiler, 1973	Limited study details reported.	
		Melamine: Bacterial reverse mutation assay: Negative with and without liver activation	Lusby et al., 1979	Limited study details reported.	
		Melamine: Bacterial reverse mutation assay: Negative with and without unspecified metabolic activation	Mast et al., 1982a	Limited study details reported.	
		¥ 1	McGregor et al., 1988; NCI/NTP, 2007	Sufficient study details reported.	
		Melamine: CHO/HGPRT forward mutation assay: Negative with and without liver activation		Limited study details reported.	

Melamine Polyphosphate CASRN 15541-60-3			
PROPERTY/ENDPOINT	DATA	REFERENCE	DATA QUALITY
Gene Mutation in vivo			No data located.
Chromosomal	Melamine: In vitro chromosomal	Galloway et al., 1987; NCI/NTP,	Sufficient study details reported.
Aberrations in vitro	aberrations test: Negative in CHO with and	2007	
	without liver activation		
	Melamine: In vitro sister chromatid		Sufficient study details reported.
	exchange assay: Negative in CHO with and	2007	
	without liver activation		
	Melamine: In vitro sister chromatid	Mast et al., 1982a	Limited study details reported.
	exchange assay: Negative in CHO with and		
	without liver activation		
Chromosomal	Melamine: In vivo mouse micronucleus	NTP, 1983; Shelby et al., 1993	Sufficient study details reported.
Aberrations in vivo	test: The initial test gave a positive trend		
	(P = 0.003) for chromosomal damage;		
	however, both peripheral blood smears and		
	the repeat bone marrow test were negative.		
	The overall conclusion was that melamine		
	does not induce chromosomal damage.		
	Melamine: In vivo mouse micronucleus	Mast et al., 1982b	Limited study details reported.
	test: Negative without activation		
	(Measured)		
	Melamine: In vivo chromosome aberrations	NCI/NTP, 2007	Sufficient study details reported.
	test in mice: Positive		
	Melamine: In vivo sister chromatid	NCI/NTP, 2007	Sufficient study details reported.
	exchange assay in mice: Positive		
DNA Damage and Repair	Melamine: In vivo and in vitro unscheduled	Mirsalis et al., 1983	Limited study details reported.
	DNA synthesis (UDS) test: None of the		
	tested chemicals, including melamine, were		
	genotoxic hepatocarcinogens in the in vivo		
	assay, and melamine was negative for UDS		
	in the <i>in vitro</i> assay	D 100 1 11 111 1 100 5	\ \ \ \ \ \ \ \ \ \ \ \ \ \ \ \ \ \ \
		Reifferscheid and Heil, 1996	Non-guideline study.
	ability to result in DNA damage and induce		
	the expression of the <i>umu</i> operon		

	Melamine Polyphosphate CASRN 15541-60-3				
PROPER	TY/ENDPOINT	DATA	REFERENCE	DATA QUALITY	
		Melamine: DNA synthesis-inhibition test in Hela S3 cells: Inhibits DNA synthesis by 50% at greater than 300 μM		Limited study details reported.	
	Other	Melamine: Sex-linked recessive lethal/reciprocal translocation: Results were considered equivocal based on 0.18% and 0.36% total lethal following oral and injection exposure, respectively, compared to control total lethal of 0.07% for oral and 0.09% for injection		Sufficient study details reported.	
		Melamine: <i>Drosophila</i> Muller-5 test: Negative for mutagenicity	Rohrborn, 1959	Limited study details reported.	
		Melamine: Drosophila melanogaster Sex- linked recessive lethal: No mutagenic effects were observed	Luers and Rohrborn, 1963	Limited study details reported.	
		Melamine: <i>In vitro</i> flow cytometric DNA repair assay: Negative for genotoxic effects	Seldon et al., 1994	Non-guideline study.	
		Melamine: Microscreen assay: Positive for genetic toxicity in <i>E. coli</i> WP2 cells	Rossman et al., 1991	Non-guideline study.	
		Melamine: Growth and genotoxic effects to bacteria (<i>Salmonella typhimurium</i>) and yeast (<i>Saccharomyces cerevisiae</i>): Nonmutagenic in <i>S.typhimurium</i> with or without S-9 mix. The growth of eight out of nine strains tested was delayed by 10 mM melamine during 24 hour cultivation. <i>S.cerevisiae</i> strain was tested, and did not recover its growth following 48 hour cultivation		Limited study details reported.	

Melamine Polyphosphate CASRN 15541-60-3				
PROPERTY/ENDPOINT	DATA	REFERENCE	DATA QUALITY	
Reproductive Effects	LOW: Estimated based on analogy to stru	icturally similar polymers and pr	ofessional judgment.	
Reproduction/ developmental toxicity screen			No data located.	
Combined repeated dose with reproduction/developmen			No data located.	
tal toxicity screen				
Reproduction and	Melamine: Reproductive dysfunction was	Ubaidullajev, 1993	Study details, if present, were not	
fertility effects	observed at 0.5 mg/m ³ and included effects on spermatogenesis (genetic material, sperm morphology, motility, and count), effects on the embryo/fetus (fetal death), pre-implantation mortality (reduction in the number of implants per female), and total number of implants per corpora lutea.		translated into English.	
	Melamine: There were no treatment-related macroscopic or microscopic effects on mammary glands, ovaries, prostate, seminal vesicles, testes and uterus in rats and mice in a 13 week study.	OECD, 1999	Study details, including administered dose information, were not provided.	

Melamine Polyphosphate CASRN 15541-60-3						
PROPERTY/ENDP	OINT	DATA	REFERENCE	DATA QUALITY		
Developmental Effects		LOW: Melamine polyphosphate is estimated to be of low hazard concern for developmental effects based on the data for melamine. For melamine, no adverse effects on gestational parameters, no signs of developmental toxicity.				
Reproduc Developm Screen	tion/ ental Toxicity			No data located.		
with Repr	l Repeated Dose coduction/ ental Toxicity			No data located.		
Prenatal I	Development	Melamine: Signs of maternal toxicity at 136 mg/kg b.w. included decreased body weight and feed consumption, hematuria (23/25 rats), indrawn flanks (7/25 rats), and piloerection (1/25 rats). No adverse effects on gestational parameters and no signs of developmental toxicity were noted. NOAEL ≥1,060 mg/kg-day	Hellwig et al., 1996	Sufficient study details reported.		
Postnatal	Development	Melamine: Only minor effects on the fetuses or litters, including a non-significant increase in resorptions in the group treated on the 4 th and 5 th days of gestation, were observed.	Thiersch, 1957	Sufficient study details were not available.		
Neurotoxicity		LOW: Based on professional judgment through analogy to structurally similar polymers.				
Neurotoxi Battery (A	city Screening Adult)	Potential for neurotoxicity is expected to be low. (Estimated)	Professional judgment	Estimated based on analogy and professional judgment.		

Melamine Polyphosphate CASRN 15541-60-3					
PROPERTY/ENDPOINT	DATA REFERENCE DATA QUALITY				
Repeated Dose Effects	MODERATE: Melamine polyphosphate i on the data for melamine. Stones and diffe male rats at doses as low as 700 ppm (72 r	use epithelial hyperplasia in the u			
	Polyphosphoric Acid: Rat Repeated-Dose	ARZNAD, 1957	Sufficient study details were not		
	Toxicity Study: An oral repeated-dose		available.		
	toxicity test in rats resulted in a TD _{Lo} of 450				
	mg/kg. The test substance was identified as				
	polyphosphates, and was described as				
	containing 1/3 Kurrol's potassium salt and				
	2/3 pyrophosphate. Toxic effects included				
	changes in liver weight, changes in tubules				
	(including acute renal failure, acute tubular				
	necrosis), and weight loss or decreased				
	weight gain.				

	Melamine Polyphosphate CASRN 15541-60-3				
PROPERTY/ENDPOINT	DATA	REFERENCE	DATA QUALITY		
		RTI, 1983	Sufficient study details reported.		
		Lipschitz and Stokey, 1945	Sufficient study details were not available.		

Melamine Polyphosphate CASRN 15541-60-3				
PROPERTY/ENDPOINT	DATA	REFERENCE	DATA QUALITY	
	Melamine: Rat 28-day dietary toxicity study: Incidence and size of bladder stones were directly related to the amount of substance administered. The larger stones were found to be unchanged melamine in a matrix of protein, uric acid and phosphate. Lowest effective dose: 1,500 ppm (~125 mg/kg) in males.	American Cyanamid Company, 1984	Sufficient study details were not available.	
Chronic	Melamine: Rat 90-day dietary toxicity	NTP, 1983; Melnick et al., 1984; ECHA 2011b	Sufficient study details reported.	

Melamine Polyphosphate CASRN 15541-60-3			
PROPERTY/ENDPOINT	DATA	REFERENCE	DATA QUALITY
	Melamine: Mouse 90-day Dietary Toxicity Study: A single female mouse died after receiving 9,000 ppm. Mean body weight gain relative to controls was depressed. The incidence of mice with bladder stones was dose-related and was greater in males than in females. Sixty percent of mice having bladder ulcers also had urinary bladder stones. Bladder ulcers were multifocal or associated with inflammation (cystitis). Epithelial hyperplasia and bladder stones were observed together in 2 mice. Also, epithelial cell atypia was seen. NOAEL: 6,000 ppm (600 mg/kg-day).		Sufficient study details reported.
	LOAEL: 9,000 ppm (900 mg/kg-day) Melamine: Increased incidence of acute and chronic inflammation and epithelial hyperplasia of the urinary bladder was observed in mice following oral (feed) exposure for up to 103 weeks. There was also increased incidence of bladder stones in male mice. LOAEL = 2,250 ppm (lowest dose tested)	NTP, 1983; ECHA, 2011a	Repeated dose effects described in a carcinogenicity bioassay study.
	Melamine: Dog 1-year dietary toxicity study: crystalluria started 60 to 90 days into treatment, and persisted during the study period. No other effects attributable to melamine were observed. Melamine: Rat 30-month dietary toxicity	American Cyanamid Company, 1955 Mast et al., 1982c	Sufficient study details were not available. Sufficient study details were not
	study: neither accumulation of calculi nor any treatment-related urinary bladder lesions were found.		available.

Melamine Polyphosphate CASRN 15541-60-3			
PROPERTY/ENDPOINT	DATA	REFERENCE	DATA QUALITY
	Melamine: Rat 24 to 30-month dietary toxicity study: a dose related trend for dilated glands in glandular gastric mucosa and inflammation in non glandular gastric mucosa was observed. Urinary bladder calculi formation was not observed.	American Cyanamid Company, 1983	Sufficient study details were not available.
Skin Sensitization	LOW: Melamine polyphosphate is not exp	pected to be a skin sensitizer base	d on the data for melamine.
Skin Sensitization		American Cyanamid Company, 1955; Trochimowicz et al., 2001 Fasset and Roudabush,	Limited study details reported. Limited study details reported.
		1963/1981; Trochimowicz et al., 2001	1
Respiratory Sensitization	No data located.		
Respiratory Sensitization			No data located.
Eye Irritation	LOW: Melamine polyphosphate is slightly		
Eye Irritation	Melamine polyphosphate: Slightly irritating	NOTOX B.V., 1998	Limited study details reported.
	Melamine polyphosphate: Slightly irritating	Submitted confidential study	Limited study details reported.
	Melamine: Non-irritating to rabbit eyes	BASF, 1969	Limited study details reported.
	Melamine: Non-irritating to rabbit eyes following 0.5 mL of 10% melamine	American Cyanamid Company, 1955; Trochimowicz et al., 2001	Limited study details reported.
	Melamine: Mild irritant to rabbit eyes following exposure to 30 mg of dry powder	American Cyanamid Company, 1955; Trochimowicz et al., 2001	Limited study details reported.
	Melamine: Slightly irritating to rabbit eyes	Marhold, 1972	Limited study details reported.
Dermal Irritation	VERY LOW: Melamine polyphosphate is	not a skin irritant.	
Dermal Irritation	Melamine polyphosphate: Not irritating	NOTOX B.V., 1998	Limited study details reported.
	Melamine polyphosphate: Not irritating	Submitted confidential study	Limited study details reported.
	Melamine: Not irritating to rabbit skin	Rijcken, 1995	OECD 404 guideline study
	Melamine: Not irritating to rabbit skin	BASF, 1969	Limited study details reported.
	Melamine: Not irritating to rabbit skin	American Cyanamid Company, 1955; Trochimowicz et al., 2001	Limited study details reported.

	Melamine Polyphosphate CASRN 15541-60-3				
PROPERT	ΓΥ/ENDPOINT	DATA	REFERENCE	DATA QUALITY	
		Melamine: Not irritating to rabbit skin	Fasset and Roudabush, 1963/1981; Trochimowicz et al., 2001	Limited study details reported.	
Endocrine Activity		There were insufficient data located to de			
		In one study, melamine did not exhibit est			
		Melamine: Showed no estrogenic activity (no change in B-galactosidase activity) in an <i>in vitro</i> yeast two-hybrid assay in		No guideline followed.	
		Saccharomyces cerevisia Y 190			
Immunotoxicity		Potential for immunotoxic effects based or	n analogy to structurally similar	nolymers	
	Immune System Effects	Melamine: Did not inhibit the mitogenesis		Unclear how well mitogenesis test	
	minute System Execus	of B- and T- lymphocytes in an <i>in vitro</i> mouse lymphocyte mitogenesis test.	2011, 20110	assesses immunotoxicity of chemicals.	
		ECOTOXICITY			
ECOSAR Class			nilines (amino-meta), Triazines		
Acute Toxicity		LOW: Melamine polyphosphate is expected to be of low hazard for acute toxicity to aquatic organisms based on experimental data for melamine polyphosphate and experimental data for melamine. For melamine, the weight of evidence suggests that the acute values are >100 mg/L. For melamine polyphosphate, no effects were observed at the highest concentration tested (3.0 mg/L). Melamine polyphosphate does not cause			
		eutrophication.			
Fish LC ₅₀		Melamine polyphosphate: Freshwater fish 96-hour $LC_{50} = 100 \text{ mg/L}$ (Experimental)	Ciba, 2005	Reported in a secondary source, study details and test conditions were not reported.	
		Melamine: Leuciscus idus melanotus 48- hour LC ₅₀ >500 mg/L (Experimental)	SIDS, 1999	Study details reported in secondary source.	
		Melamine: <i>Oryzias latipes</i> 48-hour LC ₅₀ = 1000 mg/L (Experimental)	SIDS, 1999	Study details reported in secondary source.	
	Melamine: <i>Poecilia reticulata</i> 96-hour SIDS, 1999 Study details reported in seconda LC ₅₀ >3,000 mg/L (Experimental) source.				
		Melamine: <i>Poecilia reticulata</i> 4,400 mg/L dose lethal to <10% (Experimental)	SIDS, 1999	Study details reported in secondary source.	

Melamine Polyphosphate CASRN 15541-60-3				
PROPERTY/ENDPOINT	DATA	REFERENCE	DATA QUALITY	
	Melamine : Fish 96-hour LC ₅₀ = 2,680 mg/L (Estimated) ECOSAR: Anilines (amino-meta)	EPI		
	Melamine: Fish 96-hour LC ₅₀ = 391 mg/L (Estimated) ECOSAR: Melamines	EPI		
	Melamine : Fish 96-hour LC ₅₀ = 14,272 mg/L (Estimated) ECOSAR: Neutral organics	EPI		
Daphnid LC ₅₀	Melamine polyphosphate: Daphnia magna 48-hour EC ₅₀ >100 mg/L		Reported in a secondary source, study details and test conditions were not reported.	
	Melamine: Daphnia magna 48-hour $LC_{50} > 2000 \text{ mg/L (Experimental)}$ Melamine: Daphnid 48-hour $LC_{50} = 6.23$	SIDS, 1999 EPI	Study details reported in secondary source.	
	mg/L (Estimated) ECOSAR: Anilines (amino-meta)			
	Melamine : Daphnid 48-hour LC ₅₀ = 144.34 mg/L (Estimated) ECOSAR: Melamines	EPI		
	Melamine: Daphnid 48-hour LC ₅₀ = 4,805 mg/L (Estimated) ECOSAR: Neutral organics	EPI		
Green Algae EC ₅₀	Melamine polyphosphate: Selenastrum capricornutum 96-hour EC ₅₀ >3.0 mg/L (Experimental, Confidential); 96-hour NOEC = 3.0 mg/L (Experimental, Confidential)	Submitted confidential study	No effects observed at highest concentration tested.	
	Melamine polyphosphate: Selenastrum capricornutum 96-hour EC ₅₀ >3.0 mg/L (Experimental); 96-hour NOEC = 3.0 mg/L (Experimental)	Australia, 2006	Reported in a secondary source, study details and test conditions were not provided; no effects observed at highest concentration tested.	

Melamine Polyphosphate CASRN 15541-60-3			
PROPERTY/ENDPOINT	DATA	REFERENCE	DATA QUALITY
	Melamine polyphosphate: In a 96-hour control growth test (<i>Selenastrum capricornutum</i>), melamine polyphosphate causes increased algal growth, but growth is 95% less than growth in standard medium with adequate phosphorous. This indicates that melamine polyphosphate is not a good source of phosphorous for algal growth and	Submitted confidential study	Sufficient study details reported in a confidential study.
	does not cause eutrophication. (Experimental, Confidential) Melamine: Green algae 96-hour EC ₅₀ =	EPI	
	2.79 mg/L (Estimated) ECOSAR: Anilines (amino-meta)		
	Melamine : Green algae 96-hour EC ₅₀ = 325 mg/L (Estimated) ECOSAR: Melamines	EPI	
	Melamine : Green algae 96-hour EC ₅₀ = 4,396 mg/L (Estimated) ECOSAR: Neutral organics	EPI	
	Melamine: <i>Scenedesmus pannonicus</i> 4-day EC ₅₀ = 940 mg/L (Experimental); 4-day NOEC = 320 mg/L (Experimental)	SIDS, 1999	Reported in a secondary source, study details and test conditions were not provided.
Chronic Aquatic Toxicity	LOW: Melamine polyphosphate is expected based on experimental data for melamine values are >10 mg/L.	. For melamine, the weight of evi	dence suggests that the chronic
Fish Chronic Value (ChV)	Melamine: Jordanella floridae 35-day NOEC ≥1,000 mg/L (Experimental)	SIDS, 1999	Reported in a secondary source, study details and test conditions were not provided.
	Melamine: Salmo gairdneri NOEC (macroscopic) = 500 mg/L (Experimental); NOEC (microscopic) <125 mg/L (Experimental)	SIDS, 1999	Reported in a secondary source, study details and test conditions were not provided.

Melamine Polyphosphate CASRN 15541-60-3							
PROPERTY/ENDPOINT	DATA	REFERENCE	DATA QUALITY				
	Melamine: Fish ChV = 263 mg/L (Estimated) ECOSAR: Anilines (amino-meta)	EPI	The toxicity value was estimated through application of acute-to-chronic ratios.				
	Melamine: Fish ChV = 1,102 mg/L (Estimated) ECOSAR: Melamines	EPI					
	Melamine: Fish ChV = 1,076 mg/L (Estimated) ECOSAR: Neutral organics	EPI					
Daphnid ChV	Melamine: Daphnia magna 21-day $LC_{50} = 32-56 \text{ mg/L}$, 21-day $LC_{100} = 56 \text{ mg/L}$, 21day NOEC = 18 mg/L (Experimental)	SIDS, 1999	Reported in a secondary source, study details and test conditions were not provided.				
	Melamine: Daphnid ChV = 0.078 mg/L (Estimated) ECOSAR: Anilines (amino-meta)	EPI					
	Melamine: Daphnid ChV = 14.85 mg/L (Estimated) ECOSAR: Melamines	EPI	The toxicity value was estimated through application of acute-to-chronic ratios.				
	Melamine: Daphnid ChV = 343.93 mg/L (Estimated) ECOSAR class: Neutral organics	EPI					
Green Algae ChV	Melamine: Green algae ChV = 0.70 mg/L (Estimated) ECOSAR: Anilines (amino-meta)	EPI	The toxicity value was estimated through application of acute-to-chronic ratios.				
	Melamine : Green algae ChV = 81.26 mg/L (Estimated) ECOSAR: Melamines						
	Melamine: Green algae ChV = 313.17 mg/L (Estimated) ECOSAR: Neutral organics	EPI					

		Melamine Polyphosphate CAS	RN 15541-60-3	
PROPER	RTY/ENDPOINT	DATA	REFERENCE	DATA QUALITY
		ENVIRONMENTAL	FATE	
Transport		Melamine polyphosphate has a high mea vapor pressure are below cutoff values. I migrate from soil into groundwater. As a be an important fate process.	It is expected to partition predomi	nately to water and soil. It may
	Henry's Law Constant (atm- m³/mole)	<10 ⁻⁸ (Estimated)	EPI; Professional judgment	Cutoff value for nonvolatile compounds.
	$\label{eq:Sediment/Soil} Sediment/Soil \\ Adsorption/\\ Desorption \\ Coefficient-K_{oc}$	Melamine polyphosphate: 13 (Estimated)	EPI	
	Level III Fugacity Model	Melamine polyphosphate: Air = 0% Water = 37% Soil = 63% Sediment = 0% (Estimated)	EPI	
Persistence		HIGH: Melamine polyphosphate is experimelamine, which is expected to be fully of suggests that melamine will biodegrade, or direct photolysis is not expected to be tend to undergo these reactions under experisistence in the environment. The weight environmental conditions. The phosphate assimilated.	dissociated under environmental c but not rapidly. Degradation of m significant as the functional group nvironmental conditions. Polyphos ght of evidence suggests that polyp	onditions. The weight of evidence relamine or its cation by hydrolysis ps present on this molecule do not sphoric acid is expected to have low phosphoric acid will hydrolyze under
Water	Aerobic Biodegradation	Melamine polyphosphate: Weeks (Primary survey model) Months (Ultimate survey model)	EPI	

		Melamine Polyphosphate CASR	N 15541-60-3	
PROPERTY	Y/ENDPOINT	DATA	REFERENCE	DATA QUALITY
		Melamine: 16% removal after 20 days with activated sludge, 14% removal after 10 days with adapted sludge (Measured)		These values are for the dissociated component, melamine. Reported in a secondary source, study details and
		Melamine: 0% removal after 28 days with activated sludge (Measured)	SIDS, 1999	test conditions were not provided.
		Melamine: 0% removal after 14 days with activated sludge (Measured)	SIDS, 1999	
		Melamine: <30% removal after 14 days with activated sludge (Measured)	SIDS, 1999	
		Melamine: <1% removal after 5 days with an adapted inoculum (Measured)	IUCLID, 2000a	
		Melamine: 0% removal after 14 days with activated sludge (Measured)	IUCLID, 2000a	
		Melamine: <30% removal after 14 days with activated sludge (Measured)	IUCLID, 2000a	
		Melamine: <20% removal after 20 days, 14% removal after 10 days with adapted inoculum (Measured)	IUCLID, 2000a	
	Volatilization Half-life for Model River	Melamine polyphosphate: >1 year (Estimated)	EPI	Based on the magnitude of the estimated Henry's Law Constant.
	Volatilization Half-life for Model Lake	Melamine polyphosphate: >1 year (Estimated)	EPI	Based on the magnitude of the estimated Henry's Law Constant.
Soil	Aerobic Biodegradation	Melamine: Not readily biodegradable: 0% biodegradation detected after 2 weeks with 100 ppm in 30 ppm activated sludge (OECD TG 301C) (Measured); 0% degradation after 28 days with 100 mg DOC/L in activated sludge (Zahn-Wellens test, OECD 302B) (Measured)	MITI, 1998; OECD SIDS, 1999	Adequate values from guideline studies for the dissociated component, melamine.

	Melamine Polyphosphate CASRN 15541-60-3					
PROPER'	TY/ENDPOINT	DATA	REFERENCE	DATA QUALITY		
	Anaerobic Biodegradation	Melamine: 0-8.9% nitrification was observed after 28 days incubation with bacteria in Webster silty clay loam under anaerobic conditions (Measured)	IUCLID, 2000a	This value is for the dissociated component, melamine. Reported in a secondary source, study details and test conditions were not provided.		
	Soil Biodegradation w/ Product Identification	Melamine: Nitrification of melamine occurs in soil at a low rate (0.7% organic N found as NO ₃ -N in week 10, and 0 % in week 28). (Measured)	ECHA, 2011a, 2011b	Non guideline studies for the dissociated component, melamine.		
	Sediment/Water Biodegradation			No data located.		
Air	Atmospheric Half-life	Melamine polyphosphate: 21 days (Estimated)	EPI			
Reactivity	Photolysis	Melamine polyphosphate: Not a significant fate process (Estimated)	Boethling and Mackay, 2000; Professional judgment	The substance does not contain functional groups that would be expected to absorb light at environmentally significant wavelengths.		
	Hydrolysis	Polyphosphoric acid: The half-life for the hydrolysis to phosphoric acid is several days at 25°C (Measured)	Kirk-Othmer, 2005	This value is for the dissociated component, polyphosphoric acid. These studies indicate polyphosphoric acid would undergo hydrolysis under environmental conditions to phosphate ions. Reported in a secondary source, study details and test conditions were not provided.		
		Polyphosphoric acid: Hydrolysis occurs in 2 months at 20°C (Measured)	IUCLID, 2000b	This value is for the dissociated component, polyphosphoric acid. Reported in a secondary source, study details and test conditions were not provided available.		

Melamine Polyphosphate CASRN 15541-60-3					
PROPERTY/ENDPOINT	DATA	REFERENCE	DATA QUALITY		
Environmental Half-life	Melamine polyphosphate: 120 days (Estimated)	EPI; PBT Profiler	Half-life estimated for the predominant compartment, as determined by EPI and the PBT Profiler methodology.		
Bioaccumulation	cumulation LOW: Based on the relatively high water solubility of melamine polyphosphate (20 g/L) and an e of 3.2. In addition, the experimental bioconcentration values for the melamine component are low and estimated BAF <1.				
Fish BCF	Melamine polyphosphate: 3.2 (Estimated)	EPI			
	Melamine: <0.38 in carp (<i>Cyprinus carpio</i>) after 6 weeks at 2.0 ppm concentration; <3.8 in carp (<i>Cyprinus carpio</i>) after 6 weeks at 0.2 ppm concentration (OECD 302B) (Measured)	MITI, 1998	Adequate values from guideline studies for the dissociated component, melamine.		
BAF	Melamine polyphosphate: 0.9 (Estimated)	EPI			
	Melamine: <1 (Measured)	SIDS, 1999; IUCLID, 2000a	This value is for the dissociated component, melamine.		
Metabolism in Fish	Melamine: Uptake, bioaccumulation and elimination study with ¹⁴ C-melamine in fathead minnow and rainbow trout: BCFs <1 (Measured)	ECHA, 2011a, 2011b	Non guideline studies that support the low potential for bioaccumulation of this substance.		
	ENVIRONMENTAL MONITORING AN	ND BIOMONITORING			
Environmental Monitoring	No data located.				
Ecological Biomonitoring No data located.					
Human Biomonitoring	This chemical was not included in the NHA	NES biomonitoring report (CDC, 2	2011).		

American Cyanamid Company. *Melamine: acute and chronic toxicity*; Report 55-21, Unpublished data. **1955**.

American Cyanamid Company. 2-Year chronic feeding study of melamine in Fischer 344 rats. Unpublished data by Hazelton Raltech Report for American Cyanamid Company. (Unpublished data referenced by Melamine SIDS document). **1983**.

American Cyanamid Company. Summary of company study. 1984.

Anonymous. *AERO Melamine, In-House publication*. American Cyanamid Company: Wayne, NJ, (as cited in TSCA Section 8(e) Substantial Risk Notice. 1992. U.S. EPA. 8EHQ-0192-1995). **1958**.

ARZNAD Arzneimittel-Forschung. *Drug Research*; Verlag, Cantor, ed., 7:172. (as stated on the RTECS document for Polyphosphates (RTECS # TR4950000)). **1957.**

Australia National Industrial Chemicals Notification and Assessment Scheme (NICNAS). *Melapur 200 and Polymer in Exolit OP 1312*. [Online]; Australia Department of Health and Aging: **2006** http://www.nicnas.gov.au/publications/CAR/new/Ltd/LtdFULLR/ltd1000FR/ltd1282FR.pdf.

BASF AG, Department of Toxicology. (XIX/5). Unpublished data, (as cited in Melamine SIDS document and Melamine IUCLID document). **1969**.

Boethling, RS; Mackay, D. *Handbook of property estimation methods for chemicals: Environmental and health sciences*; Lewis Publishers: Boca Raton, FL. **2000**.

Ciba. RCC Ltd. Acute Oral Toxicity Study in Rats; Test Report Number A 18685; Unpublished report, Ciba Specialty Chemicals Inc. (Sponsor): Toxicology, Fullinsdorf, Switzerland, **2005**. Unpublished report, accessed through AU NICNAS, 2006.

CDC (Centers for Disease Control and Prevention). Fourth national report on human exposure to environmental chemicals, updated tables. Department of Health and Human Services. 2011. http://www.cdc.gov/exposurereport/pdf/Updated_Tables.pdf (accessed on May 10, 2011).

EPA Sustainable Futures. *Using NonCancer Screening within the SF Initiative*. Environmental Protection Agency: Washington D.C. available at: http://www.epa.gov/opptintr/sf/pubs/noncan-screen.htm#systemic as of February 09, 2011.

[Polymer Assessment Guidance] EPA (Environmental Protection Agency). Sustainable Futures Summary Assessment. *Interpretive Assistance Document for Assessment of Polymers*. U.S. Environmental Protection Agency: Washington D.C. **2010.** http://www.epa.gov/oppt/sf/pubs/iad_polymers_042010.pdf as of September 2, 2011.

[SF Assessment Guidance] EPA (Environmental Protection Agency). Sustainable Futures Summary Assessment. *Assessment of Discrete Organic Chemicals*. U.S. Environmental Protection Agency: Washington D.C. **2011**. http://www.epa.gov/oppt/sf/pubs/iad discretes 092011.pdf

EPI (*EPIWIN/EPISUITE*) Estimation Programs Interface for Windows, Version 4.00. U.S. Environmental Protection Agency: Washington D.C. http://www.epa.gov/opptintr/exposure/.

European Chemicals Agency (ECHA). *Melamine*. Registered Substances Database. http://apps.echa.europa.eu/registered/data/dossiers/DISS-9c8039ea-8496-674c-e044-00144f67d249, http://apps.echa.europa.eu/registered/data/dossiers/DISS-9c8039ea-8496-674c-e044-00144f67d249, html (accessed on June 14, 2011). **2011a**

European Chemicals Agency (ECHA). *Melamine cyanurate*. Registered Substances Database. **2011**. http://apps.echa.europa.eu/registered/data/dossiers/DISS-9eb230bf-9ed0-1955-e044-00144f67d031.html (accessed on June 14, 2011). **2011b**

Fasset, DW; Roudabush, RL. Unpublished Data, Lab. of Ind. Med., Eastman Kodak Co. (Unpublished data referenced by Melamine SIDS document and Trochimowicz, 2001) **1963/1981**.

Galloway, SM; Armstrong, MJ; et al. Chromosome Aberrations and Sister Chromatid Exchanges in Chinese hamster ovary cells: evaluations of 108 chemicals. *Environ. Mol. Mutagen.* **1987**, 10(Suppl. 10), 1-175.

Haworth, S; Lawlor, T; Mortelmans, K; et al. Salmonella Mutagenicity Test Results for 250 Chemicals. *Environ. Mutagen.* **1983**, Suppl. 1:3-142.

Heil, J; Reifferscheid, G. Detection of mammalian carcinogens with an immunological DNA synthesis-inhibition test. *Carcinogenesis* **1992**, 13(12):2389-2394.

Hellwig, J; Gembrandt, C; Hildebrandt, B. *Melamine – Prenatal toxicity in Wistar rats after oral administration (diet);* Project No. 32R0242/94007; (as cited in Melamine SIDS document). [also cited as BASF AG, Department of Toxicology: unpublished report, (32RO242/94007), 04.15.1996, sponsors: Agrolinz, A-4021 Linz, Austria; Basf AG, Ludwigshafen, Germany]. **1996**.

Hoechst, AG. Unveroffentl. Unters. Ber. 1963, 5:(7). (Cited in Melamine IUCLID document.)

Huff, JE. Carcinogenesis Results on Seven Amines, Two Phenols, and One Diisocyanate Used in Plastics and Synthetic Elastomers. *Ind. Haz. Plast. Syth. Elast.* **1984**.

IARC. International Agency for Research on Cancer. Summary and evaluations. Melamine. Vol. 73, p. 329. 1999.

Ishiwata, H; Sugita, T; Kozaki, M; et al. Inhibitory effects of melamine on the growth and physiological activities of some microorganisms. *J. Food Hyg. Soc. Japan.* **1991**, 32(5):408-413.

IUCLID. Dataset for Melamine. European Commission – European Chemicals Bureau. 2000a.

IUCLID. Dataset for Polyphosphoric Acids. European Commission – European Chemicals Bureau. 2000b.

Kirk-Othmer; Gard, D. R. Phosphoric Acids and Phosphates. [Online], July 15, 2005. 2005.

Lehrner. Personal Communication by email between Kathleen Vokes and Theo Lehner, January 22, 2008. Lipshitz, WL; Stokey, E. The mode of action of three new diuretics: melamine, adenine and formoguanamine. *J. Pharmacol. Exp. Therap.* **1945**, 83:235-249.

Luers, H; Rohrborn, G. The mutagenic activity of ethylenimine derivatives with different numbers of reactive groups. In *Genetic Today*, Proceedings of the 11th International Congress, Vol 1, pp 64-65. **1963**.

Lusby, AF; Simmons, Z; McGuire, PM. Variation in mutagenicity of s-triazine compounds tested on four salmonella strains. *Environ. Mutag.* **1979**, 1:287-290.

Marhold, JV. *Sbornik vysledku toxixologickeho vysetreni latek a pripravku*. Institut Pro Vychovu Vedoucicn Pracovniku Chemickeho Prumyclu Praha: Czechoslovakia, pp. 153 (in Czechoslovakian). (as found in the RTECS and IUCLID documents). **1972**.

Mast, RW; Friedman, MA; Finch, RA. Mutagenicity testing of melamine. Toxicologist, 1982a, 2:172.

Mast, RW; Naismith, RW; Friedman, MA. Mouse micronucleus assay of melamine. *Environ. Mutag.* **1982b**, 4:340-341.

Mast, RW; Boyson, BG; Giesler, PJ; et al. *Evaluation of the Chronic Toxicity of Melamine in a 30 Month Fischer 344 Rat Feeding Study*. Society of Toxicology Abstract: 1982. (Cited in TSCA Section 8(e) Substantial Risk Notice. 1992. U.S. EPA. 8EHQ-0192-1995). **1982c**.

Mast, RW; Jeffcoat, AR; Sadler, BM; et al. Metabolism, disposition and excretion of [14C]melamine in male Fischer 344 rats. *Food Chem Toxicol.* **1983**, 21(5):807-810.

Matsui-Yuasa, I; Otani, S; Yano, Y; et al. Spermidine/Spermine N1-Acetyltransferase, a new Biochemical Marker for Epithelial Proliferation in Rat Bladder. *Jpn. J. Cancer Res.* **1992**, 83:1037-1040.

May, DR. Cyanamids. In *Kirk-Othmer encyclopedia of chemical technology*, 3rd ed.; John Wiley and Sons: New York, Vol 7, pp 291-306. [data also cited as Patel, B. K. 2000. Cyanamids. In Kirk-Othmer encyclopedia of chemical technology, Online ed., posting date: December 4, 2000.] Note: data not cited. **1979**.

McGregor, DB; Brown, A; Cattanach, P; et al. Responses of the L5178Y tk+/tk- Mouse Lymphoma Cell Forward Mutation Assay: III. 72 Coded Chemicals. *Environ. Mol. Mutagen.* **1988**, 12:85-154.

Melnick, RL; Boorman, GA; Haseman, JK; et al. Urolithiasis and Bladder Carcinogenicity of Melamine in Rodents. *Toxicol. Appl. Pharmacol.* **1984**, 72:292-303.

Mirsalis, J; Tyson, K; Beck, J; et al. Induction of unscheduled DNA synthesis (UDS) in hepatocytes following *in vitro* and *in vivo* treatment. *Environ. Mutagen.* **1983**, 5:482.

MITI. Biodegradation and bioaccumulation data of existing chemicals based on the CSCL Japan. Compiled under the supervision of Chemical Products Safety Division, Basic Industries Bureau, Ministry of International Trade & Industry, Japan; Chemicals Inspection & Testing Institute, Japan. Ed.; Japan Chemical Industry Ecology- Toxicology & Information Center: 1998

National Cancer Institute/National Toxicology Program (NCI/NTP). *Carcinogenesis Technical Report Series, Melamine*. U.S. Department of Health and Human Services. TR-245 Y83. **2007**. http://ntp.niehs.nih.gov/ntp/htdocs/LT rpts/tr245.pdf (accessed on July, 2007).

National Toxicological Program (NTP). NTP Carcinogenesis Bioassay of Melamine (CAS No. 108-78-1) in F344/N Rats and B6C3F1 Mice (Feed Study); TR No. 245; National Toxicological Program: Research Triangle Park, NC, 1983.

NOTOX B.V. Screening Tests for Primary Skin and Eye Irritation in the rabbit and Acute Oral Toxicity in the Rat; Test Report Number 221941 and 221952; Unpublished report, DSM Melapur (Sponsor): Hertogenbosch, The Netherlands. (Unpublished report, accessed through AU NICNAS, 2006). **1998.**

Ogasawara, H; Imaida, K; Ishiwata, H; et al. Urinary bladder carcinogenesis induced by melamine in F344 male rats: correlation between carcinogenicity and urolith formation. *Carcinogenesis* **1995**, 16:2773-2777.

Okumura, M.; Hasegawa, R.; Shirai, T.; et al. Relationship between calculus formation and carcinogenesis in the urinary bladder of rats administered the non-genotoxic agents, thymine or melamine. *Carcinogensis* **1992**, 13(6):1043-1045.

OncoLogic. U.S. EPA and LogiChem, Inc. Version 6.0. 2005.

Pakalin, S; Cole, T; Steinkellner, J; et al. Review on Production Processes of Decabromodiphenyl Ether (DECABDE) used in Polymeric Applications in Electrical and Electronic Equipment, and Assessment of the Availability of Potential Alternatives to DECABDE. [Online]. **2007**.

http://publications.jrc.ec.europa.eu/repository/bitstream/111111111/5259/1/EUR%2022693.pdf. (accessed on January 20, 2011).

PBT Profiler *Persistent (P), Bioaccumulative (B), and Toxic (T) Chemical (PBT)Profiler*, U.S. Environmental Protection Agency: Washington D.C. <u>www.pbtprofiler.net</u>.

Perrella, FW; Boutwell, RK. Triethylenemelamine: an initiator of two-stage carcinogenesis in mouse skin which lacks the potential of a complete carcinogen. *Cancer Lett.* **1983**, 21(1):37-41.

Reifferscheid G.; Heil, J. Validation of the SOS/*umu* test using test results of 486 chemicals and comparison with the Ames test and carcinogenicity data. *Mutat. Res.* **1996**, 369:129-145.

Research Triangle Institute. Evaluation of Urolithiasis Induction by Melamine (CAS No. 108-78-1) in Male Weanling Fischer 344 Rats. *Parts I and II: In-Life Observations, Necropsy, and Histopathology of Urinary Bladders and Analysis of Plasma, Urine and Calculi.* RTI: Research Triangle Park, N.C. [Additional citations for the above reference include the following:

TSCA Section 8(e) Substantial Risk Notice. U.S. EPA. TSCATS 8EHQ-0192-1995A. http://www.epa.gov/oppt/tsca8e; American Cyanamid Co. 1982. Evaluation of Urolithiasis by Melamine (CAS No. 108-78-1) in Male Weanling Fischer 344 Rats. Unpublished data]. 1983.

Rijcken, W. R. P. *Primary skin irritation/corrosion study with melamine in the rabbit*; Confidential NOTOX project 146205 for DSM Melamine. (Cited in Melamine SIDS document). **1995**.

Rohrborn, G. Mutation tests with melamine and trimethylolmelamine. Dros. Info. Serv. 1959, 33:156 (reference cites an abstract).

Rutty, CJ; Connors, TA. In vitro studies with hexamethylmelamine. Biochem. Pharmacol. 1977, 26:(24), 2385-2391.

Rutty, CJ; Abel, G. In vitro cytotoxicity of the methylmelamines. Chem. Biol. Interact. 1980, 29(2):235-246.

Rossman, T. G.; Molina, M.; Meyer, L.; Boone, P; Klein, C.B.; Wang, Z; Li, F; Lin, W.C; Kinney, P.L. Performance of 133 compounds in the lambda prophage induction endpoint of the Microscreen assay and a comparison with S.typhimurium mutagenicity and rodent carcinogenicity assays. *Mutat. Res.* **1991**, 260:349-367.

Seiler, JP. A survey on the Mutagenicity of Various Pesticides. *Experientia*. **1973**, 29:622-623.

Seldon, JR.; Dolbeare, F; Clair, JH; et al. Validation of a flow cytometric *in vitro* DNA repair (UDS) assay in rat hepatocytes. *Mutat. Res.* **1994**, 315(2):147-167.

Shelby, MD; Erexson, GL; Hook, GJ; et al. Evaluation of a three-exposure mouse bone marrow micronucleus protocol: results with 49 chemicals. *Environ. Mol. Mutagen.* **1993**, 21:160-179.

Shigeru, M. (Chemtura). Personal Communication. October, 2007.

SIDS. Full SIDS dossier on the HPV phase 2 chemical melamine. Sponsor Country: Austria: 1999.

Thiersch, J. B. Effect of 2,4,6, Triamino-"S"-Triazine (TR), 2,4,6 "Tris" (Ethyleneimino)-"S"Triazine (TEM) and N, N', N"-Triethylenephosphoramide (TEPA) on Rat Litter in Utero. Proceedings of the Society for Experimental Biology and Medicine, p 94. **1957**.

Trochimowicz, HJ; Kennedy, GL; Krivanek, ND; Alkylpyridines and Miscellaneous Organic Nitrogen Compounds. [Online] Patty's Toxicology. [DOI: 10.1002/0471435139.tox060]. **2001**.

Ubaidullajev, R. U, Gigiena i Sanitariya, 1993, 58:14-16 (in Russian).

Unknown. Acute toxicity data. J. American College Toxicol. 1990, 1:100.



N-alkoxy Hindered Amine Reaction Products

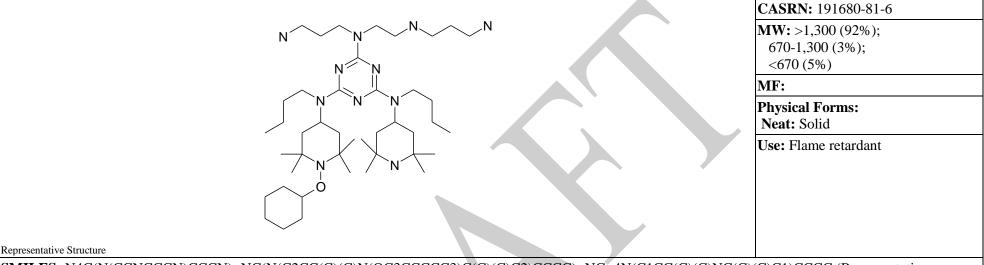
Screening Level Hazard Summary

This table only contains information regarding the inherent hazards of flame retardant chemicals. Evaluation of risk considers both the hazard and exposure associated with substance including combustion and degradation byproducts. The caveats listed in the legend and footnote sections must be taken into account when interpreting the hazard information in the table below.

VL = Very Low hazard L = Low hazard M = Moderate hazard H = High hazard VH = Very High hazard — Endpoints in colored text (<math>VL, L, M, H, and VH) were assigned based on empirical data. Endpoints in black italics (VL, L, M, H, and VH) were assigned using values from estimation software and professional judgment. \ddagger The highest hazard designation of any of the oligomers with MW < 1,000

						Huma	n Healt	h Effects					_	uatic cicity	Enviror Fa	
Chemical	CASRN	Acute Toxicity	Carcinogenicity	Genotoxicity	Reproductive	Developmental	Neurological	Repeated Dose	Skin Sensitization	Respiratory Sensitization	Eye Irritation	Dermal Irritation	Acute	Chronic	Persistence	Bioaccumulation
	1								_							
N-alkoxy Hindered Amine Reaction Products	191680-81-6	L	М	L	Н	Н	L	Н	L		L	VL	Н	Н	Н	H^{\ddagger}

N-alkoxy Hindered Amine Reaction Products



SMILES: N4C(N(CCNCCCN)CCCN)=NC(N(C2CC(C)(C)N(OC3CCCCC3)C(C)(C)C2)CCCC)=NC=4N(C1CC(C)(C)NC(C)(C)C1)CCCC (Representative Structure)

Synonyms: 1,3-Propanediamine, N1,N1'-1,2-ethanediylbis-, reaction products with cyclohexane and peroxidized N-butyl-2,2,6,6-tetramethyl-4-piperidinamine-2,4,6-trichloro-1,3,5-triazine reaction products (TSCA Inventory); Flamestab Nor 116

Chemical Considerations: This alternative is a polymer. The structure shown is the simplest depiction of an oligomer with a MW <1,000 (approximately 770) that includes all combinations of monomers. This review assesses oligomers with a MW <1,000 using a representative structure. The representative structure lies within the domain of the available estimation methods. EPI v4.0 estimation methods were used for physical/chemical and environmental fate values in the absence of experimental data. The higher MW oligomers with a MW >1,000 are assessed together using the SF polymer assessment criteria (U.S. EPA, 2010a).

Polymeric: Yes

Oligomers: The MF and MW of this polymer are variable; approximately 90% of the oligomers in this polymer have a MW >1,300 (NICNAS, 2001). The mixture is based on a substituted aliphatic tetra amine, where the substituents on the amine groups are variable. The presence of material in the commercial product with a MW <670 is likely the result of unchanged starting materials.

Metabolites, Degradates and Transformation Products: None

Analog: No analog

Analog Structure: Not applicable

Endpoint(s) using analog values: Not applicable

Structural Alerts: Hindered amines (U.S. EPA, 2010b)

Risk Phrases: Not classified by Annex VI Regulation (European Commission) No 1272/2008 (ESIS, 2011).

Hazard and Risk Assessments: This polymer has been assessed by NICNAS (NICNAS, 2001).

U.S. EPA TSCA Regulatory Status: This chemical is listed on the non-confidential Toxic Substances Control Act (TSCA) Inventory and is a commenced Premanufacture Notice substance.



N-alkoxy Hindered Amine Reaction Products CASRN 191680-81-6									
PROPERTY/ENDPOINT	DATA	REFERENCE	DATA QUALITY						
PHYSICAL/CHEMICAL PROPERTIES									
Melting Point (°C)	113–121 softening point (Measured)	Ciba Additives, 1997b	Value is a result from DSC analysis on the commercial product, with a reported endotherm trough at 120.43°C. The value of 113°C likely corresponds to a softening point for the polymer.						
Boiling Point (°C)	Decomposes (Measured)	Ciba Additives, 1997a	The commercial product was found to decompose without boiling at 260°C at a reduced pressure of 6 kPa.						
	>300 (Estimated)	EPI; EPA, 1999	Estimate based on a representative oligomer with a MW <1,000 that includes all monomers. Cutoff value according to HPV assessment guidance.						
Vapor Pressure (mm Hg)	<10 ⁻⁸ (Estimated)	EPI; EPA, 2010a	Estimate based on a representative oligomer with a MW <1,000 that includes all monomers. Cutoff value according to SF polymer assessment guidance.						
Water Solubility (mg/L)	<10 ⁻³ (Estimated)	EPI; EPA, 1999	Estimate based on a representative oligomer with a MW <1,000 that includes all monomers. Cutoff value according to HPV assessment guidance.						

N-alkoxy Hindered Amine Reaction Products CASRN 191680-81-6					
PROPE	PROPERTY/ENDPOINT DATA REFERENCE DATA QU				
Log K _{ow}		>10 (Estimated)	EPI; EPA, 2011	Estimate based on a representative oligomer with a MW <1,000 that includes all monomers. Cutoff value according to SF assessment guidance.	
Flammability (Fla	ash Point)	>110°C (Measured)	NICNAS, 2001	Sufficient details were not available to assess the quality of this study.	
Explosivity		Not explosive EEC method A.14 (Measured)	NICNAS, 2001	Adequate; guideline study.	
Pyrolysis				No data located.	
pН				No data located.	
$\mathbf{pK_a}$		2.4 to 10.2 (Estimated)	NICNAS, 2001	Inadequate. Compound only contains basic functional groups.	
		HUMAN HEALTH EFF			
Toxicokinetics		As a neat material, N-alkoxy hindered an of exposure. This compound is expected t material is predominately a polymer with hindered amine category of new chemica	to have poor absorption through an a MW >1,000 however at presen	all routes when in solution. This	
Dermal Absorpti	on <i>in vitro</i>			No data located.	
Absorption, Distribution, Metabolism & Excretion	Oral, Dermal or Inhaled	Not absorbed by any route as a neat material; poor absorption for all routes when in solution	Professional judgment	Based on closely related confidential analogs with similar structures, functional groups, and physical/chemical properties.	
Acute Mammalia		LOW: Based on an acute oral LD ₅₀ >5,00			
Acute Lethality	Oral	Rat Oral LD ₅₀ >5,000 mg/kg bw	NICNAS, 2001	Reported in a secondary source. Guideline study (OECD 401, limit test).	
	Dermal	Rat Dermal LD ₅₀ >2,000 mg/kg bw	NICNAS, 2001	Reported in a secondary source. Guideline study (OECD 402, limit test).	
	Inhalation			No data located.	

	I	N-alkoxy Hindered Amine Reaction Produc	cts CASRN 191680-81-6	
PROPE	RTY/ENDPOINT	DATA	REFERENCE	DATA QUALITY
Carcinogenicity		MODERATE: There is uncertainty due t		EPA does not expect this
		substance to be carcinogenic however suc	ch effects cannot be ruled out.	
	OncoLogic Results			This polymer is not amenable to available estimation methods.
	Carcinogenicity (Rat and Mouse)			No data located.
	Combined Chronic Toxicity/ Carcinogenicity			No data located.
Genotoxicity		LOW: N-alkoxy hindered amine reaction or <i>Escherichia coli</i> and did not induce chi presence and absence of metabolic activa	romosomal aberrations in Chines	
	Gene Mutation in vitro	Negative for gene mutations in <i>Salmonella typhimurium</i> strains TA1535, TA1537, TA98, TA100 and <i>E. coli</i> strain WP2uvrA with and without metabolic activation.	NICNAS, 2001	Reported in a secondary source. Guideline study (OECD 471, bacterial reverse mutation test).
	Gene Mutation in vivo			No data located.
	Chromosomal Aberrations in vitro	Negative for chromosomal aberrations in CHO cells with and without metabolic activation. No evidence of clastogenicity.	NICNAS, 2001	Reported in a secondary source. Guideline study (OECD 473, <i>in vitro</i> mammalian chromosomal aberration test).
	Chromosomal Aberrations in vivo			No data located.
	DNA Damage and Repair			No data located.
	Other (Mitotic Gene Conversion)			No data located.

N-alkoxy Hindered Amine Reaction Products CASRN 191680-81-6					
PROPE	RTY/ENDPOINT	DATA	REFERENCE	DATA QUALITY	
Reproductive Eff	fects	HIGH: Estimated potential for reproduct	tive effects based on analogy to of	her hindered amines similar in	
		structure.			
	Reproduction/ Developmental Toxicity Screen			No data located.	
	Combined Repeated Dose with Reproduction/ Developmental Toxicity Screen			No data located.	
	Reproduction and Fertility Effects	Toxicity to male reproductive system (Estimated by analogy)	Professional judgment, TSCA New Chemicals Program – Chemical Categories for hindered amines	Estimated based on analogy to hindered amines similar in structure.	
Developmental E	ffects	HIGH: Estimated potential for developmental effects based on analogy to other hindered amines similar in structure.			
	Reproduction/ Developmental Toxicity Screen	Delayed skeletal maturation LOAEL = 1,200 mg/kg/day (Estimated by analogy)	Professional judgment	Estimated based on analogy to hindered amines similar in structure.	
	Combined Repeated Dose with Reproduction/ Developmental Toxicity Screen			No data located.	
	Prenatal Development			No data located.	
	Postnatal Development			No data located.	
Neurotoxicity		LOW: Estimated not to have potential for			
	Neurotoxicity Screening Battery (Adult)	No potential for neurotoxicity (Estimated)	Expert judgment	Estimated based on expert judgment.	

	N-alkoxy Hindered Amine Reaction Produ	cts CASRN 191680-81-6				
PROPERTY/ENDPOINT	DATA	REFERENCE	DATA QUALITY			
Repeated Dose Effects		HIGH: Estimated potential for repeated dose effects based on analogy to other hindered amines similar in				
	structure. Experimental data reported th					
	adverse effects in a 28-day oral gavage st		00 mg/kg/day; however			
	uncertainty remains for exposure of longer duration.					
	Toxicity to liver, blood, and	Professional judgment, TSCA	Estimated based on analogy			
	gastrointestinal tract	New Chemicals Program –	hindered amines similar in			
	(Estimated by analogy)	Chemical Categories for	structure.			
		hindered amines				
	28-day oral gavage study in Sprague-	NICNAS, 2001	Reported in a secondary source.			
	Dawley rats. No treatment-related clinical		Guideline study (OECD 407). The			
	effects or changes in clinical chemistry,		hindered amines category suggests			
	hematology, urinalysis or organ weight.		need for a 90-day oral test.			
	NOAEL = 1,000 mg/kg/day					
	LOAEL = not established as highest dose					
	tested did not produce adverse effects					
Skin Sensitization	LOW: N-alkoxy hindered amine reaction	i products did not produce skin s	ensitization in an experimental			
974 9 44	study in guinea pigs.	1 1 1 1 1 1 1 1 1 1 1 1 1 1 1 1 1 1 1				
Skin Sensitization	No evidence of sensitization, guinea pig	NICNAS, 2001	Reported in a secondary source.			
			Guideline study (OECD 406).			
Respiratory Sensitization	No data located.					
Respiratory Sensitization			No data located.			
Eye Irritation	LOW: N-alkoxy hindered amine reaction	products, was slightly irritating	to rabbit eyes with clearing within			
	24 hours.					
Eye Irritation	Slightly irritating, rabbit.	NICNAS, 2001	Reported in a secondary source.			
	Most symptoms cleared in 24 hours or		Guideline study			
	less. Redness persisted for 48 hours.		(OECD 405, acute eye			
			irritation/corrosion).			
Dermal Irritation	VERY LOW: N-alkoxy hindered amine					
Dermal Irritation	Non-irritating, rabbit	NICNAS, 2001	Reported in a secondary source.			
			Guideline study			
			(OECD 4014, acute dermal			
			irritation/corrosion).			

		N-alkoxy Hindered Amine Reaction Produc	cts CASRN 191680-81-6	
PROPEI	RTY/ENDPOINT	DATA	REFERENCE	DATA QUALITY
Endocrine Activity	y	No data located.		
			·	No data located.
Immunotoxicity		Estimated potential for immunotoxic effe		
	Immune System Effects	Effects on thymus, spleen, lymph and	Professional judgment, TSCA	Estimated based on analogy
		nodes	New Chemicals Program –	hindered amines similar in
		(Estimated by analogy)	Chemical Categories	structure.
		ECOTOXICITY		
ECOSAR Class		Polycationic Polymers; Aliphatic Amines; T		
Acute Toxicity		HIGH: Based on estimated acute aquatic polymer SAR.	, i	and green algae using polycationic
Fish LC ₅₀		Pimephales promelas 96-hour LC ₅₀	NICNAS, 2001	Reported in a secondary source.
		>0.268 mg/L, NOEC = 0.268 mg/L (48-		Guideline study (OECD TG 203);
		hour static-renewal, mean measured)		reported values are greater than the
				water solubility; no effects at
				saturation (NES) were observed for
			CDV	this endpoint.
		Fish 96-hour $LC_{50} = 0.28 \text{ mg/L}$	ÉPI	Predictions based on SARs for
		(Estimated)		polycationic polymers with >3.5%
D I TILO		D 1 : 401	NUCNIAG 2001	amine-N.
Daphnid LC ₅₀		Daphnia 48-hour $EC_{50} > 0.312$ mg/L, NOEC = 0.312 mg/L (24- hour static-	NICNAS, 2001	Reported in a secondary source. Guideline study (OECD TG 202);
		renewal, mean measured)		reported values are greater than the
		Tellewal, illean illeasured)		water solubility; NES were
				observed for this endpoint.
		Daphnid 48-hour $LC_{50} = 0.1 \text{ mg/L}$	Professional judgment	Predictions based on SARs for
		(Estimated)	Troressional jaugment	polycationic polymers with >3.5%
		(Estimates)		amine-N.
Green Algae EC56	0	Green Algae (Pseudokirchneriella	NICNAS, 2001	Reported in a secondary source.
		subcapitata) 72-hour Eb $C_{50} > 0.083$ mg/L,		Guideline study (OECD TG 201);
		NOEC = 0.083 mg/L(static, measured at)		reported values are greater than the
		study termination)		water solubility; NES were
				observed for this endpoint.

N-alkoxy Hindered Amine Reaction Products CASRN 191680-81-6					
PROPERTY/ENDPOINT	DATA	REFERENCE	DATA QUALITY		
	Green algae 96-hour $EC_{50} = 0.04 \text{ mg/L}$ (Estimated)	Professional judgment	Predictions based on SARs for polycationic polymers with >3.5% amine-N.		
Chronic Aquatic Toxicity	HIGH: Based on estimated chronic aquatic toxicity values for fish, daphnid, and green algae using polycationic polymer SARs.				
Fish ChV	Fish ChV = 0.016 mg/L (Estimated)	Professional judgment	Predictions based on SARs for polycationic polymers with >3.5% amine-N.		
	ChV = 5.31x10 ⁻⁵ mg/L (ECOSAR Estimation, Class: Aliphatic amines)	EPI	NES: Estimate based on a representative oligomer with a MW <1,000 that includes all monomers. The log K _{ow} of 10.22 for this chemical exceeds the SAR limitation of 8.0; NES are predicted for these endpoints. The higher oligomers outside the domain of the estimation method are anticipated to display NES.		
	Fish ChV = 5.19x10 ⁻⁶ mg/L (ECOSAR Estimation, Class: Triazines)	EPI	NES: Estimate based on a representative oligomer with a MW <1,000 that includes all monomers. The log K _{ow} of 10.22 for this chemical exceeds the SAR limitation of 8.0; NES are predicted for these endpoints The higher oligomers outside the domain of the estimation method are anticipated to display NES.		

N-alkoxy Hindered Amine Reaction Products CASRN 191680-81-6					
PROPERTY/ENDPOINT	DATA	REFERENCE	DATA QUALITY		
	Fish ChV = 5.19x10 ⁻⁶ mg/L (ECOSAR Estimation, Class: Neutral organics)	EPI	NES: Estimate based on a representative oligomer with a MW <1,000 that includes all monomers. The log K _{ow} of 10.22 for this chemical exceeds the SAR limitation of 8.0; NES are predicted for these endpoints The higher oligomers outside the domain of the estimation method are anticipated to display NES.		
Daphnid ChV	ChV = 0.014 mg/L (ECOSAR Estimation, Class: Aliphatic amines)	EPI	NES: Estimate based on a representative oligomer with a MW <1,000 that includes all monomers. The log K _{ow} of 10.22 for this chemical exceeds the SAR limitation of 8.0; NES are predicted for these endpoints The higher oligomers outside the domain of the estimation method are anticipated to display NES.		
	ChV = 4.67x10 ⁻⁵ mg/L (ECOSAR Estimation, Class: Triazines)	EPI	NES: Estimate based on a representative oligomer with a MW <1,000 that includes all monomers. The log $K_{\rm ow}$ of 10.22 for this chemical exceeds the SAR limitation of 8.0; NES are predicted for these endpoints The higher oligomers outside the domain of the estimation method are anticipated to display NES.		
	ChV = 0.007 mg/L (Estimated)	Professional judgment	Predictions based on SARs for polycationic polymers with >3.5% amine-N.		

N-alkoxy Hindered Amine Reaction Products CASRN 191680-81-6					
PROPERTY/ENDPOINT	DATA	REFERENCE	DATA QUALITY		
Saltwater Invertebrate ChV	ChV = 0.014 mg/L (ECOSAR Estimation, Class: Aliphatic amines)	EPI	NES: Estimate based on a representative oligomer with a MW <1,000 that includes all monomers. The log $K_{\rm ow}$ of 10.22 for this chemical exceeds the SAR limitation of 8.0; NES are predicted for these endpoints The higher oligomers outside the domain of the estimation method are anticipated to display NES.		
Green Algae ChV	ChV = 0.000234 mg/L (ECOSAR Estimation, Class: Aliphatic amines)	EPI	NES: Estimate based on a representative oligomer with a MW <1,000 that includes all monomers. The log K_{ow} of 10.22 for this chemical exceeds the SAR limitation of 7.0; NES are predicted for these endpoints The higher oligomers outside the domain of the estimation method are anticipated to display NES.		
	ChV = 0.002 mg/L (ECOSAR Estimation, Class: Triazines)	EPI	NES: Estimate based on a representative oligomer with a MW <1,000 that includes all monomers. The log K _{ow} of 10.22 for this chemical exceeds the SAR limitation of 7.0; NES are predicted for these endpoints. The higher oligomers outside the domain of the estimation method are anticipated to display NES.		
	ChV = 0.02 mg/L (Estimated)	Professional judgment	Predictions based on SARs for polycationic polymers with >3.5% amine-N.		

		N-alkoxy Hindered Amine Reaction Prod	ucts CASRN 191680-81-6	
PROPI	ERTY/ENDPOINT	DATA	REFERENCE	DATA QUALITY
		ENVIRONMENTAL	FATE	
Transport		Based on the Level III fugacity models in reaction products is expected to partitio immobile in soil based on its estimated is soil to groundwater is not expected to be lives indicate that it will be non-volatile expected based on its vapor pressure. In particulate phase, based on its estimated deposition.	n primarily to soil and sediment. T X _{oc} . Leaching of N-alkoxy hindered an important transport mechanis from surface water. Volatilization the atmosphere, this compound is	his compound is expected to be amine reaction products through m. Estimated volatilization half-from dry surface is also not expected to exist solely in the
	Henry's Law Constant (atm- m³/mole)	<10 ⁻⁸ (Estimated)	EPI; Professional judgment	Estimate based on a representative oligomer with a MW <1,000 that includes all monomers. Cutoff value for non volatile compounds.
	Sediment/Soil Adsorption/ Desorption Coefficient – K _{oc}	>30,000 (Estimated)	EPI; EPA, 2011	Estimate based on a representative oligomer with a MW <1,000 that includes all monomers. Cutoff value for non mobile compounds according to SF assessment guidance.
	Level III Fugacity Model	Air = <1% (Estimated) Water = <1% Soil = 53% Sediment = 47%	EPI	Estimate based on a representative oligomer with a MW <1,000 that includes all monomers.
Persistence		HIGH: The persistence for N-alkoxy hir biodegradation study (4% removal after amine reaction products substance has a microorganisms. This polymer is not expensive environmental conditions, such as hydroenvironmental conditions. This polymer and therefore it is not expected to be sus estimated to be 19 minutes, although it is	28 days). Approximately 90% of the MW >1,300 and is not anticipated pected to be removed by other degrallysis, since it lacks the functional address not contain chromophores the ceptible to direct photolysis by sur	the commercial N-alkoxy hindered I to be assimilated by radative processes under groups that hydrolyze under hat absorb at wavelengths >290 nm, alight. The atmospheric half-life is

	N-alkoxy Hindered Amine Reaction Products CASRN 191680-81-6					
PROPE	ERTY/ENDPOINT	DATA	REFERENCE	DATA QUALITY		
Water	Biodegradation	Ready Test: Modified Sturm Test (OECD TG 301B); 4.37% biodegradation detected after 28 days in sewage sludge (Measured)	Toxicon, 1997	Adequate, guideline study.		
	Volatilization Half-life for Model River	>1 year (Estimated)	EPI			
	Volatilization Half-life for Model Lake	>1 year (Estimated)	EPI			
Soil	Aerobic Biodegradation			No data located.		
	Anaerobic Biodegradation	Not probable (Anaerobic-methanogenic biodegradation probability model)	EPI	Estimate based on a representative oligomer with a MW <1,000 that includes all monomers.		
	Soil Biodegradation with Product Identification			No data located.		
	Sediment/Water Biodegradation		7	No data located.		
Air	Atmospheric Half-life	19 minutes (Estimated)	ЕРІ	Estimate based on a representative oligomer with a MW <1,000 that includes all monomers.		
Reactivity	Photolysis	Not a significant fate process (Estimated)	Boethling and Mackay, 2000; Professional judgment	The substance does not contain functional groups that would be expected to absorb light at environmentally significant wavelengths.		
	Hydrolysis	Not a significant fate process (Estimated)	Boethling and Mackay, 2000; Professional judgment	The substance does not contain functional groups that would be expected to hydrolyze readily under environmental conditions.		

N-alkoxy Hindered Amine Reaction Products CASRN 191680-81-6						
PROPERTY/ENDPOINT	DATA	REFERENCE	DATA QUALITY			
Environmental Half-Life	>180 days (Estimated)	EPI; PBT Profiler	Half-life estimated for the predominant compartment, as determined by EPI and the PBT Profiler methodology, for a representative oligomer with a MW <1000.			
Bioaccumulation	HIGH: A representative oligomer (with MW 770) that includes all combinations of monomers has an estimated BAF of 2,300; this BAF value, which accounts for metabolism, suggests that this substance has potential to bioaccumulate in higher trophic levels.					
Fish BCF	27 (Estimated)	EPÍ	Estimate based on a representative oligomer with a MW <1,000 that includes all monomers.			
BAF	2,300 (Estimated)	ЕРІ	Estimate based on a representative oligomer with a MW <1,000 that includes all monomers.			
Metabolism in Fish			No data located.			
	ENVIRONMENTAL MONITORING AN	ND BIOMONITORING				
Environmental Monitoring	No data located.					
Ecological Biomonitoring	No data located.					
Human Biomonitoring	This chemical was not included in the NHANES biomonitoring report (CDC, 2011).					

Boethling, R.; McKay, D. *Handbook of Property Estimation Methods for Chemicals, Environmental Health Sciences*. Boca Raton: Lewis Publishers. **2000**.

Ciba Additives. Characterisation of CGL-116; Ciba Additives Analytical Research Department, Tarrytown NY USA. 1997a.

Ciba Additives. Thermal Analysis Report of CGL-116; Ciba Additives Analytical Research Department, Tarrytown NY USA. 1997b.

CDC (Centers for Disease Control and Prevention). Fourth national report on human exposure to environmental chemicals, updated tables. Department of Health and Human Services. **2011.** http://www.cdc.gov/exposurereport/pdf/Updated_Tables.pdf (accessed on May 10, 2011).

[HPV Assessment Guidance] EPA (Environmental Protection Agency). *Determining the Adequacy of Existing Data*. U.S. Environmental Protection Agency: Washington D.C. 1999. http://www.epa.gov/hpv/pubs/general/datadeqfn.pdf

[SF Assessment Guidance]EPA (Environmental Protection Agency). Sustainable Futures Summary Assessment. *Interpretive Assistance Document for Assessment of Polymers*. U.S. Environmental Protection Agency: Washington D.C. **2010a.** http://www.epa.gov/oppt/sf/pubs/iad_polymers_042010.pdf as of September 2, 2011.

[SF Assessment Guidance] EPA (Environmental Protection Agency). Sustainable Futures Summary Assessment. *Assessment of Discrete Organic Chemicals*. U.S. Environmental Protection Agency: Washington D.C. **2011**. http://www.epa.gov/oppt/sf/pubs/iad_discretes_092011.pdf

EPA (Environmental Protection Agency). TSCA New Chemicals Program (NCP) Chemical Categories. U.S. Environmental Protection Agency: Washington D.C. **2010b**. http://www.epa.gov/oppt/newchems/pubs/npcchemicalcategories.pdf (accessed on Sept. 8, 2011).

EPI (*EPIWIN/EPISUITE*) Estimations Programs Interface for Windows, Version 4.0. U.S. Environmental Protection Agency: Washington D.C. http://www.epa.gov/opptintr/exposure/.

ESIS (European chemical Substances Information System) Classification, labeling and packaging of dangerous substances annex VI to Regulation (EC) No 1272/2008 [Online] http://ecb.jrc.ec.europa.eu/esis/index.php?PGM=cla (accessed on May 10, **2011**).

NICNAS. NA/999. National Industrial Chemicals Notification and Assessment Scheme. *1,3-Propanediamine*, *N,N''-1,2-ethanediylbis*, reaction products with cyclohexane and peroxidized *N-butyl-2,2,6,6-tetramethyl-4-piperidinamine-2,4,6-trichloro-1,3,5-triazine* reaction products (Flamestab NOR 116FF/TKA 45009). File No. NA/869. **2001.**

PBT Profiler *Persistent (P)*, *Bioaccumulative (B)*, and *Toxic (T) Chemical (PBT)Profiler*, U.S. Environmental Protection Agency: Washington D.C. www.pbtprofiler.net.

Toxicon. TKA 45009: "Ready" Biodegradability: Carbon Dioxide Evolution Test (Modified Sturm Test); Toxicon Project J9703009e; Toxicon Environmental Sciences, 106 Coastal Way, Jupiter, Florida US. 1997.

Phosphonate Oligomer

Screening Level Hazard Summary

This table only contains information regarding the inherent hazards of flame retardant chemicals. Evaluation of risk considers both the hazard and exposure associated with substance including combustion and degradation byproducts. The caveats listed in the legend and footnote sections must be taken into account when interpreting the hazard information in the table below.

VL = Very Low hazard L = Low hazard M = Moderate hazard H = High hazard VH = Very High hazard — Endpoints in colored text (<math>VL, L, M, H, and VH) were assigned based on empirical data. Endpoints in black italics (VL, L, M, H, and VH) were assigned using values from estimation software and professional judgment.

⁴ Phosphonate Oligomer, with a MW range of 1,000 to 5,000, may contain significant amounts of an impurity, depending on the final product preparation. This impurity has hazard designations that differ from the polymeric flame retardant, as follows: MODERATE-Experimental concern for repeated dose, skin sensitization and eye irritation; and HIGH-Experimental concern for reproductive, developmental, acute aquatic toxicity.

		Human Health Effects					_	uatic xicity	Environ Fat							
Chemical	CASRN	Acute Toxicity	Carcinogenicity	Genotoxicity	Reproductive	Developmental	Neurological	Repeated Dose	Skin Sensitization	Respiratory Sensitization	Eye Irritation	Dermal Irritation	Acute	Chronic	Persistence	Bioaccumulation
Phosphonate Oligomer	68664-06-2	L	M	$oldsymbol{L}^{\S}$	$L^{\mathbb{Y}}$	$L^{\scriptscriptstyle{orall}}$	M^{\ddagger}	$L^{\S ilde{ i}}}}}}}}}}}}}}}}}}}}}}}}}}}}}}}}}}}}$	$L^{\S \maltese}$		$M^{\ddagger Y}$	M^{\ddagger}	$\mathbf{L}^{\mathbf{F}}$	H^{\ddagger}	VH	H^{\ddagger}

[§] Based on analogy to experimental data for a structurally similar compound.

[‡] The highest hazard designation of any of the oligomers with MW <1,000.

Phosphonate Oligomer

Representative Structure

SMILES: The polymer component with MW >1,000 components are not amenable to SMILES notation.

Phosphonate Oligomer: c1(O)ccc(C(C)(C)c2ccc(OP(C)(=O)Oc3ccccc3)cc2)cc1 (n=0; MW = 382);

c1(O)ccc(C(C)(C)c2ccc(OP(C)(=O)Oc3ccc(C(C)(C)c4ccc(O)cc4)cc3)cc2)cc1 (representative structure for n = 1; MW = 516);

c1(O)ccc(C(C)(C)c2ccc(OP(C)(=O)Oc3ccc(C(C)(C)c4ccc(OP(C)(=O)Oc5ccc(C(C)(C)c6ccc(O)cc6)cc5)cc4)cc3)cc2)cc1 (representative structure for n = 2, MW = 805); impurity: confidential SMILES.

Synonyms: FRX Oligomers (phosphonate oligomers), Phosphonic acid, P-methyl-, diphenyl ester, polymer with 4,4'-(1-methylethylidene)bis[phenol] (not a copolymer)

Chemical Considerations: This alternative is a polymer consisting of a large portion of higher (>1,000) MW oligomers and a smaller portion of lower (<1,000) MW oligomers. The higher MW oligomers, with a MW >1,000, are assessed together using the Sustainable Futures (SF) polymer assessment criteria in this report (EPA, 2010b). The n=1 and n=2 oligomers are those with a MW <1,000 and are assessed with EPI v4.1 due to an absence of experimental physical/chemical, environmental fate and aquatic toxicity values. Multiple n=1 and n=2 oligomer structures are possible from various starting material combinations. A representative structure was selected for determining the estimated n=1 and n=2 values, as identified in the SMILES section above. The human health designations for the lower MW oligomers are a result of identified structural alerts and experimental data from analogous compounds. Additionally, a confidential impurity may be present in polymer. The overall hazard designation for each endpoint represents the most conservative value of the higher MW oligomers and lower MW oligomers. A summary of the hazards of the confidential impurity is provided in hazard summary table as a footnote (♦).

Polymeric: Yes

Oligomers: The polymers are produced from the trans-esterification of methyldiphenylphosphonate and bisphenol A. The MW of Phosphonate Oligomer ranges between 1,000 and 5,000. Oligomers with MW <1,000 are expected to be present in 25% of the Phosphonate Oligomer formulation.

Metabolites, Degradates and Transformation Products: None

Analog: BAPP (181028-79-5)

Endpoint(s) using analog values: Genotoxicity; Skin Sensitization; Repeated

Dose

Analog Structure:

BAPP (181028-79-5)

Structural Alerts: Phenols, neurotoxicity (U.S. EPA, 2010a).

Risk Phrases: Not classified by Annex VI Regulation (EC) No 1272/2008 (ESIS, 2011).

Hazard and Risk Assessments: None identified.

U.S. EPA TSCA Regulatory Status: This chemical is listed on the non-confidential Toxic Substances Control Act (TSCA) Inventory.

	Phosphonate Oligomer CASRN 68664-06-2							
PROPERTY/ENDPOINT	DATA	REFERENCE	DATA QUALITY					
PHYSICAL/CHEMICAL PROPERTIES								
Melting Point (°C)	90 softening point (Measured)	FRX MSDS, 2009	The value corresponds to a softening point for the polymer.					
Boiling Point (°C)	>300 (Estimated for n≥3 oligomers)	Professional judgment	Cutoff value used for large, high MW solid.					
	>300 (Estimated for n=1; n=2 oligomers)	EPI; EPA, 1999	Cutoff value for high boiling point compounds according to HPV assessment guidance.					
Vapor Pressure (mm Hg)	<10 ⁻⁸ (Estimated for n ≥3 oligomers)	Professional judgment; EPA, 2010b	Cutoff value for large, high MW polymers according to SF polymer assessment guidance.					
	<10 ⁻⁸ (Estimated for n=1; n=2 oligomers)	EPI; EPA, 2011	Cutoff value for nonvolatile compounds according to SF assessment guidance.					
Water Solubility (mg/L)	<10 ⁻³ (Estimated for n ≥3 oligomers)	Professional judgment; EPA, 2010b	Cutoff value for large, high MW non-ionic polymers according to SF polymer assessment guidance.					
	0.0015 (Estimated for n=1)	EPI						
	<10 ⁻³ (Estimated for n=2)	EPI; EPA, 1999	Cutoff value for non soluble compounds according to HPV assessment guidance.					
Log K _{ow}	Estimated for n ≥3 oligomers	Professional judgment	This polymer is not amenable to available estimation methods.					
	7.2 (Estimated for n=1)	EPI						
	>10 (Estimated for n=2)	EPI; EPA, 2011	Cutoff value used according to SF assessment guidance.					
Flammability (Flash Point)	Non flammable (Estimated)	Professional judgment	No experimental data located; based on its use as a flame retardant.					

	Phosphonate Oligomer CASRN 68664-06-2							
PROPEI	RTY/ENDPOINT	DATA	REFERENCE	DATA QUALITY				
Explosivity		Not expected to form explosive mixtures with air (Estimated)	Professional judgment	No experimental data located; based on its use as a flame retardant.				
Pyrolysis				No data located.				
рН		Not applicable	Professional judgment	Does not contain functional groups that are expected to ionize under environmental conditions.				
\mathbf{pK}_{a}		Not applicable	Professional judgment	Does not contain functional groups that are expected to ionize under environmental conditions.				
		HUMAN HEALTH EFF No absorption is expected for any route						
		lower MW fraction, in solution, is pred oligomers are large, with a MW >1,000 expected to have limited bioavailability or metabolized in the body.	icted to have poor absorption for . Based on professional judgment	all routes. The higher MW , Phosphonate Oligomer is be readily absorbed, distributed				
Dermal Absorptio				No data located.				
Absorption, Distribution, Metabolism & Excretion	Oral, Dermal or Inhaled	No absorption of Phosphonate Oligomer is expected for any route; poor absorption of the low MW fraction when in solution is expected for all routes. (Estimated)	Professional judgment	Estimated based on physical/chemical properties and limited bioavailability.				
Acute Mammalian	n Toxicity	LOW: The majority of this polymer consists of high MW oligomers. Based on experimental LD ₅₀ values of >2,000 mg/kg. This compound is also expected to have limited bioavailability and therefore is of low potential for acute mammalian toxicity.						
	Oral	Rat oral LD ₅₀ > 2,000 mg/kg	FRX Polymers, Inc., 2010	Conducted according to OECD 420; test substance: FRX oligophosphonate.				
	Dermal	Limited bioavailability expected	Professional judgment; EPA,	Based on SF polymer assessment				
	Inhalation	(Estimated)	2010b	guidance.				
Carcinogenicity		MODERATE: There is uncertainty for	•	e lack of data for this substance.				
		Carcinogenic effects cannot be ruled ou	ıt.					

		Phosphonate Oligomer CASRN	V 68664-06-2	
PROPE	RTY/ENDPOINT	DATA	REFERENCE	DATA QUALITY
	OncoLogic Results			This polymer is not amenable to available estimation methods.
	Carcinogenicity (Rat and Mouse)			No data located.
	Combined Chronic Toxicity/ Carcinogenicity			No data located.
Genotoxicity		LOW: Estimated for Phosphonate Olig		(181028-79-5).
	Gene Mutation in vitro	Limited bioavailability expected for the high MW (>1,000) components. (Estimated)	Professional judgment; EPA, 2010b	Based on SF polymer assessment guidance.
		Negative, Ames assay (standard plate) in <i>Salmonella typhimurium</i> strains TA98, TA100, TA1537, TA1535, and <i>E. coli</i> WP2uvrA with and without metabolic activation. (Estimated by analogy) Negative, Ames assay (standard plate) in <i>Salmonella typhimurium</i> strains TA98, TA100, TA1537, TA1535, and <i>E. coli</i> WP2uvrA with and without	NICNAS NA/869, 2000; Professional judgment NICNAS NA/773, 2000; Professional judgment	Based on analogy to BAPP; Sufficient study details were reported in a secondary source; used OECD test guidelines (OECD 471 & 472). Data are for commercial mixture. Based on analogy to BAPP. Sufficient study details were reported in a secondary source; used OECD test guidelines
		metabolic activation (Estimated by analogy)		(OECD 471 & 472). Data are for the predominant component.
	Gene Mutation in vivo	N c C I	EDV D 1 2 2011	No data located.
	Chromosomal Aberrations in vitro	Negative for chromosome aberrations in CHL/IU cells with and without metabolic activation.	FRX Polymers, Inc, 2011c	Conducted in compliance with GLP.
		Negative, did not produce chromosomal aberrations in CHO cells with and without metabolic activation. (Estimated by analogy)	NICNAS NA/869, 2000; Professional judgment	Based on analogy to BAPP. Sufficient study details were reported in a secondary source; used OECD test guidelines (OECD 473). Data are for commercial mixture.

		Phosphonate Oligomer CASRN	V 68664-06-2			
PROPE	RTY/ENDPOINT	DATA	REFERENCE	DATA QUALITY		
		Negative, did not produce chromosomal aberrations in CHL cells with and without metabolic activation. (Estimated by analogy)	NICNAS NA/773, 2000; Professional judgment	Based on analogy to BAPP. Sufficient study details were reported in a secondary source; used EC/EEC test guidelines (EC Directives 87/18/EEC and 88/320/EEC). Data are for the predominant component.		
	Chromosomal Aberrations in vivo	Negative; did not increase micronucleated polychromatic erythrocytes in bone marrow cells of mice. (Estimated by analogy)	NICNAS NA/869, 2000; Professional judgment	Based on analogy to BAPP. Sufficient study details were reported in a secondary source; used OECD test guidelines (OECD 474). Data are for commercial mixture.		
	DNA Damage and Repair			No data located.		
	Other		,			
Reproductive Effe	ects	LOW: The high MW components of Phosphonate Oligomer are expected to have limited bioavailability and therefore have low potential for reproductive effects based on professional judgment and the SF polymer assessment guidance. No structural alerts or mechanistic pathways associated with reproductive effects were identified for the lower MW oligomeric material (n=1 and n=2).				
	Reproduction/ Developmental Toxicity	Limited bioavailability expected. (Estimated for n ≥3 oligomers)	Professional judgment; EPA, 2010b	Based on SF polymer assessment guidance.		
	Screen	For n=1 and n=2 oligomers	Professional judgment	No structural alerts or mechanistic pathways associated with reproductive effects were identified for the lower MW oligomeric material.		
	Combined Repeated Dose with Reproduction/	Limited bioavailability expected. (Estimated for n≥3 oligomers)	Professional judgment; EPA, 2010b	Based on SF polymer assessment guidance.		
	Developmental Toxicity Screen	For n=1 and n=2 oligomers	Professional judgment	No structural alerts or mechanistic pathways associated with reproductive effects were identified for the lower MW oligomeric material.		

	Phosphonate Oligomer CASRN 68664-06-2					
PROPERT	Y/ENDPOINT	DATA	REFERENCE	DATA QUALITY		
	Reproduction and Pertility Effects	Limited bioavailability expected. (Estimated for n ≥3 oligomers) For n=1 and n=2 oligomers	Professional judgment; EPA, 2010b Professional judgment	Based on SF polymer assessment guidance. No structural alerts or mechanistic pathways associated		
				with reproductive effects were identified for the lower MW oligomeric material.		
Developmental Effec		LOW: The high MW polymeric materi potential for developmental effects base guidance. No structural alerts or mechaidentified for the lower MW oligomeric	ed on professional judgment and tanistic pathways associated with canaterial (n=1 and n=2).	the SF polymer assessment developmental effects were		
	Reproduction/	Limited bioavailability expected.	Professional judgment; EPA, 2010b	Based on SF polymer assessment		
	Developmental Toxicity creen	(Estimated for n≥3 oligomers) (Estimated for n=1 and n=2 oligomers)	Professional judgment	guidance. No structural alerts or mechanistic pathways associated with reproductive effects were identified for the lower MW oligomeric material.		
	Combined Repeated Dose with Reproduction/	Limited bioavailability expected. (Estimated for n≥3 oligomers)	Professional judgment; EPA, 2010b	Based on SF polymer assessment guidance.		
D	Developmental Toxicity creen	(Estimated for n=1 and n=2 oligomers)	Professional judgment	No structural alerts or mechanistic pathways associated with reproductive effects were identified for the lower MW oligomeric material.		
Neurotoxicity		MODERATE: A moderate hazard is es		gomer. There is potential for		
	Jeurotoxicity Screening Sattery (Adult)	neurotoxicity based on the presence of Limited bioavailability expected. (Estimated for n≥3 oligomers)	Professional judgment; EPA, 2010b	Based on SF polymer assessment guidance.		
Repeated Dose Effects		LOW: A low hazard is estimated for the lower MW oligomers of Phosphonate Oligomer based on analogy to BAPP (181028-79-5), which has a low concern for this endpoint. The hazard designation for n ≥ 3 is also of low hazard potential based on limited bioavailability.				

Phosphonate Oligomer CASRN 68664-06-2							
PROPERTY/ENDPOINT	DATA	REFERENCE	DATA QUALITY				
	Limited bioavailability expected. (Estimated for n≥3 oligomers)	Professional judgment; EPA, 2010b	Based on SF polymer assessment guidance.				
	In a 28-day oral (gavage) study in	NICNAS NA/869, 2000;	Based on analogy to BAPP.				
	Sprague-Dawley rats, there were no	Professional judgment	Sufficient study details were				
	treatment-related changes in any of the		reported; used OECD test				
	parameters measured.	,	guidelines (OECD 407). Data are				
	NOEL ≥1,000 mg/kg-day (highest dose		for commercial mixture.				
	tested) (Estimated by analogy)						
	In a 28-day oral (gavage) study in	NICNAS NA/773, 2000;	Based on analogy to BAPP.				
	Sprague-Dawley rats, there were no	Professional judgment	Sufficient study details were				
	treatment-related changes in any of the		reported; used EEC test				
	parameters measured NOEL ≥1,000		guidelines (EEC Directive				
	mg/kg-day (highest dose tested).		92/69/EEC, Method B7). Data				
	(Estimated by analogy)		are for the predominant				
GI G M	LOW D		component.				
Skin Sensitization	LOW: Based on expert judgment, Phosphonate Oligomer is not estimated to have potential for skin						
	sensitization. No experimental data was located for this compound. For the lower MW oligomers, the hazard designation is low based on analogy to BAPP (181028-79-5).						
Skin Sensitization	Not expected to be a skin sensitizer		Estimated based on expert				
Skiii Sensiuzauon	(Estimated for n≥3 oligomers)	Expert judgment	judgment.				
	Non-sensitizing, guinea pig	NICNAS NA/869, 2000;	Based on analogy to BAPP.				
	(Estimated by analogy)	Professional judgment	Conducted according to				
	(Estimated by analogy)	1 Totessional judgment	EEC/OECD guidelines (OECD				
			406). Data are for commercial				
			mixture.				
	Non-sensitizing, guinea pig	NICNAS NA/773, 2000;	Based on analogy to BAPP.				
	(Estimated by analogy)	Professional judgment	Conducted according to				
		, ,	EEC/OECD guidelines (OECD				
			406). Data are for the				
			predominant component.				
Respiratory Sensitization	No data located.						
Respiratory Sensitization			No data located.				
Eye Irritation	MODERATE: There is uncertain poten	ntial for irritation for Phosphona	te Oligomer based on the phenol				
	moieties. No experimental data located	for the polymer.					

Phosphonate Oligomer CASRN 68664-06-2						
PROPERT	TY/ENDPOINT	DATA	REFERENCE	DATA QUALITY		
F	Eye Irritation	Uncertain potential for irritation based on the phenol moieties. (Estimated)	Professional judgment	Estimated based on phenol moieties.		
Dermal Irritation		MODERATE: The potential for irritat structural alert.	ion for Phosphonate Oligomer is l	based on the phenol moieties		
I	Dermal Irritation	Uncertain potential for irritation based on the phenol moieties. (Estimated)	Professional judgment	Estimated based on phenol moieties.		
Endocrine Activity		Based on expert judgment; Phosphona poor bioavailability and inability to be		ve endocrine activity due to its		
		Limited bioavailability expected. (Estimated)	Professional judgment; EPA, 2010b	Based on SF polymer assessment guidance.		
Immunotoxicity		Based on expert judgment; Phosphona therefore is of low concern.	te Oligomer is expected to have li	mited bioavailability and		
I	Immune System Effects	Limited bioavailability expected. (Estimated)	Professional judgment; EPA, 2010b	Based on SF polymer assessment guidance.		
		ECOTOXICITY				
ECOSAR Class		Not applicable for n≥3 oligomers. Esters,				
Acute Toxicity		LOW: Estimated data for Phosphonate Oligomer suggest no effects at saturation (NES) for the acute aquatic toxicity endpoints for the n=1 and n=2 oligomers and the non-ionic polymers with a MW >1,000 that do not contain reactive functional groups and are estimated to have no effects at saturation (NES). These polymers display NES because the amount dissolved in water is not anticipated to reach a concentration at which adverse effects may be expressed. Bioavailability is limited because this chemical cannot be absorbed through membranes due to large size.				
Fish LC ₅₀		Fish 96-hour LC ₅₀ = 0.063 mg/L (Estimated for n=1) ECOS AB class Extern	Professional judgment EPI	The large MW, limited bioavailability and low water solubility suggest there will be NES. NES: The log K _{ow} of 7.2 for this chemical exceeds the SAR limitation for log K _{ow} of 5.0;		
		ECOSAR class: Esters		NES are predicted for these endpoints.		

	Phosphonate Oligomer CASRN	N 68664-06-2	
PROPERTY/ENDPOINT	DATA	REFERENCE	DATA QUALITY
	Fish 96-hour LC ₅₀ = 0.17 mg/L (Estimated for n=1) ECOSAR class: Esters(phosphate)	EPI	NES: The log K _{ow} of 7.2 for this chemical exceeds the SAR limitation for log K _{ow} of 5.0; NES are predicted for these endpoints.
	Fish 96-hour LC ₅₀ = 0.022 mg/L (Estimated for n=1) ECOSAR class: Phenols, Poly	EPI	NES: The log K _{ow} of 7.2 for this chemical exceeds the SAR limitation for log K _{ow} of 5.5; NES are predicted for these endpoints.
	Fish 96-hour LC ₅₀ = 0.009 mg/L (Estimated for n=1) ECOSAR class: Neutral organics	EPI	NES: The log K_{ow} of 7.2 for this chemical exceeds the SAR limitation for log K_{ow} of 5.0; NES are predicted for these endpoints.
	Fish 96-hour LC ₅₀ = 0.00081 mg/L (Estimated for n=2) ECOSAR class: Esters	EPI	NES: The log K _{ow} of 10.8 for this chemical exceeds the SAR limitation for log K _{ow} of 5.0; NES are predicted for these endpoints.
	Fish 96-hour LC ₅₀ = 0.015 mg/L (Estimated for n=2) ECOSAR class: Esters(phosphate)	EPI	NES: The log K _{ow} of 10.8 for this chemical exceeds the SAR limitation for log K _{ow} of 5.0; NES are predicted for these endpoints.
	Fish 96-hour LC ₅₀ = 0.00026 mg/L (Estimated for n=2) ECOSAR class: Phenols, Poly	EPI	NES: The log K _{ow} of 10.8 for this chemical exceeds the SAR limitation for log K _{ow} of 5.5; NES are predicted for these endpoints.

Phosphonate Oligomer CASRN 68664-06-2				
PROPERTY/ENDPOINT	DATA	REFERENCE	DATA QUALITY	
	Fish 96-hour LC ₅₀ = 0.0000087 mg/L (Estimated for n=2) ECOSAR class: Neutral organics	EPI	NES: The log K _{ow} of 10.8 for this chemical exceeds the SAR limitation for log K _{ow} of 5.0; NES are predicted for these endpoints.	



	Phosphonate Oligomer CASRN	V 68664-06-2	
PROPERTY/ENDPOINT	DATA	REFERENCE	DATA QUALITY
Daphnid LC ₅₀	Daphnia magna 48-hour EC ₅₀ > 0.275 mg/L; semi static conditions. (Experimental)	FRX Polymers, Inc, 2011a	Study conducted according to guidelines for daphnia acute immobilization test; test substance purity = 96.39%. It is not clear if the reported value represent nominal or actual concentrations of dissolved species.
	NES	Professional judgment	The large MW, limited bioavailability and low water solubility suggest there will be NES.
	Daphnid 48-hour LC ₅₀ = 0.075 mg/L (Estimated for n=1) ECOSAR class: Esters	EPI	NES: The log K _{ow} of 7.2 for this chemical exceeds the SAR limitation for log K _{ow} of 5.0; NES are predicted for these endpoints.
	Daphnid 48-hour LC ₅₀ = 0.00021 mg/L (Estimated for n=1) ECOSAR class: Esters(phosphate)	EPI	NES: The log K _{ow} of 7.2 for this chemical exceeds the SAR limitation for log K _{ow} of 5.0; NES are predicted for these endpoints.
	Daphnid 48 -hour $LC_{50} = 0.022$ mg/L (Estimated for n=1) ECOSAR class: Phenols, Poly	EPI	NES: The log K _{ow} of 7.2 for this chemical exceeds the SAR limitation for log K _{ow} of 5.5; NES are predicted for these endpoints.
	Daphnid 48 -hour $LC_{50} = 0.013 \text{ mg/L}$ (Estimated for n=1) ECOSAR class: Neutral organics	EPI	NES: The log K _{ow} of 7.2 for this chemical exceeds the SAR limitation for log K _{ow} of 5.0; NES are predicted for these endpoints.

Phosphonate Oligomer CASRN 68664-06-2				
PROPERTY/ENDPOINT	DATA	REFERENCE	DATA QUALITY	
	Daphnid 48 -hour $LC_{50} = 0.00066$ mg/L (Estimated for n=2) ECOSAR class: Esters	EPI	NES: The log K _{ow} of 10.8 for this chemical exceeds the SAR limitation for log K _{ow} of 5.0; NES are predicted for these endpoints.	
	Daphnid 48-hour LC ₅₀ = 0.000015 mg/L (Estimated for n=2) ECOSAR class: Esters(phosphate)	EPI	NES: The log K _{ow} of 10.8 for this chemical exceeds the SAR limitation for log K _{ow} of 5.0; NES are predicted for these endpoints.	
	Daphnid 48-hour LC ₅₀ = 0.000061 mg/L (Estimated for n=2) ECOSAR class: Phenols, Poly	EPI	NES: The log K _{ow} of 10.8 for this chemical exceeds the SAR limitation for log K _{ow} of 5.5; NES are predicted for these endpoints.	
	Daphnid 48-hour LC ₅₀ = 0.000024 mg/L (Estimated for n=2) ECOSAR class: Neutral organics	EPI	NES: The log K _{ow} of 10.8 for this chemical exceeds the SAR limitation for log K _{ow} of 5.0; NES are predicted for these endpoints.	
Green Algae EC ₅₀	Pseudokirchneriella subcapitata 72-hour $EC_{50} > 0.124 \text{ mg/L}$	FRX Polymers, Inc, 2011b	Study conducted according to guidelines for algal growth inhibition test; test substance purity = 96.39%. It is not clear if the reported value represent nominal or actual concentrations of dissolved species.	
	NES	Professional judgment	The large MW, limited bioavailability and low water solubility suggest there will be NES.	

Phosphonate Oligomer CASRN 68664-06-2				
PROPERTY/ENDPOINT	DATA	REFERENCE	DATA QUALITY	
	Green algae 96-hour EC ₅₀ = 0.014 mg/L (Estimated for n=1) ECOSAR class: Esters	EPI	NES: The log K _{ow} of 7.2 for this chemical exceeds the SAR limitation for log K _{ow} of 6.4; NES are predicted for these endpoints.	
	Green algae 96-hour EC ₅₀ = 0.006 mg/L (Estimated for n=1) ECOSAR class: Esters(phosphate)	EPI	NES: The log K _{ow} of 7.2 for this chemical exceeds the SAR limitation for log K _{ow} of 6.4; NES are predicted for these endpoints.	
	Green algae 96-hour EC ₅₀ = 0.19 mg/L (Estimated for n=1) ECOSAR class: Phenols, Poly	EPI	NES: The log K_{ow} of 7.2 for this chemical exceeds the SAR limitation for log K_{ow} of 6.4; NES are predicted for these endpoints.	
	Green algae 96-hour EC ₅₀ = 0.012 mg/L (Estimated for n=1) ECOSAR class: Neutral organics	EPI	NES: The log K _{ow} of 7.2 for this chemical exceeds the SAR limitation for log K _{ow} of 6.4; NES are predicted for these endpoints.	
	Green algae 96-hour EC ₅₀ = 0.000069 mg/L (Estimated for n=2) ECOSAR class: Esters	EPI	NES: The log K _{ow} of 10.8 for this chemical exceeds the SAR limitation for log K _{ow} of 6.4; NES are predicted for these endpoints.	
	Green algae 96-hour EC ₅₀ = 0.00000051 mg/L (Estimated for n=2) ECOSAR class: Esters(phosphate)	EPI	NES: The log K _{ow} of 10.8 for this chemical exceeds the SAR limitation for log K _{ow} of 6.4; NES are predicted for these endpoints.	

	Phosphonate Oligomer CASRN 68664-06-2			
PROPERTY/ENDPOINT	DATA	REFERENCE	DATA QUALITY	
	Green algae 96-hour EC ₅₀ = 0.018 mg/L (Estimated for n=2) ECOSAR class: Phenols, Poly	EPI	NES: The log K _{ow} of 10.8 for this chemical exceeds the SAR limitation for log K _{ow} of 6.4; NES are predicted for these endpoints.	
	Green algae 96-hour EC ₅₀ = 0.000024 mg/L (Estimated for n=2) ECOSAR class: Neutral organics	EPI	NES: The log K _{ow} of 10.8 for this chemical exceeds the SAR limitation for log K _{ow} of 6.4; NES are predicted for these endpoints.	
Chronic Aquatic Toxicity	HIGH: Based on estimated data for the It should be noted that the estimated vestimation model and there is a high data.	values may be near the limit of the	domain of applicability for this	
Fish ChV	NES	Professional judgment	The large MW, limited bioavailability and low water solubility suggest there will be NES.	
	Fish 30-day ChV = 0.00158 mg/L (Estimated for n=1) ECOSAR class: Esters	EPI	The estimated value is close to the cutoff value of this ECOSAR class. There is a high degree of uncertainty as the estimates for this compound are at the limits of the domain for this estimation model.	
	Fish 30-day ChV = 0.005 mg/L (Estimated for n=1) ECOSAR class: Esters(phosphate)	EPI	The estimated value is close to the cutoff value of this ECOSAR class. There is a high degree of uncertainty as the estimates for this compound are at the limits of the domain for this estimation model.	

	Phosphonate Oligomer CASRN 68664-06-2			
PROPERTY/ENDPOINT	DATA	REFERENCE	DATA QUALITY	
	Fish 30-day ChV = 0.005 mg/L (Estimated for n=1) ECOSAR class: Phenols, Poly	EPI	The estimated value is close to the cutoff value of this ECOSAR class. There is a high degree of uncertainty as the estimates for this compound are at the limits of the domain for this estimation model.	
	Fish 30-day ChV = 0.0015 mg/L (Estimated for n=1) ECOSAR class: Neutral organics	EPI	The estimated value is close to the cutoff value of this ECOSAR class. There is a high degree of uncertainty as the estimates for this compound are at the limits of the domain for this estimation model.	
	Fish 30-day ChV = 0.0000096 mg/L (Estimated for n=2) ECOSAR class: Esters	EPI	NES: The log K _{ow} of 10.8 for this chemical exceeds the SAR limitation for log K _{ow} of 8.0; NES are predicted for these endpoints.	
	Fish 30-day ChV = 0.003 mg/L (Estimated for n=2) ECOSAR class: Esters(phosphate)	EPI	NES: The log K _{ow} of 10.8 for this chemical exceeds the SAR limitation for log K _{ow} of 8.0; NES are predicted for these endpoints.	
	Fish 30-day ChV = 0.000037 mg/L (Estimated for n=2) ECOSAR class: Phenols, Poly	EPI	NES: The log K _{ow} of 10.8 for this chemical exceeds the SAR limitation for log K _{ow} of 8.0; NES are predicted for these endpoints.	
	Fish 30-day ChV = 0.0000022 mg/L (Estimated for n=2) ECOSAR class: Neutral organics	EPI	NES: The log K _{ow} of 10.8 for this chemical exceeds the SAR limitation for log K _{ow} of 8.0; NES are predicted for these endpoints.	

	Phosphonate Oligomer CASRN 68664-06-2				
PROPERTY/ENDPOINT	DATA	REFERENCE	DATA QUALITY		
Daphnid ChV	NES	Professional judgment	The large MW, limited bioavailability and low water solubility suggest there will be NES.		
	Daphnid Daphnid ChV = 0.011 mg/L (Estimated for n=1) ECOSAR class: Esters	EPI	The estimated value is close to the cutoff value of this ECOSAR class. There is a high degree of uncertainty as the estimates for this compound are at the limits of the domain for this estimation model.		
	Daphnid Daphnid ChV = 0.006 mg/L (Estimated for n=1) ECOSAR class: Phenols, Poly	EPI	The estimated value is close to the cutoff value of this ECOSAR class. There is a high degree of uncertainty as the estimates for this compound are at the limits of the domain for this estimation model.		
	Daphnid Daphnid ChV = 0.003 mg/L (Estimated for n=1) ECOSAR class: Neutral organics	EPI	The estimated value is close to the cutoff value of this ECOSAR class. There is a high degree of uncertainty as the estimates for this compound are at the limits of the domain for this estimation model.		
	Daphnid Daphnid ChV = 0.000036 mg/L (Estimated for n=2) ECOSAR class: Esters	EPI	NES: The log K _{ow} of 10.8 for this chemical exceeds the SAR limitation for log K _{ow} of 8.0; NES are predicted for these endpoints.		

Phosphonate Oligomer CASRN 68664-06-2			
PROPERTY/ENDPOINT	DATA	REFERENCE	DATA QUALITY
	Daphnid Daphnid ChV = 0.000013 mg/L (Estimated for n=2) ECOSAR class: Phenols, Poly	EPI	NES: The log K _{ow} of 10.8 for this chemical exceeds the SAR limitation for log K _{ow} of 8.0; NES are predicted for these endpoints.
	Daphnid Daphnid ChV = 0.00001 mg/L (Estimated for n=2) ECOSAR class: Neutral organics	EPI	NES: The log K _{ow} of 10.8 for this chemical exceeds the SAR limitation for log K _{ow} of 8.0; NES are predicted for these endpoints.
Green Algae ChV	NES	Professional judgment	The large MW, limited bioavailability and low water solubility suggest there will be NES.
	Green algae ChV = 0.019 mg/L (Estimated for n=1) ECOSAR class: Esters	EPI	Chemical may not be soluble enough to measure this predicted effect; ChV value exceeds water solubility.
	Green algae ChV = 0.16 mg/L (Estimated for n=1) ECOSAR class: Esters(phosphate)	EPI	Chemical may not be soluble enough to measure this predicted effect; ChV value exceeds water solubility.
	Green algae ChV = 0.054 mg/L (Estimated for n=1) ECOSAR class: Phenols, Poly	EPI	Chemical may not be soluble enough to measure this predicted effect; ChV value exceeds water solubility.
	Green algae ChV = 0.034 mg/L (Estimated for n=1) ECOSAR class: Neutral organics	EPI	Chemical may not be soluble enough to measure this predicted effect; ChV value exceeds water solubility.

	Phosphonate Oligomer CASRN 68664-06-2			
PROPERTY	Y/ENDPOINT	DATA	REFERENCE	DATA QUALITY
		Green algae ChV = 0.0003 mg/L (Estimated for n=2) ECOSAR class: Esters	EPI	NES: The log K _{ow} of 10.8 for this chemical exceeds the SAR limitation for log K _{ow} of 8.0; NES are predicted for these endpoints.
		Green algae ChV = 0.0017 mg/L (Estimated for n=2) ECOSAR class: Esters(phosphate)	EPI	NES: The log K _{ow} of 10.8 for this chemical exceeds the SAR limitation for log K _{ow} of 8.0; NES are predicted for these endpoints.
		Green algae ChV = 0.009 mg/L (Estimated for n=2) ECOSAR class: Phenols, Poly	EPI	NES: The log K _{ow} of 10.8 for this chemical exceeds the SAR limitation for log K _{ow} of 8.0; NES are predicted for these endpoints.
		Green algae ChV = 0.00037 mg/L (Estimated for n=2) ECOSAR class: Neutral organics	EPI	NES: The log K _{ow} of 10.8 for this chemical exceeds the SAR limitation for log K _{ow} of 8.0; NES are predicted for these endpoints.
		ENVIRONMENTAL FA	ATE	
Transport		The estimated negligible water solubility polymer is anticipated to partition predictions and constant of $<10^{-8}$ atm-m ³ /mole indicates. The estimated $K_{\rm oc}$ of $>30,000$ indicates the also has the potential to adsorb to sedimentary.	ominantly to soil and sediment. T s that it is not expected to volatiliz hat it is not anticipated to migrat	he estimated Henry's Law the from water to the atmosphere.
	Henry's Law Constant (atm-m³/mole)	<10 ⁻⁸ (Estimated for n ≥3 oligomers)	Professional judgment; EPA, 2010b	Cutoff value used for large, high MW polymers. High MW polymers are expected to have low vapor pressure and are not expected to undergo volatilization according to SF polymer assessment guidance.

	Phosphonate Oligomer CASRN 68664-06-2			
PROPERT	Y/ENDPOINT	DATA	REFERENCE	DATA QUALITY
		<10 ⁻⁸ (Estimated for the n=1 and n=2)	EPI; Professional judgment	Cutoff value for non volatile compounds.
	$\label{eq:sediment/Soil} Sediment/Soil \\ Adsorption/Desorption \\ Coefficient - K_{oc}$	>30,000 (Estimated for n≥3 oligomers)	Professional judgment; EPA, 2010b	Cutoff value used for large, high MW polymers. High MW polymers are expected to adsorb strongly to soil and sediment according to SF polymer assessment guidance.
		>30,000 (Estimated for the n=1 and n=2)	EPI; EPA, 2011	Cutoff value for non mobile compounds according to SF assessment guidance.
	Level III Fugacity Model	$Air \le 1\%$ $Water < 1\%$ $Soil = 53\%$ $Sediment = 46\%$ (Estimated for n = 1 and n = 2)	EPI	No data located for the high MW component of the polymers.
		VERY HIGH: The high MW component water solubility and poor bioavailability hydrolysis are expected to be important contain functional groups that would be wavelengths. Evaluation of these degrades	to microorganisms indicating the removal processes in the environ expected to absorb light at environ	at neither biodegradation nor ment. The polymer does not onmentally significant
Water	Aerobic Biodegradation	Recalcitrant (Estimated for n ≥3 oligomers)	Professional judgment; EPA, 2010b	High MW polymers are expected to be non-biodegradable according to SF polymer assessment guidance.
		Weeks (Primary Survey Model) Recalcitrant (Ultimate Survey Model) for n=1	EPI	
		Weeks-months (Primary Survey Model Recalcitrant (Ultimate Survey Model) for n=2	EPI	

	Phosphonate Oligomer CASRN 68664-06-2				
PROP	PERTY/ENDPOINT	DATA	REFERENCE	DATA QUALITY	
	Volatilization Half-life for Model River	>1 year (Estimated)	Professional judgment	This polymer is anticipated to be non volatile.	
	Volatilization Half-life for Model Lake	>1 year (Estimated)	Professional judgment	This polymer is anticipated to be non volatile.	
Soil	Aerobic Biodegradation	Recalcitrant (Estimated for $n \ge 3$ oligomers)	Professional judgment; EPA, 2010b	High MW polymers are expected to be non-biodegradable according to SF polymer assessment guidance due to their limited bioavailability.	
Anaerobic Biodegradation		Recalcitrant (Estimated for $n \ge 3$ oligomers)	Professional judgment; EPA, 2010b	High MW polymers are expected to be resistant to removal under anoxic conditions due to their limited bioavailability.	
	Soil Biodegradation w/ Product Identification			No data located.	
	Sediment/Water Biodegradation			No data located.	
Air	Atmospheric Half-life			No data located.	
Reactivity	Photolysis	Not a significant fate process (Estimated)	Boethling and Mackay, 2000; Professional judgment	The substance does not contain functional groups that would be expected to absorb light at environmentally significant wavelengths.	
	Hydrolysis	>1 year (Estimated)	Professional judgment	Given the limited solubility estimated for this material, hydrolysis is not anticipated to occur to an appreciable extent.	

Phosphonate Oligomer CASRN 68664-06-2					
PROPERTY/ENDPOINT	DATA	REFERENCE	DATA QUALITY		
Environmental Half-life	>180 days (Estimated)	Professional judgment	The majority of this substance has a MW >1,000 and is not anticipated to be assimilated by microorganisms. Therefore, biodegradation is not expected to be an important removal process. It is also not expected to be removed by other degradative processes under environmental conditions because of limited water solubility and limited partitioning to air.		
Bioaccumulation	HIGH: Although measured BCF values conservative approach. The BAF estima anticipated. The high MW oligomers do oligomers are expected to have poor bio	nte is consistent with the potential o not contribute to the bioaccumul	for bioaccumulation that is ation designation. The high MW		

	Phosphonate Oligomer CASRN	V 68664-06-2	
PROPERTY/ENDPOINT	DATA	REFERENCE	DATA QUALITY
Fish BCF	Eight components of this polymer with MW <1,000 were tested according to "Bioconcentration test of chemical substances in fish and shellfish" in Cyprinus carpio. Test concentrations of 0.01 and 0.001 mg/L. Results: Mass	FRX Polymers, 2012	Reported as Japanese notification, guideline study.
	<100 (Estimated for n≥3 oligomers)	Professional judgment	The substance has a MW >1,000 and is not anticipated to be taken up by aquatic organisms; therefore, bioconcentration is not expected.
	, , ,	EPI	
	· · · · · · · · · · · · · · · · · · ·	EPI	
BAF	For n ≥3 oligomers		No data located.
	, , ,	EPI	
	64,000 (Estimated for n=2)	EPI	

Phosphonate Oligomer CASRN 68664-06-2								
PROPERT	Y/ENDPOINT	DATA	REFERENCE	DATA QUALITY				
	Metabolism in Fish			No data located.				
ENVIRONMENTAL MONITORING AND BIOMONITORING								
Environmental Monitoring No data located.								
Ecological Biomonitoring No data located.								
Human Biomonitoring This chemical was not included in the NHANES biomonitoring report (CDC, 2011).								



Boethling, R., Mackay, D. *Handbook of Property Estimation Methods for Chemicals, Environmental Health Sciences*. Boca Raton: Lewis Publishers. **2000**.

Centers for Disease Control and Prevention (CDC). Fourth National Report on Human Exposure to Environmental Chemicals, Updated Tables. Department of Health and Human Services 2011. Available at: http://www.cdc.gov/exposurereport/ as of May 10, 2011

[HPV Assessment Guidance] EPA (Environmental Protection Agency). High Production Volume (HPV) Challenge. Determining the Adequacy of Existing Data. U.S. Environmental Protection Agency: Washington D.C. 1999. http://www.epa.gov/hpv/pubs/general/datadfin.htm

[SF Assessment Guidance] EPA (Environmental Protection Agency). Sustainable Futures Summary Assessment. *Assessment of Discrete Organic Chemicals*. U.S. Environmental Protection Agency: Washington D.C. **2011**. http://www.epa.gov/oppt/sf/pubs/iad_discretes_092011.pdf

EPI (EPIWIN/EPISUITE) Estimations Programs Interface for Windows, Version 4.1. U.S. Environmental Protection Agency: Washington D.C. http://www.epa.gov/opptintr/exposure/

EPA Sustainable Futures. Using Non Cancer Screening within the SF Initiative. Environmental Protection Agency: Washington D.C. **2010a**. http://www.epa.gov/opptintr/sf/pubs/noncan-screen.htm#systemic as of February 19, 2012.

[SF Polymer Assessment Guidance] Environmental Protection Agency (EPA). Sustainable Futures Summary Assessment. *Interpretive Assistance Document for Assessment of Polymers*. U.S. Environmental Protection Agency: Washington D.C. **2010b**. http://www.epa.gov/oppt/sf/pubs/iad_polymers_042010.pdf as of September 2, 2011.

European chemical Substances Information System (ESIS) Classification, Labeling and Packaging of Dangerous Substances Annex VI to Regulation (EC) No 1272/2008 [Online] available at: http://esis.jrc.ec.europa.eu/home.php as of May 10, **2011**.

FRX Polymers. FRX 100 Homopolymer Material Safety Data Sheet (MSDS). Revised October 2, 2009.

FRX Polymers, Inc. FRX oligophosphonate: Acute oral toxicity in the rat – fixed dose method. FRX Polymers, Inc. Chelmsford, MA. Project number 41003294. **2010**. (Submitted unpublished study).

FRX Polymers, Inc. Final report. Acute immobilization test of FRX OL 1001 with Daphnia magna. Study No. A100584. **2011a**. (Submitted unpublished study).

FRX Polymers, Inc. Final report. Growth inhibition test of FRX OL 1001 with green algae. Study No. A100583. **2011b**. (Submitted unpublished study).

FRX Polymers, Inc. Chromosomal aberration study of FRX OL 1001 in cultured mammalian cells. FRX Polymers, Inc. Chelmsford, MA. B1001175. **2011c**. (Submitted unpublished study).

FRX Polymers, Inc. Final report. Bioconcentration Study of FRX OL 1001 with Carp. Study No. A100581. 2012. (Submitted unpublished study).

NICNAS NA/773. National Industrial Chemicals Notification and Assessment Scheme. *Phosphoric acid*, (1-methylethylidene) di-4,1-phenylene tetraphenyl ester (Fyrolflex BDP). File No. NA/773. **2000**.

NICNAS NA/869. National Industrial Chemicals Notification and Assessment Scheme. *Phosphoric Trichloride, Reaction Products with Bisphenol A and Phenol*). File No. NA/869. **2000**.

Oncologic. U.S. EPA and LogiChem, Inc. 2005, Version 7.0. 2008.

Polyphosphonate

Screening Level Hazard Summary

This table only contains information regarding the inherent hazards of flame retardant chemicals. Evaluation of risk considers both the hazard and exposure associated with substance including combustion and degradation byproducts. The caveats listed in the legend and footnote sections must be taken into account when interpreting the hazard information in the table below.

VL = Very Low hazard L = Low hazard M = Moderate hazard H = High hazard VH = Very High hazard — Endpoints in colored text (VL, L, M, H, and VH) were assigned based on empirical data. Endpoints in black italics (VL, L, M, H, and VH) were assigned using values from estimation software and professional judgment.

d This hazard designation is driven by potential for lung overloading as a result of dust forming operations.

		Human Health Effects				Aquatic Toxicity		Environmental Fate								
Chemical	CASRN	Acute Toxicity	Carcinogenicity	Genotoxicity	Reproductive	Developmental	Neurological	Repeated Dose	Skin Sensitization	Respiratory Sensitization	Eye Irritation	Dermal Irritation	Acute	Chronic	Persistence	Bioaccumulation
Polyphosphonate	68664-06-2	L	L	L	L	L	L	M^d	L		L	\boldsymbol{L}	\boldsymbol{L}	\boldsymbol{L}	VH	\boldsymbol{L}

Polyphosphonate

CASRN: 68664-06-2

MW: 10,000 to 50,000;

<1% MW <1,000

MF: $C_{15}H_{16}O_2(C_{16}H_{17}O_3P)_n$

Physical Forms: Solid

Use: Flame retardant

Representative Structure

SMILES: The polymer components with MW >1,000 are not amenable to SMILES notation.

Synonyms: FRX 100 (polyphosphonate) (Polymeric additive); FRX100; Phosphonic acid, P-methyl-, diphenyl ester, polymer with 4,4'-(1-methylethylidene)bis[phenol]

Chemical Considerations: This alternative is a high MW polymer with <1% low (<1,000) MW oligomers. The high MW oligomers, with a MW >1,000, are assessed together using the Sustainable Futures (SF) polymer assessment criteria in this report (U.S. EPA, 2010).

Polymeric: Yes

Oligomers: The polymer is produced from the condensation of methyldiphenylphosphonate and bisphenol A equivalents. The MW of polyphosphonate ranges between 10,000 and 50,000. Oligomers with MW <1,000 are expected to be present at <1% in the polyphosphonate mixture.

Metabolites, Degradates and Transformation Products: None

Analog: No analog

Analog Structure: Not applicable

Endpoint(s) using analog values: Not applicable

Structural Alerts: No data located.

Risk Phrases: Not classified by Annex VI Regulation (EC) No 1272/2008 (ESIS, 2011).

Hazard and Risk Assessments: None identified.

U.S. EPA TSCA Regulatory Status: This chemical is listed on the non-confidential Toxic Substances Control Act (TSCA) Inventory.

Polyphosphonate CASRN 68664-06-2												
PROPERTY/ENDPOINT	DATA	REFERENCE	DATA QUALITY									
PHYSICAL/CHEMICAL PROPERTIES												
Melting Point (°C)	90 softening point (Measured)	FRX MSDS, 2009	The value corresponds to a softening point for the polymer.									
Boiling Point (°C)	>300 (Estimated)	Professional judgment	Cutoff value used for large, high MW solid.									
Vapor Pressure (mm Hg)	<10 ⁻⁸ (Estimated)	Professional judgment; EPA, 2010	Cutoff value for large, high MW polymers according to SF polymer assessment guidance.									
Water Solubility (mg/L)	<10 ⁻³ (Estimated)	Professional judgment; EPA, 2010	Cutoff value for large, high MW non-ionic polymers according to SF polymer assessment guidance.									
Log K _{ow}			No data located; polymers with a MW >1,000 are outside the domain of the available estimation methods.									
Flammability (Flash Point)	Non flammable (Estimated)	Professional judgment	No experimental data located; based on its use as a flame retardant.									
Explosivity	Not expected to form explosive mixtures with air (Estimated)	Professional judgment	No experimental data located; based on its use as a flame retardant.									
Pyrolysis			No data located.									
рН	Not applicable	Professional judgment	Does not contain functional groups that are expected to ionize under environmental conditions.									
pK _a	Not applicable	Professional judgment	Does not contain functional groups that are expected to ionize under environmental conditions.									

Polyphosphonate CASRN 68664-06-2										
PROPEI	PROPERTY/ENDPOINT DATA REFERENCE DATA QU									
HUMAN HEALTH EFFECTS										
Toxicokinetics		MW >1,000. Based on professional judg	pected for any route of exposure for polyphosphonate. This polymer is large, with a on professional judgment, it is expected to have limited bioavailability and therefore e readily absorbed, distributed or metabolized in the body.							
Dermal Absorptio	n <i>in vitro</i>			No data located.						
Absorption, Distribution, Metabolism & Excretion	Oral, Dermal or Inhaled	No absorption is expected for any route of exposure (Estimated)	Estimated based on professional judgment.							
Acute Mammalian	1 Toxicity	LOW: Based on experimental LD ₅₀ value	ues > 2,000 mg/kg. This compound	d is also expected to have limited						
		bioavailability and therefore is of low p	otential for acute mammalian tox	icity.						
	Oral	Limited bioavailability expected (Estimated)	Professional judgment; EPA, 2010	Based on SF polymer assessment guidance.						
		Rat oral $LD_{50} > 2,000 \text{ mg/kg}$	FRX Polymers, Inc., 2011	Conducted according to OECD 420; test substance: FRX polyphosphonate.						
	Dermal			No data located.						
	Inhalation			No data located.						
Carcinogenicity		LOW: This polymer is large, with a MW >1,000. Based on professional judgment, it is expected to have few to no residual monomers. Additionally, crosslinking, swellability, dispersability, reactive functional groups, inhalation potential, and hindered amine groups are not expected. Therefore, there is low potential for carcinogenicity.								
	OncoLogic Results			No data located.						
	Carcinogenicity (Rat and Mouse) Combined Chronic	Limited bioavailability expected; crosslinking swellability, dispersability, reactive functional groups, inhalation	Professional judgment; EPA,	Based on SF polymer assessment						
	Toxicity/ Carcinogenicity	potential, and hindered amine groups are not expected. (Estimated)	2010	guidance.						

		Polyphosphonate CASRN 68	8664-06-2				
PROPE	RTY/ENDPOINT	DATA	REFERENCE	DATA QUALITY			
Genotoxicity		LOW: This polymer is large, with a MW >1,000. It is expected to have limited bioavailability and therefore has low potential for genotoxicity.					
	Gene Mutation in vitro						
	Gene Mutation in vivo						
	Chromosomal Aberrations in vitro						
	Chromosomal	Limited bioavailability expected	Professional judgment; EPA,	Based on SF polymer assessment			
	Aberrations in vivo	(Estimated)	2010	guidance.			
	DNA Damage and						
	Repair						
	Other (Mitotic Gene						
	Conversion)						
Reproductive Effe	ects	LOW: This polymer is large, with a MW >1,000. It is expected to have limited bioavailability and therefore has low potential for reproductive effects.					
	Reproduction/ Developmental Toxicity Screen Combined Repeated Dose with Reproduction/ Developmental Toxicity Screen Reproduction and Fertility Effects	Limited bioavailability expected (Estimated)	Professional judgment; EPA, 2010	Based on SF polymer assessment guidance.			
Developmental Effects		LOW: This polymer is large, with a MW >1,000. It is expected to have limited bioavailability and					
		therefore has low potential for develop	mental effects.				
	Reproduction/ Developmental Toxicity Screen						
	Combined Repeated	Limited bioavailability expected	Professional judgment; EPA,	Based on SF polymer assessment			
	Dose with Reproduction/	(Estimated)	2010	guidance.			
	Developmental Toxicity	(Estimated)	2010	guidance.			
	Screen						
	Prenatal Development						
	i renatai Developinent						

		Polyphosphonate CASRN 68	6664-06-2						
PROPER	RTY/ENDPOINT	DATA	REFERENCE	DATA QUALITY					
	Postnatal Development								
Neurotoxicity		LOW: This polymer is large, with a MW >1,000. It is expected to have limited bioavailability and							
		therefore has low potential for neurotoxicity.							
	Neurotoxicity Screening	Limited bioavailability expected	Professional judgment; EPA,	Based on SF polymer assessment					
	Battery (Adult)	(Estimated)	2010	guidance.					
Repeated Dose Eff	ects	MODERATE: This polymer is large, w							
		to have limited bioavailability. Howeve							
		possibility of lung overloading in dust f							
		Limited bioavailability expected	Professional judgment; EPA,	Based on SF polymer assessment					
		(Estimated)	2010	guidance.					
		This polymer's MW_n is >10,000;	Professional judgment; EPA,	Based on SF polymer assessment					
		potential for irreversible lung damage as	2010	guidance.					
		a result of lung overloading.							
GI · G · · · · ·		(Estimated)							
Skin Sensitization		LOW: Based on expert judgment, polyphosphonate is estimated not to have potential for skin sensitization							
	Skin Sensitization	Not expected to be a skin sensitizer	Expert judgment	Estimated based on expert					
		(Estimated)	J. J. S.	judgment by analogy to other					
				high MW polymers with similar					
				structural features.					
Respiratory Sensit	tization	No data located.							
	Respiratory Sensitization			No data located.					
Eye Irritation		LOW: Based on expert judgment, poly	phosphonate is estimated to not h						
	Eye Irritation	Not expected to be an eye irritant	Expert judgment	Estimated based on expert					
		(Estimated)		judgment by analogy to other					
				high MW polymers with similar					
				structural features.					
Dermal Irritation		LOW: Based on expert judgment, polyphosphonate is estimated to not have potential for dermal							
ı		irritation.							
	Dermal Irritation	Not expected to be a skin irritant	Expert judgment	Estimated based on expert					
		(Estimated)		judgment by analogy to other					
				high MW polymers with similar					
				structural features.					

Polyphosphonate CASRN 68664-06-2										
PROPE	RTY/ENDPOINT	DATA	DATA REFERENCE							
Endocrine Activit	ty	No data located. This polymer is large,								
		polyphosphonate is not expected to have	ve endocrine activity due to its poo	or bioavailability and inability to						
		be readily metabolized in the body.								
		Limited bioavailability expected (Estimated)	Professional judgment; EPA, 2010	Based on SF polymer assessment guidance.						
Immunotoxicity		Based on professional judgment polyph therefore is of low concern.	nosphonate is expected to have lim	nited bioavailability and						
	Immune System Effects	Limited bioavailability expected (Estimated)	Professional judgment; EPA, 2010	Based on SF polymer assessment guidance.						
		ECOTOXICITY								
ECOSAR Class		Not applicable								
Acute Toxicity	LOW: Non-ionic polymers with a MW >1,000 that do not contain reactive functional groups and are comprised of minimal low MW oligomers are estimated to have no effects at saturation (NES). These polymers display NES because the amount dissolved in water is not anticipated to reach a concentrate at which adverse effects may be expressed. Bioavailability is limited because this chemical cannot be absorbed through membranes due to its large size.									
Fish LC ₅₀		NES	Professional judgment	The large MW, limited bioavailability and low water solubility suggest there will be NES.						
		NES	Professional judgment	The large MW, limited bioavailability and low water solubility suggest there will be NES.						
		NES	Professional judgment	The large MW, limited bioavailability and low water solubility suggest there will be NES.						
Chronic Aquatic	Coxicity	LOW: Non-ionic polymers with a MW >1,000 that do not contain reactive functional groups and are comprised of minimal low MW oligomers are estimated to display NES. These polymers display NES because the amount dissolved in water is not anticipated to reach a concentration at which adverse effects may be expressed. Bioavailability is limited because this chemical cannot be absorbed through membranes due to its large size.								

Polyphosphonate CASRN 68664-06-2							
PROPERT	Y/ENDPOINT	DATA	REFERENCE	DATA QUALITY			
Fish ChV		NES	Professional judgment	The large MW, limited bioavailability and low water solubility suggest there will be NES.			
Daphnid ChV		NES	Professional judgment	The large MW, limited bioavailability and low water solubility suggest there will be NES.			
Green Algae ChV NES Professional judg				The large MW, limited bioavailability and low water solubility suggest there will be NES.			
		ENVIRONMENTAL F	ATE				
Transport The estimated negligible water solubility and estimated negligible vapor pressure indicate the polymer is anticipated to partition predominantly to soil and sediment. The estimated Henry Constant of $<10^{-8}$ atm-m ³ /mole indicates that it is not expected to volatilize from water to the The estimated K_{oc} of $>30,000$ indicates that it is not anticipated to migrate from soil into great also has the potential to adsorb to sediment.							
	Henry's Law Constant (atm-m³/mole)	<10 ⁻⁸ (Estimated)	Professional judgment; EPA, 2010	Cutoff value used for large, high MW polymers. High MW polymers are expected to have low vapor pressure and are not expected to undergo volatilization according to SF polymer assessment guidance.			
		>30,000 (Estimated)	Professional judgment; EPA, 2010	Cutoff value used for large, high MW polymers. High MW polymers are expected to adsorb strongly to soil and sediment according to SF polymer assessment guidance.			

Polyphosphonate CASRN 68664-06-2								
PROP	PERTY/ENDPOINT	DATA	REFERENCE	DATA QUALITY				
	Level III Fugacity Model			No data located.				
Persistence		VERY HIGH: This polymer is large, with a MW >1,000. It is expected to have negligible water solubility and poor bioavailability to microorganisms indicating that neither biodegradation nor hydrolysis are expected to be important removal processes in the environment. The polymer does not contain functional groups that would be expected to absorb light at environmentally significant wavelengths. Evaluation of these degradation values suggest a half-life of >180 days.						
Water Aerobic Biodegradation		Recalcitrant (Estimated)	Professional judgment; EPA, 2010	High MW polymers are expected to be non-biodegradable according to SF polymer assessment guidance.				
	Volatilization Half-life for Model River	>1 year (Estimated)	Professional judgment	This high MW polymer is anticipated to be non volatile.				
	Volatilization Half-life for Model Lake	>1 year (Estimated)	Professional judgment	This high MW polymer is anticipated to be non volatile.				
Soil	Aerobic Biodegradation	Recalcitrant (Estimated)	Professional judgment; EPA, 2010	High MW polymers are expected to be non-biodegradable according to SF polymer assessment guidance due to their limited bioavailability.				
	Anaerobic Biodegradation	Recalcitrant (Estimated)	Professional judgment; EPA, 2010	High MW polymers are expected to be resistant to removal under anoxic conditions due to their limited bioavailability.				
	Soil Biodegradation w/ Product Identification			No data located.				
	Sediment/Water Biodegradation			No data located.				
Air	Atmospheric Half-life			No data located.				

Polyphosphonate CASRN 68664-06-2							
PROPERTY/EN	DPOINT	DATA	REFERENCE	DATA QUALITY			
Reactivity Photolysis		Not a significant fate process (Estimated)	Boethling and Mackay, 2000; Professional judgment	The substance does not contain functional groups that would be expected to absorb light at environmentally significant wavelengths.			
Hydr	rolysis	>1 year (Estimated)	Professional judgment	Given the limited solubility estimated for this material, hydrolysis is not anticipated to occur to an appreciable extent.			
Environmental Half-life		>180 days (Estimated)	Professional Judgment	The majority of this substance has a MW >1,000 and is not anticipated to be assimilated by microorganisms. Therefore, biodegradation is not expected to be an important removal process. It is also not expected to be removed by other degradative processes under environmental conditions because of limited water solubility and limited partitioning to air.			
Bioaccumulation		LOW: This polymer is large, with a MV this polymer should be of low potential		oor bioavailability indicating that			
Fish 1	BCF	<100 (Estimated)	Professional judgment	The majority of this substance has a MW >1,000 and is not anticipated to be taken up by aquatic organisms; therefore, bioconcentration is not expected.			
BAF				No data located.			
Meta	abolism in Fish			No data located.			
	E	NVIRONMENTAL MONITORING AN	D BIOMONITORING				
Environmental Monitoring	5	No data located.					

Polyphosphonate CASRN 68664-06-2									
PROPERTY/ENDPOINT	DATA	DATA REFERENCE DATA QUALITY							
Ecological Biomonitoring	No data located.	No data located.							
Human Biomonitoring	This chemical was not included in the NH	This chemical was not included in the NHANES biomonitoring report (CDC, 2011).							



Boethling, R., Mackay, D. *Handbook of Property Estimation Methods for Chemicals, Environmental Health Sciences*. Boca Raton: Lewis Publishers. **2000**.

Centers for Disease Control and Prevention (CDC). Fourth National Report on Human Exposure to Environmental Chemicals, Updated Tables. Department of Health and Human Services **2011.** Available at: http://www.cdc.gov/exposurereport/ as of May 10, 2011

[SF Polymer Assessment Guidance] Environmental Protection Agency (EPA). Sustainable Futures Summary Assessment. *Interpretive Assistance Document for Assessment of Polymers*. U.S. Environmental Protection Agency: Washington D.C. **2010**. http://www.epa.gov/oppt/sf/pubs/iad_polymers_042010.pdf as of September 2, 2011.

European chemical Substances Information System (ESIS) Classification, Labeling and Packaging of Dangerous Substances Annex VI to Regulation (EC) No 1272/2008 [Online] available at: http://esis.jrc.ec.europa.eu/home.php as of May 10, **2011**.

FRX Polymers. FRX 100 Homopolymer Material Safety Data Sheet (MSDS). Revised October 2, 2009.

FRX Polymers, Inc. FRX polyphosphonate: Acute oral toxicity in the rat – fixed dose method. FRX Polymers, Inc. Chelmsford, MA. Project number 3224/0001. **2011**. (Submitted unpublished study).

Poly[phosphonate-co-carbonate]

Screening Level Hazard Summary

This table only contains information regarding the inherent hazards of flame-retardant chemicals. Evaluation of risk considers both the hazard and exposure associated with substance including combustion and degradation byproducts. The caveats listed in the legend and footnote sections must be taken into account when interpreting the hazard information in the table below.

VL = Very Low hazard L = Low hazard M = Moderate hazard H = High hazard VH = Very High hazard — Endpoints in colored text (VL, L, M, H, and VH) were assigned based on empirical data. Endpoints in black italics (VL, L, M, H, and VH) were assigned using values from estimation software and professional judgment.

d This hazard designation is driven by potential for lung overloading as a result of dust forming operations.

Chemical Chronic Chronic Bioaccumulation Bioaccumulation Character A cute Toxicity Carcinogenicity Carcinogenicity Carcinogenicity Carcinogenicity Carcinogenicity Carcinogenicity Carcinogenicity Carcinogenicity Chronic Chronic Chronic Chronic Bioaccumulation			Human Health Effects				_	atic icity		iron- al Fate							
Poly(phosphonete or corbonete) 77226 00.5 I I I I I I I I I I I I I I I I I I I	Chemical	CASRN	te Toxicit	ogenicit	noto	eproductiv	evelopment	eurologic	epeated Dos	Sensitizati	espirator ensitizati	e Irritat	ermal Irritati	Acute		ersistenc	imn
Dely[phocephoneto] 7722C 00 5 I I I I I I I I I I I I I I I I I																	
Poly[phosphonate-co-carbonate] $//220-90-5$ L L L L L M L L L L	Poly[phosphonate-co-carbonate]	77226-90-5	L	L	L	L	L	L	M^d	L		L	L	L	L	VH	L

Poly[phosphonate-co-carbonate]

CASRN: 77226-90-5

MW: >1.000: <1% <1.000

MF: $C_{15}H_{16}O_2(C_{16}H_{14}O_3)_n(C_{16}H_{17}O_3P)_m$

Physical Forms: Neat: Solid

Use: Flame retardant

Representative structure

SMILES: This polymer with MW >1,000 and <1% low MW components is not amenable to SMILES notation.

Synonyms: Carbonic acid, diphenyl ester, polymer with diphenyl P-methylphosphonate and 4,4'- (1-methylethylidene)bis[phenol]; FRX CO35; FRX CO60

Chemical Considerations: This alternative is a polymer. Poly[phosphonate-co-carbonate] polymers differ in their ratio of polyphosphonate/polycarbonate (m to n) but would have identical hazard characterizations. The MW of the oligomers are generally >1,000 and are assessed together using the Sustainable Futures (SF) polymer assessment criteria (U.S. EPA, 2010). Representative structure drawn to show simplest combination of all feedstocks.

Polymeric: Yes

Oligomers: The MW for the Poly[phosphonate-co-carbonate] polymers range between 10,000 and 50,000; with <1% MW <1,000 oligomers expected.

Metabolites, Degradates and Transformation Products: None

Analog: No analog

Analog Structure: Not applicable

Endpoint(s) using analog values: Not applicable

Structural Alerts: None identified

Risk Phrases: Not classified by Annex VI Regulation (EC) No 1272/2008 (ESIS, 2011)

Hazard and Risk Assessments: None identified

U.S. EPA TSCA Regulatory Status: This chemical is listed on the non-confidential Toxic Substances Control Act (TSCA) Inventory and is a commenced Premanufacture Notice substance. This chemical is exempt from reporting under the Inventory Update Rule.

Poly[phosphonate-co-carbonate] CASRN 77226-90-5									
PROPERTY/ENDPOINT	REFERENCE	DATA QUALITY							
PHYSICAL/CHEMICAL PROPERTIES									
Melting Point (°C)	220–250 (glass transition temperature) (Measured)	FRX MSDS, 2009	The melting points reported cover a broad range and are anticipated to be						
	120 (softening point) (Measured)	FRX MSDS, 2009	the formulation specific liquid-glass transition temperature or softening point.						
Boiling Point (°C)	>300 (Estimated)	Professional judgment	Cutoff value used for large, high MW solid.						
Vapor Pressure (mm Hg)	<10 ⁻⁸ (Estimated)	Professional judgment; EPA, 2010	Cutoff value for large, high MW polymers according to polymer assessment guidance.						
Water Solubility (mg/L)	<10 ⁻³ (Estimated)	Professional judgment, EPA, 2010	Cutoff value for large, high MW non- ionic polymers according to polymer assessment guidance.						
	Insoluble (Measured)	FRX MSDS, 2009	Nonspecific value provided by commercial supplier.						
Log K _{ow}		, and the second	No data located.						
Flammability (Flash Point)	>450°C (Measured)	FRX MSDS, 2009	Sufficient details were not available to assess the quality of this study.						
Explosivity	Not expected to form explosive mixtures with air (Estimated)	Professional judgment	No experimental data located; based on its use as a flame retardant.						
Pyrolysis			No data located.						
рН	Not applicable	Professional judgment	Does not contain functional groups that are expected to ionize under environmental conditions.						
pK _a	Not applicable	Professional judgment	Does not contain functional groups that are expected to ionize under environmental conditions.						

Poly[phosphonate-co-carbonate] CASRN 77226-90-5							
PROPEI	RTY/ENDPOINT	DATA	REFERENCE	DATA QUALITY			
		HUMAN HEALTH EFF	ECTS				
Toxicokinetics		There is no absorption expected for any route of exposure for the neat material. Poor absorption of the low MW fraction in solution can be expected for all routes. This polymer is large, with a MW >1,000. Based on professional judgment, it is expected to have limited bioavailability and therefore is not expected to be readily absorbed, distributed or metabolized in the body.					
Dermal Absorptio	n in vitro			No data located.			
Absorption, Distribution, Metabolism & Excretion	Oral, Dermal or Inhaled	No absorption of the neat material is expected for any route of exposure; poor absorption of low MW fraction in solution for all routes. (Estimated)	Professional judgment	Estimated based on physical/chemical properties and limited bioavailability.			
Acute Mammaliar	1 Toxicity	LOW: Based on experimental LD ₅₀ values > 2,000 mg/kg. This compound is also expected to have limited					
	·	bioavailability and therefore is of low potential for acute mammalian toxicity.					
Acute Lethality	Oral	Rat oral $LD_{50} > 2,000 \text{ mg/kg}$	FRX Polymers, Inc., 2011	Conducted according to OECD 420; test substance: FRX polyphosphonate.			
	Dermal	Limited bioavailability expected	Professional judgment; EPA,	Based on SF polymer assessment			
	Inhalation	(Estimated)	2010	guidance.			
Carcinogenicity		residual monomers. Additionally, crossl inhalation potential, and hindered amin carcinogenicity based on professional ju	LOW: This polymer is large, with a MW >1,000. Based on expert judgment, it is expected to have few to no residual monomers. Additionally, crosslinking, swellability, dispersability, reactive functional groups, inhalation potential, and hindered amine groups are not expected. Therefore, there is low potential for carcinogenicity based on professional judgment and the SF polymer assessment guidance. No data located.				
	OncoLogic Results	Limited bioavailability expected;					
	Carcinogenicity (Rat and Mouse) Combined Chronic Toxicity/	crosslinking swellability, dispersability, reactive functional groups, inhalation potential, and hindered amine groups are not expected.	Professional judgment; EPA, 2010	Based on SF polymer assessment guidance.			
	Carcinogenicity	(Estimated)					

	Poly[phosphonate-co-	carbonate] CASRN 77226-90-5					
PROPERTY/ENDPOINT	DATA	REFERENCE	DATA QUALITY				
Genotoxicity		LOW: This polymer is large, with a MW >1,000. It is expected to have limited bioavailability and therefore has low potential for genotoxicity.					
Gene Mutation	in vitro						
Gene Mutation	in vivo						
Chromosomal							
Aberrations in 1	ritro	,					
Chromosomal	Limited bioavailability expe	ected Professional judgment; EF	PA, Based on SF polymer assessment				
Aberrations in 1	(Estimated)	2010	guidance.				
DNA Damage a	nd						
Repair							
Other (Mitotic C	Gene						
Conversion)							
Reproductive Effects		LOW: This polymer is large, with a MW >1,000. It is expected to have limited bioavailability and therefore					
	has low potential for repr	has low potential for reproductive effects based on professional judgment.					
Reproduction/ Developmental ' Screen	Toxicity						
Combined Repe Dose with	Limited bioavailability expo	ected Professional judgment; EF	PA, Based on SF polymer assessment				
Reproduction/	(Estimated)	2010	guidance.				
Developmental '							
Screen							
Reproduction at Fertility Effects							

Poly[phosphonate-co-carbonate] CASRN 77226-90-5								
PROPER	TY/ENDPOINT	DATA	REFERENCE	DATA QUALITY				
Developmental Effo	ects	LOW: This polymer is large, with a MW >1,000. It is expected to have limited bioavailability and therefore						
		has low potential for reproductive effects based on professional judgment.						
	Reproduction/							
	Developmental Toxicity							
	Screen							
	Combined Repeated		,					
	Dose with	Limited bioavailability expected	Professional judgment; EPA,	Based on SF polymer assessment				
	Reproduction/	(Estimated)	2010	guidance.				
	Developmental Toxicity							
	Screen							
	Prenatal Development							
	Postnatal Development							
Neurotoxicity		LOW: This polymer is large, with a MW >1,000. It is expected to have limited bioavailability and therefore						
		has low potential for neurotoxicity based on professional judgment.						
	Neurotoxicity Screening	Limited bioavailability expected	Professional judgment; EPA, 2010	Based on SF polymer assessment				
	Battery (Adult)	(Estimated)	guidance.					
Repeated Dose Effe	ects	MODERATE: This polymer is large, with a MW >1,000. It is expected to have limited bioavailability.						
		However, because the MW is >10,000 there is the possibility of lung overloading in dust forming conditions						
		if the compound is insoluble in water. Based on professional judgment.						
		This polymer's MW_n is >10,000;	Professional judgment; EPA,	Based on SF polymer assessment				
		potential for irreversible lung damage as	2010	guidance.				
		a result of lung overloading						
		(Estimated)						
Skin Sensitization		LOW: Estimated to not have potential f						
	Skin Sensitization	Not expected to be a skin sensitizer	Expert judgment	Estimated based on expert				
		(Estimated)		judgment.				
Respiratory Sensiti	zation	No data located.						
	Respiratory			No data located.				
	Sensitization							

Poly[phosphonate-co-carbonate] CASRN 77226-90-5					
PROPERTY/ENDPOINT	DATA	DATA REFERENCE			
Eye Irritation	LOW: Uncertain potential for irritation located.	based on the phenol moieties and	d professional judgment. No data		
Eye Irritation	Uncertain potential for irritation based on the phenol moieties. (Estimated)	Professional judgment	Estimated based on phenol moieties.		
Dermal Irritation	LOW: Uncertain potential for irritation located.	based on the phenol moieties an	d professional judgment. No data		
Dermal Irritation	Uncertain potential for irritation based on the phenol moieties. (Estimated)	Professional judgment	Estimated based on phenol moieties.		
Endocrine Activity	No data located. This polymer is large, have endocrine activity due to its poor l	en e	• • •		
	Limited bioavailability expected (Estimated)	Professional judgment; EPA, 2010	Based on SF polymer assessment guidance.		
Immunotoxicity	This polymer is large, with a MW >1,00 bioavailability and therefore is of low co		s expected to have limited		
Immune System Effects	Limited bioavailability expected (Estimated)	Professional judgment; EPA, 2010	Based on SF polymer assessment guidance.		
	ECOTOXICITY				
ECOSAR Class	Not applicable				

Poly[phosphonate-co-carbonate] CASRN 77226-90-5						
PROPERTY/ENDPOINT	DATA	REFERENCE	DATA QUALITY			
Acute Toxicity	LOW: Non-ionic polymers with a MW >1,000 that do not contain reactive functional groups and are comprised of minimal low MW oligomers are estimated to display no effects at saturation (NES). These polymers display NES because the amount dissolved in water is not anticipated to reach a concentration at which adverse effects may be expressed. Bioavailability is limited because this chemical cannot be absorbed through membranes due to large size.					
Fish LC ₅₀	NES	Professional judgment	The large MW, limited bioavailability and low water solubility suggest there will be NES.			
Daphnid LC ₅₀	NES	Professional judgment	The large MW, limited bioavailability and low water solubility suggest there will be NES.			
Green Algae EC ₅₀	NES	Professional judgment	The large MW, limited bioavailability and low water solubility suggest there will be NES.			
Chronic Aquatic Toxicity	LOW: Non-ionic polymers with a MW comprised of minimal low MW oligome because the amount dissolved in water i may be expressed. Guidance for the ass materials that display NES.	ers are estimated to display NES. is not anticipated to reach a conce	These polymers display NES entration at which adverse effects			
Fish ChV	NES	Professional judgment	The large MW, limited bioavailability and low water solubility suggest there will NES.			
Daphnid ChV	NES	Professional judgment	The large MW, limited bioavailability and low water solubility suggest there will be NES.			
Saltwater Invertebrate ChV			No data located.			
Green Algae ChV	NĖS	Professional judgment	The large MW, limited bioavailability and low water solubility suggest there will be NES.			

	Poly[phosphonate-co-carbonate] CASRN 77226-90-5						
PROPE	ERTY/ENDPOINT	DATA	REFERENCE	DATA QUALITY			
		ENVIRONMENTAL I	FATE				
Transport		The estimated negligible water solubility and estimated negligible vapor pressure indicate that these polymers are anticipated to partition predominantly to soil and sediment. The estimated Henry's Law Constant of $<10^{\circ}$ atm-m³/mole indicates that these are not expected to volatilize from water to the atmosphere. The estimated K_{oc} of $>30,000$ indicates that they are not anticipated to migrate from soil into groundwater and have the potential to adsorb to sediment.					
	Henry's Law Constant(atm-m³/mole)	<10 ⁻⁸ (Estimated)	Professional judgment; EPA, 2010	High MW polymers are expected to have low vapor pressure and are not expected to undergo volatilization according to polymer assessment guidance.			
	$\label{eq:sediment/Soil} Sediment/Soil \\ Adsorption/Desorption \\ Coefficient-K_{oc}$	>30,000 (Estimated)	Professional judgment	High MW polymers are expected to adsorb strongly to soil and sediment according to polymer assessment guidance.			
	Level III Fugacity Model			No data located.			
Persistence		VERY HIGH: A very limited fraction of are not anticipated to be assimilated by important removal process. They are also environmental conditions because of limexpected to partition primarily to sedim lack the functional groups that hydrolyz chromophores that absorb at wavelength direct photolysis by sunlight.	microorganisms and biodegradat so not expected to be removed by lited water solubility and limited p ent and soil, where their estimate we under environmental conditions	ion is not expected to be an other degradative processes under partitioning to air. They are d half-life is >1 year. The polymers s. These polymers do not contain			
Water	Aerobic Biodegradation	Recalcitrant (Estimated)	Professional judgment	Most high MW polymers are expected to be non-biodegradable according to polymer assessment guidance due to their limited bioavailability.			
	Volatilization Half-life for Model River	>1 year (Estimated)	Professional judgment	This high MW polymer is anticipated to be non volatile.			

	Poly[phosphonate-co-carbonate] CASRN 77226-90-5						
PROPER	TY/ENDPOINT	DATA	REFERENCE	DATA QUALITY			
	Volatilization Half-life for Model Lake	>1 year (Estimated)	Professional judgment	This high MW polymer is anticipated to be non volatile.			
Soil	Aerobic Biodegradation	Recalcitrant (Estimated)	Professional judgment	High MW polymers are expected to be non-biodegradable according to polymer assessment guidance due to their limited bioavailability.			
	Anaerobic Biodegradation	Recalcitrant (Estimated)	Professional judgment	High MW polymers are expected to be resistant to removal under anoxic conditions due to their limited bioavailability.			
	Soil Biodegradation with Product Identification			No data located.			
	Sediment/Water Biodegradation			No data located.			
Air	Atmospheric Half-life			No data located.			
Reactivity	Photolysis	Not a significant fate process (Estimated)	Boethling and Mackay, 2000; Professional judgment	The substance does not contain functional groups that would be expected to absorb light at environmentally significant wavelengths.			
	Hydrolysis	>1 year (Estimated)	Professional judgment	Given the limited solubility estimated for this material, hydrolysis is not anticipated to occur to an appreciable extent.			

Poly[phosphonate-co-carbonate] CASRN 77226-90-5							
PROPERTY/ENDPOINT	DATA	REFERENCE	DATA QUALITY				
Environmental Half-Life	>180 days (Estimated)	Professional judgment	The substance has a MW >1,000 and is not anticipated to be assimilated by microorganisms. Therefore, biodegradation is not expected to be an important removal process. It is also not expected to be removed by other degradative processes under environmental conditions because of limited water solubility and limited partitioning to air.				
Bioaccumulation	LOW: These polymers are expected to have negligible water solubility and poor bioavailability indicating that these polymers should be of low potential for bioaccumulation.						
Fish BCF	<100 (Estimated)	Professional judgment	The substance has a MW >1,000 and is not anticipated to be assimilated by aquatic organisms; therefore, bioconcentration is not expected.				
BAF			No data located.				
Metabolism in Fish			No data located.				
	ENVIRONMENTAL MONITORING AND BIOMONITORING						
Environmental Monitoring	No data located.						
Ecological Biomonitoring No data located.							
Human Biomonitoring	This chemical was not included in the NHANES biomonitoring report (CDC, 2011).						

Boethling, R., Mackay, D. *Handbook of Property Estimation Methods for Chemicals, Environmental Health Sciences*. Boca Raton: Lewis Publishers. **2000**.

Centers for Disease Control and Prevention (CDC). Fourth National Report on Human Exposure to Environmental Chemicals, Updated Tables. Department of Health and Human Services 2011. Available at: http://www.cdc.gov/exposurereport/ as of May 10, 2011

European chemical Substances Information System (ESIS) Classification, Labeling and Packaging of Dangerous Substances Annex VI to Regulation (EC) No 1272/2008 [Online] available at: http://esis.jrc.ec.europa.eu/home.php as of May 10, 2011.

FRX MSDS, 2009. Material Safety Data Sheet. FRX CO 35 Polyphosphonate Copolymer (CAS 77226-90-5). Chelmsford, MA. 2009.

FRX Polymers, Inc. FRX polyphosphonate: Acute oral toxicity in the rat – fixed dose method. FRX Polymers, Inc. Chelmsford, MA. Project number 41103591. **2011**. (Submitted unpublished study).

[SF Polymer Assessment Guidance] Environmental Protection Agency (EPA). Sustainable Futures Summary Assessment. *Interpretive Assistance Document for Assessment of Polymers*. U.S. Environmental Protection Agency: Washington D.C. 2010. http://www.epa.gov/oppt/sf/pubs/iad_polymers_042010.pdf as of September 2, 2011.

Red Phosphorus

Screening Level Hazard Summary
This table only contains information regarding the inherent hazards of flame retardant chemicals. Evaluation of risk considers both the hazard and exposure associated with a substance, including combustion and degradation byproducts. The caveats listed in the legend and footnote sections must be taken into account when interpreting the hazard information in the table below.

VL = Very Low hazard L = Low hazard M = Moderate hazard H = High hazard VH = Very High hazard — Endpoints in colored text $(VL, L, M, H, and VH)$ were assigned based on empirical data. Endpoints in black italics $(VL, L, M, H, and VH)$ were assigned using values from estimation software and professional judgment.																
		Human Health Effects Aquatic Toxicity I Fate														
Chemical	CASRN	Acute Toxicity	Carcinogenicity	Senotoxicity	Reproductive	Developmental	Neurological	Repeated Dose	Skin Sensitization	Respiratory Sensitization	Eye Irritation	Dermal Irritation	Acute	Chronic	Persistence	Bioaccumulation
		7							<u> </u>	<u> </u>			7			
Red Phosphorus	7723-14-0	VH	L	M	L	L	L	L	L		M	H	L	L	H	L

Red Phosphorus

 $\begin{array}{c|c} & & & P \\ & & & P \\ & & & P \end{array}$

CASRN: 7723-14-0

MW: >1,000 (Estimated)

 \mathbf{MF} : $(P_4)_n$

Physical Forms: Neat: Solid

Use: Flame retardant

SMILES: This polymeric form of elemental phosphorous is not amenable to SMILES notation.

Synonyms: Phosphorus (TSCA Inventory), Red amorphous phosphorus, violet phosphorus, Exolit RP 605, Exolit RP 650, Exolit RP 652, Exolit RP 654, Hishigado, Hishigado AP, Hishigado CP, Hishigado NP 10, Hishigado PL, Hostaflam RP 602, Hostaflam RP 614, Hostaflam RP 622, Hostaflam RP 654, Novared 120UF, Novared 120UFA, Novared 120VFA, Novared 140, Novared 280, Novared C 120, Novared F 5, Novaexcel 140, Novaexcel F 5, Novaexcel ST 100, Novaexcel ST 300.

Chemical Considerations: This alternative is an inorganic compound. Red phosphorus refers specifically to the crystalline and amorphous forms of elemental phosphorus which are red in color and consist of random networks of P₄-tetrahedron links. This assessment on red phosphorous does not address other allotropes of elemental phosphorus. White, yellow or black phosphorus do not necessarily have the same properties, fate, or toxicity as red phosphorus. Not all literature entries identify which allotropic form is discussed. (Daubert and Danner, 1989; Kelly, 2006)

Polymeric: The elemental form of red phosphorous produced commercially is an amorphous solid (Brummer, 2005).

Oligomers: Not applicable

Metabolites, Degradates and Transformation Products: Phosphine (CASRN 7803-51-2), phosphorus oxides, hypophosphorus acid (CASRN 6303-21-5), phosphoric acid (CASRN 7664-38-2)

Analog: No analog

Analog Structure: Not applicable

Endpoint(s) using analog values: Not applicable

Structural Alerts: None

Risk Phrases: 11- Highly flammable; 16- Explosive when mixed with oxidizing substances; 52/53- Harmful to aquatic organisms; may cause long-term adverse effects in the aquatic environment (ESIS, 2011). The risk phrases 52/53 is likely to be appropriate only for the yellow/white allotrope of phosphorus which shares a CASRN and an EINECS number with red phosphorus and is generally considered more toxic and reactive than red phosphorus.

Hazard and Risk Assessments: Risk assessment completed for red phosphorus by the Danish Environmental Protection Agency in 2007 (Stuer-Lauridsen et al., 2007) and the Maine Department of Environmental Protection (Maine DEP, 2007).

U.S. EPA TSCA Regulatory Status: This chemical is listed on the non-confidential Toxic Substances Control Act (TSCA) Inventory.

	Red Phosphorus CASRN 7723-14-0								
PROPERTY/ENDPOINT	DATA	REFERENCE	DATA QUALITY						
	PHYSICAL/CHEMICAL PROPERTIES								
Melting Point (°C)	Sublimation point: 416°C (Measured) Triple point: 589.5°C at 43.1 atm	O'Neil, 2010	This substance sublimes.						
	Sublimation point: 431°C (Measured) Triple point: 590°C	Lide, 2008							
	>590°C (Measured)	IUCLID, 2000	Inadequate; nonspecific value.						
Boiling Point (°C)	Sublimation point: 431°C (Measured) Triple point: 590°C	Lide, 2008	This substance sublimes.						
	>400°C (Measured)	IUCLID, 2000	Inadequate; appears to be a cutoff value, and is inconsistent with the reported ability for red phosphorous to sublime.						
Vapor Pressure (mm Hg)	0.03 at 21°C (Measured)	Sigma-Aldrich MSDS, 2011	Adequate, consistent values, which						
	0.05 at 25°C (Measured)	EPA, 2010	span a relatively narrow range.						
	1 at 237°C (Measured)	Spanggord et al., 1983	This value was measured at an elevated temperature.						
	<0.075 at 20°C (Measured)	IUCLID, 2000	Inadequate; nonspecific value.						
Water Solubility (mg/L)	<10 ⁻³ (Estimated)	Professional judgment; EPA, 1999	Based on this chemical's high MW amorphous structure; cutoff value for substances that are not anticipated to display appreciable water solubility according to the HPV assessment guidance.						
	Not soluble or insoluble (Measured)	IUCLID, 2000; Stuer-Lauridsen et al., 2007; Lide, 2008	Qualitative descriptions consistent with the low water solubility						
	Red phosphorus does not dissolve in water without decomposition (Measured)	Beard, 2000	anticipated for red phosphorous.						

Red Phosphorus CASRN 7723-14-0							
PROPERTY/ENDPOINT	DATA	REFERENCE	DATA QUALITY				
$\operatorname{Log} \operatorname{K}_{\operatorname{ow}}$			No data located; elemental inorganic materials are outside the estimation domain of EPI estimation models.				
Flammability (Flash Point)	Red phosphorus ignites in air at approximately 300°C (Measured)	Diskowski and Hofmann, 2000	Adequate.				
	Highly flammable (Measured)	Stuer-Lauridsen et al., 2007	Supporting qualitative value.				
	Ignited by friction, static electricity, heating or by oxidizing agents (Measured)	EPA, 2010	Reported in a secondary source, no study details provided.				
Explosivity	May explode when exposed to heat or by chemical reaction with oxidizers. It does not react until >260°C. (Measured)	Stuer-Lauridsen et al., 2007	Adequate.				
Pyrolysis	Releases phosphorus oxides and phosphorus acids depending on the available oxygen content while burning. (Measured)	Leisewitz et al., 2001	Adequate.				
рН	5-6 at 100 g/L and 20°C (Measured)	IUCLID, 2000	Red phosphorous slowly hydrolyzes to phosphoric acid in the presence of oxygen; therefore the pH of a water solution would be dependent on both its age and concentration.				
pK_a		Professional judgment	The substance does not contain functional groups that would be expected to ionize.				

		Red Phosphorus CASRN	7723-14-0		
PROPE	RTY/ENDPOINT	DATA	REFERENCE	DATA QUALITY	
		HUMAN HEALTH EF			
Toxicokinetics		Red phosphorus is not absorbed through the gastrointestinal tract.			
Dermal Absorption	n <i>in vitro</i>	Red phosphorus is practically unabsorbable	HSDB, 2011	Reported in a secondary source; limited study details provided.	
Absorption, Distribution, Metabolism & Excretion	Oral, Dermal or Inhaled	Not absorbed from the skin, poor absorption from the lung and gastrointestinal tract (Estimated by analogy)	Professional judgment	Based on analogy to similar compounds.	
		tract and, therefore, relatively harmless when ingested	HSDB, 2011	Reported in a secondary source; limited study details provided.	
Acute Mammalian	Toxicity	VERY HIGH: Based on oral LD ₅₀ values of 5 and 11.5 mg/kg in cats and dogs, and, rats and mice, respectively. In addition, mild histological changes in the respiratory tract, respiratory distress, laryngeal lesions and pulmonary congestion have occurred in several animal studies (including human) following exposure to red phosphorus/butyl rubber (RP-BR) smoke at concentrations between 0.1-5.3 mg/L.			
Acute Lethality	Oral	Rat, mouse LD ₅₀ : 11.5 mg/kg Rabbit LD ₅₀ : 105 mg/kg Cat, dog LD ₅₀ : 5 mg/kg Rat LD ₅₀ > 10,000 mg/kg-bw - 15,000 mg/kg-bw Single dosage of 0.66 mg/kg did not produce mortality in rabbits or guinea pigs. Cirrhosis-like symptoms were observed.	RTECS; Maine DEP, 2007 RTECS RTECS NRC, 1997; Maine DEP, 2007 ERMA; Maine DEP, 2007	Reported in secondary sources. Reported in a secondary source. Reported in a secondary source. Reported in secondary sources. Reported in secondary sources.	
	Inhalation	Rat, rabbit $LC_{Lo} = 0.15 \text{ mg/L } (150 \text{ mg/m}^3)$ Cardiac: EKG changes not diagnostic of specified effects; liver: fatty liver, degeneration; kidney/ureter/bladder - other changes	RTECS	Reported in a secondary source.	

	Red Phosphorus CASRN 7723-14-0							
PROPERTY/ENDPOINT	DATA	REFERENCE	DATA QUALITY					
	Rat LC ₅₀ (1 -hour exposures): 2.32-4.3 mg/L (2,320 – 4,300 mg/m ³)	NRC, 1997; Maine DEP, 2007	Reported in secondary sources.					
	exposed to RP-BR and black powder mixture at 1.128-1.882 mg/L (1,128-1,882 mg/m³). Exposure: 60-240 minutes (rats) or 30-240 minutes (dogs)		Adequate; however, study details are not available; reported in a secondary source.					
	Respiratory distress (leading to prostration and death in some cases). Transient hypoactivity, salivation, conjunctivitis							
	aerosol generated by combustion of RP/BR for 1 or 4 hours. 1 hour exposures: 3.15, 4.33, 5.36 or 8.46 mg/L (3,150, 4,330, 5,360, 8,460 mg/m³) 4 hour exposure: 1.53 mg/L (1,530 mg/m³) 1-hour LC ₅₀ = 4.597 ml/L (4,597 mg/m³) Slightly-moderately deformed epiglottis (blunted tip or partially to virtually absent, ulceration, edema); laryngeal lesions (severe ulceration and edema with fibrin substance on the mucosal surface of the	EPA, 2010	Reported in a secondary source.					
	ventral larynx); moderate-severe pulmonary congestion, edema, hemorrhage.							

	Red Phosphorus CASRN 7723-14-0						
PROPERTY/ENDPOINT	DATA	REFERENCE	DATA QUALITY				
	Porton Wistar rats exposed to combustion aerosols of red phosphorus at 3.1 or 3.2 mg/L (3,100 or 3,200 mg/m³) for 30 minutes.	EPA, 2010	Reported in a secondary source.				
	Laryngeal inflammation, blood in tracheal lumen, severe pulmonary congestion and edema, hepatic congestion.						
	Rats, mice, and rabbits exposed to unformulated pure red phosphorus for 1 hour Rat 1-hour $LC_{50} = 1.217 \text{ mg/L } (1,217 \text{ mg/m}^3)$ Mouse 1-hour $LC_{50} = 0.856 \text{ mg/L } (856 \text{ mg/m}^3)$ Rabbit 1-hour $LC_{50} = 5.337 \text{ mg/L } (5,337 \text{ mg/m}^3)$ Death, necrosis and inflammation in the larynx and trachea, pulmonary congestion, hemorrhage, edema, pneumonitis,	EPA, 2010	Reported in a secondary source.				
	congestion in liver and kidney (rats, mice guinea pig), cortical necrosis in kidney (mice) Guinea pigs exposed to RP-BR smoke at 120-2.277 mg/L (2,277 mg/m³) for 5-150 minutes. Death, respiratory distress	EPA, 2010	Reported in a secondary source.				

	Red Phosphorus CASRN 7723-14-0						
PROPER	TY/ENDPOINT	DATA	REFERENCE	DATA QUALITY			
		Mild histological changes in the respiratory tract of rabbits and rats (abnormalities in the larynx and trachea, alveolitis, frank pneumonia) exposed to pyrotechnic mixtures containing red phosphorus	Marrs, 1984	Adequate. Histological effects seem to be a result of orthophosphoric acid aerosol.			
		Reversible symptoms of respiratory distress in workers exposed to 0.1-0.7 mg/L (100-700 mg/m ³) red phosphorus smoke for <15 minutes	EPA, 2010	Reported in a secondary source.			
Carcinogenicity		LOW: Estimated not to have potential for					
		listed as a known carcinogen by IARC, I		wever, there no long-term			
	T	carcinogenicity studies were located for	red phosphorus smoke.				
	OncoLogic Results Carcinogenicity (Rat and Mouse) Combined Chronic Toxicity/ Carcinogenicity	Low potential for carcinogenicity. (Estimated)	Expert judgment	Estimated based on expert judgment.			
Genotoxicity		MODERATE: Uncertain potential for n					
		mutation data, genotoxic effects cannot		both chromosomal aberrations and			
		gene mutation assays are required for a	<u> </u>				
	Gene Mutation in vitro	Uncertain potential for mutagenicity. (Estimated)	Expert judgment	Estimated based on expert judgment.			
	Gene Mutation in vivo			No data located.			
	Chromosomal Aberrations <i>in vitro</i>			No data located.			
		Micronucleus test in rat bone marrow polychromatic and normachromatic red blood cells. Weak clastogenic effect in both bone marrow and red blood cells following exposure to 1,000 mg/m³ for 2 weeks.	NRC, 1997; Maine DEP, 2007	Reported in secondary sources.			

Red Phosphorus CASRN 7723-14-0			
PROPERTY/ENDPOINT	DATA	REFERENCE	DATA QUALITY
DNA Damage and Repair			No data located.
Other (Mitotic Gene		· ·	No data located.
Conversion)			
Reproductive Effects	LOW: Estimated not to have potential follocated.	or reproductive effects based on e	xpert judgment. No adequate data
Reproduction/ Developmental Toxicity Screen	Low potential for reproductive effects. (Estimated)	Expert judgment	Estimated based on expert judgment.
Combined Repeated Doswith Reproduction/ Developmental Toxicity Screen	e		No data located.
Reproduction and Fertility Effects	Sprague Dawley rats exposed to RP-BR smoke at 132 or 1,186 mg/m³ 5 days/week for 10 weeks. No dominant lethal or single generation reproductive effects. No effects on testicular toxicity; however, the fixative used to judge histopathology was not clear. NOAEL = not established.	NRC, 1997	Reported in a secondary source; limited details provided on specific reproductive/fertility parameters measured in the study.

Red Phosphorus CASRN 7723-14-0				
PROPERTY/E	ENDPOINT	DATA REFERENCE DATA QUAI		
Developmental Effects		LOW: Estimated not to have potential for developmental effects based on expert judgment. No adequate experimental data were located.		
	roduction/ elopmental Toxicity	-	Expert judgment	Estimated based on expert judgment.
Com with	bined Repeated Dose Reproduction/ elopmental Toxicity	RP-BR smoke at 0.132 or 1.183 mg/L (132 or 1,186 mg/m³) 5 days/week on GD 6-15. No dose-related increases in	NRC, 1997	Reported in a secondary source; reproductive endpoints were not fully evaluated; no information on body weight gain, fertility in adults or viability, survival or lactation indices.
	natal Development natal Development	malformations or variations. Decrease in birth weight.		No data located. No data located.
Neurotoxicity	-	LOW: Estimated not to have potential for phosphorus/butyl rubber (RB-BR) aeros post-exposure.		
	rotoxicity Screening ery (Adult)	Low potential for neurotoxicity. (Estimated) Sprague Dawley rats exposed to RP-BR	Expert judgment NRC, 1997	Estimated based on expert judgment. Reported in a secondary source;
		aerosols at 400–1,200 mg/m ³ 2.25 hour/day, 4 days/week for 4 weeks; increased motor activity with incomplete recovery after 2 weeks (M). LOAEL = 0.4 mg/L		limited details provided.
	elopmental rotoxicity	Phosphorus is classified as a potential developmental neurotoxicant on the Clean Production Action Red List.	Grandjean and Landrigan, 2006	It is unclear if the data pertain to red phosphorus or white phosphorus, which is more toxic.

Red Phosphorus CASRN 7723-14-0			
PROPERTY/ENDPOINT	DATA	REFERENCE	DATA QUALITY
Repeated Dose Effects	LOW: Estimated not to have potential for repeated dose effects based on professional judgment.		
	Experimental toxicity values located are based on inhalation exposure to a pyrotechnic mixture of red		
	phosphorus- and red phosphorus/butyl rubber (RP-BR) smoke and not solely red phosphorous. A LOAEL of		
	0.015 mg/L for the incidence of aggregates of macrophages containing granules in lungs of mice, severe		
	congestion in the lungs of Guinea pigs, renal disease in mice, rats, and guinea pigs has been identified.		
	Low potential for repeated dose effects.	Professional judgment	Estimated based on professional
	(Estimated)		judgment.



Red Phosphorus CASRN 7723-14-0				
PROPERTY/ENDPOINT	DATA	REFERENCE	DATA QUALITY	
PROPERTY/ENDPOINT	Female Portan-strain mice, female Wistar rats and female Dunkin-Hartley guinea pigs exposed to a pyrotechnic mixture of red phosphorus smoke 1 hour/day, 5 days/week for 180 or 200 exposures. Concentrations: 15 and 130 mg/m³ (0.015–0.13 mg/L) Over 50% of mice died in each dose group; 80% of rats died in the high dose group; 38% of guinea pigs died in the low dose group and all died during or immediately after exposure to the high dose (death appeared due to pulmonary congestion). Depressed growth at both doses (mice, rats). Increased incidence of aggregates of macrophages containing granules in the lungs (mice); severe congestion in the lungs (guinea pigs), though no doserelated changes in rat lungs. Other findings: renal disease (mice, rats, guinea pigs), chronic interstitial nephritis (mice, guinea pigs), nephropathy (rats).		Adequate, guideline study.	
	LOAEL = 0.015 mg/L			

Red Phosphorus CASRN 7723-14-0			
PROPERTY/ENDPOINT	DATA	REFERENCE	DATA QUALITY
	Rats (60/group) were exposed to RP-BR smoke at 0, 22, and 165 mg/m ³ (0.022, 0.165 mg/L) for 12 weeks (8 minutes/day, 5 days/week).		Reported in a secondary source; limited study details provided.
	Reddening and swelling of the eyelids that subsided at study termination.		



Red Phosphorus CASRN 7723-14-0				
PROPERTY/ENDPOINT	DATA	REFERENCE	DATA QUALITY	
		NRC, 1997	Reported in a secondary source.	

Red Phosphorus CASRN 7723-14-0			
PROPERTY/ENDPOINT	DATA	REFERENCE	DATA QUALITY
	Sprague-Dawley rats were exposed to RP-BR aerosols at 400-1,200 mg/m³ for 2.25 hour/day, 4 days/week for 4 weeks.	NRC, 1997	Reported in a secondary source; limited study details provided.
	Wheezing, labored breathing (males at high dose); deceased body weight and food consumption that returned to normal during 14-day recovery period;		
	Pulmonary edema (resolved during recovery); terminal bronchial fibrosis (400 mg/m ³) that did not exhibit recovery during the observation period.		
	LOAEL = 0.4 mg/L (based on terminal incidences of bronchial fibrosis)		
	Sprague-Dawley (males only) exposed to RP-BR smoke at 50, 180, 300, 750 and 1,200 mg/m ³ for 13 weeks.	NRC, 1997	Reported in a secondary source.
	Most of the animals died during the first 2 weeks of exposure. Decrease in body weight (750 and 1,200 mg/m³); 10.8%		
	spontaneous death or in moribund state (1,200 mg/m³); congestion/hemorrhage in lungs; terminal bronchiolar fibrosis and		
	erosions of the laryngeal mucosa with deposition of fibrin on the surface. No deaths at 300 mg/m ³ or less.		
	NOAEL: 0.05 mg/L (50 mg/m³) LOAEL: 0.18 mg/L (180 mg/m³) based on incidence of terminal bronchiolar fibrosis		

Red Phosphorus CASRN 7723-14-0				
PROPERTY/ENDPOINT	DATA	REFERENCE	DATA QUALITY	
	Sprague Dawley rats exposed to RP-BR aerosols at 400-1,200 mg/m ³ 2.25 hours/day, 4 days/week for 4 weeks.	NRC, 1997	Reported in a secondary source; limited study details provided.	
	Decreased cholesterol and blood urea (BUN) at (400 mg/m³, female; 750 mg/m³, male). Increased triglycerides (400 mg/m³, female).			
	Female rats exposed to 1,000 mg/m ³ (1 mg/L) had significant decreases in cholesterol and triglycerides and those exposed to 750 mg/m ³ (0.75 mg/L) had decreased BUN after the recovery period.			
	LOAEL = 0.4 mg/L (based on decreased cholesterol and blood urea in female rats)			
Skin Sensitization	LOW: Based on experimental data show	ving a lack of sensitization in guin	ea pigs.	
Skin Sensitization	Not sensitizing, guinea pigs	Maine DEP, 2007	Reported in a secondary source, data are for red phosphorus; limited study details provided.	
Respiratory Sensitization	No data located.		•	
Respiratory Sensitization			No data located.	
Eye Irritation	MODERATE: Exposure to red phospho			
Eye Irritation	May cause corneal injury, rabbit (development of numerous fine blood vessels, dilation)	HSDB, 2011	Reported in a secondary source.	
	Conjunctivitis, rats (1,813 mg/m³ for 180 minutes or 1,128 mg/m³ for 60 minutes) and dogs (1,882 mg/m³ for 240 minutes) Exposure to red phosphorus smoke. Symptoms resolved within 3 days postexposure.	NRC, 1997; EPA, 2010	Reported in secondary sources.	

	Red Phosphorus CASRN 7723-14-0							
PROPERTY/ENI	DPOINT	DATA	REFERENCE	DATA QUALITY				
		Negative, rabbit (100 mg)	NRC, 1997	Reported in a secondary source.				
				Reported in a secondary source.				
		mucous membranes in workers exposed to						
		$0.1-0.7 \text{ mg/L} (100-700 \text{ mg/m}^3) \text{ red}$						
]	phosphorus smoke for <15 minutes						
Dermal Irritation		HIGH: Prolonged contact with red phos	phorus may cause severe skin irri	tation.				
Dermal	Irritation	Negative, guinea pigs (0.5 g on	NRC, 1997	Reported in a secondary source.				
		application site)						
	1	Severe irritation, rabbits	NRC, 1997	Reported in a secondary source.				
		Application of RP-BR residue						
		Prolonged or repeated contact may cause	Maine DEP, 2007	Reported in a secondary source.				
	1	skin irritation						
Endocrine Activity		Estimated not to have potential for endocrine activity based on expert judgment.						
		Low potential for endocrine activity	Expert judgment	Estimated based on expert judgment.				
		(Estimated)						



		Red Phosphorus CASRN 7	7723-14-0			
PROPERTY/ENDP	OINT	DATA	REFERENCE	DATA QUALITY		
Immunotoxicity	phosph	Estimated not to have potential for immunotoxicity based on expert judgment. Exposure to red phosphorus/butyl rubber (RP-BR) aerosols may cause decreases in white blood cell and lymphocyte counts, decreased activity of 5'nucleotides in macrophages, and increased ATP activity.				
Immune S	Eystem Effects Low po (Estimate)		Expert judgment	Estimated based on expert judgment.		
	aerosol	e Dawley rats exposed to RP-BR s at 400–1,200 mg/m³ 2.25 day, 4 days/week for 4 weeks.	NRC, 1997	Reported in a secondary source; limited study details provided.		
		sed white blood cell count in males creased blood lymphocytes in				
		s at 750 mg/m ³ .				
	associa	sed activity of plasma membrane- ted extoenzyme 5'-nucleotidase in phages at 750 mg/m ³ . Decreased				
		e phosphatase in macrophages after recovery period (male).				
	Spragu	e Dawley rats exposed to RP-BR s 2.25 hour/day, 4 days/week for	NRC, 1997	Reported in a secondary source; limited study details provided.		
Tigogy Pigi	hy :	ECOTOXICITY				
ECOSAR Class	Not app	plicable				

		Red Phosphorus CASRN	7723-14-0				
PROPERTY/F	ENDPOINT	DATA	REFERENCE	DATA QUALITY			
Acute Toxicity		LOW: Experimental LC ₅₀ values are his saturation (NES) can be assigned.	gher than the water solubility of t	he test substance; no effects at			
Fish LC ₅₀		96-hour LC ₅₀ = 33 mg/L	ERMA	Reported in a secondary source; limited study details provided. Effect level higher than the water solubility therefore NES can be predicted.			
Daphnid LC ₅₀		$LC_{50} = 10.5 \text{ mg/L}$	ERMA	Reported in a secondary source; limited study details provided. Effect level higher than the water solubility therefore NES can be predicted.			
		48-hour LC ₅₀ = 1,051 mg/L	Maine DEP, 2007	Reported in a secondary source; limited study details provided. Effect level higher than the water solubility therefore NES can be predicted.			
Green Algae EC ₅₀		ECb ₅₀ = 9.5 mg/L	ERMA	Reported in a secondary source; limited study details provided. It is not clear which allotrope of phosphorous was used in this study. Effect level higher than the water solubility therefore NES can be predicted.			
Chronic Aquatic Toxicity	y	LOW: Experimental toxicity value is higher than the water solubility of the test substance; no effects at saturation NES can be assigned.					
Fish ChV		Pimephales promelas 30-day NOEC) = 0.007 mg/L (0.7 μg/L)	ERMA	Reported in a secondary source; limited study details provided. Effect level higher than the water solubility therefore NES can be predicted.			
		ENVIRONMENTAL	FATE				
Transport		The low water solubility, relatively low vapor pressure and estimated K_{oc} of >30,000 indicate that red phosphorus will be relatively immobile in the environment and will partition primarily to soil and sediment.					
He (at	enry's Law Constant tm-m³/mole)			This inorganic compound is not amenable to available estimation methods.			

		Red Phosphorus CASRN	7723-14-0			
PROPERTY/ENDPOINT		DATA	REFERENCE	DATA QUALITY		
	Sediment/Soil Adsorption/Desorption Coefficient – K _{oc}	>30,000 (Estimated)	Professional judgment; EPA, 2011b	Cutoff value for non mobile compounds according to SF assessment guidance. This inorganic compound is not amenable to available estimation methods.		
	Level III Fugacity Model			Not all input parameters for this model were available for it to be run for this inorganic compound.		
Persistence		HIGH: Red phosphorus is estimated to phosphorus is relatively non reactive unred phosphorus will slowly undergo hydeventually convert to phosphine and hyproducts will lead to the formation of plants.	nder typical environmental conditi Irolysis under environmental cond pophosphorous acid. Subsequent (ons. Measured data indicate that litions (<3% in 4 months) and will		
Water	Aerobic Biodegradation			No data located; elemental inorganic materials are outside the domain of the EPI estimation models.		
	Volatilization Half-life for Model River			No data located.		
	Volatilization Half-life for Model Lake			No data located.		
Soil	Aerobic Biodegradation			No data located.		
	Anaerobic Biodegradation			No data located.		
	Soil Biodegradation w/ Product Identification			No data located.		
	Sediment/Water Biodegradation			No data located.		
Air	Atmospheric Half-life			No data located.		

	Red Phosphorus CASRN 7723-14-0						
PROPERT	Y/ENDPOINT	DATA	REFERENCE	DATA QUALITY			
Reactivity	Photolysis	Not a significant fate process (Estimated)	Professional judgment	The substance does not contain functional groups that would be expected to absorb light at environmentally significant wavelengths.			
	Hydrolysis	0.7% after 24 hours, 3.7% after 700 hours (Measured)	Walz and Beard, 2000	These non-guideline studies indicate that hydrolysis will occur slowly under environmental conditions.			
		Red phosphorus conversion rate of 2.7 % over 4 months at room temperature (Measured)	Walz and Beard, 2000; Stuer- Lauridsen et al., 2007				
		Red phosphorus does not dissolve readily in water; atoms on the surface of the amorphous solid react slowly with water initially forming phosphine (7803-51-2) and hypophosphorous acid (6303-21-5). (Measured)	Leisewitz et al., 2001				
Environmental Half-	life			No data located.			
Bioaccumulation		LOW: Due to the large size, water insolution phosphorous has a low potential for biological membranes.					
	Fish BCF	<100 (Estimated)	Professional judgment	Red phosphorus has very low water solubility. It is also a large, amorphous solid and is unlikely to pass through biological membranes.			
	BAF			No data located.			
	Metabolism in Fish			No data located.			

Red Phosphorus CASRN 7723-14-0							
PROPERTY/ENDPOINT DATA REFERENCE DATA QUALITY							
ENVIRONMENTAL MONITORING AND BIOMONITORING							
Environmental Monitoring	No data located.						
Ecological Biomonitoring	No data located.						
Human Biomonitoring	This chemical was not included in the NHA	ANES biomonitoring report (CDC, 2	011).				



Beard, A. Exolit® Red Phosphorus – Environmental Information. Clariant GmbH. Hürth-Knapsack, Germany. 2000.

Brummer, J.; Keely, J.; Munday, T. Kirk-Othmer Encyclopedia of Chemical Technology. *Phosphorus*. Online Posting Date: August 19, **2005**.

Daubert, T.; Danner, R. Physical and thermodynamic properties of pure chemicals: data compilation; design institute for physical property data. American Institute of chemical Engineers. New York, NY: Hemisphere Pub. Corp. **1989.**

CDC (Centers for Disease Control and Prevention). Fourth national report on human exposure to environmental chemicals, updated tables. Department of Health and Human Services. **2011.** http://www.cdc.gov/exposurereport/pdf/Updated_Tables.pdf (accessed on June 10, 2011).

Diskowski, H.; Hofmann, T. Ullmann's Encyclopedia of Industrial Chemistry. *Phosphorus*. New York, NY: John Wiley & Sons. Online Posting Date: June 15, **2000.**

EPA (Environmental Protection Agency). Proposed acute exposure guideline levels (AEGLs) for red phosphorus. United States Environmental Protection Agency, Office of Pollution Pesticides and Toxins (OPPT). **2010**. http://www.epa.gov/oppt/aegl/pubs/red_phosphorus_proposed_mar_2010_v1.pdf

EPA (Environmental Protection Agency). Sustainable Futures. *Using NonCancer Screening within the SF Initiative*. Environmental Protection Agency: Washington D.C. available at: http://www.epa.gov/opptintr/sf/pubs/noncan-screen.htm#systemic as of February 09, **2011a**.

[SF Assessment Guidance] EPA (Environmental Protection Agency). Sustainable Futures Summary Assessment. *Assessment of Discrete Organic Chemicals*. U.S. Environmental Protection Agency: Washington D.C. **2011b**. http://www.epa.gov/oppt/sf/pubs/iad_discretes_092011.pdf

[HPV Assessment Guidance] EPA (Environmental Protection Agency). *Determining the Adequacy of Existing Data*. U.S. Environmental Protection Agency: Washington D.C. **1999**. http://www.epa.gov/hpv/pubs/general/datadeqfn.pdf

EPI (*EPIWIN/EPISUITE*) Estimations Programs Interface for Windows, Version 4.0. U.S. Environmental Protection Agency: Washington D.C. http://www.epa.gov/opptintr/exposure/.

ERMA (Environmental Risk Management Authority). Phosphorus, amorphous (red) New Zealand. http://www.ermanz.govt.nz/search-databases/Pages/ccid-details.aspx?SubstanceID=1732. (Accessed on March 25, **2011**)

ESIS (European chemical Substances Information System). Classification, labeling and packaging of dangerous substances annex VI to regulation (EC) No 1272/2008. [Online] http://ecb.jrc.ec.europa.eu/esis/index.php?PGM=cla (accessed on June 30, 2011).

IUCLID (International Uniform Chemical Information Database). Dataset for phosphorus. European Commission Joint Research Centre. **2000.** http://ecb.jrc.ec.europa.eu/iuclid-datasheet/7723140.pdf

Grandjean, P.; Landrigan, P.J. Developmental neurotoxicity of industrial chemicals. Lancet 2006, 368:2167-2178.

HSDB (Hazardous Substances Data Bank). Phosphorus, elemental (CASRN: 7723-14-0) National Library of Medicine. http://toxnet.nlm.nih.gov/cgi-bin/sis/search/f?./temp/~vrSOqf:1. (Accessed on March 19, **2011**)

Kelly, P. Encyclopedia of inorganic chemistry. *Phosphorus: Inorganic Chemistry*. New York, NY: John Wiley & Sons. Online Posting Date: March 15, **2006.**

Leisewitz, A., Kruse, H.; Schramm. E. Substituting environmentally relevant flame retardants: assessment fundamentals. Results and summary overview. June **2001.** http://www.oekorecherche.de/english/berichte/volltext/Flame%20Retardants.pdf.

Lide, D.R, ed. CRC Handbook of Chemistry and Physics, 88th edition. Boca Raton, FL: CRC Press Taylor & Francis, 2008.

Maine DEP. Decabromodiphenyl ether flame retardant in plastic pallets. A safer alternatives assessment. Prepared for: Maine Department of Environmental Protection. By: Pure Strategies, Inc. Gloucester, MA, **2007.**

Marrs TC. Histological changes produced by exposure of rabbits and rats to smokes produced from red phosphorus, *Toxicol. Lett.* **1984,** 21:141-146.

Marrs, T.C., Colgrave, H.; Edginton, J.; et al. The toxicity of a red phosphorus smoke after repeated inhalation. *J. Haz. Mat.* **1989**, 22:269-282.

O'Neil, M., eds. *e-Merck Index*. 14th ed. Basic Search. Whitehouse Station, NJ: Merck & Co., Inc. **2010**. https://themerckindex.cambridgesoft.com/TheMerckIndex/index.asp as of July 1, 2011.

NRC (National Research Council). Toxicity of military smokes and obscurants, Volume 1. Committee on Toxicology, Commission on Life Sciences, National Research Council. **1997**. http://www.nap.edu/catalog/5582.html.

RTECS. Registry of Toxic Effects of Chemical Substances (RTECS). National Institute for Occupational Safety and Health (NIOSH).

Spanggord, R.; Podoll, R.; Rewick, R.; et al. Environmental fate of white phosphorus/felt and red phosphorus/butyl rubber military screening smokes. Phase 1. Literature review. Menlo Park, CA: SRI International **1983.**

Sigma-Aldrich Material Safety Data Sheet (MSDS) for Phosphorus, red. http://www.sigmaaldrich.com/ (accessed on June 30, 2011).

Stuer-Lauridsen, F.; Cohr, K-H.; Andersen, T. Health and environmental assessment of alternatives to Deca-BDE in electrical and electronic equipment. Danish Environmental Protection Agency. February **2007.** http://www2.mst.dk/Udgiv/publications/2007/978-87-7052-351-6/pdf/978-87-7052-352-3.pdf.

Walz, R.; Beard, A. Chemical Behaviour of Red Phosphorus in Water. Clariant GmbH. Sulzbach, Germany. 2000.

Resorcinol Bis-Diphenylphosphate

Screening Level Hazard Summary

This table only contains information regarding the inherent hazards of flame retardant chemicals. Evaluation of risk considers both the hazard and exposure associated with substance including combustion and degradation byproducts. The caveats listed in the legend and footnote sections must be taken into account when interpreting the hazard information in the table below.

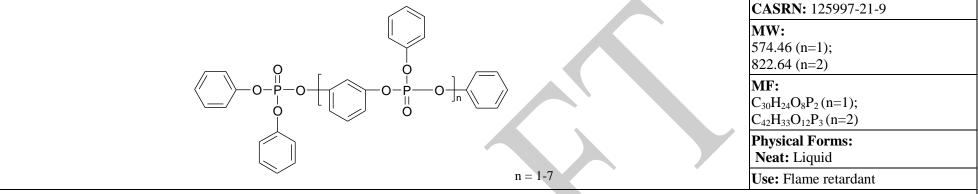
VL = Very Low hazard L = Low hazard M = Moderate hazard H = High hazard VH = Very High hazard — Endpoints in colored text (<math>VL, L, M, H, and VH) were assigned based on empirical data. Endpoints in black italics (VL, L, M, H, and VH) were assigned using values from estimation software and professional judgment.

‡ The highest hazard designation of any of the oligomers with MW <1,000.

§ Based on analogy to experimental data for a structural similar compound.

- Cy					I	Human	Health	Effect	S	>			Aqu Toxi	atic city	Environ Fat	
Chemical	CASRN	Acute Toxicity	Carcinogenicity	Genotoxicity	Reproductive	Developmental	Neurological	Repeated Dose	Skin Sensitization	Respiratory Sensitization	Eye Irritation	Dermal Irritation	Acute	Chronic	Persistence	Bioaccumulation
Resorcinol Bis- Diphenylphosphate	125997-21-9	L	M [§]	L	L	VL	<i>M</i> [§]	M	L		L	VL	VH	H^{\ddagger}	M	H^{\ddagger}

Resorcinol Bis-Diphenylphosphate



SMILES: c1ccccc1OP(Oc2ccccc2)(=O)Oc3cccc(c3)OP(=O)(Oc4cccc4)Oc5ccccc5 (CASRN 57583-54-7; n=1); c1(OP(=O)(Oc2cccc2)Oc2cccc2)cc(OP(=O)(Oc2cc(OP(=O)(Oc3ccccc3)Oc3ccccc3)Oc2cccc2)Oc2cccc2)ccc1 (CASRN 98165-92-5; n=2)

Synonyms: Phosphoric trichloride, polymer with 1,3-benzenediol, phenyl ester (TSCA Inventory); Fyrolflex RDP; Plamtar-RDP; RBBPP; Reofos RDP; Resorcinol bis (biphenyl phosphate); Phosphoric acid, 1,3-phenylene tetraphenyl ester; Phosphorous oxychloride, reaction product with resorcinol and phenol; Resorcinol bis-diphenylphosphate; Tetraphenyl resorcinol diphosphate

Chemical Considerations: This alternative is a polymer; the n=1 and n=2 oligomers are those with a MW <1,000. EPI v4.0 was used to estimate physical/chemical and environmental fate values due to an absence of experimental data. The higher MW oligomers are anticipated to behave similar to the oligomer where n=2.

The material used by industry for flame retardant applications is most likely the polymeric material with CAS number 125997-21-9, although the CAS number for the discrete organic where n=1, 57583-54-7 (Phosphoric acid, P,P'-1,3-phenylene P,P,P',P'-tetraphenyl ester (TSCA Inventory) has been used interchangeably with 125997-21-9 in the publicly available literature.

Polvmeric: Yes

Oligomers: The major component of this polymer is the oligomer where n=1, which typically comprises 95-99% of the mixture (U.S. EPA, 2010). The balance is made up of higher oligomers (n=2, 3, etc.) and a triphenyl phosphate impurity (1-5% w/w).

Metabolites, Degradates and Transformation Products: Phenol, resorcinol and diphenyl phosphate

Analog: Aryl phosphates and other confidential analogs

Endpoint(s) using analog values: Reproductive Effects; Carcinogenicity;

Neurotoxicity; and Repeated Dose Effects

Analog Structure: The analogs are structural classes or confidential and cannot be suitably represented here.

Structural Alerts: Organophosphates, neurotoxicity (U.S. EPA, 2011a).

Risk Phrases: Not classified by Annex I Directive 67/548/EEC & IUCLID (Pakalin et al., 2007).

Hazard and Risk Assessments: Risk assessment completed for resorcinol bis-diphenylphosphate by Washington State in 2006 (Laflamme, 2006).

U.S. EPA TSCA Regulatory Status: 125997-21-9 is listed on the non-confidential TSCA Inventory and is a commenced Premanufacture Notice substance. This chemical is exempt from reporting under the Chemical Data Reporting rule (CDR). 57583-54-7 is not listed on the non-confidential TSCA Inventory.



	Resorcinol Bis-Diphenylphosphate	CASRN 125997-21-9	
PROPERTY/ENDPOINT	DATA	REFERENCE	DATA QUALITY
	PHYSICAL/CHEMICAL P	ROPERTIES	
Melting Point (°C)	-12 (Measured)	Akzo Nobel, 1998; Bayer, 2002; Weil, 2001; Supresta, 2011	The reported values are for the pour point of the commercial polymeric
	-13 (Measured)	Great Lakes, 2003	mixture, which is a liquid at room
	-16.7 (Measured)	Akzo Nobel, 1998	temperatures.
Boiling Point (°C)	300 (Measured)	UBA, 2001a, 2003	Decomposition may occur before the
	>300 (Measured)	Akzo Nobel, 1998; Bayer, 2002; UBA, 2001b; Supresta, 2011	boiling point is reached.
	>300 decomposes (Measured)	UBA, 2001b; Great Lakes, 2003	
	370 decomposes (Measured)	Supresta, 2011	
	>400 decomposes (Measured)	Bayer, 2002	
	38 at 138 Pa (Measured)	UBA, 2001a; 2001b, 2003	
Vapor Pressure (mm Hg)	1.9x10 ⁻⁵ at 20°C (Measured)	EPA, 2010	The reported experimental data is for
	0.007 at 38°C (Measured)	UBA, 2001a, 2001b, 2003	the commercial polymeric mixture.
	0.28 (Measured)	Supresta, 2011	
	<0.075 at 38°C (Measured)	IUCLID, 2001	
Water Solubility (mg/L)	1.05 mg/L at 20°C (measured)	EPA, 2010	The reported experimental data is for the commercial polymeric mixture.
Log K _{ow}	4.93 (Measured)	EPA, 2010; Wildlife International Ltd., 2003	The reported experimental data is for the commercial polymeric mixture.
	4.9 (Measured)	ICL Industrial, 2009	
Flammability (Flash Point)	>230°C (Measured)	ICL Industrial, 2009	Adequate.
	>240°C (Measured)	Chang Chun	
	302°C (Measured)	Bayer, 2002	
Explosivity	Not explosive (Measured)	IUCLID, 2001; ICL Industrial, 2009	Insufficient study details to assess the quality of this value.
Pyrolysis			No data located.

		Resorcinol Bis-Diphenylphosphate C.	ASRN 125997-21-9			
PROPE	ERTY/ENDPOINT	DATA	REFERENCE	DATA QUALITY		
рН			Professional judgment	This polymer does not contain functional groups that would be expected to ionize.		
pK _a			Professional judgment	This polymer does not contain functional groups that would be expected to ionize.		
		HUMAN HEALTH EFF				
Toxicokinetics		Poor absorption is predicted for low M	W fractions for all routes of expos			
Dermal Absorptio				No data located.		
Absorption, Distribution, Metabolism & Excretion	Oral, Dermal or Inhaled	Poor absorption is expected for low MW fractions for all routes of exposure.	Professional judgment	Based on closely related confidential analogs with similar structures, functional groups, and physical/chemical properties.		
Acute Mammalian	n Toxicity	LOW: Based on an oral $LD_{50} > 5,000$ mg/kg-bw and a dermal $LD_{50} > 2,000$ mg/kg-bw in rats. The acute inhalation study in rats produced no deaths at the highest dose tested. The LC_{50} of >4.14 mg/L could not be used to evaluate the hazard designation because it is uncertain at which dose the LC_{50} would occur; the criteria threshold for LOW is 5 mg/L for mists. Though unlikely, it is uncertain if the LC_{50} could occur between 4.15 mg/L and 5.0 mg/L (a MODERATE hazard designation).				
Acute Lethality	Oral	Rat Oral LD ₅₀ >5,000 mg/kg-bw	EPA, 2010	Guideline study reported in a secondary source. Data are for the commercial polymeric mixture.		
	Dermal	Rat Dermal LD ₅₀ >2,000 mg/kg-bw	EPA, 2010	Guideline study reported in a secondary source. Data are for the commercial polymeric mixture.		

		Resorcinol Bis-Diphenylphosphate CASRN 125997-21-9						
PROPE	ERTY/ENDPOINT	DATA	REFERENCE	DATA QUALITY				
	Inhalation	Rat Inhalation (aerosol, nose-only) LC ₅₀ >4.14 mg/L	EPA, 2010	The study is a quality guideline study reported in a secondary source; It cannot be used to determine a hazard designation because there were no effects at the highest concentrations tested (4.14 mg/L); From this data, it cannot be determined if effects happened at 4.15 mg/L (MODERATE) or at a concentration that can be considered LOW; therefore, this study cannot be used to determine a hazard designation.				
Carcinogenicity		MODERATE: Estimated to have uncert	ain potential for carcinogenicity					
		analogs and professional judgment.						
	OncoLogic Results			Structure could not be evaluated by OncoLogic.				
	Carcinogenicity (Rat and Mouse)	Uncertain potential for oncogenicity (Estimated by analogy)	Professional judgment	Estimated by analogy to aryl phosphates.				
	Combined Chronic Toxicity/ Carcinogenicity			No data located.				
Genotoxicity		LOW: Resorcinol bis-diphenylphosphat and did not produce an increase in micr		r chromosomal aberrations in vitro				
	Gene Mutation in vitro	Negative in Salmonella typimurium (strains not indicated) with and without metabolic activation at concentrations up to 5,000 µg/plate. No cytotoxicity was evident.	Pakalin et al., 2007; EPA, 2010	Guideline study. Data are for the commercial polymeric mixture.				
		Negative in <i>Escherichia coli</i> (strains not indicated) with and without metabolic activation at concentrations up to 5,000 µg/plate. No cytotoxicity was evident.	Pakalin et al., 2007; EPA, 2010	Guideline study. Data are for the commercial polymeric mixture.				

Resorcinol Bis-Diphenylphosphate CASRN 125997-21-9						
PROPE	RTY/ENDPOINT	DATA	REFERENCE	DATA QUALITY		
	Gene Mutation in vivo			No data located.		
	Chromosomal Aberrations	Negative in chromosomal aberration test	Pakalin et al., 2007; EPA, 2010	Guideline study. Data are for the		
	in vitro	(cultured human lymphocytes) with and		commercial polymeric mixture.		
		without metabolic activation at				
		concentrations up to 625 μg/mL.				
		Cytotoxicity data not indicated.	D 1 11	C 11 P C 1		
	Chromosomal Aberrations	Negative in mammalian erythrocyte	Pakalin et al., 2007; EPA, 2010	Guideline study. Data are for the		
	in vivo	micronucleus test (swiss mice) following		commercial polymeric mixture.		
	DNA Damaga and Danain	a single oral dose of 5,000 mg/kg-bw.	· ·	No data located		
	DNA Damage and Repair			No data located.		
	Other (Mitotic Gene Conversion)			No data located.		
Reproductive Effect	· /	LOW: Experimental data for resorc	inal his dinhanylphosphata inc	licata na advarsa affacts an		
Reproductive Life		reproductive performance or fertility				
		tested) in a two generation dietary st				
		based on analogy to confidential ana		chuai for reproductive toxicity		
	Reproduction/	based on analogy to confidential ana	log.			
	Developmental Toxicity					
	Screen			No data located.		
	Combined Repeated Dose					
	with Reproduction/					
	Developmental Toxicity					
	Screen			No data located.		

	Resorcinol Bis-Diphenylphosphate CASRN 125997-21-9					
PROPERTY/ENDPOINT	DATA	REFERENCE	DATA QUALITY			
Reproduction and Fertility Effects	Two generation dietary reproduction study in rats. Sprague-Dawley rats (30/sex/dose) were fed 0, 50, 500, or 1,000 mg/kg/day resorcinol bisdiphenylphosphate in the diet for 10 weeks. No clinical signs of toxicity. No effects on litter survival. No adverse effects on any reproductive or fertility parameter measured. No treatment-related lesions in any reproductive organ. NOAEL (parental systemic and reproductive toxicity) = ~ 1,000 mg/kg bw/day LOAEL: not established as highest concentration tested did not produce adverse effects.	Pakalin et al., 2007; EPA, 2010	Guideline study. Data are for the commercial polymeric mixture.			
	Potential for reproductive toxicity; no pregnancies (1,000 mg/kg/day); reduced litter size and weight (250 mg/kg/day) NOEL = 50 mg/kg-day LOEL = 205 mg/kg/day (Estimated by analogy)	Professional judgment; Confidential study	Estimated by analogy to confidential analog.			
Developmental Effects	VERY LOW: Resorcinol bis-diphenylphosphate had no toxic or teratogenic/developmental effects at doses up to 1,000 mg/kg-day (highest dose tested) in an oral gavage study in rabbits.					
Reproduction/ Developmental Toxicity Screen	to 1,000 mg/kg-day (mgnest dose tested)	m an orai gavage study in rabbit	No data located.			

Resorcinol Bis-Diphenylphosphate CASRN 125997-21-9				
PROPERTY/ENDPOINT	DATA	REFERENCE	DATA QUALITY	
Combined Repeated Dose with Reproduction/ Developmental Toxicity Screen	Developmental oral gavage study in rabbits. Pregnant New Zealand white rabbits (27/group) were dosed with 200 or 1,000 mg/kg resorcinol bisdiphenylphosphate by oral gavage on GD 6-28. No clinical signs of toxicity. No adverse effects on maternal food consumption, body weight gain or organ weights. No adverse effects on fetal body weights, viability, or any developmental endpoint measured. NOAEL (maternal and developmental toxicity) = 1,000 mg/kg LOAEL: not established as highest concentration tested did not produce adverse effects	EPA, 2010	Guideline study reported in a secondary source. Data are for the commercial polymeric mixture.	

	Resorcinol Bis-Diphenylphosphate CASRN 125997-21-9				
PROPERTY/F	ENDPOINT	DATA	REFERENCE	DATA QUALITY	
		Two generation dietary reproduction study in rats. Sprague-Dawley rats (30/sex/dose) were fed 0, 50, 500, or 1,000 mg/kg/day resorcinol bisdiphenylphosphate in the diet for 10 weeks. Vaginal opening and preputial separation were delayed at 500 and 1,000 mg/kg, but effect was considered secondary to reduction of body weight in F ₁ generation during week 1 (treated animals had decreased body weights compared to controls during week 1, reportedly due to an initial aversion to taste of diet). NOAEL (parental systemic and developmental toxicity) = ~ 1,000 mg/kg bw/day LOAEL: not established as highest concentration tested did not produce adverse effects.	Pakalin et al., 2007; EPA, 2010	Guideline study. Data are for the commercial polymeric mixture.	
	atal Development			No data located.	
	natal Development			No data located.	
Neurotoxicity		MODERATE: Estimated to have potent	ial for delayed neurotoxicity base	ed on analogy to aryl phosphate	
		analogs and professional judgment.			
	otoxicity Screening	Potential for delayed neurotoxicity	Professional judgment	Estimated based on analogy to aryl	
Batte	ery (Adult)	(Estimated by analogy)		phosphates.	

Resorcinol Bis-Diphenylphosphate CASRN 125997-21-9							
PROPERTY/ENDPOINT	DATA	DATA REFERENCE DATA QUALITY					
Repeated Dose Effects	MODERATE: Experimental data for resorcinol bis-diphenylphosphate reported alveolar histiocytosis in rats following a 4-week inhalation exposure to 0.5 mg/L aerosol (NOAEL = 0.1 mg/L). The criteria threshold for a low hazard designation is 0.2 mg/L for mists based on 90-day repeated dose studies; guidance values are tripled for 28-day study evaluations making the MODERATE hazard range from 0.06 – 0.6 mg/L No other exposure-related gross or microscopic pathology was identified in any organ. There is also potential for liver toxicity based on a confidential analog, though no effects occurred at 300 mg/kg/day for that analog (higher than the criteria threshold for a low hazard designation).						
Repeated dose effects	28-day oral study, rats Potential for liver toxicity. NOEL = 300 mg/kg/day (Estimated based on analogy)	Professional judgment; Confidential study	Estimated based on analogy to confidential analog.				

Resorcinol Bis-Diphenylphosphate CASRN 125997-21-9				
PROPERTY/ENDPOINT	DATA	REFERENCE	DATA QUALITY	
	In a 4-week inhalation study Sprague-Dawley rats (10/sex/group) were exposed (aerosol, nose only) to 0, 100, 500 or 2,000 mg/m³ (0, 0.1, 0.5, or 2 mg/L) resorcinol bis-diphenylphosphate. No deaths or clinical signs of toxicity. Decreased body weight and food consumption in males and significant inhibition of plasma cholinesterase in females at 2,000 mg/m³. White foci in the lungs at 2,000 mg/m³ and alveolar histiocytosis at 500 and 2,000 mg/m³. Although lung changes are relevant, they were not considered to be a reflection of a specific toxic response to resorcinol bis-diphenylphosphate; these changes are characteristic of exposure to noncytotoxic water-insoluble materials. No other gross or microscopic pathology in any organ. NOAEC: 100 mg/m³ (0.1 mg/L) LOAEC: 500 mg/m³ (0.5 mg/L) based on alveolar histiocytosis	EPA, 2010	Guideline study reported in a secondary source. Data are for the commercial polymeric mixture.	
Skin Sensitization	LOW: Estimated to not have potential for		• •	
Skin Sensitization	No potential for skin sensitization (Estimated)	Expert judgment	Estimated by expert judgment.	
Respiratory Sensitization	No data located.			
Respiratory Sensitization			No data located.	
Eye Irritation	LOW: Resorcinol bis-diphenylphosphat	e produced mild irritation in rab	bit eyes; however, clearing occurred	
	within 24 hours.			

Resorcinol Bis-Diphenylphosphate CASRN 125997-21-9				
PROPERTY/ENDPOINT	REFERENCE	DATA QUALITY		
Eye Irritation	Rabbit, minimally irritating. 0.1 ml instilled into the left eyes of 3 rabbits produced slight conjunctival redness and chemosis that was reversible by 24 hours.	EPA, 2010	Guideline study reported in a secondary source. Data are for the commercial polymeric mixture.	
Dermal Irritation	VERY LOW: Resorcinol bis-diphenylpl	hosphate was not a dermal irritar	nt in rabbits.	
Dermal Irritation	Rabbit, not irritating	EPA, 2010	Guideline study reported in a secondary source. Data are for the commercial polymeric mixture.	
Endocrine Activity No data located.				
			No data located.	



	Resorcinol Bis-Diphenylphosphate CASRN 125997-21-9			
PROPERTY/ENDPOINT	DATA	REFERENCE	DATA QUALITY	
Immunotoxicity	Resorcinol bis-diphenylphosphate had no effect on immunological parameters at doses up to 5,000 mg/kg-c			
	(highest dose tested) in an oral gavage st			
Immune System Effects	Negative, oral gavage study in mice. Female B6C3F1 mice (50/group) were exposed via oral gavage to 0, 500, 1,500, or 5,000 mg/kg-day resorcinol bisdiphenylphosphate for 28 days. No deaths, clinical signs of toxicity, or effects on body or organ weights. No adverse histopathological changes or necropsy findings. No treatment-related changes in peritoneal cell numbers or cell types, peritoneal macrophage phagocytic activity or host susceptibility to infection. No adverse effect on splenic natural killer cell activity, lymphocyte blastogenesis, or antibody-forming cell function. There were significant decreases in erythrocyte cholinesterase activity and plasma pseudocholinesterase activity in all dose groups, but both enzyme activities returned to control levels at the end of the 60 day recovery period. NOAEL: 5,000 mg/kg-day LOAEL: not established, as highest dose	EPA, 2010	Guideline study reported in a secondary source. Data are for the commercial polymeric mixture.	
	tested did not produced adverse effects.			
ECOSAR Class	Ectors Estars (phosphota)			
Acute Toxicity	Esters; Esters (phosphate) VERY HIGH: Based on measured EC_{50} values for daphnia. Measured values for fish and algae are higher than the water solubility limit, suggesting no effects at saturation (NES).			

	Resorcinol Bis-Diphenylphosphate CASRN 125997-21-9			
PROPERTY/ENDPOINT	DATA	REFERENCE	DATA QUALITY	
Fish LC ₅₀	Brachydanio rerio 96-hour $LC_{50} = 12.3$ mg/L	EPA, 2010	Guideline study reported in a secondary source (OECD Guide-line 203). Data are for the commercial polymeric mixture. Given that the reported value is greater than the water solubility, NES were observed for this endpoint.	
Daphnid LC ₅₀	Dapnhia magna 48-hour EC ₅₀ = 0.7 mg/L	EPA, 2010	Guideline study reported in a secondary source (U.S. EPA OPPTS 850.1010). Data are for the commercial polymeric mixture.	
Other Freshwater Invertebrate LC ₅₀	Mysid shrimp 96-hour $LC_{50} = 0.005 \text{ mg/L}$ Mysid shrimp 96-hour $LC_{50} = 5.16 \times 10^{-5}$ mg/L ECOSAR: Esters	EPÍ	Estimates were performed on representative components of the polymer that have a MW <1,000.	
	Mysid shrimp 96-hour LC ₅₀ = 5.16x10 ⁻⁵ mg/L ECOSAR: Esters	EPI	Estimates were performed on representative components of the polymer that have a MW < 1,000.	
Green Algae EC ₅₀	Pseudokirchneriella subcapitata 72-hour $EC_{50} = 48.6 \text{ mg/L}$	EPA, 2010	Guideline study reported in a secondary source (OECD 201). Data are for the commercial polymeric mixture. Given that the reported value is greater than the water solubility, NES was observed for this endpoint.	
Chronic Aquatic Toxicity	HIGH: Based on an estimated ChV valuing/L for fish.	ne for the n = 1 oligomer (phosph	ate esters ECOSAR class) of 0.0093	
Fish ChV	32/33-d ChV = 0.00155 mg/L (n=1) ECOSAR: Esters	EPI	Estimates were performed on representative components of the polymer that have a MW <1,000; data are for the n=1 oligomer.	

	Resorcinol Bis-Diphenylphosphate CASRN 125997-21-9			
PROPERTY/ENDPOINT	DATA	REFERENCE	DATA QUALITY	
	32/33-d ChV = 3.27x10 ⁻⁵ mg/L (n=2) ECOSAR: Esters	EPI	Estimates were performed on representative components of the polymer that have a MW <1,000; data are for the n=2 oligomer; NES are estimated for representative component of the polymer with a MW <1,000.	
	ChV = 0.00093 mg/L (n=1) ChV = 8.53x10 ⁻⁶ mg/L (n=2) ECOSAR: phosphate esters	EPI	Estimates were performed on oligomers of the polymeric mixture that have a MW <1,000; NES are	
			estimated for the n=2 and higher oligomers.	
	ChV = 8.53x10 ⁻⁶ mg/L (n=2) ECOSAR: phosphate esters	EPI	Estimates were performed on oligomers of the polymeric mixture that have a MW <1,000; NES are estimated for the n=2 and higher	
D. I. CLOW	21 1 (11) 0210 (1 (1)	TON.	oligomers.	
Daphnid ChV	21-day ChV = 0.010 mg/L (n=1) ECOSAR: Esters	EPI	Estimates were performed on oligomers of the polymeric mixture that have a MW <1,000; NES are estimated for the n=2 and higher oligomers.	
	21-day ChV = 0.000145 mg/L (n=2) ECOSAR: Esters	EPI	Estimates were performed on oligomers of the polymeric mixture that have a MW <1,000; NES are estimated for the n=2 and higher oligomers.	
	ChV = 0.004 mg/L (n=1) ChV = 3.27x10 ⁻⁵ mg/L (n=2) ECOSAR: phosphate esters	EPI	Estimates were performed on oligomers of the polymeric mixture that have a MW <1,000; NES are estimated for the n=2 and higher oligomers.	

	Resorcinol Bis-Diphenylphosphate CASRN 125997-21-9			
PROPERTY/ENDPOINT	DATA	REFERENCE	DATA QUALITY	
	ChV = 3.27x10 ⁻⁵ mg/L (n=2) ECOSAR: phosphate esters	EPI	Estimates were performed on oligomers of the polymeric mixture that have a MW <1,000; NES are estimated for the n=2 and higher oligomers.	
Saltwater Invertebrate ChV	Mysid shrimp 96-hour $LC_{50} = 4.79 \times 10^{-6}$ mg/L (n=1) Mysid shrimp 96-hour $LC_{50} = 1.61 \times 10^{-10}$ mg/L (n=2) ECOSAR: Esters	EPI	Estimates were performed on oligomers of the polymeric mixture that have a MW <1,000; NES are estimated for the n=2 and higher oligomers.	
	Mysid shrimp 96-hour LC ₅₀ = 1.61x10 ⁻¹⁰ mg/L (n=2) ECOSAR: Esters	EPI	Estimates were performed on oligomers of the polymeric mixture that have a MW <1,000; NES are estimated for the n=2 and higher oligomers.	
Green Algae ChV	ChV = 0.023 mg/L (n=1) ECOSAR: Esters	EPI	Estimates were performed on oligomers of the polymeric mixture that have a MW <1,000; NES are estimated for the n=1 and higher oligomers.	
	ChV = 0.00116 mg/L (n=2) ECOSAR: Esters	EPI	Estimates were performed on oligomers of the polymeric mixture that have a MW <1,000; NES are estimated for the n=2 and higher oligomers.	
	ChV = 0.166 mg/L (n=1) $ChV = 3.39 \times 10^{-5} \text{ mg/L (n=2)}$ ECOSAR: phosphate esters	EPI	Estimates were performed on oligomers of the polymeric mixture that have a MW <1,000; NES estimated for the n=2 and higher oligomers.	

Resorcinol Bis-Diphenylphosphate CASRN 125997-21-9			
PROPERTY/ENDPOINT	DATA	REFERENCE	DATA QUALITY
	ChV = 3.39x10 ⁻⁵ mg/L (n=2) ECOSAR: phosphate esters	EPI	Estimates were performed on oligomers of the polymeric mixture that have a MW <1,000; NES estimated for the n=2 and higher oligomers.
Earthworm Subchronic Toxicity	14-day $LC_{50} = 135.164$ mg/L (n=1) 14-day $LC_{50} = 25.935$ mg/L (n=2) ECOSAR: Esters	EPI	Estimates were performed on oligomers of the polymeric mixture that have a MW <1,000; data are for the n=1 oligomer.
	14-day LC ₅₀ = 25.935 mg/L (n=2) ECOSAR: Esters	EPI	Estimates were performed on oligomers of the polymeric mixture that have a MW <1,000.
	ENVIRONMENTAL	FATE	
Transport	The environmental fate is described for commercial product. Based on the Leve data, resorcinol bis-diphenylphosphate diphenylphosphate is expected to be im diphenylphosphate through soil to groun Estimated volatilization half-lives indicated surface is also not expected based of diphenylphosphate is expected to exist a Particulates may be removed from air laproduct are anticipated to behave simil	el III fugacity models incorporating is expected to partition primarily mobile in soil based on its estimated and water is not expected to be an itate that it will be non-volatile from its vapor pressure. In the atmost solely in the particulate phase, based y wet or dry deposition. The high arrly to that described above.	ng the located experimental property to soil and sediment. Resorcinol bised K _{oc} . Leaching of resorcinol bisemportant transport mechanism. In surface water. Volatilization from phere, resorcinol bised on its estimated vapor pressure. Her MW components of the commercial
Henry's Law Constant (atm-m³/mole)	<10 ⁻⁸ (Estimated for n=1 and n=2)	EPI; EPA, 2011b	Cutoff value for non volatile compounds according to SF assessment guidance. Higher MW components are also expected to have Henry's Law Constant values below this cutoff.
$\begin{tabular}{ll} Sediment/Soil \\ Adsorption/Desorption \\ Coefficient-K_{oc} \\ \end{tabular}$	>30,000 (Estimated for n=1 and n=2)	EPI; EPA, 2011b	Cutoff value for non mobile compounds according to SF assessment guidance. Higher MW components are also expected to have $K_{\rm oc}$ values above this cutoff.

	Resorcinol Bis-Diphenylphosphate CASRN 125997-21-9				
PROPERT	TY/ENDPOINT	DATA	REFERENCE	DATA QUALITY	
	Level III Fugacity Model	Air = <1% (Estimated for n=1) Water = 1% Soil = 40% Sediment = 59% Air = <1% (Estimated for n=2) Water = 1% Soil = 42% Sediment = 57%	EPI	Estimates were performed on representative components of the polymer.	
Persistence		MODERATE: Moderate persistence is enbiodegradation studies that indicate the process commercial mixture was determined to be 84/449/EEC, C.6 "Biotic degradation - the and after 56 days, 66% biodegradation of do not contain chromophores that absorbsusceptible to direct photolysis by sunligible oligomers are estimated to be 6.1 (n=1) a particulate phase in air. Additionally, resolved under neutral and acidic conditional cond	potential for biodegradation of the inherently biodegradable using the Closed Bottle test" test. After 2 ccurred. Resorcinol bis-diphenyl to at wavelengths >290 nm, and the theory of t	the commercial polymeric mixture. The general the guidelines of Directive to the guidelines of Directive to days, 37% biodegradation occurred phosphate oligomers (n=1 and n=2) herefore, are not expected to be esorcinol bis-diphenylphosphate of are expected to exist primarily in the	
Water	Aerobic Biodegradation	37% degradation after 28 days; 66% degradation after 56 days Using Directive 84/449/EEC, C.6 (Measured) inherent biodegradation, 2.7 mg/L of compound in activated sludge	IUCLID, 2001	The data is for the commercial polymeric mixture (CASRN 125997-21-9).	
	Volatilization Half-life for Model River	>1 year (Estimated for n=1 and n=2)	EPI	Based on the magnitude of the estimated Henry's Law Constant.	
	Volatilization Half-life for Model Lake	>1 year (Estimated for n=1 and n=2)	EPI	Based on the magnitude of the estimated Henry's Law Constant.	
Soil	Aerobic Biodegradation			No data located.	
	Anaerobic Biodegradation	Not probable (Anaerobic-methanogenic biodegradation probability model for n=1 and n=2)	EPI		

	Resorcinol Bis-Diphenylphosphate CASRN 125997-21-9			
PROPE	RTY/ENDPOINT	DATA	REFERENCE	DATA QUALITY
	Soil Biodegradation with Product Identification			No data located.
	Sediment/Water Biodegradation			No data located.
Air	Atmospheric Half-life	6.1 hours (Estimated for n=1) 4.1 hours (Estimated for n=2)	EPI	
Reactivity	Photolysis	Not a significant fate process (Estimated for n=1 and n=2)	Boethling and Mackay, 2000; Professional judgment	The substance does not contain functional groups that would be expected to absorb light at environmentally significant wavelengths.
	Hydrolysis	Half-life = 320 days at pH 7 Half-life = 32 days at pH 8 Half-life = 3 days pH 9 (Estimated for n=1) Half-life = 240-320 days at pH 7 Half-life = 24-32 days at pH 8 Half-life = 2-3 days pH 9 (Estimated for n=2)	EPI	
		Half-life = 11 days (20°C; pH 4) Half-life = 17 days (20°C; pH 7) Half-life = 21 days (20°C; pH 9) OECD 111 (Measured)	IUCLID, 2001	Inadequate. Although reported as a guideline study, phosphate esters as a chemical class have been observed to hydrolyze more rapidly under basic pHs then under neutral or acidic conditions. The reported half-lives do not follow this trend, and are therefore suspect.
Environmental Hal	f-life	>180 days (Estimated for n=1 and n=2)	EPI; PBT Profiler	Half-life estimated for the predominant compartment, as determined by EPI and the PBT Profiler methodology.

Resorcinol Bis-Diphenylphosphate CASRN 125997-21-9										
PROPER	RTY/ENDPOINT	DATA	REFERENCE	DATA QUALITY						
Bioaccumulation		HIGH: The estimated BCF value for the n=1 component has high potential for bioaccumulation. The higher MW oligomers that may be found in this mixture (n=2, 3, 4) are expected to have moderate or low potential for bioaccumulation based on their large size and low solubility according to the Sustainable Futures (SF) polymer assessment guidance (U.S. EPA, 2010).								
	Fish BCF	1,300 (Estimated for n=1) 59 (Estimated for n=2)	EPI							
	BAF	81 (Estimated for n=1) 7 (Estimated for n=2)	ЕРІ							
	Metabolism in Fish			No data located.						
ENVIRONMENTAL MONITORING AND BIOMONITORING										
Environmental Mon	itoring	No data located.								
Ecological Biomonitoring		No data located.	No data located.							
Human Biomonitori	ng	This chemical was not included in the biomonitoring report (CDC, 2011).								



Akzo Nobel (Akzo Nobel Functional Chemicals). Akzo Nobel. Fyrolflex RDP technical data sheet. December 1, 1998.

Bayer. Disflammoll RDP Material Safety Data Sheet, MSDS No. 821601/05. February 4, 2002.

Boethling, R. S.; Mackay, D. *Handbook of property estimation methods for chemicals: Environmental and health sciences.* Lewis Publishers: Boca Raton, FL, **2000.**

Chang Chun. (Chang Chun Plastics Co., Ltd). No date. Phosphorus Flame Retardant (PFR) Material Safety Data Sheet.

CDC (Centers for Disease Control and Prevention). Fourth National Report on Human Exposure to Environmental Chemicals, Updated Tables. Department of Health and Human Services. 2011. http://www.cdc.gov/exposurereport/pdf/Updated_Tables.pdf as of May 10, 2011.

EPA (Environmental Protection Agency). Screening level hazard characterization phosphoryl chloride, polymer with resorcinol phenyl ester (CASRN 125997-21-9). **2010.**

http://www.epa.gov/chemrtk/hpvis/hazchar/125997219 Phosphoryl%20chloride,%20polymer%20with%20resorcinol%20phenyl%20ester %20June%202010.pdf (accessed on February 08, 2010).

[Polymer Assessment Guidance] Environmental Protection Agency. Sustainable Futures Summary Assessment. *Interpretive Assistance Document for Assessment of Polymers*. U.S. Environmental Protection Agency: Washington D.C. **2010**. http://www.epa.gov/oppt/sf/pubs/iad_polymers_042010.pdf as of September 2, 2011

EPA Sustainable Futures. *Using NonCancer Screening within the SF Initiative*. Environmental Protection Agency: Washington D.C. available at: http://www.epa.gov/opptintr/sf/pubs/noncan-screen.htm#systemic as of February 09, **2011**.

[SF Assessment Guidance] EPA (Environmental Protection Agency). Sustainable Futures Summary Assessment. *Assessment of Discrete Organic Chemicals*. U.S. Environmental Protection Agency: Washington D.C. **2011b.** http://www.epa.gov/oppt/sf/pubs/iad_discretes_092011.pdf

EPI (EPIWIN/EPISUITE) Estimations Programs Interface for Windows, Version 4.0. U.S. Environmental Protection Agency: Washington D.C. http://www.epa.gov/opptintr/exposure/.

Great Lakes. (Great Lakes Chemical Corporation). Reophos PDP Material Safety Data Sheet, MSDS No. 00660. February 25, 2003.

ICL Industrial. 2009. Fyroflex Material Safety Data Sheet, March 6, 2009.

IUCLID (International Uniform Chemical Information Database). Dataset for Phosphoryl chloride, polymer with resorcinol phenyl ester. **2001.** European Commission – European Chemicals Bureau.

Laflamme, D. Flame Retardant Alternatives. Washington State Department of Health. February 2006.

PBT Profiler *Persistent (P), Bioaccumulative (B), and Toxic (T) Chemical (PBT) Profiler*, U.S. Environmental Protection Agency: Washington D.C. <u>www.pbtprofiler.net</u>.

Pakalin, S.; Cole, T.; Steinkellner, J.; et al. review on production processes of decabromodiphenyl (DECABDE) used in polymeric applications in electrical and electronic equipment, and assessment of the availability of potential alternatives to DECABDE. European Chemicals Bureau. **2007.** http://ecb.jrc.ec.europa.eu/documents/Existing-Chemicals/Review on production process of decaBDE.pdf (accessed on February 08, 2011).

Supresta product bulletin for Fyrolflex-RDP. 2011. http://www.supresta.com/pdfs/Fyrolflex-RDP-product-bulletin.pdf .

UBA (Umweltbundesamt). Substituting Environmentally Relevant Flame Retardants: Assessment Fundamentals, Volume 1: Results and Summary Overview. Berlin, Germany: Umweltbundesamt (Federal Environmental Agency) p97. **2001a.**

UBA (Umweltbundesamt). Substituting Environmentally Relevant Flame Retardants: Assessment Fundamentals, Volume 3: Toxicological and Ecotoxicological Substance Profiles of Selected Flame Retardants. Berlin, Germany: Umweltbundesamt (Federal Environmental Agency), p151. **2001b.**

UBA (Umweltbundesamt). Emission of Flame Retardants from Consumer Products and Building Materials. Berlin, Germany: Umweltbundesamt (Federal Environmental Agency), p185. **2003.**

Weil, E.D. *Flame Retardants*, *Phosphorus*. Kirk-Othmer Encyclopedia of Chemical Technology. Wiley-Interscience. Posted online: October 18, **2001**.

Wildlife International Ltd. Determination of the n-Octanol/Water Partition Coefficient of Fyroflex RDP by the Shake Flask Method. Unpublished Study. **2003.**

Substituted Amine Phosphate Mixture

Screening Level Hazard Summary

This table only contains information regarding the inherent hazards of flame retardant chemicals. Evaluation of risk considers both the hazard and exposure associated with substance including combustion and degradation byproducts. The caveats listed in the legend and footnote sections must be taken into account when interpreting the hazard information in the table below.

VL = Very Low hazard L = Low hazard M = Moderate hazard H = High hazard VH = Very High hazard — Endpoints in colored text (VL, L, M, H, and VH) were assigned based on empirical data. Endpoints in black italics (VL, L, M, H, and VH) were assigned using values from estimation software and professional judgment. § Based on analogy to experimental data for a structurally similar compound.

			Human Health Effects							Aquatic Toxicity		Environmental Fate				
Chemical	CASRN	Acute Toxicity	Carcinogenicity	Genotoxicity	Reproductive	Developmental	Neurological	Repeated Dose	Skin Sensitization	Respiratory Sensitization	Irrita	Dermal Irritation	Acute	Chronic	Persistence	Bioaccumulation
Substituted Amine Phosphate Mixture ¹	Confidential	Н	M	M	M	M	L	M	M	M§	L§	VH	M	L	Н	L

Hazard designations are based upon the component of the salt with the highest hazard designation, including the corresponding free acid or base.

Substituted Amine Phosphate Mixture

mixture with confidential substituted amine phosphate

CASRN:

66034-17-1 (Piperazine pyrophosphate) and confidential CASRN (substituted amine phosphate)

MW: 264 (Piperazine pyrophosphate) and confidential MW (substituted amine phosphate)

MF:

C₄H₁₁N₂⁺¹ •P₂O₇H₃⁻¹ and confidential MF (substituted amine phosphate)

Physical Forms: Neat: Solid

Use: Flame retardant

SMILES: This mixture containing confidential material is not amenable to the generation of a single SMILES notation.

Synonyms: ADK STABILIZER FP-2100J; ADK STABILIZER FP-2200; ADK STABILIZER FP-2200S; ADK STABILIZER FP-2400

Chemical Considerations: This alternative is a mixture. The substituted amine phosphate mixture represents the ADK Stabilizer series of commercial mixtures that are comprised of approximately 50% of piperazine pyrophosphate (Diphosphoric acid, compd. with piperazine (1:1), CAS 66034-17-1, MW=264) and a substituted amine phosphate. Piperazine pyrophosphate will dissociate into piperazine and pyrophosphate (diphosphoric acid) anions under environmental conditions and, therefore, the relevant dissociation products piperazine or pyrophosphate was used in each endpoint as appropriate. The same approach was used for the substituted amine phosphate anions. Measured or estimated values for the dissociated components were used to fill assessment data gaps as appropriate.

Polymeric: No

Oligomers: Not applicable

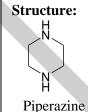
Metabolites, Degradates and Transformation Products: Pyrophosphoric acid (2466-09-3), Piperazine (110-85-0), glycine (56-40-6) and other confidential

substances.

Analog: Piperazine (110-85-0); and confidential analogs, piperazine-containing compounds.

Endpoint(s) using analog values: Eye irritation; respiratory sensitization, skin sensitization, eye and

skin irritation



Structural Alerts: Amines, potential nephrotoxins (U.S. EPA, 2011a).

Risk Phrases: Not classified by Annex VI Regulation (EC) No. 1272/2008 (ESIS, 2011).

Hazard and Risk Assessments: None

U.S. EPA TSCA Regulatory Status: For piperazine pyrophosphate: This chemical is listed on the non-confidential Toxic Substances Control Act (TSCA) Inventory and is a commenced Premanufacture Notice substance that contained a Significant New Use Rule regulating the chemical as follows: this product cannot be released into U.S. Waters.

Substituted Amine Phosphate Mixture									
PROPERTY/ENDPOINT	DATA	REFERENCE	DATA QUALITY						
PHYSICAL/CHEMICAL PROPERTIES									
Melting Point (°C)	>300 (Estimated)	Professional judgment	The components of this mixture are ionic compounds and are anticipated to be high melting solids. Cutoff value for high melting compounds.						
Boiling Point (°C)	>270 decomposes (Measured)	Adeka, 2011	Product information for FP-2100J; refers to the ionic compounds in ADK stabilizers.						
	>260 decomposes (Measured)	Adeka, 2011	Product information for FP-2200; refers to the ionic compounds in ADK stabilizers.						
Vapor Pressure (mm Hg)	<10 ⁻⁸ (Estimated)	Professional judgment; EPA, 2011b	Cutoff value for nonvolatile compounds according to SF assessment guidance. Applies to both ionic solids present in the substituted amine phosphate mixture.						
Water Solubility (mg/L)	Piperazine pyrophosphate: >1,000,000 (Estimated)	EPI							
	Substituted amine phosphate component: >1,000,000 (Estimated)	EPI							
	Substituted amine phosphate component: approximately 800; 900 (Measured)	Confidential MSDS, 2011; Weil, 2001	Inadequate; these reported values are inconsistent with structurally similar phosphates.						
Log K _{ow}	Piperazine pyrophosphate: <-2 (Estimated)	EPI							
	Substituted amine phosphate component: <-2 (Estimated)	EPI							

Substituted Amine Phosphate Mixture				
PROPER	RTY/ENDPOINT	DATA	REFERENCE	DATA QUALITY
Flammability (Flas	sh Point)	Non flammable (Estimated)	Professional judgment	No experimental data located; based on its use as a flame retardant.
Explosivity		Not expected to form explosive mixtures with air (Estimated)	Professional judgment	No experimental data located; based on its use as a flame retardant.
Pyrolysis				No data located.
pН				No data located.
pK _a				No data located.
	HUMAN HEALTH EFFECTS			
phosphate mixture is estimated to not be absorbed through the skin and absorption is expected th lung and gastrointestinal (GI) tract. Following absorption, limited data suggest distribution throu GI system, liver, and kidney for the substituted amine phosphate and piperazine components. Data substituted amine phosphate component indicate an elimination phase half-life of 2.7 hours from 3 hours for urine. Data for the piperazine component indicate rapid elimination from blood and k			aggest distribution throughout the erazine components. Data for the lf-life of 2.7 hours from plasma and	
Dermal Absorption	on in vitro	e nours for armer base for the process.		No data located.
Absorption, Distribution, Metabolism & Excretion	Oral, Dermal or Inhaled	Substituted amine phosphate mixture: Not absorbed from the skin, absorption through lung and GI tract. (Estimated by analogy) Substituted amine phosphate component: The elimination phase half-life calculated from plasma data was 2.7 hours, and the urinary half-life was 3.0 hours. The renal clearance was determined to be 2.5 mL/min. (Measured for the free base)	Professional judgment Confidential study	Based on closely related analogs with similar structures, functional groups, and physical/chemical properties. Nonguideline study.

	Substituted Amine Phosphate Mixture				
PROPE	RTY/ENDPOINT	DATA	REFERENCE	DATA QUALITY	
		Substituted amine phosphate component: Distributed to stomach, small intestine, cecum, and large intestine, and found in blood, and urine of rats. (Measured for the free base)	Confidential study	Study details reported in a secondary source.	
		Piperazine: pig, oral (gavage); peak plasma concentrations occurred 1 hour after exposure; quickly eliminated from blood. Distributed primarily to kidneys and liver; eliminated quickly from kidney, and slower from liver, skeleton, muscle, fat and skin. Low potential for bioaccumulation. (Measured for the free base)	ECHA, 2011	Study details reported in a secondary source.	
Acute Mammalia	n Toxicity	HIGH: Using a conservative approach, a mixture is estimated based on toxicity for estimated to be low for oral and dermal piperazine components of the mixture.	r inhalation exposure to the piper	razine moiety in rats. The hazard is	
Acute Lethality	Oral	Substituted amine phosphate component: Rat LD ₅₀ = 3,161 mg/kg b.w. (male), 3,828 mg/kg (females) (Measured for the free base)	Confidential study	Adequate.	
		Substituted amine phosphate component: Mouse LD ₅₀ = 3,296 mg/kg (male), 7,014 mg/kg (female) (Measured for the free base)	Confidential study	Adequate.	
		Substituted amine phosphate component: Mouse $LD_{50} = 4,550 \text{ mg/kg}$ (Measured for the free base)	Confidential study	Limited study details reported in a confidential study.	
		Substituted amine phosphate component: Rat $LD_{50} = 3,160 \text{ mg/kg}$ (male) and 3850 mg/kg (female) (Measured for the free base)	Confidential study	Limited study details reported in a confidential study.	

	Substituted Amine Phosphate Mixture				
PROPERTY/ENDPOINT	DATA	REFERENCE	DATA QUALITY		
	Substituted amine phosphate component: Rat LD ₅₀ >6,400 mg/kg (Measured for the free base)	Confidential study	Limited study details reported in a confidential study.		
	Substituted amine phosphate component: $LD_{50} \approx 4,800 \text{ mg/kg}$	Confidential study	Limited study details reported in a confidential study.		
	Piperazine: Rat $LD_{50} = 1,900-4,500$ mg/kg (Measured)	IUCLID, 2000	Reported results taken from 3 studies. Limited study details reported in a secondary source.		
	Piperazine: Mouse LD ₅₀ = 600–4,200 mg/kg (Measured)	IUCLID, 2000	Reported results taken from 3 studies. Limited study details reported in a secondary source.		
	Piperazine: Rat $LD_{50} = 2,500 \text{ mg/kg}$ (Measured)	ECHA, 2011	Study details reported in a secondary source; according to OECD Guideline 401.		
	Piperazine: Rat $LD_{50} = 3,200 \text{ mg/kg}$ (Measured)	ECHA, 2011	Study details reported in secondary source; according to OECD Guideline 401.		
	Piperazine: Rat $LD_{50} = 2,600 \text{ mg/kg}$ (Measured)	ECHA, 2011	Study details reported in secondary source; according to OECD Guideline 401.		
Dermal	Piperazine: Rabbit $LD_{50} = 4,000 \text{ mg/L}$	ECHA, 2011	Limited study details provided in a secondary source.		
	Substituted amine phosphate component: Rabbit LD ₅₀ >1,000 mg/L (Measured)	Confidential study	Limited study details reported in a confidential study.		
Inhalation	Substituted amine phosphate component: Rat $LC_{50} = 3.248 \text{ mg/L}$ (Measured)	Confidential study	Study details, if present, were not translated into English; reported in a confidential study.		
	Piperazine: Rat 4-hour $LC_{50} = 2.0 \text{ mg/L}$ (Measured)	ECHA, 2011	Study details reported in secondary source.		
	Piperazine: Rat 4-hour $LC_{50} = 0.8 \text{ mg/L}$ (Measured)	ECHA, 2011	Study details reported in secondary source.		

	Substituted Amine Phosphate Mixture				
PROPERTY/ENDPOINT		DATA	REFERENCE	DATA QUALITY	
		Piperazine: Rat 2-hour $LC_{50} = 5.4 \text{ mg/L}$.	IUCLID, 2000	Limited study details reported In a	
		(Measured)		secondary source.	
Carcinogenicity		MODERATE: The carcinogenicity haza			
		estimated to be moderate based on the s			
		exposure to the substituted amine phosp			
		However, there is no evidence located as			
		humans. Tumor formation in animals ap			
	it produced bladder calculi. No data were located as to the carcinogenic potential of the substituted phosphate mixture or salts. IARC classifies the substituted amine phosphate component as Group 3				
		classifiable as to its carcinogenicity to hur		ate component as Group 3. not	
	OncoLogic Results	Substituted amine phosphate	OncoLogic		
	Oncollogic Results	component: Marginal (Estimated for	Oncollogic		
		free base)			
	Carcinogenicity (Rat	Substituted amine phosphate	Confidential study	Classification statement.	
	and Mouse)	component: Group 3: It is not			
		classifiable as to its carcinogenicity to			
		humans; there is inadequate evidence in			
		humans for carcinogenicity, and there is			
		sufficient evidence in experimental			
		animals for carcinogenicity under			
		conditions in which it produces bladder			
		calculi. (Measured for the free base)			

	Substituted Amine Phosphate Mixture				
PROPERTY/ENDP	OINT DATA	REFERENCE	DATA QUALITY		
	Substituted amine phosy component: Significant of transitional cell carcinome bladder of male rats and such chronic inflammation in the dosed female rats were obtained following exposure in the 103 weeks. Carcinoma for significantly correlated we incidence of bladder stone transitional-cell papilloma in the urinary bladder of a dose male rat, and componensions were observed in the of dosed animals. Based of mechanical nature of turn FDA and EPA considered noncarcinogenic. (Measurements)	formation of has in the urinary significant the kidney of bserved the feed for up to formation was with the hes. A has a was observed has single high bound related he urinary tract on the hor formation, dit	Reported in a confidential study.		
	Substituted amine phosy component: Increased in and chronic inflammation hyperplasia of the urinary observed in male mice fol (feed) exposure for up to Bladder stones and compolesions were observed in of test animals. There was bladder tumor developme compound was not consideraction carcinogenic. (Measured base)	and epithelial y bladder were allowing oral 103 weeks. Ound related the urinary tract is no evidence of ent. The dered	Reported in a confidential study.		

	Substituted Amine Phosphate Mixture				
PROPERTY/ENDPOINT	DATA	REFERENCE	DATA QUALITY		
	Substituted amine phosphate component: Proliferative lesions of the rat urinary tract were directly due to the irritant stimulation of calculi, and not to molecular interactions between it or its metabolites with the bladder epithelium. (Measured for the free base)	Confidential study	Reported in a confidential study.		
	Substituted amine phosphate component: Water intake, used as an index of urinary output, was increased by NaCl treatment. Calculus formation resulting from administration was suppressed dose-dependently by the simultaneous NaCl treatment. The main constituents of calculi were the substituted amine phosphate component and uric acid (total contents 61.1–81.2%). The results indicated proliferative lesions of the urinary tract of rats were directly due to the irritation-induced stimulation of calculi, and not molecular interactions between itself or its metabolites with the bladder epithelium. (Measured for the free base)	Confidential study	Reported in a confidential study.		
	Substituted amine phosphate component: As an initiator, it caused no significant increase in papillomas per mouse when compared to controls.	Confidential study	Reported in a confidential study;; nonguideline study.		

	Substituted Amine Phosphate Mixture				
PROPERTY	//ENDPOINT	DATA	REFERENCE	DATA QUALITY	
		Substituted amine phosphate component: Diffuse papillary hyperplasia of the bladder epithelium and bladder calculi were observed in all the	Confidential study	Reported in a confidential study; nonguideline study.	
		treated rats. Elevated spermidine/spermine N1-acetyltransferase activity following treatment was considered to be an indicator of cell proliferation. (Measured for the free base)			
		Substituted amine phosphate component: Decreased antitumor activity was correlated with increasing demethylation; the component was considered inactive as an antitumor drug. (Measured for the free base)	Confidential study	Limited study details reported in a confidential study.	
		Substituted amine phosphate component: In an <i>in vitro</i> cytotoxicity study in cultured ADJ/PC6 plasmacytoma ascites tumor cells, the ID ₅₀ was 470 μg/mL after 72 hours of treatment. (Measured for the free base)	Confidential study	Limited study details reported in a confidential study.	
To	ombined Chronic oxicity/ arcinogenicity	Substituted amine phosphate component: No effects were observed in rats fed 1,000 ppm. 4 of the 10 rats fed 10,000 ppm had bladder stones associated with the development of benign papillomata. (Measured for the free base)	Confidential study	Limited study details reported in a confidential study.	

	Substituted Amine Phosphate Mixture				
PROPER	RTY/ENDPOINT	DATA	REFERENCE	DATA QUALITY	
		Substituted amine phosphate component: Increased incidence of urinary bladder stones (6/20 rats) was noted in the 10,000 ppm dose group, and was associated with an increase in benign papillomata. The NOAEL was determined to be 1,000 ppm (67 mg/kg).	Confidential study	Limited study details reported in a confidential study.	
		(Measured for the free base)			
Genotoxicity		MODERATE: Estimated based on positive results for chromosomal aberrations <i>in vivo</i> in mice exposed to the substituted amine phosphate component and positive results for gene mutations following <i>in vitro</i> exposure to the piperazine component in mouse lymphoma assays. There were also positive results <i>in vitro</i> for DNA synthesis-inhibition in Hela S3 cell and genetic toxicity in <i>Escherichia coli</i> WP2s in a microscreen assay following exposure to the substituted amine phosphate component. No data were located for the substituted amine phosphate mixture salts regarding the genotoxicity endpoint.			
	Gene Mutation in vitro	Substituted amine phosphate component: Bacterial forward mutation assay: Negative with and without liver activation (Measured for the free base)	Confidential study	Reported in a confidential study.	
		Substituted amine phosphate component: Bacterial forward mutation assay: Negative (Measured for the free base)	Confidential study	Limited study details reported in a confidential study.	
		Substituted amine phosphate component: Bacterial reverse mutation assay: Negative with and without liver activation (Measured for the free base)	Confidential study	Limited study details reported in a confidential study.	
		Substituted amine phosphate component: Bacterial reverse mutation assay: Negative with and without unspecified metabolic activation (Measured for the free base)	Confidential study	Limited study details reported in a confidential study.	

	Substituted Amine Phosphate Mixture				
PROPERT	ΓΥ/ENDPOINT	DATA	REFERENCE	DATA QUALITY	
		Substituted amine phosphate component: <i>In vitro</i> mouse lymphoma test: Negative with and without liver activation (Measured for the free base)	Confidential study	Reported in a confidential study.	
		Substituted amine phosphate component: CHO/HGPRT forward mutation assay: Negative with and without liver activation (Measured for the free base)	Confidential study	Limited study details reported in a confidential study.	
		Piperazine: <i>S. typhimurium</i> TA98, TA100, TA1535, TA1537 gene mutation assay: Negative with and without metabolic activation (Measured for the free base)	IUCLID, 2000; ECHA, 2011	Study details reported in a secondary source; according to OECD Guideline 471.	
		Piperazine: <i>E. coli</i> reverse mutation assay: Negative without metabolic activation	IUCLID, 2000	Results taken from several studies. Limited study details reported in a secondary source.	
		Piperazine: Mouse lymphoma assay: positive	IUCLID, 2000	Limited study details reported in a secondary source.	
		Piperazine: Mammalian cell gene mutation assay; mouse lymphoma L5178Y cells; toxicity-related increases in gene mutations in the presence of metabolic activation and negative without metabolic activation	ECHA, 2011	Study details reported in secondary source; equivalent to OECD Guideline 476; test substance identified as piperazine polyphosphate.	

	Substituted Amine Phosphate Mixture				
PROPERTY/ENDPOINT D		DATA	REFERENCE	DATA QUALITY	
	Gene Mutation in vivo	Substituted amine phosphate component: <i>In vivo</i> mouse micronucleus test: The initial test gave a positive trend (P=0.003) for chromosomal damage; however, both peripheral blood smears and the repeat bone marrow test were negative. The overall conclusion was that the substituted amine phosphate component does not induce chromosomal damage. (Measured for the free base)	Confidential study	Reported in a confidential study.	
		Substituted amine phosphate component: <i>In vivo</i> mouse micronucleus test: Negative without activation (Measured for the free base)	Confidential study	Limited study details reported in a confidential study.	
		Piperazine: <i>E. coli</i> reverse mutation assay: Negative without metabolic activation (Measured)	IUCLID, 2000	Results taken from several studies. Limited study details reported in a secondary source.	
	Chromosomal Aberrations <i>in vitro</i>	Substituted amine phosphate component: <i>In vitro</i> chromosomal aberrations test: Negative in Chinese hamster ovary (CHO) cells with and without liver activation (Measured for the free base)	Confidential study	Reported in a confidential study.	
		Substituted amine phosphate component: In vitro sister chromatid exchange assay: Negative in CHO cells with and without liver activation (Measured for the free base)	Confidential study	Reported in a confidential study	
		Substituted amine phosphate component: In vitro sister chromatid exchange assay: Negative in CHO cells with and without liver activation (Measured for the free base)	Confidential study	Limited study details reported in a confidential study.	

Substituted Amine Phosphate Mixture				
PROPERTY/ENDPOINT	DATA	REFERENCE	DATA QUALITY	
	Piperazine: Chromosomal aberration assay: Negative in CHO cells with and without metabolic activation	ECHA, 2011	Study details reported in secondary source; equivalent to OECD Guideline 473.	
Chromosomal Aberrations in vivo	Substituted amine phosphate component: <i>In vivo</i> chromosome aberrations test in mice: Positive (Measured for the free base)	Confidential study	Reported in a confidential study.	
DNA Damage and Repair	Substituted amine phosphate component: In vivo and in vitro unscheduled DNA synthesis (UDS) test: None of the tested chemicals, including the substituted amine phosphate component were genotoxic hepatocarcinogens in the in vivo assay, They were also negative for UDS in the in vitro assay (Measured for the free base)	Confidential study	Limited study details reported in a confidential study.	
	Substituted amine phosphate component: SOS/umu test: Negative for its ability to result in DNA damage and induce the expression of the umu operon Substituted amine phosphate component: DNA synthesis-inhibition test in Hela S3 cells: Inhibits DNA synthesis by 50% (DI ₅₀) at greater than 300 μM (Measured for the free base)	Confidential study Confidential study	Reported in a confidential study; nonguideline study. Limited study details reported in a confidential study.	

Substituted Amine Phosphate Mixture				
PROPERTY/ENDPOINT	DATA	REFERENCE	DATA QUALITY	
Other	Substituted amine phosphate component: Sex-linked recessive lethal/reciprocal translocation: Results were considered equivocal based on 0.18% and 0.36% total lethality following oral and injection exposure, respectively, compared to control total lethal of 0.07% for oral and 0.09% for	Confidential study	Reported in a confidential study.	
	injection (Measured for the free base) Substituted amine phosphate component: Drosophila Muller-5 test: Negative for mutagenicity (Measured for the free base) Substituted amine phosphate component: Drosophila melanogaster	Confidential study Confidential study	Insufficient study details were reported in a confidential study. Limited study details reported in a confidential study.	
	Sex-linked recessive lethal: No mutagenic effects were observed (Measured for the free base) Substituted amine phosphate component: In vitro flow cytometric	Confidential study	Reported in a confidential study; nonguideline study.	
	DNA repair assay: Negative for genotoxic effects (Measured for the free base) Substituted amine phosphate component: Microscreen assay: Positive	Confidential study	Reported in a confidential study; nonguideline study.	

Substituted Amine Phosphate Mixture			
PROPERTY/ENDPOINT	DATA	REFERENCE	DATA QUALITY
	Substituted amine phosphate component: Growth and genotoxic effects to bacteria (Salmonella typhimurium) and yeast (Saccharomyces cerevisiae): Non-mutagenic in S.typhimurium with or without S-9 mix. The growth of eight out of nine strains tested was delayed by 10 mM during 24 hr cultivation. S.cerevisiae strain was tested, and did not recover its growth following 48 hour cultivation. (Measured for the free base)	Confidential study	Limited study details reported in a confidential study.
	Piperazine: Mammalian cell transformation test: Negative in mouse BALB/3T3 cells; piperazine did not induce transformed foci (Measured)	ECHA, 2011	Study details reported in secondary source; according to EU method B.21.
Reproductive Effects	MODERATE: Hazard potential for rep estimated to be moderate based on data exposed to 300 mg/kg/day had decreased mg/kg/day; there is uncertainly if effects cutoff dose for a LOW hazard designati data located for the substituted amine p mixture were located.	for the piperazine moiety from pid litter size in both generations. The could occur at doses between 125 on is > 250 mg/kg/day. There were	perazine dihydrochloride; rats he NOAEL is identified at 125 5 and 250 mg/kg/day (the criteria e no adequate reproductive toxicity
Reproduction/ Developmental To Screen	xicity		No data located.
Combined Repeat Dose with Reproduction/ Developmental To Screen			No data located.

	Substituted Amine Phosphate Mixture				
PROPERTY/ENDPOINT	DATA	REFERENCE	DATA QUALITY		
Reproduction and Fertility Effects	Piperazine: Rat, oral, 2-generation reproduction toxicity study; at 300 mg/kg/day: Decreased body weight gain in F0 males and in both sexes of F1 parental generation; no effect on number of pregnancies; decreased litter size in both generations (91% - F0, 85%-F1 offspring); reduction of implantation sites in F1 females; no difference in offspring sex ratios. NOAEL = 227 mg/kg/day piperazine dihydrochloride (~125 mg/kg/day piperazine base) LOAEL = 544 mg/kg/day piperazine dihydrochloride (~300 mg/kg/day	ECHA, 2011	Reported in a secondary source. Test substance identified as piperazine dihydrochloride.		
	Piperazine: Rat, oral; concern for reproductive toxicity NOAEL = 250 mg/kg/day Substituted amine phosphate component: There were no treatment-related macroscopic or microscopic effects on mammary glands, ovaries, prostate, seminal vesicles, testes and uterus in rats and mice in a 13-week study. (Measured for the free base)	Professional judgment; Confidential study Confidential study	Test substance is identified as piperazine dihydrochloride; a LOAEL was not identified. Reported in a confidential study. Limited study details reported in a confidential study.		

	Substituted Amine Phosphate Mixture			
PROPERTY/END	POINT	DATA REFERENCE DATA QUALITY		
Developmental Effects		MODERATE: Hazard potential for developmental toxicity of the substituted amine phosphate mixt estimated to be moderate based on data for piperazine moiety from piperazine phosphate and profe judgment. There is uncertainty if effects could occur at doses between 94 and 250 mg/kg/day becaus LOAEL was not identified (the criteria cutoff dose for a LOW hazard designation is >250 mg/kg/day Embryotoxicity was reported in conjunction with maternal toxicity and were considered to be secon effects. Data for the substituted amine phosphate component showed no developmental effects in rat exposed during gestation to doses up to 1,060 mg/kg-day. A conservative approach was used since the no measured values for the substituted amine phosphate mixture.		
Reprodu Develop Screen	uction/ mental Toxicity	Piperazine: Rabbit, oral; concern for developmental toxicity NOEL = 225 mg/kg/day	Professional judgment; Confidential study	Test substance identified as piperazine phosphate; a LOAEL was not identified. Reported in a confidential study.
		Piperazine: Rat, oral; concern for developmental toxicity NOEL = 1,000 mg/kg/day	Professional judgment; Confidential study	Test substance identified as piperazine phosphate; a LOAEL was not identified. Reported in a confidential study.
Dose wit Reprodu				No data located.
Prenatal	I Development	Substituted amine phosphate component: Signs of maternal toxicity at 136 mg/kg/day included decreased body weight and feed consumption, hematuria (23/25 rats), indrawn flanks (7/25 rats), and piloerection (1/25 rats). No adverse effects on gestational parameters and no signs of developmental toxicity were noted. NOAEL ≥1,060 mg/kg/day (Measured for the free base)	Confidential study	Reported in a confidential study.

	Substituted Amine Phosphate Mixture			
PROPERTY/ENDPOINT	DATA	REFERENCE	DATA QUALITY	
	Piperazine: Rabbit, oral, GD 6-18. At 210 mg/kg/day piperazine base: maternal neurotoxicity, decreased body weight and food consumption; embryotoxic effects as resorption, retardation of ossification, and reduced fetal weight. These effects were considered secondary to maternal toxicity; no developmental effects or significant maternal toxicity was reported in the 94 mg/kg/day dose group. NOAEL (maternal toxicity) = 42 mg/kg/day piperazine base LOAEL (maternal toxicity) = 94 mg/kg/day piperazine base NOAEL (developmental) = 94 mg/kg/day piperazine base	ECHA, 2011	Reported in a secondary source. Test substance identified as piperazine phosphate; Developmental effects occurred at 210 mg/kg/day piperazine base; however, these effects occurred in conjunction with maternal toxicity and are considered secondary effects.	
	Piperazine: Rat, oral, GD 6-15. At 210 mg/kg/day piperazine base: maternal toxicity: excessive salivation, lethargy and reduced body weight gain, body weight and food consumption at 2,100 mg/kg/day; No embyrotoxic effects reported. NOAEL (maternal toxicity) = 420 mg/kg/day piperazine base LOAEL (maternal toxicity) = 2100 mg/kg/day piperazine base NOAEL (developmental) = 2,100 mg/kg/day piperazine base Piperazine: Rabbit, oral; potential for developmental effects	ECHA, 2011 Professional judgment	Reported in a secondary source. Test substance identified as piperazine phosphate. Estimated based on professional judgment.	
Postnatal Development	NOAEL = 225 mg/kg/day		No data located.	
i ostilatai Developillelit			140 data focated.	

Substituted Amine Phosphate Mixture				
PROPERTY/ENDPOINT DATA REFERENCE DATA QUALI			DATA QUALITY	
Neurotoxicity		LOW: Neurotoxicity hazard potential of the substituted amine phosphate mixture is estimated to be low		mixture is estimated to be low
		based on expert judgment.		
	Neurotoxicity Screening	Potential for neurotoxicity is expected to	Expert judgment	Estimated based on expert
	Battery (Adult)	be low.		judgment.
		(Estimated)		
Repeated Dose Ef	fects	MODERATE: Repeated dose effects fro	m the substituted amine phosphat	te mixture is estimated based on
		effects following repeated oral exposure	to the substituted amine phosphat	te component in rats. Decreased
		body weight gain and feed consumption along with stones and diffuse epithelial hyperplasia in the urinary		
		bladder were reported at a dose of 72 mg/kg/day. No data were located for the substituted amine phosphate		
		mixture or salts.		



Substituted Amine Phosphate Mixture			
PROPERTY/ENDPOINT	DATA	REFERENCE	DATA QUALITY
	Substituted amine phosphate	Confidential study	Reported in a confidential study.
	component: Rat 28-day dietary toxicity		
	study: Clinical signs included a dose-		
	related increase in piloerection, lethargy,		
	bloody urine spots in the cage and on the		
	pelage of animals, and		
	chromodacryorrhea. The incidence of		
	urinary bladder calculi and urinary		
	bladder hyperplasia in treated animals		
	was dose-dependent, with a significant		
	relationship between the calculi and		
	hyperplasia. Calculi composition		
	indicated the presence of an organic		
	matrix containing the substituted amine		
	phosphate component, phosphorus,		
	sulfur, potassium, and chloride. Crystals	•	
	of its monophosphate were identified in		
	the urine.		
	NOAEL: 2,000 ppm (240 mg/kg/day),		
	excluding the observed increase in water		
	consumption and the incidence of		
	crystalluria		
	LOAEL: 4,000 ppm (475 mg/kg/day)		
	based on the formation of calculus		
	(Measured for the free base)		

Substituted Amine Phosphate Mixture			
PROPERTY/ENDPOINT	DATA	REFERENCE	DATA QUALITY
TROI ERT I/ENDI OINT	Substituted amine phosphate component: Rabbit and dog 28-day dietary toxicity study: No significant rise in the body temperature of rabbits was noted. Gross histological examination of the heart, lung, liver, spleen, thyroid, pancreas, intestines, kidneys and bladder did not show pathological changes. A zone of fat was found in the inner part of the renal cortex in 2 dogs, but also in the kidneys of 3 control dogs. (Measured for	Confidential study	Insufficient study details were reported in a confidential study. Unspecified number of animals tested.
	the free base) Substituted amine phosphate component: Rat 28-day dietary toxicity study: Incidence and size of bladder stones were directly related to the amount of substance administered. The larger stones were found to be unchanged in a matrix of protein, uric acid and phosphate. Lowest effective dose (LED): 1,500 ppm (~125 mg/kg) in males (Measured for the free base)	Confidential study	Insufficient study details were reported in a confidential study.

Substituted Amine Phosphate Mixture			
PROPERTY/ENDPOINT	DATA	REFERENCE	DATA QUALITY
	Substituted amine phosphate	Confidential study	Reported in a confidential study.
	component: Rat 90-day dietary toxicity		
	study: 1 male rat administered 18,000		
	ppm and 2 males administered 6,000		
	ppm died. Mean body weight gain and		
	feed consumption were reduced. Stones		
	and diffuse epithelial hyperplasia in the		
	urinary bladders were observed in male		
	rats of all treatment groups. Focal		
	epithelial hyperplasia was observed in		
	only 1 male. A second and third 13-week		
	repeated dose toxicity study was		
	conducted in rats at a dose range of 750		
	to 18,000 ppm bladder stones were		
	observed at all dose levels.		
	LOAEL: 750 ppm (72 mg/kg-day) based		
	on urinary bladder stones (Measured for		
	the free base)		

	Substituted Amine Phosphate Mixture			
PROPERTY/ENDPOINT	DATA	REFERENCE	DATA QUALITY	
	Substituted amine phosphate component: Mouse 90-day dietary toxicity study: A single female mouse died after receiving 9,000 ppm. Mean body weight gain relative to controls was depressed. The incidence of mice with bladder stones was dose-related and was greater in males than in females. 60% of mice having bladder ulcers also had urinary bladder stones. Bladder ulcers were multifocal or associated with inflammation (cystitis). Epithelial hyperplasia and bladder stones were observed together in 2 mice. Also, epithelial cell atypia was seen. NOAEL: 6,000 ppm (600 mg/kg-day) LOAEL: 9,000 ppm (900 mg/kg-day)	Confidential study	Reported in a confidential study.	
	(Measured for the free base) Substituted amine phosphate component: Increased incidence of acute and chronic inflammation and epithelial hyperplasia of the urinary bladder was observed in mice following oral (feed) exposure for up to 103 weeks. There was also increased incidence of bladder stones in male mice. LOAEL = 2,250 mg/kg diet (lowest dose tested) (Measured for the free base) Substituted amine phosphate	Confidential study Confidential study	Reported in a confidential study.; repeated dose effects described in a carcinogenicity bioassay study. Insufficient study details were	
	component: Dog 1-Year dietary toxicity study: Crystalluria started 60 to 90 days into treatment and persisted during the study period. No other effects were observed.	Confidential study	reported in a confidential study.	

	Substituted Amine Phosphate Mixture			
PROPERTY/ENDPOINT	DATA	REFERENCE	DATA QUALITY	
	Substituted amine phosphate component: Rat 30-month dietary toxicity study: Neither accumulation of calculi nor any treatment-related urinary bladder lesions were found. (Measured for the free base)	Confidential study	Insufficient study details were reported in a confidential study.	
	Substituted amine phosphate component: Rat 24 to 30-month dietary toxicity study: A dose-related trend for dilated glands in glandular gastric mucosa and inflammation in nonglandular gastric mucosa was observed. Urinary bladder calculi formation was not observed. (Measured for the free base)	Confidential study	Insufficient study details were reported in a confidential study.	
	Piperazine: Rat 90-day dietary toxicity study: Only effect noted was a treatment-related decrease in body weight gain (>10%) NOAEL: 627 mg/kg-day LOAEL = 2394 mg/kg-day (Measured)	ECHA, 2011	According to guideline: FDA 1986, Toxicological principles for Safety Assessment of Direct Food Additives and Color Additives Used in Food; sufficient study details reported in a secondary source; dose recalculated to piperazine base (52,25% piperazine base).	
Skin Sensitization	MODERATE: Skin sensitization hazard to be moderate based on the piperazine of the substituted amine phosphate comporpigs, a conservative approach was used a phosphate mixture.	component. Piperazine is a skin senent and an analog were not found since there are no measured value	ensitizer in guinea pigs. Although I to be skin sensitizers in guinea	
Skin Sensitization	Substituted amine phosphate mixture: No skin sensitization in guinea pigs using Magnusson-Kligman assay (Estimated by analogy)	Professional judgment; Confidential study	Based on closely related analogs with similar structures, functional groups, and physical/chemical properties.	

	Substituted Amine Phosphate Mixture			
PROPER	RTY/ENDPOINT	DATA	REFERENCE	DATA QUALITY
		Substituted amine phosphate component: No evidence of primary dermal irritation or sensitization in a human patch test. (Measured for the free base)	Confidential study	Limited study details reported in a confidential study.
		Substituted amine phosphate component: Non-sensitizing to guinea pigs. (Measured for the free base)	Confidential study	Limited study details reported in a confidential study.
		Piperazine: Piperazine is a skin sensitizer in guinea pigs. Cross sensitization with other ethylene amines can also occur. (Measured)	ECHA, 2011	Study details reported in secondary source.
Respiratory Sensitization MODERATE: Respiratory sensitization hazard potential for the substituted amine phosphate				
		estimated to be moderate based on analogous		
	Respiratory Sensitization	Piperazine moiety: Hazard potential for respiratory sensitization. (Estimated by analogy)	Professional judgment	Estimated based on analogy to piperazine-containing compounds.
Eye Irritation		MODERATE: Eye irritation hazard due moderate based on data for a confidenti amine phosphate and piperazine compo eyes, a conservative approach was used phosphate mixture.	al analog showing eye irritation in nents of the mixture are non-irrita	rabbits. Although the substituted ating to slightly irritating to rabbit
	Eye Irritation	Substituted amine phosphate mixture: moderate eye irritation in rabbits. (Estimated by analogy)	Professional judgment; Confidential studies	Reported in a confidential study. Based on two closely related analogs with similar structures, functional groups, and physical/ chemical properties.
		Substituted amine phosphate component: Non-irritating to rabbit eyes. (Measured for the free base)	Confidential study	Limited study details reported in a confidential study.
		Substituted amine phosphate component: Non-irritating to rabbit eyes following 0.5 mL of 10% solution. (Measured for the free base)	Confidential study	Limited study reported in a confidential study.

	Substituted Amine Phosphate Mixture			
PROPER	RTY/ENDPOINT	DATA	REFERENCE	DATA QUALITY
		Substituted amine phosphate component: Mild irritant to rabbit eyes following exposure to 30 mg of dry powder. (Measured for the free base)	Confidential study	Limited study details reported in a confidential study.
		Substituted amine phosphate component: Slightly irritating to rabbit eyes. (Measured for the free base)	Confidential study	Limited study details reported in a confidential study.
		Piperazine: Irritating to rabbit eyes. (Measured)	IUCLID, 2000	Results taken from 2 studies. Limited study details reported in a secondary source.
Dermal Irritation		VERY HIGH: Dermal irritation hazard based on the piperazine component. Pip phosphate component is not irritating to measured values for the substituted ami	erazine was corrosive to rabbit sk o rabbit skin, a conservative appro	in. Although the substituted amine
	Dermal Irritation	Substituted amine phosphate mixture: Not irritating to rabbit skin. (Estimated by analogy)	Professional judgment; Confidential study	Reported in a confidential study. Based on closely related analogs with similar structures, functional groups, and physical/chemical properties.
		Substituted amine phosphate component: Not irritating to rabbit skin. (Measured for the free base)	Confidential study	Reported in a confidential study; according to OECD 404 Guideline study.
		Substituted amine phosphate component: Not irritating to rabbit skin. (Measured for the free base)	Confidential study	Limited study details reported in a confidential study.
	Substituted amine phosphate component: Not irritating to rabbit skin. (Measured for the free base)	Confidential study	Limited study details reported in a confidential study.	
		Substituted amine phosphate component: Not irritating to rabbit skin. (Measured for the free base)	Confidential study	Limited study details reported in a confidential study.
		Piperazine: Not irritating to mild irritation to rabbit skin. (Measured)	IUCLID, 2000	Results taken from several studies. Limited study details reported In a secondary source.

Substituted Amine Phosphate Mixture				
PROPER	RTY/ENDPOINT	DATA	REFERENCE	DATA QUALITY
		Piperazine: Corrosive to rabbit skin. (category 2 – irritant) (Measured)	ECHA, 2011	Study details from two studies reported in secondary source; according to OECD Guideline 404.
Endocrine Activity	y	There were insufficient data located to d		
		endocrine system. In one study, the subs		ent did not exhibit estrogenic
		activity in vitro in a yeast two-hybrid ass		
		Substituted amine phosphate component: Showed no estrogenic activity (no change in B-galactosidase activity) in an <i>in vitro</i> yeast two-hybrid assay in <i>Saccharomyces cerevisia</i> Y 190.	Confidential study	Reported in a confidential study. No guideline followed.
T		(Measured for the free base)		
Immunotoxicity There is estimated to be no potential for immunotoxicity of the substituted amine phosen on expert judgment. Data located for the substituted amine phosphate component are determine the hazard potential for this endpoint.			-	
	Immune System Effects	Potential for immunotoxicity is expected to be low. (Estimated)	Expert judgment	Estimated based on expert judgment.
		Substituted amine phosphate component: Did not inhibit the mitogenesis of B- and T- lymphocytes in an <i>in vitro</i> mouse lymphocyte mitogenesis test. (Measured for the free base)	Confidential study	Reported in a confidential study. Unclear how well mitogenesis test assesses immunotoxicity of chemicals.
		ECOTOXICITY		
ECOSAR Class		Substituted amine phosphate component: C		
Acute Toxicity MODERATE: Acute toxicity hazard for the substituted amine phosphate mixture is estimated based of experimental LC_{50} value of 21 mg/L in <i>Daphnia magna</i> for the piperazine moiety of the ionized mixture which represents the most conservative value. Although measured toxicity values for the substituted a phosphate free base indicate a low hazard designation for this component of the mixture, a conservative approach was used since there are no measured values for the substituted amine phosphate mixture.			moiety of the ionized mixture values for the substituted amine of the mixture, a conservative	
Fish LC ₅₀		Substituted amine phosphate component: Leuciscus idus melanotus 48-hour LC ₅₀ > 500 mg/L (Experimental)	Confidential study	Study details reported in a confidential study.

Substituted Amine Phosphate Mixture			
PROPERTY/ENDPOINT	DATA	REFERENCE	DATA QUALITY
	Substituted amine phosphate component: Oryzias latipes 48-hour LC ₅₀ = 1,000 mg/L (Experimental)	Confidential study	Study details reported in a confidential study.
	Substituted amine phosphate component: Poecilia reticulata 96-hour LC ₅₀ >3,000 mg/L (Experimental)	Confidential study	Study details reported in secondary source.
	Substituted amine phosphate component: Poecilia reticulata 4,400 mg/L dose lethal to <10% (Experimental)	Confidential study	Study details reported in a confidential study; unspecified exposure duration.
	Piperazine: <i>Poecilia reticulata</i> (guppy) 96-hour LC ₅₀ >1,800 mg/L Semi-static conditions (Experimental)	ECHA, 2011	Study details reported in a secondary source; according to EU Method C.1.
	Substituted amine phosphate component: Fish 96-hour LC ₅₀ = 391 mg/L (Estimated) ECOSAR: Confidential structure class	EPI	
	Substituted amine phosphate component: Fish 96-hour LC ₅₀ = 14,272 mg/L (Estimated) ECOSAR: Neutral organics	EPI	
	Piperazine pyrophosphate: Fish 96-hour LC ₅₀ >10,000 mg/L (Estimated) ECOSAR: Aliphatic amines	EPI	No effects at saturation (NES): The LC ₅₀ value exceeds the water solubility (1.0e ⁺⁶ mg/L); NES are predicted for these endpoints.

Substituted Amine Phosphate Mixture				
PROPERTY/ENDPOINT	DATA	REFERENCE	DATA QUALITY	
	Piperazine pyrophosphate: Fish 96-hour LC ₅₀ ≥10,000 mg/L (Estimated) ECOSAR: Neutral organics	EPI	NES: The LC_{50} value exceeds the water solubility (1.0e ⁺⁶ mg/L); NES are predicted for these endpoints.	
Daphnid LC ₅₀	Substituted amine phosphate component: Daphnia magna 48-hour LC ₅₀ >2,000 mg/L (Experimental)	Confidential study	Study details reported in a confidential study.	
	Piperazine: Daphnia magna 48-hour LC ₅₀ = 21mg/L Static conditions (Experimental)	ECHA, 2011	Study details reported in a secondary source; according to EU Method C.2.	
	Substituted amine phosphate component: Daphnid 48-hour LC ₅₀ = 144 mg/L (Estimated) ECOSAR: Confidential structure class	EPI		
	Substituted amine phosphate component: Daphnid 48-hour LC ₅₀ = 4,805 mg/L (Estimated) ECOSAR: Neutral organics	EPI		
	Piperazine pyrophosphate: Daphnid 48-hour LC ₅₀ >10,000 mg/L (Estimated) ECOSAR: Aliphatic amines	EPI		
	Piperazine pyrophosphate: Daphnid 48-hour LC ₅₀ >10,000 mg/L (Estimated) ECOSAR: Neutral organics	EPI	NES: The LC ₅₀ value exceeds the water solubility (1.0e ⁺⁶ mg/L); NES are predicted for these endpoints.	

	Substituted Amine Phosphate Mixture			
PROPERTY/ENDPOINT	DATA	REFERENCE	DATA QUALITY	
	Substituted amine phosphate component: Scenedesmus pannonicus 4-day EC ₅₀ = 940 mg/L (Experimental); 4-day NOEC = 320 mg/L (Experimental)	Confidential study	Reported in a confidential study.; Study details and test conditions were not provided.	
	Substituted amine phosphate component: Green algae 96-hour EC ₅₀ = 325 mg/L (Estimated) ECOSAR: Confidential structure class	EPI		
	Substituted amine phosphate component: Green algae 96-hour EC ₅₀ = 4,396 mg/L (Estimated) ECOSAR: Neutral organics	EPI		
	Piperazine pyrophosphate: Green algae 96-hour EC ₅₀ >10,000 mg/L (Estimated) ECOSAR: Aliphatic amines	ÉPI		
	Piperazine pyrophosphate: Green algae 96-hour EC ₅₀ >10,000 mg/L (Estimated) ECOSAR: Neutral organics	EPI	NES: The LC ₅₀ value exceeds the water solubility (1.0e ⁺⁶ mg/L); NES are predicted for these endpoints.	
Chronic Aquatic Toxicity	LOW: The substituted amine phosphate measured chronic toxicity values for the pyrophosphate, and on estimated values all three surrogate species.	piperazine moiety, on estimated v	values for piperazine	
Fish ChV	Substituted amine phosphate component: Jordanella floridae 35-day NOEC ≥1,000 mg/L (Experimental)	Confidential study	Reported in a confidential study; study details and test conditions were not provided.	

Substituted Amine Phosphate Mixture			
PROPERTY/ENDPOINT	DATA	REFERENCE	DATA QUALITY
	Substituted amine phosphate component: Salmo gairdneri NOEC (macroscopic) = 500 mg/L (Experimental); NOEC (microscopic) <125 mg/L (Experimental)	Confidential study	Reported in a confidential study; study details and test conditions were not provided.
	Substituted amine phosphate component: <i>Daphnia magna</i> 21-day $LC_{50} = 32-56 \text{ mg/L}, 21-\text{day } LC_{100} = 56$ $mg/L, 21\text{day NOEC} = 18 \text{ mg/L}$ (Experimental)	Confidential study	Reported in a confidential study; study details and test conditions were not provided.
	Substituted amine phosphate component: Fish ChV = 1,102 mg/L (Estimated) ECOSAR: Confidential structure class	EPI	
	Substituted amine phosphate component: Fish ChV = 1,076 mg/L (Estimated) ECOSAR: Neutral organics	EPI	
	Piperazine pyrophosphate: Fish ChV ≥10,000 mg/L (Estimated) ECOSAR: Aliphatic amines	EPI	
	Piperazine pyrophosphate: Fish ChV ≥10,000 mg/L (Estimated) ECOSAR: Neutral organics	EPI	NES: The LC ₅₀ value exceeds the water solubility (1.0e ⁺⁶ mg/L); NES are predicted for these endpoints.

Substituted Amine Phosphate Mixture				
PROPERTY/ENDPOINT	DATA	REFERENCE	DATA QUALITY	
Daphnid ChV	Piperazine: Daphnia magna 21-day NOEC = 12.5 mg/L (immobile neonates) LOEC = 25 mg/L (immobile neonates) NOEC = 50 mg/L (reproduction) NOEC = 25 mg/L (growth) Semi-static conditions (Experimental)	ECHA, 2011	Study details reported in a secondary source; according to OECD Guideline 211.	
	Substituted amine phosphate component: Daphnid ChV = 14.85 mg/L (Estimated) ECOSAR: Confidential structure class	EPI	The toxicity value was estimated through application of acute-to-chronic ratios	
	Substituted amine phosphate component: Daphnid ChV = 343.93 mg/L (Estimated) ECOSAR: Neutral organics	EPI		
	Piperazine pyrophosphate: Daphnid ChV = 2,408 mg/L (Estimated) ECOSAR class: Aliphatic amines	EPI		
	Piperazine pyrophosphate: Daphnid ChV >10,000 mg/L (Estimated) ECOSAR: Neutral organics	EPI	NES: The LC ₅₀ value exceeds the water solubility (1.0x10 ⁶ mg/L); NES are predicted for these endpoints.	
Green Algae ChV	Piperazine: Selenastrum capricornutum (Pseudokirchnerella subcapitata) 72-hour NOEC >1,000 mg/L (growth rate) Static conditions (Experimental)	ECHA, 2011	Study details reported in secondary source; according to OECD Guideline 201.	

Substituted Amine Phosphate Mixture				
PROPERTY/ENDPOINT	DATA	REFERENCE	DATA QUALITY	
	Substituted amine phosphate	EPI	The toxicity value was estimated	
	component: Green algae $ChV = 0.70$	· ·	through application of acute-to-	
	mg/L		chronic ratios.	
	(Estimated)			
	ECOSAR: Confidential structure class			
	Substituted amine phosphate	EPI	The toxicity value was estimated	
	component: Green algae ChV = 81.26		through application of acute-to-	
	mg/L		chronic ratios.	
	(Estimated)			
	ECOSAR: Confidential structure class			
	Substituted amine phosphate	EPI		
	component: Green algae ChV = 313.17			
	mg/L			
	(Estimated)			
	ECOSAR: Neutral organics			
	Piperazine pyrophosphate: Green algae	EPI		
	ChV >10,000 mg/L			
	(Estimated)			
	ECOSAR: Aliphatic amines			
	Piperazine pyrophosphate: Green algae	EPI		
	ChV = 259,000 mg/L			
	(Estimated)			
	ECOSAR: Neutral organics			
	ENVIRONMENTAL I	FATE		
Fransport	The substituted amine phosphate mixtur	e is comprised of approximately 5	50% piperazine pyrophosphate and	
	50% of a substituted amine phosphate. B	and the control of th		
	Therefore, this mixture can be expected to partition predominately to water and soil. The components			
	anticipated to migrate from soil into grou			
	from either wet or dry surfaces is not exp	pected to be an important fate pro	cess based on the estimated vapor	

pressure of this mixture.

Substituted Amine Phosphate Mixture			
PROPERTY/ENDPOINT	DATA	REFERENCE	DATA QUALITY
Henry's Law Constant (atm-m³/mole)	<10 ⁻⁸ (Estimated)	Professional judgment	In water, the substituted amine phosphate mixture components are expected to be fully dissociated. Volatilization of the dissociated species from either wet surfaces is not expected to be an important fate process.
	Piperazine pyrophosphate: <10 ⁻¹⁰ (Estimated)	EPI	
	Substituted amine phosphate: <10 ⁻¹⁰ (Estimated)	EPI	
$\begin{tabular}{ll} Sediment/Soil \\ Adsorption/Desorption \\ Coefficient-K_{oc} \\ \end{tabular}$	Piperazine pyrophosphate: 62 (Estimated)	EPI	
	Substituted amine phosphate: 13 (Estimated)	EPI	
Level III Fugacity Model	Piperazine pyrophosphate: Air = <1% (Estimated) Water = 20% Soil = 80% Sediment = <1%	EPI	
	Substituted amine phosphate: Air = <1% (Estimated) Water = 35% Soil = 65% Sediment = <1%	EPI	
Persistence	HIGH: The substituted amine phosphate based on experimental data for the disso piperazine pyrophosphate. Additionally, substituted amine phosphate component	ciation species of the substituted a biodegradation estimates for pipe	mine phosphate component and erazine pyrophosphate and the

	Substituted Amine Phosphate Mixture			
PROPERT	TY/ENDPOINT	DATA	REFERENCE	DATA QUALITY
Water	Aerobic Biodegradation	Piperazine pyrophosphate: Days-Weeks (Primary survey model) Weeks-Months (Ultimate survey model)	EPI	
		Piperazine: Not readily biodegradable according to OECD 301C; 1.4% degradation after 2 weeks. (Measured for free base)	MITI, 1998	Measured biodegradation indicate slow removal by this pathway for the dissociated species, piperazine.
		Piperazine: Readily biodegradable according to OECD 301F; 65-70% in 2 weeks by O ₂ and CO ₂ and 39% by dissolved organic carbon (DOC) and OECD 301D; 90% in 2 weeks. Inherently biodegradable according to 302A; 96% degradation after 52 days. (Measured for free base)	ECHA, 2011	Measured biodegradation indicate potential for biodegradation for the dissociated species, piperazine.
		Substituted amine phosphate: Weeks (Primary survey model) Months (Ultimate survey model)	EPI	
		Substituted amine phosphate dissociation product: The range of reported aerobic biodegradation rates span from 0% removal to <30% removal after 14 days with activated sludge. (Measured for dissociation species)	Confidential study	Measured biodegradation indicate limited removal by this pathway for a dissociated species of the substituted amine phosphate.
	Volatilization Half-life for Model River	>1 year (Estimated)	Professional judgment	Based on the estimated Henry's Law Constant and the low rates of volatilization for completely dissociated species; applies to both ionic solids present in the substituted amine phosphate mixture.

	Substituted Amine Phosphate Mixture			
	PROPERTY/ENDPOINT	DATA	REFERENCE	DATA QUALITY
	Volatilization Half-life for Model Lake	>1 year (Estimated)	Professional judgment	Based on the estimated Henry's Law Constant and the low rates of volatilization for completely dissociated species; applies to both ionic solids present in the substituted amine phosphate mixture.
Soil	Aerobic Biodegradation	Substituted amine phosphate dissociation product: Not readily biodegradable: 0% biodegradation detected after 2 weeks with 100 ppm in 30 ppm activated sludge (OECD TG 301C) (Measured); 0% degradation after 28 days with 100 mg DOC/L in activated sludge (Zahn-Wellens test, OECD 302B) (Measured) Piperazine: In a variety of soil samples, complete degradation took 24 to 68 days with a lag period of 15 to 60 days respectively. Some samples reported no degradation at 3 months. (Measured for free base)		Value for dissociation product of the substituted amine phosphate component and piperazine pyrophosphate dissociation species, piperazine. Measured biodegradation demonstrate removal by this pathway.
	Anaerobic Biodegradation	Substituted amine phosphate dissociation product: 0-8.9% nitrification was observed after 28 days incubation with bacteria in Webster silty clay loam under anaerobic conditions (Measured) Piperazine: No degradation after 6 months under denitrifying, sulfate reducing, or methanogenic conditions. (Measured for free base)		Value for dissociated component of the substituted amine phosphate and piperazine pyrophosphate dissociation species, piperazine. Measured biodegradation rates demonstrate no removal by this pathway.

Substituted Amine Phosphate Mixture				
PROPEI	RTY/ENDPOINT	DATA	REFERENCE	DATA QUALITY
	Soil Biodegradation with Product Identification	Substituted amine phosphate dissociation product: Nitrification occurs in soil at a low rate (0.7 % organic N found as NO ₃ -N in week 10, and 0 % in week 28). (Measured)	Confidential study	Nonguideline study for the dissociated product of the substituted amine phosphate component.
	Sediment/Water Biodegradation			No data located.
Air	Atmospheric Half-life			No data located.
Reactivity	Photolysis	Substituted amine phosphate: Not a significant fate process (Estimated)	Boethling and Mackay, 2000; Professional judgment	This compound does not contain functional groups that would be expected to absorb light at environmentally significant wavelengths.
		Piperazine: 0.8 hour half-life (Measured for free base)	OECD SIDS, 2004	Value for piperazine pyrophosphate dissociation species, piperazine.
	Hydrolysis	Not a significant fate process (Estimated)	Boethling and Mackay, 2000; Professional judgment	Both ionic solids present in the substituted amine phosphate mixture do not contain functional groups that would be expected to hydrolyze readily under environmental conditions.
Environmental Half-Life		Substituted amine phosphate: 120 days	EPI; PBT Profiler	Half-life estimated for the predominant compartment, as
		Piperazine pyrophosphate: 75 days	EPI; PBT Profiler	determined by EPI and the PBT Profiler methodology.
Bioaccumulation		LOW: The substituted amine phosphate bioaccumulation based on an estimated I piperazine pyrophosphate and substitute	BCF and BAF values of <100 for	

Substituted Amine Phosphate Mixture				
PROPERTY/ENDPOINT	DATA	REFERENCE	DATA QUALITY	
Fish BCF	Piperazine pyrophosphate: 3.2 (Estimated)	EPI		
	Substituted amine phosphate component: 3.2 (Estimated)	EPI		
BAF	Piperazine pyrophosphate: 0.9 (Estimated)	EPI		
	Substituted amine phosphate component: 0.9 (Estimated)	EPI		
Metabolism in Fish	Substituted amine phosphate dissociation product: Uptake, bioaccumulation and elimination study with ¹⁴ C-labeled compound in fathead minnow (BCF = 0.48 and 0.26) and rainbow trout (BCF = 0.11, 0.05, 0.03) (Measured)	Confidential study	Nonguideline study that supports the low bioaccumulation concern for this substance and its dissociation products.	
ENVIRONMENTAL MONITORING AND BIOMONITORING				
Environmental Monitoring	No data located.	No data located.		
Ecological Biomonitoring	No data located.			
Human Biomonitoring	These chemicals were not included in the l	These chemicals were not included in the NHANES biomonitoring report (CDC, 2011).		

Adeka. Palmarole product information sheet. **2011**. http://www.adeka-palmarole.com/index.php?option=com_content&view=article&id=195%3Aadk-stab-fp-2100j&catid=58&Itemid=156 (accessed on June 07, 2011).

Bae, HS; Cho, YG; Oh, SE; et al. Anaerobic degradation of pyrrolidine and piperidine coupled with nitrate reduction. *Chemosphere* **2002**, 48:329-334.

Boethling, R; Mackay, D. *Handbook of Property Estimation Methods for Chemicals, Environmental Health Sciences*. Boca Raton: Lewis Publishers. **2000**.

Department of Health and Human Services Centers for Disease Control and Prevention (CDC). Fourth National Report on Human Exposure to Environmental Chemicals, Updated Tables, February 2011. Available at: http://www.cdc.gov/exposurereport/pdf/Updated_Tables.pdf as of May 10, 2011.

ECHA. European Chemicals Agency. Information on registered substances. **2011**. http://apps.echa.europa.eu/registered/re

EPA Sustainable Futures. *Using NonCancer Screening within the SF Initiative*. Environmental Protection Agency: Washington D.C. available at: http://www.epa.gov/opptintr/sf/pubs/noncan-screen.htm#systemic as of February 09, **2011**a.

[SF Assessment Guidance] EPA (Environmental Protection Agency). Sustainable Futures Summary Assessment. *Assessment of Discrete Organic Chemicals*. U.S. Environmental Protection Agency: Washington D.C. **2011b**. http://www.epa.gov/oppt/sf/pubs/iad_discretes_092011.pdf

EPI (*EPIWIN/EPISUITE*) *Estimations Programs Interface for Windows*, Version 4.0. U.S. Environmental Protection Agency: Washington D.C. http://www.epa.gov/opptintr/exposure/.

European Union Risk Assessment Report. *Piperazine Risk Assessment CAS No: 110-85-0 EINECS No: 203-808-3*. European Chemicals Bureau. 3rd Priority List v. 56. **2005**.

European chemical Substances Information System (ESIS) Classification, Labeling and Packaging of Dangerous Substances Annex VI to Regulation (EC) No 1272/2008 [Online] available at: http://esis.jrc.ec.europa.eu/index.php?PGM=cla as of March 14, 2012.

IUCLID. Dataset for Piperazine. European Commission – European Chemicals Bureau. 2000.

MITI. Biodegradation and bioaccumulation data of existing chemicals based on the CSCL Japan. Compiled under the supervision of Chemical Products Safety Division, Basic Industries Bureau, Ministry of International Trade & Industry, Japan; Chemicals Inspection & Testing Institute, Japan. Ed.; Japan Chemical Industry Ecology- Toxicology & Information Center: 1998.

OECD SIDS Initial Assessment Profile SIAM 18, 20-23. **2004**. http://webnet.oecd.org/Hpv/UI/handler.axd?id=fab0c5dd-0473-446e-9c90-a839404aa31f (accessed on July, 13, 2011).

OncoLogic. U.S. EPA and LogiChem, Inc. Version 7.0. 2005.

PBT Profiler. *Persistent (P), Bioaccumulative (B), and Toxic (T) Chemical (PBT) Profiler*. U.S. Environmental Protection Agency: Washington D.C. <u>www.pbtprofiler.net</u>.

Weil, E. Kirk-Othmer Encyclopedia of Chemical Technology. New York, NY: John Wiley & Sons; Flame Retardants, Phosphorus. Online Posting Date: October 18, 2001. **2001**.

Tetrabromobisphenol A Bis (2,3-dibromopropyl) Ether

Screening Level Hazard Summary

This table only contains information regarding the inherent hazards of flame retardant chemicals. Evaluation of risk considers both the hazard and exposure associated with substance including combustion and degradation byproducts. The caveats listed in the legend and footnote sections must be taken into account when interpreting the hazard information in the table below.

VL = Very Low hazard L = Low hazard M = Moderate hazard H = High hazard VH = Very High hazard — Endpoints in colored text (VL, L, M, H, and VH) were assigned based on empirical data. Endpoints in black italics (VL, L, M, H, and VH) were assigned using values from estimation software and professional judgment.

			Human Health Effects					iatic icity		nmental ate						
Chemical	CASRN	Acute Toxicity	Carcinogenicity	Genotoxicity	Reproductive	Developmental	Neurological	Repeated Dose	Skin Sensitization	Respiratory Sensitization	Eye Irritation	Dermal Irritation	Acute	Chronic	Persistence	Bioaccumulation
Tetrabromobisphenol A Bis (2,3-dibromopropyl) Ether	21850-44-2	L	М	M	M	M	L	M	М		L	L	L	L	VH	Н

Tetrabromobisphenol A Bis (2,3-dibromopropyl) Ether

SMILES: O(c1c(cc(cc1Br)C(c1cc(c(OCC(Br)CBr)c(c1)Br)Br)(C)C)Br)CC(Br)CBr

Synonyms: Benzene, 1,1'-(1-methylethylidene)bis[3,5-dibromo-4-(2,3-dibromopropoxy)- (TSCA Inventory); 1,1'-(1-Methylethylidene)bis(3,5-dibromo-4-(2,3-dibromopropoxy))benzene; 1,1'-(1-Methylethylidene)bis[3,5-dibromo-4-(2,3-dibromopropoxy)]benzene; 1,1'-(Isopropylidene)bis(3,5-dibromo-4-(2,3-dibromopropoxy))benzene); 1,1'-(isopropylidene)bis[3,5-dibromo-4-(2,3-dibromopropoxy)benzene]; 2,2-Bis[3,5-dibromo-4-(2,3-dibromopropoxy)benzene]; 2,2-Bis[3,5-dibromo-4-(2,3-dibromopropoxy)phenyl]propane; 2,2-Bis[3,5-dibromopropoxy)phenyl]propane; 2,2-Bis[4-(2,3-dibromopropoxy)-3,5-dibromophenyl]propane; 3,3',5,5'-TetrabromobisphenolA bis92,3-dibromopropyl) ether; 4,4'-Isopropylidenebis[2,6-dibromo-1-(2,3-dibromopropoxy)benzene]; 403AF; Bis(2,3-dibromopropoxy)tetrabromobisphenolA; Bromcal 66.8; Bromkal 66-8; D 5532; Dibromopropydian; FG 3100; FR 720; Fire guard 3100; Flame Cut 121K; Flame Cut 121R; GX 5532; Propane, 2,2-bis[3,5-dibromo-4-(2,3-dibromopropoxy)phenyl]-; PE-68; Pyroguard SR 720; SR 720; SAYTEX HP-800 A, HP-800 AG, HP-800 AGC; Tetrabromobisphenol A bis(2,3-dibromopropyl ether); Tetrabromobisphenol A bis(2,3-dibromopropyl) ether; Tetrabromobisphenol-A-bis-2,3-dibromopropyl ether)

Chemical Considerations: This is a discrete organic chemical with a MW below 1,000. EPI v 4.0 was used to estimate physical/chemical and environmental fate values as required. Measured values for available endpoints were incorporated into the estimations.

Polymeric: No

Oligomers: Not applicable

Metabolites, Degradates and Transformation Products: TBBPA bis(bromopropenyl ether) and TBBPA.

Analog: No analog Analog Structure: Not applicable

Endpoint(s) using analog values: Not applicable

Structural Alerts: Polyhalogenated aromatic hydrocarbons, immunotoxicity (U.S. EPA, 2011a)

Risk Phrases: Not classified by Annex I Directive 67/548/EEC & IUCLID (Pakalin et al., 2007).

Hazard and Risk Assessments: Risk assessment complete for TBBPA bis (2,3-dibromopropyl) ether by the European Chemicals Bureau in 2007 (Pakalin et al., 2007).

U.S. EPA TSCA Regulatory Status: This chemical is listed on the non-confidential Toxic Substances Control Act (TSCA) Inventory and is subject to a Section 4 test rule.

	Tetrabromobisphenol A Bis (2,3-dibromop	oropyl) Ether CASRN 21850-44-	2
PROPERTY/ENDPOINT	DATA	REFERENCE	DATA QUALITY
	PHYSICAL/CHEMICAL	PROPERTIES	
Melting Point (°C)	117 (Measured)	Tokyo Chemical Industry Co., 2010; ChemSpider, 2011	Selected value for assessment.
	114 (Measured)	NICNAS, 2001	Sufficient details were not available to assess the quality of this study; value reported in a secondary source.
	90-100 (Measured)	IPCS, 1995; Great Lakes Chemical Corporation, 1982a	These reported values may be for a commercial mixture.
	95 (Measured)	Mack, 2004	
Boiling Point (°C)	Decomposition at >270 (Measured)	IPCS, 1995	Decomposition is expected before the boiling point is reached.
Vapor Pressure (mm Hg)	<10 ⁻⁸ (Estimated)	EPI; EPA, 2011b	Cutoff value for non volatile compounds according to SF assessment guidance.
Water Solubility (mg/L)	<10 ⁻³ (Estimated)	EPI; EPA, 1999	Cutoff value for non soluble compounds according to HPV assessment guidance.
	1×10^3 (Measured)	IPCS, 1995	Inadequate; these values are not consistent
	<1×10 ³ (Measured)	NICNAS, 2001	with a non polar, highly brominated material with a MW near 1,000.
Log K _{ow}	>10 (Estimated)	EPI; EPA, 2011b	Cutoff value used according to SF assessment guidance.
Flammability (Flash Point)	Non flammable (Estimated)	Professional judgment	No experimental data located; based on its use as a flame retardant.
Explosivity	Not expected to form explosive mixtures with air (Estimated)	Professional judgment	No experimental data located; based on its use as a flame retardant.
Pyrolysis			No data located.
рН	Not applicable	Professional judgment	Does not contain functional groups that are expected to ionize under environmental conditions.

	Tetrabromobisphenol A Bis (2,3-dibromopropyl) Ether CASRN 21850-44-2					
PROPER'	TY/ENDPOINT	DATA	REFERENCE	DATA QUALITY		
\mathbf{pK}_{a}		Not applicable		Does not contain functional groups that are expected to ionize under environmental conditions.		
		HUMAN HEALTH	EFFECTS			
Toxicokinetics		TBBPA bis (2,3-dibromopropyl) ether, as a neat material, is estimated not to be absorbed through the skin, to have poor skin absorption when in solution, and to have poor absorption via the lungs and gastrointestinal tract. An experimental study in rats showed that the majority (95%) of TBBPA bis (2,3-dibromopropyl) ether is rapidly eliminated in the feces following single or multiple oral doses and absorption is slow and minimal. However, if absorbed, TBBPA bis (2,3-dibromopropyl) ether is slowly eliminated from the blood, with the liver being the main organ for deposition.				
Dermal Absorption	in vitro			No data located.		
Absorption, Distribution,	Oral, Dermal or Inhaled	Not absorbed through the skin as a neat material and poor absorption through	Professional judgment	Based on closely related confidential analogs with similar structures, functional		
Metabolism & Excretion		skin when in solution; poor absorption through the lung and gastrointestinal tract. (Estimated by analogy)		groups, and physical/chemical properties.		

	Tetrabromobisphenol A Bis (2,3-dibromopropyl) Ether CASRN 21850-44-2					
PROPER	TY/ENDPOINT	DATA	REFERENCE	DATA QUALITY		
		Following single or repeated (5 or 10 days) oral administrations of 20 mg/kg [\frac{14}{C}]-TBBPA bis (2,3-dibromopropyl) ether to male F-344 rats, the compound was poorly absorbed from the gastrointestinal tract and uptake to the systemic circulation was considered slow. The <i>C</i> _{max} (0.6 μg/mL) occurred at 7.4 hours after dosing. Distribution to the tissues accounted for < 1% of the dose at 96 hours while 95% of the dose (in [\frac{14}{C}] equivalents) was excreted in the feces within 36 hours of administration. Elimination in the urine accounted for <0.1% of the administered dose and 1% of the dose (as metabolites) was excreted in the bile after 24 hours.	Knudsen et al., 2007	Study details reported in primary source.		
Acute Mammalian	Toxicity	LOW: Based on oral and dermal LD ₅₀	values >2, 000 mg/kg and an inhal	lation LC ₅₀ value >20 mg/L.		
Acute Lethality	Oral Dermal	Mouse LD ₅₀ >20,000 mg/kg Mouse LD ₅₀ >20,000 mg/kg	IPCS, 1995 IPCS, 1995	Limited study details reported in a secondary source. Limited study details reported in a		
				secondary source.		
	Inhalation	Mouse $LC_{50} > 87,000 \text{ mg/m}^3 (87 \text{ mg/L})$	Great Lakes Chemical Corporation, 1982b	Limited study details reported in a secondary source.		
Carcinogenicity		MODERATE: No data located. Estima alkylation and professional judgment.	ted to have potential for carcinog			
	OncoLogic Results			No data located.		
	Carcinogenicity (Rat and Mouse)	There is potential for carcinogenicity effects based on a mechanistic consideration of the potential for alkylation (Estimated)	Professional judgment	Based on mechanistic considerations.		

PROPI	ERTY/ENDPOINT	DATA	REFERENCE	DATA QUALITY
22027	Combined Chronic Toxicity/ Carcinogenicity			No data located.
Genotoxicity		did not produce unscheduled DNA syn	O cells (<i>in vitro</i>), was negative in thesis in rats. TBBPA bis (2,3-dil	Salomonella typhimurium but did not an in vivo micronucleus assay in mice and bromopropyl) ether is also estimated to
	Gene Mutation in vitro	There is potential for mutagenicity based on a mechanistic consideration of the potential for alkylation (Estimated)	Professional judgment	Based on closely related confidential analogs with similar structures and functional groups.
		Positive, Ames assay (standard plate) in <i>Salmonella typhimurium</i> strains TA1535 and TA100 with and without metabolic activation and TA98 without metabolic activation.	Great Lakes Chemical Corporation, 1982a	Sufficient study details reported.
	Gene Mutation in vivo			No data located.
	Chromosomal Aberrations in vitro	Negative chromosomal aberrations in CHO cytogenetic assay with and without metabolic activation (precipitation was observed at the highest concentration).	IPCS, 1995	Reported in a secondary source.
	Chromosomal Aberrations in vivo	Negative for micronuleated polychromatic erythrocytes in B6C3F1 mice.	NTP, 2011	Reported in a secondary source.
	DNA Damage and Repair	Negative for unscheduled DNA synthesis assay in Sprague Dawley rats at 10, 50, 100, 500 or 1,000 µg/mL.	IPCS, 1995	Reported in a secondary source.
	Other (Mitotic Gene Conversion)			No data located.
Reproductive Ef		MODERATE: Estimated to have poter professional judgment.	ntial for reproductive effects base	ed on the potential for alkylation and

To	etrabromobisphenol A Bis (2,3-dibromop	ropyl) Ether CASRN 21850-44	-2		
PROPERTY/ENDPOINT	DATA	REFERENCE	DATA QUALITY		
Reproduction/ Developmental Toxicity Screen	There is potential for reproductive effects based on a mechanistic consideration of the potential for alkylation (Estimated)	Professional judgment	Based on mechanistic considerations.		
Combined Repeated Dose with Reproduction/ Developmental Toxicity Screen			No data located.		
Reproduction and Fertility Effects			No data located.		
Developmental Effects	MODERATE: Estimated to have potential for developmental effects based on the potential for alkylation and professional judgment.				
Reproduction/ Developmental Toxicity Screen	There is potential for developmental effects based on a mechanistic consideration of the potential for alkylation (Estimated)	Professional judgment	Based on mechanistic considerations.		
Combined Repeated Dose with Reproduction/ Developmental Toxicity Screen			No data located.		
Prenatal Development			No data located.		
Postnatal Development			No data located.		
Neurotoxicity	LOW: Estimated not to have potential	for neurotoxicity based on expe	ert judgment; no data located.		
Neurotoxicity Screening Battery (Adult)	Low potential for neurotoxicity. (Estimated)	Expert judgment	Estimated based on expert judgment.		
Repeated Dose Effects	MODERATE: There is potential for liver toxicity because TBBPA bis (2,3-dibromopropyl) ether is a highly				
	brominated compound. Located data v	vere insufficient.			

	Tetrabromobisphenol A Bis (2,3-dibromopropyl) Ether CASRN 21850-44-2					
PROPERTY/ENDPOINT	DATA	REFERENCE	DATA QUALITY			
	Potential for liver effects based on a mechanistic consideration of this highly brominated compound (Estimated)	Professional judgment	Based on closely related confidential analogs with similar structures and functional groups.			
	Mice were administered TBBPA bis (2,3-dibromopropyl) ether in their diet at 200 or 2,000 mg/kg-day for 90 days. No deaths, or abnormal symptoms observed in gross pathological examination.	IPCS, 1995	Limited study details reported in a secondary source.			
Skin Sensitization	MODERATE: No data located. Estima alkylation and professional judgment.	ated to have potential for skin sens	sitization based on the potential for			
Skin Sensitization	There is potential for skin sensitization based on a mechanistic consideration of the potential for alkylation. (Estimated by analogy)	Professional judgment	Based on mechanistic considerations.			
Respiratory Sensitization	No data located.					
Respiratory Sensitization			No data located.			
Eye Irritation	LOW: Estimated to not cause eye irrit	ation based on expert judgment.				
Eye Irritation	Low potential for eye irritation. (Estimated)	Expert judgment	Estimated based on expert judgment.			
	Workers report development of eye irritation following exposure to a complex mixture of airborne contaminants that included TBBPA bis (2,3-dibromopropyl) ether.	Great Lakes Chemical Corporation, 1999	Evidence is based on isolated incidents and workers were exposed to a complex mixture of airborne contaminants while melt processing that uses thermoplastic resin formulators containing this substance as an additive.			
Dermal Irritation	LOW: Estimated to not cause dermal i	irritation based on expert judgme	nt.			
Dermal Irritation	Low potential for dermal irritation. (Estimated)	Expert judgment	Estimated based on expert judgment.			

Tetrabromobisphenol A Bis (2,3-dibromopropyl) Ether CASRN 21850-44-2					
PROPERTY/ENDPOINT	DATA	REFERENCE	DATA QUALITY		
	Workers report development of dermal irritation following exposure to a complex mixture of airborne contaminants that included TBBPA bis (2,3-dibromopropyl) ether.	Great Lakes Chemical Corporation, 1999	Evidence is based on isolated incidents and workers were exposed to a complex mixture of airborne contaminants while melt processing that uses thermoplastic resin formulators containing this substance as an additive.		
Endocrine Activity	bis (2,3-dibromopropyl) ether may have dibromopropyl) ether appears to inhib interference with estrogen receptors (E with AhR -mediated, androgenic or presented).	ve potential estrogenic and transfit sulfation of estradiol (E2), but ER). TBBPA bis (2,3-dibromoprogestagenic pathways. TBBPA bixine (T4) for binding to human t	theract with the endocrine system. TBBPA thyretin-binding effects. TBBPA bis (2,3-does not exhibit estrogenic activity via opyl) ether also does not appear to interfere is (2,3-dibromopropyl) ether competed transthyretin (TTR), but did not exhibit		
	Negative; did not cause inhibition of CYP17 catalytic activity in human H295R adrenocortical carcinoma cells.	Cantón et al., 2006	Data taken from primary study.		
	Positive for estradiol sulfotransferase (E2SULT)-enzyme inhibition in E2SULT assay	Hamers et al., 2006	Data taken from primary study.		
	Negative for agonistic and antiagonistic interactions with aryl hydrocarbon (AhR), androgen (AR), progesterone (PR), and estrogen (ER) receptors in series of CALUX assays.	Hamers et al., 2006	Data taken from primary study.		
	Positive for displacement of thyroid hormone precursor thyroxine (T4) from plasma transport protein in TTR binding assay	Hamers et al., 2006	Data taken from primary study.		
	Negative for potentiating and antagonistic activity with T3-mediated cell proliferation in T-screen.	Hamers et al., 2006	Data taken from primary study.		

Tetrabromobisphenol A Bis (2,3-dibromopropyl) Ether CASRN 21850-44-2					
PROPER'	TY/ENDPOINT	DATA	REFERENCE	DATA QUALITY	
Immunotoxicity		Potential for immunotoxicity based on alert and professional judgment.	1 1 1	ed aromatic hydrocarbons structural	
	Immune System Effects	Potential for immunotoxicity based on the presence of the polyhalogenated aromatic hydrocarbons structural alert.	EPA, 2011a; Professional judgment	Estimated based on the presence of a structural alert	
		ECOTOXICI	TY		
ECOSAR Class		Halo ethers, Neutral organics			
Acute Toxicity		LOW: Based on estimated acute toxicit (NES).	ty values for fish, daphnid, and al	gae that suggest no effects at saturation	
Fish LC ₅₀		Fish 96-hour LC ₅₀ = 0.00101 mg/L ECOSAR: Halo ethers	EPI	NES: The log $K_{\rm ow}$ of 11.52 for this chemical exceeds the SAR limitation for log $K_{\rm ow}$ of 5.0; NES are predicted.	
		Fish 96-hour LC ₅₀ = 6.44x10 ⁻⁶ mg/L ECOSAR: Neutral organics	EPI	NES: The log K_{ow} of 11.52 for this chemical exceeds the SAR limitation for log K_{ow} of 5.0; NES are predicted.	
Daphnid LC ₅₀		Daphnia 48-hour $LC_{50} = 0.000637$ mg/L ECOSAR: Halo ethers	EPI	NES: The log K_{ow} of 11.52 for this chemical exceeds the SAR limitation for log K_{ow} of 5.0; NES are predicted.	
		Daphnia 48-hour LC ₅₀ = 0.1.17x10 ⁻⁵ mg/L ECOSAR: Neutral organics	EPI	NES: The log $K_{\rm ow}$ of 11.52 for this chemical exceeds the SAR limitation for log $K_{\rm ow}$ of 5.0; NES are predicted.	
Green Algae EC ₅₀		Green algae 96-hour EC ₅₀ = 0.000251 mg/L ECOSAR: Neutral organics	EPI	NES: The log $K_{\rm ow}$ of 11.52 for this chemical exceeds the SAR limitation for log $K_{\rm ow}$ of 6.4; NES are predicted.	
Chronic Aquatic To	oxicity	LOW: Based on estimated chronic toxi			
Fish ChV		Fish ChV = 1.33×10^{-6} mg/L ECOSAR: Halo ethers	EPI	NES: The log $K_{\rm ow}$ of 11.52 for this chemical exceeds the SAR limitation for log $K_{\rm ow}$ of 8.0; NES are predicted.	
		Fish ChV = 4.95x10 ⁻⁷ mg/L ECOSAR: Neutral organics	EPI	NES: The log K_{ow} of 11.52 for this chemical exceeds the SAR limitation for log K_{ow} of 8.0; NES are predicted.	

	Tetrabromobisphenol A Bis (2,3-dibromo	opropyl) Ether CASRN 21850-44-2	2
PROPERTY/ENDPOINT	DATA	REFERENCE	DATA QUALITY
Daphnid ChV	Daphnid ChV = 1.93x10 ⁻⁵ mg/L ECOSAR: Halo ethers	EPI	NES: The log K_{ow} of 11.52 for this chemical exceeds the SAR limitation for log K_{ow} of 8.0; NES are predicted.
	Daphnid ChV = 5.83x10 ⁻⁶ mg/L ECOSAR: Neutral organics	EPI	NES: The log K_{ow} of 11.52 for this chemical exceeds the SAR limitation for log K_{ow} of 8.0; NES are predicted.
Green Algae ChV	Green Algae ChV = 0.000517 mg/L ECOSAR: Neutral organics	EPI	NES: The log K_{ow} of 11.52 for this chemical exceeds the SAR limitation for log K_{ow} of 8.0; NES are predicted.
	ENVIRONMENT	CAL FATE	
Transport	to have low mobility in soil based of atmosphere, TBBPA bis (2,3-dibro atmospheric oxidation is not expec Henry's Law Constant, volatilizati rate. Level III fugacity models indi predominantly to sediment and soi	tionships (QSARs). TBBPA bison estimations indicating strong mopropyl) ether is likely to existed to be a significant route of confrom water or moist soil is not cate that TBBPA bis (2,3-dibrol.)	s (2,3-dibromopropyl) ether is expected g absorption to soil. If released to the st solely as particulate. As a particulate, environmental removal. Based on the lot expected to occur at an appreciable omopropyl) ether will partition
Henry's Law Constant (atm-m³/mole)	ent <10 ⁻⁸ (Estimated)	EPI; Professional judgment	Cutoff value for non volatile compounds.
$\begin{tabular}{ll} Sediment/Soil \\ Adsorption/Desorption \\ Coefficient-K_{oc} \\ \end{tabular}$	>30,000 (Estimated)	EPI; EPA, 2011b	Cutoff value for non mobile compounds according to SF assessment guidance.
Level III Fugacity Model	Air = <1% (Estimated) Water = 5% Soil = 95% Sediment = <1%	EPI	

	Te	trabromobisphenol A Bis (2,3-dibromop	ropyl) Ether CASRN 21850-44-2		
PRO	PERTY/ENDPOINT	DATA	REFERENCE	DATA QUALITY	
Persistence		VERY HIGH: High persistence of TBBPA bis (2,3-dibromopropyl) ether is expected as a result of located biodegradation studies and the absence of other expected likely removal processes under environmental conditions. In the course of a 28-day MITI test, only 1% of TBBPA bis (2,3-dibromopropyl) ether was degraded. TBBPA bis (2,3-dibromopropyl) ether will exist primarily in the particulate phase in the atmosphere and is not expected to undergo removal by gas phase oxidation reactions. It is also not anticipated to undergo removal by hydrolysis.			
Water	Aerobic Biodegradation	1% after 4 weeks OECD 301C; test concentration of 100 mg/L and concentration of activated sludge inoculum of 30 mg/L (Measured)	MITI, 2007	Adequate, guideline study.	
	Volatilization Half-life for Model River	>1 year (Estimated)	EPI		
	Volatilization Half-life for Model Lake	>1 year (Estimated)	EPI		
Soil	Aerobic Biodegradation			No data located.	
	Anaerobic Biodegradation	Not probable (Estimated)	Professional judgment	Large MW substances are not anticipated to be assimilated by microorganisms. Therefore, anaerobic biodegradation is not expected to be an important removal process.	
	Soil Biodegradation w/ Product Identification			No data located.	
	Sediment/Water Biodegradation			No data located.	
Air	Atmospheric Half-life	12 hours (Estimated)	EPI		
Reactivity	Photolysis			No data located.	
	Hydrolysis	Not a significant fate process (Estimated)	Boethling and Mackay, 2000; Professional judgment	The substance does not contain functional groups that would be expected to hydrolyze readily under environmental conditions.	

Tetrabromobisphenol A Bis (2,3-dibromopropyl) Ether CASRN 21850-44-2					
PROPERTY/ENDPOINT	DATA	REFERENCE	DATA QUALITY		
Environmental Half-life	>180 days (Estimated)	EPI; PBT Profiler	Half-life estimated for the predominant compartment, as determined by EPI and the PBT Profiler methodology.		
Bioaccumulation	HIGH: Based on an estimated BAF of 1 bioaccumulation is high.	HIGH: Based on an estimated BAF of 12,000 and its detection in Great Lakes Herring gull eggs, potential for bioaccumulation is high.			
Fish BCF	3.4 to 43 (15 μg/L concentration) <17 to 130 (1.5 μg/L concentration) (Measured)	MITI, 2007	Adequate, guideline study.		
BAF	12,000 (Estimated)	EPI			
Metabolism in Fish			No data located.		
	ENVIRONMENTAL MONITORING	G AND BIOMONITORING			
Environmental Monitoring TBBPA bis (2,3-dibromopropyl) ether was identified in dust collected near an artificial stream and pond system (Harju et al., 2009); in sewage sludge samples from southern China; in sediments from southern Caude 2009) and in water, sediment and soil along the Liuyang River in China (Qu et al., 2011).			; in sediments from southern China (Shi et al.,		
Ecological Biomonitoring Detected in Great Lakes Herring gull eggs (Letcher and Chu, 2010).					
Human Biomonitoring	This chemical was not included in the NH	ANES biomonitoring report (CDC,	2011).		

Boethling, R.S.; Mackay, D. *Handbook of property estimation methods for chemicals: Environmental and health sciences.* Boca Raton, FL: Lewis Publishers, **2000.**

Cantón, R.; Sanderson, J.; Nijmeijer, S.; et al. *In vitro* effects of brominated flame retardants and metabolites on CYP17 catalytic activity: A novel mechanism of action? *Toxicol. Appl. Pharmacol.* **2006**, 274:274-281.

Chemspider. ChemSpider; Structure-based Chemistry Information. Royal Society of Chemistry:London. **2011.** http://www.chemspider.com (accessed on January 20, 2011).

CDC (Centers for Disease Control and Prevention). Fourth National Report on Human Exposure to Environmental Chemicals, Updated Tables. Department of Health and Human Services. 2011. http://www.cdc.gov/exposurereport/pdf/Updated_Tables.pdf (accessed on May 10, 2011).

EPA Sustainable Futures. *Using NonCancer Screening within the SF Initiative*. Environmental Protection Agency: Washington D.C. http://www.epa.gov/opptintr/sf/pubs/noncan-screen.htm#systemic (accessed on February 09, **2011a**).

[SF Assessment Guidance] EPA (Environmental Protection Agency). Sustainable Futures Summary Assessment. *Assessment of Discrete Organic Chemicals*. U.S. Environmental Protection Agency: Washington D.C. **2011b**. http://www.epa.gov/oppt/sf/pubs/iad_discretes_092011.pdf

[HPV Assessment Guidance] EPA (Environmental Protection Agency). Determining the Adequacy of Existing Data. U.S. Environmental Protection Agency: Washington D.C. **1999**. http://www.epa.gov/hpv/pubs/general/datadeqfn.pdf

EPI (*EPIWIN/EPISUITE*) Estimations Programs Interface for Windows, Version 4.0. U.S. Environmental Protection Agency: Washington D.C. http://www.epa.gov/opptintr/exposure/.

Great Lakes Chemical Corporation. Letter from Great Lakes Chemical Corporation to U.S. EPA regarding skin and eye irritation in workers exposed to bis(2,3,-Dibromopropyl)Ether, Tetrabromobisphenol A-. TSCA Section 8E Report, OTS05573935. U.S. EPA Doc. No. 88990000194. **1999.**

Great Lakes Chemical Corporation. Ames/Salmonella plate assay report on bis(2,3-dibromopropyl)ether of tetrabromobisphenol A with attachments. TSCA Section 8E, OTS0503680. U.S. EPA Doc. No. 8888200436. **1982a.**

Great Lakes Chemical Corporation. Ames/Salmonella plate assay report on bis(2,3-dibromopropyl)ether of tetrabromobisphenol A with attachments. TSCA Section 8E Report, OTS0503680. U.S. EPA Doc. No. 8888200426. **1982b**

Hamers, T.; Kamstra, J.; Sonneveld, E.; et al. *In vitro* profiling of the endocrine-disrupting potency of brominated flame retardants. *Toxicol. Sci.* **2006**, 92(1):157-173.

Harju, M.; Heimstad, E.; Herzke, D.; et al. Current state of knowledge and monitoring requirements - emerging "new" brominated flame retardants in flame retarded products and the environment (TA-2462/2008) [Online] Norwegian Pollution Control Authority. **2009.** www.klif.no/publikasjoner/2462/ta2462.pdf (accessed on January 20, 2011).

IPCS (International Programme on Chemical Safety). Environmental Health Criteria 172. Tetrabromobisphenol A and derivatives. **1995.** http://www.inchem.org/documents/ehc/ehc/ehc172.htm (accessed on January 14, 2011).

Knudsen, G.A.; Jacobs, L.M.; Kuester, R.K.; et al. Absorption, distribution, metabolism and excretion of intravenously and orally administered tetrabromobisphenol A [2,3-dibromopropyl ether] in male Fischer-344 rats. *Toxicology* **2007**, 237:158-167.

Letcher, R.; Chu, S. High-sensitivity method for determination of tetrabromobisphenol-S and tetrabromobisphenol-A derivative flame retardants in great lakes herring gull eggs by liquid chromatography-atmospheric pressure photoionization-tandem mass spectrometry. *Environ Sci Technol.* **2010**, 44(22):8615-8621.

Mack, A.G. *Flame Retardants, Halogenated*. Kirk-Othmer Encyclopedia of Chemical Technology. Wiley-Interscience. Posted online: September 17, **2004.**

MITI. Biodegradation and bioaccumulation data of existing chemicals based on the CSCL Japan. Compiled under the supervision of Chemical Products Safety Division, Basic Industries Bureau, Ministry of International Trade & Industry, Japan; Chemicals Inspection & Testing Institute, Japan. Ed.; Japan Chemical Industry Ecology-Toxicology & Information Center: 2007.

NICNAS (National Industrial Chemicals Notification and Assessment Scheme). Priority Existing Chemical Assessment Report No. 20. Polybrominated Flame Retardants (PBFRs) [Online] **2001.** http://www.nicnas.gov.au/publications/car/pec/pec/20/pec_20_full_report_pdf.pdf.

NTP (National Toxicology Program). Tetrabromobisphenol A-bis(2,3-dibromopropyl ether) National Toxicology Program, Department of Health and Human Services. **2011.** http://ntp-apps.niehs.nih.gov/ntp_tox/index.cfm?searchterm=21850-44-2&fuseaction=ntpsearch.searchresults.

PBT Profiler *Persistent (P)*, *Bioaccumulative (B)*, and *Toxic (T)* Chemical (PBT)Profiler, U.S. Environmental Protection Agency: Washington D.C. www.pbtprofiler.net.

Pakalin, S., Cole, T., Steinkellner, J., et al. Review on production processes of decabromodiphenyl ether (DECABDE) used in polymeric applications in electrical and electronic equipment, and assessment of the availability of potential alternatives to DECABDE. [Online]. **2007.** http://ecb.jrc.ec.europa.eu/documents/Existing-Chemicals/Review on production process of decaBDE.pdf (accessed on January 20, 2011).

Qu, G.; Shi, J.; Wang, T.; et al. Identification of tetrabromobisphenol A diallyl ether as an emerging neurotoxicant in environmental samples by bioassay-directed fractionation and HPLC-APCI-MS/MS. *Environ. Sci. Technol.* **2011**, 45(11):5009-5016.

Shi, T.; Chen, S.-J.; Luo, X.-J.; et al. Occurrence of brominated flame retardants other than polybrominated diphenyl ethers in environmental and biota samples from southern China. *Chemosphere* **2009**, 74:910-916.

Tokyo Chemical Industry Co., LTD. Safety Data Sheet for 2,2-Bis[3,5-dibromo-4-(2,3-dibromopropoxy)phenyl]propane [Online] **2010.** http://www.tciamerica.com/catalog/B2022.html (accessed on May 31, 2011).



TBBPA Glycidyl Ether, TBBPA Polymer

Screening Level Hazard Summary

This table only contains information regarding the inherent hazards of flame retardant chemicals. Evaluation of risk considers both the hazard and exposure associated with substance including combustion and degradation byproducts. The caveats listed in the legend and footnote sections must be taken into account when interpreting the hazard information in the table below.

VL = Very Low hazard L = Low hazard M = Moderate hazard H = High hazard VH = Very High hazard — Endpoints in colored text (<math>VL, L, M, H, and VH) were assigned based on empirical data. Endpoints in black italics (VL, L, M, H, and VH) were assigned using values from estimation software and professional judgment.

This hazard designation is driven by potential for lung overloading as a result of dust forming operations.

♦ Different formulations of the commercial product are available. One of these many formulations has an average MW of ~1,600 and contains significant amounts of lower MW components. These lower MW components are primarily unchanged starting materials that have hazard potentials different than the polymeric flame retardant, as follows: VERY HIGH-Estimated potential for bioaccumulation; HIGH-Experimental concern for acute aquatic toxicity; HIGH-Estimated potential for chronic aquatic toxicity; MODERATE-Experimental concern for developmental; and MODERATE-Estimated potential for carcinogencity, genotoxicity, repeated dose, reproductive, and skin and respiratory sensitization toxicity.

		Human Health Effects				Aqu Toxi		Enviror Fa	nmental ite							
Chemical	CASRN	Acute Toxicity	Carcinogenicity	Genotoxicity	Reproductive	Developmental	Neurological	Repeated Dose	Skin Sensitization	Respiratory Sensitization	Eye Irritation	Dermal Irritation	Acute	Chronic	Persistence	Bioaccumulation
TBBPA Glycidyl Ether, TBBPA Polymer	68928-70-1	L	$L \blacklozenge$	L lack	$L \blacklozenge$	$L \blacklozenge$	L	M♦ ^d	L lack	•	L	\boldsymbol{L}	$L \blacklozenge$	L lack	VH	$L \phi$

TBBPA Glycidyl Ether, TBBPA Polymer

SMILES: The polymer component with MW >1,000 is not amenable to SMILES notation.

Synonyms: Phenol, 4,4'-(1-methylethylidene)bis[2,6-dibromo-, polymer with 2,2'-[(1-methylethylidene)bis[(2,6-dibromo-4,1-phenylene)oxymethylene]]bis[oxirane] (TSCA Inventory); 4,4'-propane-2,2-diylbis(2,6-dibromophenol) - 2,2'-{propane-2,2-diylbis[(2,6-dibromobenzene-4,1-diyl)oxymethanediyl]}dioxirane (1:1); Tetrabromobisphenol A - Tetrabromobisphenol A diglycidyl ether polymer; Tetrabromobisphenol A, 2,2-bis(4-(2,3-epoxypropyloxy)dibromophenyl)propane polymer

Chemical Considerations: This alternative is a high MW polymer. The extent of polymerization and thus average MW is formulation dependent. The higher MW oligomers, with a MW >1,000, are assessed together using the Sustainable Futures (SF) polymer assessment criteria in this report (U.S. EPA, 2010). However, it should be noted that at least one formulation of CASRN 68928-70-1 has a number average molecular weight (MW_n) of 1,600 with 12.7% <1,000 resulting from the presence of unchanged starting materials. The summary of the hazards of these unchanged starting materials, if present in the commercial formulation, are provided in Table 4-4 as a footnote (\blacklozenge).

Polymeric: Yes

Oligomers: Commercial brominated epoxy polymer products represented by CASRN 68928-70-1 typically are comprised of high MW epoxy-terminated oligomers.

Metabolites, Degradates and Transformation Products: None

Analog: No analog
Endpoint(s) using analog values: Not applicable

Analog Structure: Not applicable

Structural Alerts: None identified

Risk Phrases: Not classified by Annex VI Regulation (EC) No 1272/2008 (ESIS, 2011).

Hazard and Risk Assessments: None identified

U.S. EPA TSCA Regulatory Status: This chemical is listed on the non-confidential Toxic Substances Control Act (TSCA) Inventory and is exempt from reporting under the Chemical Data Reporting rule (CDR).

	TBBPA Glycidyl Ether, TBBPA Polym	ner CASRN 68928-70-1	
PROPERTY/ENDPOINT	DATA	REFERENCE	DATA QUALITY
	PHYSICAL/CHEMICAL PR	ROPERTIES	
Melting Point (°C)	135–150 (Measured)	ICL Industrial Products, 2011	For the commercial product F-2300H. The melting points reported cover a broad range and are anticipated to be formulation specific liquid-glass transition temperatures.
	105-115; 150 ± 5 (Measured)	NICNAS, 2001	For the commercial product F-2300H. The melting points reported cover a broad range and are anticipated to be formulation specific liquid-glass transition temperatures.
Boiling Point (°C)	>300 (Estimated)	Professional judgment	Cutoff value used for large, high MW solids.
Vapor Pressure (mm Hg)	<10 ⁻⁸ (Estimated)	Professional judgment; EPA, 2010	Cutoff value for large, high MW non- ionic polymers according to SF polymer assessment guidance.
Water Solubility (mg/L)	<10 ³ (Estimated)	Professional judgment; EPA, 2010	Cutoff value for large, high MW non- ionic polymers according to SF polymer assessment guidance.
	Insoluble (Measured)	ICL Industrial Products, 2011; NICNAS, 2001	For the commercial product F-2300H; qualitative value that cannot be used to evaluate other endpoints within the hazard assessment.
Log K _{ow}			No data located; polymers with a MW >1,000 are outside the domain of the available estimation methods.
Flammability (Flash Point)	Non flammable (Estimated)	Professional judgment	No experimental data located; based on its use as a flame retardant.
Explosivity	Not expected to form explosive mixtures with air (Estimated)	Professional judgment	No experimental data located; based on its use as a flame retardant.
Pyrolysis			No data located.

		TBBPA Glycidyl Ether, TBBPA Polymo	er CASRN 68928-70-1					
PROPE	RTY/ENDPOINT	DATA	REFERENCE	DATA QUALITY				
рН		Not applicable	Professional judgment	Does not contain functional groups that are expected to ionize under environmental conditions.				
pK _a		Not applicable	Professional judgment	Does not contain functional groups that are expected to ionize under environmental conditions.				
		HUMAN HEALTH EFF						
Toxicokinetics		There is no absorption expected for any route of exposure. This polymer is large, with a MW >1,000. It expected to have limited bioavailability and therefore is not expected to be readily absorbed, distributed metabolized in the body. However, there are formulations of the commercial product available that may contain significant amounts of lower MW components; absorption may occur more readily in this case.						
Dermal Absorption	on <i>in vitro</i>		No data located.					
Absorption, Distribution, Metabolism & Excretion	Oral	No absorption is expected for any route of exposure (Estimated)	Professional judgment	Estimated based on professional judgment.				
Acute Mammalia	n Toxicity	LOW: This polymer is large, with a MW >1,000. It is expected to have limited bioavailability and therefore is of low potential for acute mammalian toxicity.						
Acute Lethality	Oral Dermal Inhalation	Limited bioavailability expected (Estimated)	Professional judgment; EPA, 2010	Based on SF polymer assessment guidance.				
Carcinogenicity		LOW: This polymer is large, with a MW >1,000. It is expected to have few to no residual monomers, crosslinking, swellability, dispersability, potential for inhalation, nor hindered amine groups and therefore has low potential for carcinogenicity.						
	OncoLogic Results			No data located.				
	Carcinogenicity (Rat and Mouse) Combined Chronic Toxicity/Carcinogenicity	Limited bioavailability expected (Estimated)	Professional judgment; EPA, 2010	Based on SF polymer assessment guidance.				
	Toxicity/ Carcinogenicity							

		TBBPA Glycidyl Ether, TBBPA Polymo	er CASRN 68928-70-1						
PROPE	RTY/ENDPOINT	DATA	REFERENCE	DATA QUALITY					
Genotoxicity		LOW: This polymer is large, with a MV	\overline{V} >1,000. It is expected to have lin	mited bioavailability and therefore					
		has low potential for genotoxicity.							
	Gene Mutation in vitro								
	Gene Mutation in vivo								
	Chromosomal								
	Aberrations in vitro		,						
	Chromosomal	Limited bioavailability expected	Professional judgment; EPA,	Based on SF polymer assessment					
	Aberrations in vivo	(Estimated)	2010	guidance.					
	DNA Damage and								
	Repair								
	Other (Mitotic Gene								
	Conversion)								
Reproductive Effe	/	LOW: This polymer is large, with a MW >1,000. It is expected to have limited bioavailability and therefore							
-		has low potential for reproductive effects.							
	Reproduction/								
	Developmental Toxicity								
	Screen								
	Combined Repeated	Limited his availability arms at a	Due facei and in demants EDA	Donad on CE nolumen assessment					
	Dose with Reproduction/	Limited bioavailability expected (Estimated)	Professional judgment; EPA, 2010	Based on SF polymer assessment					
	Developmental Toxicity	(Estimated)	2010	guidance.					
	Screen								
	Reproduction and								
	Fertility Effects								
Developmental Ef	ffects	LOW: This polymer is large, with a MV		mited bioavailability and therefore					
		has low potential for developmental effe	ects.						
	Reproduction/								
	Developmental Toxicity								
	Screen								
	Combined Repeated	Limited bioavailability expected	Professional judgment; EPA,	Based on SF polymer assessment					
	Dose with Reproduction/	(Estimated)	2010	guidance.					
	Developmental Toxicity								
	Screen	, , , , , , , , , , , , , , , , , , ,							
	Prenatal Development								

		TBBPA Glycidyl Ether, TBBPA Polyme	er CASRN 68928-70-1							
PROPER	RTY/ENDPOINT	DATA	REFERENCE	DATA QUALITY						
	Postnatal Development									
Neurotoxicity		LOW: This polymer is large, with a MV	LOW: This polymer is large, with a MW >1,000. It is expected to have limited bioavailability and therefore							
		has low potential for neurotoxicity.								
	Neurotoxicity Screening	Limited bioavailability expected	Professional judgment; EPA,	Based on SF polymer assessment						
	Battery (Adult)	(Estimated)	2010	guidance.						
Repeated Dose Eff	fects	MODERATE: This polymer is large, with a MW >1,000. It is expected to have limited bioavailability;								
		however, because the MW_n is >10,000 th	nere is the possibility of lung over	loading in dust forming conditions.						
		This polymer MW_n is >10,000; potential	Professional judgment; EPA,	Based on SF polymer assessment						
		for irreversible lung damage as a result	2011	guidance.						
		of lung overloading								
		(Estimated)								
Skin Sensitization		LOW: Estimated not to have potential f								
	Skin Sensitization	Low potential for skin sensitization.	Expert judgment	Estimated based on expert						
		(Expected)		judgment.						
Respiratory Sensit		No data located.								
	Respiratory Sensitization			No data located.						
Eye Irritation		LOW: Estimated not to have potential f								
	Eye Irritation	Low potential for skin sensitization.	Expert judgment	Estimated based on expert						
		(Expected)		judgment.						
Dermal Irritation		LOW: Estimated not to have potential f								
	Dermal Irritation	Low potential for skin sensitization.	Expert judgment	Estimated based on expert						
		(Expected)		judgment.						
Endocrine Activity	y	This polymer is large, with a MW >1,00		crine activity due to its poor						
		bioavailability and inability to be readil	· ·							
		Limited bioavailability expected	Professional judgment; EPA,	Based on SF polymer assessment						
		(Estimated)	2010	guidance.						
Immunotoxicity		This polymer is large, with a MW >1,00	0. It is expected to have limited b	ioavailability and therefore has						
		low potential for immunotoxicity.								
	Immune System Effects	Limited bioavailability expected	Professional judgment; EPA,	Based on SF polymer assessment						
		(Estimated)	2010	guidance.						
		ECOTOXICITY								
ECOSAR Class		Not applicable								

	TBBPA Glycidyl Ether, TBBPA Polyme	er CASRN 68928-70-1					
PROPERTY/ENDPOINT	DATA	REFERENCE	DATA QUALITY				
Acute Toxicity	LOW: Non-ionic polymers with a MW >1,000 and negligible water solubility are estimated to display no effects at saturation (NES). These polymers display NES because the amount dissolved in water is not anticipated to reach a concentration at which adverse effects may be expressed. Guidance for the assessment of aquatic toxicity hazard leads to a low potential for those materials that display NES.						
Fish LC ₅₀	NES	Professional judgment	The large MW, limited bioavailability and low water solubility suggest there will be NES.				
Daphnid LC ₅₀	NES	Professional judgment	The large MW, limited bioavailability and low water solubility suggest there will be NES.				
Green Algae EC ₅₀	NES	Professional judgment	The large MW, limited bioavailability and low water solubility suggest there will be NES.				
Chronic Aquatic Toxicity	LOW: Non-ionic polymers with a MW						
	These polymers display NES because the concentration at which adverse effects in hazard leads to a low potential for those	nay be expressed. Guidance for t					
Fish ChV	NES	Professional judgment	The large MW, limited bioavailability and low water solubility suggest there will be NES.				
Daphnid ChV	NES	Professional judgment	The large MW, limited bioavailability and low water solubility suggest there will be NES.				
Green Algae ChV	NES	Professional judgment	The large MW, limited bioavailability and low water solubility suggest there will be NES.				
	ENVIRONMENTAL F	ATE					

		TBBPA Glycidyl Ether, TBBPA Polymo	er CASRN 68928-70-1				
PROPE	RTY/ENDPOINT	DATA	REFERENCE	DATA QUALITY			
Transport		The estimated negligible water solubility and estimated negligible vapor pressure indicate that this polymer is anticipated to partition predominantly to soil and sediment. The estimated Henry's Law Constant of $<10^{-8}$ atm-m³/mole indicates that it is not expected to volatilize from water to the atmosphere. The estimated K_{oc} of $>30,000$ indicates that it is not anticipated to migrate from soil into groundwater and also has the potential to adsorb to sediment.					
	Henry's Law Constant (atm-m ³ /mole)	<10 ⁻⁸ (Estimated)	Professional judgment; EPA, 2010	High MW polymers are expected to have low vapor pressure and are not expected to undergo volatilization according to polymer assessment guidance.			
	$\label{eq:Sediment/Soil} Sediment/Soil \\ Adsorption/Desorption \\ Coefficient-K_{oc}$	>30,000 (Estimated)	Professional judgment; EPA, 2010	Cutoff value used for large, high MW polymers. High MW polymers are expected to adsorb strongly to soil and sediment according to SF polymer assessment guidance.			
	Level III Fugacity Model			No data located.			
Persistence		VERY HIGH: This polymer is large, with poor bioavailability to microorganisms is be important removal processes in the end polybrominated benzenes has been observaterial. As a result, a half-life for this lapersistence.	ndicating that neither biodegradanvironment. Although debrominarved, this process is not anticipate	ation nor hydrolysis are expected to tion by photodegradation of ed to lead to ultimate removal of the			
Water	Aerobic Biodegradation	Recalcitrant (Estimated)	Professional judgment; EPA, 2010	High MW polymers are expected to be non-biodegradable according to SF polymer assessment guidance.			
	Volatilization Half-life for Model River	>1 year (Estimated)	Professional judgment	Based on the magnitude of the estimated Henry's Law Constant.			
	Volatilization Half-life for Model Lake	>1 year (Estimated)	Professional judgment	Based on the magnitude of the estimated Henry's Law Constant.			
Soil	Aerobic Biodegradation			No data located.			

		TBBPA Glycidyl Ether, TBBPA Polym	er CASRN 68928-70-1				
PROPI	ERTY/ENDPOINT	DATA	REFERENCE	DATA QUALITY			
	Anaerobic Biodegradation			No data located.			
	Soil Biodegradation with Product Identification			No data located.			
	Sediment/Water Biodegradation			No data located.			
Air	Atmospheric Half-life			No data located.			
Reactivity	Photolysis	Not a significant fate process (Estimated)	Professional judgment	Bromine substituents may be susceptible to photolysis in the environment; however, this is expected to be a relatively slow process for a high MW brominated epoxy polymer and is not anticipated to result in the ultimate degradation of this substance.			
	Hydrolysis	>1 year (Estimated)	Professional judgment	Given the limited solubility estimated for this material, hydrolysis is not anticipated to occur to an appreciable extent.			
Environmental H	Ialf-Life	>180 days (Estimated)	Professional judgment	The substance is a high MW polymer and is not anticipated to be assimilated by microorganisms. Therefore, biodegradation is not expected to be an important removal process. It is also not expected to undergo removal by other degradative processes under environmental conditions.			
Bioaccumulation		LOW: Due to the large size and limited	bioavailability of the high MW b				
		low potential for bioconcentration or bioaccumulation.					

TBBPA Glycidyl Ether, TBBPA Polymer CASRN 68928-70-1								
PROPERTY/ENDPOINT	DATA	REFERENCE	DATA QUALITY					
Fish BCF	<100 (Estimated)	Professional judgment; EPA, 2010	Cutoff value for large, high MW, insoluble polymers according to SF polymer assessment guidance.					
BAF			No data located.					
Metabolism in Fish			No data located.					
]	ENVIRONMENTAL MONITORING AN	ND BIOMONITORING						
Environmental Monitoring	No data located.							
Ecological Biomonitoring No data located.								
Human Biomonitoring This chemical was not included in the NHANES biomonitoring report (CDC, 2011).								



CDC (Centers for Disease Control and Prevention). Fourth national report on human exposure to environmental chemicals, updated tables. Department of Health and Human Services. **2011.** http://www.cdc.gov/exposurereport/pdf/Updated_Tables.pdf (accessed on May 10, 2011).

[Polymer Assessment Guidance] EPA (Environmental Protection Agency). Sustainable Futures Summary Assessment. *Interpretive Assistance Document for Assessment of Polymers*. U.S. Environmental Protection Agency: Washington D.C. **2010**. http://www.epa.gov/oppt/sf/pubs/iad_polymers_042010.pdf as of September 2, 2011.

ESIS (European chemical Substances Information System) Classification, labeling and packaging of dangerous substances annex VI to regulation (EC) No 1272/2008 [Online]. http://ecb.jrc.ec.europa.eu/esis/index.php?PGM=cla (accessed on May 10, **2011**).

ICL Industrial Products. *F-2300H*. Brominated Epoxy Polymer MSDS. http://www.icl-ip.com/brome.nsf/viewAllByUNID/6A59162E67EFC8E2C225702900511DB6/\$file/9223_enF-2300H.pdf (accessed on July 1, **2011**).

NICNAS (National Industrial Chemicals Notification and Assessment Scheme). Polybrominated flame retardants (PBFRs). Priority Existing Chemical Assessment Report No. 20. National Industrial Chemicals Notification and Assessment Scheme, June **2001.**

Triphenyl Phosphate

Screening Level Hazard Summary

This table only contains information regarding the inherent hazards of flame retardant chemicals. Evaluation of risk considers both the hazard and exposure associated with substance including combustion and degradation byproducts. The caveats listed in the legend and footnote sections must be taken into account when interpreting the hazard information in the table below.

VL = Very Low hazard L = Low hazard M = Moderate hazard H = High hazard VH = Very High hazard — Endpoints in colored text (VL, L, M, H, and VH) were assigned based on empirical data. Endpoints in black italics (VL, L, M, H, and VH) were assigned using values from estimation software and professional judgment.

			Human Health Effects					_	iatic icity	Environmental Fate						
Chemical	CASRN	Acute Toxicity	Carcinogenicity	Genotoxicity	Reproductive	Developmental	Neurological	Repeated Dose	Skin Sensitization	Respiratory Sensitization	Eye Irritation	Dermal Irritation	Acute	Chronic	Persistence	Bioaccumulation
Triphenyl Phosphate	115-86-6	L	M	L	L	L	L	M	L		L	VL	VH	VH	L	M

Triphenyl Phosphate

CASRN: 115-86-6

MW: 326.29

MF: C₁₈H₁₅O₄P

Physical Forms:
Neat: Solid
Use: Flame retardant

SMILES: O=P(Oc1cccc1)(Oc1cccc1)Oc1cccc1

Synonyms: Phosphoric acid, triphenyl ester (TSCA Inventory); TPP

Chemical Considerations: This is a discrete organic chemical with a MW below 1000. EPI v 4.0 was used to estimate physical/chemical and environmental fate values due to an absence of experimental data. Measured values from experimental studies were incorporated into the estimations.

Polymeric: No

Oligomers: Not applicable

Metabolites, Degradates and Transformation Products: Diphenyl phosphate

Analog: No analog

Analog Structure: Not applicable

Endpoint(s) using analog values: Not applicable

Structural Alerts: None

Risk Phrases:

R50/53: Very toxic to aquatic organisms. May cause long-term adverse effects in the aquatic environment (OECD SIDS, 2002).

Hazard and Risk Assessments: DfE Alternatives Assessment for Furniture Flame Retardancy Partnership, September, 2005 (U.S. EPA, 2005)

U.S. EPA TSCA Regulatory Status: This chemical is listed on the non-confidential Toxic Substances Control Act (TSCA) Inventory and is subject to a Section 4 test rule.

	Triphenyl Phosphate CASRI	N 115-86-6			
PROPERTY/ENDPOINT	DATA	REFERENCE	DATA QUALITY		
Melting Point (°C)	50.5 (Measured)	Lide, 2008	Adequate.		
Boiling Point (°C)	245 at 11 mmHg (Measured)	O'Neil, 2006	Adequate.		
	>300 (Estimated)	EPI; EPA, 1999	Cutoff value for high boiling point compounds according to HPV assessment guidance.		
Vapor Pressure (mm Hg)	6.28x10 ⁻⁶ (Extrapolated)	Dobry and Keller, 1957	Adequate.		
Water Solubility (mg/L)	1.9 (Measured)	Saeger et al., 1979	Adequate.		
Log K _{ow}	4.59 (Measured)	Hansch and Leo, 1995	Adequate.		
Flammability (Flash Point)	220°C (Measured)	Lewis, 2001	Adequate.		
Explosivity	Not expected to form explosive mixtures with air (Estimated)	Professional judgment	No experimental data located; based on its use as a flame retardant.		
Pyrolysis			No data located.		
рН	Not applicable	Professional judgment	Does not contain functional groups that are expected to ionize under environmental conditions.		
pK _a	Not applicable	Professional judgment	Does not contain functional groups that are expected to ionize under environmental conditions.		

		Triphenyl Phosphate CASRN	N 115-86-6						
PROP	ERTY/ENDPOINT	DATA	REFERENCE	DATA QUALITY					
		HUMAN HEALTH EFFECTS							
Toxicokinetics		Triphenyl phosphate is hydrolyzed in the liver to produce diphenyl phosphate as the primary metabolite.							
Dermal Absorption				No data located.					
Absorption,	Oral, Dermal or Inhaled	Triphenyl phosphate is hydrolyzed in rat	OECD SIDS, 2002	Reported in a secondary source.					
Distribution,		liver homogenate to produce the							
Metabolism &		metabolite diphenyl phosphate	,						
Excretion		(Measured)							
Acute Toxicity		LOW: Oral LD ₅₀ in rats and mice is >5							
		adequate data were located to assess th							
Acute Lethality	Oral	(Measured)	OECD SIDS, 2002	Reported in a secondary source.					
		Several rat, oral, LD ₅₀ >6,400 mg/kg (Measured)	ATSDR, 2009	Reported in a secondary source.					
	Dermal	Rabbit dermal LD ₅₀ >10,000 mg/kg (Measured)	OECD SIDS, 2002	Reported in a secondary source.					
		Rabbit dermal LD ₅₀ >7,900 mg/kg (Measured)	ATSDR, 2009	Reported in a secondary source.					
	Inhalation	Rat LC ₅₀ >200,000 mg/m ³ (dust), 1-hour exposure, 14-day observation (Measured)	ATSDR, 2009	Reported in a secondary source. Insufficient exposure time (1 hour), no data on method or GLP.					
Carcinogenicity		MODERATE: OncoLogic modeling in carcinogenicity assays were found.	dicates a marginal to low potenti	al for carcinogenicity. No long-term					
	OncoLogic Results	Marginal (Estimated)	OncoLogic, 2008						
	Carcinogenicity (Rat and	Mouse lung adenoma test: Male A/St	OECD SIDS, 2002	Reported in a secondary source.					
	Mouse)	mice (20/group) received i.p. injections	0200 5105, 2002	Nonstandard study, limited					
	(Viouse)	of either 20 mg/kg (18/6 weeks); 40		histopathology and short-duration,					
		mg/kg (3/1 week); or 80 mg/kg. No		reported in a secondary source.					
		significant increase in incidence of		arpoints in a secondary source.					
		adenoma compared to negative controls,							
		and positive control (urethane) produced							
		19.6 tumors/mouse with 100% survival.							
		(Measured)							

Triphenyl Phosphate CASRN 115-86-6						
PROPERTY/ENDPOINT		DATA	REFERENCE	DATA QUALITY		
	Combined Chronic Toxicity/ Carcinogenicity			No data located.		
Genotoxicity		OW: Triphenyl phosphate was not mutagenic in bacteria or mammalian cells <i>in vitro</i> and did not cause aromosomal aberrations in vitro. In addition, triphenyl phosphate did not result in DNA damage in amster fibroblast cells.				
	Gene Mutation in vitro	Negative, Ames assay in Salmonella typhimurium strains TA98, TA100, TA1537, TA1538 with and without metabolic activation	ATSDR, 2009, ECHA, 2012	Reported in a secondary source.		
		Negative, forward mutation assay in mouse lymphoma L5178Y cells (Measured)	OECD SIDS, 2002, ECHA, 2012	Reported in a secondary source.		
	Gene Mutation in vivo			No data located.		
	Chromosomal Aberrations in vitro	Negative in chromosome aberration test in Chinese hamster V79 cells; with and without metabolic activation.	ECHA, 2012	Reported in a secondary source.		
	Chromosomal Aberrations in vivo		7	No data located.		
	DNA Damage and Repair	Negative, unscheduled DNA synthesis in hamster fibroblast cells (Measured)	OECD SIDS, 2002	Reported in a secondary source.		
	Other (Mitotic Gene Conversion)	Negative, mitotic gene conversion assay in <i>Saccharomyces cerevisiae</i> with and without activation (Measured)	OECD SIDS, 2002	Reported in a secondary source.		
Reproductive Effects		LOW: Based on a rat oral reproductive/developmental NOAEL = 690 mg/kg-bw/day for reproductive effects (highest dose tested). In addition, no histopathological effects on reproductive organs were reported following 3 weeks of dermal exposure in rabbits.				
	Reproduction/ Developmental Toxicity Screen			No data located.		

Triphenyl Phosphate CASRN 115-86-6						
PROPERTY/ENDPOINT	DATA	REFERENCE	DATA QUALITY			
Combined Repeated Dose with Reproduction/ Developmental Toxicity Screen	Reproductive/developmental dietary study (91 days premating and continuing through gestation), 40 male and 40 female rats/group, test compound concentrations of 0, 0.25, 0.50, 0.75, or 1.0% (~0, 166, 341, 516 or 690 mg/kg-bw/day, respectively). No signs of parental toxicity, no reproductive effects (number pregnant, corpora lutea, implantations, implantation efficiency, resorptions). NOAEL (reproductive effects) = 690 mg/kg-bw/day (highest dose tested) (Measured)	OECD SIDS, 2002; ATSDR,	Reported in a secondary source.			
Reproduction and Fertility Effects	LOAEL = not identified; there were no effects at the highest dose tested. Rabbits, dermal (clipped, intact), 5x/week, 3 weeks, 50% solution in ethanol; no effect on the reproductive organs reported up to the highest dose tested (1,000 mg/kg/day) NOAEL = 1,000 mg/kg/day (Measured)	OECD SIDS, 2002	Reported in a secondary source. Organs examined by histopathology; there were no effects at the highest dose tested; dermal repeated-dose study.			

Triphenyl Phosphate CASRN 115-86-6						
PROPERTY/ENDPOINT		DATA	REFERENCE	DATA QUALITY		
Developmental Effects		LOW: Based on a rat oral reproductive/developmental NOAEL = 690 mg/kg-bw/day for fetal effects				
		(highest dose tested).				
	Reproduction/		OECD SIDS, 2002; ATSDR,	Reported in a secondary source. A		
	Developmental Toxicity		2009	LOAEL was not identified; there		
	Screen	females), continuing through gestation		were no effects at the highest dose		
		and lactation (females only), 40 male and		tested.		
		40 female rats/group, test compound				
		concentrations of 0, 0.25, 0.50, 0.75, or				
		1.0% (~0, 166, 341, 516 or 690 mg/kg-				
		bw/day, respectively), no effects on fetal				
		endpoints (viability, early or late deaths,				
		fetal weight, length or distribution) or				
		skeletal anomalies.				
		NO AFT (1 1 1 1 1 Kg)				
		NOAEL (developmental effects) = 690				
		mg/kg-bw/day				
	C 1: 1D 4 1D	(Measured)		NY 1 / 1		
	Combined Repeated Dose			No data located.		
	with Reproduction/					
	Developmental Toxicity					
	Screen			NY- data larger		
	Prenatal Development			No data located.		
NT4	Postnatal Development	LOW, David and all the second and	-:4	No data located.		
Neurotoxicity		LOW: Based on an adult rat neurotoxicity screening battery NOAEL = 711 mg/kg-bw/day; all other experimental results are consistent with this hazard designation.				
	A 4 1 20 d D -1 1	1 2		Danastad in a casandam causas Na		
	Acute and 28-day Delayed Neurotoxicity of	Two female hens/dose in delayed neurotoxicity test, gavage, 2,000, 3,000,	OECD SIDS, 2002	Reported in a secondary source. No		
	Organophosphorus	5,000, 8,000, or 12,500 mg/kg, no signs		data on test substance purity.		
	Substances (Hen)	of toxicity in-life or at necropsy				
	Substances (Hen)	of toxicity in-life of at necropsy				
		NOAEL ≥12,500 mg/kg (Measured)				
		INDALL <12,500 mg/kg (Weasured)				

Triphenyl Phosphate CASRN 115-86-6							
PROPERTY/ENDPOINT	DATA	REFERENCE	DATA QUALITY				
	Several acute oral studies in hens, administered doses up to 12,500 mg/kg, generally found no signs of paralysis, histopathological changes in examined nerve tissues, or behavior immediately after or during observation periods of up to 36 days. However, blood cholinesterase was decreased by up to 87% in studies where it was measured. NOAEL = >12,500 mg/kg (Measured)	OECD SIDS, 2002	Reported in a secondary source. No data on test substance purity.				
Neurotoxicity Screening Battery (Adult)	4-month dietary study, 10 rats/dose, 0.25, 0.5, 0.75 or 1% test concentration (161, 345, 517 or 711 mg/kg-bw/day, respectively), no neurobehavioral effects (open field, accelerating rotarod, forelimb grip strength and negative geotaxis examinations) NOAEL = 711 mg/kg-bw-day (highest dose tested) (Measured)		Reported in a secondary source.				
Repeated Dose Effects	eated Dose Effects MODERATE: Based on reduced body weight in rats administered triphenyl phosphate in the diet days. The LOAEL of 161.4 mg/kg-day falls within the Moderate hazard designation range (DfE cr for 90-day repeated dose studies; criteria values are tripled for chemicals evaluated in 28-day stud making the moderate hazard range between 30 and 300 mg/kg-day).						

Triphenyl Phosphate CASRN 115-86-6						
PROPERTY/ENDPOINT	DATA	REFERENCE	DATA QUALITY			
	35-day repeated-dose oral (dietary)	OECD SIDS, 2002	Reported in a secondary source.			
	study, 5 male rats/group, test compound		Limited study details provided.			
	concentrations of 0, 0.5, and 5.0% (~0,					
	350, and 3,500 mg/kg-day, respectively),					
	with a 0.1% (~70 mg/kg-day) dose					
	replacing the high dose group after 3					
	days. Slight reduction in body weight					
	gain and increase in liver weight in 350					
	mg/kg-day dose group.					
	NOAEL = 70 mg/kg-day					
	LOAEL = 350 mg/kg-day					
	(Measured)					
	1	ATSDR, 2009	Reported in a secondary source.			
	Sprague-Dawley rats, 10 rats/dose, 0.25,					
	0.5, 0.75 or 1% test concentration (161,	, , , , , , , , , , , , , , , , , , ,				
	345, 517 or 711 mg/kg-bw/day,					
	respectively), reduced body weight gain					
	(11%) at 345 mg/kg-bw/day.					
	NOAEL = 161 mg/kg-bw/day					
	LOAEL = 345 mg/kg-bw/day					
	(Measured)					

	Triphenyl Phosphate CASRN 115-86-6							
PROPERTY/ENDPOINT	DATA	REFERENCE	DATA QUALITY					
TROTERT/EADT OLIVE	21-day repeated-dose dermal study, 10 male and 10 female rabbits/group, test compound concentrations of 0, 100, and 1,000 mg/kg-bw/day, no mortality, clinical symptoms, or changes in body weight, hematology, clinical chemistry, necropsy, organ weights and histopathology reported; only decreased acetyl cholinesterase levels in plasma,	OECD SIDS, 2002	Reported in a secondary source. Treatment period only 21 days.					
	erythrocytes and brain were reported and not considered to be of toxicological relevance as there was no clinical or histological correlation. NOAEL = 1,000 mg/kg-bw/day (Measured)							
	28-day repeated dose oral exposure study in rats. 0, 250, 1000, 4000 ppm in diet. Effects on body weights were observed Male: NOAEL = 250 ppm (23.5 mg/kg-day) LOAEL = 1000 ppm (161.4 mg/kg-day)		Reported in secondary source. DfE criteria are for 90-day repeated dose studies. Criteria values are tripled for chemicals evaluated in 28-day studies.					
Skin Sensitization	LOW: Based on an experimental study sensitizer.	in guinea pigs indicating that tri	phenyl phosphate is not a skin					
Skin Sensitization	Several human case studies have reported allergic dermatitis; 15 of 23,192 (0.065%) human volunteers patch tested from 1950 to 1962 had positive reactions to cellulose acetate film containing 7-10% triphenyl phosphate and 3-4% phthalic esters (Measured)	OECD SIDS, 2002	Reported in a secondary source. Limited study details provided; patch testes conducted with mixtures; unclear which component of mixture caused low incidence of sensitization.					
	A confidential skin sensitization study with negative results in guinea pigs (Measured)	Confidential study	Reported in a confidential study.					

Triphenyl Phosphate CASRN 115-86-6									
PROPE	RTY/ENDPOINT	DATA	REFERENCE	DATA QUALITY					
		None of the patients tested in two separate studies of 343 and 174 patients, respectively, had sensitization reactions to triphenyl phosphate		Reported in a secondary source. Limited study details provided.					
Respiratory Sensitiz		No data located.							
	Respiratory Sensitization			No data located.					
Eye Irritation		LOW: Triphenyl phosphate is mildly in							
	Eye Irritation	within 72 hours		Reported in a secondary source.					
Dermal Irritation		VERY LOW: Triphenyl Phosphate is not a skin irritant based on one study in rabbits.							
	Dermal Irritation	, , ,	ATSDR, 2009	Reported in a secondary source.					
Endocrine Activity		Triphenyl phosphate was found to be inactive in an estrogen-receptor binding assay; however, it was shown to be a moderate androgen-receptor (AR) binder in a competitive binding assay. Triphenyl phosphate was also shown to inhibit human AR in the absence of agonist and to inhibit testosterone-induced AR activity.							
		Inactive in a binding assay with the rat uteri estrogen receptor from ovariectomized Sprague-Dawley rats (Measured)	ATSDR, 2009	Reported in a secondary source.					
		Moderate binding in a competitive androgen-receptor (AR) binding assay using recombinant rat protein expressed in <i>Escherichia coli</i> . (Measured)	ATSDR, 2009	Reported in a secondary source.					
		Inhibited AR activity in COS-1 cells transfected with human AR both in the absence of agonist, as well as inhibited testosterone-induced AR activity by 30-40%. (Measured)	ATSDR, 2009	Reported in a secondary source.					

Triphenyl Phosphate CASRN 115-86-6								
PROPERTY/ENDPOINT	DATA	REFERENCE	DATA QUALITY					
Immunotoxicity	Oral exposure of rats to triphenyl phosphate for 4 months and dermal exposure of rabbits for 3 weeks							
Immune System Effects	120-day dietary study, rats, 0, 0.25, 0.5,	Reported in a secondary source.						
	0.75, and 1% of triphenyl phosphate (~0,							
	161, 345, 517 and 711 mg/kg-bw/day);							
	initial, secondary, and tertiary							
	immunizations with sheep red blood cells							
	performed at 60, 81, and 102 days,							
	respectively. No significant effects were reported on the weight and							
	histopathology of the spleen, thymus and							
	lymph nodes, and no significant changes							
	to the humoral response were reported.							
	to the numoral response were reported.							
	NOEL = 711 mg/kg/day (Measured)							
	Rabbits, up to 1,000 mg/kg-bw/day, ATSDR, 2009 Reported in a secondary sour							
	applied 5 days/week for 3 weeks to intact							
	or abraded skin had no gross or							
	microscopic effects on the spleen,							
	thymus, or lymph nodes. (Measured)							
	ECOTOXICITY							
ECOSAR Class	Esters (phosphate), Esters							
Acute Toxicity	VERY HIGH: Based on experimental f							
Fish LC ₅₀	30	OECD SIDS, 2002	Reported in a secondary source.					
	(Experimental)							
		OECD SIDS, 2002	Reported in a secondary source.					
	(Experimental)		Guideline study.					
	30 8	EPI						
	(Estimated)							
	ECOSAR: Esters	TEDY.						
	50	EPI						
	(Estimated)							
	ECOSAR: Esters (phosphate)							

	N 115-86-6		
PROPERTY/ENDPOINT	DATA	REFERENCE	DATA QUALITY
	Fish 96-hour LC ₅₀ = 1.62 mg/L (Estimated) ECOSAR: Neutral organics	EPI	
Daphnid LC ₅₀	Daphnid 48-hour $LC_{50} = 1.28 \text{ mg/L}$ (Experimental)	FMC Industrial Chemical Division, 1979	Sufficient study details reported.
	Daphnid 48-hour $LC_{50} = 2.16 \text{ mg/L}$ (Estimated) ECOSAR: Esters	EPI	No Effects at Saturation (NES): The LC ₅₀ value exceeds the water solubility (1.9 mg/L); NES are predicted for these endpoints.
	Daphnid 48-hour $LC_{50} = 1.98 \text{ mg/L}$ (Estimated) ECOSAR: Esters (phosphate)	EPI	NES: The LC ₅₀ value exceeds the water solubility (1.9 mg/L); NES are predicted for these endpoints.
	Daphnid 48-hour LC ₅₀ = 1.28 mg/L (Estimated) ECOSAR: Neutral organics	EPI	
	Daphnid 48-hour $LC_{50} = 1,000 \mu g/L$ (Experimental)	Mayer et al., 1981	Sufficient study details reported.
Other Freshwater Invertebrate LC ₅₀	Mysidopsis bahia 96-hour LC ₅₀ > 0.18 - 0.32 mg/L (Experimental)	OECD SIDS, 2002	Reported in a secondary source.
Green Algae EC ₅₀)	Green algae 96-h EC ₅₀ = 2.0 mg/L (Experimental)	OECD SIDS, 2002	Reported in a secondary source.
	Green algae 96-h $EC_{50} = 2.0 \text{ mg/L}$ (Experimental)	Mayer et al., 1981	Sufficient study details reported
	Green algae 96-hour $EC_{50} = 0.70 \text{ mg/L}$ (Estimated) ECOSAR: Esters	EPI	
	Green algae 96-hour $EC_{50} = 2.71 \text{ mg/L}$ (Estimated) ECOSAR: Esters (phosphate)	EPI	NES: The LC ₅₀ value exceeds the water solubility (1.9 mg/L); NES are predicted for these endpoints.
	Green algae 96-hour EC ₅₀ = 1.59 mg/L (Estimated) ECOSAR: Neutral organics	EPI	

Triphenyl Phosphate CASRN 115-86-6						
PROPERTY/ENDPOINT	DATA	REFERENCE	DATA QUALITY			
Chronic Aquatic Toxicity	VERY HIGH: Based on an experiment		L.			
Fish ChV	Fish 30 -day LOEC = 0.23 mg/L	OECD SIDS, 2002	Reported in a secondary source.			
	(Experimental)		Guideline study.			
	Oncorhynchus mykiss 30-day LOEC =	ECHA, 2012	Reported in a secondary source.			
	0.037 mg/L					
	(Experimental)	The state of the s				
	Fish $32/33$ -day ChV = 0.071 mg/L	EPI				
	(Estimated)					
	ECOSAR: Esters	EDI				
	Fish ChV = 0.10 mg/L (Estimated)	EPI				
	ECOSAR: Esters (phosphate)					
	Fish ChV = 0.15 mg/L	EPI				
	(Estimated)	LIT				
	ECOSAR: Neutral organics					
Daphnid ChV	Daphnid ChV = 0.186 mg/L	EPI				
	(Estimated)					
	ECOSAR: Neutral organic					
	Daphnid 21-day $ChV = 0.699 \text{ mg/L}$	EPI				
	(Estimated)					
	ECOSAR: Esters					
	Daphnid $ChV = 0.381 \text{ mg/L}$	EPI				
	(Estimated)					
	ECOSAR: Esters (phosphate)	T.D.Y				
Green Algae ChV	Green algae ChV = 0.925 mg/L	EPI				
	(Estimated) ECOSAR: Neutral organics					
	Green algae ChV = 0.408 mg/L	EPI				
	(Estimated)	151 1				
	ECOSAR: Esters					
	Green algae ChV = 948.129 mg/L	EPI	NES: The LC ₅₀ value exceeds the			
	(Estimated)		water solubility (1.9 mg/L); NES are			
	ECOSAR: Esters (phosphate)		predicted for these endpoints.			

	Triphenyl Phosphate CASRN 115-86-6								
PROPERTY/ENDPOINT	DATA	REFERENCE	DATA QUALITY						
	ENVIRONMENTAL F	ATE							
	Based on the Level III fugacity models incorporating the located property data, triphenyl phosphate is expected to partition primarily to soil. Triphenyl phosphate is expected to have moderate mobility in soil, based on measured K_{oc} values in silty clay, loamy sand and silt loam. Leaching through soil to groundwater may occur, though it is not expected to be an important transport mechanism. Estimated volatilization half lives indicate that it will be non-volatile from surface water. Volatilization from dry surface is also not expected based on its vapor pressure. In the atmosphere, triphenyl phosphate is expected to exist in both the vapor phase and particulate phase, based on its vapor pressure. Particulates may be removed from air by wet or dry deposition.								
Henry's Law Constant (atm-m³/mole)	1.2x10 ⁻⁵ (Measured)	Mayer et al., 1981; Huckins et al., 1991	Adequate.						
$\begin{tabular}{ll} Sediment/Soil \\ Adsorption/Desorption \\ Coefficient-K_{oc} \\ \end{tabular}$	2,514–3,561 in silty clay, loamy sand and silt loam (Measured)	Anderson et al., 1993	Adequate.						
Level III Fugacity Model	Air = <1% (Estimated) Water = 15% Soil = 75% Sediment = 9.6%	EPI							

		Triphenyl Phosphate CASR	N 115-86-6						
PR	OPERTY/ENDPOINT	DATA REFERENCE DATA QUALITY							
Persistence		LOW: The persistence of triphenyl phosphate is based on experimental data. Under aerobic conditions in a Japanese MITI ready biodegradability test (OECD Test Guidelines (TG) 301C), 90% biodegradation of triphenyl phosphate occurred after 28 days, and 93.8% triphenyl phosphate removal as dissolved organic carbon (DOC) occurred over 20 days in an OECD 303A guideline study. TPP does not meet the criteria for very low persistence because the ready test values do not occur within a 10-day window. In loamy sand, a half-life of 37 days was observed under aerobic conditions. Triphenyl phosphate was determined to be inherently biodegradable in a river die-away test, after degrading 100% over 3 days in river water. Triphenyl phosphate may degrade under anaerobic conditions, with primary degradation of 31.1% after 3 days (89.7% after 40 days) in river sediment. However, it is not expected to significantly partition to sediment, and removal under anaerobic conditions is not anticipated to be an important fate process. Triphenyl phosphate will undergo hydrolysis under alkaline conditions, with half-lives of 3 days at pH 9; it is relatively stable to hydrolysis under neutral and acidic conditions, with half-lives of 28 days at pH 5 and 19 days at pH 7. Triphenyl phosphate is not expected to be susceptible to direct photolysis by sunlight, since it does not absorb light at wavelengths >290 nm. The atmospheric half-live of vapor-phase triphenyl phosphate is estimated to be 12 hours.							
Water	Aerobic Biodegradation	Inherently Biodegradable: Degraded 100% after 3 days in river water (River die-away test) (Measured)	OECD SIDS, 2002	Adequate, guideline study.					
	Volatilization Half-life for Model River	13 days (Estimated)	ЕРІ						
	Volatilization Half-life for Model Lake	150 days (Estimated)	ЕРІ						
Soil Aerobic Biodegradation	Ready Test: MITI-I (OECD TG 301C). 90% biodegradation detected after 28 days at 100 ppm in 30 ppm activated sludge (Measured)	MITI, 1998	Adequate, guideline study.						
		93.8% removal as DOC over 20 days (OECD 303A), using initial concentration of 5 mg/L with activated sludge. (Measured)	OECD SIDS, 2002	Adequate, guideline study.					

		Triphenyl Phosphate CASRI	N 115-86-6			
PROPI	ERTY/ENDPOINT	DATA	REFERENCE	DATA QUALITY		
	Anaerobic Biodegradation	Primary degradation: 31.1% removal after 3 days in river sediment; 89.7% removal after 40 days (Measured)	OECD SIDS, 2002	Adequate, guideline study.		
	Soil Biodegradation with Product Identification			No data located.		
	Sediment/Water Biodegradation	Primary degradation: 43.3% removal after 3 days in river sediment; 86.9% removal after 40 days (Measured)	OECD SIDS, 2002	Adequate, guideline study.		
Air	Atmospheric Half-life	12 hours (Estimated)	EPI			
Reactivity	Photolysis	Not a significant fate process (Estimated)	Boethling and Mackay, 2000; Professional judgment	Triphenyl phosphate does not contain functional groups that would be expected to absorb light of wavelengths >290 nm.		
	Hydrolysis	Half-lives at 25°C: >28 days at pH 5; 19 days at pH 7; 3 days at pH 9 (Measured)	OECD SIDS, 2002	Adequate, guideline study.		
Environmental Ha	alf-Life	In loamy sand, observed half-lives of 37 days (aerobic) and 21 days (anaerobic) (Measured)	OECD SIDS, 2002	Adequate, guideline study.		
		75 days (Estimated)	EPI, PBT Profiler	Half-life estimated for the predominant compartment, as determined by EPI and the PBT Profiler methodology.		
Bioaccumulation		MODERATE: There is moderate conc	ern for bioaccumulation based o	n experimental BCF values.		
	Fish BCF	132–364 (Rainbow trout) (Measured)	Mayer et al., 1981	Adequate.		
		271(Rainbow trout) (Measured)	Monsanto Chemical Co, 1982			
	BAF	73 (Estimated)	EPI			

Triphenyl Phosphate CASRN 115-86-6							
PROPERTY/ENDPOINT		DATA	REFERENCE	DATA QUALITY			
	Metabolism in Fish		No				
ENVIRONMENTAL MONITORING AND BIOMONITORING							
Environmental Monitoring Several studies on environmental monitoring have appeared; triphenyl phosphate has been detected in drink water, surface water, sediment, and in ambient air (OECD SIDS, 2002).				bhate has been detected in drinking			
Ecological Biomonitor	ring	No data located.					
Human Biomonitoring Detected in human adipose tissue (NHATS, 1989). This chemical was not included in the NHANES biomonitoring report (CDC, 2011).							



Anderson, C; Wischer, D; Schmieder, A; et al. Fate of triphenyl phosphate in soil. *Chemosphere* **1993**, 27(5):869-879.

ATSDR (Agency for Toxic Substances and Disease Registry). Draft toxicological profile for phosphate ester flame retardants. U. S. Department of Health and Human Services, Public Health Service, **2009**.

Boethling, R., Mackay, D. *Handbook of Property Estimation Methods for Chemicals, Environmental Health Sciences*. Boca Raton: Lewis Publishers. **2000**.

CDC (Centers for Disease Control and Prevention). Fourth national report on human exposure to environmental chemicals, updated tables. Department of Health and Human Services. **2011.** http://www.cdc.gov/exposurereport/pdf/Updated_Tables.pdf (accessed on May 10, 2011).

Dobry, A; Keller, R. Vapor pressures of some phosphate and phosphonate esters. *J. Phys. Chem.* **1957**, 61:1448-1449.

ECHA. European Chemicals Agency. Information on registered substances. **2012.** <a href="http://apps.echa.europa.eu/registered/data/dossiers/DISS-9c823fa6-50fe-0b74-e044-00144f67d249/AGGR-25e8a69c-b7a3-48f4-8aa3-df36b0a9735f_DISS-9c823fa6-50fe-0b74-e044-00144f67d249.html#section_1.1 (accessed April, 2012).

EPA (Environmental Protection Agency). High Production Volume (HPV) Challenge. *Determining the Adequacy of Existing Data*. U.S. Environmental Protection Agency: Washington D.C. **1999**. http://www.epa.gov/hpv/pubs/general/datadfin.htm

EPI (*EPIWIN/EPISUITE*) Estimations Programs Interface for Windows, Version 4.0. U.S. Environmental Protection Agency: Washington D.C. http://www.epa.gov/opptintr/exposure/.

FMC Industrial Chemical Division. Acute aquatic toxicity of triphenyl phosphate. ICG/T-79-064. 1979.

Furniture Flame Retardancy Partnership. Environmental profiles of chemical flame-retardant alternatives for low-density polyurethane foam volumes 1 and 2. U.S. EPA. September, **2005**. http://www.epa.gov/dfe/pubs/flameret/ffr-alt.htm (accessed on July 18, 2011).

Hansch, C., Leo AD. Hoekman. Exploring QSAR - hydrophobic, electronic, and steric constants. Washington, DC: American Chemical Society., p. 155. **1995.**

Huckins, J; Fairchild, J; Boyle, T. Role of exposure mode in the bioavailability of triphenyl phosphate to aquatic organisms. *Arch. Environ. Contam. Toxicol.* **1991**, 21:481-485.

Lewis, R (ed). Hawley's condensed chemical dictionary. 14th Ed. New York, NY: Wiley-Interscience. 2001.

Lide, D.R. CRC Handbook of Chemistry and Physics. 88th Edition 2007-2008. CRC Press, Boca Raton, FL: Taylor & Francis. 2008.

Mayer, F; Adams, W; Finley, M; et al. Phosphate ester hydraulic fluids: An aquatic environmental assessment of pydrauls 50E and 115E. Aquatic Toxicology and Hazard Assessment: Fourth Conference, ASTM STP 737, Branson, D and K. Dickinson, Eds. American Society for Testing and Materials, p103-123. **1981.**

MITI. Biodegradation and bioaccumulation data of existing chemicals based on the CSCL Japan. Compiled under the supervision of Chemical Products Safety Division, Basic Industries Bureau, Ministry of International Trade & Industry, Japan; Chemicals Inspection & Testing Institute, Japan. Ed.; Japan Chemical Industry Ecology-Toxicology & Information Center: 1998.

Monsanto Chemical Co. Summary on additional environmental testing of phosphate esters and attached enclosures with cover letter. TSCA 4 submission by Monsanto Chemical Company, OTS0512768, **1982.**

NHATS (National Human Adipose Tissue Survey). Final Report. U. S. Environmental Protection Agency. Washington, D.C. 1989.

O'Neil MJ, ed; The Merck Index. 14th ed. Whitehouse Station, NJ: Merck and Co., Inc. 2006.

OECD SIDS (Organisation for Economic Cooperation and Development Screening Information Dataset). 2002. SIDS Initial Assessment Report for Triphenyl Phosphate. http://www.chem.unep.ch/irptc/sids/OECDSIDS/115866.pdf

Oncologic. U.S. EPA and LogiChem, Inc. 2005, Version 7.0. 2008.

PBT Profiler *Persistent (P), Bioaccumulative (B), and Toxic (T) Chemical (PBT)Profiler*, U.S. Environmental Protection Agency: Washington D.C. <u>www.pbtprofiler.net</u>.

Saeger, V; Hicks, O; Kaley, R; et al. Environmental fate of selected phosphate esters. Environ. Sci. Technol. 1979, 13:840-844.

Tris(tribromoneopentyl) Phosphate

Screening Level Hazard Summary

This table only contains information regarding the inherent hazards of flame retardant chemicals. Evaluation of risk considers both the hazard and exposure associated with substance including combustion and degradation byproducts. The caveats listed in the legend and footnote sections must be taken into account when interpreting the hazard information in the table below.

VL = Very Low hazard L = Low hazard M = Moderate hazard H = High hazard VH = Very High hazard — Endpoints in colored text (<math>VL, L, M, H, and VH) were assigned based on empirical data. Endpoints in black italics (VL, L, M, H, and VH) were assigned using values from estimation software and professional judgment.

			Human Health Effects						Aquatic I Toxicity		Environmental Fate					
Chemical	CASRN	Acute Toxicity	Carcinogenicity	Genotoxicity	Reproductive	Developmental	Neurological	Repeated Dose	Skin Sensitization	Respiratory Sensitization	Eye Irritation	Dermal Irritation	Acute	Chronic	Persistence	Bioaccumulation
Tris(tribromoneopentyl) Phosphate	19186-97-1	L	M	M	L	H	H	M	H		L	L	L	L	H	M

Tris(tribromoneopentyl) Phosphate

Вr

CASRN: 19186-97-1

Molecular Weight (MW): 1,018.5

Molecular Formula: C₁₅H₂₄Br₉O₄P

Physical Forms: Neat: Solid

Use: Flame retardant

SMILES: C(C(CBr)(CBr)CBr)OP(=O)(OCC(CBr)(CBr)CBr)OCC(CBr)(CBr)CBr

Synonyms: 1-Propanol, 3-bromo-2,2-bis(bromomethyl)-, 1,1',1"-phosphate (TSCA Inventory); 1-Propanol, 3-bromo-2,2-bis(bromomethyl)-, phosphate (3:1); 3-Bromo-2,2-bis(bromomethyl)propan-1-ol, phosphate (3:1); Tris[3-bromo-2,2-bis(bromomethyl)propyl]phosphate; Tris(tribromoneopentyl) phosphate; Tris[2,2-bis(bromomethyl)propyl]phosphate; Tris[2,2-bis(bromomethyl) bis(bromomethyl)-3-bromopropyl] phosphate; Tris[3-bromo-2,2-bis(bromomethyl)propyl] phosphate; CR-900; Flame Cut 175; Flame Cut 175R; TPB 3070; FR 370; FR 372; Kronitex PB 370; Reoflam FR 370

Chemical Considerations: This is a discrete organic chemical with a MW slightly greater than 1000. EPI v 4.0 was used to estimate physical/chemical and environmental fate values due to an absence of experimental data. To provide robust estimates, physical-chemical property data from experimental studies were incorporated into the estimation software.

Polymeric: No

Oligomers: Not applicable

Metabolites, Degradates and Transformation Products: None

Analog: No analog

Endpoint(s) using analog values: Not applicable

Analog Structure: Not applicable

Structural Alerts: None

Risk Phrases: Not classified by Annex VI Regulation (EC) No 1272/2008 (ESIS, 2011).

Hazard and Risk Assessments: None identified

U.S. EPA TSCA Regulatory Status: This chemical is listed on the non-confidential Toxic Substances Control Act (TSCA) Inventory.

Tris(tribromoneopentyl) Phosphate CASRN 19186-97-1					
PROPERTY/ENDPOINT	DATA	REFERENCE	DATA QUALITY		
PHYSICAL/CHEMICAL PROPERTIES					
Melting Point (°C)	183 (Measured)	Fisk et al., 2003	Adequate. Consistent values, which span a relatively narrow range, have		
	182-184 (Measured)	NICNAS, 2001	been reported in secondary sources.		
	180-182 (Measured)	Harju et al., 2009			
Boiling Point (°C)	>300 (Estimated)	EPI; EPA, 1999	Cutoff value for high boiling compounds according to HPV assessment guidance.		
Vapor Pressure (mm Hg)	<10 ⁻⁸ (Estimated)	EPI; EPA, 2011	Cutoff value for nonvolatile compounds according to SF assessment guidance.		
Water Solubility (mg/L)	0.9 (Measured)	NICNAS, 2001; Fisk et al., 2003	Adequate.		
Log K _{ow}	8.1 (Estimated)	EPI	This compound may lie just outside of the MW domain for the estimation method, although the results are consistent with a high MW material with limited water solubility.		
	3.7 (Measured)	NICNAS, 2001; Fisk et al., 2003	Value inconsistent with measured water solubility. Reported in a secondary source; study details and test conditions were not provided.		
Flammability (Flash Point)	388.8°C (Measured)	ChemNet, 2011	Adequate.		
Explosivity	Not expected to form explosive mixtures with air (Estimated)	Professional judgment	No experimental data located; based on its use as a flame retardant.		
Pyrolysis			No data located.		
рН	Not applicable	Professional judgment	Does not contain functional groups that are expected to ionize under environmental conditions.		

Tris(tribromoneopentyl) Phosphate CASRN 19186-97-1				
PROPER	TY/ENDPOINT	DATA	REFERENCE	DATA QUALITY
pK _a		Not applicable	Professional judgment	Does not contain functional groups that are expected to ionize under environmental conditions.
		HUMAN HEALTH EFF	ECTS	
Toxicokinetics		Tris(tribromoneopentyl) phosphate, as a neat material, is estimated to not be absorbed through the skin and have poor skin absorption when in solution. Tris(tribromoneopentyl) phosphate is expected to have poor absorption via the lungs and gastrointestinal (GI) tract. This material is a potential alkylating and crosslinking agent.		
Dermal Absorption				No data located.
Absorption, Distribution, Metabolism & Excretion	Oral, Dermal or Inhaled	Not absorbed through the skin as a neat material and poor absorption through skin when in solution; poor absorption through the lung and GI tract (Estimated by analogy)	Professional judgment	Based on closely related confidential analogs with similar structures, functional groups, and physical/chemical properties.
Acute Mammalian	Toxicity	LOW: Estimated to have low potential f	for acute toxicity based on expert	judgment.
Acute Lethality	Oral Dermal Inhalation	Low potential for acute toxicity (Estimated)	Expert judgment	Estimated based on expert judgment.
Carcinogenicity		MODERATE: Estimated to have moderate potential for carcinogenicity based on a mechanistic		
		consideration of the potential for alkylation and crosslinking using professional judgment.		
	OncoLogic Results			No data located.
	Carcinogenicity (Rat and Mouse) Combined Chronic Toxicity/ Carcinogenicity	There is potential for carcinogenicity based on a consideration of the mechanistic potential for alkylation and crosslinking. (Estimated by analogy)	Professional judgment	Estimated based on professional judgment.

Tris(tribromoneopentyl) Phosphate CASRN 19186-97-1				
PROPERTY/ENDPO	OINT	DATA	REFERENCE	DATA QUALITY
Genotoxicity		MODERATE: Estimated to have moderate potential for genotoxicity based on a mechanistic consideration of the potential for alkylation and crosslinking activity using professional judgment.		
Cone Mut	tation <i>in vitro</i>	of the potential for alkylation and crosss	uniking activity using professional	Juugment.
		-		
	tation in vivo	-		
Chromoso				
	ns in vitro	There is potential for mutagenicity based		
Chromoso		on the potential for alkylation and	Professional judgment	Estimated based on professional
Aberratio		crosslinking.	110100010110110110110	judgment.
DNA Dan	nage and	(Estimated by analogy)		
Repair				
Other (M	itotic Gene	,		
Conversion	on)			
Reproductive Effects		LOW: Estimated to have low potential for reproductive effects based on expert judgment.		
Reproduc	ction/			
Developm	ental Toxicity			
Screen			,	
Combined	d Repeated			
Dose with	- 1	Low potential for acute toxicity	English to the manual	Estimated based on expert
Reproduc	ction/	(Estimated)	Expert judgment	judgment.
_	ental Toxicity			
Screen	•			
Reproduc	ction and			
Fertility I				

	Tris(tribromoneopentyl) Phosphate CASRN 19186-97-1				
PROPER	TY/ENDPOINT	DATA	REFERENCE	DATA QUALITY	
Developmental Eff	ècts	HIGH: Estimated to have high potential			
	Reproduction/ Developmental Toxicity Screen Combined Repeated Dose with Reproduction/ Developmental Toxicity Screen Prenatal Development	There is potential for developmental effects based on a mechanistic consideration of the potential for alkylation and crosslinking. (Estimated by analogy) Professional judgment Estimated based on professional judgment.			
Neurotoxicity	Postnatal Development	HIGH: Estimated to have high potential	for nounctorioity board on the no	stantial for the recognity leachel	
Neurotoxicity		groups acting as leaving groups, based of		otential for the neopentyl alcohol	
	Neurotoxicity Screening Battery (Adult)	There is a potential for neurotoxicity using a mechanistic analysis based on the formation of neopentyl alcohol groups due to their ability to act as good leaving groups. (Estimated by analogy)	Professional judgment	Estimated based on professional judgment.	
Repeated Dose Effects MODERATE: There is uncertain potential for liver effects based on tris(tribromoneopentyl) phosphate, based on professional judgment.			oromo substituents of		
		There is an uncertain potential for liver effects based on a mechanistic consideration of the reactions of the bromo substituents of this chemical. (Estimated by analogy)	Professional judgment	Estimated based on professional judgment.	

Tris(tribromoneopentyl) Phosphate CASRN 19186-97-1				
PROPERTY/ENDPOINT	DATA	REFE	CRENCE	DATA QUALITY
Skin Sensitization		HIGH: Estimated to have high potential for skin sensitization based on a mechanistic consideration of the		
		potential for alkylation and crosslinking, based on professional judgment.		
Skin Sensitization	n There is potential for skin	sensitization Professional jud	dgment	Based on closely related
	based on a mechanistic co	onsideration of		confidential analogs with similar
	the potential for alkylation	n and		structures, functional groups, and
	crosslinking.			physical/chemical properties.
	(Estimated by analogy)			
Respiratory Sensitization	No data located.			
Respiratory				No data located.
Sensitization				
Eye Irritation	LOW: Estimated to hav	e low potential for eye irritation	based on expert j	udgment.
Eye Irritation	Low potential for eye irrit	tation.	-4	Estimated based on expert
_	(Estimated)	Expert judgmen	nı	judgment.
Dermal Irritation		e low potential for dermal irrita	tion based on expe	<u> </u>
Dermal Irritation	±	itation. Expert judgmen	nt	Estimated based on expert
	(Estimated)	Expert judgmen	iit	judgment.
Endocrine Activity		otential for endocrine activity ba	ased on expert jud	
	Low potential for endocri	ne activity. Expert judgmen	at .	Estimated based on expert
	(Estimated)	Expert judgmen	III.	judgment.
Immunotoxicity		otential for immunotoxicity bas	ed on expert judgn	nent.
Immune System	Effects Low potential for immuno	otoxicity.	a+	Estimated based on expert
	(Estimated)	Expert judgmen	111	judgment.
	E	COTOXICITY		
ECOSAR Class	Esters; Esters (phosphate)			
Acute Toxicity	LOW: Tris(tribromoper	ntyl) phosphate's large MW, lim	nited bioavailabilit	y and low water solubility suggest
there will be no effects at saturation (NES). The estimated log K _{ow} of 8.1 also is indicative of NES based of			lso is indicative of NES based on	
	ECOSAR cutoff values.			
Fish LC ₅₀	Fish 96-hour LC ₅₀ > 10 mg		3	Inadequate; details are missing as
	concentration exceeded w	ater solubility)		this is a review on various
				chemicals. In addition, the LC_{50} >
				the highest test concentration.

Tris(tribromoneopentyl) Phosphate CASRN 19186-97-1				
PROPERTY/ENDPOINT	DATA	REFERENCE	DATA QUALITY	
	Fish 96-hour LC ₅₀ = 0.007 mg/L ECOSAR: Esters (phosphate) (Estimated)	EPI	NES: The large MW, limited bioavailability and low water solubility suggest there will be NES; the log $K_{\rm ow}$ of 8.1 for this chemical exceeds the SAR limitation for log $K_{\rm ow}$ of 5.0.	
	Fish 96-hour LC ₅₀ = 0.006 mg/L ECOSAR: Neutral organics (Estimated)	EPI	NES: The large MW, limited bioavailability and low water solubility suggest there will be NES; the log K_{ow} of 8.1 for this chemical exceeds the SAR limitation for log K_{ow} of 5.0.	
Daphnid LC ₅₀	Daphnia 48-hour LC ₅₀ =0.045 mg/L ECOSAR: Esters (Estimated)	EPI	NES: The large MW, limited bioavailability and low water solubility suggest there will be NES; The log K _{ow} of 8.1 for this chemical exceeds the SAR limitation for log K _{ow} of 5.0.	
	Daphnia 48-hour LC ₅₀ = 0.115 mg/L ECOSAR: Esters (phosphate) (Estimated)	EPI	NES: The large MW, limited bioavailability and low water solubility suggest there will be NES; the log K_{ow} of 8.1 for this chemical exceeds the SAR limitation for log K_{ow} of 5.0.	
	Daphnia 48-hour LC ₅₀ = 0.007 mg/L ECOSAR: Neutral organics (Estimated)	EPI	NES: The large MW, limited bioavailability and low water solubility suggest there will be NES; the log $K_{\rm ow}$ of 8.1 for this chemical exceeds the SAR limitation for log $K_{\rm ow}$ of 5.0.	

Tris(tribromoneopentyl) Phosphate CASRN 19186-97-1				
PROPERTY/ENDPOINT	DATA	REFERENCE	DATA QUALITY	
Other Freshwater Invertebrate LC ₅₀	Mysid shrimp 96-hour LC ₅₀ = 0.003 mg/L ECOSAR: Esters (Estimated)	EPI	NES: The large MW, limited bioavailability and low water solubility suggest there will be NES; the log K _{ow} of 8.1 for this chemical exceeds the SAR limitation for log K _{ow} of 5.0.	
Green Algae EC ₅₀	Green algae 96-hour EC ₅₀ = 0.010 mg/L ECOSAR: Esters (Estimated)	EPI	NES: The large MW, limited bioavailability and low water solubility suggest there will be NES; the log $K_{\rm ow}$ of 8.1 for this chemical exceeds the SAR limitation for log $K_{\rm ow}$ of 6.4.	
	Green algae 96-hour EC ₅₀ = 0.022 mg/L ECOSAR: Esters (phosphate) (Estimated)	EPI	NES: The large MW, limited bioavailability and low water solubility suggest there will be NES; the log $K_{\rm ow}$ of 8.1 for this chemical exceeds the SAR limitation for log $K_{\rm ow}$ of 6.4.	
	Green algae 96-hour EC ₅₀ = 0.037 mg/L ECOSAR: Neutral organics (Estimated)	EPI	NES: The large MW, limited bioavailability and low water solubility suggest there will be NES; the log $K_{\rm ow}$ of 8.1 for this chemical exceeds the SAR limitation for log $K_{\rm ow}$ of 6.4.	
Chronic Aquatic Toxicity	LOW: The large MW, limited bioavaila			
	estimated log K_{ow} of 8.1 is indicative of N			
Fish ChV	Fish 32/33 day ChV = 0.00101 mg/L ECOSAR: Esters (Estimated)	EPI	NES: The large MW, limited bioavailability and low water solubility suggest there will be NES; the log $K_{\rm ow}$ of 8.1 for this chemical exceeds the SAR limitation for log $K_{\rm ow}$ of 8.0.	

	Tris(tribromoneopentyl) Phosphate CASRN 19186-97-1				
PROPERTY/ENDPOINT	DATA	REFERENCE	DATA QUALITY		
	Fish ChV = 0.000498 mg/L ECOSAR: Esters (phosphate) (Estimated)	EPI	NES: the large MW, limited bioavailability and low water solubility suggest there will be NES; the log K _{ow} of 8.1 for this chemical exceeds the SAR limitation for log K _{ow} of 8.0.		
	Fish ChV = 0.000495 mg/L ECOSAR: Neutral organics (Estimated)	EPI	NES: The large MW, limited bioavailability and low water solubility suggest there will be NES; the log $K_{\rm ow}$ of 8.1 for this chemical exceeds the SAR limitation for log $K_{\rm ow}$ of 8.0.		
Daphnid ChV	Daphnid 21-day ChV = 0.006 mg/L ECOSAR: Esters (Estimated)	EPI	NES: The large MW, limited bioavailability and low water solubility suggest there will be NES; the log K _{ow} of 8.1 for this chemical exceeds the SAR limitation for log K _{ow} of 8.0.		
	DaphnidChV = 0.0019 mg/L ECOSAR: Esters (phosphate) (Estimated)	EPI	NES: The large MW, limited bioavailability and low water solubility suggest there will be NES; the log K _{ow} of 8.1 for this chemical exceeds the SAR limitation for log K _{ow} of 8.0		
	Daphnid ChV = 0.00192 mg/L ECOSAR: Neutral organics (Estimated)	EPI	NES: The large MW, limited bioavailability and low water solubility suggest there will be NES; the log K _{ow} of 8.1 for this chemical exceeds the SAR limitation for log K _{ow} of 8.0.		

	Tris(tribromoneopentyl) Phosphate CASRN 19186-97-1				
PROPERTY/ENDPOINT	DATA	REFERENCE	DATA QUALITY		
Saltwater Invertebrate ChV	Mysid shrimp ChV = 6.8x10 ⁻⁷ mg/L ECOSAR: Esters (Estimated)	EPI	NES: The large MW, limited bioavailability and low water solubility suggest there will be NES; the log $K_{\rm ow}$ of 8.1 for this chemical exceeds the SAR limitation for log $K_{\rm ow}$ of 8.0.		
Green Algae ChV	Green algae ChV = 0.018 mg/L ECOSAR: Esters (Estimated)	EPI	NES: The large MW, limited bioavailability and low water solubility suggest there will be NES; the log K_{ow} of 8.1 for this chemical exceeds the SAR limitation for log K_{ow} of 8.0.		
	Green algae ChV = 0.036 mg/L ECOSAR: Esters (phosphate) (Estimated)	EPI	NES: The large MW, limited bioavailability and low water solubility suggest there will be NES; the log K_{ow} of 8.1 for this chemical exceeds the SAR limitation for log K_{ow} of 8.0.		
	Green algae ChV = 0.040 mg/L ECOSAR: Neutral organics (Estimated)	EPI	NES: The large MW, limited bioavailability and low water solubility suggest there will be NES; the log $K_{\rm ow}$ of 8.1 for this chemical exceeds the SAR limitation for log $K_{\rm ow}$ of 8.0.		
Earthworm Subchronic Toxicity	Earthworm 14-day EC ₅₀ = 148 830 mg/L ECOSAR: Esters (Estimated)	EPI	NES: The large MW, limited bioavailability and low water solubility suggest there will be NES; the log $K_{\rm ow}$ of 8.1 for this chemical exceeds the SAR limitation for log $K_{\rm ow}$ of 8.0.		

	Tris(tribromoneopentyl) Phosphate CASRN 19186-97-1				
PROPERTY/ENDPOINT		DATA	REFERENCE	DATA QUALITY	
	ENVIRONMENTAL FATE				
Transport		Evaluation of tris(tribromoneopentyl) phosphate transport is based entirely on estimations from QSARs. Tris(tribromoneopentyl) phosphate is expected to have low mobility in soil based on its expected strong absorption to soil. If released to the atmosphere, tris(tribromoneopentyl) phosphate is likely to exist solely as particulate. As a particulate, atmospheric oxidation is not expected to be a significant route of environmental removal. Based on the Henry's Law constant, volatilization from water or moist soil is not expected to occur at an appreciable rate. Level III fugacity models indicate that tris(tribromoneopentyl) phosphate will partition predominantly to the soil.			
	Henry's Law Constant (atm-m³/mole)	<10 ⁻⁸ (Estimated)	EPI; Professional judgment	Cutoff value for nonvolatile compounds.	
	$ \begin{array}{c} \textbf{Sediment/Soil} \\ \textbf{Adsorption/Desorption} \\ \textbf{Coefficient} - \textbf{K}_{oc} \end{array} $	>30,000 (Estimated)	EPI; EPA, 2011	Cutoff value for nonmobile compounds according to SF assessment guidance.	
	Level III Fugacity Model	Air = <1% (Estimated) Water = 1% Soil = 64% Sediment = 35%	EPI		
Persistence		HIGH: This substance has a MW slightly bioavailability to microorganisms indica process in the environment. Estimated hy not be an important environmental remofunctional groups that would be expected result, tris(tribromoneopentyl) phosphat	ting that biodegradation is not expected ydrolysis half-lives of approximatoval process. Tris(tribromoneoper d to absorb light at environmental	pected to be an important removal ely 10 years indicate that this will ntyl) phosphate does not contain lly significant wavelengths. As a	
Water	Aerobic Biodegradation	Weeks-months (primary survey model); Recalcitrant (ultimate survey model)	EPI	Although this compound may lie just outside of the MW domain for the estimation method, the results are consistent with a high MW material that is not expected to be readily assimilated.	
	Volatilization Half-life for Model River	>1 year (Estimated)	EPI	Based on the magnitude of the estimated Henry's Law Constant.	

	Tris(tribromoneopentyl) Phosphate CASRN 19186-97-1				
PROPEI	RTY/ENDPOINT	DATA	REFERENCE	DATA QUALITY	
	Volatilization Half-life for Model Lake	>1 year (Estimated)	EPI	Based on the magnitude of the estimated Henry's Law Constant.	
Soil	Aerobic Biodegradation			No data located.	
	Anaerobic Biodegradation	Probable (Anaerobic-methanogenic biodegradation probability model)	EPI; Professional judgment	The model predictions are being driven by reduction of the bromine substituent. Under environmental conditions, the rate for anaerobic degradation will likely be attenuated due to the low water solubility and limited bioavailability of this material.	
	Soil Biodegradation with Product Identification			No data located.	
	Sediment/Water Biodegradation			No data located.	
Air	Atmospheric Half-life	Not a significant fate process (Estimated)	Professional judgment	This chemical is expected to exist in the particulate phase in the atmosphere.	
Reactivity	Photolysis			No data located.	
	Hydrolysis	pH 7 = 9.9 years (Estimated) pH 8 = 9.9 years	EPI		
	Pyrolysis			No data located.	

Tris(tribromoneopentyl) Phosphate CASRN 19186-97-1				
PROPERTY/ENDPOINT	DATA	REFERENCE	DATA QUALITY	
Environmental Half-life	>180 days (Estimated)	Professional judgment	The substance has a MW slightly >1,000 and is not anticipated to be assimilated by microorganisms. Therefore, biodegradation is not expected to be an important removal process. It is also not expected to be readily removed by other degradative processes under environmental conditions because of limited water solubility and lack of reactive functional groups.	
Bioaccumulation	MODERATE: The estimated BCF is >10	00 and <1,000.		
Fish BCF	609 (Estimated)	EPI		
BAF	8.8 (Estimated)	EPI		
Metabolism in Fish			No data located.	

Tris(tribromoneopentyl) Phosphate CASRN 19186-97-1						
PROPERTY/ENDPOINT DATA REFERENCE DATA QUALITY						
ENVIRONMENTAL MONITORING AND BIOMONITORING						
Environmental Monitoring No data located.						
Ecological Biomonitoring No data located.						
Human Biomonitoring This chemical was not included in the NHANES biomonitoring report (CDC, 2011).						



CDC (Centers for Disease Control and Prevention). Fourth National Report on Human Exposure to Environmental Chemicals, Updated Tables. Department of Health and Human Services. 2011. http://www.cdc.gov/exposurereport/pdf/Updated_Tables.pdf as of May 10, 2011.

ChemNet. ChemNet.com Physical and chemical property page for 19186-97-1 2,2-Bis-(bromomethyl)-3-bromo-1-propanol phosphate. http://www.chemnet.com/cas/en/19186-97-1/Tris(tribromoneopentyl)phosphate.html (accessed January 19, 2011).

[HPV Assessment Guidance] EPA (Environmental Protection Agency). High Production Volume (HPV) Challenge. Determining the Adequacy of Existing Data. U.S. Environmental Protection Agency: Washington D.C. 1999. http://www.epa.gov/hpv/pubs/general/datadfin.htm

[SF Assessment Guidance] EPA (Environmental Protection Agency). Sustainable Futures Summary Assessment. Assessment of Discrete Organic Chemicals. U.S. Environmental Protection Agency: Washington D.C. 2011. http://www.epa.gov/oppt/sf/pubs/iad_discretes_092011.pdf

EPI (*EPIWIN/EPISUITE*) Estimations Programs Interface for Windows, Version 4.0. U.S. Environmental Protection Agency: Washington D.C. http://www.epa.gov/opptintr/exposure/.

ESIS (European chemical Substances Information System) Classification, labeling and packaging of dangerous substances annex VI to regulation (EC) No 1272/2008 [Online] available at: http://esis.jrc.ec.europa.eu/clp-ghs as of May 10, 2011.

Fisk, P. R., Girling, A. E., Wildey. Prioritization of flame retardants for environmental risk assessment. Environment Agency, Chemicals Assessment Section, **2003.**

Harju, M.; Heimstad, E.; Herzke, D.; et al. Current state of knowledge and monitoring requirements - Emerging "new" brominated flame retardants in flame retarded products and the environment (TA-2462/2008). Norwegian Pollution Control Authority, Oslo, Norway. **2009**

NICNAS (National Industrial Chemicals Notification and Assessment Scheme). Polybrominated flame retardants (PBFRs) priority existing chemical assessment Report No. 20 National Occupational Health and Safety Commission, Australia. **2001**.

Tris(tribromophenoxy) Triazine

Screening Level Hazard Summary

This table only contains information regarding the inherent hazards of flame retardant chemicals. Evaluation of risk considers both the hazard and exposure associated with substance including combustion and degradation byproducts. The caveats listed in the legend and footnote sections must be taken into account when interpreting the hazard information in the table below.

VL = Very Low hazard L = Low hazard M = Moderate hazard H = High hazard VH = Very High hazard — Endpoints in colored text (VL, L, M, H, and VH) were assigned based on empirical data. Endpoints in black italics (VL, L, M, H, and VH) were assigned using values from estimation software and professional judgment.

			Human Health Effects				Aquatic Toxicity		Environmental Fate							
Chemical	CASRN	Acute Toxicity	Carcinogenicity	Genotoxicity	Reproductive	Developmental	Neurological	Repeated Dose	Skin Sensitization	Respiratory Sensitization	Eye Irritation	Dermal Irritation	Acute	Chronic	Persistence	Bioaccumulation
Tris(tribromophenoxy) Triazine	25713-60-4	L	L	L	L	L	L	L	L		L	VL	L	L	VH	Н

Tris(tribromophenoxy) Triazine

MW: 1,067.43 MF: C₂₁H₆Br₉N₃O₃

Br Br Br Physical Forms:
Neat: Solid

Use: Flame retardant

CASRN: 25713-60-4

SMILES: c1(Br)c(Oc2nc(Oc3c(Br)cc(Br)cc3Br)nc(Oc3c(Br)cc(Br)cc(Br)cc3Br)n2)c(Br)cc(Br)c1

Synonyms: 1,3,5-Triazine, 2,4,6-tris(2,4,6-tribromophenoxy)- (TSCA Inventory); Tris(tribromophenoxy) triazine; FR 245; Tris(2,4,6-tribromophenoxy)-s-triazine; Tris(tribromophenoxy)-s-triazine; Tris(tribromoph

Chemical Considerations: This is a discrete organic chemical with a MW slightly greater than 1,000. EPI v 4.0 was used to estimate physical/chemical and environmental fate values due to an absence of experimental data.

Polymeric: No

Oligomers: Not applicable

Metabolites, Degradates and Transformation Products: Tribromophenol (NICNAS, 2006)

Analog: No analog

Analog Structure: Not applicable

Endpoint(s) using analog values: Not applicable

Structural Alerts: Reproductive toxicity, triazines (U.S. EPA, 2011a)

Risk Phrases: Not classified by Annex I Directive 67/548/EEC & IUCLID (Pakalin et al., 2007).

Hazard and Risk Assessments: None identified

U.S. EPA TSCA Regulatory Status: This chemical is listed on the non-confidential Toxic Substances Control Act (TSCA) Inventory.

Tris(tribromophenoxy) Triazine CASRN 25713-60-4								
PROPERTY/ENDPOINT	DATA	REFERENCE	DATA QUALITY					
	PHYSICAL/CHEMICAL PRO	OPERTIES						
Melting Point (°C)	228-229 (Measured) EC Directive 92/69/EEC A.1	NICNAS, 2006	Adequate; reported in a secondary source. Melting started at 216-218°C, likely due to impurities in test substance.					
Boiling Point (°C)	Decomposition at >275 (Measured) EC Directive 92/69/EEC A.1 using 99.5% pure test substance	NICNAS, 2006	Adequate; reported in a secondary source.					
Vapor Pressure (mm Hg)	<10 ⁻⁸ (Estimated)	EPI; EPA, 2011b	Cutoff value for nonvolatile compounds according to SF assessment guidance.					
Water Solubility (mg/L)	<10 ⁻³ at 20°C (Measured) OECD TG 105, GLP compliant	NICNAS, 2006	Adequate; reported in a secondary source. Reported value also corresponds to the cutoff value for nonsoluble compounds according to HPV assessment guidance.					
Log K _{ow}	>10 (Estimated)	EPI; EPA, 2011b	Although this material may be outside the MW domain for the estimation model, the resulting value is consistent with that anticipated for a highly brominated, high MW substance. Cutoff value used according to SF assessment guidance.					
Flammability (Flash Point)	Non flammable (Estimated)	Professional judgment	No experimental data located; based on its use as a flame retardant.					
Explosivity	Not expected to form explosive mixtures with air (Estimated)	Professional judgment	No experimental data located; based on its use as a flame retardant.					
Pyrolysis			No data located.					
pH			No data located.					

	Tris(tribromophenoxy) Triazine CASRN 25713-60-4						
PROPER	TY/ENDPOINT	DATA	REFERENCE	DATA QUALITY			
pK _a				No data located; the high MW precludes the use of available estimation methods.			
		HUMAN HEALTH EFF					
Toxicokinetics		Tris(tribromophenoxy) triazine has a MW >1,000 and limited water solubility. There is no absorption expected for any route of exposure for this compound and is not expected to be absorbed, distributed or metabolized in the body. The lack of absorption is expected to result in low hazard potential.					
Dermal Absorption	in vitro			No data located.			
Absorption, Distribution, Metabolism & Excretion	Oral, Dermal or Inhaled	No absorption expected for any route of exposure (Estimated)	Professional judgment	Estimated based on professional judgment.			
Acute Mammalian	Toxicity	LOW: Tris(tribromophenoxy) triazine has a MW >1,000 and limited water solubility. It is expected to have limited bioavailability and therefore has low potential for acute mammalian toxicity. In addition, oral and dermal LD_{50} values >2,000 indicate a low level of toxicity.					
Acute Lethality	Oral	Limited bioavailability expected (Estimated) Rat oral LD ₅₀ >2,000 mg/kg	Professional judgment; EPA, 2011 NICNAS, 2006	Based on SF discrete organic chemicals assessment guidance. Reported in a secondary source.			
	Dermal	Rat dermal LD ₅₀ >2,000 mg/kg	NICNAS, 2006	Reported in a secondary source.			
	Inhalation	Kat definal ED ₅₀ >2,000 mg/kg	NICNAS, 2000	No data located.			
Carcinogenicity	Illiaiation	LOW: Tris(tribromophenoxy) triazine					
		low potential for carcinogenicity based	on professional judgment.				
	OncoLogic Results Carcinogenicity (Rat and Mouse) Combined Chronic Toxicity/ Carcinogenicity	Limited bioavailability expected (Estimated)	Professional judgment; EPA, 2011	Based on SF discrete organic chemicals assessment guidance.			
Genotoxicity		LOW: Tris(tribromophenoxy) triazine chromosome aberrations in human per Tris(tribromophenoxy) triazine is expector genotoxicity.	ipheral lymphocytes and L5178Y	mouse lymphoma cells.			

Tris(tribromophenoxy) Triazine CASRN 25713-60-4							
PROPER	TY/ENDPOINT	DATA	REFERENCE	DATA QUALITY			
	Gene Mutation in vitro	Limited bioavailability expected (Estimated) Negative, Ames assay in Salmonella	Professional judgment; EPA, 2011 NICNAS, 2006	Based on SF discrete organic chemicals assessment guidance. Reported in a secondary source.			
		typhimurium strains TA1535, TA1537, TA98, TA100, with and without activation.		Tropostod in a secondary source.			
	Gene Mutation in vivo			No data located.			
	Chromosomal Aberrations in vitro	Negative, Mammalian Chromosome Aberration Test in cultured human peripheral lymphocytes, with and without activation. Precipitation was noted at the highest concentration tested.	NICNAS, 2006	Reported in a secondary source.			
		Negative, Mammalian Cell Gene Mutation Test in L5178Y mouse lymphoma cells with and without activation. Precipitation was noted at the highest concentration tested.	NICNAS, 2006	Reported in a secondary source.			
	Chromosomal Aberrations in vivo			No data located.			
	DNA Damage and Repair			No data located.			
	Other (Mitotic Gene Conversion)			No data located.			
Reproductive Effec	ts	LOW: Tris(tribromophenoxy) triazine is expected to have limited bioavailability. It is estimated to have low potential for reproductive effects based on professional judgment.					
	Reproduction/ Developmental Toxicity Screen Combined Repeated Dose with Reproduction/ Developmental Toxicity Screen	Limited bioavailability expected (Estimated)	Professional judgment; EPA, 2011	Based on SF discrete organic chemicals assessment guidance.			

	Tris(tribromophenoxy) Triazine CASRN 25713-60-4						
PROPER	TY/ENDPOINT	DATA	DATA QUALITY				
	Reproduction and Fertility Effects						
Developmental Effe	ects		LOW: Tris(tribromophenoxy) triazine is expected to have limited bioavailability. It is estimated to have low potential for developmental effects based on professional judgment.				
	Reproduction/ Developmental Toxicity Screen Combined Repeated Dose with Reproduction/ Developmental Toxicity Screen Prenatal Development Postnatal Development	Limited bioavailability expected (Estimated)	Professional judgment; EPA, 2011	Based on SF discrete organic chemicals assessment guidance.			
Neurotoxicity		LOW: Tris(tribromophenoxy) triazine		ilability. It is estimated to have			
	Neurotoxicity Screening Battery (Adult)	low potential for neurotoxicity based or Limited bioavailability expected (Estimated)	Professional judgment; EPA, 2011	Based on SF discrete organic chemicals assessment guidance.			

	SRN 25713-60-4				
PROPERTY/ENDPOINT	DATA	REFERENCE	DATA QUALITY		
Repeated Dose Effects	LOW: Tris(tribromophenoxy) triazine is expected to have limited bioavailability. It is estimated to have				
	low potential for repeated dose effects based on professional judgment. Results from a 28-day repeated				
	dose study are consistent with this low of				
	Limited bioavailability expected	Professional judgment; EPA,	Based on SF discrete organic		
	(Estimated)	2011	chemicals assessment guidance.		
	In a 28-day repeated dose study, rats	NICNAS, 2006	Reported in a secondary source.		
	(6/sex) were orally exposed to 0, 10, 50,				
	250, or 1,000 mg/kg bw-day. There was				
	neither mortality nor treatment-related				
	clinical signs of toxicity. There was a				
	decreased reticulocyte count and relative				
	adrenal weight in females and increased				
	relative liver weight and decreased				
	relative kidney weight in males;				
	however, these effects were not considered dose- or treatment-related.				
	considered dose- or treatment-related.				
	NOAEL = 1,000 mg/kg bw/day (highest				
	dose tested)	· ·			
Skin Sensitization	LOW: Tris(tribromophenoxy) triazine	was not a skin sansitizar in one st	udy of guines nigs		
Skin Sensitization	Negative results in a skin sensitization	NICNAS, 2006	Reported in a secondary source.		
Skiii Sciisitization	maximization test in guinea pigs (0–6%	141614115, 2000	Reported in a secondary source.		
	response rate).				
Respiratory Sensitization	No data located.				
Respiratory	Tio data rocareas		No data located.		
Sensitization			Tro data focated.		
Eye Irritation	LOW: Tris(tribromophenoxy) triazine	was a slight eve irritant in one stu	dy of rabbits.		
Eye Irritation	Slightly irritating to rabbit eyes	NICNAS, 2006	Reported in a secondary source.		
Dermal Irritation	VERY LOW: Tris(tribromophenoxy) to	riazine was not a skin irritant in o	ı .		
Dermal Irritation	Non-irritating to rabbit skin	NICNAS, 2006	Reported in a secondary source.		
Endocrine Activity	Tris(tribromophenoxy) triazine is expected to have limited bioavailability. It is estimated to have low				
·	potential for endocrine activity based or				

	Tris(tribromophenoxy) Triazine CASRN 25713-60-4						
PROPER	RTY/ENDPOINT	DATA	REFERENCE	DATA QUALITY			
		Limited bioavailability expected (Estimated)	Professional judgment; EPA, 2011	Based on SF discrete organic chemicals assessment guidance.			
Immunotoxicity		Tris(tribromophenoxy) triazine is experiential for immunotoxicity based on		v. It is estimated to have low			
	Immune System Effects	Limited bioavailability expected (Estimated)	Professional judgment; EPA, 2011	Based on SF discrete organic chemicals assessment guidance.			
ECOCAD Class		ECOTOXICITY Not applicable					
Acute Toxicity		Not applicable LOW: Tris(tribromophenoxy) triazine amount dissolved in water is not anticip expressed.					
Fish LC ₅₀		NES	Professional judgment	The MW >1,000, limited bioavailability and low water solubility suggest there will be NES.			
Daphnid LC ₅₀		NES	Professional judgment	The MW >1,000, limited bioavailability and low water solubility suggest there will be NES.			
Green Algae EC ₅₀		NES	Professional judgment	The MW >1,000, limited bioavailability and low water solubility suggest there will be NES.			
Chronic Aquatic T	oxicity	LOW: Tris (tribromophenoxy) triazine is expected to display NES because the amount dissolved in water is not anticipated to reach a concentration at which adverse effects may be expressed.					
Fish ChV		NES	Professional judgment	The MW >1,000, limited bioavailability and low water solubility suggest there will be NES.			
Daphnid ChV		NES	Professional judgment	The MW >1,000, limited bioavailability and low water solubility suggest there will be NES.			

Tris(tribromophenoxy) Triazine CASRN 25713-60-4							
PROPERTY/ENDI	POINT	DATA	REFERENCE	DATA QUALITY			
Green Algae ChV							
		ENVIRONMENTAL F	ATE				
Transport		The transport assessment for tris(tribro for high MW (>1,000), water insoluble, through soil to groundwater is not expect volatilization half-lives indicate that it was also not expected based on its vapor p in the particulate phase, based on its est or dry deposition.	nonvolatile materials. Leaching of eted to be an important transport vill be nonvolatile from surface wa ressure. In the atmosphere, this co	tris(tribromophenoxy) triazine mechanism. Estimated ter. Volatilization from dry surface ompound is expected to exist solely			
Henry's	s Law Constant ³ /mole)	<10 ⁻⁸ (Estimated)	EPI; Professional judgment	Although this material may be outside the MW domain for the estimation model, the resulting value is consistent with that anticipated for a highly brominated, high MW substance. Cutoff value used for non volatile compounds.			
	ent/Soil otion/Desorption ient — K _{oc}	>30,000 (Estimated)	EPI; EPA, 2011	Although this material may be outside the MW domain for the estimation model, the resulting value is consistent with that anticipated for a highly brominated, high MW substance. Cutoff value for non mobile compounds according to SF assessment guidance.			

PROPER'	TY/ENDPOINT	DATA	REFERENCE	DATA QUALITY		
	Level III Fugacity Model	Air = <1% (Estimated) Water = 4.2% Soil = 93% Sediment = 2.8%	EPI	Although this material may be outside the MW domain for the estimation model, the resulting value is consistent with that anticipated for a highly brominated, high MW substance.		
Persistence		VERY HIGH: Biodegradation is not expected to be a major removal process based on experimental data. No biodegradation occurred in a 28-day ready biodegradation test. In a guideline inherent biodegradation test, only 4% of the test substance was removed in 72 days. Therefore, biodegradation is not expected to be a major removal process. Volatilization, atmospheric photooxidation, and hydrolysis are also not expected to occur. Therefore, tris(tribromophenoxy) triazine is expected to be highly persistent in the environment.				
Water	Aerobic Biodegradation	Not readily biodegradable after 28 days; no degradation measured by BOD using microorganisms obtained from activated sludge, 6% measured by HPLC (Measured)	NICNAS, 2006	Adequate; value reported in a secondary source.		
		Not inherently biodegradable after 72 days; 4% degradation according to OECD 302D (Measured)	NICNAS, 2006	Adequate; value reported in a secondary source.		
		Recalcitrant (Estimated)	EPI; Professional judgment	Although this material may be outside the MW domain for the estimation model, the resulting value is consistent with that anticipated for a highly brominated, high MW substance.		
		Not probable (Anaerobic-methanogenic biodegradation probability model)	EPI; Professional judgment	Although this material may be outside the MW domain for the estimation model, the resulting value is consistent with that anticipated for a highly brominated, high MW substance.		

		Tris(tribromophenoxy) Triazine CA	ASRN 25713-60-4	
PRO	PERTY/ENDPOINT	DATA	REFERENCE	DATA QUALITY
	Volatilization Half-life for Model River	>1 year (Estimated)	EPI; Professional judgment	Although this material may be outside the MW domain for the estimation model, the resulting value is consistent with that anticipated for a highly brominated, high MW substance.
	Volatilization Half-life for Model Lake	>1 year (Estimated)	EPI; Professional judgment	Although this material may be outside the MW domain for the estimation model, the resulting value is consistent with that anticipated for a highly brominated, high MW substance.
Soil	Aerobic Biodegradation			No data located.
	Anaerobic Biodegradation			No data located.
	Soil Biodegradation with Product Identification			No data located.
	Sediment/Water Biodegradation			No data located.
Air	Atmospheric Half-life	Not a significant fate process (Estimated)	Professional judgment	This chemical is expected to exist in the particulate phase in the atmosphere.
Reactivity	Photolysis			No data located.
	Hydrolysis	Not a significant fate process (Estimated)	Boethling and Mackay, 2000; Professional judgment	The substance does not contain functional groups that would be expected to hydrolyze and has negligible water solubility.

Tris(tribromophenoxy) Triazine CASRN 25713-60-4					
PROPERTY/ENDPOINT	DATA	REFERENCE	DATA QUALITY		
Environmental Half-life	>180 days (Estimated)	EPI; Professional judgment	Although this material may be outside the MW domain for the estimation model, the resulting value is consistent with that anticipated for a highly brominated, high MW substance.		
Bioaccumulation	HIGH: The estimated BAF for this chen estimated BAF values are incorporated potential for bioaccumulation that is anti-	for a conservative approach. The	BAF estimate is consistent with the		
Fish BCF	<0.8 to 9; <8 to 18 (<i>Oryzias latipes</i>) (Measured) Using continuous flow-through test	NICNAS, 2006	Results are consistent with chemicals with low water solubility and high MW, suggesting limited transport through gills.		
BAF	8,800 (Estimated)	EPI	Although this material may be outside the MW domain for the estimation model, the resulting value is consistent with that anticipated for a highly brominated, high MW substance. Assessment criteria indicate estimated BAF may be used in preference to measured BCF values.		
Metabolism in Fish			No data located.		

Tris(tribromophenoxy) Triazine CASRN 25713-60-4					
PROPERTY/ENDPOINT DATA REFERENCE DATA QUALITY					
ENVIRONMENTAL MONITORING AND BIOMONITORING					
Environmental Monitoring	No data located.				
Ecological Biomonitoring	No data located.				
Human Biomonitoring This chemical was not included in the NHANES biomonitoring report (CDC, 2011).					



Boethling, R., Mackay, D. *Handbook of Property Estimation Methods for Chemicals, Environmental Health Sciences*. Boca Raton: Lewis Publishers. **2000**.

CDC (Centers for Disease Control and Prevention). Fourth national report on human exposure to environmental chemicals, updated tables. Department of Health and Human Services. **2011.** http://www.cdc.gov/exposurereport/pdf/Updated_Tables.pdf (accessed on May 10, 2011).

EPA Sustainable Futures. *Using NonCancer Screening within the SF Initiative*. Environmental Protection Agency: Washington D.C. **2011a.** http://www.epa.gov/opptintr/sf/pubs/noncan-screen.htm#systemic (accessed on February 09, 2011).

[SF Assessment Guidance] EPA (Environmental Protection Agency). Sustainable Futures Summary Assessment. *Assessment of Discrete Organic Chemicals*. U.S. Environmental Protection Agency: Washington D.C. **2011b**. http://www.epa.gov/oppt/sf/pubs/iad_discretes_092011.pdf

[HPV Assessment Guidance] EPA (Environmental Protection Agency). *Determining the Adequacy of Existing Data*. U.S. Environmental Protection Agency: Washington D.C. **1999.** http://www.epa.gov/hpv/pubs/general/datadeqfn.pdf

EPI (*EPIWIN/EPISUITE*) Estimations Programs Interface for Windows, Version 4.0. U.S. Environmental Protection Agency: Washington D.C. http://www.epa.gov/opptintr/exposure/.

NICNAS Full Study Report, File No:STD/1132, **2006.** http://www.nicnas.gov.au/publications/car/new/std/stdfullr/std1000fr/std1132fr.pdf (accessed on April 11, 2011).

Pakalin, S.; Cole, T.; Steinkellner, J.; Nicolas, R.; Tissier, C.; Munn, S.; Eisenreich, S. Review on Production Processes of Decabromodiphenyl Ether (DECABDE) used in Polymeric Applications in Electrical and Electronic Equipment, and Assessment of the Availability of Potential Alternatives to DECABDE. [Online] **2007**.

http://publications.jrc.ec.europa.eu/repository/handle/111111111/5259 (accessed on January 20, 2011).

Zinc Borate

Screening Level Hazard Summary

This table only contains information regarding the inherent hazards of flame retardant chemicals. Evaluation of risk considers both the hazard and exposure associated with a substance including combustion and degradation byproducts. The caveats listed in the legend and footnote sections must be taken into account when interpreting the hazard information in the table below.

VL = Very Low hazard L = Low hazard M = Moderate hazard H = High hazard VH = Very High hazard — Endpoints in colored text (VL, L, M, H, and VH) were assigned based on empirical data. Endpoints in black italics (VL, L, M, H, and VH) were assigned using values from estimation software and professional judgment.

Recalcitrant: substance is or contains inorganics, such as metal ions or elemental oxides, that are expected to be found in the environment >60 days after release

			has or elemental oxides, that are expected to be found in the environment >60 days af Human Health Effects				Aquatic Toxicity		Environmental Fate							
Chemical	CASRN	Acute Toxicity	Carcinogenicity	Genotoxicity	Reproductive	Developmental	Neurological	Repeated Dose	Skin Sensitization	Respiratory Sensitization	Eye Irritation	Dermal Irritation	Acute	Chronic	Persistence	Bioaccumulation
Zinc Borate	1332-07-6	L	L	H	M	M	H	L	L		L	L	Н	Н	H ^R	L

Zinc Borate

Zn²⁺ HO B O MW: 125
MF: ZnBO₃H (Empirical)
Physical Forms:
Neat: Solid
Use: Flame retardant

SMILES: Not applicable

Synonyms: Boric acid, zinc salt (TSCA Inventory); Boron zinc hydroxide oxide; Alcanex FR 100; Alcanex FRC 600; Bonrex FC; Borax 2335; Borogard ZB; Climax; ZB 467; 128859; FRC 600; Firebrake 415; Firebrake 500; Firebrake ZB; Flamtard Z 10; JS 9502; SZB 2335; Storshield ZB2335; XPI 187; ZB 112; ZB 113; ZB 223; ZB 237; ZB 325; ZB 467 Lite; ZB-Shield; ZN 100; ZSB 2335; ZT; Zinc borate

Chemical Considerations: This alternative is an inorganic compound. Zinc borates have the general formula $xZnO \cdot yB_2O_3 \cdot zH_2O$. Zinc borate hydrate analogs may have differing and possibly complex ratios for the water of hydration. In the absence of experimental data, professional judgment using chemical class and structural considerations were used to complete this hazard profile.

Polymeric: No

Oligomers: Not applicable

Metabolites, Degradates and Transformation Products: Zinc (23713-49-7), borate (39201-27-9), zinc oxide (1314-13-2), zinc hydroxide, boric acid (10043-35-3; 11113-50-1)

Analogs: Zinc borate hydrate analogs include CASRNs 12447-61-9, 12513-27-8, 27043-84-1, 12280-01-2, 12429-73-1, 12536-65-1, 147749-62-2 (Briggs, 2004; Smith, 2002; Lide, 2008, Touval, 2000, Goodwin, 2006); analog data from other confidential compounds was also used.

Endpoint(s) using analog values: Not applicable

Analog Structure:

$$\left[Zn^{2+} \right]_{x} \quad \left[\begin{matrix} HO_{x}O^{-} \\ OH \end{matrix} \right]_{y} \quad \left[\begin{matrix} H_{x}O^{-}H \end{matrix} \right]_{y}$$

Structural Alerts: Boron containing compounds, developmental toxicity (U.S. EPA, 2011a)

Risk Phrases: R50/53 – Very toxic to aquatic organisms, may cause long-term adverse effects in the aquatic environment. Zinc borate's dissolution produces soluble zinc ions (Firebrake MSDS, 2002). Not classified by Annex VI Regulation (EC) No 1272/2008 (ESIS, 2011).

Hazard and Risk Assessments: Risk assessment completed for zinc borate by the National Academy of Sciences in 2000 (NAS, 2000); Pesticide Registration review, EPA (2011).

U.S. EPA TSCA Regulatory Status: 1332-07-6 – This chemical is listed on the non-confidential Toxic Substances Control Act (TSCA) Inventory. 138265-88-0 – This chemical is not listed on the non-confidential Toxic Substances Control Act (TSCA) Inventory.

Zinc Borate CASRN 1332-07-6, 138265-88-0									
PROPERTY/ENDPOINT	DATA	REFERENCE	DATA QUALITY						
PHYSICAL/CHEMICAL PROPERTIES									
Melting Point (°C)	980 (for 12513-27-8 and 138265-88-0) (Estimated by analogy)	Lewis, 1993; NAS, 2000; Gowda, 2007; Lide, 2008	borate and its hydrates are consistent with that expected for these inorganic						
	Phase change at 650 (Measured)	Firebrake MSDS, 2002	salts, which are characterized by high melting points. At elevated						
	>550 (for 12447-61-9) (Estimated by analogy)	EPA Factsheet, 1991	temperatures, the hydrated materials may lose their waters of hydration.						
Boiling Point (°C)	>500, Decomposes (Estimated)	Professional judgment	Adequate; decomposition occurs upon melting as described in located sources above. This is anticipated to occur at or above the melting point.						
Vapor Pressure (mm Hg)	<10 ⁻⁸ (Estimated)	Professional judgment; EPA, 2011b	Cutoff value for nonvolatile materials according to SF assessment guidance; expected for an inorganic salt.						
	Negligible (Measured)	HDP, 2004	Qualitative, nonspecific value.						
Water Solubility	<0.28% at 25°C (Measured)	Clayton and Clayton, 1994; HDP, 2004; Firebrake MSDS, 2002	The values reported for the zinc borate hydrates indicate that its						
	0.1% at pH 5 and 7 and 23°C 0.03% at pH 9 and 23°C (for 12447-61-9) (Estimated by analogy)	Lindsay, 1991	dissolution is pH dependent and includes the pH range 5-7 that is typically found in the environment.						
	Zinc borate is slightly soluble in water. At low pH, zinc borate can dissociate to zinc and borate ions (for 12447-61-9) (Estimated by analogy)	Sanders, 2007	Indicates the potential for liberation of zinc ions under acid conditions such as those found in the stomach.						
Log K _{ow}			No data located. Compound is not amenable to available estimation techniques.						
Flammability (Flash Point)	Nonflammable (Measured)	Sax and Lewis, 1987	Adequate.						

	Zinc Borate CASRN 1332-07-6	, 138265-88-0			
PROPERTY/ENDPOINT	DATA	REFERENCE	DATA QUALITY		
Explosivity	Not explosive (Measured)	Firebreak MSDS, 2002	Adequate.		
Pyrolysis	Not applicable (Estimated)	Professional judgment	Inorganic compounds do not undergo pyrolysis.		
рН	7.6 (for 12447-61-9) (Estimated by analogy) In a 1% suspension of product to distilled water by mass concentration (w:w).	Gowda, 2007	Adequate; indicates that this substance is a weak base in solution.		
pK _a			No data located; inorganic compounds are outside the estimation domain of SPARC.		
	HUMAN HEALTH EFF				
Toxicokinetics	Zinc borate is estimated to not be absorbed through skin. Absorption is expected through lungs and gastrointestinal (GI) tract. Limited toxicokinetic data suggest that zinc borate breaks down readily in the stomach to zinc oxide and boric acid.				
Dermal Absorption in vitro			No data located.		
Absorption, Distribution, Metabolism & Excretion	No exposure expected through skin but absorption expected through lungs and GI tract. (Estimated by analogy)	Professional judgment	Based on closely related confidential analogs with similar structures, functional groups, and physical/chemical properties.		
	Zinc borate readily breaks down to zinc oxide and boric acid in the stomach.	NAS, 2000	Limited study details reported in a secondary source.		
Acute Mammalian Toxicity	LOW: Based on acute toxicity values >2		nal routes of exposure. Data are		
	inadequate to assess inhalation exposur		_		
Acute Lethality Oral	Zinc borate: Rat oral LD ₅₀ >10,000 mg/kg Zinc borate: Rat oral LD ₅₀ >5,000 mg/kg		Limited study details reported in a secondary source. Limited study details reported in a		
	Zinc borate: Rat oral LD ₅₀ >10,000 mg/kg	DEP, 2007) Daniels et al., 1969 (as cited in Maine DEP, 2007)	secondary source. Limited study details reported in a secondary source.		
Dermal	Zinc borate: Rabbit dermal LD ₅₀ >10,000 mg/kg	EPA, 1991 (as cited in Maine DEP, 2007)	Limited study details reported in a secondary source.		

Zinc Borate CASRN 1332-07-6, 138265-88-0							
PROPE	RTY/ENDPOINT	DATA	REFERENCE	DATA QUALITY			
	Inhalation	Zinc borate: (species unspecified) inhalation $LC_{50} > 5$ mg/L		Inadequate; no study details reported in a secondary source. Species not identified; not specified if aerosol or dust/fume form.			
Carcinogenicity		LOW: There is no evidence of carcinogo and boric acid. Zinc borate is not listed Proposition 65.					
	OncoLogic Results			No data located.			
	Carcinogenicity (Rat and Mouse)	Zinc borate: Not listed as a known carcinogen by IARC, NTP, U.S. EPA, or California Proposition 65.	Maine DEP, 2007	Limited study details reported in a secondary source.			
		Boric acid: 2-year feeding study in rats and dogs. No carcinogenic effects observed in either rats or dogs at doses as high as 58.5 and 40.8 mg/kg-day, respectively.	,	Limited study details reported in a secondary source.			
		Boric acid: No carcinogenic effects reported in mice exposed to doses as high as 201 mg/kg-day in an NTP bioassay.	NTP, 1987 (as cited in Maine DEP, 2007)	Limited study details reported in a secondary source.			
	Combined Chronic Toxicity/ Carcinogenicity			No data located.			
Genotoxicity		HIGH: Potential for mutagenicity based chromosomal aberrations <i>in vitro</i> . In adnegative for genotoxicity.					
	Gene Mutation in vitro	Zinc: Potential for mutagenicity based on exposure to zinc (Estimated) Zinc borate: Ames assay in Salmonella	EPA, 1991 (as cited in Maine	Estimated based on professional judgment. Limited study details reported in a secondary source.			

	Zinc Borate CASRN 1332-07-6, 138265-88-0							
PROPERTY/ENDPOINT	DATA	REFERENCE	DATA QUALITY					
	Boric acid: Mutation assays in <i>S. typhimurium, Escherichia coli</i> , and mammalian cells (L5178Y mouse lymphoma, V79 Chinese hamster cells, C3H/10T1/2 cells): Negative	Haworth et al., 1983; Landolph, 1985; NTP, 1987; Bakke, 1991; Stewart, 1991 (as cited in Maine DEP, 2007)	Limited study details reported in a secondary source.					
Gene Mutation in vivo	Boric acid: <i>In vivo</i> mouse bone marrow micronucleus assay: Negative	O'Loughlin, 1991 (as cited in Maine DEP, 2007)	Limited study details reported in a secondary source.					
Chromosomal Aberrations in vitro	Zinc borate: Did not induce chromosomal aberrations <i>in vitro</i> : Negative	EPA, 1991 (as cited in Maine DEP, 2007)	Limited study details reported in a secondary source.					
	Boric acid : Chromosomal aberration and sister chromatid exchanges in mammalian cells (CHO): Negative		Limited study details reported in a secondary source.					
Chromosomal Aberrations in vivo			No data located.					
DNA Damage and Repair	damage assay, unscheduled DNA synthesis in hepatocytes	Haworth et al., 1983; Landolph, 1985; NTP, 1987; Bakke, 1991, Stewart, 1991 (as cited in Maine DEP, 2007)	Limited study details reported in a secondary source.					
Other (Mitotic Gene Conversion)			No data located.					

Zinc Borate CASRN 1332-07-6, 138265-88-0						
PROPERTY/ENDPOINT	DATA	REFERENCE	DATA QUALITY			
Reproductive Effects	MODERATE: Estimated based on reproductive system effects following exposure to boric acid. Exposure to boric acid resulted in male reproductive toxicity including increased incidence of testicular atrophy, reduced sperm count, and degeneration of seminiferous tubules.					
Reproduction/ Developmental Toxicity Screen		Maine DEP, 2007)	Study details reported in a secondary source.			
Combined Repeated Dose with Reproduction/ Developmental Toxicity Screen			No data located.			
	Boric acid: Increased incidence of reversible disruption of tubular spermiation in rats administered 175 mg/kg-day LOAEL = 175 mg/kg-day	Linder et al., 1990 (as cited in Maine DEP, 2007)	Limited study details reported in a secondary source.			
		Bouissous and Castagnol, 1965 (as cited in Maine DEP, 2007) Ku et al., 1993 (as cited in Maine	Limited study details reported in a secondary source. Limited study details reported in a			
	reversible inhibition of spermiation in rats administered 217 mg/kg-day for 14 days LOAEL = 217 mg/kg-day	DEF, 2007)	secondary source.			

	Zinc Borate CASRN 1332-07-6	, 138265-88-0			
PROPERTY/ENDPOINT	DATA	REFERENCE	DATA QUALITY		
	MODERATE: Estimated based on developmental effects following exposure to zinc oxide, known to be formed from zinc borate in the stomach. Exposure to zinc oxide resulted in increased incidence of stillborn pups. Developmental toxicity data for boric acid exposure in rabbits, rats and mice are consistent with this hazard designation.				
Reproduction/ Developmental Toxicity Screen			No data located.		
Combined Repeated Dose with Reproduction/ Developmental Toxicity Screen			No data located.		
	Zinc oxide: Rat, oral (diet) exposure from GD 0 to LD 14; no external malformations were observed. There were no effects on maternal weight, daily food intake, duration of gestation and number of viable young/litter decreased pup dry liver weights. There were 4 stillborn pups (not edematous) in dams of rats exposed to 150 mg/kg-day and 2 females had stillborn litters containing edematous pups in rats exposed to 375 mg/kg-day. LOAEL= 150 mg ZnO/kg-day	Maine DEP, 2007)	Limited study details reported in a secondary source.		

	Zinc Borate CASRN 1332-07-6, 138265-88-0				
PROPERTY/ENDPOINT	DATA	REFERENCE	DATA QUALITY		
	Boric acid: Rabbit; GD 6-19, oral (gavage); developmental effects. Rabbit: Maternal and Developmental NOAEL = 125 mg/kg-day Maternal and Developmental LOAEL = 250 mg/kg-day Rat: NOAEL = 78 mg/kg-day Mouse: NOAEL= 248 mg/kg- day	U.S. Borax and Chemical Corp, 1992a.	Limited study details reported; TSCATS submission.		
Postnatal Development			No data located.		
	HIGH: Estimated based on analogy to data for boric acid. Limited data indicate a 4-hour inhalation exposure to boric acid may cause neurotoxic effects in rats at 0.16 mg/L. Limited data were located regarding neurotoxic effects caused by exposure to zinc borate or zinc oxide. There is also potential for developmental neurotoxicity based on boric acid using expert judgment.				
Neurotoxicity	Boric acid: Rat 4-hour dust inhalation; caused reduced righting reflex, hunched posture, lacrimation and rales LOAEL = 0.16 mg/L		Limited study details reported; TSCATS submission.		
	Boric acid: Potential for developmental neurotoxicity (Estimated)	Expert judgment	Estimated based on expert judgment.		
	Zinc borate: Not classified as a developmental neurotoxicant.	(as cited in Maine DEP, 2007)	Limited study details reported in a secondary source.		
	Zinc borate: Not listed as a potential neurotoxicant on the Red List of Chemicals	CPA, 2009 (as cited in Maine DEP, 2007)	Limited study details reported in a secondary source.		

Zinc Borate CASRN 1332-07-6, 138265-88-0					
PROPERTY/ENDPOINT	DATA	REFERENCE	DATA QUALITY		
	Zinc oxide: Rat, 10-day gavage exposure;		Limited study details reported in a		
	degenerative changes and histoenzymatic	Maine DEP, 2007)	secondary source.		
	changes, degenerative changes of				
	neurocytes, accompanied with				
	proliferation of the oligodendroglia, and				
	glial proliferation in the white matter.				
	Histoenzymatic changes including				
	decreased ACP, ATPase, AChE, BChE				
	activity and increased TTPase and NSE				
	activity.				
Repeated Dose Effects	LOW: Estimated based on data for bori		<u> -</u>		
	cause effects including decreased food c				
	changes in hematological parameters, th		of >100 mg/kg-day of boric acid. No		
	repeated dose toxicity data were located				
			Limited study details reported in a		
	exposure; pale livers with fatty infiltration	Maine DEP, 2007)	secondary source.		
	and enlarged kidneys; macrocytic				
	hypochromic anemia, increased				
	reticulocytes and leucocytosis. Increased				
	severity at higher doses.				
	NOAEL = 81.3 mg/kg-day				
	LOAEL = 243.8 mg/kg-day				

Zinc Borate CASRN 1332-07-6, 138265-88-0					
PROPERTY/ENDPOINT	DATA	REFERENCE	DATA QUALITY		
	Boric acid: 2-year feeding study in rats and dogs; effects in rats included decreased food consumption and body weight gain, course hair coats, hunched position, swollen pads, inflamed bleeding eyes and changes in hematological parameters. Diarrhea and soft stool was observed in dogs. Testicular effects were reported for both rats and dogs. NOAEL = 100 mg boric acid/kg-day LOAEL = 334 mg boric acid/kg-day	Maine DEP, 2007)	Limited study details reported in a secondary source. Values from primary source are reported as boron equivalent doses. Doses as boric acid were not reported but are calculated by dividing the boron equivalent doses with the MW of boric acid (0.1750). i.e., NOAEL = 17.5 mg boron/kg-day (corresponding to 100 mg boric acid/kg-day) LOAEL = 58.5 mg boron/kg-day corresponding to 334 mg boric acid/kg-day)		
Skin Sensitization	LOW: Zinc borate is not a skin sensitizer in guinea pigs.				
Skin Sensitization	guinea pigs	U.S. Borax, 1996 (as cited in Maine DEP, 2007)	Limited study details reported in a secondary source.		
	Boric acid: Not a skin sensitizer in humans or animals Wnorowski, 1994a,b,c; Bruze et al., 1995 (as cited in Maine DEP, 2007)		Limited study details reported in a secondary source.		
Respiratory Sensitization	No data located.				
Respiratory Sensitization			No data located.		
Eye Irritation	LOW: Zinc borate causes no irritation t				
Eye Irritation		HSDB, 2011	Limited study details reported in a secondary source.		
	and eye irritant or corrosive, rabbit	U.S. Borax, 1996 (as cited in Maine DEP, 2007)	Limited study details reported in a secondary source.		
	•	EPA, 1991 (as cited in Maine DEP, 2007)	Limited study details reported in a secondary source.		

		Zinc Borate CASRN 1332-07-6	, 138265-88-0	
PROPER	RTY/ENDPOINT	DATA	REFERENCE	DATA QUALITY
Dermal Irritation		LOW: Zinc borate may cause skin irrit	ation, but is not corrosive.	
Dermal Irritation		Contact with skin causes irritation	HSDB, 2011	No study details reported in a secondary source.
		Not irritant or corrosive	EPA, 1991 (as cited in Maine DEP, 2007)	No study details reported in a secondary source.
Endocrine Activity		Does not have potential for endocrine a	ctivity based on expert judgmen	t .
		No potential for endocrine activity (Estimated)	Expert judgment	Estimated based on expert judgment.
Immunotoxicity		There is uncertain potential for immun	otoxicity based on exposure to zi	
Immune System Effects		Uncertain potential for immunotoxic effects (Estimated by analogy)	Professional judgment	Based on confidential data to other Zn ²⁺ compounds.
ECOSAR Class		Not applicable	7	
Acute Toxicity		HIGH: Based on estimated potential for described in the EPA Chemical Categor (Professional judgment)		
Fish LC ₅₀		Potential for adverse effects in aquatic species. (Estimated)	Professional judgment	Estimated based on aquatic toxicity effects from dissolve zinc species as described in the EPA Chemical Categories document.
		Zinc borate: Classified as Dangerous to the Environment, R50/R53, very toxic to aquatic organisms may cause long-term effects in the aquatic environment.	EFRA, 2006 (as cited in Maine DEP, 2007)	Limited study details reported in the database.
		Zinc borate: <i>Lepomis macrochirus</i> (bluegill) 96-hour $LC_{50} = 335 \text{ mg/L}$	ECOTOX, 2011	Limited study details reported in the database.
		Zinc borate: <i>Oncorhynchus mykiss</i> (rainbow trout) 96-hour $LC_{50} = 2.7 \text{ mg/L}$	ECOTOX, 2011	Limited study details reported in the database.
Daphnid LC ₅₀		Zinc borate: <i>Daphnia magna</i> 48-hour EC ₅₀ = 75 mg/L	ECOTOX, 2011	Limited study details reported in the ECOTOX database.
Green Algae EC ₅₀				No data located.

	Zinc Borate CASRN 1332-07-6, 138265-88-0				
PROPERT	Y/ENDPOINT	DATA	REFERENCE	DATA QUALITY	
Chronic Aquatic Toxi	city	HIGH: Based on estimated potential for dissolved zinc species to cause adverse effects in aquatic species, as described in the EPA Chemical Categories document which includes all soluble complexes of zinc. (Professional judgment)			
Fish ChV		Potential for adverse effects in aquatic species. (Estimated)	Professional judgment	Estimated based on aquatic toxicity effects from dissolve zinc species as described in the EPA Chemical Categories document.	
		Zinc borate: Classified as Dangerous to the Environment, R50/R53, very toxic to aquatic organisms may cause long-term effects in the aquatic environment.	EFRA, 2006 (as cited in Maine DEP, 2007)	Limited study details reported in the database.	
Daphnid ChV				No data located.	
Green Algae ChV				No data located.	
		ENVIRONMENTAL F	ATE		
Transport		The transport evaluation for zinc borat properties. The low water solubility, low Law Constant (<10 ⁻⁸) indicate that zinc more likely to occur in water and at low	v vapor pressure (10 ⁻⁸), estimated borate will be relatively immobil	high soil adsorption and Henry's e in the environment. Transport is	
Henry's Law Constant (atm-m³/mole)		<10 ⁻⁸ (Estimated)	Professional judgment	Cutoff value for nonvolatile compounds such as inorganic salts. This inorganic compound is not amenable to available estimation methods.	
		Zinc borate is sparingly soluble in water and is not expected to leach through soil. (Estimated)	Professional judgment	Available methods for estimating $K_{\rm oc}$ values cannot be directly applied to inorganic salts.	
Level III Fugacity Model				Not all input parameters for this model were available to run the estimation software (EPI).	

		Zinc Borate CASRN 1332-07-6	, 138265-88-0		
PROI	PERTY/ENDPOINT	DATA	REFERENCE	DATA QUALITY	
Persistence		HIGH: Zinc borate is expected to have high persistence in the environment because of the persistence of Zn^{2+} ions. The behavior of zinc borate in water is complex. In acidic aqueous conditions zinc borate releases Zn^{2+} and boric acid; the Zn^{2+} will not undergo further degradation (but can undergo precipitation, sorption, or ligand exchange reactions in the environment). In basic aqueous conditions, zinc borate forms boric acid and hydrated zinc oxide. Zinc borate was found to be stable in sunlight, under normal and elevated temperatures, according to an EPA guideline study.			
Water	Aerobic Biodegradation			No data located.	
	Volatilization Half-life for Model River			No data located.	
	Volatilization Half-life for Model Lake			No data located.	
Soil	Aerobic Biodegradation			No data located.	
	Anaerobic Biodegradation			No data located.	
	Soil Biodegradation with Product Identification			No data located.	
	Sediment/Water Biodegradation			No data located.	
Air	Atmospheric Half-life	>1 year (Estimated)	Professional judgment	Substance is or contains inorganic elements such as metal ions or oxides that are not amenable to atmospheric degradation processes.	
Reactivity	Photolysis	Stability to sunlight, normal and elevated temperature, according to EPA Method 830.6313 for metals/metal ions (for 12447-61-9) (Estimated by analogy)	Gowda, 2007	Adequate; guideline study.	
	Hydrolysis	<10 minutes at pH 6 48 hours at pH 9 (for 12447-61-9) (Estimated by analogy)	Lords, 2007	Adequate; formation of insoluble hydrated zinc oxide precipitate occurs at a pH of 9.	

Zinc Borate CASRN 1332-07-6, 138265-88-0					
PROPERTY/ENDPOINT	DATA	REFERENCE	DATA QUALITY		
Environmental Half-life			Not all input parameters for this model were available to run the estimation software (EPI).		
Bioaccumulation	LOW: Zinc borate is not expected to be bioaccumulation.	OW: Zinc borate is not expected to be very soluble in water and therefore does not have potential for bioaccumulation.			
Fish BCF	<100 (Estimated)	Professional judgment	This inorganic compound is not amenable to available estimation methods.		
BAF	<100 (Estimated) Professional judgment		This inorganic compound is not amenable to available estimation methods.		
Metabolism in Fish			No data located.		
E	NVIRONMENTAL MONITORING AN	ND BIOMONITORING			
Environmental Monitoring	No data located.				
Ecological Biomonitoring	No data located.				
Human Biomonitoring	This chemical was not included in the NH	ANES biomonitoring report (CDC	2011).		

Bakke, J.P. Evaluation of the potential of boric acid to induce unscheduled DNA synthesis in the *in vitro* hepatocye DNA repair assay using the male F-344 Rat. Study No. 2389-V500-91; and Amendment 1 to the Original Report, Unpublished Report to US Disodium tetraborate decahydrate. SRI International: Menlo Park, CA. **1991**.

Briggs, M. Kirk-Othmer Encyclopedia of Chemical Technology. New York, NY: John Wiley & Sons; Boron Oxides, Boric Acid, and Borates. Online Posting Date: July 13, 2001. **2004**.

Bruze, M., E. Hradil, I-L. Eriksohn, B. Gruvberger, and L.Widstrom. Occupational allergic contact dermatitis from alkanolamine borates in metalworking fluids. *Contact Dermatitis*. **1995**, 32:24-27.

CDC (Centers for Disease Control and Prevention). Fourth national report on human exposure to environmental chemicals, updated tables. Department of Health and Human Services. **2011.** http://www.cdc.gov/exposurereport/pdf/Updated_Tables.pdf (accessed on May 10, 2011).

Clayton, G.D. Clayton, F.E. (eds.) *Patty's industrial hygiene and toxicology*. Volumes 2A, 2B, 2C, 2D, 2E, 2F: Toxicology. 4th ed. New York, NY: John Wiley & Sons Inc., **1993-1994**., p. 4416

Clean Production Action. Red List of Chemicals. 2009.

ECOTOX. U.S. Environmental Protection Agency. ECOTOX database. Accessed July 2011. http://cfpub.epa.gov/ecotox/quick_query.htm.

EFRA (European Flame Retardants Association) Flame Retardant Fact Sheet. European Chemical Industry Council, 2006.

EPA (Environmental Protection Agency). Pesticide Registration review. **2011**. http://www.epa.gov/oppsrrd1/registration_review/zinc_borate/

EPA (Environmental Protection Agency). Sustainable Futures. *Using NonCancer Screening within the SF Initiative*. Environmental Protection Agency: Washington D.C. **2011a**. http://www.epa.gov/opptintr/sf/pubs/noncan-screen.htm#systemic (accessed on February 9, 2011).

[SF Assessment Guidance] EPA (Environmental Protection Agency). Sustainable Futures Summary Assessment. *Assessment of Discrete Organic Chemicals*. U.S. Environmental Protection Agency: Washington D.C. **2011b**. http://www.epa.gov/oppt/sf/pubs/iad_discretes_092011.pdf

European chemical Substances Information System. (ESIS) Classification, Labeling and Packaging of Dangerous Substances Annex VI to Regulation (EC) No 1272/2008 [Online] **2011**. http://esis.jrc.ec.europa.eu/clp-ghs/ (accessed on March 19, 2012).

Firebrake, MSDS. Material Safety Data Sheet for Firebrake ZB. **2002**. http://www.sfm.state.or.us/CR2K_SubDB/MSDS/ZINC_BORATE.PDF.

Goodwin, F. Kirk-Othmer Encyclopedia of Chemical Technology. NY, NY: John Wiley & Sons; Zinc Compounds. Online Posting Date: February 17, 2006. **2006**.

Gowda, S. Summary of Product Chemistry, Environmental Fate and Ecotoxicity Data for the Zinc Borate Registration Review Decision Document. U.S. EPA, EPA-HQ-OPP-2007-0675-004. **2007**.

Grandjean, P. and P.J. Landrigan. Developmental neurotoxicity of industrial chemicals. *Lancet.* **2006**, 368: 2167-2178.

Haworth, S; Lawlor, T; Mortelmans, K. Salmonella mutagenicity test results for 250 chemicals. Environ. Mutat. 1983, Suppl 1:3-142.

Hazardous Substances Data Bank (HSDB). Entry for zinc borate. United States National Library of Medicine. 2011.

HDP (High Density Packaging). User Group International, Inc. The High Density Packaging User Group Design for Environment Phase II project report. January 15, **2004.** www.dell.com/downloads/global/corporate/environ/HDPUG_DfE_2.pdf (accessed on February 15, 2011).

Kozik, M.B., L. Maziarz, and A. Godlewski. Morphological and histochemical changes occurring in the brain of rats fed large doses of zinc oxide. *Folia. Histochem. Cytochem.* **1980**, 18:201-206.

Ku, W.W., R.E. Chapin, R.N. Wine, and B.C. Gladen. Testicular toxicity of boric acid (BA): Relationship of dose to lesion development and recovery in the F344 rat. *Reprod. Toxicol.* **1993**, 7:305-319.

Landolph, L.R. Cytotoxicity and negligible genotoxicity of disodium tetraborate decahydrate ores to cultured mammalian cells. *Am. J. Ind. Med.* **1985**, 7:31-43.

Lewis, R.J., Sr (Ed.). Hawley's Condensed Chemical Dictionary. 12th ed. New York, NY: Van Nostrand Rheinhold Co., p. 1243. 1993.

Lide, D. R, ed. CRC Handbook of Chemistry and Physics, 88th edition; CRC Press Taylor & Francis: Boca Raton, FL. 2008.

Linder, R.E., L.F. Strader, and G.L. Rehnberg. Effect of acute exposure to boric acid on the male reproductive system of the rat. *J. Toxicol. Environ. Health.* **1990**, 31:133-146. As cited in HERA 2005.

Lindsay, A. Registration of Zinc Borate (New Chemical), Briefing Memorandum U.S. EPA, EPA-HQ-OPP-2007-0675-005. 1991.

Lords, F. Zinc Borate Response Document October 2007. U.S. EPA, Docket Number: EPA-HQ-OPP-2007-0675-011. 2007.

Maine DEP. Maine Department of Environmental Protections. Decabromodiphenyl ether flame retardant in plastic pallets. Prepared by Pure Strategies, Inc. Gloucester, MA. 2007.

NAS. Subcommittee on Flame-Retardant Chemicals; *Toxicological Risks of Selected Flame Retardant Chemicals*. National Academy Press: Washington D.C. **2000**.

National Toxicology Program (NTP). Toxicology and carcinogenesis studies of boric acid (CAS #10043-35-3) in B6C3F1 mice. Technical Report Series No. 324. United States National Library of Medicine. **1987**.

O'Loughlin, K.G. Bone marrow erythrocyte micronucleus assay of boric acid in Swiss-Webster mice. Study No. 2389-C400-91, Unpublished report to US Disodium tetraborate decahydrate. SRI International: Menlo Park, CA. **1991**.

Sanders, F. Zinc Borate Summary Document Registration Review: Initial Docket September 2007. U.S. EPA, Docket Number: EPA-HQ-OPP-2007-0675-002. **2007**.

Sax, N.I. and R.J. Lewis, Sr. (eds.). Hawley's Condensed Chemical Dictionary. 11th ed. New York: Van Nostrand Reinhold Co., p. 1251. **1987**.

Smith, R. Ullmann's Encyclopedia of Industrial Chemistry. New York, NY: John Wiley & Sons; Boric Oxide, Boric Acid, and Borates. Online Posting Date: June 15, 2000. **2002**.

SPARC. SPARC On Line Calculator pKa/property server. Ver 4.5 September, 2009. Available from, http://ibmlc2.chem.uga.edu/sparc/ (accessed on March 14, 2012).

Stewart, KR. Salmonella/microsome plate incorporation assay of boric acid. Study No. 2389-A200-91, Unpublished report to U.S. Disodium tetraborate. SRI International: Menlo Park CA. **1991**.

Straube, E.F., Schuster, N.H.; Sinclair, A.J. Zinc toxicity in the ferret. J. Comp. Pathol. 1980, 90:355-361.

Touval, I. Kirk-Othmer Encyclopedia of Chemical Technology. New York, NY: John Wiley & Sons; *Flame Retardants, Antimony and Other Inorganic Agents*. Online Posting Date: December 4, 2000. **2000**.

U.S. Borax. Material Safety Data Sheet: Firebrake ZB. Valencia, CA: U.S.Borax. As cited in NAS 2000. 1996.

U.S. Borax and Chemical Corporation. Initial submission: Developmental toxicity of boric acid in New Zealand white rabbits (final report) with attachments and cover letter dated 010692. U.S. EPA TSCATS submission OTS 0535248. **1992a.**

U.S. Borax and Chemical Corporation. Acute/subacute toxicity of boric acid. U.S. EPA TSCATS submission 8EHQ-0592-04638A. **1992b.**

Weir, R.J. and R.S. Fisher. Toxicologic studies on borax and boric acid. *Toxicol. Appl. Pharmacol.* **1972**, 23: 351-364. As cited in HERA 2005.

Wnorowski, G. Dermal sensitization test - Buehler method on boric acid, Study - 3310. Product Safety Labs, East Brunswick, NJ 08816. Unpublished report to US Borax. **1994a**.

Wnorowski, G. Dermal sensitization test -Buehler method on sodium tetraborate decahydrate, Study - 3308. Product Safety Labs, East Brunswick, NJ 08816. Unpublished report to US Borax. **1994b**.

Wnorowski, G. Dermal sensitization test - Buehler method on sodium tetraborate pentahydrate, Study - 3306. Product Safety Labs, East Brunswick, NJ 08816. Unpublished report to US Borax. **1994c**.

THIS PAGE INTENTIONALLY LEFT BLANK

5 General Exposure Information and Other Life-Cycle Considerations

The purpose of this chapter is to provide general information on exposure and life-cycle considerations for flame retardant chemicals. Section 5.1 includes an overview of exposure considerations and also includes data on some of the physical-chemical properties which impact the probability of exposure to decaBDE and the alternatives included in the assessment. A quantitative exposure assessment is outside the scope of this project and is not necessary for a comparative hazard assessment. This discussion is framed in the context of five life-cycle stages: extraction (Section 5.2), chemical manufacture (Section 5.3), product manufacture (Section 5.4), product use (Section 5.5) and end-of-life (Section 5.6), as shown in Figure 5-1. Depending on the product type, intermediate steps between chemical and product manufacturing may be relevant; these are briefly discussed in Section 5.4. The chapter is intended to help the reader understand the factors that affect exposure to decaBDE and alternative flame retardants across the life-cycle.

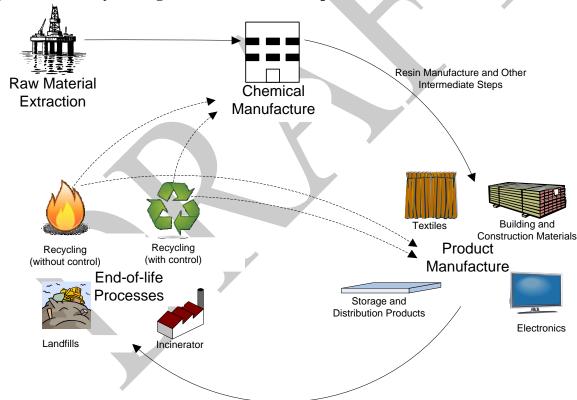


Figure 5-1: Life Cycle Stages Included in this Chapter

5.1 Potential Exposure Pathways and Routes (General)

Exposure can occur at many points in the life cycle of a flame retardant chemical. Occupational exposures may occur during raw material extraction, chemical and product manufacturing and at product end-of-life (i.e., reuse, refurbishing, recycling, incinerating or landfilling). Consumers may be exposed while the flame retarded product is being used. Exposures to the general

population and environment may result from product manufacturing, use, storage, and end-of-life processes.

The risk associated with a given chemical or substance is influenced by how the exposure occurs. For example, the risk associated with inhaling a chemical can be different from the risk due to ingestion of the same chemical. As a result, exposure is typically characterized by pathway and route. An exposure pathway is the physical course a chemical takes from the source of release to the organism that is exposed. The exposure route is how a chemical gets inside the organism. The three primary routes of exposure are inhalation, dermal absorption, and ingestion. Each chemical's specific physical-chemical properties influence pathways and routes of exposure.

5.1.1 Occupational versus General Population Exposures

Exposures to the general population are different from exposures to workers and should be evaluated separately. Occupational exposures may be both acute and chronic because of direct contact with chemicals at relatively high concentrations while workers are conducting specific tasks such as manufacturing and processing of chemicals. However, certain occupations such as firefighting may result in unique occupational exposure scenarios. It may be more likely for consumers to be exposed chronically, over a long period, but to chemicals incorporated into products or released to the environment from a manufacturing facility. Information on sources of human exposure to decaBDE can be found in Section 5.1.5.

5.1.2 Inhalation Exposures

The physical state of the chemical during chemical manufacturing, downstream processing, incorporation into consumer products, and after release to the environment significantly influences the potential for inhalation exposure. In particular, there are three types of inhalation exposures that may be relevant for evaluation: dust, vapor, and/or mist.

Dust: "Dust is defined as solid particles of a substance or mixture suspended in a gas (usually air)" (United Nations 2011). Chemicals that are manufactured, processed, stored, or used as solids, have the potential to result in fugitive dust which may result in occupational exposures. The potential for fugitive dust formation depends on whether the solid chemical is handled in the crystalline form, as an amorphous solid, or as a fine powder. The particle size distribution and handling techniques can also impact the potential for fugitive dust. It is important to note the physical state of the chemical at the potential point of release and contact. For example, the pure chemical may be manufactured as a solid powder, indicating a potential occupational exposure to dust, but it may be formulated into solution before the majority of people come in contact with it, thereby eliminating inhalation exposure to dust as a possible exposure route. The material safety data sheet (MSDS) and best practice should inform the occupational worker when inhalation exposure to the chemical is likely to occur and what respiratory safety measures should be used. Furthermore, there is potential for a chemical to be released from a manufacturing facility and enter a home either through air, dirt or dust. For example, dirt or dust from a workplace may enter a home on a worker's clothing and be subsequently inhaled by other members of the household. Additionally, certain chemicals may be released from a product during consumer use and become incorporated into indoor dust. Consumer exposures are dependent on how a chemical is incorporated into a product and on the chemical's physical-chemical properties.

If there is exposure to dust, particle size influences the degree to which the chemical enters the lungs. Particles less than 10 microns in diameter are "respirable" with potential to reach and attach to tissues in the respiratory tract and deep lung where they may be absorbed into the body. Once released into air or other media, the chemical can associate with particulate material through sorption onto particles or as particulates. For example, vapor phase chemicals can partition onto house dust and contribute to ingestion and dermal exposure pathways as well as inhalation.

Design of transfer facilities, engineering controls, and the use of personal protective equipment will have a greater impact on exposure potential in industrial settings than the size of the dust particles. However, the size of the particles in a manufacturing setting can be considered by individual decision-makers. Compounders may specify that the neat flame retardant be produced in a way that minimizes the low particle size fraction. Although manufacturer-specific, the particle size of the flame retardant chemical can be screened to remove the fine material that can then be returned to the manufacturing process. In residential settings, the flame retardants in electrical equipment and furniture, for example, may migrate to the surface of a material and escape from the polymer matrix, then likely becoming part of house dust. Exposure to flame retardants in house dust can be reduced by dusting frequently and using a vacuum cleaner with a HEPA filter.

Vapor: Vapor is defined as "the gaseous form of a substance or mixture released from its liquid or solid state" (United Nations 2011). Exposure to vapors can occur when chemicals volatilize during manufacturing, processing, storage, and use or are associated with particulates in air. Most chemical manufacturing operations occur in closed systems. However, fugitive emissions are expected during open mixing operations, transfer operations, and loading/unloading of raw materials. The more volatile the chemical the greater the fugitive releases and the higher occupational exposures are likely to be. Therefore, vapor pressure (a measure of volatility) is a key indicator of potential occupational exposures to vapors. Particulate exposures can result from the physical breakdown of products, erosion of materials from surfaces or other similar processes..

Mist: Mist is defined as "liquid droplets of a substance or mixture suspended in a gas (usually air)" (United Nations 2011). Both volatile and non-volatile liquids can result in inhalation exposure if manufacturing or use result in the formation of mist. Particle size is an important consideration in determining exposure to chemicals released as a mist. However, it is unlikely that flame retardant chemicals will be dispersed as a mist.

5.1.3 Dermal Exposures

Dermal exposure is also affected by the physical state of the chemical at the point of release and contact. Additionally, studies have shown that the amount of a chemical that is absorbed through the skin is dependent on where on the body the exposure occurs (U.S. EPA 1992). Dermal exposure is generally assumed to be proportional to the concentration of chemical in the formulation (an exception would be if the solution contains ingredients that enhance dermal transfer). For example, the dermal exposure from contacting a pure chemical is greater than the exposure from contacting a solution that contains only 10 percent of the chemical In addition to

chemical concentration, the extent to which skin will absorb a chemical that it has to come in contact with depends on the chemical's lipophilicity, solubility, polarity volatility, structure and state (e.g., liquid, solid) (U.S. EPA 1992). To be successfully absorbed, compounds must be able to diffuse across both the aqueous pathways and lipid pathways in the skin. To do this, a chemical must first dissolve into the stratum corneum, a stable lipid barrier that is the outermost layer of the skin and the water-based portions of the skin and into the body, which is also water-based (U.S. EPA 2007a). Therefore, the best skin penetrants are "those that exhibit fat- and water-solubility and low levels of crystallinity" (p. 35 U.S. EPA 1992). Dermal exposure to volatile substances is unlikely to occur.

For occupational exposures, screening-level evaluations of dermal exposure can be based on the worker activities involving the chemical. For example, there may be exposure when workers handle bags of solid materials during loading and transfer operations. Maintenance and cleanup activities during shutdown procedures, connecting transfer lines, and sampling activities also result in potential for dermal exposures. For consumers, dermal exposure can occur if a chemical is released from a product that a consumer is handling or is in dust to which an individual comes into contact. Children may have higher dermal exposure because they crawl, roll, or sit on surfaces treated with chemicals and play with objects where residues may settle (U.S. EPA 2008a). However, as stated above, absorption of a chemical through the skin is dependent on the properties of the chemical (U.S. EPA 1992).

5.1.4 Ingestion Exposures

Exposures via ingestion typically occur unintentionally when individuals eat food or drink water that has become contaminated with chemicals or ingest dust on hands. Several pathways should be considered. In regards to occupational exposures, often the primary pathway is poor worker hygiene (eating, drinking, or smoking with unwashed hands.) Additionally, dust particles may spread throughout the facility and settle (or deposit) on tables, lunchroom surfaces, or even on food itself. Vapors may similarly spread throughout the facility and may deposit near food or drinks. Another potential pathway for ingestion occurs from dust particles that are too large to be absorbed through the lungs. These "non-respirable particles" can be swallowed, resulting in exposures from this route. Consumers in the general population may also be exposed through ingestion if a chemical is released from a product and incorporated into dust, which can get on hands or deposit on food and thus be consumed inadvertently. This is an important route of exposure for children, particularly infants and toddlers, who may ingest dust and soil through repeated hand-to-mouth behavior (U.S. EPA 2008a). Compared to inhalation and dermal exposures, ingestion is typically considered a less significant exposure pathway from an occupational health standpoint. However, ingestion can be an equally or more significant exposure pathway for the general population, especially children's ingestion of house dust, than inhalation and dermal exposures.

5.1.5 Human and Environmental Exposure to DecaBDE

This section summarizes the literature on occupational, consumer and environmental exposures to decaBDE. This information on decaBDE exposure can be instructive. Similar patterns of exposure may occur for alternative chemicals. However, exposure information and data are limited and only available for some of the alternatives (Stapleton, Allen et al. 2008; Betts 2009;

Dodge, Pollock et al. 2009; Petito Boyce, Sax et al. 2009; Luo, Chen et al. 2010). Information on products and materials in which decaBDE has been used can be found in Chapter 2.

Human Exposures

According to EPA's 2010 exposure assessment of polybrominated diphenylethers (PBDEs), individuals in occupations that would lead to higher exposures to specific congeners have higher concentrations of PBDE congeners in their blood than the general public (U.S. EPA 2010c). Workers involved in the manufacturing or recycling and disposal of products containing PBDE flame retardants have greater exposure to the chemical compared to the general population (Sjodin, Hagmar et al. 1999; Thomsen, Lundanes et al. 2001; Thuresson, Hoglund et al. 2006).

Consumer exposure to decaBDE is possible given that it can be released from common home products and become a component in house dust (Stapleton, Alaee et al. 2004; Takigamie, Suzuki et al. 2008) (for a list of products where decaBDE may be used, refer to Section 2.2). It is also possible that workers exposed to decaBDE may inadvertently carry particles containing the chemical home with them. This may lead to exposure to family members through household dust or direct contact, as has been proven with other hazardous chemicals such as pesticides and lead (Thompson, Coronado et al. 2003; Minnesota Department of Health 2010). DecaBDE has been found in dust within automobiles (Lagalante, Oswald et al. 2009) and automobile air (Mandalakis, Stephanou et al. 2008). The primary route of consumer exposure to decaBDE is through the ingestion of dust or, for infants, ingestion of breast milk, followed by food and water ingestion and dermal absorption (Lorber 2008; Petito Boyce, Sax et al. 2009; U.S. EPA 2010c). Inhalation may also be a relevant route of exposure (U.S. EPA 2010c). Children have higher levels of exposure to decaBDE than do adults (Petito Boyce, Sax et al. 2009) likely due to higher hand to mouth behavior.

Environmental Exposures

Environmental releases of decaBDE can occur during each stage of a product's life cycle, including chemical manufacturing, product manufacturing, product storage and use, and end-of-life handling (European Communities 2002; U.S. EPA 2009a). In general, levels of PBDEs in humans and the environment are higher in North America than in other regions of the world, likely due to their greater use in North America (Trudel, Scheringer et al. 2011).

Empirical and predicted data indicate that all PBDEs (including decaBDE) are highly persistent in the environment (Environment Canada 2006) and decaBDE has been found in high and increasing concentrations in the sediment of lakes, rivers, streams and estuaries (Song, Li et al. 2005; Environment Canada 2006; Illinois Environmental Protection Agency 2006). Additionally, decaBDE has also been measured in ambient atmospheric particulates (Illinois Environmental Protection Agency 2006) and in the Arctic environment, providing evidence that it is subject to long-range transport (Environment Canada 2006).

Laboratory studies demonstrate decaBDE's bioavailability and metabolism in fish (Illinois Environmental Protection Agency 2006). DecaBDE has been detected in some but not all species

of fish studied (Dodder, Strandberg et al. 2002; European Chemicals Bureau 2002; Johnson-Restrepo, Kannan et al. 2005; Environment Canada 2009; Roberts, Noyest et al. 2011). Also, decaBDE has been measured in birds and their eggs (Lindberg, Sellström et al. 2004; Vorkamp, Thomsen et al. 2005) and in mammals including polar bears, seals, marmots and foxes (Christensen, MacDuffee et al. 2005; Illinois Environmental Protection Agency 2006; Voorspoels, Covaci et al. 2006; Environment Canada 2009). Further, terrestrial species tend to have higher levels of decaBDE than aquatic species for both birds (Jaspers, Covaci et al. 2006) and mammals (Christensen, MacDuffee et al. 2005). These observations indicate bioavailability of decaBDE to wildlife and human food sources with potential for bioaccumulation and biomagnification of decaBDE and/or its degradation products.

5.1.6 Physical-Chemical Properties for the Alternatives to DecaBDE included in this Assessment that May Impact Exposure

Table 5-1 highlights key physical-chemical properties that affect the likelihood of exposure along with the physical-chemical property's relevance to exposure. The properties included in the table are: the physical state of the chemical, vapor pressure, water solubility, dispersibility, log K_{ow} , bioaccumulation potential, and persistence. Descriptions of these properties and how they can be used to predict environmental behavior and hazard potential can be found in Section 4.3. More detailed information on the physical, chemical, and fate properties of each flame retardant chemical can be found in the full chemical summary assessments in Section 4.8.

Table 5-1: Key Physical/Chemical and Fate Properties of Flame Retardant Chemicals

Phosphate

Solid

Physical State of Chemical (ambient conditions)

Solid

Solid

Relevance to exposure: Indicates if a chemical substance is a solid, liquid, or gas under ambient conditions. This is determined from the melting and boiling points. Chemicals with a melting point more than 25°C are considered solid. Those with a melting point less than 25°C and a boiling point more than 25°C are considered liquid and those with a boiling point less than 25°C are considered a gas. Physical state influences potential for dermal and inhalation exposure. For chemicals that exist as a gas, there is generally a potential for direct inhalation but not dermal exposure. For solids, there is potential for the inhalation and ingestion of dust particles and dermal contact. For liquids, there is potential for direct dermal contact but not for direct inhalation of the liquid (except in operations that produce aerosols).

the fiquid (except in operat	tions that produce acrosors)	•				
Decabromodiphenyl Ether	Aluminum Diethyl- phosphinate	Aluminum Hydroxide	Ammonium Polyphosphate	Antimony Trioxide	Bis (hexachlorocyclopenta dieno) Cyclooctane	Bisphenol A bis- (diphenylphosphate)
Solid	Solid	Solid	Solid	Solid	Solid	Solid
Brominated Epoxy Resin End-Capped with Tribromophenol	Brominated Polyacrylate	Brominated Polystyrene	Confidential Brominated Epoxy Polymer #1	Confidential Brominated Epoxy Polymer #2	Confidential Brominated Epoxy Polymer Mixture #1	Confidential Brominated Epoxy Polymer Mixture #2
Solid	Solid	Solid	Solid	Solid	Solid	Solid
Confidential Brominated Polymer	Decabromodiphenyl Ethane	Ethylene bis- tetrabromophthalimide	Magnesium Hydroxide	Melamine Cyanurate	Melamine Polyphosphate	N-alkoxy Hindered Amine Reaction Products
Solid	Solid	Solid	Solid	Solid	Solid	Solid
Phosphonate Oligomer	Polyphosphonate	Poly[phosphonate-co- carbonate]	Red Phosphorous	Resorcinol bis- diphenylphosphate	Substituted Amine Phosphate Mixture	TBBPA glycidyl ether, TBBPA polymer
Solid	Solid	Solid	Solid	Solid	Solid	Solid
TBBPA bis (2,3-dibromopropyl ether)	Triphenyl Phosphate	Tris (tribromoneopentyl) Phosphate	Tris (tribromo- phenoxy) Triazine	Zinc Borate		

Triazine

Solid

Solid

Vapor Pressure (mm Hg) at 25°C (unless otherwise noted)

6.28x10^{-6a}

<10^{-8d}

Relevance to exposure: Indicates the potential for a chemical to volatilize into the atmosphere. If a chemical has a vapor pressure leading to volatilization at room temperature or typical environmental conditions, then the chemical may evaporate and present the potential for inhalation of the gas or vapor. For a DfE chemical alternatives assessment, inhalation exposure is assumed to occur if the vapor pressure is greater than 1×10^{-8} mm Hg. A default value of $<10^{-8}$ was assigned for chemicals without data that are anticipated to be non-volatile (this is based on EPA Sustainable Futures assessment guidance (U.S. EPA 2011e).

Decabromodiphenyl Ether	Aluminum Diethyl phosphinate	Aluminum Hydroxide	Ammonium Polyphosphate	Antimony Trioxide	Bis (hexachlorocyclopenta dieno) Cyclooctane	Bisphenol A bis- (diphenylphosphate)
3.5×10 ⁻⁸ at 21°C	<10 ^{-8d}	<10 ^{-8c}	<10 ^{-8b}	<10 ⁻⁸	<10 ^{-8c}	<9×10 ^{-6a}
Brominated Epoxy Resin End-Capped with Tribromophenol	Brominated Polyacrylate	Brominated Polystyrene	Confidential Brominated Epoxy Polymer #1	Confidential Brominated Epoxy Polymer #2	Confidential Brominated Epoxy Polymer Mixture #1	Confidential Brominated Epoxy Polymer Mixture #2
<10 ^{-8b}	<10 ^{-8b}	<10 ^{-8b}	<10 ^{-8b}	<10 ^{-8b}	<10 ^{-8b}	<10 ^{-8b}
Confidential Brominated Polymer	Decabromodiphenyl Ethane	Ethylene bis- tetrabromophthalimide	Magnesium Hydroxide	Melamine Cyanurate	Melamine Polyphosphate	N-alkoxy Hindered Amine Reaction Products
<10 ⁻⁶	<7.5×10 ⁻⁷	<10 ^{-8d}	<10 ^{-8b}	<10 ^{-8d}	<10 ^{-8d}	<10 ^{-8d}
Phosphonate Oligomer	Polyphosphonate	Poly[phosphonate-co- carbonate]	Red Phosphorous	Resorcinol bis- diphenylphosphate	Substituted Amine Phosphate Mixture	TBBPA glycidyl ether, TBBPA polymer
<10 ^{-8b}	<10 ^{-8b}	<10 ^{-8b}	0.03 at 21°C	1.9×10 ⁻⁵ at 20°C	<10 ^{-8c}	<10 ^{-8d}
TBBPA bis (2,3-dibromo-propyl ether)	Triphenyl Phosphate	Tris (tribromoneo- pentyl) Phosphate	Tris (tribromo- phenoxy)Triazine	Zinc Borate		

<10^{-8d} <10^{-8d} ^a Extrapolated. ^b Estimated based on EPA Sustainable Futures polymer assessment guidance. ^c Estimated based on EPA Sustainable Futures guidance for nonvolatile compounds. ^d Estimated.

 $<10^{-8b}$

Water Solubility (mg/L)

dibromo-propyl ether)

<10^{-3b}

1.9

Relevance to exposure: Indicates the potential of a chemical to dissolve in water and form an aqueous solution. Water soluble chemicals present a higher potential for human exposure through the ingestion of contaminated drinking water (including well water). In general, oral ingestion of a chemical with a water solubility less than 10⁻³ mg/L is not expected. Water soluble chemicals are more likely to be transported into groundwater, absorbed through the gastrointestinal tract or lungs, partition to aquatic compartments, and undergo atmospheric removal by rain washout. A water solubility of 10⁻³ mg/L is used for large, high molecular weight non-ionic polymers according to Sustainable Futures Polymer Assessment guidance (U.S. EPA 1999b). A substance with water solubility at or below 10⁻³ mg/L is considered insoluble.

Decabromodiphenyl Ether	Aluminum Diethyl phosphinate	Aluminum Hydroxide	Ammonium Polyphosphate	Antimony Trioxide	Bis (hexachlorocyclopenta dieno) Cyclooctane	Bisphenol A bis- (diphenylphosphate)
<1.00×10 ⁻⁴	2.5×10 ³	1.5 at 20 °C	<10 ^{-3c}	14 at 30 °C	4.4 x 10 ⁻⁵	0.389 - 0.462
Brominated Epoxy Resin End-Capped with Tribromophenol	Brominated Polyacrylate	Brominated Polystyrene	Confidential Brominated Epoxy Polymer #1	Confidential Brominated Epoxy Polymer #2	Confidential Brominated Epoxy Polymer Mixture #1	Confidential Brominated Epoxy Polymer Mixture #2
<10 ^{-3c}	<10 ^{-3c}	<10 ^{-3c}	<10 ^{-3c}	<10 ^{-3c}	<10 ^{-3c}	<10 ^{-3c}
Confidential Brominated Polymer	Decabromodiphenyl Ethane	Ethylene bis- tetrabromophthalimide	Magnesium Hydroxide	Melamine Cyanurate	Melamine Polyphosphate	N-alkoxy Hindered Amine Reaction Products
<10 ⁻¹	7.2 x 10 ⁻⁴	<10 ^{-3b}	1.78 at 20°C, pH 8.3	2.7 at 20 °C	20,000	<10 ^{-3a}
Phosphonate Oligomer	Polyphosphonate	Poly[phosphonate-co- carbonate]	Red Phosphorous	Resorcinol bis- diphenylphosphate	Substituted Amine Phosphate Mixture	TBBPA glycidyl ether, TBBPA polymer
<0.0015 ^b	<0.0015 ^b	<10 ^{-3c}	<10 ^{-3a}	1.05 at 20°C	>1×10 ^{6b}	<10 ^{-3b}
TBBPA bis (2,3-dibromo-propyl ether)	Triphenyl Phosphate	Tris (tribromoneo-	Tris (tribromo-	Zinc Borate		

phenoxy)Triazine

<10⁻³

0.28%*

pentyl) Phosphate

0.9

^{*}The water solubility of zinc borate is expressed as a percentage and is < 0.28% at neutral pH. Its dissolution is pH dependent and will vary within the range 5-7 that is typically found in the environment. Good water solubility data for zinc borate are not available.

^a Estimated based on EPA HPV assessment guidance. ^b Estimated. ^c Estimated based on EPA Sustainable Futures polymer assessment guidance.

Log Kow

Relevance to exposure: Indicates a chemical's tendency to partition between water and lipids in biological organisms. A high log K_{ow} value indicates that the chemical is more soluble in octanol (lipophilic) than in water, while a low log K_{ow} value means that the chemical is more soluble in water than in octanol. Log K_{ow} can be used to evaluate absorption and distribution in biological organisms, potential aquatic exposure, and potential general population exposure via ingestion. Generally, chemicals with a log $K_{ow} < 4$ are water soluble and bioavailable, chemicals with a log $K_{ow} \ge 4$ tend to bioaccumulate. Chemicals with a high log K_{ow} also tend to bind strongly to soil and sediment. Log K_{ow} cannot be measured for inorganic substances, polymers, and other materials that are not soluble in either water or octanol. This is indicated in the table with "No data".

Decabromodiphenyl Ether	Aluminum Diethyl phosphinate	Aluminum Hydroxide	Ammonium Polyphosphate	Antimony Trioxide	Bis (hexachlorocyclopenta dieno) Cyclooctane	Bisphenol A bis- (diphenylphosphate)
6.27	-0.44 ^a	No data	No data	No data	>10 ^a	>10 ^a
Brominated Epoxy Resin End-Capped with Tribromophenol	Brominated Polyacrylate	Brominated Polystyrene	Confidential Brominated Epoxy Polymer #1	Confidential Brominated Epoxy Polymer #2	Confidential Brominated Epoxy Polymer Mixture #1	Confidential Brominated Epoxy Polymer Mixture #2
No data	No data	No data	No data	No data	No data	No data
Confidential Brominated Polymer	Decabromodiphenyl Ethane	Ethylene bis- tetrabromophthalimide	Magnesium Hydroxide	Melamine Cyanurate	Melamine Polyphosphate	N-alkoxy Hindered Amine Reaction Products
>9	>10 ^a	9.8 ^a	No data	<0°	<-2 ^a	>10
Phosphonate Oligomer	Polyphosphonate	Poly[phosphonate-co- carbonate]	Red Phosphorous	Resorcinol bis- diphenylphosphate	Substituted Amine Phosphate Mixture	TBBPA glycidyl ether, TBBPA polymer
>7.2 ^a	>7.2 ^a	No data	No data	4.93	<-2 ^a	No data
TBBPA bis (2,3-	Trinhanyl Phaenhata	Tris (tribromoneo-	Tris (tribromo-	Zinc Rorata		

phenoxy)Triazine

No data

Zinc Borate

No data

dibromo-propyl ether)

>10^a

Triphenyl Phosphate

4.59

pentyl) Phosphate

No data

^a Estimated data.

Bioaccumulation Potential

dibromo-propyl ether)

High

 $(1.000-5.000)^{b}$

Relevance to exposure: Indicates the degree to which a chemical substance may increase in concentration within a trophic level. Bioconcentration describes the increase in concentration relative to the organism's surroundings (environmental sources); bioaccumulation generally includes dietary and environmental sources. As chemicals bioconcentrate or bioaccumulate, there is a higher potential for them to reach a level where a toxic effect may be expressed. Estimated and/or measured bioconcentration and bioaccumulation values are presented as ranges based on relevant DfE hazard categories for each chemical. The DfE criteria for bioaccumulation designations are assigned by the bioaccumulation factor (BAF) or log BAF. The designations for bioaccumulation potential are as follows: Very High (VH) if the BAF (log BAF) is > 5,000 (>3.7); High (H) if the BAF is between 5,000 (3.7-3) and 1,000; Moderate (M) if the BAF is between <1,000 and 100 (<3-2); and Low (L) if the BAF is <100 (<2) (U.S. EPA 2011b).

Decabromodiphenyl Ether	Aluminum Diethyl phosphinate	Aluminum Hydroxide	Ammonium Polyphosphate	Antimony Trioxide	Bis (hexachlorocyclopenta dieno) Cyclooctane	Bisphenol A bis- (diphenylphosphate)
High (1,000-5,000) ^b	Low (<100) ^a	Low (<100) ^a	Low (<100) ^a	Low (<100) ^a	High (1,000-5,000) ^b	High (1,000-5,000) ^b
Brominated Epoxy Resin End-Capped with Tribromophenol	Brominated Polyacrylate	Brominated Polystyrene	Confidential Brominated Epoxy Polymer #1	Confidential Brominated Epoxy Polymer #2	Confidential Brominated Epoxy Polymer Mixture #1	Confidential Brominated Epoxy Polymer Mixture #2
Low (<100) ^b	Low (<100) ^c	Low (<100) ^c	Low (<100) ^c	Low (<100) ^c	Low (<100) ^c	Low (<100) ^c
Confidential Brominated Polymer	Decabromodiphenyl Ethane	Ethylene bis- tetrabromophthalimid e	Magnesium Hydroxide	Melamine Cyanurate	Melamine Polyphosphate	N-alkoxy Hindered Amine Reaction Products
Moderate (<1,000) ^a	High (1,000-5,000) ^d	High (1,000-5,000) ^b	Low (<100) ^a	Low (<100) ^a	Low (<100) ^a	High (1,000-5,000) ^b
Phosphonate Oligomer	Polyphosphonate	Poly[phosphonate-co- carbonate]	Red Phosphorous	Resorcinol bis- diphenylphosphate	Substituted Amine Phosphate Mixture	TBBPA glycidyl ether, TBBPA polymer
High (1,000-5,000) ^b	High (1,000-5,000) ^b	Low (<100) ^c	Low (<100) ^a	High (1,000-5,000) ^b	Low (<100) ^b	Low (<100) ^c
TBBPA bis (2,3-	Trinhanyl Phoenhata	Tris (tribromoneo-	Tris (tribromo-	Zinc Rorate		

phenoxy)Triazine

High

 $(1,000-5,000)^{b}$

pentyl) Phosphate

Moderate

 $(100-1,000)^{b}$

Triphenyl Phosphate

Moderate (100-1,000)

Zinc Borate

Low

 $(<100)^{b}$

^a Based on professional judgment. ^b Based on estimated data. ^c Based on EPA Sustainable Futures polymer assessment guidance. ^d Based on monitoring data.

Persistence

Relevance to exposure: Indicates the length of time required for a chemical substance to be completely converted to small building blocks including water, carbon dioxide, and ammonia ("ultimate degradation"). Persistence is typically expressed as a 'half-life', which is the time for the amount of the substance to be reduced by one half. For a DfE chemical alternatives assessment, persistent chemicals include those that have metabolic or degradation products that have long half-lives. The longer a chemical or its degradation/metabolism products exist in the environment, the higher the likelihood for human or environmental exposure. "Compartments" refer to those environmental media to which chemicals may partition and include soil, sediment, water and air as standard compartments for fate assessment. Persistence is considered Very High (VH) if the half-life is > 180 days or recalcitrant; High (H) if the half-life is 60-180 days; Moderate (M) if the half-life is < 60 days but \ge 16 days; Low (L) if half-life is <16 days OR readily passes biodegradability test not including the 10- day window (see Design for the Environment Program Alternatives Assessment Criteria for Hazard Evaluation); and Very Low (VL) if passes biodegradability test with 10-day window (see Design for the Environment Program Alternatives Assessment Criteria for Hazard Evaluation).

Decabromodiphenyl Ether	Aluminum Diethyl phosphinate	Aluminum Hydroxide	Ammonium Polyphosphate	Antimony Trioxide	Bis (hexachlorocyclopenta dieno) Cyclooctane	Bisphenol A bis- (diphenylphosphate)
Very High (>180 days)	Very High (>180 days) ^b	High (60-180 days) ^b	Very High (>180 days) ^c	High (60-180 days) ^b	Very High (>180 days)	High (60-180 days)
Brominated Epoxy Resin End-Capped with Tribromophenol	Brominated Polyacrylate	Brominated Polystyrene	Confidential Brominated Epoxy Polymer #1	Confidential Brominated Epoxy Polymer #2	Confidential Brominated Epoxy Polymer Mixture #1	Confidential Brominated Epoxy Polymer Mixture #2
Very High (>180 days) ^c	Very High (>180 days) ^c	Very High (>180 days) ^c	Very High (>180 days) ^c	Very High (>180 days) ^c	Very High (>180 days) ^c	Very High (>180 days) ^c
Confidential Brominated Polymer	Decabromodiphenyl Ethane	Ethylene bis- tetrabromophthalimid e	Magnesium Hydroxide	Melamine Cyanurate	Melamine Polyphosphate	N-alkoxy Hindered Amine Reaction Products
Very High (>180 days) ^c	Very High (>180 days)	Very High (>180 days)	High (60 – 180 days) ^b	Very High (>180 days)	High (60-180 days) ^b	High (60-180 days)
Phosphonate Oligomer	Polyphosphonate	Poly[phosphonate-co- carbonate]	Red Phosphorous	Resorcinol bis- diphenylphosphate	Substituted Amine Phosphate Mixture	TBBPA glycidyl ether, TBBPA polymer
Very High (>180 days) ^a	Very High (>180 days) ^a	Very High (>180 days) ^a	High (60-180 days)	Moderate (60 – 16 days)	High (60 – 180 days) ^b	Very High (>180 days) ^c
TBBPA bis (2,3-	Trinhenyl Phosnhate	Tris (tribromoneo-	Tris (tribromo-	Zinc Rorate		

phenoxy)Triazine

Very High

(>180 days)

pentyl) Phosphate

High

 $(60-180 \text{ days})^a$

Triphenyl Phosphate

Low

(<16 days)

dibromo-propyl ether)

Very High

(>180 days)

Zinc Borate

High

 $(60-180 \text{ days})^{b}$

^a Based on results from biodegradation estimation model. ^b Based on professional judgment. ^c Based on EPA Sustainable Futures polymer assessment guidance.

5.2 Extraction

This section describes the first step in manufacturing a flame retardant, extracting or synthesizing the basic components which make up the final chemical. As stated in Chapter 3, there are four main categories of flame retardants: inorganic (i.e., metal salts), halogenated (bromine or chlorine), phosphorous-based, or nitrogen-based. Descriptions by category are given below demonstrating how the basic elements of each of the flame retardants for this assessment are extracted, and some exposure considerations associated with extraction are also included. This report is not evaluating the synthesis and processing of each of these materials but is providing information on the primary source of each of their components. In general, the organic flame retardants are derived from petroleum and the inorganic flame retardants are derived from other naturally occurring mineral deposits.

5.2.1 Inorganic Flame Retardants

The inorganic flame retardants considered in this report include the following base elements:

Aluminum

Aluminum, used in aluminum hydroxide (Al(OH)₃), is one of the most plentiful elements in the earth's crust and is usually present as bauxite ore. Bauxite can contain three different aluminum minerals, including gibbsite (Al(OH)₃), böhmite, and diaspore (crystalline structures of AlO(OH)). Bauxite ore also typically contains clay, silt, iron oxides, and iron hydroxides. The majority of bauxite is mined from surface deposits, but some is excavated from underground deposits (International Aluminium Institute 2007). Nearly all of the bauxite consumed in the United States is imported (USGS 2007). By refining bauxite ore using the Bayer process aluminum hydroxide can be made (U.S. EPA 1995b). This process requires mixing finely ground bauxite with sodium hydroxide to form a slurry that is then placed under steam pressure and heat (U.S. EPA 1995a). This creates a mixture of dissolved aluminum oxides and bauxite residues and precipitates out most of the impurities. The remaining slurry contains sodium aluminate that is flash cooled by evaporation and clarified to remove any other fine impurities (U.S. EPA 1995a). Lastly, the solution is sent to a precipitation tank where it is cooled and gibbsite "seeds" (usually from a previous cycle) are added to promote the precipitation of solid aluminum hydroxide crystals (U.S. EPA 1995a).

Magnesium

The mineral form of magnesium hydroxide (Mg(OH)₂), also called brucite, is found throughout the world (Amethyst Galleries Inc 2008; USGS 2008). However, magnesium hydroxide is typically recovered from seawater and magnesia-bearing brines, which constitutes an even greater and more readily available resource than brucite. In 2007, magnesium oxide and other magnesia compounds (including magnesium hydroxide) were recovered from both seawater and well brines in the U.S. (USGS 2008).

Antimony

Antimony (Sb), used in antimony trioxide (Sb₂O₃), can be mined, recovered as a byproduct from the smelting of lead and silver-copper ores, or derived from scrap source materials, including lead-acid batteries (Carlin Undated). Six U.S. companies produce antimony metal and oxide using domestic and foreign feed material (Carlin Undated). However, recycling and domestic mine output supplied less than half of the estimated U.S. demand for antimony, meaning a significant amount of antimony in the U.S. is imported (Carlin Undated). Antimony is mined as a principal product and recovered as a byproduct of the smelting of base metal ores in 23 countries. China, Bolivia, Russia and South Africa account for more than 90 percent of mine production (Carlin Undated). More than 50 percent of available antimony is used in flame retardants (Carlin Undated).

Zinc

Zinc most often occurs in association with the sulfide mineral group as sphalerite (ZnS), which is the principal mineral mined to recover zinc. Other metals associated with sulfide ores include copper, iron, mercury, cadmium, silver and small quantities of gold (U.S. EPA 1994b). These metals occur in varying amounts, and depend on the nature of the ore. Zinc ore is recovered from three types of deposits: strata-bound deposits, replacement deposits and vein deposits (U.S. EPA 1994). The largest and most productive deposits are associated with expansive, relatively flat lying sedimentary deposits. The strata-bound zinc ore in these deposits are restricted to well-defined stratigraphic units (a distinct layer of sedimentary or igneous rock), typically limestone, dolomite, or shale (U.S. EPA 1994). Replacement and vein type deposits make up a smaller portion of mined zinc. For the most part, zinc is mined in underground operations, although there are a few surface operations (U.S. EPA 1994).

5.2.2 Halogenated Flame Retardants

Bromine

Bromine is collected from salt brines in the United States and China, from the Dead Sea in Israel and Jordan, and from ocean water in Wales and Japan (Sjodin, Hagmar et al. 1999; Thuresson, Bergman et al. 2006; Bromine Science and Environmental Forum 2007; Qu, Bi et al. 2007). Bromine is typically isolated via a series of redox reactions involving chlorine, sulfur dioxide and acid (MIT 2003; The University of York 2004). During these reactions the brine or seawater is acidified and then chlorinated to oxidize bromide to elemental bromine. At this stage, the bromine is volatilized from the seawater, but it is not concentrated enough for collection or liquefying, so sulfur dioxide is added to reduce the bromine to hydrobromic acid. Chlorine is then added to re-oxidize hydrobromic acid to bromine gas (Br₂). At this point, bromine gas is collected and condensed (Grebe, Bauman et al. 1942). While caustic substances are involved in these processes, they are typically contained in an enclosed tower to prevent worker exposure and environmental release.

Chlorine

Chlorine, one of the most abundant elements on earth (Kostick 2001), is found primarily as the chloride ion (Cl⁻), which is a component of salt found deposited in the earth or dissolved in the oceans. Chlorine is produced industrially via the chloralkali process, which involves the electrolysis of an aqueous sodium chloride (a brine) through an ion exchanging membrane (ERG 2006). Chloride ions are oxidized at an anode on the membrane into chloride. In addition to chlorine, this chloralkali process yields hydrogen gas (H₂) and sodium hydroxide (NaOH). The chloralkali process accounts for more than 95 percent of global chlorine production (ERG 2006).

5.2.3 Phosphorous-Based Flame Retardants

Phosphorus-based flame retardants are commonly synthesized from phosphate rock, which contains the mineral apatite (an impure tri-calcium phosphate). Phosphate esters can also be derived from yellow phosphorus. Large deposits of phosphate rock are found in Russia, Morocco, Florida, Tennessee, Utah, and Idaho (Lide 1993/94). Tri-calcium phosphate, the essential ingredient of phosphate rock, is heated in the presence of carbon and silica in an electric furnace or fuel-fired furnace. Elementary phosphorus is liberated as vapor and may be collected underwater (Lide 1993/1994). While elementary phosphorus can form a diatomic molecule with a triple bond, it more readily forms a tetrahedral P₄ molecule. At room temperature, phosphorus can exist in an amorphous or semi-crystalline state, called red phosphorus, which is produced from white phosphorus by extended heating in an inert atmosphere (Calvert 2004).

As for yellow phosphorous, approximately 80 percent of the global phosphorus is mined in China in the form of phosphate ore (Shigeru 2007). Extracting yellow phosphorus from phosphate ore also involves the co-extraction of arsenic, mercury, lead and other heavy metals as impurities that should be well controlled and treated before disposal of wastewater. If producers of yellow phosphorus appropriately treat their wastewater, then environmental releases and human exposures can be prevented. However, improperly treated wastewater can lead to major adverse environmental impacts (Shigeru 2007).

Predictions suggest that the world may be approaching peak phosphorous, or the point in time when the maximum production rate is reached. Phosphate-rich rocks are becoming harder to find and the demand for rock phosphate will soon exceed supply (Ulrich, Malley et al. 2009; Beardsley 2011). Depending on the calculation, predictions of peak phosphorous are broad (between twenty and several hundred years away), with some researchers predicting that peak extraction could occur as early as 2030 (Ulrich, Malley et al. 2009). This could have serious economic consequences in that it could raise the cost of products which use phosphorous(Ulrich, Malley et al. 2009) such as fertilizer or phosphorous-based flame retardants. It is suggested that there are ways to manage and mitigate peak phosphorous given that there is "an abundant but often ignored source of phosphorous" in human and animal waste (Beardsley 2011)but technology to extract and use phosphorous from these sources is still in its infancy (Ulrich, Malley et al. 2009).

5.2.4 Nitrogen-Based Flame Retardants

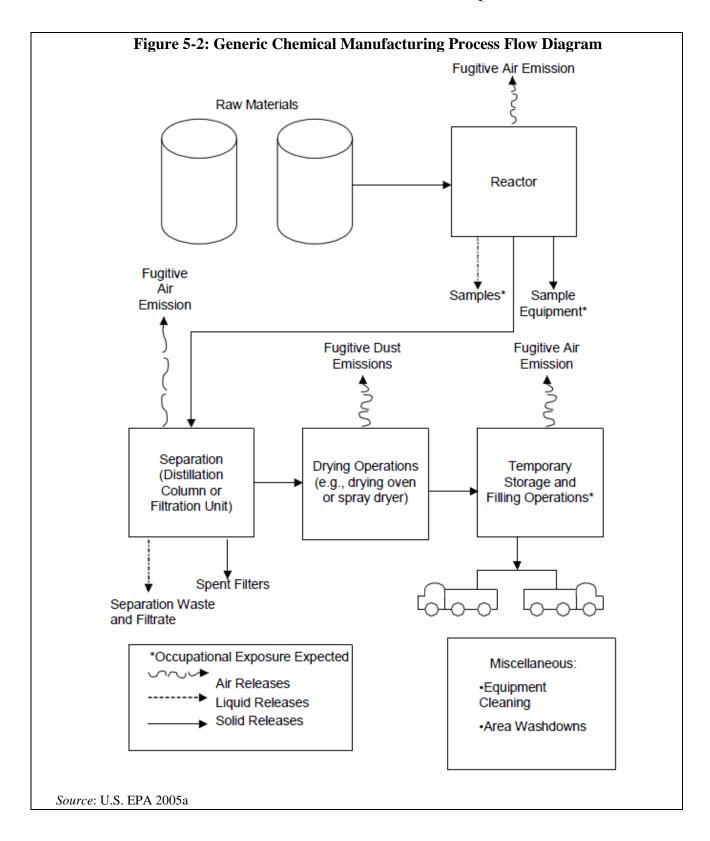
Nitrogen is the largest constituent of the earth's atmosphere and is also present in all living organisms, proteins, and nucleic acids (Kramer 2000). Anhydrous ammonia is produced commercially through the Haber-Bosch process, in which nitrogen and hydrogen react under high temperatures and pressure to produce ammonia (Kramer 2000). In this reaction, the source of nitrogen is air, which is almost 80 percent nitrogen. Additionally, small quantities of nitrates are mined from mineral resources principally in Bolivia and Chile (Kramer 2000). Although the U.S. produces most of its ammonia, the U.S. does import some ammonia mainly from Canada, Russia, and Trinidad and Tobago.

5.3 Chemical Manufacturing

After the extraction or synthesis of the flame retardant's basic components, the flame retardant chemical itself can be manufactured. Unit operations, operating conditions, transfer procedures, and packaging operations vary with the manufacture of different flame retardants and resin chemicals. Potential releases and occupational exposures will depend on each of these parameters. While it is outside the scope of this report to identify and quantify the releases and exposures associated with individual chemicals, this section presents a general description of typical chemical manufacturing processes and identifies potential releases.

Figure 5-2 is a generic process flow diagram for chemical manufacturing. Production volumes and batch sizes associated with flame retardants typically require the raw materials to be stored in large tanks or drums until use. The first step in most chemical manufacturing processes is to load or charge raw materials into some type of reactor or mix tank. Production volumes and batch sizes associated with flame retardant chemicals typically require the raw materials to be stored in large tanks or drums until use. Large-quantity liquids are typically pumped into the reactor, and solids are weighed and transferred via conveyorized, mechanical systems. Small-quantity raw materials may be manually introduced or carefully metered via automated systems. Releases and exposures that are expected from these operations are associated with the raw materials, not the finished flame retardant product (U.S. EPA 2005a).

Throughout the chemical manufacturing process, there are several release points that may pose an opportunity for exposures to workers (see Figure 5-2) including packaging operations, leaks from pumps and tanks, fugitive emissions from equipment, cleaning of process equipment, and product sampling activities. Additionally, crude or finished products are often stored on-site in drums, day-tanks, or more permanent storage vessels until the chemical is packaged and shipped to the next user. The transfer and packaging operations, waste management activities, as well as any routine and unplanned maintenance activities, and spills or accidents may result in releases and exposures.



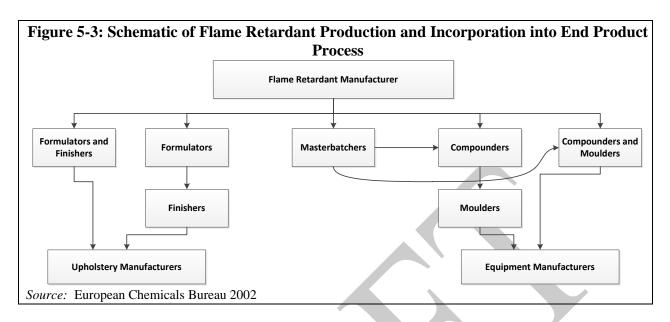
Crude or intermediate products may be transferred through a series of reactors, distillation columns, filtration systems, drying ovens, spray dryers, and other unit operations. These processes typically occur in closed systems, with engineering controls that serve both to regulate operating parameters such as temperature and pressure as well as to minimize fugitive releases. However, there is potential for a variety of solid and liquid releases from these operations, from cleaning process equipment and from sampling activity. Additionally, crude or finished products may be stored on-site in drums, day-tanks, or more permanent storage vessels until the flame retardant formulation is packaged and shipped to customers (e.g., foam and textile manufacturers). The transfer and packaging operations, including storage, are expected to result in releases of the flame retardant chemicals. Finally, miscellaneous operations, such as routine and unplanned maintenance or waste management activities, can result in considerable releases and exposures (U.S. EPA 2005a).

After the flame retardant is manufactured, it may need to be formulated into a solution, slurry, or mixture prior to its introduction into the commercial flame retardant formulation. For example, fine powders of a chemical may be formulated into an agglomerated powder or into a solution. The formulation steps usually occur at the chemical manufacturing facility, but additional mixing steps can occur at the formulator's manufacturing plant.

Release points from manufacturing and formulating can include: transfer and packaging operations involving handling a chemical product; routine and unplanned maintenance activities; leaks from pumps and pipelines; fugitive emissions from equipment; product sampling; waste management; and cleaning of equipment for transport and storage vessels.

5.4 Product Manufacturing

Given that decaBDE and its alternatives are used in a wide variety of products (see Chapter 2), this assessment does not include a discussion of the manufacturing process for each end-use product. However, a general discussion of how flame retardants are incorporated into plastics and textiles is included below in an attempt to understand where along the manufacturing process human or environmental exposures may occur. The production of flame retardants and their incorporation into a product is a complex process which involves multiple companies and specialties (European Chemicals Bureau 2002). With this in mind, the description of product manufacturing provided in this report is a generic one that understands that exposure is likely to vary at different facilities. Figure 5-3 displays the various steps flame retardants go through before they are incorporated into a final product for sale. The left side of the figure depicts the textile manufacturing process whereas the right side of the figure depicts the plastic manufacturing process (the plastic is subsequently used to make equipment such as televisions or computers).



Depending on the processes and equipment used, exposure can occur at each stage of the manufacturing process. For non-textile based polymers (the right half of Figure 5-3) exposure can occur anywhere along the process such as during compounding or masterbatch or masterbatch production and these processes may or may not be carried out in the same facility. The type of polymer being manufactured does not affect release volumes; release is dependent on the type of system used (i.e., closed or open) and the amount of flame retardant used (European Chemicals Bureau 2002).

Exposure potential is highest during the handling of the raw flame retardant (European Chemicals Bureau 2002). For decaBDE, any losses during this stage will be to the air but it is expected that the dust will rapidly settle within the facility. Therefore, exposure may occur dermally or through inhalation. To understand the fate and potential exposure routes of the other alternatives, an understanding of their physical-chemical properties is essential (see Table 5-1). Additionally, compounding is prone to dust generation but losses are thought to be lower than the handling of the flame retardant itself. It is possible that losses may occur early in the mixing cycle and that localized containment may be used to recover the material (European Chemicals Bureau 2002). There may be releases to the air and to the atmosphere at this stage of the manufacturing process.

Textile manufacturing (the left half of Figure 5-3) is a complex process which involves fiber preparation, spinning, knitting, weaving, and dyeing among many other steps, all of which occur in the finishing or upholstery manufacturing steps. The addition of additive flame retardants in textiles occurs in the final stage of wet processing, which occurs before the product is cut and sewn. According to the International Agency for Research on Cancer (IARC), "textile workers are exposed to textile related dusts through the manufacturing process. During the spinning, weaving and knitting operations, exposure to chemicals is generally limited." During the

¹³ Blending of the polymer with various additives

¹⁴ Plastic compounds that contain high concentrations of additives which are subsequently mixed in the main polymer matrix.

finishing processes when flame retardant chemicals are applied, IARC states that workers typically have exposures to multiple chemicals, including crease-resistance agents, antimicrobial agents, and flame retardants (IARC 1990).

When incorporating flame retardants into textiles, surface treatment is often used. There are two types of surface treatments: finishes and coatings. Finishes are applied by impregnating the fabrics in an aqueous solution of the chemical. Coatings are applied by incorporating a layer of flame retardant to the fabric, generating a heterogeneous fabric/polymer composite. Flame retardants used for finishes include phosphates and polyphosphates, phosphorous amides, phosphonium derivatives, antimony trioxide, borax and boric acid or halogenated flame retardants. Flame retardants used for coatings include phosphates, phosphonates, and brominated derivatives, which may be applied as backcoatings in the form of a paste or foam (GnoSys UK LtD for the Department of Environment Food and Rural Affairs 2010). As of 2008, the leading flame retardant in backcoating on a wide range of fabrics including synthetic blends, is decaBDE, used with antimony oxide. New chemicals in development for textile coatings are polymers and copolymers of pentabromobenzyl acrylate (CAS Number: 59447-55-1). Additionally, insoluble ammonium phosphates have also been found to work well on charrable fabrics (Weil and Levchik 2008).

Flame retardants in textiles are classified according to their "laundry durability." A non-durable flame retardant is washed off immediately when soaked in water, but may resist dry cleaning. Semi-durable flame retardants resist water soaking and possibly a few washes, while durable flame retardants resist 50 to 100 washes (Weil and Levchik 2008). Washing of flame retarded fabric could result in releases to waste water treatment plants and eventually to the environment.

Flame retardants based mostly on phosphate or phosphonate salts are typically used on infrequently washed or disposable goods given that they are non- or semi-durable. In regards to durable finishes, tetrakis(hydroxymethyl)phosphonium salts reacted with urea and cured with gaseous ammonia have been used for about 50 years in cellulosic fabrics. Other competitive wash-durable phosphorus-based finishes are also in development. Furthermore, polyesters are flame retarded with phosphonate or hexabromocyclodecane in a "thermosol¹⁵" process (Weil and Levchik 2008).

5.5 Use

As discussed in Chapter 2, decaBDE and its alternatives are used in a wide variety of polymers and products, allowing for potential release into a home, office or vehicle. Given that all of the flame retardants in this assessment are additive (as opposed to reacted into the polymer matrix), the potential for the flame retardant chemical to migrate or be released from a product is present. As discussed in Section 3.1.1, additive flame retardants are incorporated into the product through physical mixing and are not chemically reacted into the polymer. Empirical data on decaBDE and other PBDEs in house dust demonstrate that additive flame retardants are being released

¹⁵ The thermosol process is the process of incorporating flame retardants into synthetic fibers. To run this process, liquid flame retardants are dissolved or dispersed in water (emulsion). Freshly spun hot fiber passes through this solution and the flame retardant penetrates the surface of the fiber because its affinity to the polymer is higher than to water. When the fiber cools down the flame retardant stays close to the surface.

from products into the surrounding environment (Stapleton, Dodder et al. 2004). However, it is difficult to identify or quantify the primary sources of the additive flame retardants, given consumer products are not labeled or identified by specific treatments with flame retardant additives.

There are peer reviewed studies about PBDE and decaBDE exposures. For example, Trudel, Scherinder et al. (2011) found that the body burden of PBDE mixtures is generally higher in the United States and Canada than in other countries, likely due to the more stringent fire safety performance standards in North America and the greater number of consumer products containing these flame retardants. Again using PBDEs as an example, it has been shown that in the U.S., a primary exposure pathway for PBDEs among consumers is inhalation or ingestion of house dust (Johnson, Stapleton et al. 2010). In contrast, the diet constitutes a primary exposure pathway for consumers in Europe, China, and many other countries worldwide (Trudel, Scheringer et al. 2011). PBDE's have a tendency to bioaccumulate in the food chain, particularly in fatty tissues of animals. Consequently, meat and dairy products have higher concentrations of PBDEs than fruit and vegetables (Schecter, Haffner et al. 2010). Additionally, a large number of human samples have been analyzed and PBDE concentrations have increased by nearly a factor of 100 during the last 30 years (U.S. EPA 2009a). The bioaccumulation potential of the other alternatives in this assessment is addressed in the Chapter 4 in each chemical's hazard evaluation.

Exposure levels and routes also vary by age group. Given children's predisposition to put hands and toys in their mouth, they can inadvertently ingest larger amounts of house dust than adults. Some children may be at a higher risk of exposure if family members work with PBDEs and bring dust containing the chemical home with them (Washington State Department of Labor & Industries Undated). The Agency for Toxic Substances and Disease Registry (ATSDR) (2004) and the Child-Specific Exposure Factors Handbook (2008a) both state that a child's exposure may differ from that of adults because children drink more fluids, eat more food, breathe more air per kilogram of body weight, and have a larger skin surface area in proportion to body volume. Additionally, it is possible for infants to be exposed to bioaccumulative chemicals through breast milk.

In addition to considering consumer exposures to a specific flame retardant, it is important to consider degradation products. For example, under certain conditions, decaBDE can degrade to less brominated congeners, which are potentially more toxic. Photolysis is expected to be the primary degradation process for decaBDE when it is significantly exposed to UV light (U.S. EPA 2009a). DecaBDE can undergo photolytic debromination in house dust (Stapleton and Dodder 2008) and in organic films exposed to sunlight through automobile windshields (Ecology Center 2008), demonstrating that debromination may be possible within an automobile. Metabolic debromination of decaBDE can occur in fish, birds, cows, and rats, although its overall significance when compared with other degradation processes is unclear (U.S. EPA 2009a). Uncertainty exists for the degradation products of some decaBDE alternatives. Debromination and other degradation processes may be relevant for some of the alternatives. Chapter 4 of this report provides a summary of the chemical-specific information available at the time of publication.

¹⁶ Body burden refers to the amount of a toxic substance present in the human body at a given time.

5.6 End-of-Life

When products reach their end-of-life, there are multiple pathways which they could take, including recycling (including reuse and refurbishment), landfilling, or incineration. The manner in which a product is handled after use contributes to its environmental and human health impacts. The following sections consider end-of-life issues for some of the types of products requiring flame retardants. Note that there may be overlap in the information presented for each product sector.

5.6.1 Electronics

The amount of used and end-of-life electronic equipment generated annually in the United States is growing rapidly. In 2010, the U.S. electronics recycling industry processed over 3.5 million tons of used and end-of-life electronic equipment (a large increase compared to the 650,000 tons processed in 2002) (Institute of Scrap Recycling Industries Inc 2011), whereas 3.2 million tons, predominately from households, is still sent to landfills (U.S. EPA 2010e). However, the amount being sent to landfills is likely to decline as there is a growing trend of state laws that requires the recycling of used and end-of-life electronics equipment (U.S. EPA 2010e).

Recycling Electronics

The U.S. electronics recycling industry has grown over the past ten years and has the capacity to handle additional tonnage. The biggest challenge is the need to educate households, businesses and government entities on the importance of responsibly recycling their used electronics equipment (Harris 2011; Institute of Scrap Recycling Industries Inc 2011).

The U.S. electronics recycling industry has seen a significant increase in the use of third-party certifications for electronic waste management and recycling (Harris 2011; Institute of Scrap Recycling Industries Inc 2011). Electronics recyclers may be certified to the *Responsible Recycling Practices for Use in Accredited Certification Programs for Electronics Recyclers* – better known as the "R2 Practices", (or simply "R2") or the *e-Stewards Standard for Responsible Recycling and Reuse of Electronic Equipment*®, (as known as "the e-Stewards Standard"). ¹⁷. The e-Stewards Standard is another certification program by which electronics recyclers may be certified. The certification process helps to ensure that electronics recyclers use the best available practices to protect worker health by minimizing exposure.

In the United States, used and end-of-life electronic equipment is typically collected by the recycling industry (i.e., collectors, repair/refurbishers, recyclers, and brokers). The collected equipment then undergoes a series of tests, or is "triaged", to determine its condition and market value, if any. If a device or component's key functions are in good working condition it can be resold directly as a used product or refurbished (e.g., updated operating systems or cosmetic changes) and then sold as a product on the domestic and global marketplace.

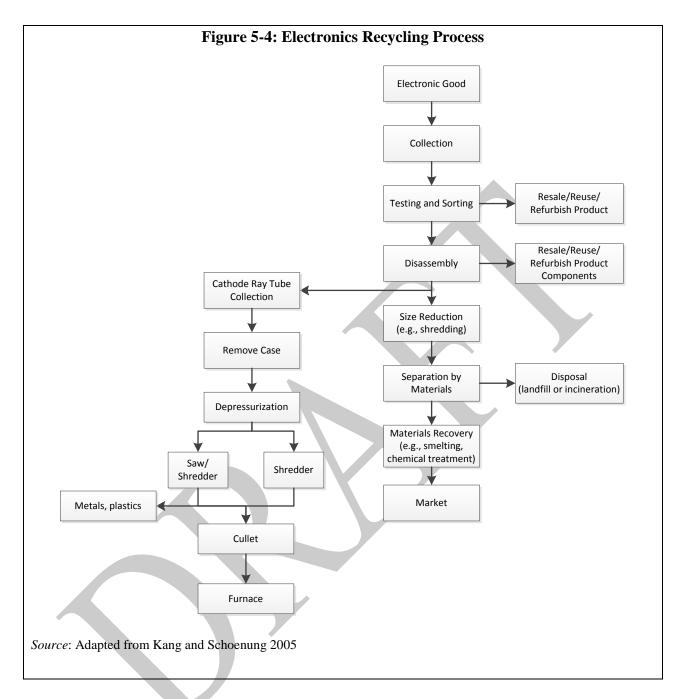
-

¹⁷ Information about electronics recycling facilities certified to the R2 Practices is available from R2 Solutions at www.R2Solutions.org. For more information about electronics recycling facilities certified to the e-Stewards Standard, go to www.estewards.org.

After the triage process, the remaining equipment is disassembled, either manually or mechanically, and segregated into commodity grade streams (e.g., steel, aluminum, plastic, glass, circuit boards that include copper, gold, silver, platinum, palladium, and rare earth oxides) that are then sold into the domestic and international commodities market. Many of the markets for processed raw materials are also outside of the U.S. and the manner in which used electronics are disposed of or recycled will affect the potential environmental and human health impacts.

Figure 5-4 is a depiction of the general electronic recycling process and shows that this process can involve both thermal processing, such as smelting to recover precious metals, and nonthermal processing, such as disassembly, shredding, separation, and chemical treatment (Kang and Schoenung 2005). The potential level of exposure to workers and the general population that results from these processes will vary depending on the management practices used within a facility.





The potential for emissions of halogenated dioxins and furans, mercury, lead, antimony, and other toxic substances exists with smelting operations that may be a part of the recycling process. In addition to the potential emission of toxic chemicals, high operating temperatures may create an occupational hazard and high loads of bromine or chlorine may induce corrosion of gascleaning equipment. In sensitive areas, a process step for halogenide recovery may need to be added (Lehrner 2008). Controlled smelting operations are able to handle high loads of halogenated electronic scrap and effectively control emissions.

Some post-use electronics are exported for reuse, refurbishment and recycling. Unfortunately, a number of these exported electronics end up in countries that do not have the technology to

recycle the electronics in a way that does not pose exposure concerns. In the absence of proper practices, procedures and equipment, unregulated recycling processes may pose risks to workers and the public through exposure to toxic chemicals.

Additionally, a 2007 U.S. EPA study examined the waste management of computer, television, hard-copy devices, and cellular devices. The study indicated that 15 to 20 percent of post-use consumer electronics was recycled, and 80 to 85 percent was disposed of in landfills or through incineration (U.S. EPA 2007b).

The methods employed at these unregulated recycling sites are sometimes crude and may include the open burning of printed circuit boards, cables, and plastics; acid or cyanide leaching of circuit boards; and gold recovery with cyanide salt leaching or nitric acid and mercury amalgamation (Williams, Kahhat et al. 2008; Sepúlveda, Schluep et al. 2010; Yu, Williams et al. 2010). These methods may pose concern for human and environmental health. Toxic substances released from these processes include leachates, particulate matter, fly and bottom ash, fumes, wastewater, and other effluents, which are released to the soil, groundwater, surface water, sediments, and air (Sepúlveda, Schluep et al. 2010). For example, the burning of electronic components containing flame retardants can produce a range of toxic by-products including halogenated dioxins and furans (U.S. EPA 1998; Tohka and Zevenhoven 2002).

Landfilling Electronics

More than 3.2 million tons of end-of-life electronics, predominately from households, are sent to landfills (U.S. EPA 2010e). Landfills in the United States are for the most part well managed and regulated, but in non-regulated and non-lined landfills, these post-use electronics can contribute to leachate (i.e., the mixture of rainwater and liquids within the waste). This leachate has the potential to seep into the ground or drain into nearby surface water, transporting chemicals where humans and wildlife may be exposed. Additive flame retardants have a higher potential than reactive flame retardants to be released from electronic products (KemI 1995). No reactive flame retardants were identified as alternatives to decaBDE.

To date, most leachability studies in the literature have focused on the potential for discarded electronic devices to release lead and other heavy metals. A small number of studies have investigated leaching potential of brominated flame retardants. For example, Osako et al, (2004) found that the levels of several PBDEs congeners in both raw and treated leachate were below the limit of detection of 4,000 pg/L (Osako, Kim et al. 2004). Additionally, a study conducted by Beard and Marzi (2006) investigated the leachability potential of phosphorus-based and brominated flame retardants from thermoplastic polymers and found that small amounts of phosphorus and bromine, respectively, leached from the polymer (Beard and Marzi 2006). Osako et al. (2004) also concluded that the amount of leaching that occurs is dependent upon the chemical properties of the landfill (Osako, Kim et al. 2004).

Incineration of Electronics

According to EFRA, flame retarded plastics can be incinerated in municipal refuse incinerators as long as they are equipped with the proper gas cleaning devices (EFRA 2006). The flame retardant treatment will not prevent incineration at operating temperature.

EPA has done an alternatives assessment for flame retardants used in printed circuit boards, the final report of which will include data on combustion by-products for different burning scenarios. The final report will be posted to the DfE webpage: http://epa.gov/dfe/pubs/projects/pcb/index.htm

5.6.2 Textiles

DecaBDE and its alternatives are often used in the textiles which make up office furniture, commercial grade carpet, or military supplies such as tents, tarps and uniforms. Below is a summary of information on the various textiles, specifically office furniture and commercial grade carpet, which may enter each end-of-life pathway.

Recycling Textiles

Only ten percent of the six billion pounds of carpet disposed of in 2010 was recycled, reconditioned, or reused (Carpet America Recovery Effort (CARE) 2010). As a response to the high rate of carpet disposal in landfills, members of the carpet industry, representatives of government agencies at the federal, state, and local levels (such as the U.S. EPA), and non-governmental organizations created a voluntary partnership in 2002 to increase the amount of post-consumer carpet reused, reconditioned, or recycled. The goal of the ten-year partnership is to reduce the amount of carpet discarded in landfills by 40 percent by 2012 by diverting the carpet to one of four routes: reuse, recycling, waste to energy (incineration technology that uses recovered carpet as a fuel source to generate electricity), or cement kilns (the use of a recovered carpet as an alternative fuel source and as an additive in cement production) (CARE 2006). In order to achieve this benchmark, the carpet industry created the CARE, which, with members of the carpet industry and government, is responsible for monitoring, evaluating, and assessing progress toward the negotiated goals (CARE 2006).

Landfilling Textiles

The frequent replacement of office furniture results in the increased production of products and leads to large volumes of furniture discarded in landfills. Landfilling is also the most common fate of used carpeting. Even though almost all of the components in carpet can be recycled or reused, the total estimated amount of U.S. carpet discarded in 2010 was six billion pounds (CARE 2010).

Research with the objective of investigating the release and transformation of additive and reactive flame retardants from textiles in simulated landfill environments was conducted in 2008 (Horsing 2008). The study found that the environmental conditions of a landfill (e.g., temperature, microbial activity, and pH), the way additives are applied (i.e., additive or reactive), and the nature of the material all affected the leaching of the flame retardants. Based on the findings of the impact of the different landfill conditions on additive flame retardants, the author concluded that additive flame retardants may "leach and contribute to the contamination of water but not so much in new, well-managed landfills and in developed countries as in old landfills in countries where landfills are poorly managed" (Horsing 2008). Additionally, they found that the

only leaching that occurred from products treated with reactive flame retardants was washout from unreacted manufacturing residuals.

Incineration of Textiles

Incineration of textile waste from production sites is difficult given that pieces of fabrics are too long and can cause fire outside the incinerator. The textiles are usually too strong to be ground prior to incineration. Therefore large amounts of textile waste from textile plants are landfilled instead of incinerated (Dahllof 2004). However, smaller flame-retarded textiles and foams can be incinerated. This method is preferred as long as the incinerators are equipped with the proper gas cleaning devices (EFRA 2006).

5.6.3 Storage and Distribution Products

A total of two to three billion storage and distribution pallets, composed of a variety of components including wood, plastic, aluminum, steel, corrugated paperboard, and composite wood, are believed to be in use in the United States (Buehlmann, Bumgardner et al. 2009; Pure Strategies Inc. for Maine Department of Environmental Protection 2010). Wood currently dominates the pallet market and is estimated to comprise 80 to 95 percent of pallets (Buehlmann, Bumgardner et al. 2009; Pure Strategies Inc. for Maine Department of Environmental Protection 2010). Wood's overwhelming presence in the pallet market is due to its low material and production costs and its relative abundance as a raw material. However, the use of plastic pallets is becoming increasingly popular because plastic often is more durable, lighter, and more easily sanitized than wood. In 2010, over 900 million plastic pallets were estimated to be in use (Pure Strategies Inc. for Maine Department of Environmental Protection 2010).

Depending on the materials and construction, and the manner in which they are used, plastic pallets could have an expected lifetime of 20 years. Many plastic pallets are made from recycled plastic and are fully recyclable at the end of their lives (Pure Strategies Inc. for Maine Department of Environmental Protection 2010). When plastic pallets are no longer usable, they are removed from service and can enter a full recycling process (ERM 2008). One manufacturer of high-density polyethylene (HDPE) pallets shreds or grinds damaged pallets for reuse as a raw material, which, in turn, is molded into new pallets. Currently, new plastic pallets are sometimes made with a combination of recycled and new HDPE but the recycled content may increase in the long term. According to one producer of plastic pallets, small quantities of HDPE that might be trimmed or removed during fabrication, handling and processing of extruded plastic are collected for reuse at the pallet production facility.

THIS PAGE INTENTIONALLY LEFT BLANK

6 Considerations for Selecting Flame Retardants

Selecting an alternative chemical flame retardant involves considering a range of factors. DfE chemical alternatives assessments provide extensive information on chemical hazards and provide a more general discussion of other factors relevant to substitution decisions, such as: use information, exposure considerations and performance. Decision-makers will likely supplement the human health and environmental information provided in this report with information on cost and performance that may vary depending on the supplier, the materials involved, and the intended application. Alternative flame retardants must not only have a favorable environmental profile, but also must provide satisfactory (or superior) fire safety, have an acceptable cost, and attain the appropriate balance of properties (e.g., mechanical, thermal, aesthetic) in the final product. Users of information in this report may wish to contact the manufacturers of alternative flame retardants for engineering assistance in designing their products with the alternatives.

This chapter outlines attributes that are appropriate for a decision maker to consider in choosing an alternative to decaBDE. The chapter begins by describing five general attributes evaluated in this assessment that can inform decision-making about chemical hazards: (1) human health, (2) ecotoxicity, (3) persistence, (4) bioaccumulation potential and (5) exposure potential. The chapter gives special attention to discussion of data gaps in the full characterization of chemicals included in this assessment. The chapter includes information on the social, performance, and economic considerations that may affect substitution. The chapter concludes by providing additional resources related to state, federal, and international regulations.

The scope of this assessment was focused on the human health and environmental hazards of potential flame retardant substitutes. The report does not include a review or analysis of any additional life-cycle impacts, such as energy and water consumption or global warming potential, associated with any of the baseline or alternative chemicals, or the materials in which they are used. If selection of an alternative flame retardant requires significant material or process changes, relevant life cycle analyses can be applied to the viable alternatives identified through this hazard-based alternatives assessment, and to the materials in which they are used. Manufacturers may also wish to analyze the life-cycle impacts of materials that do not require the use of a flame retardant, in order to select materials that pose the fewest life-cycle impacts.

6.1 Preferable Human Health and Environmental Attributes

This section identifies a set of positive attributes for consideration when formulating or selecting a flame retardant that will meet flammability standards. In general, a safer chemical has lower human health hazard, lower ecotoxicity, better degradability, lower potential for bioaccumulation and lower exposure potential. As described in Chapter 4, the toxicity information available for each of the alternatives varies. Some hazard characterizations are based on measured data, ranging from one study to many detailed studies examining multiple endpoints, doses and routes of exposures. For other chemicals, there is no chemical-specific toxicity information available, and in these cases either structure activity relationship (SAR) or professional judgment must be used. In Table 4-4, Table 4-5 and Table 4-6 Appendix A the hazard designations based on SAR or professional judgment are listed in black italics, while those with hazard designations based on measured test data are listed in color. Readers are encouraged to review the detailed hazard assessments available for each chemical in Chapter 4.

6.1.1 Low Human Health Hazard

The DfE alternatives assessment criteria address a consistent and comprehensive list of human health hazard endpoints. Chemical hazards to human health include: acute toxicity, carcinogenicity, genotoxicity, reproductive and developmental toxicity, neurotoxicity, repeated dose toxicity, skin sensitization, respiratory sensitization, eye irritation and dermal irritation. The DfE criteria have thresholds established to define low, moderate, and high hazard. As described in Chapter 4, where data for certain endpoints were not available or were inadequate, hazard values were assigned using data for structural analogs, structure-activity relationship (SAR) modeling and professional judgment. In some cases (e.g., respiratory sensitization) it was not possible to assign hazard values due to a lack of data, models or structural analogs.

For the flame retardant chemicals evaluated in the report, human health hazard endpoints varied due to the different chemistries of decaBDE and the 32 alternatives. Some general trends include the following:

- 1. Large polymers (greater than 1,000 daltons) were generally designated as low concern compared to discrete chemicals, because the large polymers generally cannot be absorbed or easily metabolized. Chemicals with molecular weights close to 1,000 may have potential for absorption whereas those with molecular weights much larger than 1,000 have a much lower potential for absorption (U.S. EPA 2010d). Without absorption there cannot be systemic effects. Although irritation can occur without absorption, it was not identified as a hazard for any of the large polymers and therefore was not a distinguishing characteristic in this assessment.
- 2. Acute mammalian toxicity was low for decaBDE and all the alternatives, with two exceptions: red phosphorus and the substituted amine phosphate mixture.
- 3. Irritation and sensitization endpoints were generally not distinguishing, but seven chemicals had at least one designation of moderate, high, or very high for one or more irritation or sensitization endpoint, whereas decaBDE has low designations for these endpoints.
- 4. Carcinogenicity and mutagenicity hazards varied among the alternatives, with many low or moderate results. None of the chemicals had high concerns for carcinogenicity. Only zinc borate had a high concern for mutagenicity. DecaBDE was low for genotoxicity and moderate for carcinogenicity.
- 5. Reproductive, developmental, neurological, and repeated dose toxicity varied from low to high across discrete chemicals. DecaBDE has high developmental and neurological toxicity and moderate repeated dose toxicity.

6.1.2 Low Ecotoxicity

Ecotoxicity includes adverse effects observed in wildlife. Aquatic organisms have historically been the focus of environmental toxicity considerations by industry and government during

industrial chemical review. Surrogate species of fish, aquatic invertebrates and algae are traditionally assessed to consider multiple levels of the aquatic food chain. Aquatic organisms are a focus also because the majority of industrial chemicals are released to water. Both acute and chronic aquatic toxicity should be considered in choosing a chemical flame retardant. Where data or expert knowledge are available, ecotoxic effects on other classes of animals and plants should be included in the hazard evaluation; some human health data (i.e., exposures to rodents) can be relevant to non-human vertebrates in ecotoxicity evaluations. When evaluating potential concerns for higher trophic level organisms (including humans), bioaccumulation potential (discussed in Section 6.1.4) is an important consideration for choosing a safer alternative.

For the flame retardant chemicals evaluated in the report, ecotoxicity hazards varied significantly due to the diverse chemistries of the alternatives. Some general trends include the following:

- 1. Large discrete chemicals and large polymers (both halogenated and non-halogenated) had generally low ecotoxicity hazards. The larger chemicals and compounds with high $K_{\rm ow}$ values are not expected to be bioavailable in the water column. Without absorption there cannot be systemic effects. For almost all these chemicals (including decaBDE) the hazard designation was based on professional judgment and/or SAR predicting 'no effects at saturation'.
- 2. For inorganic compounds, aquatic toxicity varied from low to very high. The metal species influences toxicity, as does the type of anion with which it is associated (e.g., a metal hydroxide). Metal compounds will have different solubilities depending on the anion involved, which will contribute to the level of toxicity of the metal compound. The aluminum, antimony and zinc compounds have moderate to very high aquatic toxicity. For aluminum hydroxide, sufficient data are not available to rule out a moderate concern. For magnesium hydroxide and red phosphorus, aquatic toxicity was low based on predicted and measured data, respectively.
- 3. In addition to some of the inorganic compounds, some of the phosphorus and/or nitrogen-containing compounds also had high measured or predicted aquatic toxicity.
- 4. Ecotoxicity data for terrestrial species was limited or completely absent for the chemicals assessed.

6.1.3 Readily Degradable: Low Persistence

Persistence describes the tendency of a chemical to resist degradation and removal from environmental media, such as air, water, soil and sediment. Chemical flame retardants must be stable by design in order to maintain their flame retardant properties throughout the lifetime of the product. Therefore, it is not surprising that 31 of the 33 chemicals assessed in this report, including decaBDE, had a persistence value of high or very high. The alternatives without high concern for persistence were triphenyl phosphate, which is readily biodegradable (low persistence), as well as resorcinol bis-diphenyl phosphate (inherently biodegradable), which degrades slowly (moderate persistence). A number of the alternatives are high molecular weight polymers (>10,000 daltons) that are predicted to be highly persistent because they are not bioavailable or assimilated by microorganisms. Highly persistent chemicals may ultimately

degrade in the right environmental conditions, but time to degradation is much longer than other chemicals, often several months or years.

If the use of higher molecular weight chemicals and polymers for flame retardant applications increases, there would be a need for further information regarding the environmental fate of these chemicals to understand how they behave in the environment, including their persistence in various environmental settings and the identity and toxicity of their degradation products. Environmental monitoring information exists for some of the (non-polymeric) alternatives, including the degradation products, which have been in the marketplace for more than a few years. However, no information is available for other alternative chemicals.

Environmental monitoring could bolster hazard assessments by confirming that environmental fate is as predicted. The lack of such information should not be taken as evidence that environmental releases are not occurring. Environmental detection is not equivalent to environmental persistence; detection in remote areas (e.g., the Arctic) where a chemical is not manufactured is considered to be a sign of persistence and transport from the original point of release. An ideal safer chemical would be stable in the material to which it is added and have low toxicity, but also be degradable at end of life of that material, i.e., persistent in use but not after use. This quality is difficult to achieve for flame retardants.

The half-life for a given removal process is used to assign a persistence designation. The half-life measured or estimated to quantify persistence of organic chemicals is not a fixed quantity like the half-life of a radioisotope. Chemicals with half-lives that suggest low or no persistence can still present environmental problems. "Pseudo persistence" can occur when the rate of input (i.e., the emission rate) of a substance exceeds the rate of degradation in, or movement out of, a given area.

In addition to the rate of degradation or measured half-life, it is important to be aware of the byproducts formed through the degradation process. In some cases, degradation products might be more toxic, bioaccumulative or persistent than the parent compound. Some of these degradation products are discussed in the hazard profiles, but a complete analysis of this issue is beyond the scope of this assessment. Stakeholders are encouraged to conduct additional analyses of the degradation products of preferable alternatives using the assessment methods described in Chapter 4.

In general, metal-containing chemicals are highly or very highly persistent. This is because the metal moiety remains in the environment. Metal-containing compounds can be transformed in chemical reactions that could change their oxidation state, physical/chemical properties, or toxicity. A metal-containing compound may enter into the environment in a toxic (i.e., bioavailable) form, but degrade over time into its inert form. The converse may also occur. The chemistry of the compounds and the environmental conditions it encounters will determine its biotransformation over time. For metals, information relevant to environmental behavior is provided in each chemical assessment in Chapter 4 and should be considered when choosing an alternative.

6.1.4 Low Bioaccumulation Potential

The ability of a chemical to accumulate in living organisms is described by the bioconcentration, bioaccumulation, biomagnification, and/or trophic magnification factors. DecaBDE has high concern for bioaccumulation, as do its break down products (lower brominated diphenyl ether congeners). Some of the alternatives assessed in this report have a high level of potential for bioaccumulation, including the discrete brominated chemicals and, based on presence of oligomers below 1,000 daltons, the phenyl phosphates. Based on structure activity relationships, the potential for a molecule to be absorbed by an organism tends to be lower when the molecule is larger than 1,000 daltons. This is reflected in the low hazard designations for bioaccumulation for the polymeric flame retardants without low molecular weight components below 1,000 daltons. The inorganic flame retardants assessed in this report do not have high potential to bioaccumulate, nor do the discrete nitrogen based flame retardants. Note that care should be taken not to consider the 1,000 daltons size to be an absolute threshold for absorption – biological systems are dynamic and even relatively large chemicals might be absorbed under certain conditions. In the past, available data suggested that the large size of decaBDE would preclude transport across biological membranes and that its limited water solubility would decrease the potential for absorption (Toxicology Excellence for Risk Assessment 2003). Absorption of decaBDE is poor, whereas lower brominated polybrominated diphenyl ethers (PBDEs) are readily absorbed (ATSDR 2004). Subsequent studies using more sensitive analysis techniques have detected the substance in biological samples demonstrating its potential to be absorbed (Lorber 2008). DecaBDE has a molecular weight of 959 daltons. This provides a basis to suggest that the potential for absorption and potential for bioaccumulation of large molecules around 1,000 daltons is not well understood.

Chemical manufacturers have reduced absorption and bioaccumulation potential through the design of larger molecules. Making a molecule bigger (often by making large polymeric molecules) can reduce bioavailability, or minimize the likelihood of low molecular weight components and residuals of concern. A larger polymeric flame retardant molecule may also impact performance properties of the material to which the flame retardant is added in positive or negative ways. A safer molecule also has to perform well in the intended application.

The test guidelines available to predict potential for bioaccumulation have some limitations. Bioconcentration tests tend to be limited for chemicals that have low water solubility (hydrophobic), and many flame retardants have low water solubility. Even if performed properly, a bioconcentration test may not adequately measure bioaccumulation potential if dietary exposure dominates over respiratory exposure (i.e., uptake by fish via food versus via their gills). Under review in the Organisation for Economic Cooperation and Development program and close to finalization is a major upgrade to the fish bioconcentration test, in which dietary uptake is included for the first time (OECD 2012). Dietary uptake is of critical importance and may be a more significant route of exposure for hydrophobic chemicals.

6.1.5 Low Exposure Potential

For humans, chemical exposure may occur at different points throughout the chemical and product lifecycle; by dermal contact, by inhalation, and/or by ingestion; and is affected by multiple physicochemical factors that are discussed in Chapter 5. The DfE alternatives

assessment assumes exposure scenarios to chemicals and their alternatives within a functional use class are roughly equivalent. The assessment also recognizes that in some instances chemical properties, manufacturing processes, chemical behavior in particular applications, or use patterns may affect exposure scenarios. For example, some decaBDE flame retardant alternatives may require different loadings to achieve the same flammability protection. Stakeholders should evaluate carefully whether and to what extent manufacturing changes, lifecycle considerations, and physicochemical properties will result in different patterns of exposure as a result of informed chemical substitution. For example, a decaBDE replacement which is not soluble in the polymer it is flame retarding may leach out, or "bloom" out of the polymer faster, thus increasing exposure while the flame retardant polymer is in use or when it is disposed. The combination of high persistence and high potential for bioaccumulation makes an alternative less desirable. Even if human toxicity and ecotoxicity hazards are measured or estimated to be low, dynamic biological systems don't always behave as laboratory experiments might predict. High persistence, high bioaccumulation chemicals, or their degradation products, have high potential for exposure and unpredictable hazards following chronic exposures that may not be captured in the hazard screening process.

6.2 Considerations for poorly or incompletely characterized chemicals

Experimental data for hazard characterization of industrial chemicals are limited. As described in Chapter 4, for chemicals in this report without full data sets, analogs, SAR modeling, and professional judgment were used to estimate values for those endpoints lacking empirical data. No alternative chemical had empirical data for all of the hazard categories. Nine chemicals had no empirical data at all, and all of their respective endpoints were predicted; an additional six lacked data on at least 10 of the hazard endpoints. Several chemicals included in this analysis appear to have more preferable profiles, with low human health and ecotoxicity endpoints, although they are highly persistent, a frequent property for flame retardants (see Table 4-4, Table 4-5 and Table 4-6). However, because most of the hazard designations were based on estimated effect levels, there is less confidence in the results. Empirical data would allow for a more robust assessment that would confirm or refute professional judgments and then support a more informed choice among alternatives for a specific use. Estimated values in the report can, therefore, also be used to prioritize testing needs.

Examples where data are lacking for end points reviewed for chemicals in this report include the following:

1. The environmental fate of large discrete or polymeric flame retardants (molecular weight approaching or exceeding 1,000 daltons) is uncertain. This is true for both halogenated and nonhalogenated chemicals. Polymeric flame retardants are assessed in this report as functional alternatives to decaBDE. Some of these polymeric chemicals were designed to be safer alternatives to decaBDE. While SAR analysis shows these chemicals are anticipated to be associated with low hazard, chemical-specific data to support these predictions are lacking. In general, large polymeric flame retardants are predicted to have high persistence but low concern for toxicity or potential for bioaccumulation. Further research is needed to fully understand the environmental fate of polymers approaching or exceeding 1,000 daltons.

- 2. For discrete brominated chemicals with molecular weight and (or) functional groups similar to decaBDE, hazard designations were based on analogy to decaBDE. Because of reactivity, physicochemical and structural properties similar to those of decaBDE, chronic exposure studies are needed to rule out concerns similar to those that have been raised regarding long-term exposure to decaBDE.
- 3. Empirical data is needed to confirm low toxicity and bioaccumulation predictions. Flame retardants are usually highly persistent chemicals by design since they need to maintain their properties throughout the lifetime of the flame retarded product; however, the persistence can be less of a concern for chemicals with a preferable toxicity and bioaccumulation profile. Empirical data for several chemicals identifies them as high or very highly persistent but predicted information identifies them as having low toxicity and/or bioaccumulation hazards.
- 4. An evaluation of potential combustion by-products was not a hazard category in this alternatives assessment. When considering preferred substitutes, a product manufacturer may wish to consider the types of combustion by-products that may occur when a flame retarded product burns.

In the absence of measured data, we encourage users of this alternatives assessment to be cautious in the interpretation of hazard profiles. Chemicals used at high volumes, or likely to be in the future, should be given priority for further testing. Decision-makers are advised to read the full hazard assessments for each chemical, available in Chapter 4, which may inform whether additional assessment or testing is needed. Contact DfE with any questions on the criteria included in hazard assessments or the thresholds, data, and prediction techniques used to arrive at hazard values (www.epa.gov/dfe).

Where hazard characterizations are based on measured data, there are often cases where the amount of test data supporting the hazard rating varies considerably between alternative chemicals. In Table 4-4, Table 4-5 and Table 4-6 the hazard characterizations based on SAR or professional judgment are listed in black italics, while those with hazard characterizations based on measured test data are listed in color. The amount of test data behind these hazard characterizations shown in color can vary from only one study of one outcome or exposure, to many studies in many species and different routes of exposure and exposure duration. In some instances, testing may go well beyond basic guideline studies, and it can be difficult to compare data for such chemicals against those with only a single guideline study, even though hazard designations for both chemicals would be considered "based on empirical data" and thus come with a higher level of confidence. Cases where one chemical has only one study but a second chemical has many studies are complex and merit careful consideration. For hazard screening assessments, such as the DfE approach, a single adequate study can be sufficient to make a hazard rating. Therefore, some designations that are based on empirical data reflect assessment based on one study while others reflect assessment based on multiple studies of different design. The hazard rating does not convey these differences – the full hazard profile should be consulted to understand the range of the available data.

6.3 Social Considerations

Decision-makers should be mindful of social considerations when choosing alternative chemicals. This section highlights occupational, consumer, and environmental justice considerations. Stakeholders may identify additional social considerations for application to their own decision-making processes.

Occupational considerations: Workers might be exposed to flame retardant chemicals from direct contact with chemicals at relatively high concentrations while they are conducting specific tasks related to manufacturing, processing, and application of chemicals (see Section 5.1.1). Many facilities have established risk management practices which are required to be clearly communicated to all employees. The National Institute for Occupational Safety and Health (NIOSH) has established a hierarchy of exposure control practices ¹⁸. From best to worst, the practices are: elimination, substitution, engineering controls, administrative controls and personal protection. Switching from high hazard chemicals to inherently lower hazard chemicals can benefit workers by decreasing workplace risks through the best exposure control practices: elimination and substitution of hazardous chemicals. While occupational exposures are different to consumer exposures, workers are also consumers and as such workers are relevant to both exposure groups.

Consumer considerations: Consumers are potentially exposed to flame retardant chemicals through multiple pathways described in Chapter 5. As detailed in Section 5.1.5, exposure research documents that people carry body burdens of flame retardants, including decaBDE and its breakdown products. These findings have created pressure throughout the value-chain for substitution, which impacts product manufacturers. DfE alternatives assessments can assist companies in navigating these substitution pressures.

In recent years there has been a greater emphasis on 'green' products. In addition to substituting in alternative chemicals, some organizations advocate for moving away from certain classes of chemicals entirely (e.g., halogenated flame retardants), with product re-design, to avoid future substitutions altogether. Product manufacturers should be mindful of the role of these organizations in creating market pressure for alternative flame retardant chemicals and strategies, and should choose replacement chemicals – or re-designs – that meet the demands of their customers.

Environmental Justice Considerations: At EPA, environmental justice concerns refer to the disproportionate impacts on minority, low-income, or indigenous populations that exist prior to or that may be created by the proposed action. These disproportionate impacts arise because these population groups experience higher exposures, are more susceptible in response to exposure, or experience both conditions. Factors that are likely to influence resilience/ability to withstand harm from a toxic insult can vary with sociodemographics (e.g., co-morbidities, diet, metabolic enzyme polymorphisms) and are therefore important considerations. Adverse outcomes associated with exposure to chemicals may be disproportionately borne by minority and low income populations. Insights into EPA's environmental justice policy can be accessed

¹⁸ http://www.cdc.gov/niosh/topics/engcontrols/

at: www.epa.gov/compliance/ej/resources/policy/considering-ej-in-rulemaking-guide-07-2010.pdf.

Some populations have higher exposures to certain chemicals in comparison to the average member of the general population. Minority and low-income populations are over-represented in the manufacturing sector, increasing their occupational exposure to chemicals. Higher exposures to environmental chemicals may also be attributable to atypical product use patterns and exposure pathways. This may be due to a myriad of factors such as cultural practices, language and communication barriers, and economic conditions. The higher exposures may also be a result of the proximity of these populations to sources that emit the environmental chemical (e.g., manufacturing industries, industries that use the chemical as production input, hazardous waste sites, etc), access to and use of consumer products that may result in additional exposures to the chemical, or higher employment of these groups in occupations associated with exposure to the chemical.

Some populations are disproportionately exposed to chemicals no longer manufactured in the U.S., including some flame retardants like the components of commercial octa- and pentabromodiphenyl ethers (Zota, Adamkiewicz et al. 2010). Low-income households may have older furniture and other consumer goods, leading to higher exposure to flame retardants as the materials break down over time and chemicals migrate out of products. It is possible that lowincome households are less able than higher income households to replace their furniture with new products possibly containing less hazardous materials. Minorities and low income populations tend to live in low income housing, which is typically low quality housing stock and may be poorly ventilated and contain old carpeting, which is a significant source of household dust, and low-income populations may be less able to afford high quality vacuum cleaners to reduce levels of dust in the home. Also, research has documented that certain communities may have greater exposure to industrial waste, making them more exposed to releases from manufacturing facilities (United Church of Christ 1987; Faber and Krieg 2005; Bullard, Mohai et al. 2007; Mohai, Pellow et al. 2009). Finally, certain populations may experience high exposures to toxic chemicals due to geography, food sources, and cultural practices (Burger and Gochfeld 2011). There is research showing that Alaska Natives are disproportionately impacted by certain flame retardants and other persistent organic pollutants, both because of atmospheric transport of persistent chemicals and because of the biomagnification of chemicals in traditional subsistence food webs (Arctic Monitoring and Assessment Program 2009).

Considering environmental justice in the assessment of an alternative chemical may include exploring product use patterns, pathways and other sources of exposure to the substitute, recognizing how upstream factors such as socio-economic position, linguistic and communication barriers, may alter typical exposure considerations. One tool available to these populations is the Toxics Release Inventory (TRI), which was established under the Emergency Planning and Community Right-to-Know Act to provide information about the presence, releases, and waste management of toxic chemicals. Communities can use information reported to TRI to learn about facilities in their area that release toxic chemicals and to enter into constructive dialogue with those facilities. This information can empower impacted populations by providing an understanding about chemical releases and the associated environmental impacts

in their community. Biomonitoring data for the alternative chemical, if available, can also signal the potential for disproportionate exposure among populations with EJ issues.

6.4 Performance Considerations

The DfE approach allows companies to examine hazard profiles of potential replacement chemicals so they can consider the human health and environmental attributes of a chemical in addition to cost and performance considerations. This is intended to allow companies to develop marketable products that meet performance requirements while reducing hazard. This section identifies some of the performance attributes that companies should consider when formulating or selecting a flame retardant, in addition to health and environmental consideration. Performance attributes are critical to the overall function and marketability of flame retardants and should be considered along with other factors. Chapter 2 includes a detailed discussion of the categories of materials, sectors, and products relevant to the chemicals in this assessment, along with a discussion of relevant flammability standards.

The ability of a product to meet required flammability standards is an essential performance consideration for all flame retardant chemicals. The fire safety requirements influence the amount and type of flame retardant, if any, that needs to be added to a resin. Formulations are optimized for cost and performance, so that in some instances it may be equally viable to use a small quantity of an expensive, highly efficient flame retardant or a larger quantity of a less expensive, less efficient chemical.

In addition to flame retardancy properties, the flame-retarded product must meet all required specifications and product standards (e.g., rigidity, compression strength, weight). The polymer/fire retardant combination used in many of the products which contain decaBDE may be complex chemical formulations. In some instances, replacements exist which could allow for relatively easy substitution of the flame retardant. However, a true "drop-in" exchange of flame retardants is rare; some adjustment of the overall formulation, product re-design, or use of inherently flame retardant (IFR) materials is usually required. An alternative with similar physical and chemical properties such that existing storage and transfer equipment as well as flame retardant manufacturing technologies could be used without significant modifications. Unfortunately, chemicals that are closer to being "drop-in" substitutes generally have similar physical and chemical properties, and therefore are likely to have similar hazard and exposure profiles.

Those seeking alternatives to decaBDE should work with flame retardant manufacturers and/or chemical engineers to develop the appropriate flame retardant formulation for their products.

6.5 Economic Considerations

This section identifies economic attributes that companies often consider when formulating or selecting a flame retardant. Economic factors are best addressed by decision-makers within the context of their organization. Accurate cost estimations must be company-specific; the impact of substituting chemicals on complex product formulations can only be analyzed in-house; and a company must determine for itself how changes will impact market share or other business factors. Cost considerations may be relevant at different points in the chemical and/or product lifecycle. These attributes are critical to the overall function and marketability of flame retardants

and flame retarded products and should be considered jointly with performance attributes, social considerations, and human health and environmental attributes.

Substituting chemicals can involve significant costs, as industries must adapt their production processes, and have products re-tested for all required performance and product standards. Decision-makers are advised to see informed chemical substitution decisions as long-term investments, and to replace the use of decaBDE with a chemical they anticipate using for many years to come. This includes attention to potential future regulatory actions motivated by adverse human health and environmental impacts, as well as market trends. One goal is to choose from among the least hazardous options to avoid being faced with the requirement to substitute again.

Flame retardants that are either more expensive per pound or require more flame retardant per unit area to meet the fire safety standards will increase raw material costs. In this situation, a product manufacturer substituting away from decaBDE may pass the cost of a more expensive flame retardant on to customers (e.g., a television manufacturer), who subsequently may pass the cost on to retailers and consumers. In some cases the price premium significantly diminishes over the different stages of the value chain. However, market conditions, competing technologies, and intellectual property issues may influence flame retardant selection when replacing decaBDE.

Handling, disposal, and treatment costs, as well as options for mechanical recycling, may be important considerations when evaluating alternatives. Inherently high hazard chemicals may require special engineering controls and worker protections that are not required of less hazardous alternatives. Disposal costs for high hazard chemicals may also be much higher than for low hazard alternatives. High hazard chemicals may be more likely to result in unanticipated and costly clean-up requirements or enforcement actions should risk management protections fail or unanticipated exposures or spills occur. Also, some chemicals may require specific treatment technologies prior to discharge through wastewater treatment systems. These costs can be balanced against potentially higher costs for the purchase of the alternative chemical. Finally, initial chemical substitution expenses may reduce future costs of mitigating consumer concerns and perceptions related to hazardous chemicals.

It should be noted that, while some assessed alternative chemicals included in this report are currently manufactured in high volume, not all are currently available in quantities that would allow their widespread use immediately. However, prices and availability may change if demand increases.

6.6 Moving Towards a Substitution Decision

As stakeholders proceed with their substitution decisions for decaBDE, the functionality of a product must be maintained with an understanding of the hazard profiles of the chemicals used to meet product performance, and a goal to drive towards safer chemistry on a path of continuous improvement. Substitution decisions may entail evaluating the need for a chemical and whether alternative design and materials may meet the performance needs. When chemical substitution is the necessary approach, the information in this report can help with selection of safer, functional alternatives. The hazard characterization, performance, economic, and social considerations are all factors that will impact the substitution decision. When choosing safer chemicals, alternatives

should ideally have a lower human health hazard, lower ecotoxicity, better degradability, lower potential for bioaccumulation, and lower exposure potential. Where limited data are available characterizing the hazards of potential alternatives, further testing may be necessary before a substitution decision can be made.

Switching to an alternative chemical is a complex decision that requires balancing all of the above factors as they apply to a particular company's cost and performance requirements. DecaBDE is used in a range of polymers and end products; it is therefore unlikely that a single alternative evaluated by this report will fulfill all of the current applications of decaBDE. This report provides hazard information about alternatives to decaBDE to support the decision-making process. Companies seeking a safer alternative should identify the alternatives that may be used in their product (see Table 3-2), and then apply the information provided in this report to aid in their decision-making process.

Alternative chemicals are often associated with trade-offs. For any chemical identified as a potential alternative, some endpoints may appear preferable while other endpoints indicate increased concern relative to the original chemical. A chemical may be designated as a lower concern for human health but a higher concern for aquatic toxicity or persistence. For example, in the case of high molecular weight polymers, where health hazards and potential bioaccumulation are predicted to be low, one trade-off is high persistence. Additionally, there may be limited information about the polymer's combustion byproducts, or how the polymer behaves in the environment and eventually degrades.

Trade-offs can be difficult to evaluate, and such decisions must be made by stakeholders taking into account relevant information about the chemical's hazard, expected product use, and lifecycle considerations. For example, chemicals expected to have high levels of developmental or reproductive toxicity should be avoided for products intended for use by children or women of child-bearing age. Chemicals with high aquatic toxicity concerns should be avoided if releases to water cannot be mitigated. Nonetheless, even when certain endpoints are more relevant to some uses than others, the full hazard profile must not be ignored.

6.7 Relevant Resources

In addition to the information in this report, a variety of resources provide information on regulations and activities that include review or action on flame retardants at the state, national and global levels, some of which are cited in this section.

6.7.1 Resources for state and local government activities

University of Massachusetts at Lowell created a database which "houses more than 700 state and local legislative and executive branch policies from all 50 states from 1990 to the present. The online database makes it simple to search for policies that your state has enacted or introduced, such as those that regulate or ban specific chemicals, provide comprehensive state policy reform, establish biomonitoring programs, or foster "green" chemistry..." (National Caucus of Environmental Legislators 2008).

http://www.chemicalspolicy.org/chemicalspolicy.us.state.database.php

The Interstate Chemicals Clearinghouse (IC2) is an association of state, local, and tribal governments that promotes a clean environment, healthy communities, and a vital economy through the development and use of safer chemicals and products. The IC2 also created a wiki page to allow stakeholders and members of state organizations to share resources for conducting safer alternatives assessments.

http://www.newmoa.org/prevention/ic2/ http://www.ic2saferalternatives.org/

6.7.2 Resources for EPA regulations and activities

EPA's website has a number of resources regarding regulation development and existing regulations, along with information to assist companies in staying compliant. Some of these sites are listed below.

Laws and Regulations http://www.epa.gov/lawsregs/

Office of Pollution Prevention and Toxics (OPPT): Information on Polybrominated Diphenyl Ethers (PDBEs)

http://www.epa.gov/oppt/pbde/

EPA – OPPT's Existing Chemicals Program http://www.epa.gov/oppt/existingchemicals/index.html

America's Children and the Environment http://www.epa.gov/ace/

Integrated Risk Information System (IRIS) http://www.epa.gov/IRIS/

Design for the Environment Program (DfE) http://www.epa.gov/dfe

6.7.3 Resources for global regulations

The European Union's REACH (Registration, Evaluation, Authorisation and Restriction of Chemical substances) legislation was enacted in 2007 and has an "aim to improve the protection of human health and the environment through the better and earlier identification of the intrinsic properties of chemical substances" (European Commission 2011a). Their website contains information on legislation, publications and enforcement.

http://ec.europa.eu/environment/chemicals/reach/enforcement_en.htm

Under REACH, applicants for authorization are required to control the use of Substances of Very High Concern (SVHC). If a SVHC does not have available alternatives, applicants must carry out their own alternatives assessments. The European Chemicals Agency (ECHA) has published a guidance document for this application that provides direction for conducting an alternatives assessment, as well as creating a substitution plan.

http://echa.europa.eu/documents/10162/17229/authorisation_application_en.pdf

The European Union also has issued the Restriction of Hazardous Substances (RoHS) legislation which ensures that new electrical and electronic equipment put on the market does not contain any of the six banned substances: lead, mercury, cadmium, hexavalent chromium, polybrominated biphenyls PBB or PBDEs above specified levels (European Commission 2011b). http://www.rohs.eu/english/index.html

6.8 The ENFIRO project

ENFIRO, Life Cycle Assessment of Environment-Compatible Flame retardants: Prototypical Case Study (see http://www.enfiro.eu/), is a European Commission FP7 funded research project (Contract-No. 226563 that evaluates viable substitution options for a number of brominated flame retardants for better, safer alternatives (ENFIRO 2011). The consortium is a collaboration between industries, small and medium enterprises and universities. The project delivers a comprehensive dataset on viability of production and application, environmental safety, and a life cycle assessment (LCA) of the alternative flame retardants. Different combinations of the flame retardant with the product are studied in five applications: printed circuit boards, electronic components, injection-molded products, textile coatings, intumescent paint. Three types of halogen free flame retardants (metal-, phosphorous- and nanoclay-based) are investigated in relation to 1) environmental and toxicological risks, 2) viability of industrial implementation, i.e., production of the flame retardant, 3) fire safety, and 4) application of the flame retardant into the material. The fourteen flame retardants that were considered are: aluminum diethylphosphinate, aluminum trihydroxide, ammonium polyphosphate, bisphenol A bis(diphenyl phosphate), resorcinol bis(diphenyl phosphate), triphenyl phosphate, nanoclay, melamine polyphosphate, zinc borate, zinc stannate, zinc hydroxystannate, dihydro oxaphosphaphenantrene oxide, melamine cyanurate, and pentaerythritol. The project approach is based on the chemical substitution cycle in which the alternative flame retardants are evaluated regarding their environmental and toxicological properties, their flame retardant properties, and their influence on the function of products once incorporated. The main objectives of ENFIRO are 1) to deliver a comprehensive dataset on viability of production and application, environmental safety, and a LCA of the alternative flame retardants, and 2) to recommend certain flame retardant/product combinations for future study based on LCA, life cycle costing and risk assessment studies. The outcome of that assessment together with socio-economic information is used in a LCA. The ENFIRO approach and the results are useful for similar substitution studies, e.g., in REACH. An ENFIRO Stakeholder Forum with members representing flame retardant users (e.g., formulators and users of flame retardants, waste (processing) plants) but also from other institutes like non-governmental organizations (NGOs) and policy-related ones, guide the project. This project is set to be completed in August of 2012.

THIS PAGE INTENTIONALLY LEFT BLANK

7 References

American Composites Manufacturers Association (2004) "Composite Basics: Materials."

Amethyst Galleries Inc. (2008). "The Mineral Brucite." 2008, from http://mineral.galleries.com/Minerals/OXIDES/brucite/brucite.htm.

Arctic Monitoring and Assessment Program (2009). AMAP Assessment 2009: Human Health in the Arctic. Oslo, Norway.

ATSDR (2004). Toxicological Profile for Polybrominate Diphenyl Ethers and Polybrominated Biphenyls.

Baker, S. (2011). Personal Communication. Uses of decaBDE in aviation. E-mail to E. Lavoie.

Basel Action Network and Silicon Valley Toxics Coalition. (2002). "Exporting Harm: The High-Tech Trashing of Asia." 2007, from http://www.ban.org/E-waste/technotrashfinalcomp.pdf.

BCC Research (2006). Flame Retardant Chemicals.

Beard, A. and T. Marzi (2006). Sustainable phosphorus based flame retardants: a case study on the environmental profile in view of European legislation on chemicals and end-of-life (REACH, WEEE, ROHS). <u>Proceedings of Going Green CARE Innovation 2006 Conference</u>. Vienna, Austria..

Beardsley, T. M. (2011). "Peak Phosphorous." BioScience 61(2): 97.

Betts (2009). "Glut of data on "new" flame retardant documents its presence all over the world." Environ Sci Technol **43**(2): 236-237.

Beyler, C. L. and M. M. Hirschler (2002). <u>Thermal Decomposition of Polymers. In SFPE Handbook of Fire Protection Engineering</u>, DiNenno, P.J.

Breitenfellner, B. and T. Kainmülle (1985). Flame-retarding, reinforced molding material based on thermoplastic polyesters and the use thereof. U.S.

Bromine Science and Environmental Forum. (2006). "Applications of Deca-BDE." Retrieved January 26, 2011, from http://www.bsef.com/our-substances/deca-bde/applications.

Bromine Science and Environmental Forum. (2007). "About Bromine." Retrieved October 2007, from http://www.bsef.com/bromine/what_is_bromine/index.php

Buehlmann, U., M. Bumgardner, et al. (2009). "Ban on landfilling of wooden pallets in North Carolina: an assessment of recycling and industry capacity." <u>Journal of Cleaner Production</u> **17**: 271-275.

Bullard, R. D., P. Mohai, et al. (2007). Toxic Wastes and Race at Twenty: 1987-2007. Grassroots Struggles to Dismantle Environmental Racism in the U.S. Cleveland, United Church of Christ Justice and Witness Ministries.

Burger, J. and M. Gochfeld (2011). "Conceptual environmental justice model for evaluating chemical pathways of exposure in low-income, minority, native American, and other unique exposure populations." Am J Public Health 101(S1): S64-S73.

Calvert, J. (2004). "Phosphourous." 2007, from http://mysite.du.edu/~jcalvert/phys/phosphor.htm.

CARE. (2006). "Memorandum of Understanding for Carpet Stewardship." Retrieved March, 2011, from http://www.carpetrecovery.org/mou.php.

CARE (2010). CARE 2010 Annual Report.

Carlin, J. F. J. (Undated). "Antimony. United States Geological Survey. Minerals Information Publications." Retrieved March 11, from http://minerals.usgs.gov/minerals/pubs/commodity/antimony/060495.pdf

Carnaham, J., W. Haaf, et al. (1979). <u>Proceedings of Fourth International Conference of Flammability Standards</u>, San Francisco.

CDC (2011). Fourth national report on human exposure to environmental chemicals, updated tables., Department of Health and Human Services.

Christensen, J. R., M. MacDuffee, et al. (2005). "Persistent organic pollutants in British Columbia grizzly bears: consequence of divergent diets." <u>Environmental Science and Technology</u> **39**(18): 6952-6960.

Ciesielski, A. (2000). <u>An Introduction to Rubber Technology</u>. Shawbury, Shrewsbury, Shropshire, UK, Rapra Technology Limited.

Clean Production Action (2007). The Green Screen for Safer Chemicals: Evaluating Flame Retardants for TV Enclosures.

Council of the European Union (2003). Restriction of Hazardous Substances European Parliament and the Council of the European Union. Official Journal of the European Union **2002/95/EC**.

Council of the European Union (2011). Restriction of the use of certain hazardous substances in electrical and electronic equipment (recast). European Parliament and the Council of the European Union. Official Journal of the European Journal. **Directive 2011/65/EU**.

Cullis, C. F. and M. M. Hirschler (1981). <u>The Combustion of Organic Polymers</u>. Oxford, Oxford University Press.

Cusack, P. (2007). Novel coated fillers enhance flame-retardant properties. <u>Plastic Additivies and Compounding</u>.

Dahllof (2004). LCA Methodolgy Issues for Textile Products. <u>Environmental Systems Analysis</u>. Gotebory, Chalmers University of Technology **Licentiate of Engineering**

Danish Ministry of the Environment (2007). Health and Environmental Assessment of Alternatives to Deca-BDE in Electrical and Electronic Equipment. Environmental Protection Agency.

Dodge, D. G., M. C. Pollock, et al. (2009). "Review of Brominated and Halogen-free Flame Retardant Levels in Indoor Dust." Journal of Environmental Protection Science 3: 59-74.

DuPont. (2010). "DuPont Personal Protection NOMEX Frequently Asked Questions." Retrieved February 10, 2011, from

http://www2.dupont.com/Personal_Protection/en_US/products/Nomex/nomexind/nomex_industrial_faq.html#5QD.

Ecology Center (2008). Survey of Presence and Breakdown of Brominated Flame Retardants (BFRs) in Vehicle Interior Components via Photodegradation. Ann Arbor, MI.

EFRA. (2006). "Recylcing and Disposal: End of Life Products Containing Flame Retardants." Retrieved March 2011, from http://www.cefic-efra.com/Objects/2/Files/EFRARecylinganddisposal122006-1_00.pdf.

ENFIRO. (2011). "Life Cycle Assessment of Environment-Compatible Flame Retardants: Prototypical Case Study." Retrieved November 2011, from http://www.enfiro.eu/.

Environment Canada (2006). Ecological Screening Assessment Report on Polybrominated Diphenyl Ethers (PBDEs).

Environment Canada (2009). State of the Science Report on the Bioaccumulation and Transformation of Decabromodiphenyl Ether (DRAFT).

ERG (2006). Memorandum: Chlorinated Hydrocarbon Manufacturing Segment Description April 14.

ERM (2008). Streamlined Life Cycle Assessment of iGPS, Typical Pooled Wooden Pallets and Single-Use Wood Pallets, iGPS.

European Chemicals Bureau (2002). European Union Risk Assessment Report Bis(Pentabromophenyl) Ether: Risk Assessment. CAS No. 1163-19-5. EINECS No. 214-604-9. Luxemborg.

European Chemicals Bureau (2007). Review on production processes of decabromodiphenyl ether (decaBDE) used in polymeric application in electrical and electronic equipment, and assessment of the availability of potential alternatives to decaBDE. Institute on Health and Consumer Protection.

European Commission. (2011a). "REACH." Retrieved March 30, 2011, from http://ec.europa.eu/environment/chemicals/reach/reach_intro.htm.

European Commission. (2011b). "Working with EEE producers to ensure RoHS compliance through the European Union." Retrieved March 30, 2011, from http://www.rohs.eu/english/index.html.

European Communities (2002). European Union Risk Assessment Report BIS(PENTABROMOPHENYL) ETHER. European Chemicals Bureau.

FAA. (2010). "Technical Standard Orders." 2010, from http://www.faa.gov/aircraft/air_cert/design_approvals/tso/.

Faber, D. R. and E. J. Krieg (2005). Unequal Exposure to Ecological Hazards 2005: Environmental Injustices in the Commonwealth of Massachusetts. Boston, Philanthropy and Environmental Justice Research Project, Northeastern University.

FM Approvals (2007). American National Standard for Classification of Idle Plastic Pallets as Equivalent to Wood Pallets. Norwood, MA.

Friddle, J. (2011). Personal Communication - DfE Polymer Descriptions for Textiles. E. Lavoie.

Gilman, J. W. (1999). "Flammability and thermal stability studies of polymer layered-silicate (clay) nanocomposities." <u>Applied Clay Science</u> **15**: 31-49.

Gilman, J. W., C. L. Jackson, et al. (2000). "Flammability Properties of Polymer-Layered Silicate Nanocomposites." <u>Chemical Matter</u> **12**: 1866-1873.

Gilman, J. W., T. Kashiwagi, et al. (1997). <u>Nanocomposites: A revolutionary new flame retardant approach</u>. 42nd International SAMPE Symposium.

GnoSys UK LtD for the Department of Environment Food and Rural Affairs (2010). Fire Retardant Technologies: safe products with optimised environmental hazard and risk performance.

Grebe, J. J., W. C. Bauman, et al. (1942). Bromine Extraction. U.S. Patent 445 706.

Green, J. (2000). Chapter 5: Phosphorus-containing flame retardants. <u>Fire Retardancy of Polymeric Materials</u>, <u>Grand</u>, <u>A.F.</u>, <u>Wilkie</u>, <u>C.A</u>. New York, Marcel Dekker: 147.

Hardy, M. L. (2003). <u>DBDPO VCCEP: Introduction and Hazard Assessment Peer Consultation Meeting on Decabromodiphenyl Ether, Cincinnati, OH.</u>

Harper, C. and Modern Plastics (2000). Modern Plastics Handbook, McGraw-Hill.

Harris, E. (2011). 2011 Electronics Recycling Survey, Institute of Scrap Recycling Industries Inc.

Hastie, J. W. (1973). "Molecular basics of flame inhibition." J. Res. Natl. Bur Stand 77A: 733-754.

Hirschler, M. M. (1992). <u>Fire hazard and fire risk assessment; ASTM STP 1150</u>. Amer. Soc. Testing and Materials, Philadelphia, PA.

Hirschler, M. M. (1994). <u>Fire Retardance, Smoke Toxicity and Fire Hazard</u>. Proceedings of Flame Retardants '94, London, UK.

Hirschler, M. M. (1998). <u>Fire Performance of Poly(Vinyl Chloride)</u> - <u>Update and Recent Developments</u>. Proceedings of Flame Retardants '98, London, UK, Interscience Communications.

Horsing, M. (2008). Leaching and Transformation of Flame Retardants and Plasticizers under Simulated Landfill Conditions. <u>Department of Water and Environmental Studies</u>. Linkoping, Linkoping University

Howe-Grant, M. (1997a). Kirk-Othmer Encyclopedia of Chemical Technology

Howe-Grant, M. (1997b). <u>Kirk-Othmer Encyclopedia of Chemical Technology - Amino Resins and Plastics</u>.

Howe-Grant, M. (1997c). <u>Kirk-Othmer Encyclopedia of Chemical Technology - Elastomers, Synthetic (survey)</u>.

Howe-Grant, M. (1997d). <u>Kirk-Othmer Encyclopedia of Chemical Technology - Polyamides (Plastics)</u>.

Howe-Grant, M. (1997e). Kirk-Othmer Encyclopedia of Chemical Technology - Polycarbonates.

Howe-Grant, M. (1997f). <u>Kirk-Othmer Encyclopedia of Chemical Technology - Urethane</u> Polymers.

Illinois Environmental Protection Agency (2006). A Report to the General Assembly and the Governor In Response to Public Act 94-100 *DecaBDE Study: A Review of Available Scientific Research*.

Illinois Environmental Protection Agency (2007). Report on Alternative to the Flame Retardant DecaBDE: Evaluation of Toxicity, Availablity, Affordability, and Fire Safety Issues

Industrial Bio-Test Laboratories Inc. (1977a). Report to Ferro Corporation, Acute dermal toxicity study with JM-631 in Albino rabbits. <u>EPA Document No. 86-900000142</u>, Fiche No. OTS0522213.

Industrial Bio-Test Laboratories Inc. (1977b). Report to Ferro Corporation, Acute toxicity studies with Jm-631. EPA Document No. 86-900000140, Fiche No. OTS0522211.

Institute of Scrap Recycling Industries Inc. (2011). "ISRI Unveils Preliminary Findings from 2011 Electronics Recycling Industry Survey." Retrieved May 23, 2011, from http://www.isri.org/iMIS15_PROD/ISRI/ContentAreas/ISRI_Unveils_Preliminary_Findings_from_2011_Electronics_Recycling_Industry_Survey.aspx.

International Agency for Research on Cancer (1990). Exposures in the Textile Manufacturing Industry (Groub 2B). **48:** 215.

International Agency for Research on Cancer. (2006). "Preamble to the IARC Monographs." Retrieved April 17, 2012, from

http://monographs.iarc.fr/ENG/Preamble/currentb6evalrationale0706.php.

International Aluminium Institute. (2007). "Aluminum Production." 2007 from http://www.world-aluminum.org/production/index.html

Ioffe, D. and A. Kampf (2002). Bromine - Organic Compounds. Kirk-Othmer Encyclopedia of Chemical Technology, Wiley-Interscience.

Jaspers, V. L., A. Covaci, et al. (2006). "Brominated flame retardants and organochlorine pollutants in aquatic and terrestrial predatory birds of Belgium: levels, patterns, tissue distribution and condition factors." <u>Environmental Pollution</u> **139**(2): 340-352.

Johnson, P., H. M. Stapleton, et al. (2010). "Relationship between Polybrominated Diphenyl Ether Concentrations in House Dust and Serum." <u>Environmental Science and Technology</u> **44**(14): 5627-5632.

Jonas, D. M. (1970). Solid polymer compositions having flame retardant and drip resistant properties and additive compositions for imparting said properties thereto. U.S.

Jones, F. N. (2004). "Aspects of Longevity of Oil and Acrylic Paints." Just Paint (12).

Kaeriyama, K., Y. Shimura, et al. (1972). "Photodegradation of brominated polystyrene." <u>J. Appl. Polym. Sci. **16**</u>(11): 3035-3038.

Kang, H.-Y. and J. M. Schoenung (2005). "Electronic waste recycling: A review of U.S. infrastructure and technology options." <u>Resources Conservation & Recycling</u> **45**: 368-400.

KemI (1995). The Flame Retardants Project – A collection of reports on some flame- retardants and an updated ecotoxicological summary for tetrabromobisphenol A. PM nr 10/95. The Swedish Chemicals Inspectorate. Solna, Sweden.

Kostick, D. S. (2001). "Salt. United States Geological Survey, Mineral Factsheets." from http://minerals.usgs.gov/minerals/pubs/commodity/salt/saltmyb01.pdf.

Kramer, D. A. (2000). "Nitrogen. United States Geological Survey. Minerals Information Publications." from http://minerals.usgs.gov/minerals/pubs/commodity/nitrogen/480400.pdf.

Kuryla, W. C. (1979). Flame retardancy of polymeric materials. New York, Marcel Dekker.

Lagalante, A. F., T. D. Oswald, et al. (2009). "Polybrominated diphenyl ether (PBDE) levels in dust from previously owned automobiles at United States dealerships." <u>Environment International</u> **35**: 539-544.

Layton, L. (2011). Wal-Mart bypasses federal regulators to ban controversial flame retardant. Washington Post.

Lehrner (2008). Personal Communication by email between Kathleen Vokes and Theo Lehner.

Levchik, S. (2010). <u>Uses of Decabromodiphenyl Oxide (DecaBDE)</u> Flammability Standards Design for the Environment Kick Off Meeting, Crystal City, VA.

Lide, D. R. (1993/94). CRC Handbook of Chemistry and Physics.

Lindberg, P., U. Sellström, et al. (2004). "Higher brominated diphenyl ethers and hexabromocyclododecane found in eggs of peregrine falcons (Falco peregrinus) breeding in Sweden." Environmental Science and Technology **34**(1): 93-96.

Lorber, M. (2008). "Exposure of Americans to polybrominated diphenyl ethers." <u>Journal of Exposure Science</u> **18**(2-19).

Lowell Center for Sustainable Production (2005). Decabromodiphenylether: An Investigation of Nan-Halogen Susbtitutes in Electronic Enclosure and Textile Applications, University of Massachusetts Lowell.

Lowell Center for Sustainable Production: University of Massachusetts Lowell. (2012). "U.S. State-level Chemicals Policy Database." Retrieved January 5, 2012, from http://www.chemicalspolicy.org/chemicalspolicy.us.state.database.php.

Lubrizol. (2011). "Acrylic Emulsions." Retrieved November 1, 2011, from http://www.lubrizol.com/Coatings/Acrylics.html.

Luo, X., S. Chen, et al. (2010). "Advances in the study of current-use non-PBDE brominated flame retardants and dechlorane plus in the environment and humans." <u>Science China Chemistry</u> **53**(5): 961-973.

Lyons, J. W. (1970). The Chemistry and Use of Fire Retardants. New York, Wiley.

Mack, A. G. (2004). Flame Retardants, Halogenated. Kirk-Othmer Encyclopedia of Chemical Technology., Wiley-Interscience.

Maine (2010). Restriction on Sale and Distribution of Brominated Flame Retardants. <u>Title 38</u> §1609.

Mandalakis, M., E. G. Stephanou, et al. (2008). "Emerging Contaminant in Car Interiors: Evaluating the Impact of Airborne PBDEs and PBDD/Fs." <u>Environ. Sci. Technol.</u> **42**(17): 6431-6436.

Mark, J. E. (2009). Polymer Data Handbook. USA, Oxford University Press.

Maryland (2010). Environment – Decabrominated Diphenyl Ether – Prohibitions. <u>Senate Bill</u> <u>556: Chapter 320</u>.

Mayo-Bean, K., K. V. Nabholz, et al. (2011). Methodology Document for the Ecological Structure-Activity Relationship Model (ECOSAR) Class Program. Office of Pollution Prevention and Toxics. Washington, DC.

Mehta, R. K. S. and P. Weiss (1978). Bentonite/halogen flame retarding additive. US.

Meylan, W. M. and P. H. Howard (1995). "Atom/fragment contribution method for estimating octanol-water partition coefficients." J Pharm Sci **84**(1): 83-92.

Meylan, W. M., P. H. Howard, et al. (1996). "Improved method for estimating water solubility from octanol/water partition coefficient." Environ Toxicol Chem **15**(2): 100-106.

Microbiological Associates (1978). Report to Ferro Corporation, Activity of JM-631 in the Salmonella/Microsomal assay for bacterial mutagenicity. <u>EPA Document No. 86-90000014</u>, Fiche No. OTS0522214.

Minnesota Department of Health (2010). Take-home Lead: A Preventable Risk for Your Family. St. Paul.

MIT. (2003). "Inventor of the Week: Henry Dow Bromine Extraction Process." Retrieved October, 2007, from http://web.mit.edu/invent/iow/dow.html

Modern Plastics and Charles A. Harper (1999). Modern Plastics Handbook McGraw Hill

Mohai, P., D. Pellow, et al. (2009). "Environmental Justice." <u>Annual Review of Environment</u> and Resources **34**.

Morgan, A. and C. A. Wilke (2007). <u>Flame Retardant Polymer Nanocomposites</u>. NY, John Wiley & Sons.

Morgan, A. B. (2006). "Flame retarded polymer layered silicate nanocomposites: a review of commercial and open literature systems." <u>Polymers for Advanced Technologies</u> **17**: 206-217.

Morose, G. (2006). An Investigation of Alternatives to Tetrabromobisphenol A (TBBPA) and Hexabromocyclododecane (HBCD) Prepared for: The Jennifer Altman Foundation.

Nabholz, J. V., R. G. Clements, et al. (1993). Validation of Structure Activity Relationships Used by the USEPA's Office of Pollution Prevention and Toxics for the Environmental Hazard Assessment of Industrial Chemcials. <u>Environmental Toxicology and Risk Assessment</u>. J. W. Gorsuch, F. J. Dwyer, C. G. Ingersoll and T. W. La Point. Philadelphia, American Society for Testing and Materials. **2:** 571-590.

Nagarajan, R. (2012). Personal Communication - Inherently Flame Retardant Materials. L. B. Emma Lavoie.

National Caucus of Environmental Legislators. (2008). "Lowell Center Releases Searchable State Chemical Policy Database." Retrieved March 30, 2011, from http://www.ncel.net/newsmanager/news_article.cgi?news_id=193.

Nissan Ferro Organic Chem Inc. (1990). Toxic level test and bioaccumulation test with brominated polystyrene (Sample \$S-346) in fish with test data. <u>EPA Document No. 86-900000145</u>, Fiche No. OTS0522216.

Norwegian Pollution Control Agency (2009). Emerging New Brominated Flame Retardants in Flame Retarded Products and the Environment.

OECD. (2012). "Section 3: Degradation and Accumulation." Retrieved April 9, 2012, from http://www.oecd.org/document/57/0,3746,en_2649_34377_2348921_1_1_1_1_1,00.html.

Oregon Legislative Assembly (2009). Relating to decabrominated diphenyl ether; creating new provisions; and amending ORS 453.005, 453.025 and 453.085. <u>Senate Bill 596</u>.

Osako, M., Y.-J. Kim, et al. (2004). "Leaching of brominated flame retardants in leachate from landfills in Japan." <u>Chemosphere</u> **57**: 1571–1579.

Pakalin, S., T. Cole, et al. (2007). Review on production processes of decabromodiphenyl ether (DECABDE) used in Polymeric applications in electrical and electronic equipment, and assessment of the availability of potential alternatives to DECABDE. European Commission Joint Research Centre.

Petito Boyce, C., S. N. Sax, et al. (2009). "Human Exposure to Decabromodiphenyl Ether, Tertabromobisphenol A, and Decabromodiphenyl Ethane in Indoor Dust." <u>Journal of Environmental Protection Science</u> 3: 75-96.

Pinnavaia, T. J., G. P. Roston, et al. (2011). <u>Mesoporous silicate particle as fire retardants in plastics</u>. 22nd Annual Conference on Recent Advances in Flame Retardancy of Polymeric Materials, Stamford, CT.

Posner, S. and L. Boras (2005). Survey and technical assessment of alternative to Decabromodiphenyl ether (decaBDE) in plastics. The Swedish Chemicals Inspectorate. Stockholm.

Pure Strategies Inc. for Maine Department of Environmental Protection (2010). "Decabromodiphenyl Ether Flame Retardant in Plastic Pallets: A Safer Alternatives Assessment."

Pure Strategies Inc. for the Lowell Center for Sustainable Production (2005). Decabromodiphenylether: An Investigation of Non-Halogen Substitutes in Electronic Enclosure and Textile Applications, University of Massachusetts Lowell.

Pure Strategies Inc. prepared for the Maine Department of Environmental Protection (2010). "Decabromodiphenyl Ether Flame Retardant in Plastic Pallets: A Safer Alternatives Assessment."

Qu, W., X. Bi, et al. (2007). "Exposure to polybrominated diphenyl ethers among workers at an electronic waste dismantling region in Guangdong, China." <u>Environment International</u> **33**: 1029-1034.

Randall, D. L., Steve, eds. (2010). The Polyurethanes Book, John Wiley & Sons, Ltd.

Rex, G. (2011). Personal Communication. E-mail to E. Lavoie.

Roston, G. P. (2011). Personal Communication - Loading Levels in Nanomaterials. L. B. Emma Lavoie.

Schecter, A., D. Haffner, et al. (2010). "Polybrominated Diphenyl Ethers (PBDEs) and Hexabromocyclodecane (HBCD) in Composite U.S. Food Samples." <u>Environmental Health Perspectives</u> **118**(3): 357-362.

Sepúlveda, A., M. Schluep, et al. (2010). "A review of the environmental fate and effects of hazardous substances released from electrical and electronic equipments during recycling: Examples from China and India." <u>Environmental Impact Assessment Review</u> **30**: 28-41.

Shain, A. L. (1987). Low smoke generating, high char forming, flame retardant thermoplastic multi-block copolyesters. U.S.

Shigeru, M. (2007). Personal Communication.

Sjodin, A., L. Hagmar, et al. (1999). "Flame Retardant Exposure: Polybrominated Diphenyl Ethers in Blood from Swedish Workers." Environmental Health Perspectives **107**(8): 643-648.

Smithsonian Institution. (2011). "Care of Acrylic Paintings." Retrieved November 1, 2011, from http://www.si.edu/mci/english/learn_more/taking_care/acrylic_paintings.html.

Song, W., A. Li, et al. (2005). "Polybrominated diphenyl ethers in the sediments of the Great Lakes. 2. Lakes Michigan and Huron." <u>Environmental Science and Technology</u> **39**(10): 3474-3479.

SpecialChem. (2011). "Ethylene Vinyl Acetate." Retrieved 2/15/2011, from http://www.specialchem4adhesives.com/tc/ethylene-copolymers/index.aspx?id=eva.

Springborn Labs Inc. (1991). Acute inhalation toxicity study in rats with Pyro-Chek LM (amended final report). EPA Document No. 86-910000862, Fiche No. OTS0530450.

Stapleton, H. and N. G. Dodder (2008). "Photodegradation of decabromodiphenyl ether in house dust by natural sunlight." <u>Environmental Toxicology and Chemistry</u> **27**: 306-312.

Stapleton, H. M., M. Alaee, et al. (2004). "Debromination of the flame retardant decabromodiphenyl ether by juvenile carp (Cyprinus carpio)." <u>Environmental Science and Technology</u> **38**(1): 112-119.

Stapleton, H. M., J. G. Allen, et al. (2008). "Alternate and New Brominated Flame Retardants Detected in U.S. House Dust." Environ Sci Technol **42**: 6910-6916.

Stapleton, H. M., N. G. Dodder, et al. (2004). "Polybrominated Diphenyl Ethers in House Dust and Clothes Dryer Lint." <u>Environmental Science & Technology</u> **39**(4): 925-931.

Takigamie, H., G. Suzuki, et al. (2008). "Transfer of brominated flame retardants from components into dust inside television cabinets." Chemosphere **73**(2): 161-169.

The University of York. (2004). "Extraction of Bromine from Seawater." Retrieved October, 2007, from

http://www.york.ac.uk/org/seg/salters/chemistry/DIYResources/AS_%20Storylinetable.htm; EXTRACTIONOFBROMINEFROMSEAWATER.ppt.

Theng, B. K. G. (1974). Interactions with Positively Charged Organic Species. <u>The Chemistry of Clay-Organic Reaction</u>. NY, John Wiley & Sons.

Thompson, B., G. D. Coronado, et al. (2003). "Pesticide take-home pathway among children of agricultural workers: study design, methods, and baseline findings." <u>J Occup Environ Med</u> **45**: 42-53.

Thomsen, C., E. Lundanes, et al. (2001). "Brominated flame retardants in plasma samples from three different occupational groups in Norway." <u>Environmental Monitoring</u> **3**: 366-370.

Thuresson, K., Å. Bergman, et al. (2006). "Polybrominated diphenyl ether exposure to electronics recycling workers-a follow up study." <u>Chemosphere</u> **64**: 1855-1861.

Thuresson, K., P. Hoglund, et al. (2006). "Apparent Half-Lives of Hepta-to Decabrominated Diphenyl Ethers in Human Serum as Determined in Occupationally Exposed Workers." Environmental Health Perspectives **114**(2): 176-181.

Tohka, A. and R. A. Zevenhoven (2002). Processing Wastes and Waste-derived Fuels Containing Brominated Flame Retardants. <u>Helsinki University of Technology Department of Mechanical Engineering</u>.

Toxicology Excellence for Risk Assessment (2003). <u>Report of the Peer Consultation Meeting On</u> Decabromodiphenyl Ether, Cincinnati, OH.

Trainer, R. (2010). Personal Communication with Ryan Trainer - DecaBDE Alternatives Assessment (e-mail). L. M. Emma Lavoie.

Troitzsch, J. (2004). <u>Plastics Flammability Handbook: Principles, Regulations, Testing, and Approval.</u> Cincinnati, Hanser Gardner.

- Troitzsch, J. H. (1998). "Overview of flame retardants, fire and fire safety, markets and applications, mode of action and main familites, role in fire gases and residues." <u>Chemistry</u> Today **16**(1/2): 18.
- Trudel, D., M. Scheringer, et al. (2011). "Total Consumer Exposure to Polybrominated Diphenyl Ethers in North America and Europe." <u>Environmental Science and Technology</u> **45**: 2391-2397.
- U.S. Department of Transportation and National Highway Traffic Safety Administration. (1972). "Standard No. 302 Flammability of Interior Materials Passenger Cars, Multipurpose Passenger Vehicles, Trucks, and Buses." from http://www.nhtsa.gov/cars/rules/import/fmvss/index.html#SN302.
- U.S. EPA (1992). Dermal Exposure Assessment: Principles and Applications. E. A. Group. Washington DC.
- U.S. EPA (1994a). Joint Project on the Evaluation of (Quantitative Structure Activity Relationships. Office of Prevention Pesticides and Toxic Substances. Washington DC, EPA **743R-94-001.**
- U.S. EPA (1994b). Technical Resource Document: Extraction and Beneficiation of Ores and Minerals, Volume 1 Lead-Zinc. S. W. B. Office of Solid Waste.
- U.S. EPA (1995a). EPA Office of Compliance Sector Notebook Project: Profile of the Nonferrous Metals Industry. Office of Compliance. Washington D.C.
- U.S. EPA (1995b). Identification and Description of Mineral Processing Sectors Alumina & Aluminum.
- U.S. EPA (1997). Special Report on Environmental Endocrine Disruption: An Effects Assessment and Analysis. R. A. Forum. Washington, DC.
- U.S. EPA (1998). The Inventory of Sources of Dioxin in the United States, External Review Draft. Office of Research and Development. Washington DC.
- U.S. EPA (1999a). Guidelines for Carcinogen Risk Assessment, Review Draft. Office of Research and Development. **CEA-F-0644**.
- U.S. EPA (1999b). High Production Volume (HPV) Challenge: Determining the Adequacy of Existing Data. Office of Pollution Prevention & Toxics. Washington, DC.
- U.S. EPA (2002). A Review of the Reference Dose and Reference Concentration Processes. Risk Assessment Forum. December 2002 Final Report. Washington, DC, EPA. **EPA/630/P-02/002F**.
- U.S. EPA (2005a). Furniture Flame Retardancy Partnership: Environmental Profiles of Chemical Flame-Retardant Alternatives for Low-Density Polyurethane Foam (EPA 742-R-05-002A). Design for the Environment.

- U.S. EPA (2005b). Guidelines for Carcinogen Risk Assessment. Risk Assessment Forum. Washington, DC, EPA. **EPA/630/P-03/001F**.
- U.S. EPA (2005c). Pollution Prevention (P2) Framework. Office of Pollution Prevention and Toxics. Washington, DC.
- U.S. EPA (2005d). Voluntary Children's Chemical Evaluation Program: Data Needs Decision Document of Decabromodiphenyl Ether, June, 2006.
- U.S. EPA (2007a). Dermal Exposure Assessment: A Summary of EPA Approaches. National Center for Environmental Assessment. Washington DC.
- U.S. EPA. (2007b). "Electronics Waste Management in the United States: Approach 2." Retrieved April, 2007, from http://www.epa.gov/ecycling/docs/app-2.pdf
- U.S. EPA (2008a). Child-Specific Exposure Factors Handbook. The National Center for Environmental Assessment. Washington, D.C.
- U.S. EPA (2008b). Fact Sheet: Management of Electronic Waste in the United States.
- U.S. EPA (2008c). Flame Retardants in Printed Circuit Boards (Review Draft). Design for the Environment. Washington, DC, National Service Center for Environmental Publications.
- U.S. EPA (2009a). Polybrominated Diphenyl Ethers (PBDEs) Action Plan. Washington, D.C.
- U.S. EPA (2009b). Short-Chain Chlorinated Paraffins and Other Chlorinated Paraffins Action Plan
- U.S. EPA. (2010a). "Chemical Categories Report." Retrieved April 17, 2012, from http://www.epa.gov/opptintr/newchems/pubs/chemcat.htm.
- U.S. EPA. (2010b). "DecaBDE Phase-out Initiative." Retrieved March 2011, from http://www.epa.gov/oppt/existingchemicals/pubs/actionplans/deccadbe.html.
- U.S. EPA (2010c). An exposure assessment of polybrominated diphenyl ethers. National Center for Environmental Assessment. Washington, DC, National Technical Information Service. **EPA/600/R-08/086F**.
- U.S. EPA (2010d). Interpretive Assistance Document for Assessment of Polymers. Sustainable Futures Summary Assessment. Office of Pollution Prevention and Toxics. Washington D.C.
- U.S. EPA (2010e). Municipal Solid Waste in the United States: 2009 Facts and Figures. Office of Solid Waste.
- U.S. EPA (2010f). Sustainable Futures Summary Assessment. Interpretive Assistance Document for Assessment of Polymers. Washington DC.
- U.S. EPA (2010g). TSCA New Chemicals Program (NCP) Chemical Categories. Office of Pollution Prevention and Toxics. Washington, DC.

U.S. EPA. (2011a). "Assay Development." Retrieved April 17, 2012, from http://www.epa.gov/oscpmont/oscpendo/pubs/assayvalidation/index.htm.

U.S. EPA (2011b). Design for th Environment Program Alternatives Assessment Criteria for Hazard Evaluation (version 2.0). Design for the Environment. Washington, DC, Office of Pollution Prevention and Toxics

U.S. EPA (2011c). Endocrine Disruptor Screening Program. Weight of the Evidence: Evaluating Results of EDSP Tier 1 Screening to Identify the Need for Tier 2 Testing. Office of Chemical Safety and Pollution Prevention. Washington DC, EPA.

U.S. EPA. (2011d). "Estimation Program Interface (EPI) Suite." Retrieved April 18, 2012, from http://www.epa.gov/oppt/exposure/pubs/episuite.htm.

U.S. EPA (2011e). Interpretive Assistance Document for Assessment of Discrete Organic Chemicals. Sustainable Futures Summary Assessment. Office of pollution Prevention and Toxics. Washington, DC, U.S. Environmental Protection Agency.

U.S. EPA (2011f). On-line AOPWINTM User's Guide.

U.S. EPA (2011g). On-line BCFBAFTM User's Guide.

U.S. EPA (2011h). On-line KOWWINTM User's Guide.

U.S. EPA (2011i). On-line WSKOWWINTM User's Guide.

U.S. EPA. (2011j). "Using NonCancer Screening within the SF Initiative." Retrieved February, 2011, from http://www.epa.gov/opptintr/sf/pubs/noncan-screen.htm#systemic.

U.S. EPA. (2012a). "Analog Identification Methodology (AIM)." Retrieved April 17, 2012, from http://www.epa.gov/oppt/sf/tools/aim.htm.

U.S. EPA. (2012b). "Endocrine Disruptor Screening Program (EDSP)." Retrieved April 17, 2012, from http://www.epa.gov/scipoly/oscpendo/index.htm.

U.S. EPA. (2012c). "Models & Methods." Retrieved April 17, 2012, from http://www.epa.gov/oppt/sf/tools/methods.htm.

UCLA. (2009). "UC TSR&TP Amorphous Silica Literature Review." Retrieved March 2011, from http://www.maa.org/pubs/Calc_articles/ma002.pdf.

Ulrich, A., D. Malley, et al. (2009). Peak Phosphorous: Oppotunity in the Making. Water Innovation Centre and International Institute for Sustainable Development.

United Church of Christ (1987). Toxic Wasate and Race in the United States: A National Report on the Racial and Socio-Economic Characteristics of Communities with Hazardous Waste Sites, Commission for Racial Justice.

United Nations (2011). Globally Harmonized System of Classification and Labelling of Chemicals (GHS). New York and Geneva.

US/ICCA (2007). SIDS Initial Assessment Profile: Organoclays Category.

USGS (2007). 2007 Minerals Yearbook: Bauxite and Alumina.

USGS (2008). Mineral Commodity Summaries: Magnesium Compounds.

Vermont (2009). An Act Relating to Health Care Reform. <u>H.444</u>.

Voorspoels, S., A. Covaci, et al. (2006). "Remarkable findings concerning the terrestrial top-predator red fox (Vulpes vulpes)." <u>Environmental Science and Technology</u> **40**: 2937-2943.

Vorkamp, K., M. Thomsen, et al. (2005). "Temporal development of brominated flame retardants in peregrine falcon (Falco peregrinus) eggs from South Greenland (1986-2003)." Environmental Science and Technology **39**(21): 8199-8206.

Walters, R. N. and R. E. Lyon (2003). "Molar Group Contributions to Polymer Flammability." <u>J. App. Polym. Sci</u> 87: 548-563.

Washington (2006). An act relating to brominated flame retardant. <u>House Bill (HB) 1488/Senate</u> Bill (SB) 5515.

Washington State Department of Health (2008). Alternatives to Deca-BDE in Televisions and Residential Upholstered Furniture. Department of Ecology. Olympia, WA.

Washington State Department of Labor & Industries. (Undated). "Workplace Exposure to Polybrominated Diphenyl Ethers (PBDEs)." Retrieved January 26, 2012, from http://www.lni.wa.gov/Safety/Topics/AtoZ/polybrom/default.asp.

Weil, E. D. and S. Levchik (2004). "A Review of Current Flame Retardant Systems for Epoxy Resins." <u>Journal of Fire Science</u> **22**: 25-40.

Weil, E. D. and S. V. Levchik (2008). "Flame Retardants in Commercial Use or Development for Textiles." <u>Journal of Fire Science</u> **26**(3): 243-281.

Weil, E. D. and S. V. Levchik (2009). <u>Flame Retardants for Plastics and Textiles: Practical</u> Applications, Hanser.

Williams, E., R. Kahhat, et al. (2008). "Environmental, Social, and Economic Implications of Global Reuse and Recycling of Personal Computers." Environ Sci Technol **42**: 6446-6454.

Yu, J., E. Williams, et al. (2010). "Forecasting Global Generation of Obsolete Personal Computers." Environ Sci Technol **44**: 3232-3237.

Zota, A., G. Adamkiewicz, et al. (2010). "Are PBDEs an environmental equity concern? Exposure disparities by economic status." <u>Environ Sci Technol</u> **44**(15): 5691-5692.

THIS PAGE INTENTIONALLY LEFT BLANK

Appendix A. Additional Reading and Background References

This report is not intended to be a comprehensive resource on all aspects of flame retardant or polymer nanocomposite technology. This section includes additional books and peer-reviewed publications which can provide additional information to the reader.

In many of the polymers which are included in the scope, a synergist is used to enhance the flame retardant performance. An enhancement in flame retardant performance could mean anything from a greater than expected reduction in heat release rate/flame spread rate, to reduced smoke release/afterglow time, to enhanced onset of ignition time/higher ignition temperature. While there are some known specific chemical synergistic interactions in regards to flame retardancy (antimony-halogen, phosphorus-halogen, phosphorus-nitrogen) there are too many to mention them all. Overall, synergism approaches are not as universal as the use of various flame retardants given that synergism is very fire test/polymer/flame retardant chemistry combination specific. Synergism may only be observed in one specific system and not in any others. However, here are some other minor synergisms (including more information below):

- Inorganic enhancement of intumescent chars
- Metal oxides with halogenated FR
- Metal compounds to enhance char formation in polyvinyl chloride (PVC)
- Zinc stannates for enhanced smoke reduction
- Borates with halogenated FR and some char forming FR additives

Similar to flame retardants, polymer nanocomposites can be used in a variety of systems. While polymer nanocomposites act as a nearly universal synergist for lowering polymer flammability, in some cases they may have antagonistic interactions with the other flame retardant, or may bring some other undesirable property change to the final formulation. As with synergists, the number of solutions for decreasing flammability with polymer nanocomposites is vast. Studying the literature is necessary to understand what is possible, probable, and currently unknown.

In addition to the fire retardants being assessed in this document other potential technologies for flame retardancy are listed in the references below. These alternative technologies may not yet be commercially viable, or have not yet been assessed by the EPA DfE program. So while the technology may show an alternate way of providing fire safety to a product, their environmental impact may be unknown. However, the technologies show what is possible and what works, so the reader may be able to develop new fire safe technologies for their product in case other flame retardants are not economically or environmentally viable.

The references are divided into nanocomposite technology and flame retardancy topics below. Most of the references are peer-reviewed papers and there are a few useful books. The field of fire safety is constantly changing and therefore the reader is encouraged to use this list as a starting point to their own literature search.

Polymer Nanocomposite References:

- "Polymer/layered silicate nanocomposites: a review from preparation to processing" Ray, S. S.; Okamoto, M. *Prog. Polym. Sci.***2003**, *28*, 1539-1641.
- "An overview on the degradability of polymer nanocomposites" Pandey, J. K.; Reddy, K. R.; Kumar, A. P.; Singh, R. P. *Polym. Degrad. Stab.***2005**, *88*, 234-250
- "Polymer nanocomposite foams" Lee, L. J.; Zeng, C.; Cao, X.; Han, X.; Shen, J.; Xu, G. *Composites Science and Technology***2005**, *65*, 2344-2364
- "Polymer Nanocomposites Containing Carbon Nanotubes" Moniruzzaman, M.; Winey, K. I. *Macromolecules***2006**, *39*, 5194-5205.
- "Polymer/montmorillonite nanocomposites with improved thermal properties Part I. Factors influencing thermal stability and mechanisms of thermal stability improvement" Leszczynska, A.; Njuguna, J.; Pielichowski, K.; Banerjee, J. R. *Thermochimca Acta***2007**, *435*, 75-96.
- "Polymer/montmorillonite nanocomposites with improved thermal properties Part II. Thermal stability of montmorillonite nanocomposites based on different polymer matrixes" Leszczynska, A.; Njuguna, J.; Pielichowski, K.; Banerjee, J. R. *Thermochimica Acta* **2007**, *454*, 1-22.
- "Synthetic, layered nanoparticles for polymeric nanocomposites" Utracki, L. A.; Sepehr, M.; Boccaleri, E. *Polym. Adv. Technol.***2007**, *18*, 1-37.
- "Twenty Years of Polymer-Clay Nanocomposites" Okada, A.; Usuki, A. *Macromol. Mater. Eng.***2007**, *291*, 1449-1476.
- "Polymer Nanocomposites with Prescribed Morphology: Going beyond Nanoparticle-Filled Polymers" Vaia, R. A.; Maguire, J. F. *Chem. Mater.***2007**, *19*, 2736-2751.
- "How Nano are Nanocomposites?" Schaefer, D. W.; Justice, R. S. *Macromolecules* **2007**, *40*, 8501-8517.
- "Features, Questions, and Future Challenges in Layered Silicates Clay Nanocomposites with Semicrystalline Polymer Matrices" Harrats, C.; Groeninckx, G. *Macromol. Rapid Commun.***2008**, *29*, 14-26.
- "From carbon nanotube coatings to high-performance polymer nanocomposites" Bredeau, S.; Peeterbroeck, S.; Bonduel, D.; Alexandre, M.; Dubois, P. *Polym. Intl.* **2008**, *57*, 547-553.
- "Nanocomposites based on polyolefins and functional thermoplastic materials" Ciardelli, F.; Coiai, S.; Passaglia, E.; Pucci, A.; Ruggeri, G. *Polym. Int.***2008**, *57*, 805-836.
- "Flame retarded polymer layered silicate nanocomposites: a review of commercial and open literature systems" Morgan, A. B. *Polym. Adv. Technol.***2006**, *17*, 206-217.

- "Polymer nanotechnology: Nanocomposites" Paul, D. R.; Robeson, L. M. *Polymer* **2008**, *49*, 3187-3204.
- "Processing of nanographene platelets (NGPs) and NGP nanocomposites: a review" Jang, B. Z.; Zhamu, A. J. Mater. Sci. 2008, 43, 5092-5101.
- "Toxicity Evaluation for Safer Use of Nanomaterials: Recent Achievements and Technical Challenges" Hussain, S. M.; Braydich-Stolle, L. K.; Schrand, A. M.; Murdock, R. C.; Yu, K. O.; Mattie, D. M.; Schlager, J. J.; Terrones, M. *Adv. Mater.* **2009**, *21*, 1549-1559.
- "A review and analysis of electrical percolation in carbon nanotube polymer composites" Bauhofer, W.; Kovacs, J. Z. *Composites Science and Technology***2009**, *69*, 1486-1498.
- "An assessment of the science and technology of carbon nanotube-based fibers and composites" Chou, T-W.; Gao, L.; Thostenson, E. T.; Zhang, Z.; Byun, J-H. *Composites Science and Technology***2010**, *70*, 1-19.
- "Assessing the strengths and weaknesses of various types of pre-treatments of carbon nanotubes on the properties of polymer/carbon nanotubes composites: A critical review" Bose, S.; Khare, R. A; Moldenaers, P. *Polymer***2010**, *51*, 975-993.
- "Recent Advances in Research on Carbon Nanotube-Polymer Composites" Byrne, M. T.; Gun'ko, Y. K. *Adv. Mater.***2010**, *22*, 1672-1688.
- "Carbon nanotube-based hierarchical composites: a review" Qian, H.; Greenhalgh, E. S.; Shaffer, M. S. P.; Bismarck, A. *J. Mater. Chem.***2010**, *20*, 4751-4762.
- "Current issues in research on structure-property relationships in polymer nanocomposites" Jancar, J.; Douglas, J. F.; Starr, F. W.; Kumar, S. K.; Cassagnau, P.; Lesser, A. J.; Sternstein, S. S.; Buehler, M. J. *Polymer***2010**, *51*, 3321-3343.
- "Polymer/layered silicate (clay) nanocomposites: An overview of flame retardancy" Kiliaris, P.; Papaspyrides, C. D. *Progress in Polymer Science***2010**, *35*, 902-958.
- "Graphene/Polymer Nanocomposites" Kim, H.; Abdala, A. A.; Macosko, C. W. *Macromolecules* **2010**, *43*, 6515-6530.
- "Debunking Some Misconceptions about Nanotoxicology" Warheit, D. B. *Nano Letters***2010**, *10*, 4777-4782.

Flame Retardant References:

"A review of current flame retardant systems for epoxy resins" Weil, E. D.; Levchik, S. *J. Fire. Sci.***2004**, 22, 25-40.

- "Commercial Flame Retardancy of Thermoplastic Polyesters A Review." Weil, E. D.; Levchik, S. *J. Fire Sci.***2004**, *22*, 339-350.
- "Commercial Flame Retardancy of Unsaturated Polyester and Vinyl Resins: Review" Weil, E. D.; Levchik, S. *J. Fire Sci.***2004**, *22*, 339-350.
- "Thermal decomposition, combustion and fire-retardancy of polyurethanes a review of the recent literature" Levchik, S. V.; Weil, E. D. *Polym. Int.***2004**, *53*, 1585-1610.
- "Thermal decomposition, combustion and flame-retardancy of epoxy resins a review of the recent literature" Levchik, S. V.; Weil, E. D. *Polym. Int.***2004**, *53*, 1901-1929.
- "Recent Advances for Intumescent Polymers" Bourbigot, S.; Le Bras, M.; Duquesne, S.; Rochery, M. *Macromol. Mater. Eng.***2004**, 289, 499-511.
- "New developments in flame retardancy of epoxy resins" Levchik, S.; Piotrowski, A.; Weil, E.; Yao, Q. *Polym. Degrad. Stab.***2005**, 88, 57-62.
- "Developments in flame retardant textiles a review" Horrocks, A. R.; Kandola, B. K.; Davies, P. J.; Zhang, S.; Padbury, S. A. *Polym. Degrad. Stab.***2005**, 88, 3-12.
- "Flammability" Tewarson, A. Chapter 42 in "Physical Properties of Polymers Handbook, Mark J. E. ed. AIP Press, NY 1996. pp 577-604.
- "Overview of recent developments in the flame retardancy of polycarbonates" Levchik, S. V.; Weil, E. D. *Polym. Int.***2005**, *54*, 981-998.
- "Flame and Smoke Retardants in Vinyl Chloride Polymers Commercial Usage and Current Developments" Weil, E. D.; Levchik, S.; Moy, P. J. Fire Sci. 2006, 24, 211-236.
- "Thermal decomposition, combustion and fire-retardancy of polyurethanes a review of the recent literature" Levchik, S. V.; Weil, E. D. *Polym. Int.***2004**, *53*, 1585-1610.
- "A review of flame retardant polypropylene fibres" Zhang, S.; Horrocks, A. R. *Prog. Polym. Sci.* **2003**, 28, 1517-1438.
- "A Review of Recent Progress in Phosphorus-based Flame Retardants" Levchik, S. V.; Weil, E. D. *J. Fire Sci.***2006**, *24*, 345-364.
- "Flame retarded polymer layered silicate nanocomposites: a review of commercial and open literature systems" Morgan, A. B. *Polym. Adv. Technol.***2006**, *17*, 206-217.
- "Flame Retardants for Polystyrenes in Commercial Use or Development" Weil, E. D.; Levchik, S. V. *J. Fire Sci.***2007**, *25*, 241-264.

- "Fire retardant polymers: recent developments and opportunities" Bourbigot, S.; Duquesne, S. *J. Mater. Chem.***2007**, *17*, 2283-2300.
- "Flame Retardants in Commercial Use or Development for Polyolefins" Weil, E. D.; Levchik, S. V. *J. Fire Sci.***2008**, *26*, 5-42.
- "New Developments in flame retardancy of styrene thermoplastics and foams" Levchik, S. V.; Weil, E. D. *Polym. Int.***2008**, *57*, 431-448.
- "Flame Retardants in Commercial Use or Development for Textiles" Weil, E. D.; Levchik, S. V. *J. Fire Sci.***2008**, *26*, 243-281.
- "Combined Fire Retardant and Wood Preservative Treatments for Outdoor Wood Applications A Review of the Literature" Marney, D.C.O.; Russell, L.J. *Fire Technology***2008**, *44*, 1 14
- "Zinc borates as multifunctional polymer additives" Shen, K. K.; Kochesfahani, S.; Jouffret, F. *Polym. Adv. Technol.***2008**, *19*, 469-474.
- "Ignition, Combustion, Toxicity, and Fire Retardancy of Polyurethane Foams: A Comprehensive Review" Singh, H.; Jain, A. K. J. App. Polym. Sci. 2009, 111, 1115-1143.
- "Fire Properties of Polymer Composite Materials" Eds. Mouritz, A. P.; Gibson, A. G. Springer-Verlag, TheNetherlands, 2006. ISBN 978-1-4020-5355-9.
- "Flame retardancy of silicone-based materials" Hamdani, S.; Longuet, C.; Perrin, D.; Lopezcuesta, J-M.; Ganachaud, F. *Polym. Degrad. Stab.*, **2009**, *94*, 465-495.
- "A Review of Transition Metal-Based Flame Retardants: Transition-Metal Oxide/Salts, and Complexes" Morgan, A. B. *ACS Symposium Series* 1013 Fire and Polymers V: Materials and Concepts for Fire Retardancy2009, Oxford University Press, pp 312-328.
- "SFPE Handbook of Fire Protection Engineering" 4th Edition, Eds. DiNenno, P. J.; Drysdale, D.; Beyler, C. L.; Walton, W. D.; Custer, R. L. P.; Hall, J. R.; Watts, J. M. National Fire Protection Association, Quincy, MA, 2008. ISBN 978-0-87765-821-4.
- "Flame Retardants for Plastics and Textiles: Practical Applications" Weil, E. D.; Levchik, S. V. Hanser Publishers, Cincinnati, OH 2009, ISBN 978-1-56990-454-1.
- "A review on flame retardant technology in China. Part I: development of flame retardants" Chen, L.; Wang, Y-Z. *Polym. Adv. Technol.***2010**, *21*, 1-26.
- Fire Retardancy of Polymeric Materials, 2nd Edition. Eds. Wilkie, C. A.; Morgan A. B. December 2009 (2010 publishing date), Taylor and Francis. Boca Raton, FL ISBN 978-1-4200-8399-6.

"Polymer/layered silicate (clay) nanocomposites: An overview of flame retardancy" Kiliaris, P.; Papaspyrides, C. D. *Progress in Polymer Science***2010**, *35*, 902-958.

"The fire retardant behavior of huntite and hydromagnesite – A review" Hollingbery, L. A.; Hull, T. R. *Polym. Degrad. Stab.***2010**, *95*, 2213-2225.

