

Trade This, Trade That

Chaco Culture National Historical Park Quarter Grades Two and Three



OBJECTIVE

Students will demonstrate an understanding of trading.



SUBJECT AREA CONNECTIONS

Social Studies



SUMMARY

- 1. Display and examine the Chaco Culture National Historical Park quarter design. Locate this site in New Mexico on a class map. As background information, explain to the students that the United States Mint began to issue the quarters in the America the Beautiful Quarters® Program in 2010. By the time the program ends in 2021, there will be a total of 56 designs on the back of the coin. Each design will focus on a different national site—one from each state, territory, and the District of Columbia.
- 2. Demonstrate trading for the students. Read the students a text on trading. Describe trading as an exchange of one thing for another. Tell the students that before there was money, people in the past used to trade in order to get the goods that they needed. Discuss what things may have been traded and what may have been needed back then and record them on a class chart.
- 3. Tell the students that the Chacoan people traded and bartered as a means of acquiring what they needed.
- 4. Introduce the students to the "Trade Me This, Trade Me That" worksheets. Explain to them that they are going to use the things on their worksheet to trade with others to get the goods they need based on the description on the worksheet. Discuss whether each student was able to obtain the goods that they needed and how it felt to trade instead of using modern methods to get the goods they needed,



ASSESSMENT

- Take anecdotal notes about the students' participation in class discussions.
- Evaluate the students' worksheets for understanding of the lesson objectives.



Trade This, Trade That



RESOURCES

- "Chaco Culture Historical Park Quarter" page
- Three "Trade Me This, Trade Me That" worksheets
- National Park Service: www.nps.gov
- Chaco Culture Historical Park: www.nps.gov/chcu
- America the Beautiful Quarters® Program: www.usmint.gov/kids/teachers/lesson-Plans/atb/



Name __

Trade Me This, Trade Me That Homework

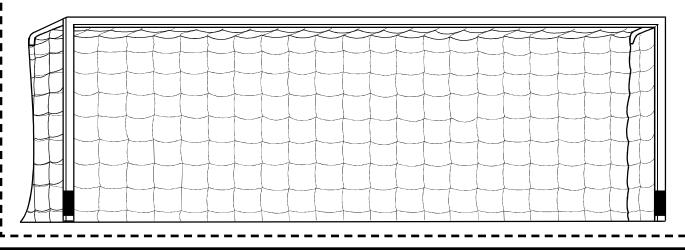
Description: You need to complete your math homework. Trade the following pictures with other students to get the five things you need to complete the assignment.















Name

Trade Me This, Trade Me That Soccer Game


Description: You need to get to your soccer game. Trade the following pictures to get the five things you need to play in your game.












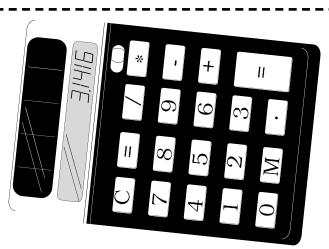


Name_

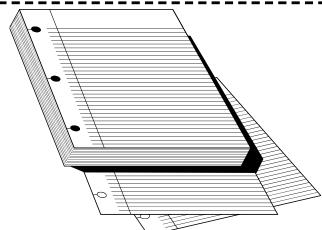
Trade Me This, Trade Me That Dessert

Description: You need to make an ice cream sundae for dessert. Trade the following pictures to get the five things you need to make your sundae.













Chaco Culture National Historical Park Quarter

