

# Clinical Integration in Health Care: A Check Up

Private Initiatives to Improve Health Care Delivery Through Collaboration Among Health Care Providers

Lee B. Sacks, M.D. President Advocate Physician Partners Washington, D.C. May 29, 2008





### **Overview**

- Advocate Physician Partners (APP)
- Goals
- Infrastructure
- Obstacles
- Mechanisms & Incentives to Increase Compliance
- Measures of Success
- Joint Contracting/Exclusivity





### **Advocate Physician Partners**

- Vision: To be the leading care management and managed care contracting organization in Chicagoland
- 7 physician hospital organizations and Advocate's medical groups - financial and clinical integration
- 2,900 Physicians
- 300,000 capitated lives / 700,000 PPO





### Goals

 APP's Clinical Integration Program is a collaborative effort by over 2900 physicians and the eight Advocate hospitals to drive targeted improvements in health care quality and efficiency through our relationship with every major insurance plan offered in the Chicago metropolitan area, thus uniting payer, employer, patients, and physicians in a single program to improve outcomes.





### **APP Infrastructure**

- 154 FTE's
- \$24 Million Admin Expenses (2007)
- Databases / Patient Registries
- Governance



### **APP Infrastructure Support for CI**

- Medical Directors
  - Each of 7 PHOs
  - QI Committee Chair
  - Senior Medical Director
- CI Director 1 FTE
- Analyst 1 FTE
- Quality staff 6 FTE
- Pharmacist 2 FTE





### **APP Infrastructure Support for CI**

- Provider Relations staff 13 FTE
- Data support staff 3.5 FTE
- Also contracting, finance and administrative support
- For CI only
  - \$1.65 M/year in salaries and benefits
  - 18.5 FTE's





### **Obstacles**

- Incomplete Data: Health Plans
  - Technical Issues
  - HIPAA
- Disease Management "Carve Outs"
- Health Plan Disintermediation
- Antitrust Review

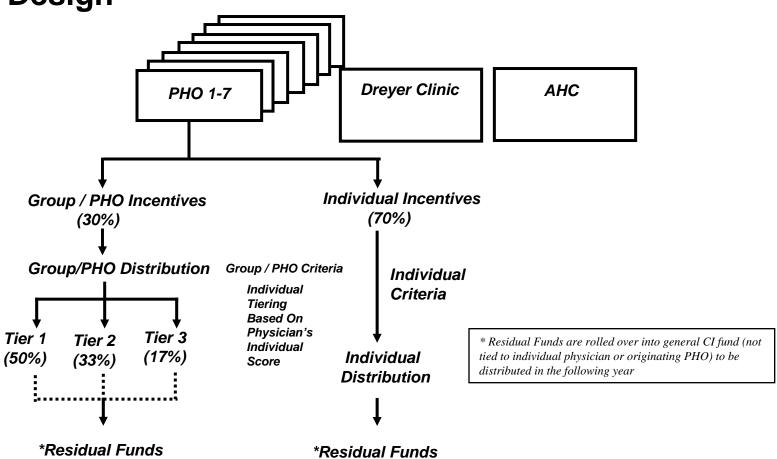


# Mechanisms to Increase Compliance

- APP QI/Credentials Committee
- Membership Criteria
- Peer Pressure / Local Medical Director
- Mandatory Provider Education/CME
- Physician's Office Staff Training
- Financial Incentives / Report Cards



### Advocate Physician Partners Incentive Fund Design





### **Measures of Success**

- Clinical Outcomes
- Patient Safety
- Medical & Technological Infrastructure
- Efficiency
- Patient Satisfaction





Reporting
the 2007
Clinical
Integration
Results

The 2008 Value Report

# Advocate Physician Partners

Benefits from Clinical Integration

To obtain a copy of the 2008 Value Report, go to

www.advocatehealth.com/app

or call 1.800.3ADVOCATE (1.800.323.8622)





### 2007 Results Compared to "Best State" NCQA - Commercial

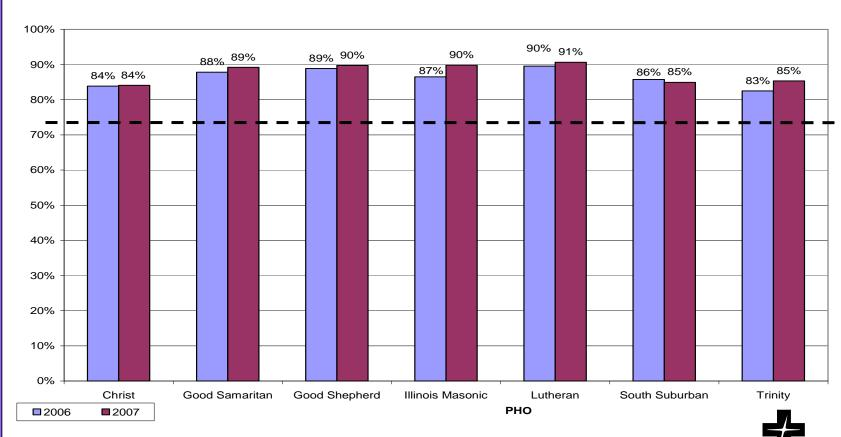
		. AHC	Dreyer	APPALL	NCQA
Measure	Overall PHO*				
DB Hgbalc	86.7%	89.8%	<i>95.6</i> %	90.7%	92.5%
DB Hgbalc <7	46.8%	45.4%	<i>57.9%</i>	<i>50.4%</i>	48.2%
DB Hgbalc >9	23.9%	<i>134</i> %	<i>12.3</i> %	<i>17.0%</i>	< 20.5%
DBLDL	85.0%	881%	<i>92.1%</i>	88.3%	88.1%
DBLDL<100	<i>5</i> 68%	49.8%	<i>56.9%</i>	<i>55.0%</i>	49.2%
DB Eye Exam	65.1%	<i>55.9%</i>	55.5%	<i>59.2%</i>	73.2%
DB Nephropathy	<i>70.7%</i>	<i>85.7%</i>	<i>82.8%</i>	<i>79.0%</i>	85.4%
DB<140/90mm/Hg	<i>67.9%</i>	<i>55.3%</i>	<i>81.2%</i>	<i>69.4%</i>	<b>70.7%</b>
DB<130/80mm/Hg	41.8%	264%	<i>52.9%</i>	41.7%	42.2%





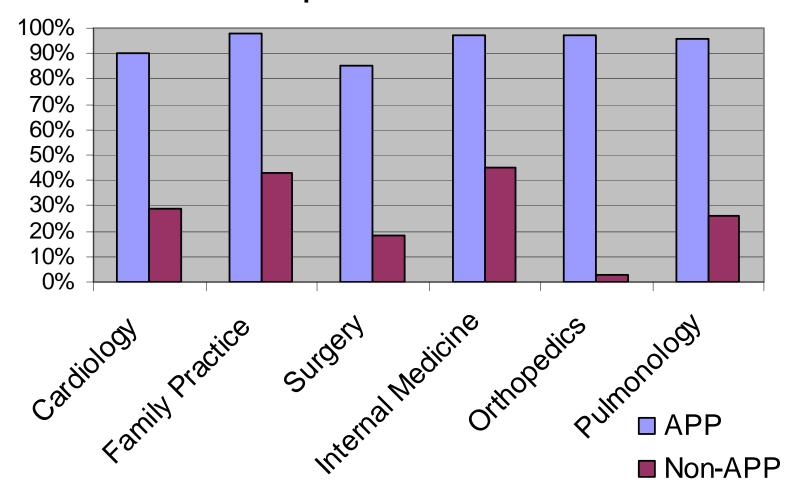
### Percent of Claims by EDI

**EDI Claims** 





#### Adoption of eICU - 2007





### **Joint Contracting & Non-Exclusivity**

- Joint contracting is <u>essential</u> for APP to achieve its great results
  - Same measures across all payers
  - Common procedures at practice level for all contracted plans
  - Same network for all payers
  - Stable networks
  - Efficiency in credentialing
- APP is non-exclusive





Reporting
the 2007
Clinical
Integration
Results

The 2008 Value Report

# Advocate Physician Partners

Benefits from Clinical Integration

To obtain a copy of the 2008 Value Report, go to

www.advocatehealth.com/app

or call 1.800.3ADVOCATE (1.800.323.8622)

