

Recovery

Program Performance Report

April 2010



April 2010 Recovery – Program Performance Report

			Actual as of
Program	Metric	Program Target	April 30, 2010
7(a)	Recovery Loans Approved, (\$) 1	\$14,400,000,000	\$14,335,060,735
	Jobs Created/ Retained, Estimated ²	509,250	536,829
504	Recovery Loans Approved, (\$)1	\$5,500,000,000	\$5,241,447,000
	Jobs Created/ Retained, Estimated ²	109,250	97,343
ARC	Loans Approved (\$)	\$335,000,000	\$237,398,423
	Jobs Created/ Retained, Estimated	55,500	54,595
Microloans	Loans Approved by Microlenders (\$)	\$32,300,000	\$2,238,938
	Jobs Created/Retained, Estimated ²	9,800	445
Surety Bonds	Bid Bonds Issued Over \$2M, \$	\$114,000,000	\$319,031,000
	Final Bonds Issued Over \$2M, \$	\$33,000,000	\$88,031,000
	Jobs Created/ Retained, Estimated 4	220	407

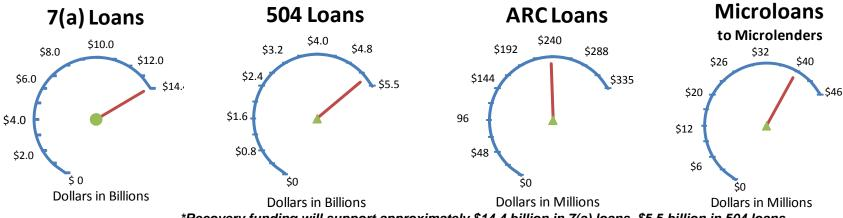
The Recovery Act period is from Feb. 17, 2009 to Sept. 30, 2010

Recovery loans include loans funded by the Recovery Act and subsequent extensions

Footnotes :

- 1 This is the total gross loan value approved. Typically, due to cancellations and loan size reductions, 15 – 20% of gross approval s are not disbursed. Funding associated with cancelled loans is made available to approve new loans.
- 2 Data is self-reported by the borrower and appears in the SBA loan application form.
- Microlenders have two years from date of their loan approval to make loans to Microborrowers.
- 1 Data is calculated using historical ratios. The surety bond application form is being revised to collect this information from the applicant.

Program-to-Date Recovery Loans Approved out of Total Recovery Loan Approvals Available*



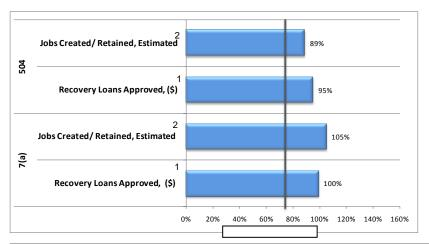
*Recovery funding will support approximately \$14.4 billion in 7(a) loans, \$5.5 billion in 504 loans,

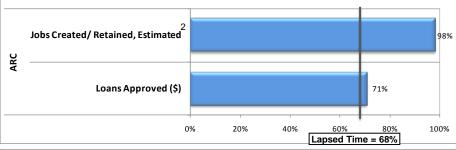
\$335 million in ARC loans, and \$46 million in loans to Microlenders.

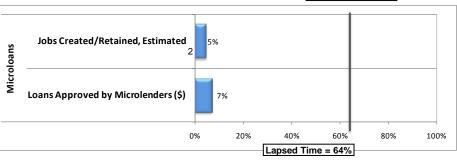


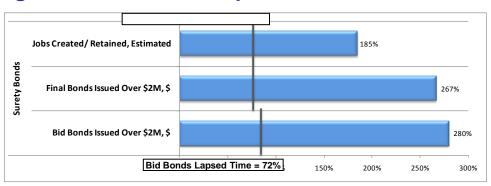
April 2010 Recovery – Program Performance Report

Percent* of Recovery Program Targets Achieved as of April 30, 2010









- * The government-wide Recovery Act period is from February 17, 2009 to September 30, 2010. However, certain programs were not available until a later date. Thus, the lapsed time refers to the period between the program start date and the end of the Recovery Act period. The program start dates are:
 - 7(a) & 504: February 17th, 2009
 - Surety Bid Bonds: March 27th, 2009
 - Surety Final Bonds: June 27th, 2009
 - •Companies use bid bonds when they bid on contracts and use final bonds for contracts awarded. As a result, issuance of Final bonds lag Bid bonds.
 - ARC : June 15th, 2009
 - Microloans: July 31st, 2009

Footnotes:

- 1 This is the total gross loan value approved. Typically, due to cancellations and loan size reductions, 15 20% of gross approval value does not get disbursed.
- 2 Data is self-reported by the borrower and appears in the SBA loan application form.
- 3 Data is calculated using historical ratios. The surety bond application form is being revised to collect this information from the applicant.