

Background and Overview of the Women's Health Initiative

The Women's Health Initiative (WHI) represents:

- A landmark in women's health research, which was mandated by Congress in 1991 and was launched operationally in 1992.
- The largest, most definitive long-term study of postmenopausal women's health ever undertaken in the United States.
- A multi-million dollar, 15-year project, sponsored by the National Heart, Lung, and Blood Institute (NHLBI) of the National Institutes of Health (NIH).
- Over 161,000 postmenopausal women enrolled at 40 clinical centers across the nation.
- A Clinical Trial and Observational Study that addresses inequities in women's health research and focuses on major causes of death and disability in postmenopausal women.
- Participation of women from racial/ethnic minority groups in proportion to their representation in the general population.
- Findings that provide practical information to women and their physicians about the effects of hormone therapy, dietary patterns, and calcium/vitamin D supplementation in the prevention of chronic diseases.





Women's Health Initiative Enrollment

Hormone Therapy (HT)	27,347
Dietary Modification (DM)	48,835
Calcium/Vitamin D (CaD)	36,282
Clinical Trial (CT) Total*	68,132
Observational Study (OS)	93,676
WHI TOTAL	161,808

^{*}Reflects total HT/DM overlap of 8050; HT and DM participants are invited to join the CaD at their first annual visit.

Age Distribution by WHI Study Component

Age (years)	Hormone Therapy	Dietary Modification	Calcium and Vitamin D	Clinical Trial	Observational Study
50-54	3,425	6,961	5,153	9,188	12,381
55-59	5,413	11,037	8,269	14,661	17,329
60-69	12,360	22,715	16,519	31,389	41,200
70-79	6,154	8,122	6,341	12,894	22,766



Race/Ethnicity by WHI Study Component

Racial/Ethnic Group	Hormone Therapy	Dietary Modification	Calcium and Vitamin D	Clinical Trial	Observational Study
American Indian/ Alaska Native	130	202	149	292	421
Asian/Pacific Islander	527	1,105	721	1,519	2,671
Black/African American	2,738	5,262	3,315	6,983	7,635
Hispanic/Latina	1,537	1,845	1,502	2,875	3,609
White	22,030	39,762	30,155	55,525	78,016
Unknown	385	659	440	938	1,324





A New Era in Women's Health: The Women's Health Initiative

Historically, research on women's health lagged far behind health studies in men. In response to the crucial need for the involvement of women in medical research, the NIH in 1990 established the Office of Research on Women's Health (ORWH). The earliest undertakings of the ORWH included the development of a research agenda to identify and address gaps in scientific knowledge of women's health and to strengthen and revitalize already existing NIH guidelines and policies for the inclusion of women and minorities in clinical studies.

At the same time, research on the major causes of morbidity and mortality in postmenopausal women was identified as an important gap in health research. Many of the largest studies of heart disease did not include women, despite the fact that heart disease is the number one cause of death in women overall. These studies were aimed at prevention of early heart attacks and were thus focused on men, in whom heart disease manifests approximately ten years earlier than women. With the growing scientific interest in research on women's health, Dr. Bernadine Healy, then director of the NIH, launched the WHI in April 1991.







How was the WHI conducted?

The WHI had two study components: a randomized, controlled clinical trial and an observational study.

The **Clinical Trial** (CT) enrolled 68,132 postmenopausal women between the ages of 50-79. The CT has three separate components, and eligible women could join one, two, or all three of these components:

- Dietary Modification Trial (DM): The DM component evaluated the effect of a low-fat, high fruit, vegetable and grain diet on the prevention of breast and colorectal cancer and heart disease. DM participants followed either their usual dietary pattern or a low-fat dietary program. 48,835 women enrolled in this component.
- Calcium and Vitamin D Supplementation Trial (CaD): Women who were already
 enrolled in the Clinical Trial could join the CaD component 1 to 2 years later. The CaD
 evaluated the effect of calcium and vitamin D supplementation on the prevention of
 osteoporosis-related fractures and colorectal cancer. The 36,282 women in this
 component took calcium and vitamin D pills or a placebo.
- Hormone Therapy Trials (HT): This component involved two separate trials of hormone therapy for women who had an intact uterus (Estrogen plus Progestin Trial) or a previous hysterectomy (Estrogen Alone Trial) when they joined the WHI. The HT examined the effects of hormone therapy on the prevention of heart disease and osteoporosis and any associated risk for breast cancer. Women participating in this component took hormone pills or a placebo (inactive pill). A total of 27,347 women enrolled in this component. The interventions in both trials were stopped early, although participants continued to provide information about their health. The 2002 findings from the Estrogen plus Progestin Trial and the 2004 findings from the Estrogen Alone Trial reverberated throughout the world and changed health care practice for postmenopausal women.

The **Observational Study** (OS) tracked the medical history and health habits of 93,676 women who were not receiving a WHI intervention. The OS examined the relationship between lifestyle, health and risk factors and specific disease outcomes.

Recruitment for the WHI was carried out at 40 clinical centers across the United States between 1993 and 1998. The WHI Clinical Coordinating Center was at Fred Hutchinson Cancer Research Center in Seattle, WA. Women who chose to "be part of the answer" and join the WHI were followed for 8 to 12 years. Study participants had the personal satisfaction of knowing that they contributed to knowledge benefiting the health of women for generations to come.

All WHI study components ended March 31, 2005, although most participants have agreed to be followed for an additional 5 years, through 2010, in the WHI Extension Study.



Why WHI?

The WHI is focusing on the major causes of death and disability in postmenopausal women. The overall goal of WHI is to reduce coronary heart disease, breast and colorectal cancer, and osteoporotic fractures among postmenopausal women via prevention strategies and risk factor identification.

Scientific knowledge about preventing and treating of heart disease, breast and colorectal cancer, and fractures from osteoporosis in postmenopausal women has been insufficient. Research findings about successful prevention strategies for these conditions, the primary outcomes of the WHI, have major public health implications when one considers the following health statistics:

HEART DISEASE:

- Leading cause of death in postmenopausal women.
- Over 240,000 women die of heart attacks each year.
- Approximately half of all coronary deaths each year occur in women.
- Occurs 10 years later in women, but once heart disease develops, the prognosis may be worse for women than for men
- Long-term clinical trials on hormone replacement therapy and risk of coronary heart disease among women have been lacking.

BREAST CANCER:

- Most common cancer in U.S. women; 1 in 8 women will develop breast cancer in their lifetime
- 2nd leading cause of cancer deaths in U.S. women; over 46,000 women die of breast cancer each year.
- Cause is still unknown, and about two-thirds of breast cancers are not associated with a known risk factor
- Inconclusive data on dietary fat intake and breast cancer.
- Inconsistent data on hormones and breast cancer risk.




COLORECTAL CANCER:

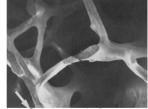
- Third most common cancer in U.S. women with over 70,000 cases diagnosed each year.
- Third leading cause of cancer deaths in U.S. women; over 28,000 women die of colorectal cancer each year.
- Observational studies have suggested higher calcium and Vitamin D intake may decrease risk of colorectal cancer, however limited trial data are available.
- Mortality rates increase with age
- Prevention relies primarily on early detection

OSTEOPOROSIS:

- One-sixth of all women will have a hip fracture during their lifetime.
- Hospitalized hip fracture has up to a 30% mortality rate
- Osteoporotic fractures contribute to increased disability and lessen the quality of life in older women.
- Hip fractures are more common than the combined risk of breast, uterine, and ovarian cancer.
- Fractures occur more frequently in women than men (3-4 times more) in those over 50 years of age.
- Limited trial data have been available for women on effect of calcium and Vitamin D on fracture risk.



Normal Bone




Osteoporotic Bone

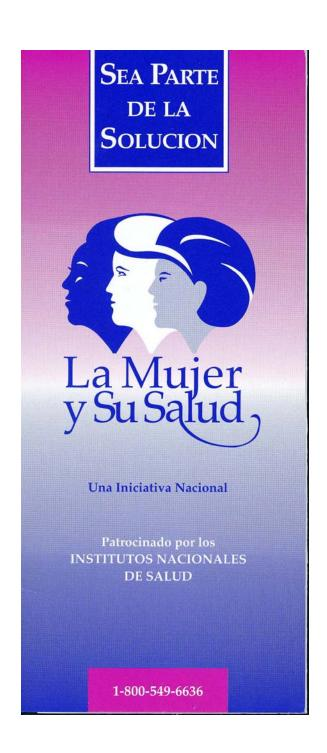
STROKE:

- About 3 million women in the U.S. today are stroke survivors; over 100,000 women die each year of stroke.
- Because women live longer than men, more women than men die of stroke each year –
 of every 5 deaths from stroke, 2 are in men and 3 are in women.
- One-fourth of women who have an initial stroke die within a year.
- Risk factors for stroke are similar to those for heart disease, including high blood pressure, smoking, and diabetes.



WHI Recruitment Brochures







WHI Timeline

ine	
October 199 WHI Clinical	2 Coordinating Center named
March 1993 Vanguard Cli	nical Centers (1 st 16 study centers) named
	993 Trial (Dietary Modification/Hormone Therapy pant randomized
	1994 Centers (2 nd 24 study centers) named ational Study participant enrolled
June 1995 First Calcium	and Vitamin D Trial participant randomized
August 1998 Last Dietary I	B Modification Trial participant randomized
September 1 Last Hormon	1998 e Therapy Trials participant randomized
December 1 Last Observa	998 ational Study participant enrolled
September 2 Last Calcium	2000 and Vitamin D Trial participant randomized
July 2002 Estrogen plu	s Progestin Trial study pills stopped
March 2004 Estrogen Alo	ne Trial study pills stopped
March 2005 Close-Out vis	sits ended
April 2005 WHI Extensi	on Study began
	006 ings from the Dietary and Calcium and Vitaminge released



WHI Dietary Modification Trial



WHAT WAS THE PURPOSE OF THE DIETARY MODIFICATION TRIAL (DM)?

The DM researched the effect of a low-fat, high fruit, vegetable and grain diet on breast cancer, colorectal cancer and heart disease in postmenopausal women.

WHO PARTICIPATED IN THE DM?

48,835 postmenopausal women of multiple races and ethnicities and varying ages participated in the DM.

HOW WAS THE DM CONDUCTED

The DM was a randomized controlled clinical trial, the most rigorous of research designs and often referred to as the gold standard.

Participants were randomly assigned to one of two treatment groups for follow-up:

- Comparison
- Dietary change

WHAT WAS REQUIRED OF THE COMPARISON GROUP?

Comparison group participants maintained their usual eating habits and received standard nutrition information (US Dietary Guidelines).

Why have a comparison group?

- To compare the number of cases of breast cancer, colorectal cancer, heart disease against the number in the Dietary Change group (the intervention group).
- To account for gradual diet changes that women may make for reasons not related to the DM intervention.

WHAT WAS REQUIRED OF THE DIETARY CHANGE GROUP?

Women in the dietary change group were asked to decrease their fat intake to 20 percent of their total daily calories; increase fruits and vegetables combined to five or more servings per day; and increase grains to six or more servings per day.



Dietary Change participants learned how to change their eating habits by:

- Attending group sessions. They met in groups of 8-15 women 18 times during the first year and four times annually thereafter. These groups were led by registered dietitians or nutritionists.
- <u>Self-monitoring</u> their intake of fat, fruits, vegetables, and grains.
 Self-monitoring is a well documented aid in changing behaviors and maintaining the changes.



HOW WERE DM PARTICIPANTS FOLLOWED UP?

Participants in both the Comparison and Dietary Change groups were followed for 8 years on average.

- <u>Physical exams</u> were conducted annually and health information updates collected every six months.
- <u>Blood samples</u> were collected from everyone at the start of the study (baseline) and the first year. At the 3rd, 6th, and 9th years, blood samples were collected from a subsample that included the same women each year (a cohort).
- <u>Dietary intake information</u> was collected from all participants at the start of the trial (baseline) and at year 1. After year 1, each woman's dietary intake was assessed every three years. (Dietary information was collected mostly by a food frequency questionnaire that had questions about a woman's eating habits for the previous three months. Some women also completed a four-day food record or 24-hour telephone recall.)
- Staff and investigators were uninformed about (blinded to) treatment assignment when follow-up information was being collected.

WHAT HAVE WE LEARNED ABOUT HOW THE WOMEN CHANGED THEIR EATING HABITS?

Sources of Dietary Fat

At the start of the DM, the major sources of fat intake in both the Comparison and Dietary Change groups were added fats (23% of fat intake), meats (19% of fat intake), desserts (10% of fat intake), milk and cheese (8% of fat intake), mixed dishes (8% of fat intake), and high-fat breads and salty snacks (5% of fat intake) [Patterson et al. J Am Diet Assoc. 2003;103:454-460.].



After the first year:

Sources of fat in the Comparison Group did not change.

The major sources of fat changed in the Dietary Change group. At the start of the trial, added fats were the major source of fat intake. After the first year, added fats the second major source (tied with mixed dishes). Fat on meats became the highest source of fat.

- Added fats decreased the most, by 78% (new total: 5%). Women ate less butter, margarine, oil, mayonnaise, salad dressing, peanut butter and nuts, and quacamole
- Fat on meats decreased by 49% (new total, the highest source of fat intake: 10%). Women ate leaner cuts of meat, less fatty types of meats, trimmed fats, or removed skin from poultry
- <u>Fat from desserts decreased by 86% (new total: 1%)</u>. Women ate fewer cakes, cookies, pastries, and pies, and less ice cream and chocolate, or chose lower fat versions.
- Fat from milk and cheese decreased by 61% (new total: 3%). Women consumed less milk or dairy or chose lower fat milks and cheeses.
- <u>Fat from mixed dishes decreased by 38% (new total: 5%).</u> Women consumed fewer mixed dishes or chose lower fat mixed dishes.
- <u>Fat from high-fat breads and salty snacks by 70% (new total: 1%).</u> Women ate fewer crackers, chips, popcorn, biscuits, fried potatoes, and waffles and pancakes, or chose lower fat versions.





Adherence to the Low-Fat Dietary Pattern

Dietary change can be achieved and maintained [WHI Study Group. J Am Diet Assoc. 2004;104:654-658.].

- At the end of the first year, women in the Dietary Change group compared to those in the Comparison group reported consuming on average:
 - 10.9% less energy from fat per day
 - 1.2 more fruit/vegetable servings per day
 - 0.8 more grain/servings per day
- At the end of the fifth year, mid-way through the DM, women in the Dietary Change group compared to those in the Comparison group reported consuming on average:
 - 9.0% less energy from fat per day
 - 1.3 more fruit/vegetable servings per day
 - 0.5 more grain/servings per day

Factors associated with adherence for the Dietary Change Group

Dietary change and maintaining change was most strongly associated with attending group sessions and self-monitoring food intake. [WHI Study Group. J Am Diet Assoc. 2004;104:654-658.]

- 74% monitored their own intake of fat, fruit, vegetable, and grain servings during the first year of intervention, and many continued to use a variety of monitoring aids throughout the DM. [Mossavar-Rahmani, et al. J Am Diet Assoc. 2004;104:76-85.]
- Women who reported better physical functioning, general health, and mental health (e.g., better psychological well-being and less anxiety), at the beginning of the trial followed the low-fat diet more closely during the first year. They also attended more sessions and selfmonitored more. [Tinker, et. al. J Am Diet Assoc. 2002;102:789-794,799-800.]
- Having additional contacts with a nutritionist helped some women further lower their fat intake. [Bowen, et al. J Am Diet Assoc. 2002;102:1631-1637.]

WHAT ARE THE FINDINGS FROM THE DM?

The results will be published in February 2006.



WHERE CAN PEOPLE FIND INFORMATION ON NUTRITION AND CURRENT DIETARY RECOMMENDATIONS?

Individual

An individual's personal health care provider, including a registered dietitian, can offer guidance about a dietary pattern that is right for the individual.

- The American Dietetic Association (http://www.eatright.org) is the nation's largest organization of food and nutrition professionals.
 - Consumer Hotline: 1-800-366-1655 offers brief pre-recorded nutrition messages or help finding a registered dietitian in one's local area.
- Additional food and nutrition information. The U.S. government has many health-related resources. For example, the www.healthierus.gov website offers information about a variety of nutrition topics such as healthy eating, food label reading, the USDA Dietary Guidelines for Americans 2005, and the 5 A Day for Better Health program.
- Information on achieving and maintaining a healthy weight, the DASH Eating Plan to reduce blood pressure, and cholesterol lowering can be found on the NHLBI Website at www.nhlbi.nih.gov.



WHI Calcium/Vitamin D Supplementation Trial



WHAT WAS THE PURPOSE OF THE CALCIUM AND VITAMIN D TRIAL (CaD)?

The CaD tested whether calcium and vitamin D supplements reduce the risk of hip and other bone fractures and colorectal cancer in postmenopausal women.

Previous research on calcium and vitamin D and its effect on bone fractures is limited. Past research in this area is observational or focused

primarily on bone mass or bone density. The WHI CaD studied osteoporosis-related hip fractures, because hip fractures are the major cause of disability from osteoporosis.

Observational studies also suggest that increased calcium and vitamin D intake may decrease the risk of colorectal cancer, however limited trial data exists.

HOW WAS THE CaD CONDUCTED?

Eligible women in the hormone replacement therapy and/or the dietary modification clinical trials were invited to also join the CaD at their first and second annual visits.

A total of 36,282 postmenopausal women between the ages of 50 and 79 years were randomized to receive calcium and vitamin D supplements or inactive placebos each day.

Two study pills were taken each day—one in the morning and one in the evening, with meals. Participants could choose to take their study pills as either chewable, peppermint-flavored tablets or pills that could be swallowed.

Women who were already taking calcium supplements were able to continue taking them.

Women were followed for 7 to 10 years for this part of the WHI. Participants had clinic contacts every six months, and an independent Data and Safety Monitoring Board reviewed WHI study data for all parts of WHI, including the CaD, every 6 months to ensure participants' safety.

WHY WAS VITAMIN D COMBINED WITH CALCIUM?

Vitamin D has been show to increase the availability and absorption of calcium in the body.

WHAT ARE THE FINDINGS FROM THE CaD?

The results will be published in February 2006.



WHAT ARE THE CURRENT RECOMMENDATIONS FOR CALCIUM AND VITAMIN D INTAKE?

For postmenopausal women, the Institute of Medicine, Food and Nutrition Board currently recommends a calcium intake of 1200 mg each day and a vitamin D intake of 400 to 600 International Units (IUs) each day. If this recommended intake cannot be obtained in the diet, then calcium and vitamin D supplementation should be considered.



Hormone Therapy Trials



WHAT WAS THE PURPOSE OF THE HORMONE TRIALS (HT)?

The HT component of the Women's Health Initiative (WHI) tested whether long-term hormone therapy reduced coronary heart disease and osteoporosis-related fractures without increasing breast cancer risk. The effects of hormone therapy on other cardiovascular disease and endometrial cancer were also

evaluated. These trials enabled scientists to assess the balance of benefits and risks of hormone therapy so that health care providers and women could make informed decisions about the use of postmenopausal hormones.

HOW WAS THE HT CONDUCTED?

A total of 27,347 women between the ages of 50 and 79 years joined the HT, which included two separate trials:

- Estrogen plus Progestin Trial: Women with an intact uterus were randomized to receive either estrogen plus progestin or a placebo (inactive pill). Progestin is added to protect women with a uterus from endometrial cancer.
- Estrogen-Alone Trial Women who had a hysterectomy before they joined were randomized to receive either estrogen alone or a placebo.

The plan for the HT involved following participants for 8 to 12 years while they were taking their study pills. Participants had clinic contacts every six months, and an independent Data and Safety Monitoring Board reviewed the HT data every 6 months to ensure participants' safety. Based on this review, the NHLBI halted the trial interventions early—the Estrogen plus Progestin in 2002 and the Estrogen Alone in 2004. The semi-annual reviews of the HT data indicated that for safety and scientific reasons, participants should no longer receive the HT interventions. Participants in both trials continued to be followed every 6 months, even after the interventions were halted, to learn more about how women's health changes after they stop hormone therapy.

WHY DID THE TWO HORMONE THERAPY TRIALS STOP EARLY?

In July 2002, the Estrogen plus Progestin intervention was halted early, after an average of 5.6 years of follow-up, because of an increased risk of heart disease and breast cancer and more harm than benefit overall in the active hormone group. These historic findings have changed health care practice for postmenopausal women throughout the world.

In March 2004, the Estrogen Alone intervention was halted early, after an average of 7.1 years of follow-up, because an increased risk of stroke was found with no benefit for coronary heart



disease. The NHLBI felt that sufficient information was obtained to provide an overall assessment of the risks and benefits of treatment with estrogen alone.

WHERE CAN I LEARN MORE ABOUT THE FINDINGS FROM THE HT?

The primary findings from the WHI Estrogen plus Progestin Trial and Estrogen Alone Trial are available at http://www.whi.org/findings/.

WHY WERE THE HT FINDINGS DIFFERENT FROM EARLIER STUDIES SHOWING POSTMENOPAUSAL HORMONE THERAPY DECREASED HEART DISEASE?

No study had <u>proven</u> that hormone therapy reduces heart attacks. Numerous observational studies were conducted on the effects of hormone therapy on heart disease, suggesting a decreased risk for heart disease or decreased heart disease risk factors, such as LDL cholesterol (the "bad" cholesterol). However, these studies were mostly observational studies where women themselves (or their physicians) chose hormone therapy and were followed over time. Such studies are not considered the gold standard for providing evidence for health care practice. They were not controlled enough to offer definitive answers.

WHY DON'T PEOPLE TALK ABOUT HORMONE REPLACEMENT THERAPY ANYMORE?

Menopausal or postmenopausal hormone therapy are now generally accepted as more accurate terms for what has been described in the past as hormone *replacement* therapy. This clarification reflects the fact that menopause is a natural event, not a disease of hormone absence requiring replacement. In addition, the doses of female hormones used during hormone therapy are generally lower than those produced naturally in premenopausal women, and the WHI has shown that *replacement* of these hormones may not be *therapeutic* for all women.



WHI Observational Study Facts

WHAT WAS THE PURPOSE OF THE OBSERVATIONAL STUDY?

The WHI observational study (OS) had several goals, including:

- To give estimates of the extent to which risk factors, known primarily from studies of men, predict heart disease, cancers and fractures in women;
- To identify "new" factors associated with these and other diseases in women:
- To compare risk factors, presence of disease at the start of the study, and new occurrence of disease during the WHI across all study components; and
- To create a future resource to identify biological indicators of disease, especially substances and factors found in blood.



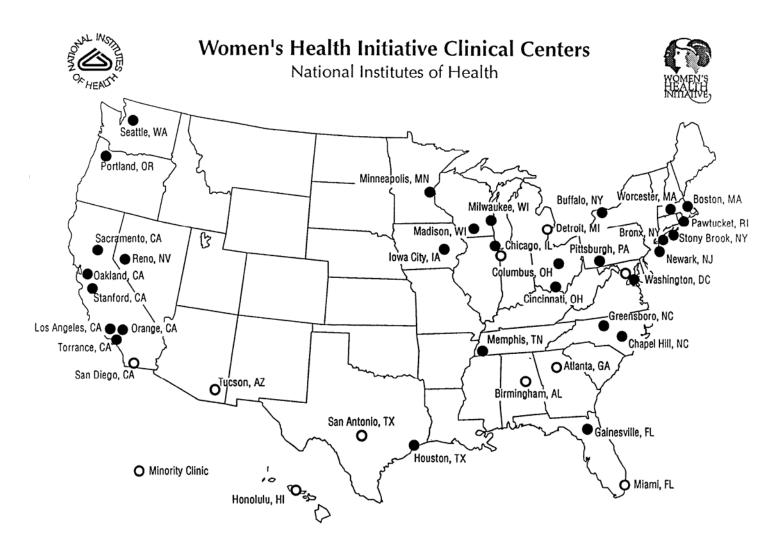
HOW WAS THE OBSERVATIONAL STUDY CONDUCTED?

The observational study enlisted 93,676 postmenopausal women between the ages of 50 and 79 years. The health of OS participants was tracked for 8 to 12 years.

Women who joined this study filled out periodic health forms and also visited the clinic three years after they enrolled in the study. OS participants were not asked to take any medication or change their health habits. The WHI OS did, however, follow a woman's health over a long period of time.

The OS continues to provide information that complements the findings from the Clinical Trial.







WHI Principal Investigator Contacts by State

ALABAMA:

Cora E. Lewis, M.D., M.S.P.H.
Professor of Medicine
Division of Preventive Medicine
University of Alabama at Birmingham
1717 11th Avenue S
Suite 614
Birmingham, AL 35205
(205) 934-6383
clewis @dopm.uab.edu

ARIZONA:

Tamsen Bassford, M.D.
University of Arizona, Health Sciences
Center
Department of Family & Community
Medicine
1415 N. Cherry Avenue, Room 101
Tucson, AZ 85719
(520) 626-0266
bassford @U.Arizona.EDU

Cynthia Thomson, Ph.D., R.D. University of Arizona Arizona Cancer Center 1515 N. Campbell Ave. PO Box 245024 Tucson, AZ 85724 (520) 626-9294 cthomson@u.arizona.edu

CALIFORNIA:

Bette Caan, Dr. P.H. Kaiser Division of Research 2000 Broadway Oakland, CA 94612 (510) 891-3719 bjc@dor.kaiser.org Rowan T. Chlebowski, M.D., Ph.D. Harbor-UCLA Research and Education Institute 1124 W. Carson Street, Building J-3 Torrance, CA 90502-2064 (310) 222-2217 rchlebow@whi.org

F. Allan Hubbell, M.D., M.S.P.H. University of California, Irvine Department of Medicine UCI Medical Center 101 City Drive, Bldg 200, #720 Orange, CA 92868-4076 (714) 456-3291 fahubbel@uci.edu

Howard L. Judd, M.D.
Department of OB/GYN
UCLA School of Medicine
22-177 Center for the Health Sciences
10833 Le Conte Avenue
Los Angeles, CA 90095-1740
(310) 825-9502
hjudd@whi.org

Robert D. Langer, M.D., M.P.H. LaJolla Vanguard Clinical Center Director, Outcomes Research Institute Geisinger Health System - CHRRA 100 N. Academy Ave. Danville, PA 17822-3003 (570) 214-9391 rdlanger@geisinger.edu

John A. Robbins, M.D.
University of California, Davis
Division of General Medicine
PCC, Room 3107
2221 Stockton Boulevard
Sacramento, CA 95817
(916) 734-7004
jarobbins@ucdavis.edu



Marcia L. Stefanick, Ph.D.
Stanford University School of Medicine
Stanford Prevention Research Center
Hoover Pavilion
211 Quarry Road, Room N229
Stanford, CA 94305-5705
(650) 725-5041
Stefanick@stanford.edu

FLORIDA:

Marian C. Limacher, M.D. University of Florida College of Medicine P.O. Box 100277, 1600 SW Archer Road Gainesville, FL 32610-0277 (352) 846-1228 Iimacmc @medicine.ufl.edu

Mary Jo O'Sullivan, M.D.
University of Miami School of Medicine
Department of OB/GYN
P.O. Box 061960 (D-53)
Miami, FL 33101
(305) 243-7364
Mosulliv@obgyn.med.miami.edu

GEORGIA:

Lawrence S. Phillips, M.D. Atlanta Vanguard Clinical Center 125 Clairemont Ave, Suite 320 Decatur, GA 30030 (404) 370-7355 Lawrence.phillips @emory.edu

HAWAII:

T. David Curb, M.D. University of Hawaii 405 N. Kuakini St, STE 1011 Honolulu, HI 96817 (808) 524-4411 jdcurb@phrihawaii.org

ILLINOIS:

Henry R. Black, M.D. Rush Presbyterian-St.Luke's Medical Center 1700 W. Van Buren Street, Suite 470 Chicago, IL 60612 (312) 942-2798 Henry_Black@rush.edu

Linda Van Horn, Ph.D., R.D.
Department of Preventive Medicine
Northwestern University
680 North Lakeshore Drive, Suite 1102
Chicago, IL 60611-4402
(312) 908-8938
Ivanhorn@northwestern.edu

IOWA:

Robert B. Wallace, M.D.
Dept. of Epidemiology
University of Iowa
College of Public Health and Medicine
C21-N GH, 200 Hawkins Drive
Iowa City, IA 52242
(319) 384-5005
Robert-wallace @uiowa.edu

MASSACHUSETTS:

JoAnn Manson, M.D., DrPH Brigham and Women's Hospital 900 Commonwealth Avenue E Boston, MA 02215 (617) 278-0871 jmanson@rics.bwh.harvard.edu

Judith K. Ockene, Ph.D., M.Ed.
Director, Division of Preventive and
Behavioral Medicine
University of Massachusetts Medical School
55 Lake Avenue North, Room S7-755
Worcester, MA 01655
(508) 856-2316
Judith. Ockene @umassmed.edu



MICHIGAN:

Susan L. Hendrix, D.O. Wayne State University Department of OB/GYN 4704 St. Antoine Detroit, MI 48201 (313) 993-4049 shendrix @med.wayne.edu

MINNESOTA:

Karen Margolis, M.D. Berman Center 825 South Eighth Street, Suite 440 Minneapolis, MN 55404 (612) 347-2179 margo006@umn.edu

NEVADA:

Robert Brunner, Ph.D.
Principal Investigtor, WHI
Department of Family and Community
Medicine
University of Nevada School of Medicine
Pennington Medical Building, MS 145
Reno, NV 89557
(775) 784-4906
brunner@unr.edu

NEW JERSEY:

Norman Lasser, M.D., Ph.D. University of Medicine and Dentistry of N.J. Martland Bldg. GB-20 65 Bergen Street Newark, NJ 07107-3001 (973) 972-5544 lassernl@umdnj.edu

NEW YORK:

Dorothy Lane, M.D., M.P.H. State University of NY at Stony Brook Department of Preventive Medicine HSC Level 3, Room 086 Stony Brook, NY 11794-8036 (631) 444-2094 Dorothy.Lane@stonybrook.edu Sylvia Wassertheil-Smoller, Ph.D.
Albert Einstein College of Medicine of
Yeshiva University
Department of Epidemiology and Social
Medicine
Belfer Building, Room 1312
1300 Morris Park Avenue
Bronx, NY 10461
(718) 430-2358
smoller@post.aecom.yu.edu

Jean Wactawski-Wende, Ph.D.
University at Buffalo
Department of Social and Preventive
Medicine
65 Farber Hall
Buffalo, NY 14214
(716) 829-3128
jww@buffalo.edu

NORTH CAROLINA:

Denise Bonds, M.D., M.P.H. Wake Forest University Medical Center Boulevard Winston-Salem, NC 27157-1063 (336) 716-6012 dbonds@wfubmc.edu

Gerardo Heiss, M.D., Ph.D.
Department of Epidemiology
University of North Carolina at Chapel Hill
137 East Franklin Street, Suite 306
Chapel Hill, NC 27514
(919) 962-3253
gerardo_heiss@unc.edu

OHIO:

Margery Gass, M.D.
University of Cincinnati Medical Center,
Holmes Div.
Department of OB/GYN
231 Albert Sabin Way, P.O. Box 670526
Cincinnati, OH 45267-0526
(513) 558-8446
GASSML@UCMAIL.UC.EDU



Rebecca D. Jackson, M.D.
Ohio State University
Department of Internal Medicine
198 McCampbell Hall, 1581 Dodd Drive
Columbus, OH 43210
(614) 292-3800
Jackson-6@medctr.osu.edu

OREGON:

Evelyn Whitlock, M.D. Kaiser Permanente Northwest Division 3800 N. Interstate Avenue Portland, OR 97227-1098 (503) 335-6787 Evelyn.Whitlock@kpchr.org

PENNSYLVANIA:

Lewis Kuller, M.D., Dr.P.H. University of Pittsburgh Dept. of Epidemiology Bellefield Professional Bldg., Room 550 130 North Bellefield Avenue Pittsburgh, PA 15213 (412) 383-1895 KullerL @edc.pitt.edu

RHODE ISLAND:

Annlouise Assaf, Ph.D.
Pawtucket Vanguard Clinical Center
Women's Health Initiative
The Memorial Hospital of Rhode Island
111 Brewster Street
Pawtucket, RI 02860
(860) 732-1258
annlouise_R_assaf@groton.pfizer.com

TENNESSEE:

Karen Johnson, M.D., M.P.H. University of Tennessee, Memphis Department of Preventive Medicine 66 North Pauline, Suite 633 Memphis, TN 38105 (901) 448-5900 kjohnson@utmem.edu

TEXAS:

Robert Brzyski, M.D., Ph.D. University of Texas Health Science Center at San Antonio 7703 Floyd Curl Drive, MSC 7836 San Antonio, TX 78229-3900 (210) 567-6121 brzyski@uthscsa.edu

Jennifer Hays, Ph.D. Texas A&M College of Medicine 5514 Yarwell Houston, TX 77096 (281) 468-1158 jhays@bcm.tmc.edu

WASHINGTON, DC:

Barbara V. Howard, Ph.D. MedStar Research Institute 650 Pennsylvania Avenue, S.E., Suite 50 Washington, DC 20003 (301) 560-7302 barbara.v.howard@medstar.net

Judith Hsia, M.D.
Lipid Research Clinic
George Washington University
908 New Hampshire Avenue, N.W., Ste. 500
Washington, DC 20037
(202) 741-2323
jhsia @mfa.gwu.edu

WASHINGTON:

Shirley A.A. Beresford, Ph.D. University of Washington 1959 NE Pacific St. Box 357236 Seattle, WA 98195-7236 (206) 543-9512 beresfrd@u.washington.edu



WISCONSIN:

Gloria Sarto, M.D., Ph.D. University of WI, Madison Rm. G131 – Mailcode 9900 451 Junction Road Madison, WI 53717-2656 (608) 267-5572 gsarto@wisc.edu

Jane Morley Kotchen, M.D., M.P.H. Medical College of Wisconsin 8701 Watertown Plank Road Milwaukee, WI 53226 (414) 456-8201 jkotchen@post.its.mcw.edu

CLINICIAL COORDINATING CENTER

Ross Prentice, Ph.D. Fred Hutchinson Cancer Research Center 1124 Columbia Street, MP1002 Seattle, WA 98104 (206) 667-6756 rprentic@whi.org

NATIONAL HEART, LUNG, AND BLOOD INSTITUTE:

Jacques Rossouw, M.D. WHI Project Office 6701 Rockledge Drive Room 8204, MSC 7935 Bethesda, MD 20892-7935 (301) 402-2900 RossouwJ@NHLBI.NIH.GOV

NATIONAL HEART, LUNG, AND BLOOD INSTITUTE COMMUNICATIONS OFFICE

(301) 496-4236; NHLBI_news@nhlbi.nih.gov