DEPARTMENT OF HEALTH AND HUMAN SERVICES PUBLIC HEALTH SERVICE

FOOD AND DRUG ADMINISTRATION

ABOVE TABLE X-RAY SOURCE FLUOROSCOPIC AND SPOT FILM SYSTEMS **FIELD TEST RECORD**

(Use Form FDA 2782, Field Test Record Continuation, if more space is needed.)

Print Legibly. Use Black Ball Point Pen. Enter One Character per Box. Do Not Write in Shaded Area.

FIELD TEST SERIAL NO: (1-8) AF REGIONAL REVIEW (NAME)

Card No. (9-10)

Procedure:



Component Certification Information

Indicate the status of each as follows: C -- Certified

N -- Not Certified

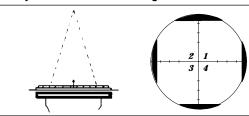
Image Intensifier (after 4/77)

V -- Certified with a Variance

X -- Not Present

Fluoroscopic Imaging Assembly (before 4/77)

Surveyor Protection and Tracking Tests



3. System Hazardous

If yes, describe hazard in remarks and discontinue testing!

Y -- Yes 4. Beam Limiting Device Tracks Image Receptor Property N -- No X -- N/A Worst Case SID _ in OR _

X-Ray Field/Image Receptor Alignment

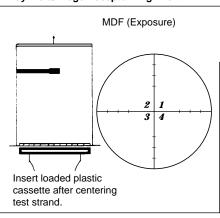


Image Dimension

 Source to TABLETOP Distance

1/4

2/1

3/2

4/3


5. Source to TABLETOP

Distance

BLD positioned at worst case SID. Data here only if answer to tracking question (#4) is "No". Otherwise, proceed with data at 14 through 22.

X-Ray Field Dimension

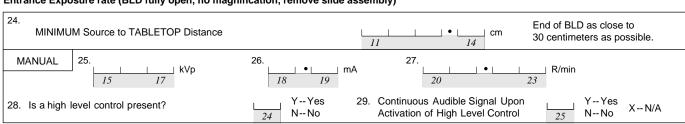
Fluoro Control



1/4 2/1 3/2 18.

19 Only part of test that requires magnification mode. Take out of this mode after completing the

Entrance Exposure rate (BLD fully open, no magnification, remove slide assembly)



20

21

DEPARTMENT OF HEALTH AND HUMAN SERVICES PUBLIC HEALTH SERVICE

FOOD AND DRUG ADMINISTRATION

ABOVE TABLE X-RAY SOURCE FLUOROSCOPIC AND SPOT FILM SYSTEMS FIELD TEST RECORD

(Use Form FDA 2782, Field Test Record Continuation, if more space is needed.)

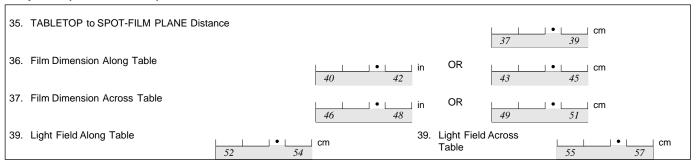
Print Legibly. Use Black Ball Point Pen. Enter One Character per Box. Do Not Write in Shaded Area.

FIELD TEST SERIAL NO: (1-8)
AF
REGIONAL REVIEW (NAME)

Entrance Exposure rate (Continued)



X-Ray Field/Spot Film Size Comparison



REMARKS

21