DEPARTMENT OF THE ARMY SUPPLY BULLETIN

Army Medical Department Supply Information

Headquarters, Department of the Army, Washington, DC 20310-2300

20 November 2011

Effective until rescinded or superseded

DISTRIBUTION STATEMENT A: Approval for public release; distribution is unlimited

Printing of this information does not constitute endorsement of the product, manufacturer, or the use of any related item thereof by the US Army.

REPORTING ERRORS AND RECOMMENDING IMPROVEMENTS

You can improve this publication. If you find any mistakes, or know a way to improve it, please let us know. Mail your letter or DA Form 2028 (Recommended Changes to Publications and Blank Forms) directly to the US Army Medical Materiel Agency, ATTN: USAMMA-ESS, Fort Detrick, MD 21702-5001. If you prefer using email, please address it to usammacrm@amedd.army.mil.

This Supply Bulletin contains procedural guidance to augment the policies published in the revised AR 40-61, Medical Logistics Policies and Procedures.

	Table of Contents	Page
Overview		i-1
CHAPTER 1	- Introduction	1-1
CHAPTER 2	- Medical Logistics Systems	2-1
CHAPTER 3	- Medical Materiel Management	3-1
CHAPTER 4	- Quality Control Information	
CHAPTER 5	- Medical Equipment Management	
CHAPTER 6	- Medical Equipment Maintenance	
CHAPTER 7	- Environmental Services Management In Healthcare Organizations	7-1
CHAPTER 8	- Facility Life-Cycle Management	
CHAPTER 9	- Medical Materiel Readiness	9-1
CHAPTER 10	- Procedures for Management of Medical Assemblages	10-1
CHAPTER 11	- Optical Fabrication	
CHAPTER 12	- DOD Patient-Movement Items (PMI)	12-1
CHAPTER 13	- Hazardous Materiel Policies and Procedures	
Appendix A	- Similar Asset/Estimated FMV Worksheet	A-1
Appendix B	- Instructions for Recording DIN-PACS Medical Systems on the Activity	
	Property Book for Sites Using DMLSS	B-1
Appendix C	- MEDCOM Guide to TDA Changes/Equipment Authorizations	
Appendix D	- Annex A & B to MEDCOM Guide to TDA Changes/Equipment Authorizations	
Glossary		GL-1
Indev		INI_1

NOTICE

This is the last issue of the DA SB 8-75 Series to be published for 2011

OVERVIEW

This Supply Bulletin contains medical materiel management procedures and guidance designed to augment the policies published in the current *Army Regulation (AR) 40-61*, *Medical Logistics Policies and Procedures* (28 January 2005).

Both AR 40-61 and the DA SB (Supply Bulletin) 8-75-11 are required to have complete medical logistics policies and procedures explained.

Where and if there is a conflict between the procedures and guidance contained in this *SB 8-75-11* and the *AR 40-61*, **this SB will take precedence**.

Due to the dynamic nature of medical logistics, particularly since 11 September 2001, the *SB 8-75-11* will continue to support, update, and be published annually to keep the procedural guidance current and to facilitate the changes necessary in providing timely medical logistics support.

1-1. PURPOSE

This Supply Bulletin (SB) provides procedures and guidance for operating a uniform supply system for all medical logistical units, both Generating Force [formerly Table of Distribution and Allowances (TDA)] and Operating Force [formerly Table of Organization and Equipment (TOE)] organizations. Actions must be taken to meet the intent of the US Army Medical Command (USAMEDCOM) Sustainability Strategy.

1-2. ABBREVIATIONS

Explanation of abbreviations and terms are contained in the Glossary Section of this Supply Bulletin.

1-3. REQUESTING CLARIFICATION

- a. The chain of command will be used to request clarification of the provisions and requirements in this publication.
- b. A memorandum will be used when making a clarification request. The memorandum will include the following:
 - Page and paragraph in question.
 - Requester's name and Defense Switching Network (DSN) phone number.
- c. Each element in the chain of command receiving a clarification request will try to answer it. The clarification request will be sent to the next higher staff element when it cannot be answered. This procedure will assure that available knowledge and skills are used and the quickest possible answer is given. Requests received outside of command channels will be returned through channels.

1-4. REQUESTING DEVIATION AUTHORITY

Deviations from procedures in this SB will be made only with prior approval from Headquarters, USAMEDCOM. The *Defense Finance and Accounting Service - Indianapolis (DFAS-IN) Regulation 37-1* will be used to prepare and process requests for deviation from accounting procedures. Requests for deviation or waivers should explain the need for the waiver, how long it will last, how the waiver will help accomplish the mission, and how the end results will be measured. The request should include an opinion by the USAMEDCOM legal officer.

2-1. FUNCTIONAL PROPONENT

The Assistant Surgeon General for Force Sustainment, in accordance with (IAW) *Army Regulation (AR) 5-22*, is the functional proponent for Medical Logistics. The Office of the Surgeon General (OTSG) Director Of Logistics (DOL), and the USAMEDCOM Assistant Chief of Staff for Logistics (ACSLOG), serve as the functional proponent representative for medical logistics Information Management/Information Technologies (IM/IT).

2-2. THE MEDICAL LOGISTICS INFORMATICS DIVISION (MLID)

- a. The MLID Mission: To provide IM/IT strategic planning, policy, guidance, and oversight for all medical logistics systems, programs, and technology integration. MLID Objectives:
- (1) Achieve Joint Net-centricity One medical logistics system in peacetime and war.
- (2) Integrate Automated Information Technology (AIT) into everyday business methodologies and processes.
- (3) Train the soldier Incorporate Computer-Based Training (CBT) and other eLearning technologies.
- b. The MLID asserts functional proponent responsibilities by ensuring the Army Medical Department (AMEDD) Logistics Automated Systems Migration path is consistent with existing AMEDD IM/IT corporate strategy. The MLID is responsible for facilitating the development of operational requirements for all logistics systems and programs as well as the acquisition strategy to satisfy those requirements. The Division provides executive level oversight of systems integration and life-cycle management to ensure viable medical logistics support is being provided to sustaining base and deployed force logistics elements Army wide.
- c. The MLID provides guidance to subordinate commands and Military Health Systems (MHS) proponent groups, as well as conceptualizes and implements new and emerging technologies to enhance medical logistics business processes and automated medical logistics systems.

2-3. MEDICAL LOGISTICS INFORMATION MANAGEMENT/INFORMATION TECHNOLOGIES (IM/IT)

This paragraph applies to medical logistics IM/IT at automated medical logistics operations, Medical Fixed Facilities, Division, and Corps-Level Units (Echelon II-V). This paragraph is IAW AR 25-1 and USAMEDCOM Regulation 25-1.

- a. Medical logistics IM/IT supports supply chain business processes:
 - (1) Acquisition, accountability, and distribution of materiel and equipment.
- (2) Use, maintenance, and repair of facilities supporting the AMEDD medical mission.
- b. Army medical fixed facilities and units conducting medical logistics operations will use existing Department of Defense (DoD)/Army standard medical logistics IM/IT.
- c. Medical Fixed Facilities and Units conducting medical logistics operations will not use locally developed or procured non-standard medical logistics systems when either a DoD or Standard Army Management Information System is available.
- d. Units and Supply Activities at all levels will promote the use of electronic ordering for all Class VIII transactions through the available and approved medical logistics IM/IT.

Specifically, the Installation Medical Supply Activities (IMSA) located at the USAMEDCOM fixed facilities will mandate the use of medical IM/IT to establish electronic ordering with all customers. Hardcopy or manual requisitions will be the exception. The habitual use of electronic ordering will improve efficiency and effectiveness for both peacetime and wartime operations.

e. Medical Communications for Combat Casualty Care - (MC4): MC4 is the Army's integrator of Defense Health Information Management System (DHIMS) software which integrates the entire suite of DHIMS products into a deployable information system suitable for use by the warfighter. MC4 fields LIS systems with approved BOIPs to Army Operating Force units. The fielding includes delivery of hardware, new equipment training, and training on software applications. MC4 capabilities provided by the suite of DHIMS products support commanders in the theater and address: medical command and control (C2); MEDLOG; casualty evacuation; and health care delivery.

2-2. MEDICAL LOGISTICS INFORMATION SYSTEMS (IS) DESCRIPTIONS

The following systems are authorized as standard DoD and Medical Logistics ISs:

Theater Army Medical Management Information System (TAMMIS). TAMMIS is maintained by the:

US Army Medical Information Technology Center

ATTN: Logistics Systems Branch 2710 Howitzer St, Bldg 2372 Fort Sam Houston TX 78234

- (a) Medical Supply (MEDSUP): TAMMIS consists of a Medical Supply (MEDSUP) module providing automated and comprehensive inventory management of medical materiel. TAMMIS MEDSUP provides automated support for inventory management functions at deployable medical units. Functions supported include ordering, receiving, storing, accounting for, and issuing medical supplies and equipment. TAMMIS MEDSUP also provides financial transactions through interfaces with Army/DoD financial systems.
- (b) Communications: TAMMIS can relay information between Operating Force units in various ways. The preferred method uses Local Area Networks (LAN). This method relies on the use of the Mobile Subscriber Equipment (MSE) military communications system. Because communications cannot be assured in wartime, units can also pass information by standard telephone lines, satellite communications, over a stand-alone LAN (without MSE), by Tactical Terminal Adapter, or by external magnetic/electronic media (floppy disks, CDs, etc.) delivered by courier or e-mail server. All methods preclude re-entering data at the receiving Operating Force unit. Examples of transactions and files moved include medical logistics Military Standard Requisitioning and Issue Procedures (MILSTRIP) transactions (requisitions, supply status, shipment status, financial transactions, follow-up transactions, requisition modifiers, and cancellation requests). TAMMIS logistics systems also exchange electronic commerce transactions with vendors. The system is designed to utilize all forms of communications available to a unit in garrison and in a deployed environment.
- (c) Replace TAMMIS (at deployable hospitals). Fixed Facility activities with DMLSS servers will use DMLSS Functionality. DMLSS functions include:
 - Customer Support (CS)
 - Customer Area Inventory Management (CAIM)
 - Inventory Management (IM)
 - Equipment and Technology Management (E&TM)
 - Facilities Management (FM)
 - Assemblage Management (AM)
 - CAIM Source of Supply (SOS)
 - Systems Services (SS)
 - Reporting-Business Objects.

- (a) Customer Support (CS): Provides internal customers with the automated capability to research information from commercial and DOD sources and stocked items from the MTF. Manages/transfers New Item Requests electronically through the levels of approving authorities, create Work Requests to the Facility Manager, medical maintenance manager and provides an automated replenishment process for restocking customer supply areas.
 - (b) Customer Area Inventory Management (CAIM)/CAIM SOS):
- 1) CAIM is designed to give all internal customers the ability to manage an individual stockroom or area. CAIM assists the customer in identifying materiel items required in patient care and clinical support; providing an automated tool for requesting materiel items; physical inventory, credit card ordering, credit card reconciliation location management, receipt, and tracking of patient care related materiel to the point of use. CAIM acts as an individual logistics operation allowing users to go directly to a DOD prime vendor or to the Logistics Division.
- 2) CAIM SOS gives the customer the ability to sell items to other customer areas as well as managing its own inventory. As with CAIM, the CAIM SOS assists the customer in identifying materiel items required in patient care and clinical support. It provides an automated tool for requesting materiel items; performing a physical inventory; location management; receipts; and tracking of patient care related materiel to the point of use. It also gives the user the capability to issue (sell) to its customers. The following are examples of customers able to use CAIM or CAIM SOS:
 - Pharmacy
 - Central Material Service
 - Operating Room
 - Department of Pathology/LAB
 - Optical Fabrication Lab
 - Materiel Distribution Branch.
- (c) Inventory Management (IM): The IM module provides users with a standardized, integrated management system, which will provide formal accountability and facilitate materiel management and administration. Functions of this module include cataloging, excess reporting, credit card ordering and reconciliation, physical inventory, online and offline ordering, transaction history, location management, and delivery and pick lists. IM will also implement a simple automated quality assurance program covering recalls, suspensions, hazard alerts, destructions, and the safe medical devices act. This module also supports electronic commerce (ANSI X12) requisitioning capabilities as well as the standard MILSTRIP/FEDSTRIP (Federal Standard Requisitioning and Issue Procedures) interfaces and Internet ordering capability.
 - (d) Equipment and Technology Management (E&TM):
- 1) Equipment Management: Enables customers and equipment managers to manage equipment assets from the time a customer starts researching an equipment item to the point at which the equipment is processed for redistribution or disposal. It also enables the logistician to acquire equipment, track inventory, and dispose of assets through an automated and integrated process.
- 2) Equipment Maintenance: Provides the user with a systematic approach to equipment maintenance, simplifying the maintenance request process and tracking the progress of requested work. The work order system schedules maintenance procedures and facilitates collection of historical maintenance data, which support the equipment management and budgeting processes. A repair parts module interfaces to the supporting supply activity and the work order system.
- (e) Facilities Management (FM): The DMLSS automated information system Facility Management Module (DMLSS-FM) provides a powerful Computer-Aided Facility Management tool for standardizing facility management programs throughout the DOD health care industry.

It provides comprehensive automated management capabilities ranging from scheduled maintenance and project tracking to regulatory compliance and space management.

(f) Assemblage Management (AM): Provides users, logisticians, and commanders with a standardized and integrated management information system to support assemblage management functions. Performance highlights include AM's ability to:

Build assemblages
Establish and maintain assemblage balance
Locations
Quality control information
Order assemblage shortage
Transmit files using File Transfer Protocol (FTP)
Receive and update status
Request status follow-up
Create reports
Track funds
Initiate optical, fabrication requests
Provide limited inventory management.

The AM module of IM allows users to establish assemblage records for standard and non-standard assemblages. Medical Treatment Facility (MTF) Assemblages include:

Anthrax/Smallpox Vaccine (YVAC)
Anti-Viral (Pandemic Influenza) (YAV1)
Antibiotic (Pandemic Influenza) (YABX)
Army Emergency First Responder (YAFR)
Chemical Patient Treatment (CPTS)
Consequence Management Set (consisting

Consequence Management Set (consisting of 9118, 9119, 9120, 9121),

Reportable Excess (YEXS)

Installation Protection Program (YIPP)

MNBCDM (YMBC), and

Prussian Blue (YBLU).

Other local non-standard sets may be recorded in AM as required.

- (g) System Services: This module manages the Supported Customer data and includes DMLSS Communication Manager (DCM), Table Maintenance Utility (TMU), MTF/Org, Funds Management, Point of Contact (POC), User Privilege, End of Period, Record Management and UDR Delta Process.
- (h) Reporting: Business Objects. This module allows the user to access the DMLSS database and provide managerial information through the use of queries and reports. This powerful business intelligence software can be used to develop daily, monthly and quarterly reports. While many reports are already preformatted, the module provides the capability to create ad-hoc reports as required.
 - b. Defense Health Services System (DHSS) Integrated Programs:
- (1) Joint Medical Asset Repository (JMAR): JMAR Asset Visibility is an important decision support database. The vision of JMAR is to provide Global Access to Joint Medical Logistics Information for any user, any time on any government machine. DOD recognizes JMAR as the single integrated, authoritative source for Joint Medical logistics information provided to the Joint Total Asset Visibility System. JMAR daily receives data from a multitude of government legacy systems including DMLSS and TAMMIS/TEWLS. JMAR is constantly evolving and currently has report and ad hoc asset query capability for Assemblages, Blood, Facility, Inventory, Prime Vendor (PV), Global Transportation Visibility and Materiel and asset visibility that can be queried. The JMAR website can be located at: https://jmar.detrick.army.mil/.

- (2) DMLSS Customer Assistance Module (DCAM) DMLSS Customer Assistance Module (DCAM): Medical logistics ordering tool which allows remote customers who have no other medical logistics automation to create automated Class VIII requests with minimal hardware requirements [PC (personal computer)] or laptop with a network connection). DCAM customers can connect to the designated TAMMIS, DMLSS, or TEWLS site and download supplier's catalog, status, quality control and substitute items files from the TAMMIS, DMLSS, or TEWLS database. Once the files are downloaded, the customer can break the connection and use the DMLSS or TAMMIS data to place orders, check status, review the stockage catalog, and research substitutions. The customers then can reconnect and send the requisition file containing MILSTRIP transactions to the supporting source of supply. DCAM uses secure data transfers using Hyper Text Transfer Protocol (HTTPS) with TAMMIS, DMLSS, and TEWLS. DCAM level 2 allows forward Class VIII supply distribution points such as brigade medical supply offices (BMSO), to receive and process electronic DCAM requisitions from subordinate customers. DCAM is an approved part of the DMLSS baseline. DCAM is part of the Theater Medical Information Program (TMIP) Block 2, Release 1 software suite and will be distributed to some units by the Medical Communication for Combat Casualty Care (MC4) deployment teams. Other customers requiring DCAM will request the application from their medical Supply Support Activity (SSA). The SSA will provide a link to the application and supporting user documentation, assist the customer in setting up the DCAM account on the SSA server and provide training for the customer. Should DCAM problems occur beyond the capability of the medical SSA, contact the MHS Help Desk.
- (3) Theater Enterprise Wide Logistics System (TEWLS), a DMLSS Module, is the intermediate level Class VIII supply chain management system based on a SAP technical architecture. TEWLS replaced TAMMIS at MMCs and provides a single authoritative transactional database to manage theater medical materiel assets/maintenance. TEWLS Assemblage Management Module provides automated accountability and component level inventory management at various sites for APS, MCDM, RCHD, MMRP and UDP materiel.
- (4) Patient Movement Items Tracking System (PMITS) PlexusD tracks the location of Patient Movement Item (PMI) during peacetime and its movement during contingency and wartime operations. PMITS PlexusD directly supports the war fighters' mission by ensuring critical patient movement equipment is available to save critically injured warfighters' lives. Commanders use PMITS PlexusD to manage and redistribute PMI assets in order to avoid shortages during patient evacuations. PMITS PlexusD has the ability to show location and status of PMI assets. This eliminates shortages and overages of essential life saving equipment.
- (5) The Universal Data Repository (UDR) Medical Catalog is an Automated Information System (AIS) (website) developed to address the DOD requirements to automate and standardize medical logistics procedures for MTFs and outlying medical clinics. Specifically, the Medical Catalog provides an enhanced product research query capability for medical logistics personnel and their customers. The Medical Catalog enables the user to group equivalent or similar pharmaceutical and medical/surgical products, and perform unit of measure price comparisons. The database gives access to detailed, descriptive data and pricing information on pharmaceutical and medical/ surgical items previously obtained only through extensive manual search methods. Additionally, the networked application is the backbone of the integrated DMLSS system. The UDR Delta Process is a web-based process which uploads catalog updates to the DMLSS production servers. This assures all updates for a monthly period are received in a timely manner.
- (6) Defense Medical Logistics Standard Support-Wholesale (DMLSS-W) is a component of the jointly sponsored Medical Logistics Functional Process Improvement Program. DMLSS' purpose is to increase the availability of medical products to DOD users. The wholesale side of the program accomplishes this goal by facilitating improved business practices for the DOD wholesale medical supplier the Directorate of Medical Materiel, DLA Troop Support Medical. DMLSS-W products include:
- (a) Distribution and Pricing Agreement (DAPA) Management System (DMS) provides a set of automated tools designed and developed to promote the efficient exchange

of medical product data and information among manufacturers and dealers, DLA Troop Support Medical, and the Prime Vendors who supply DoD military treatment facilities.

- (b) *Prime Vendor Program*, a cooperative effort between industry and the medical logistics system, is the model for a new era in public-private business partnerships. Prime Vendor is the primary distribution channel (single distributor) for procuring and delivering a full range of commercial 'brand-specific' pharmaceuticals and medical/surgical supplies to MTFs in a given geographical region.
- (c) Readiness Management Application (RMA) provides medical logistics situational awareness enabling the DLA Troop Support Medical to respond to DOD contingency requirements. By linking wholesale readiness-related data to commercial marketplace sales data, RMA allows stakeholders to collaborate and quickly resolve readiness challenges. RMA provides the tools to conduct supply and demand forecasting with improved data accuracy to the Services and the DLA Troop Support Medical.
- (d) Electronic Catalog (ECAT) is an ordering system for lab, dental, optical, medical/surgical, and equipment products. ECAT also supports special committed volume pricing, enabling individual customers access to tiered pricing and deep unit price discounts based on volume or other considerations such as standardizing on one product line.

c. Other Standard DOD and Army IM/IT Systems:

- (1) Purchase Request Web (PRweb): Web-enabled application between a customer and their servicing contracting office for the processing and acceptance of requirements for local purchase. From their desktop Web browsers, customers can create and route purchase requests, with attachments, to other PRweb users for approval and fund certification. Approved requirements are transmitted directly to the Procurement Desktop-Defense (PD²) database of the supporting contracting office. PRweb is displaced by GFEBS at DHP MTFs but will continue to be used to support Stock Fund (SF) orders for local purchase.
- (2) General Fund Enterprise Business System (GFEBS). GFEBS is the Army's financial accounting system for General Funds (Operations and Maintenance (O&M) and Defense Health Program (DHP). Stock Fund is excluded from GFEBS. GFEBS will subsume over 80 legacy systems including the Standard Finance System (STANFINS) and the Standard Operation and Maintenance Army Research and Development System (SOMARDS). GFEBS will replace PRweb at DHP funded MTFs but will continue to be used to support Stock Fund orders for local purchase.
- (3) Wide Area Work Flow (WAWF). WAWF is a DoD-wide application designed to eliminate paper from the receipt and acceptance process. Electronic documents are shared thus eliminating paper and redundant data entry. Benefits include global accessibility of documents, reduced need for re-keying data, improved data accuracy, reduced risk of losing documents, real-time processing, and secure transactions with audit capability plus the ability to electronically submit invoices and provide online access to contract payment records.
- (4) Defense Blood Bank System (DBBS): The DBBS automates the blood bank operations and is currently fielded to Medical Logistics (MEDLOG) units, deployable and fixed hospitals with a blood bank/donor center support mission. This application will be integrated as part of the TMIP suite of software to support the Forward Support Medical Company (FSMC), Main Support Medical Company (MSMC), MEDLOG units, and deployable hospitals in the corps and Echelons Above Corps (EAC) levels.
- (5) Spectacle Request Transmission System (SRTS): The Spectacle Request Transmission System II (SRTS II) is a next-generation electronic spectacle order management system designed to greatly improve the efficiency and tracking of all tasks associated with spectacle ordering. SRTS II was rolled out to the Services with the release of Armed Forces Health Longitudinal Technology Application 3.3 (AHLTA). The SRTS II online training series is accessible via the Military Health System's (MHS) training portal (MHS Learn). SRTS II supports the timely, accurate and traceable processing of spectacle orders. It standardizes reporting methods and formats, provides for secure access by implementing login requirements, improves order submission accuracy and creates provider order traceability

from prescription to order entry to product manufacture. With SRTS II, orders are transmitted to the lab at the time of order entry without manual intervention. SRTS automates the patient record portion of the optical prescription and order transmission process to MEDLOG units and Optical Fabrication Laboratories in the corps and EAB levels.

- (6) Medical Products Data Base (MEDPDB): Provides a web-based service that uses data synchronization techniques to compare site logistics data to a centralized authoritative database and make recommendations for changes in three categories.
- better product pricing (current product price is higher than "best available") $\,$
- better sourcing (an e-Commerce source of supply is available but not being used)
- site record improvement and/or contract coverage improvement (critical product data missing or does not match authoritative data)
- (7) The Medical Logistics Support Web Portal (https://medlogspt.army.mil) is developed and maintained by the MLID. It is integrated with the Army Knowledge Online (AKO) through the use of the AKO single sign on. Additionally, the AKO Medical Logistics Group Page in the Medical Knowledge Online community is maintained by the division. The web portal is a collaborative environment for information relevant to the medical logistics community regarding policies, missions, current events, conferences, etc., and also to automate certain business practices making their processes more cost-effective. The medical logistics web applications include: the Optical Fabrication Enterprise application; the Environmental Services Application; Command Logistics Review Program (CLRP) application; the Issue Status Review application; the Medical Logistics eHelp portal; and the medical logistics lessons learned application. The portal provides a web-based tool to track and route medical logistics related questions to the proper subject matter experts.
- (8) Single Army Logistics Enterprise (SALE) is a set of information technology capabilities integrating logistics from the National sustainment base to the tactical units in the field. When fully functional, SALE consists of two major elements: Logistics Modernization Program (LMP) at the national level and the Global Combat Support System-Army (GCSS-A) at the tactical level, and the Army Enterprise Systems Integration Program (AESIP) which centralizes management of all logistics and master data.
- LMP is an enterprise business solution enabling vertical and horizontal integration at all levels of logistics across the Army. By modernizing both the systems and the processes associated with managing the Army's supply chain at the national and installation levels, the LMP will permit the planning, forecasting, and rapid order fulfillment leading to streamlined supply lines, improved distribution, a reduced theater footprint, and a warfighter who is equipped and ready to respond to present and future threats.
- The Standard Army Maintenance System (SAMS). SAMS-E provides the same repair parts data functionality as ULLS-G, SAMS-1, SAMS-2, and SAMS-I/TDA. It automates unit level maintenance supply, unit status reporting, and provides automated Field/Sustainment support using readiness status reporting and maintenance management tools. It supports Combat Services Support (CSS) Table of Organization and Equipment (TO&E) unit level maintenance elements, and Field and Sustainment maintenance shop production activities.
- GCSS-A is a logistics management and information system that is employed with equal effectiveness in garrison and on the modern battlefield. GCSS-Army enable logisticians to better monitor readiness and then take proactive measure on the supply and maintenance status of weapons' systems and ancillary reportable equipment. It will provide one common automated solution to enable an array of supply, maintenance, property book and task organization capabilities in direct support of joint forces and Army military operations. GCSS-A will allow the Army to integrate logistics, financial, maintenance, property accountability of assets and accounting data.
 - d. Non Standard IM/IT Systems:

Non-standard IM/IT systems are allowed when standard MTF medical logistics systems do not

provide the functionality to support a required medical logistics business practice. Non-standard IM/IT systems are authorized only after approval through the AMEDD DOL/ACSLOG. Submit requests for waivers through respective RMCs to Commander, USAMEDCOM, ATTN: MCLO-LID, Building 2792, 2748 Worth Rd., Ste. 8, Fort Sam Houston, TX 78234-6008.

- (1) Point of Use (POU): Army medical facilities are authorized to use commercial automated medication and supply management systems. Command approval is required to purchase or lease POU systems. Requests to purchase or lease POU systems will be submitted through the respective RMC to Commander, USAMEDCOM, ATTN: MCLO-LID, Building 2792, 2748 Rd., Ste 8, Fort Sam Houston, TX 78234-6008. Activities will submit justification, including projected economic and clinical benefits, for these requests.
- a. Activities with POU systems will follow prescribed physical security measures and system requirements for medication management outlined in AR 190-51. Activities with POU systems will maintain written policies and procedures for security, accountability, and emergency situations. These policies and procedures are intended to supplement existing USAMEDCOM, Army, and DOD regulations and directives.
- b. The AMEDD developed standard interfaces for POU with TAMMIS, DMLSS, and Composite Health Care System. Activities implementing POU will ensure these interfaces are implemented. Activities are not authorized to use stand-alone POU systems for supply or medication management. Activities will coordinate the installation of interfaces through the Commander, USAMEDCOM, ATTN: MCLO-LID, Building 2792, 2748 Rd., Ste. 8, Fort Sam Houston, TX 78234-6008.

e. Other:

Army medical activities and units operating manual medical accounting systems will follow regulations and procedures in AR 710-2 and DA Pam 710-2-2.

2-5. SYSTEM CHANGE REQUEST (SCR)

SCR is an official recommendation to correct or enhance the functionality of IS. In a formal process, the SCR is validated and accepted by the USAMEDCOM and the OTSG MLID. Units or activities that have identified a significant problem or possible improvement that may warrant an SCR, will submit their ideas to the appropriate project office and USAMEDCOM through the MHS help-desk.

2-6. HELP DESK

- A. Trouble calls for support of TAMMIS will be submitted to the US Army Medical Information Technology Center (USAMITC), Enterprise Service Desk at 800-872-6482, DSN 421-3300, or 210-295-0799. E-mail help requests may be submitted to usamitc.servicedesk@amedd.army.mil
- B. Trouble calls for support of DMLSS, DCAM or TEWLS will be submitted to the MHS Help Desk at any of the following numbers:

MHS Helpdesk

800-600-9332 Continental United States (CONUS)

210-767-5250 (Direct/Commercial)

866-637-8725 Outside CONUS (OCONUS)

Digital Help requests can be made at: https://www.timpo.osd.mil/index.cfm

or by email at: mhssc@timpo.osd.mil

Requests for information on TEWLS may be submitted to the TEWLS Competency Center Director at TEWLSCC@amedd.army.mil.

CHAPTER 3. MEDICAL MATERIEL MANAGEMENT

This Chapter provides the procedures for a Supply Support Activity (SSA) and other supply operation for medical materiel to: Operate, stock, requisition, issue, and dispose of excess, report and measure its operations.

3-1. MEDICAL SUPPLY SUPPORT ACTIVITY (SSA) OPERATIONS

- a. The SSAs for medical materiel are distinguished from other medical supply operations in that they:
 - (1) Operate a stock record account per AR 710-2
 - (2) Perform the full range of supply functions identified for SSAs in AR 710-2
 - (3) Appoint an accountable officer per AR 735-5
- (4) Requisition materiel directly from the wholesale system or from a major, intermediate level medical materiel SSA
 - b. The SSAs for medical materiel include:
 - (1) Installation Medical Supply Activity (IMSA)
- (2) Medical Logistics Company (MLC): In peacetime, MLCs may perform the full functions of an SSA, may have a training mission, or may have an area supply mission. Upon mobilization and/or deployment, the MLC will normally perform all SSA functions.
- (3) Medical Materiel Centers (MMCs) (Includes USAMMC-E, USAMMC-K and USAMMC-SWA).
- c. Other supply operations for medical materiel maintain informal stock control records in support of a direct support or area supply mission. These operations do not normally requisition directly from the Defense Logistics Agency (DLA) system and do not perform the full range of supply and Financial Inventory Accounting (FIA) functions. These CL VIII supply activities are NOT SSAs as defined in para 3-1. a (2), above. They are not equipped or staffed to provide the full range of support required of an SSA. These supply operations for medical materiel include:
 - (1) Combat Brigade level medical supply support provided by the BMSO
 - (2) Medical supply detachments
 - (3) Operating Force hospital units with an area supply mission
 - (4) Other medical units with an area supply mission
- (5) Medical Logistics Management Center (MLMC). The MLMC is a unique organization that currently has a comprehensive and evolving role in Logistics Support.

3-2. SUPPLY SUPPORT ACTIVITIES

The SSAs for medical materiel provide direct, general, and/or installation support to units and activities within a designated command or area. The unit's or activity's MTOE, TDA, or Command (US Army) (ACOM)/Army Service Component Command (ASCC)/Direct Reporting Unit (DRU) directive will state the mission for providing this support. The SSA:

- a. Maintains accountability and manages medical supply stocks stored for issue to authorized supply customers
 - b. Operates a stock record account per AR 710-2
 - c. Operates with a standard logistics IS
 - d. Conducts prescribed FIA and financial management of the:
- (1) Defense Working Capital Fund (DWCF), which finances acquisition of SSA stocks at selected activities
 - (2) Army fund, or Operation and Maintenance, Army (OMA) fund
- (3) Defense Health Program (DHP) fund, which finances acquisition and distribution of SSA stocks at selected activities

- e. Establishes an electronic ordering process with all external deployable units/customers
- (1) Electronic ordering implies that a remote connection is established and data is transferred from the customer to the supporting SSA
- (2) All medical SSAs and their supported customers may use only an approved Class VIII IS to accept and transmit requisitions
- (3) The electronic ordering processes will be used during peacetime and wartime operations

3-3. INSTALLATION MEDICAL SUPPLY ACTIVITY (IMSA)

- a. The IMSA is normally the SSA for medical materiel for a designated installation and/or geographical area and is under the control of the Medical Center (MEDCEN) or Medical Department Activity (MEDDAC) commander. The IMSA is separate from the installation's consolidated supply operation.
- b. The MEDCEN or MEDDAC commander provides medical supply support to designated units and activities on the installation and within the assigned geographical support area (see AR 5-9).
- c. The Medical Supply Officer (MSO) is responsible to the MEDCEN or MEDDAC commander for operation of the IMSA. The MEDDAC commander will appoint the MSO in writing (appointment responsibility cannot be delegated).
- d. The IMSA accountable officer (and/or MSO) directs the operations of the IMSA. The MSO provides total medical supply support to all supported units and activities. The MSO is responsible for security of materiel per *AR 190-51*.
- e. The IMSAs are authorized direct contact with customers, the USAMMA, DLA Troop Support, other government agencies, supporting medical supply, and local purchase activities on medical supply matters.
- f. The USAMEDCOM IMSAs, under the direction of their RMC, will meet with all supported active and US Army Reserve Command (USARC) units at least annually to determine mobilization and deployment requirements.

3-4. MEDICAL LOGISTICS COMPANIES/US ARMY MEDICAL MATERIEL CENTER EUROPE

- a. The MLC/MMC is assigned a medical SSA mission that supports all customers according to the logistics support plan developed for their command or area of operation. The plan outlines the relationship between the MLC/MMC and their supply support. The CONUS MLCs supporting command will coordinate the logistics support plan with the supporting RMC.
- b. The MLC supported by an IMSA must conduct all interfaces electronically with the wholesale system (such as, submission of MILSTRIP replenishment requisitions) through the IMSA unless directed otherwise by the IMSA/RMC.

3-5. DEFENSE WORKING CAPITAL FUND (DWCF) SITES

The DWCF is a revolving fund with a specific obligation authority set by Congress. The fund is provided to purchase material primarily from commercial manufacturers and distributors in advance of need and then sell the material to retail DoD customers as they need it. The funds used to purchase material are subsequently replenished through the sale of the material to the retail customer, thereby keeping the DWCF in balance. The various DLA costs incurred in operating the fund, e.g. contract administration, personnel, storage, transportation, handling,

etc., are recovered through a cost recovery rate (CRR) that is set annually and added to the selling price of the materiel to keep the fund in balance. If the cost of operating the fund increases, the CRR must also increase to fully recover the cost and avoid reducing or depleting the fund. Therefore, it is in the best interest of all stakeholders using or supported by the fund to be good stewards and ensure the funds Obligation Authority is used wisely to ensure that the total costs of delivering materiel to the retail customer are fully recovered and returned to the fund to keep it balanced and the CRR a low as possible.

- a. Army Medical Materiel Agreement (AMMA) In 2006 the Department of the Army (DA) entered into a Performance Based Agreement (PBA) with DLA to achieve greater end-to-end supply chain effectiveness and efficiency for the Combatant Commanders and to ensure responsiveness to the delivery of military healthcare worldwide. The agreement formalizes closer strategic and operational relationships between DLA and DA, and clarifies roles and responsibilities. This PBA governs the use of the DWCF Obligation Authority within business process relationships. This new agreement is referred to the Army Medical Materiel Agreement (AMMA).
- b. The Army as the custodian of AMMA materiel has a responsibility to maintain formal inventory records to account for it. The DMLSS and TEWLS automated systems used by AMMA sites are programmed to update the DAL Enterprise Business System (EBS) on AMMA materiel actions. Anytime AMMA materiel is obtained, moved, classified or modified in any manner DMLSS-R or TEWLS transmits an update to EBS to keep its inventory records synchronized with the AMMA sites. Since each AMMA site maintains a unique site materiel catalog, EBS uses a unique combination of the AMMA site DODAAC and item identifier/Material Master ID to identify the DLA-owned materiel stored at each site. It is the responsibility of the Site Accountable Officer to provide DLA the necessary information to build a Material master in EBS for each unique item purchased with DLA funds (fund code 7H). In most cases, DMLSS-R and TEWLS are programmed to provide the required data elements automatically when the site purchases/obtains the materiel and adds it to the site's accountable records. However, items purchase through local procurement offices (contracts and purchase card), require manual input of the data elements into the Army's Standard Procurement System 9SPS) and remain a special challenge to ensure the data is properly transmitted to EBS.
- c. Requirements and responsibilities of the DWCF/AMMA site are highlighted throughout this SB. Detailed information can be found in the AMMA document and the AMMA Standard Operating Procedures.
- d. DWCF-specific reporting requirements in addition to other reports due from all MEDCOM activities, per the AMMA and AMMA Standard Operating Procedures, the following reports are due from each DWCF site to the MEDCOM, ATTN: ACSLOG, NLT than the 7th of each month following the report period:
- (1) List of all dead stock quarterly report due by the 7th of the month following the end of each quarter (first report due NLT 7 Oct)—use BO query located on the AKO MEDLOG site.
- (2) Local purchase Report (contracts and GPC purchases) monthly report due NLT 7^{th} of the month following the end of each month.
- (3) List of all DWCF Purchase cardholders and Billing Officials semiannual report due NLT 7 October and 7 April.
- (4) List of DWCF site POCs, primary and secondary- semiannual report due NLT 7 October and 7 April.
- (5) IM Inventory Adjustments quarterly report due by the 7th of the month following the end of each quarter (first report due NLT 7 Oct)- Use the DMLSS Inventory Adjustment Voucher report.

3-6. US ARMY NATIONAL GUARD UNITS

US Property and Fiscal Officers (USPFOs) may provide IMSA-type support to Army National Guard (ARNG) units. The USPFOs and ARNG Operating Force units assigned a medical supply support mission will operate per *SB-8-75-10* and this *SB 8-75-11*.

3-7. MEDICAL MATERIEL MANAGEMENT PROCEDURES BY US ARMY RESERVE (USAR) AND ARNG PERSONNEL ASSIGNED A PATIENT-CARE MISSION

- a. The USAR and ARNG units may requisition and use controlled shelf-life and/or refrigerated materiel when they provide patient care to military personnel authorized such care by *AR 40-3*. During use, ARNG and USAR units will control and account for those items according to this chapter and comply with pharmaceutical management procedures in *AR 40-3* and the *SB 8-75 series*.
 - b. When the patient-care mission is completed:
- (1) The USAR units will coordinate the turn-in of all unused stocks to the supporting IMSA/MLC/MMCs
 - (2) The ARNG units will:
 - (a) Return all controlled items per this SB.
- (b) Return as directed by the USPFO unit of issue quantities of all other items unlikely to be consumed prior to their expiration date. Return these items within 60 days of the completion of the patient care mission.
- (c) Return Federal Supply Class (FSC) 6505 items on the IMSA/MLC/MMC stockage list and unlikely to be consumed within 12 months.
- (d) Manage remaining stocks as specified in applicable regulations and the SB 8-75 Series.
- (e) Account and Report all on-hand Medical Chemical Biological Radiological and Nuclear (CBRN) Defense Materiel (MCDM) thru the DoD/Food and Drug Administration (FDA) Shelf Life Extension Program System (SLEP) [see chapter 4 of this SB and SB-8-75-S7].

3-8. STOCKAGE

- a. The SSAs identified in this Supply Bulletin, may stock:
- (1) Standard items; which are catalogued items listed in the Army Master Data File (AMDF), Federal Logistics Record (FEDLOG) or UDR Medical Catalog (MEDCAT).
- (2) Nonstandard items are items not listed in the above catalogs; however, they are required to support the health-care mission.
 - b. The Operating Force medical supply operations may stock:
- (1) Consumable items authorized in the supported Medical Sets, Kits, and Outfits (SKOs)
- (2) Consumable items authorized in the resupply module for supported Operating Force hospitals
- (3) Items used to meet contingency missions, training requirements, or used to provide garrison medical support, if approved by the command surgeon. These units will maintain command surgeon approved Authorized Stockage Lists (ASLs) that reflect both wartime and peacetime requirements
 - c. The ARNG units maintain State Surgeon-approved formularies.

3-9. STOCKAGE CRITERIA

- a. The Generating Force will follow these guidelines when determining stockage.
- (1) When six recurring demands are recorded within a 360-day period, initial stockage for the item will be established
- (2) If less than six recurring demands are recorded, a customer may request in writing stockage of that item
- (3) For emergencies, the Unit's senior logistics officer may approve stockage of items
- (4) Maintaining stockage requires at least three recorded demands within a 360-day period

NOTE: In the event that the customer-requested stocked item is no longer required, the customer may be charged for the unused quantities remaining in stock.

- b. The Operating Force medical supply operations will follow these guidelines:
- (1) When six recurring demands are recorded within a 360-day period, establish an initial stockage for the item
- (2) Maintaining stockage requires at least three recorded demands within a 360-day period
 - (3) Follow DRU guidance when establishing stockage criteria for items supporting:
 - Authorized Stockage List (ASL)
 - Mandatory Parts List (MPL)
 - Resupply of medical assemblage components

3-10. STOCKAGE LISTS

- a. Activities with network connectivity will setup connection to DCAM as outline in chapter 2 of this SB; the Medical Stockage List may be downloaded from DMLSS/TEWLS/TAMMIS to DCAM. If the activity has no network connectivity the IMSA/MLC/MMC will provide copies of the stockage list to supported activities. Local policy will govern frequency and recipients.
- b. The Operating Force medical supply operations must maintain ASLs. Local policy will govern the distribution of the ASLs.

3-11. CRITICAL ITEMS

- a. The Defense Medical Materiel Program Office (DMMPO) [formerly Defense Medical Standardization Board (DMSB)], Fort Detrick, Maryland, maintains a list of critical items needed for patient care during contingencies. The contents of this list are based on input from the military services and other DoD agencies that manage medical materiel. Periodic analysis of quantities of these critical items held by the military services and other DoD agencies is requested by the Assistant Secretary of Defense for Health Affairs ensuring DoD will meet contingency requirements.
- b. The various Tri-Service Regional materiel standardization committees will review products included on the critical items list ensuring consideration for standardization at their regional MTFs. The Health Care Activity (HCA) materiel standardization committee works in concert with the RMC ensuring the Tri-Service Region review and incorporation of these items into the activities' stockage lists.

3-12. JOINT DEPLOYMENT FORMULARY

- a. The DMMPO, Fort Detrick, Maryland, maintains the Joint Deployment Formulary (JDF). The JDF's purpose is: establishing a baseline deployment formulary to treat the most common wounds or diseases that may affect US Armed Forces members. Inclusion must balance transportation and inventory management capabilities. It is assumed that Service members will deploy with 180-day supply of medications with resupply through Tricare Mail Order Pharmacy (TMOP).
- b. The JDF is the pharmaceutical items approved by all four Services for use in a Deployed Theater. The JDF is sourced against the Prime Vendors and the manufacturer's current availability to decrease the number of back orders and rejected requisitions an activity will receive while ordering in a deployed location. The USAMMA uses the JDF when updating and refilling medical assemblages.
- c. The JDF is updated quarterly and is available on the DMMPO Web site, https://www.dmsb.mil/ .

3-13. IDENTIFYING AND CATALOGING NEW MATERIEL

- a. Policy is established in *AR 40-61*, Medical Logistic Policies, to standardize throughout all health care activities within the USAMEDCOM the methodology to catalog medical materiel items. It is applicable to all activities and distribution centers utilizing the TAMMIS, TEWLS or the DMLSS System to provide medical supply support.
- b. This procedure will standardize the cataloging of new materiel items, accumulate purchasing data and historical demand data for deployments, and monitor standardization compliance. It will identify purchases for specific types or categories of supplies. Command assessments will be used to identify trends and issues.
- c. TAMMIS/TEWLS activities will use the Medical Item Identification Numbers to catalog new medical supply items **without a National Stock Number** (NSN). The following categories are mandatory to establish identification numbers:
- (1) Drugs with National Drug Codes (NDCs). The identification number for drugs will start with the letter "F" followed by the NDC (example: F12843101101).
- (2) Repair Parts. The identification number for repair parts will start with the letter "P" followed by the manufacturer's part number (example: P734623).
- (3) Catalog Numbered Items [Medical/Surgical (MEDSURG)]. The identification number for catalog numbered items other than drugs or repair parts will start with the letter "H" followed by the vendor's catalog number (example: H8137023590).
- (4) Medical Gases. The identification number for medical gases will start with the letter "G" followed by the vendor's catalog number (example: G1122333).
- d. The DMLSS activities will use the manufacturer part number or the NDC to catalog and identify new medical supply items **for items without an NSN**. Select the appropriate "Commodity Class" from the dropdown menu. The "MTF Restrictions" section should also be filled in to add the "Supply Classification" of the new item. The Element of Resource (EOR) will automatically be assigned by the DMLSS system based on the selected Commodity Class.
- e. When building a new catalog record the DMLSS screens mandate an entry on fields with red dots in order to proceed. There are other fields that do not have red dots but are required depending on what Type Item ID selected. The DMLSS users must complete all appropriate catalog data fields to build a new catalog record.

NOTE: Users must ensure that the Mfg Cat No., NDC, NSN, UPN or PVON fields are filled in based on the Type I tem ID selected and SOS.

(1) Drugs with NDCs. The commodity Class is "Pharmaceutical"; the MTF Restriction is 86 (All Drugs & related Items, FSC 6505); the system assigned EOR is 26GI

(Pharmaceutical); When the NDC type is selected, ensure that the NDC field has the accurate NDC data. Also input the appropriate Prime Vendor Order Number (PVON) in the PVON field.

- (2) Repair Parts. The Commodity Class is "Repair Part-medical"; the MTF Restriction is 85 (Expendable Medical Items, Not Restricted); the system assigned EOR is 26ER (Repair Part-Medical & Supply Expendable Medical); When the MFG/PN type is selected, ensure that the Mfg Cat No. field is filled in with the accurate manufacture's number.
- (3) Medical/Surgical Catalog Items (not Drugs and not Repair Parts). The Commodity Class is "Supply-Expendable Medical"; the MTF Restriction is 85 (Expendable Medical Items, Not Restricted); the system assigned EOR is 26ER; ensure the appropriate category field is filled in, i.e., NDC, NSN, Mfg Cat. No. Also input the appropriate PVON.
- (4) Medical Gases. The Correct Commodity Class, MTF Restrictions and EORs will be assigned based on classification of the gases.

3-14. STOCKAGE LEVELS

- a. Computing ReOrder Point (ROP):
- (1) Computing ROP is based on the USAMEDCOM Safety level (5 days for CONUS and 15 days for OCONUS) plus the actual Order-Ship Time (OST) for each item. The OTSG is the approval authority for changes in safety level. The OST for nonstandard items will include the average time used for processing a procurement request.
- (2) The preferred method to compute ROP is the Days Of Supply (DOS) procedures. This is used for distributed/PV/Electronic Catalog (ECAT) items and for all items in a deployed theater.
- (3) You may use the Economic Order Quantity (EOQ) procedures to compute the ROP, see *DA PAM 710-2-2*, Appendix D, for EOQ ROP with appropriate Safety Level.
 - b. Computing Requisition Objectives (RO)/levels
 - (1) DOS is the preferred method for PV/ECAT items
 - (2) Use *DA PAM 710-2-2* when computing EOQ
- (3) The operating level is a maximum of 15 days CONUS (30 days OCONUS) or as determined by the ACOM/ASCC/DRU/command surgeon when establishing the days-of-supply method. Operating levels for nonstandard items acquired under vendor service are based on quantities needed to sustain operations between resupply cycles.
- c. Calculating retention levels. When stock on-hand exceeds the RO/level, medical activities will calculate retention levels using provisions of *AR 710-2* and *DA PAM 710-2-2*. Process stocks exceeding authorized retention levels using the excess material guidance in this chapter.
 - d. Calculating stockage levels for Operating Force Medical Supply Operations;
- (1) The Command Surgeon determines the peacetime stockage objective for the Operating Force medical supply operations. The stockage objective should not exceed 90 days.
- (2) The Operating Force medical supply operations will use the DOS method or the inventory management module of an approved IS to compute the RO/level. Logistics support plans should establish days of supply needed to support designated unit operations when mobilized.

3-15. REQUISITION PROCEDURES

- a. The IMSA/MLC/MMC must provide responsive support to customers for medical items. Ways of providing this support are:
- (1) The preferred method is through a commercial contract service, such as the DoD PV/ECAT
 - (2) Local stockage of selected items will be used when:

- (a) The distance between the IMSA/MLC/MMC and the supporting commercial distributors warrants stocking items to preclude interrupting supply support
 - (b) Items are not available through supporting commercial distributors
 - (c) When item are ordered in unit of issue and sold by unit of measure
- (3) When the commercial distribution contracts cannot fill routine supply requirements, submit requisitions to DLA Troop Support Troop Support Medical using MILSTRIP procedures delineated in *AR 725-50*.
- (4) Local purchase procedures (Decentralized Blanket Purchase Agreements (DBPA)/Blanket Purchase Agreement (BPA)/Credit Card) program. Use of DBPAs are restricted to the MMCs or Master Ordering Facilities (MOF)-related activities.
- b. IMSA/MLC/MMC will enter all purchases and receipts in DMLSS/TEWLS/TAMMIS for retrospective review by the Accountable Officer, capturing demands for standardization, analyzing procurement costs, and ensuring items are purchased using the most efficient acquisition methodology.
- c. To requisition regulated medical items and/or provisioned medical equipment items, follow procedures in this chapter.
- d. Requisition Medical Care Support Equipment (MEDCASE) items by following guidance in *SB 8-75-MEDCASE*, the USAMMA, and local command publications. The supporting property account will forward MEDCASE requisitions directly to the USAMMA. These requisitions will not be processed through the IMSA/MMC. Capital Expense Equipment Program (CEEP) will be direct-fund cited when requisitioned through the medical supply account.

3-16. REQUISITIONING STANDARD AND NONSTANDARD MEDICAL MATERIEL

- a. Standard stocked items: The OCONUS IMSA/MLC/MMC may transceive (transmit and receive) an "A01" (request for standard stocked item), "A0A" for CONUS IMSA/MLC, requisitions through the Defense Automatic Addressing System (DAAS) to the supply source if the requisitions:
 - (1) Comply with local policies and procedures
 - (2) Are in MILSTRIP format (See AR 725-50)
- (3) Are for medical materiel centrally cataloged by DLA Troop Support and listed in one of the following publications:
 - AMDF, MedPDB or FEDLOG
 - UDR MEDCAT
 - MEDSILS,

http://www.usamma.army.mil/assets/apps/qbca_medsils/qbca_index.cfm

- b. Nonstandard nonstocked items: The OCONUS IMSA/MLC/MMC may transceive Document Identifier Code (DIC) "A05" (nonstandard nonstocked items) requisitions through DAAS to the supply source if the requisitions:
 - (1) Comply with local policies and procedures
 - (2) Are for medical materiel not listed in either the:
 - AMDF, MEDSILS, FEDLOG, MedPDB
 - UDR MEDCAT
 - MEDSILS,

<u>http://www.usamma.army.mil/assets/apps/qbca_medsils/qbca_index.cfm</u> are accompanied by all applicable exception data

- (3) Are prepared per procedures in AR 725-50
- c. Nonstandard medical materiel:
- (1) The IMSA/MLCs/MMCs will purchase nonstandard medical materiel locally; OCONUS IMSAs will purchase these items through the MMC. However, when the item cannot be locally obtained, requisitions may be submitted to DLA Troop Support citing:
 - DIC "AOE"

- Pertinent exception data
- Advice code "2A"
- (2) The Operating Force medical supply operations will submit requisitions to their supporting IMSA/MLC/MMC.

3-17. EMERGENCY REQUISITIONS

- a. When emergency or urgent medical materiel requirements exist (to save lives or prevent suffering or distress), the IMSA/MLC/MMC will expeditiously process requisitions from supported HCAs using the issue priority designator "03" (life or death) requisitions. Life or death requisitions will be submitted to DLA Troop Support only when the item is not available locally. The quantity ordered should reflect the minimum requirements for the particular emergency. Particular attention should be given to customer's requests for in-vitro diagnostics and reagents. Because of the type of materiel involved, activities should be certain that a life or death situation is involved before submitting the requisition on that basis. Non-receipt of incremental shipments is not in itself a justification for submitting a life or death requisition. Submit requisitions telephonically to the Medical Customer Operations Center (MCOC) at DLA Troop Support. Normal duty hour numbers are commercial 215 737-2341 or DSN 444-2341.
 - b. The following information, at a minimum, is required on the requisitions:
 - Name of the physician administering to the patient
 - Diagnosis and prognosis of patient(s)
 - Preferred mode of shipment
 - Telephone numbers of Requisitioners (on & after duty) and points of contact
- c. The commander or designated representative will personally review and document all requisitions with an urgency of need designator "A" or "B" per the *DA Pam 710-2 series*. The IMSA/MLC/MMC will perpetuate all urgency of need designator "A" requisitions from supported activities.
- d. Valid exception data for urgency of need designator "A" and "B" requisitions are requests for shipment using:
 - (1) The fastest traceable means
- (2) Shipments by specific mode, i.e., commercial air. If commercial air is requested, the IMSA/MLC/MMC will provide an appropriate transportation fund citation. Do not delay life or death "03" requisitions in order to verify or determine the appropriate fund site.
- e. When Operating Force medical supply operations submit emergency urgency of need designator "A" and "B" requisitions to their supporting IMSA/MLC/MMC, the unit commander will authenticate the priority assigned to the requisition per the *DA PAM 710-2 series*. The Operating Force medical supply operation will process emergency requisitions from supported units. The requisition must be properly authenticated, provided the requisitions cannot be filled from on-hand stocks.

3-18. ACQUISITION METHODOLOGY AND STRATEGY POLICY & PROCEDURES

a. Activities will maximize the use of logistics Automated Information System (AIS), to maintain centralized visibility of all materiel and service procurements. All transactions will be loaded into the logistics AIS database so accountable officers can functionally review and effect necessary changes to the procurement processes. MEDSURG and maintenance procurement processes will be centralized, providing oversight and management through the most preferred acquisition method/strategy while capturing usage for standardization efforts.

RMC Logistics Chiefs are the authority deciding the extent of centralization of the acquisition processes within the HCA Logistics Divisions.

- b. The following acquisition method strategies are prioritized by USAMEDCOM:
- (1) DLA Troop Support PV Programs. Information is located at
- https://dmmonline.dscp.dla.mil/Portal/PrimeVendor/PrimeVendorHome.aspx
- (2) The DLA Troop Support ECAT Program. Information is located at https://dmmonline.dscp.dla.mil/Portal/ECAT/EcatHome.aspx
- (3) PRweb/Paperless Contracting. Information is located at https://medlogspt.army.mil
- (4) Other e-commerce sources such as the current DLA Troop Support PVs located at http://www.cardinal.com/, http://www.owens-minor.com/ and DLA EMALL at https://dod-email.dla.mii/acct/
 - (5) DLA, NICP and Depot
 - (6) Government Purchase Card
- c. The USAMEDCOM established goals and management objectives for utilization of MEDSURG Inventory Management (IM) PV/ECAT programs. USAMEDCOM activities will monitor PV/ECAT utilization on a monthly basis. The minimum goals and objectives are calculated as the value of (PV + ECAT) as a percentage of (PV + ECAT + Local Purchase + Purchase Card Purchases).
 - (1) The MEDCEN and MMC goal is 60%; management objective is 55%
 - (2) The MEDDAC goal is 70%; management objective is 55%
- d. The DWCF-funded activities are assessed a DLA Cost Recovery Fee (CRF) for Contracted and Non-Contracted local purchases:
- (1) The DWCF-funded activities using DMLSS will ensure that the "Supplementary Logistics Fund" is used for equipment and local purchase non-stocked acquisitions for internal customers. A separate DHP purchase card will be established for making these purchases of items meeting the Micro Purchase Threshold.
- (2) The DWCF will be utilized for the following type purchases; Prime Vendor, ECAT, stocked, Contracted and Non Contracted local purchases and supply expendables for external customers (i.e., deployment/readiness).
- e. Implementation of Regional Incentive Agreements (RIAs) and Distribution and Pricing Agreements (DAPAs). The RIAs and DAPAs provide major opportunities to achieve significant cost avoidance and optimization through standardization and consolidation of requirements. It is the HCA Commander's responsibility to ensure implementation and compliance with RIAs/DAPAs. The HCA logistics/Supply Chain Management is responsible for implementation of RIAs and DAPAs negotiated within the Military TRICARE Regions, while managing the phase-out of items eliminated due to the implementation of the RIAs/DAPAs.
- f. The USAMEDCOM has established goals and management objectives for utilization of MEDSURG PV/ECAT programs. Related information on performance metrics is found beginning in paragraph 3-64 of this SB.

3-19. PRIME VENDOR AND ELECTRONIC CATALOG AS A SOURCE OF SUPPLY

- a. The overall goal for materiel acquisition is increasing the use of electronic commerce alternatives while decreasing reliance on manual, labor-intensive procurements, i.e., credit cards. Two programs maximizing use of e-commerce methodologies and providing greater system-wide economies are the DLA Troop Support PV and ECAT programs.
- b. The DLA Troop Support pharmaceutical and MEDSURG PV/ECAT include commercial distributors using:

Distribution and Pricing Agreement (DAPA) items

- Federal Supply Schedule (FSS) items
- PV/ECAT items

- PV/ECAT committed volume/RIA items and
- Other e-tool sources

This program is mandatory for USAMEDCOM activities for all available products and serves as the primary acquisition method for pharmaceuticals and MEDSURG materiel.

- c. Required actions to be taken by the activity to increase PV utilization:
 - (1) Communicate weekly with the PV representative to discuss:
 - Usage data including all Electronic Data Interface (EDI) relevant to usage

NOTE: DLA Troop Support, DMLSS, and the PVs use the EDI 830/850/855/856 transaction sets to calculate and report contractual fill rates in Gen III and Gen IV contracts.

- Follow up on any Aged Due-Ins or backorders
- CREST Orders and possible increase in usage
- Possible non-usage to usage items
- (2) Ensure all non-usage items are ordered under specific Routing Identifier Codes (RICs)
- (3) Request stockage of DAPA items available from the PV if not already in the PV distribution center
- (4) Review and adjust usage levels with the PV representative monthly utilizing the DMLSS "PVM/PVP Usage Variance Exist for Processing" report. At the end of monthly processing, the system will send a pending action message to review PVM/PVP Status (if you have been assigned the user role, User Pending Action). This data will include calculations of what to order, based on the last 90 days use. These calculations are based on the report usage, actual usage, and the variance percentage set on the contract tab of the PV SOS record. This provides the sites the means to send and update their usage to the PV, which is used in calculating the fill rate.
- (5) For PVM/PVP items, the Usage Varied tab shows items ordered three or more times in the previous 90 days. Based on the recurring orders, you might need to change the delivery method from NUS to USE (for DPV items) or from NUA to USA (for ACPOP items). The screen displays how many times an item was ordered in the prior 90 days, monthly usage in the previous 30 days and in 30 day increments. The user must review and choose to accept, update, or reject each usage change recommendation monthly. For example, if you had an increased but temporary need for an item, the system would increase your usage but you would decrease the number once the need passed. See procedures listed below:
 - Click the box to the left of the item you want to check/change.
- Click leveling on the vertical toolbar to view the monthly demands. Check for trends and variances from last year. If you determine the usage should be updated:
 - Click Close
 - Verify/change the Updated Monthly Usage
 - Check the Process Indicator Box
 - Click **Proc I tems** on the vertical toolbar
- Click \mathbf{OK} at the prompt and the system will automatically send the file to PV as part of the EOD process.

NOTE: To process all of the records at one time click the Check icon on the vertical toolbar. This will place check marks in all the records and allows sending all the updates at once when you click on the Proc. Items icon

- d. All sites need to monitor and work the usage data in the AIS. This process will help to manage stocks in the warehouse and increase the PV fill rate. To do this, follow the procedures below:
 - Go to IM and click on Utilities
- Click on Review Usage (there are several choices in the drop down and all should be reviewed at least monthly)
 - Click on Send Usage
 - Review each item to determine if the usage needs to be updated with the PV
- Highlight the items needing updating and click on the > to bring them to the right side of the screen

- Click Process on the vertical tool bar
- A pop-up screen appears saying "This will send your current estimate usage for the selected record during EOD. This will reset the Date Usage Sent for the selected record. Do you want to continue?" Click Yes
 - Click Close

Usage data will be sent to the PV at the EOD run.

- (1) Continuously review local purchase and credit card purchases with the PV representative for PV eligible items to reduce dependency on the PC
 - (2) Use DOS versus EOQ for inventory management
 - (3) Order smaller quantities more frequently
 - (4) Review items on Backorder with the PV at least every two weeks
- a. The activity should ensure the PV is accomplishing and reporting to the activities the following tasks to increase utilization:
 - (1) Weekly communication with the activity
 - (2) Notify the activity when usage items are stocked
 - (3) Notify the activity when backordered items are received
 - (4) Furnish the activity listings of items stocked by the distribution center
- (5) Minimize temporary out of stock. Address the temporary out-of-stock items routinely (minimum at the weekly meeting) with the activity
 - (6) Capture demands on kills/cancellations
 - b. Actions to be taken by the activity to increase PV fill rate of usage items:
 - (1) Work rejects daily. (Some rejects can be caused or affected by the activity):
 - R1 Not on Contract
 - R2 Invalid Item Identification
 - R3 Invalid Unit of Issue
 - R6 Not on Customer Usage List
 - R7 Reorder as Drop Shipment
 - AR Quantity Exceeds Allocation
 - AA Customer Exceeded Forecasted Demand Quantity (Crest)

The PV should work the other rejects.

- (2) Reconcile usage versus non-usage items on a monthly basis with the PV representative
 - (3) Order more frequently for smaller quantities
- (4) Do not set the logistics IS to automatically reorder on a daily basis, if the item cannot be filled by the PV in a reasonable period of time (e.g., if the PV warehouse is temporary out of stock or an item is backordered). Such continuous reordering does nothing to obtain the item and increases the number of unfilled/cancelled requisitions, thereby lowering the fill rate. DMLSS uses the contractual fill rate business rules when calculating and reporting monthly fill rates for each individual ordering facility. DMLSS is the only source to establish usage and transmit initial usage to the Prime Vendor (PV) through an EDI 830. DMLSS tracks and accumulates actual demand for usage and non-usage items.
- The fill rate is based on the Initial EDI 856 Advance Ship Notice transaction set received (only those products for which the ordering facility has provided monthly usage data to the PV), Calculations for fill rate exclude
 - Any item quantities ordered that exceed 110% (for PVM items), or 150% (for PVP items) of the monthly usage data item quantity provided to the PV (by means of the EDI 830).
- (5) All customer-caused rejections (e.g., orders with incorrect PV order number) See below:

- AA Item Rejected QTY Exceeds Usage Level
- R2 Item Rejected, Invalid Item Product Number
- R3 Item Rejected, Invalid Unit of Issue
- R6 Item Rejected, No Usage Data
- R7 Item Rejected, Reorder as a Drop Ship
- (6) Percentage is calculated as:
 - Usage Data Item Lines Shipped in Full divided by Usage Data Lines Ordered.
 - Usage Data Lines Ordered
- The fill rate is the key metric used to measure the performance of the PV contracts as well as the success of the PVs. The fill rate is calculated and reported to a single decimal position, for example, 95.1%.
- (7) The PV Fill Rate Report design is based on due-in line items and EDI transactions and enables the sites to accurately evaluate the PV's Fill Rate percentage. The report can be displayed in summary or detail formats. The PV has 30 days from the Usage Sent Date of the EDI 830 to stock a given item. The Delivery Method is set to USE for new PV catalog records or for items changing delivery method from NUS to USE. However, DMLSS initially sends orders as NUS until one of the following occurs:
 - 30 days pass
 - DMLSS receives an EDI 832 indicating the vendor stocks the item
- (8) Orders placed during this initial 30 days will not be used in fill rate calculations. Whenever the item's usage changes (and a resulting EDI 830 is transmitted), DMLSS stores the old usage values and the date of change. These records are purged after 2 years. This provides more accurate Fill Rate Reporting as orders are compared to the item's Usage and CREST (Contractually Required Equal/Exceed Ship Total) quantities at the time the order was placed, instead of the current usage. The report displays the PV Fill Rate data by month. For each month of the report, DMLSS examines the new usage history table to determine the usage quantity for that month and calculates the CREST.
 - For PVP, the CREST is 150% of the usage quantity
 - For PVM, the CREST is 110% of the usage quantity
- (9) The reports compares the EDI transactions received for each order to the usage and CREST quantities, and displays an aggregate Fill Rate percentage for that month. The detail report enables users to see the status (reason) codes from the EDI 855. Only the initial EDI 856 received is used in calculating Fill Rate percentages. Orders do not appear on the Fill Rate Report until the EDI 856 has been received or the item has been received.
- (10) The PV Fill Rate Report generates a list of PV fill rate data by month. From the criteria screen you can select four different reports to generate:
 - Detail Item
 - Detail Call Number
 - Summary Item
 - Summary Call Number
 - (11) Use the following steps to generate and review these reports.
 - (a) In IM, on the Navigate menu, click Standard Report.
 - (b) Select Prime Vendor Fill Rate.
 - (c) Click **View** from the vertical toolbar.
 - (d) Select Prime Vendor Fill Rate.
 - (e) Click **View** from the vertical toolbar.
 - (f) On the Criteria screen:
 - 1) Select a Report Type by clicking either Detail or Summary.
 - 2) Select Show By either Item or Call Num.
 - 3) Select Month and Year from drop down menu for Period.
- 4) You can search for a PV by entering information in the Prime Vendor box or Select PV(s) by highlighting one or use your Ctrl key to highlight multiple PVs.

Note: This list can be sorted by SOS, PV Type, or Name of the PV.

5) Click single right arrow to select (move to the right column)

highlighted items.

- 6) Click the double right arrows to select all of the items.
- 7) Click OK.
- 8) A report window appears with the results.
- 9) To generate reports by item, select a PV and click Show Items.
- 10) Use the box under the Search Items button to enter data for finding

an item.

- 11) After finding your item(s) you can refine the search by using the arrow keys to select individual items or several items to move them into the right-hand box.
 - 12) Highlight the items.
 - 13) Click OK to generate the reports.
- c. The Activity should ensure that the PV accomplishes the following tasks to increase the fill rate:
- (1) Notify Activity when usage items are restocked (removed from backorder status)
 - (2) Notify Activity when usage candidate is entered as usage in the PV system
- (3) Work with the Activity on a daily basis addressing rejects not caused by the Activity (e.g., temporary out of stock, R4 Manufacturer/National Backorder)
- (4) Notify Activity when a non-usage item has enough demands to qualify as usage
- d. The DLA Troop Support ECAT program continues to expand and includes laboratory, optical, dental, medical equipment, manufacturer-direct and general MEDSURG items (available under ECAT Joint Venture Program). The program minimizes administrative workload, overhead costs and interest payments by streamlining electronic ordering and financial processes through the Military Standard Billing System (MILSBILLS). This program is mandatory for USAMEDCOM activities for products available under the program. A full description of the functionality and features of the DLA Troop Support ECAT system can be found at the ECAT webpage:

https://dmmonline.dscp.dla.mil/Portal/OrderingPrograms/ECAT/EcatHome.aspx

3-20. VENDOR INVENTORY SERVICE

The IMSA/MLC/MMC will use direct-order and other electronic vendor (INTERNET based) inventory services provided by commercial medical material distribution organizations (PV and ECAT). The DLA Troop Support Pharmaceutical and MEDSURG PVs provide on-demand shipment of material.

- a. The IMSA/MLC/MMC will use these services to augment in-house capabilities for standard and nonstandard items. This augmentation provides significant benefits for managing short shelf life items and an alternative to stocking and reducing inventory at the installation level.
- b. Where appropriate, the IMSA/MLC/MMC may authorize other SSAs and customers to use direct order and other electronic vendor-inventory services to satisfy requirements. All External Activities (Not USAMEDCOM Assets) desiring direct ordering authority from the PV must coordinate this with the supporting IMSA and be approved by their respective higher command and the USAMEDCOM (MCLO-O). The DLA Troop Support PV and ECAT systems are the AMEDD primary means of acquisition. All materiel must be bought through PV and ECAT systems when available. PV and ECAT prices may occasionally be higher, when considerably higher the activity needs to make a judgment call to acquire it at the most economical price while considering the acquisition time and man-hour requirements. The Activity must challenge prior to acquisition and document the challenge by the higher ECAT price by contacting the DLA Troop Support ECAT Help Desk at 800-290-8201 or in an email to dscpecathelp@dla.mil. Higher PV prices may also be challenged through the DAPA office or by calling 215-737-7124, DSN 444-7124.

3-21. DEPARTMENT OF VETERANS AFFAIRS (DVA) AS A SOURCE OF MEDICAL MATERIEL

The DVA is a source of medical materiel authorized for local purchase. The DVA contracts with firms for common use supplies and services; these contracts are summarized in the *Federal Supply Schedule* (FSS). When making local purchases from *FSS* sources; follow the provisions in the Federal Acquisition Regulation (FAR).

3-22. LOCAL PURCHASE FOR MEDICAL MATERIEL AND SERVICES

The preferred purchasing methodology is the DLA Troop Support contracted commercial distributor/PV/ECAT. When the PV/ECAT cannot meet the requirement, local purchase may be utilized. Select Army sites are empowered to make local purchases of medical and medical-related materiel using DLA DWCF, 7H funds. As specified in the AMMA, these acquisitions are limited to required purchases of medical materiel for stock, e.g., Prime Vendor stock outages or non-distributed items and specific instances, e.g., deployments and Prime Vendor stock-Outs where customer funds cannot be cited without unreasonably delaying the site's ability to meet customer's requirement. Under all other conditions, Army or customer funds should be cited for local purchases. Additional guidance can be found in the AMMA Standard Operating Procedures. The IMSA/MLC/MMC should consider the following when local acquisition of materiel is appropriate:

- a. The IMSA/MLC/MMC will use local purchase procedures only when PV/ECAT is not available or economically feasible (see 3-20 b) to satisfy supply requirements of supported customers. Local purchase methods include:
- (1) Direct-order (e.g., EMALL) and other electronic (INTERNET based) DoDapproved vendor-inventory services
- (2) Decentralized Blanket Purchase Agreements (DBPAs). **Use of DLA Troop Support DBPAs is restricted to the MMCs and MOF-related activities.**
 - (3) Supporting contracting office where deemed appropriate by the MSO
 - (4) Government purchase card/credit card program
- b. The Operating Force medical supply operations will obtain local purchase support through their supporting IMSA/MLC/MMC. The activities should comply with IMSA/MLC/MMC procedures when submitting Purchase Requests (PRs).
 - c. The PRs must:
 - (1) Be made on a competitive basis to the maximum extent possible.
- (2) Establish and describe requirements for products and services based on actual needs of the government, not personal preference, and on the minimum essential characteristics meeting mission requirements.
- d. When government needs are such that only a particular product is acceptable, the customer will attach a justification for other-than-full-and-open competition to the PR. Activities should consider equipment compatibility and other conditions or circumstances that may necessitate sole source procurement. Additional to the factual statement, PRs will include facts concerning test and evaluation of potential products and will identify competitive products to the maximum extent possible. The factual statement should:
- (1) Cite the physical, functional, or other characteristics essential to the needs of the government
- (2) Identify the physical and functional characteristics peculiar to the requested product or service
- e. The PRs must include all available information needed to receive the desired materiel. Complete information will prevent unneeded correspondence and will reduce lead-time. The accountable Officers at DWCF sites have the additional responsibility of ensuring

that all purchases made using DLA fund (fund code 7H) provide the data required by DLA to pick up the materiel into DLA inventory.

- f. The Principle Assistant Responsible for Contracting (PARC) is the proponent for the Government purchase card program. The USAMEDCOM activities will use only Government purchase cards issued by the USAMEDCOM contracting offices. The USAMEDCOM contracting offices will provide the following types of guidance.
- (1) Clarification of advice from the Assistant Secretary of the Army for Research, Development, and Acquisition (ASARDA), to include providing interpretations, clarification, and resolution of conflict between implementing activities and ASARDA.
- (2) The USAMEDCOM policies and responsibilities regarding the Government purchase card program
 - (3) Monitoring and reporting USAMEDCOM progress to ASARDA
- g. Logistical responsibilities are identified in PARC memorandums and implementation plan for purchasing of supplies, equipment, and services.

3-23. LOCAL PURCHASE OF SELECTED ITEMS OF MEDICAL MATERIEL

The following medical materiel and equipment can be purchased locally:

- a. Items, Including Repair Parts Required Immediately: These items are needed to save lives or prevent suffering and can be purchased by following normal supply and financial procedures. The *DFAS-IN Regulation 37-1* authorizes that these purchases, if necessary, be made in the absence of funds.
- b. Occupational Therapy Supplies and Equipment: These items are authorized for use by occupational therapists.
- c. Professional Books and Periodicals: These include all library material required by health care personnel involved in direct or indirect patient care.
- (1) The OCONUS activities may order medical books and periodicals through DBPAs awarded by DLA Troop Support. If the required materiel is not available through DBPAs, send requisition to DLA Troop Support at telephone Commercial 215-737-2112 or DSN 444-1212.
- (2) Subscriptions for periodicals and journals may exceed one (1) year when it is more cost effective.
- (3)To obtain a limited number of books, the FSS for Federal Supply Group 76 may be used.
 - d. Wigs (Cranial Prostheses): These can be supplied to:
 - (1) Females with alopecia (hair loss) or
 - (2) Males with alopecia under the following conditions:
 - (a) Secondary to specialized medical treatment
 - (b) Along with disfiguring scars
- (c) Resulting in psychiatric disorders, and in the medical authority's opinion, the wig would be beneficial therapy.
- e. Post-Mastectomy Prostheses And Brassieres: The HCA commander must authorize the post-mastectomy prostheses, brassieres, and wigs as part of the overall course of treatment.
- f. Medicinal Gases: These can be purchased only when available in satisfactory quality and volume per US Pharmacopoeia standards. Available from:

US Pharmacopoeia 12601 Twinbrook Parkway Rockville MD 20852 Telephone 800-822-8772

- g. Furniture and furnishings for clinical, waiting, and lounge areas.
- h. Contact Lenses when authorized by AR 40-63/Naval Medical Command Instruction (NAVMEDCOMINST) 6810.1/ Air Force Regulation (AFR) 167-3.
 - i. Prosthetic Devices, Implants, Appliances, and Accessories.
 - j. The MEDCASE Requirements: See current version of SB 8-75-MEDCASE.
- k. Prescription Safety Glasses: Prescription safety glasses are authorized solely for a specific job assignment per AR 40-63, Technical Bulletin Medical 506 (TB MED 506) and Common Table of Allowances (CTA) 50-900. Prescription safety glasses are authorized to members of the uniformed services only on a non-reimbursable basis. Procedures to obtain safety glasses for Federal civilian employees are contained in TB MED 506.
- I. Medical Research Mission or Environmental Laboratory Materiel: The laboratory commander must authorize this materiel.

3-24. LOCAL PURCHASE RESTRICTIONS

- a. Purchase only FDA-approved drugs; exceptions are listed in AR 40-7.
- b. Do not purchase vaccines and immunizing agents locally unless one or more of the following conditions have been met:
 - (1) The item is listed in the AMDF, FEDLOG, UDR, MEDCAT, MedPDB or MEDSILS
 - (2) The Army has approved or recommended the item for use
 - (3) The Surgeon General has specifically approved the item
- c. Do not purchase nonstandard equipment, for which a standard comparable item is available, unless it provides features clearly needed in the health care service.
- d. Do not purchase standard or nonstandard items needed for facility alterations, additions, expansions, or minor new construction before approval and funding of the construction project.
- e. Follow the restrictions contained in the FAR and any supplements to purchase items of foreign origin.
 - f. Purchase infant transport under these conditions:
- (1) When transport incubators or bassinets are used solely for ground transport. These items must be FDA approved.
- (2) When infant incubators are used for air transport, the items must have been previously approved by the

US Air Force Aeromedical Testing Branch 311 Human Systems Wing/YAML Bldg. 160, Room 134 2485 Gillingham Drive Brooks Air Force Base San Antonio TX 78235-5105 g. Do not purchase or use investigational drugs without the prior written approval from TSG. Submit requests for approval to the US Army Medical Materiel Development Activity (USAMMDA):

Commander, USAMMDA ATTN: MCMR-UMZ 1430 Veterans Dr Fort Detrick MD 21702-9232

AR 40-7 contains additional guidance on investigational drugs.

- h. Do not purchase or issue drugs classified "ineffective 1A" by the FDA.
- i. Do not purchase regulated medical items (see Glossary) and those authorized in major medical assemblages (*SB 8-75 Series*) without approval of TSG.
 - j. Purchase orthopedic footwear for authorized individuals using guidance in:
 - AR 32-4
 - DLAR 4235.18
 - AFR 67-125
 - Navy Supply Instruction (NAVSUPINST) 4400.70C
 - Marine Corps Order (MCO) 4400.137A
 - AR 700-84 and AR 40-3
- k. Purchase hearing aids, batteries, and replacement ear molds through the medical supply channels from the DVA acquisition sources.
 - I. Do not purchase diagnostic imaging systems unless authorized by the USAMMA.
- m. Purchase infant feeding formula using purchase orders, PRs, or BPAs. The IMSA/MLCs/MMC may receive formula at no cost providing the authorized purchase order, PRs, or BPAs call numbers are processed using supporting contracting office prescribed procurement procedures. All MTFs using DMLSS will maintain and issue feeding formula utilizing DMLSS AM. This assemblage will not report to JMAR.
- n. Do not purchase investigational equipment not yet certified by the FDA without TSG approval. Submit requests for approval through command channels to

Commander, USAMEDCOM

ATTN: MCLO-O

2050 Worth Road, Suite 8

Fort Sam Houston TX 78234-6108

- o. The installation's preventive medicine service, in coordination with the safety committee, will define, develop, and/or review approval procedures for purchasing medical materiel locally. These procedures must mitigate potential harmful health and environmental effects. The MSO will request the Materiel Safety data Sheet(s) (MSDS) from the manufacturer.
- p. Any equipment, supplies, or services offered to the US Government by a contractor on a "no cost" basis will follow the procedures and regulations contained in:
 - (1) AR 1-100 and AR 1-101
 - (2) FAR and DoD FAR (DFAR) Supplement (contract or purchase order)
 - q. The term "no cost" includes:
- (1) Equipment, supplies, or services provided as a gift or donation to the government
- (2) Equipment or supplies provided to the US Government for determining suitability for future purchases by the government, whether or not the items are consumed through use

- (3) Equipment temporarily loaned to the government
- (4) Equipment or supplies provided to the government either on a temporary or permanent basis, but conditioned upon purchase
- r. An evaluation must determine total cost to the government under any of the methods described above. The evaluation should include all applicable costs (i.e., consumable supplies, transportation, maintenance, training, site preparation, installation, and associated equipment, etc.).
- s. If the contracting method is chosen as the most appropriate means of acquiring material or services, the following applies:
 - (1) A valid requirement must exist for the materiel or service
- (2) A provision will be included in the contract concerning the ownership and disposition of the "no cost" equipment and/or supplies in the event the contract is terminated or not renewed
- (3) Administrative or regulatory approvals required for automatic data processing, word processing, office automation system equipment, or MEDCASE will be obtained prior to submission of PRs to the contracting office, whether or not these items are offered at "no cost" to the government
- (4) A PR will be submitted per local procedures to the supporting contracting office. The PR will detail all known costs determined by the evaluation
- t. Property accountability will be established upon receipt of the property for all equipment items either as government owned or other-than-government owned, depending on the status of the equipment.

3-25. PURCHASING SERVICES AND RENTALS

- a. The FAR, as supplemented, provides guidance concerning contracting for personal and non-personal services. Non-personal services may be locally purchased. Examples of non-personal services are as follows:
 - (1) Medical equipment repair when in-house maintenance capability is inadequate
 - (2) Installation of equipment when not included with the original contract
 - (3) Consultation services
 - b. Rent or lease equipment when:
 - (1) Needed to satisfy an emergency medical requirement
 - (2) Available only through lease
 - (3) The lease is more cost effective than purchasing
 - c. Follow property accountability guidelines for all rented or leased equipment.

3-26. PURCHASING SPECIAL DENTAL MATERIEL

- a. The DLA Troop Support has established indefinite requirements contracts and DBPAs with various companies to purchase prosthodontics supplies, to include:
 - (1) Artificial teeth
 - (2) Facings
 - (3) Backings
 - (4) Mold guides
 - (5) Orthodontic supplies
 - (6) Partial denture casting alloys and accessories
 - (7) Other dental accessories and materiel
 - b. Purchase procedures for dental materiel are as follows:

- (1) Use of the commercial distribution contracts or DLA Troop Support's ECAT program
 - (2) Use of DBPAs by activities that provide orthodontic care

3-27. MEDICAL EQUIPMENT AND PROVISIONED ITEMS

- a. Medical equipment end items purchased for field use and requiring unique support and maintenance will be procured with the following provisioned items:
 - (1) Transportation/carrying case
- (2) Accessories and consumables required for item to be functional when received (3-day start-up kit)
 - (3) Operator and maintenance manuals (1 hard copy, 1 electronic copy)
 - (4) Training material, including Operator & Maintenance materials
 - (5) Consumables and accessories item list
- b. Medical equipment and provisioned items will be assigned a model-specific Acquisition Advice Code (AAC) "J" and NSN. The AAC "J" NSN will be used for procurement of the equipment items. The items to support and maintain the make/model specific medical equipment and provisioned items will be requisitioned using an AAC of "L."
- c. Medical equipment and provisioned items can be Other Procurement, Army (OPA) or OMA funded as determined by the appropriation and budget activity account code of the Materiel Category Structure Code (MCSC) in the AMDF or FEDLOG.
- d. The USAMMA will centrally fund all new components, both OPA and OMA, identified to a Unit Assemblage (UA) for Units being sustained. All other units are to keep their sets maintained to the as fielded UA listing. If a Unit Commander determines they are procuring the updates, notification to the USAMMA is requested.
- e. The USAMMA messages will announce provisioned medical items, which are available on the USAMMA website (http://www.usamma.army.mil).
- f. Basic requisitioning procedures for all procurement appropriation provisioned medical equipment items are as follows:
 - (1) Prepare standard MILSTRIP requisitions per AR 725-50
- (2) Forward requisitions through appropriate Class VIII supply channels to the USAMMA for funding and requirement validation review
 - (3) Use "AOE" or "AO5" as the DIC for all requisitions
- (4) Use "B69" as the Routing Identifier Code (RIC) for all requisitions for AAC "J" end-items to the USAMMA
- (5) Use the requesting Unit's Department of Defense Activity Address Code (DODAAC) in the requisition's document number. If the supporting automated system requires the DODAAC SSA in the document number, identify the requesting unit in the supplementary address field. All requisitions will contain the original requester's complete document number and the in-the-clear name of the unit, i.e., 228th Combat Support Hospital (CSH), in the EXCEPTION DATA accompanying the requisition.
- (6) Submit the requisition to the USAMMA by message with an information copy to the appropriate ACOM/ASCC/DRU. Mail may be used as an alternative submission method. Do not submit requests for Procurement Appropriations provisioned medical equipment items through the DAAS.
- (7) Include the following information in the exception data for each requisition (the requesting unit must furnish this information).
 - (a) Current authorization (TOE/MTOE and effective date)
 - (b) Unit Identification Code (UIC)
 - (c) Reason for shortage (that is, initial issue or replacement)
- g. The USAMMA will forward all validated and funded requisitions to the appropriate contract vehicle for procurement.

3-28. PURCHASING REFERENCE BOOK SETS FOR MEDICAL OPERATING FORCE UNITS

- a. Reference AR 40-61, para 3–34, on book sets for medical Tables and Modified Tables of Organization and Equipment (Operating Force) units.
- b. The requirement and authorization for medical Book Sets is not provided by Line Item Number (LIN) in an organization's TOE/MTOE. Medical Book Sets are authorized in the CTA 8-100, Army Medical Department Expendable/ Durable Items.
 - (1) The AMEDDC&S has the responsibility to:
 - Determine book set components.
 - Review the Medical Book Sets on a three year cycle
 - Book sets are not listed as components of other assemblages.
- (2) The USAMMA publishes changes to book sets annually in the DA SB 8-75-S9 (20 September). The SB contains the Basis of Issue (BOI) for all medical book sets authorized.
 - c. To obtain individual reference manuals for book sets, using the following steps:
 - Use local purchase procedures.
 - Units may update book sets and reference manuals as required.
- Commanders may increase the number of manuals within a book set as long as the required minimum number is maintained in the assemblage IAW SB 8-75 series.

3-29. INVENTORY ACCOUNTING

Use the following accounting methods for stocks. These procedures apply to manual systems and logistics ISs.

- a. The IMSA/MMC/MLC maintains accountable records using guidance in AR 710-2, DA PAM 710-2-2, and this SB.
- b. Other Operating Force medical supply operations will maintain informal inventory accounting records. These records should be maintained per *AR 710-2* and *DA PAM 710-2-1*. Accurate maintenance of these records will maximize efficiency and accuracy of records and effectiveness of training.
- c. Medical Operating Force units will account for items stocked and for components of medical assemblages.

3-30. INVENTORY AND ADJUSTMENT

- a. The IMSAs, MLC, MMC, and other medical supply operations must follow procedures in *AR 710-2* and *AR 735-5*, *DA PAM 710-2-2* and *DFAS-IN Reg. 37-1*, when inventorying and adjusting medical stocks. MTFs, using DMLSS will use AIT devices for conducting annual and cyclic inventories.
- b. Adjustments for the account with a per-line-item value of \$1000 or above will be approved by the HCA commander (must be 05 or above). Adjustments below \$1000 can be approved by the MSO or other properly delegated official. HCA Commanders in the grade of 06 or above may delegate approving authority to an Army Officer in the grade of 05 or above or DA Civilian employee in the grade of GS-14 or above. However, delegation to the Chief of Logistics is not permitted. Delegation authority is outlined in *AR 735-5*.
- c. The goal for inventory adjustment (gains and losses) is to keep the adjustment below five percent of the RO/level dollar value per fiscal year (AR 735-5).

- d. The MSO must conduct causative research on all lines having a dollar value adjustment above \$1,000 per line item, and on all controlled item discrepancies regardless of value.
- e. Inventory Adjustment Reports (IARs) will be prepared and forwarded to the approval authority within 30 calendar days after completion of the inventory.
- f. The approval authority will take final action on the Inventory Adjustment Report (IAR) within five working days of receipt or will return the IAR to MSO/Accountable officer for additional research. When an IAR is returned for further research, 15 days will be allowed for the research. The approval authority may grant extensions of up to a total of 30 additional days.
- g. A disinterested officer (this may be an officer, noncommissioned officer or civilian of appropriate rank/grade, E7 or GS-7 or above) appointed on orders by the commander will inventory controlled medical items monthly, ensuring proper accountability for the items. The disinterested officer may not work or be assigned in Logistics or Pharmacy and must be rotated monthly to prevent a potential conflict of interest.
- h. The monthly disinterested inventory will be conducted by the 10 working day of month and typed written report submitted to the MTF commander Not Later Than (NLT) the 15th workday of each month.
- i. Losses of any controlled substances will be reported as a serious incident (SIR) IAW OTSG/MEDCOM Policy Memo 09-030 and AR 190-45 paragraph 8-2 thru 8-3.

3-31. REQUISITION SUPPORT PROCEDURES FOR MEDICAL ACTIVITIES ORDERING EXPENDABLE, DURABLE AND NON-EXPENDABLE ITEMS

- a. Organizational elements of Generating Force HCAs will submit requests for:
- (1) Non-Medical Durable and all Non-Expendable items (example: IT equipment, furniture, storage bins, periodicals, promotional items, non medical items, etc.) to the supporting Property Management division/branch
- (2) All Accountable Equipment (includes maintenance significant items and all EOR31 type (CEEP) items, etc (see chapter 5 this SB for "Accountable" items) to the supporting Property Management Division/Branch
- (3) Medical Durable and Expendable materiel (Med/Surg and Pharmaceuticals) to the supporting Materiel division/branch
- (4) Self-Service Supplies available through EMALL will be ordered through established channels
 - (5) Mandatory Blanket Purchase Agreements (BPAs) for Office Supplies.
- (a) On 21 September 2004, mandatory Army BPAs became effective for Armywide purchase of office supplies using the Government purchase card. They are located on the DoD EMALL website: https://dod-emall.dla.mil/acct/. Cardholders are no longer authorized to place office supply orders directly through vendors, General Services Administration (GSA) Advantage, or locally established BPAs and contracts.
- (b) BPAs are established to standardize the ordering process and provide cost-effective, customer-focused delivery of office products while complying with statutory requirements to purchase comparable products available from the blind and severely disabled vendors under the JWOD Program.
- (c) Users must LOGON to the EMALL and establish an account using DODAAC beginning with a "W". If unable to access the EMALL contact:
 - CONUS the help desk at 1-877-352-2255 or DSN 661-7766
 - OCONUS call 1-269-961-7766 or DSN 661-7766 and select EMALL

from the menu or email https://dod-emall.dla.mil/acct/. (Use of the DoD EMALL requires Netscape Navigator 4.04+ or later or Internet Explorer 4.0+ or later with both cookies and Java Script enabled).

- (d) Exceptions to the mandatory use of the BPAs and DoD EMALL are as follows:
- If the DoD EMALL is unavailable for more than 24 hours, cardholders may place an order with a BPA vendor through another form of communication
- If an installation agreement exists, cardholders will purchase office products from local alternative self service supply stores known as base support
- If the lowest price for a mandatory JWOD product among the three potential sources (BPA vendor, Non-BPA vendor, and the base support store) is above fair market value, the product may be purchased at the most economical price by any means. In such a case, document the prices and notify the Army JWOD POC by calling 703-696-5069.
- If an urgent office product requirement exists, cardholders may purchase the urgent required products through non-BPA sources. The cardholder's file must appropriately document the reason for not using the BPAs.
- b. Units, activities and customers having an assigned internal or external DODAAC will submit requests for expendable, durable, and non-expendable medical items to the SSA (IMSA/MLC/MMC) per *AR 710-2*, *DA PAMs 710-2-1* and *710-2-2*, DMLSS/TAMMIS/TEWLS functionality and ACOM/ASCC/DRU/Command Surgeon guidance.
- c. The IMSA/MLC/MMC will arrange for the technical acceptance inspection of maintenance significant equipment before issuing to the requesting activity.
- d. Requesting activities and internal customers will designate personnel authorized to request and receive medical supplies and equipment. A DA Form 1687 (Notice of Delegation of Authority Receipt for Supplies) will be used for this purpose. Distinction will be made between those authorized to order and receive controlled and sensitive items and other medical materiel. The IMSA/ MLC/MMC and other medical supply operations will maintain a current file of completed DA Form 1687s on customers. These procedures are outlined in *DA PAM 710-2-1*.
- e. The SSA will review the DA Form 1687 and assumption of command orders annually for accuracy, as a minimum the SSA will:
 - validate POC information
 - validate internal and external financial information
- review and validate authorized requesters and receivers of medical supplies and equipment
 - validate assumption of command orders.
- f. Activities using DMLSS functionality will load DA Form 1687 POC information for individual accepting full responsibility into DMLSS System Service Supported Customer File.

3-32. MATERIEL OBLIGATION VALIDATION

- a. The IMSA/MLC/MMC will:
- (1) Conduct monthly customer due-out reconciliation [Materiel Obligation Validation (MOV)] with supported customers. The customers must complete a local reconciliation before the quarterly NICP MOV process begins (see *AR 725-50*).
- (2) Review MOV requests with the customers ensuring proper use of funds and the need for continued supply action. Timely response in validating requests from supply sources is essential to ensure ongoing supply action and to prevent cancellation of the request.
- b. The Operating Force medical supply operations will validate requisitions per local IMSA/MLC/MMC procedures for reconciliation. These Operating Force medical supply operations will respond to IMSA/MLC/MMC requests for MOV.

- a. Identification: The Drug Enforcement Administration (DEA) identifies drugs as controlled substances. The *Federal Register (Title 21 CFR Part 1300-1399)* contains a list of these drugs and changes published annually. The FSC identifies standard controlled substances as Notes "R" and "Q" in the notes column. The AMDF or FEDLOG identify these substances as Controlled Inventory Item Codes (CIICs) "R" and "Q."
- b. Schedule designations. The DEA assigns controlled substances to one of five schedules depending on the degree of control required.
 - (1) Schedule I Substances/drugs having no accepted medical use in the U.S.
- (2) Schedule II Substances/drugs having a high abuse potential with severe psychic or physical dependence liability, identified as:
 - (a) Note "R" in the FSC
 - (b) Controlled inventory item code "R" in the AMDF or FEDLOG
- (3) Schedule III Substances/drugs having an abuse potential less than Schedules I and II substances, identified as:
 - (a) Note "Q" in the FSC
 - (b) Controlled inventory item code "Q" in the AMDF or FEDLOG
- (4) Schedule IV Substances/drugs having an abuse potential less than Schedule III substance, identified as:
 - (a) Note "Q" in the FSC
 - (b) Controlled inventory item code "Q" in the AMDF or FEDLOG
- (5) Schedule V Substances drugs having an abuse potential less than Schedule IV substances, identified as:
 - (a) Note "Q" in the FSC
 - (b) Controlled inventory item code "Q" in the AMDF or FEDLOG
- a. Controlled medical items such as controlled substances, tax-free alcohol, precious metals, and other items designated by the HCA commander (including commanders of Research, Development, Test and Evaluation activities), require security precautions and must follow the guidelines in *AR 190-51* "Security of Unclassified Army Property".
- b. Only Army Activities identified in the *SB 8-75 S1* are authorized to requisition controlled substances from DLA Troop Support. The DLA system will ship only to the cited DODAACs.

3-33. REQUISITIONING CONTROLLED MEDICAL ITEMS

a. The ACOM/ASCC/DRUs should submit requests for additions and deletions to the list of authorized requisitioners, with justification, through command channels to:

Commander, USAMEDCOM

ATTN: MCLO-O

2050 Worth Road, Ste 8

FT Sam Houston TX 78234-6108

- b. The USAMEDCOM Commander will:
 - (1) Advise the submitting command of approved and disapproved requests
- (2) Notify the USAMMA (MCMR-MMB-R) of all approved changes, who in turn, will coordinate with the DLA Troop Support. The USAMMA is the originator of the data and is the Service Item Control Center (SICC).
 - (3) Authorized requisitioners will:
- (a) Establish procedures that ensure adequate supply support of controlled substances for satellite medical activities
- (b) Ensure that supported activities demonstrate a valid need for controlled substances before issuing
- (4) Unauthorized units should, if controlled substances are needed, contact the nearest authorized requisitioner for supply support
 - (5) The DLA Troop Support will reject requisitions from unauthorized activities

3-34. LOCAL PURCHASE OF CONTROLLED MEDICAL ITEMS

- a. All local purchases of controlled medical items must comply with DEA instructions.
- b. The HCA commanders may designate MSO or the Accountable Officer within the IMSA/MLC/MMC or pharmacy, authorized to sign exempt certificates for the purchase of controlled substances for official use. Generating Force activities utilizing DMLSS will enter schedules I and II in DMLSS as Off-Line Non Submit and utilize PO call number generated by DMLSS on DEA Form 225.
- (1) These designated individuals must be registered with the nearest DEA regional office by completing DEA Form 225 DEA Application Form (Renewal DEA Form 225a). After registration, the DEA will furnish exempt officials the needed order forms (DEA Form 222, US Official Order Form Schedules I and II) and instructions. Store order forms in a locked container. Each certificate must be renewed every 3 years.
- (2) When a registered individual is replaced, the HCA will forward the registration and any unused order blanks to:

DEA

ATTN: Registration, 6th Floor-ODOC 600 Army Navy Dr. Arlington VA 22202

- (3) The OCONUS activities may submit requests to DLA Troop Support for their assistance in procuring controlled items.
- c. The HCA commander may also designate a minimum number of essential personnel authorized to sign official orders forms. These designated individuals must be appointed in writing by the registrant to issue orders for the Schedule I and II controlled substances on the registrant's behalf by executing a power of attorney (POA) for each such individual IAW 21 CFR 1305.
- (1) The POA must be retained in the files with the executed Forms 222 for the same period as any order bearing the signature of the attorney.
- (2) The registrant may revoke any POA at any time by executing a notice of revocation.
- d. Generating Force activities utilizing DMLSS will enter schedules I and II in DMLSS as Off-Line Non Submit and utilize PO call number generated by DMLSS on DEA Form 222.

3-35. STORAGE AND ISSUE OF INSTALLATION STOCKS OF CONTROLLED MEDICAL ITEMS

- a. Physical security: Storage facilities will follow the physical security standards in *AR 190-51* for controlled medical items, other medically sensitive items, and all other items.
- (1) Store stocks of controlled medical items in a security storage device commensurate with the type and quantity of materiel. The IMSA/MLCs/MMC's Accountable Officer will request the local Provost Marshal to survey and document the adequacy of the security per *AR 190-5* at a minimum every two years.
- (2) Safeguard note "R" controlled medical items at each storage location. As a minimum, the security storage device should be a vault of substantial construction with a steel door and combination or key lock. Where small quantities permit, use a safe or steel cabinet [General Services Administration (GSA) Class 5 or equivalent]. A safe or cabinet weighing less than 750 pounds must be attached to a permanent structure to prevent easy removal. New vault construction will meet the DEA's minimum-security standards of non-practitioner handling of Schedule I and II controlled medical items. Existing storage vaults should also include the following:
- (a) An electronic alarm system, which, upon unauthorized entry, transmits a signal directly to the appropriate military or civilian law enforcement agency.

- (b) A self-closing and self-locking device, used during normal hours when the vault door is open (frequently called a "day gate").
- (3) Store note "Q" controlled medical items in safes or vaults. Where space limitations preclude, store items in a locked cage or secure room that has limited access. New construction of cage storage areas will meet the DEA's security standards. Existing cage storage areas should also include the additional features listed above.
- (4) Ethyl alcohol is classified as a Code "R" item. The guidelines established in this SB for bulk storage of ethyl alcohol take precedence over AR 190-51 and AR 40-3 until either is superseded. Store ethyl alcohol in a flameproof container/cabinet or storage area that meets National Fire Protection Association (NFPA) and Occupational Safety and Health Administration (OSHA) standards for storage of a flammable product. To the maximum extent practical, meet the standards in AR 190-51 for the storage of Code "R" items. However, NFPA and OSHA fire protection standards will take precedence over security requirements. As a minimum, keep the container/cabinet locked or in a secure storage area that has a limited access.
 - b. Managing controlled medical items.
- (1) The HCA Commanders or Command Surgeons will appoint in writing (appointment responsibility cannot be delegated) the MSO as the primary and at least one alternate to serve as the custodian of the activities' stocks of controlled medical items. The custodians/alternates will:
- (a) Post all gain and loss transactions on a DA Form 1296 (Stock Accounting Record) for both stocked and nonstocked items.
- (b) Maintain current security container designations and records, including Standard Form (SF) 700 (Security Container Information), SF 702 (Security Container Check sheet), and reversible "OPEN-CLOSED" signs per *AR 380-5*. Signs are available through normal supply channels.
- (c) Maintain a record of receipts, issues, and stock balances on DA Form 1296 at the storage site. These records are in addition to the IS accountable stock records maintained by the appropriate material manager.
- (d) Sign for registered mail, parcels, and express packages addressed to the $\mbox{IMSA/MLC/MMC}.$
- (e) Issue controlled medical items directly to an authorized recipient, preferably at the security storage site. The custodian must obtain a full signature of the recipient.
- (f) Complete the stock record accounting at the storage site immediately after a transaction.
- (g) DA Form 1296 will remain active until it is full or when no demands have been recorded in last 12 months (the control period).
- (h) Remove the DA Form 1296 from the active stock record file; place it in the inactive file and maintain in NIIN sequence.
- (i) Retain DA Form 1296 (accountable records) and supporting documents for Five years after the date of the last transaction and maintain in NIIN sequence.
 - (j) Authorize all issues by editing the requisitions before issue.
 - (k) Analyze the transactions once each month.
- (I) Investigate shortages and unusual requisitions or expenditures immediately; consult with supported activities when necessary; and take corrective action if needed.
 - (2) The MSO will restrict the issue of all controlled medical items by:
- (a) Issuing DEA-designated controlled medical items to the HCA pharmacies for dispersal to patients, wards, clinics, and other areas of the hospital. Hospitals must maintain records of these items.
- (b) Issuing DEA-designed controlled medical items to other activities only when authorized by the HCA commander or Command Surgeon.
- (c) Issuing tax-free alcohol to hospital pharmacy and laboratory activities and other activities authorized by the commander.
- (d) Issuing precious metal, Precious Metal Bearing Scrap (PMBS), and chrome-based metals for dental use to the precious metals coordinators of supported Dental Activities.

The coordinator is the only one who can turn in precious metals, PMBS, and chrome-based metals.

- (e) Issuing instructions containing precious metals to supported activities authorized such items.
- (f) Issuing controlled medical items to authorized Active and Reserve Component Operating Force units with written approval from the unit commander.
- (3) The local Provost Marshal will complete a local files check on vault custodians/alternates, warehouse personnel, and other personnel having access to controlled medical items or medically sensitive items, their background checks must be current within five years per *AR 190-51*.

3-36. PERIODIC INVENTORIES OF CONTROLLED MEDICAL ITEMS

- a. The HCA Commander or Command Surgeon will appoint (appointment responsibility cannot be designated) a different disinterested inventory officer each month and Provide written inventory procedures based on current Army regulations. Logistics and pharmacy personnel may not be appointed as disinterested officers due to potential conflict of interest. A disinterested officer must be an officer, noncommissioned officer or civilian of appropriate rank/grade, E7 or GS-7 or above.
- b. The aviation life-support equipment technician will inventory controlled medical items in aviation survival kits when the periodic inspection of the complete kit is completed.
- c. The Dental Command and all activities will conduct an inventory of precious metals annually coinciding with the annual quality assurance statement.
 - d. The inventories and corrective action consist of the following:
- (1) Agreement between all stock balances on accountable records at storage locations and the quantities on-hand and the accountable stock record. If these do not agree, they must be reconciled.
- (2) Authentication of the balance on stock accounting records at storage locations for each line item inventoried. The inventory officer will:
- (a) Make a separate line entry on DA Form 1296 including the date, abbreviation "INV", quantity on hand, and legible payroll signature.
- (b) Submit a report of the inventory to the HCA Commander or Command Surgeon and provide a copy to the IMSA/MLC/MMC.
- (3) Corrective actions clearing all discrepancies before the next inventory. The HCA Commander or Command Surgeon will report all irreconcilable shortages immediately to the local Provost Marshal for investigation establishing a basis for subsequent action.

3-37. SHIPMENT OF CONTROLLED MEDICAL ITEMS

- a. The custodian of controlled medical items will select and prepare the controlled items for shipment. Items will be held in secure facilities until transferred to a carrier.
- b. Separate shipping documents and packing lists will cover the shipments. Both should clearly indicate quantities shipped. For individual controlled substances, the shipping documents and packing lists should indicate "Medical Supplies." Obliterate all markings from external containers and remark with the term "Medical Supplies."
- c. Ship the securely packed controlled medical items for safe transit by registered/traceable means, i.e., United States Postal Service, FEDEX, UPS etc. with requested return receipt. All shipments must comply with weight and size limitations of the shipping commodity.
- d. A customs declaration tag is not required for shipments addressed to a military organization by title (i.e., Commander or Supply Officer) at US Military Post Offices OCONUS.

- e. If controlled medical items cannot be shipped by parcel services because of weight or size restrictions, refer to:
 - AR 55-162
 - OPNAVINST 4600.11D
 - AFR 75-24
 - MCO 4643.5C/DLAR 4540.8
- f. Shipping documents for controlled medical items sent to or from any OCONUS destination will be marked with:
 - "SPECIAL CARGO PLACE IN CUSTODY OF CARGO SECURITY OFFICER."

3-38. CONTROLLING NEEDLES AND SYRINGES

The HCA activities will maintain adequate control of needles preventing misuse or access by unauthorized persons. The storage and security of needles are outlined in AR 190-51. Disposable syringes not including needles are exempt from this requirement.

3-39. OTHER ITEMS REQUIRING CONTROL

- a. The MSO will keep a record of controlled medical items on a DA Form 3862 (Controlled Substances Stock Record). Units with a resupply mission will use DA Form 1296. A disinterested officer, appointed by the commander, will inventory and inspect the items monthly.
- b. Where unit storage security is inadequate and operational and readiness is not unduly compromised, store controlled medical item components at the lowest supply level having adequate storage facilities. The supporting IMSA/MLC/MMC may also store these items; however, the using Unit personnel will inventory the stocks monthly.
- (1) When stored at an IMSA/MLC/MMC, commingled with IMSA/MLC/MMC stocks, controlled medical item components are:
 - (a) Considered contingency stocks.
 - (b) Assigned a unique project code, if applicable to automated systems.
 - (c) Inventoried by the IMSA/MLC/MMC.
- (2) When stored at an IMSA/MLC/MMC in a container secured by the owning unit, the owning unit will inventory and survey the items.
- (3) A Memorandum of Agreement (MOA) between the Operating Force medical unit and the IMSA/MLC/MMC will be established ensuring issue procedures of stored controlled medical item components are available when required for a mission.

3-40. REGULATED MEDICAL ITEMS

- a. Medical materiel is a regulated medical item when one or more of the following conditions apply:
 - (1) The item affects the readiness of Operating Force units
 - (2) A centrally DA managed funding program funds the item
 - (3) Distribution and redistribution is controlled due to:
 - (a) Critical supply availability
 - (b) Unique physical properties of the item and/or its specialized use
- b. For management and requisition processing purposes, identify regulated medical items as one of the following types:
- (1) Procurement appropriation-funded medical equipment for Operating Force units
 - (2) Medical Assemblages (see SB 8-75 S4)

- (3) Other specialized medical items whose distribution is centrally managed and controlled.
 - c. The AMDF or FEDLOG identifies regulated medical items as AAC "A".
- d. Certain medical items may receive a temporary regulated medical item designation due to special distribution requirements. The USAMMA messages will announce the temporary regulated medical item status. These messages are available on the USAMMA website at: www.usamma.army.mil
 - e. Basic requisitioning procedures for all regulated medical items are as follows:
 - (1) Prepare requisitions per AR 725-50
 - (2) Use "AOE" or "A05" as the DIC for all requisitions.
 - (3) Use "B69" as the routing identifier code for all requisitions to the USAMMA
- (4) Use the requesting unit's DODAAC in the requisition document number. If the supporting automated system requires the DODAAC be used in the document number, then identify the requesting unit in the supplementary address field.
- (5) Place the original requester's complete document number and the in-the-clear name of the unit in the exception data accompanying the requisition.
- (6) Transmit the requisition to the USAMMA by message with an information copy to the appropriate ACOM/ASCC/DRU. Mail may be used as an alternative submission method. Do not submit requests for regulated medical items through the DAAS.
 - (7) Exception data is required for any requisitions for the following MCDM items:
 - Doxycycline BT of 30s
 - Ciprofloxacin BT of 30 and
 - Pyridostigmine Bromide Tablets (PBT)

The required exception data is:

DSN 343-4404.

- (a) Unit Identification Code (UIC); and
- (b) Reason for the order, i.e., Individual Service Member initial issue requirement for deployment, component of MES need Line Item Number (LIN) of the set and quantity on-hand, other missions. Please refer to the current *SB 8-75-S7*.
 - (c) Submit to MCMR-MMO-PM, fax COMM 301-619-4404 or
 - f. Special requisition procedures are as follows:
 - (1) Submit requisitions for OPA funded Operating Force equipment as follows:
 - (a) Enter code "GA" as the fund code
 - (b) Enter a type requirement code (see AR 725-50)
- (c) Identify the MES that the regulated medical item is a component of or related to in the exception data accompanying the requisition (for example, MES that comprises a unit's primary equipment authorization)
 - (d) Format and transmit ARNG requisitions per the SB 8-75 series
 - (2) Submit requisitions for MESs as follows:
 - (a) If funded by the requester, the requester will commit the appropriate OMA funds with stock fund code obligation from the requisitioner (for example, SSA)
 - (b) Enter a type requirement code (see AR 725-50)
 - (c) Include the following statement as exception data to USAR and ARNG requisitions: "Unit is authorized MESs by MTOE (provide MTOE number) and has capability to store and maintain the MESs."
 - (d) Include the current authorization, UIC, and reason for shortage, initial issue, or replacement as exception data with each requisition
 - (3) Requisition other regulated medical items as follows:
- (a) The requester will fund the items if a USAMMA message identifies the item for a special or centrally funded program
 - (b) The USAMMA will identify special exception data in a message series

- g.Requisitions for MCDM require exception data as listed in e. above and in SB 8-75-S7, to route requisitions for regulated medical items (AAC "A"), follow these procedures:
 - (1) For CONUS and OCONUS active duty units:
 - (a) The requester submits requisitions to the supporting IMSA/MLC/MMC
- (b) The IMSA/MLC/MMC sends the requisition to the USAMMA with an information copy to the requester's ACOM/ASCC/DRU
- (c) The USAMMA validates the requirement with the appropriate ACOM/ASCC/DRU as required
 - (2) For USAR units:
- (a) The requester submits a requisition through normal channels, in accordance with supporting command's procedures
- (b) The Major Subordinate Command (MSC) validates the requirement and assigns funds for OMA Reserve-funded items
 - (c) The MSC forwards the requisitions to the supporting IMSA/MLC/MMC
 - (d) The IMSA/MLC/MMC sends the requisition to the USAMMA for validation
 - (3) For ARNG units:
 - (a) The requester submits a requisition to the USPFO
- (b) The USPFO assigns funds for operations and maintenance, NG-funded items and forwards the requisition with a transmittal letter through:

Chief, National Guard Bureau ATTN: NGB-ARS 111 South George Mason Drive Arlington VA 22204-1382 To Commander, USAMMA
ATTN: MCMR-MMO-PM
693 Neiman Street
Fort Detrick MD 21702-5001

- h. The USAMMA procures and issues all regulated medical items.
- i. The supplier will provide the shipping status to the USAMMA and requesting unit per *AR 725-50*. Requesting units should submit follow-ups to the USAMMA.

3-41. PRECIOUS METALS RECOVERY PROGRAM

- a. The Precious Metals Recovery Program (PMRP) provides DoD activities with guidance and the requirements for the identification, accumulation, recovery, and refinement of precious metals from excess and surplus end item, scrap, hypo-solution, and other PMBS. The program's purpose is three-fold:
 - (1) To promote the economic recovery of precious metals
- (2) To use recovered precious metals for internal DoD purposes or as Government Furnished Materiel
- (3) To protect the environment from excess discharges of silver concentrations in waste effluent
- b. The PMRP recovers gold, silver, and platinum family metals from excess and surplus property. The platinum family includes platinum, palladium, iridium, rhodium, osmium, and ruthenium.
- c. The DLA is responsible for administering and monitoring the PMRP. DoD activities are responsible for program participation, including the identification and the transfer of PMBS to the local Defense Reutilization and Marketing Office (DRMO). The DRMO accumulates and ships PMBS to a recovery contractor for refining. The recovery contractor deposits the refined precious metal to the Defense Industrial Supply Center (DISC) account. The DISC issues the precious metal as government furnished material to government contractors at a minimal charge in return for an equal reduction in cost for manufacture of government products that use these metals.

- d. The US Army Public Health Command (USAPHC) will ensure that MTFs have procedures in place properly characterizing wastes from photo processing (i.e., radiology).
 - e. The RMC and Command Surgeons will:
- (1) Develop a program for the recovery of precious metals by following the guidance in *DoD 4160.21-M*.
- (2) Establish program procedures either as a supplement to *SB 8-75-11* or as a separate command regulation for:
 - (a) Recovering PMBS
 - (b) Safeguarding recovery equipment and reclaimed scrap
 - (c) Training using activity personnel
 - (d) Turn-in of scrap to collection points
 - (e) Control of the program
 - (f) Testing of equipment for effectiveness and safety
 - (g) Disposal of PMBS
 - (h) Documenting the quantities recovered and their disposition
- (3) Establish central collection points at HCAs. These activities will accumulate, report, and ship precious metals and PMBS.
- f. Each HCA commander will appoint a Precious Metals Coordinator (PMC) to manage an internal PMRP (appointment responsibility cannot be delegated). At the generator level, at least one Precious Metals Monitor (PMM) will be appointed ensuring the recovery of PMBS within the assigned area of responsibility.
- g. Each PMM will assign a document number for each turn in of PMBS, based on local HCA procedures.
- h. All high purity gold and silver PMBS will be managed as controlled substances. DA Form 3949 (Controlled Substances Record) will be maintained at the user level to record receipt, issues, and turn-in of PMBS except for fixer solution and scrap film.
- i. Each MEDDAC/MEDCEN PMC will maintain a DA Form 1296 for each precious metal and PMBS item.
- j. The recovery of silver from spent x-ray film developing solutions is an important element of the program; in some cases the costs of complying with applicable environmental regulations can make recovering the silver uneconomical. Activities may use commercial sources for silver recovery as long as these commercial sources comply with applicable Federal, State, and local environmental laws and regulations.
- k. Spent fixer solution should not be discharged in the sanitary sewer system, even after silver recovery processing, unless the silver content of the effluent is less than limits prescribed by the Federal, State, and local laws.

3-42. RADIOACTIVE MATERIAL

Commanders of HCAs using radioactive material will designate, in writing, a radiation safety officer (See AR 385-10, DA PAM 385-24 and TB MED 525). This officer will:

- (1) Control, receive, issue, store, and dispose of radioactive material
- (2) Comply with Nuclear Regulatory Commission licenses and Army authorizations
- (3) Advise local fire authorities of the type, quantity, and locations of concentrations of radioactive material that may pose a hazard in an emergency
- a. The HCA will acquire and control radioactive material per *AR 385-10*, *DA PAM 385-24*, *TB MED 525*, *Title 10 Code of Federal Regulations (CFR)*, and the conditions of the activity's NRC license or Department of the Army Radiation Authorization.

3-43. ACCOUNTING FOR IMPLANTABLE MEDICAL DEVICES

- a. The MTF Clinical department will initiate requisitions for implantable medical devices, such as pacemakers, drug infusion pumps, insulin delivery systems, and similar items.
- b. DHP funds will be charged for these items regardless of cost. The items will not be accounted for on the activity property book.
- c. A record of the requisition, receipt, and implant of the devices will be maintained by the clinical department requesting the item. This record should meet audit requirements in sufficient detail and allow for notification of the patient(s) in case of medical device alert or recall by the manufacturer. The patient's medical record must also be annotated with the appropriate data. Essential elements of information include the patient's name; Social Security Number and contact information; manufacturer, make, model, and serial number of the device; requisition number; and date implanted.
 - d. The reporting and tracking requirements of 21 CFR applies.

3-44. SHIPMENT DISCREPANCIES

When shipments received by the IMSA/MLC/MMC are deficient in quantity or condition, the Accountable Officer (or alternate) will inspect the shipment (IAW the following publications):

AR 702-7 Secretary of the Navy Instruction (SECINST) 4855.5A AFR 74-6 Defense Logistics Agency Regulation (DLAR) 155.24 AR 710-2 and AR 735-11-2 DLAR 4140.60

- a. The manufacturers are only obligated to provide MSDS with the initial shipment of hazardous materials and with the first shipment after an MSDS has been updated. If a current MSDS is not on-hand and does not accompany a shipment of hazardous materials, the activity must obtain an MSDS from the manufacturer as soon as possible.
- b. The PV deficiencies in quantity or condition will be handled per procedures established in the PV statement of work.
- c. The IMSA/MLC/MMC will adjust and report any discrepancies. The discrepancy reports most commonly used for medical materiel are:
- (1) SF 362 US Government Freight Lost/Damage Claim. Use this report to report damage or loss attributable to a carrier or improper carrier facilities, and is to be prepared in coordination with the installation transportation office(see following publications):

AR 702-7, AR 710-2 and AR 735-11-2 SECNAVINST 4855.5A AFR 74-6 DI AR 4140.60

(2) The SF 364 [Report of Discrepancy (ROD)]: Use this form to report supply and packaging discrepancies obviously the responsibility of the supplier or supporting supply activity (see following publications):

AR 735-11-2 and AR 12-12 DLAR 4140.60 SECNAVINST 4355.17A AFR 67-7 and DLAR 4140.60 SECNAVINST 4355.17A AFR 67-7 (3) Serious Incident Report: This is used to report theft or suspected theft on high-dollar-value items or controlled substances (see following publications):

AR 735-11-2 and AR 190-45 DLAR 4140.60 SECNAVINST 4355.17A AFR 67-7

- d. Distribute copies per the governing regulation.
- e. The IMSA/MLC/MMC may request assistance when discrepancies cannot be satisfactorily resolved from:
 - (1) DLA Troop Support
 - (2) DLA customer assistance teams, or
 - (3) The USAMMA
- f. The Operating Force medical supply operations will report supply discrepancies to the supporting IMSA/MLC/MMC per local procedures.

3-45. UNSATISFACTORY LOCAL PURCHASE SUPPORT

Reports of local purchase support that adversely affect the health care mission and cannot be resolved within channels should be forwarded through USAMEDCOM to OTSG. The reports should contain:

- a. A Point Of Contact (POC)
- b. A statement of the problem
- c. Actions taken resolving the problem
- d. Applicable documentation

3-46. REPORTABLE AND NONREPORTABLE EXCESS MATERIEL

- a. The IMSA/MLC/MMC will report excess materiel through the source of supply. To determine what is excess, the reporting activity must compare current, on-hand materiel with active acquisitions and requirements. The TAMMIS/DMLSS is an automated tool for assisting in this process and recommends materiel considered excess. See pending action message "IM Excess" in DMLSS. Generating Force activities will utilize DMLSS for excess accountability, reporting and requesting of excess utilizing the procedures described in the following paragraphs.
- b. DWCF sites will report all excess materiel, regardless of dollar value, to DLA on a quarterly basis. **DLA IS THE ONLY AUTHORIZED SOURCE FOR DISPOSITION INSTRUCTIONS FOR DWCF OWNED STOCKS.**
- (1) DWCF sites will report all excess items, to include Dead Stock greater than 12+ months old to DLA and wait for disposition instructions.
- (2) Once DLA has reviewed the quarterly report, they will provide disposition instructions
- a) If DLA identifies an item they want to have returned to the depot or sent to another DLA plant, they will provide shipping instructions to the site. DLA will pay for all transportation costs when they dictate movement.
- b) If DLA does not need any of the excess materiel shipped, they will inform the site to advertise the items to all of their customers for 2 weeks at full price. If excess still exists, the site will reduce the price to a penny (.01) and advertise for 1 more week.
- c) After 3 weeks of advertising the excess equipment, DLA will provide authorization to turn in the excess to the local DRMS office.
 - c. To get a copy of the Excess Report, follow these steps:

- (1) Go to IM in DMLSS
- (2) Click on Navigate
- (3) Click on Excess
- (4) There are three choices at this point: Search, Report, or Request Excess:

If you want to -	Then
Search for Excess materiel in the warehouse stock	Click on Search Excess from the drop down
Report Excess materiel in the warehouse stock	Click on Report Excess from the drop down
Request Excess materiel from the Tri-Service Medical Excess Distribution System (TRIMEDS)	Click on Request Excess

- c. To search for potential excess items:
- (1) In the Report Excess window, select **IM** (Inventory Management) or **AM** (Assemblage Management) for the scope of your search.
 - (2) Do one of the following:

If you want to -	Then
Include all items in your search	Select the Select All checkbox
Include only particular items in your search	a) Clear the Select All checkbox b) In the left section, select the items you want to include c) Click the > button to move those items to the right section

- (3) In the Strat State section, select the checkbox next to any stratification state you want to include in your search.
- (4) In the ERQ section, If you are searching for AM items, and you want to consider economic retention quantities for potential re-stratification to operating, select the Use Operating ERQ For Asset Review checkbox.
- (5) Click Search. The search results will appear in the Report Excess Search Results window. Use this window to complete the next step:
- d. To Report excess in warehouse stocks: In the Report Excess Search Results window, you can see the results of your search for potential excess items. These are items that can be retained, reported, or re-stratified. You will see slightly different information for items, depending on whether they are IM or AM items, but the basic functionality is the same. In the Report Excess Search Results window, the following tasks are performed.
 - e. Create an item report (IM only)
 - (1) Search for the potential excess item.
 - (2) In the Report Excess Search Results window, select the item.
 - (3) Click Item Report.
 - f. To process a loss for an excess item:
 - (1) Search for the excess item.
 - (2) In the Report Excess Search Results window, select the item.
 - (3) Do one of the following:

If you are	Then
Processing a loss for an IM item	Click Item G/L
Processing a loss for an AM item	Click ARD

- (4) In the Item Gains/Losses window, fill in the loss information
- (5) Click Save.
- (6) Click Yes or No in response to the print message.
- (7) Click OK in response to the confirmation message.

- (8) In the Item Gain/Loss window, select the form to be printed, and click OK.
- g. Report an item as excess:
 - (1) Search for the excess item.
 - (2) In the Report Excess Search Results window, select the item.
 - (3) Click Excess Report.

Note: You can only report an item as excess if the checkbox in the Reportable column is selected.

- (4) In the Excess Report Screen window, type the quantity to be reported as excess.
 - (5) Edit any other fields, as necessary.
 - (6) Click Save.
 - (7) Click **OK** in response to the confirmation message.
 - h. To review potential excess assets:
 - (1) Search for the potential excess items.
 - (2) In the Report Excess Search Results window, select the item.
 - (3) Click Asset Review.

Note: You can only review the assets if the checkbox in the A/R column is selected.

- (4) In the Asset Review window, the Potential Excess amount is the quantity that should be re-stratified.
- (5) To select an item for re-stratification, select the **SEL** checkbox in the bottom section of the window.
 - (6) Click Transfer.
 - (7) In the Internal Transfer window, fill out the transfer information.
 - (8) Click Save.
 - (9) Click Yes or No in response to the print message.
 - i. To Request Excess from the TRIMEDS:
 - (1) On the Navigate menu, point to Excess, and click Request Excess.
 - (2) In the Request Excess window, do one of the following:

If you are requesting	Then
Excess for operating inventory	Select the Operating request type.
Excess for assemblages	 a) Select the War Reserve Material request type. b) In the WRM section of the window, select the SEL checkbox next to any assemblage with which you want to associate the request
Excess for customers	a) Select the Customer request typeb) Select the customer ID

DMLSS enables you to request reported excess from the Tri-Service Medical Excess Distribution System (TRIMEDS). To review available excess, visit the Procurement Services section at https://medlog.detrick.af.mil/index.cfm?event=medlog.trimeds

- (3) If you find items that you want, you can request them through DMLSS.
- (4) Conversely, you can search your own inventory for potential excess items, and report excess as you find it.
 - (5) The minimum dollar value to report at DHP sites as excess is \$20
- (6) Select the item ID of the item being requested, and type the quantity requested
- (7) Select the minimum allowable condition code, or leave the condition code blank to request any available materiel.
- (8) If you want to limit the request to a specific TRIMEDS report, type the FOA document number
 - (9) Click Execute.
- (10) Field Operating Agency (FOA) document number: If you are requesting excess that is associated with an FOA document number, type it in the appropriate box. The FOA Document Number that is entered in an excess request will be recorded and displayed in the Due-in Record and in Transaction History.

- j. The USAMMA must approve all lateral transfers of equipment greater than the MEDCASE high dollar threshold
- k. Equipment less than the MEDCASE high-dollar threshold can be laterally transferred without the USAMMA's approval
- I. Reportable non-expendable or expendable excess material can fall into one of the following categories:
 - (1) Non-expendable:
- (a) Medical equipment with a line item value that is consistent with current MEDCASE high dollar value threshold
- (b) Serviceable nonstandard medical equipment with a line item dollar value of \$500 or above
- (c) Regulated medical items identified with AAC "A" in the AMDF or FEDLOG. This includes MESs listed in the *SB 8-75 Series* or critical aeromedical evacuation equipment, such as patient monitors, defibrillators, pulse oximeters, and suction pressure apparatuses.
- (d) Medical materiel with recoverability codes "D", "K", or "L" regardless of the condition code
- (e) Equipment possessing command unique electrical characteristics (i.e., 220 volts, 50 hertz (HZ))
- (f) Equipment (audiovisual, radioactive, or telecommunications) requiring special disposal procedures
 - (g) Automated Data Processing Equipment
 - (2) Expendable and durable excess medical materiel:
 - (a) Standard or nonstandard with a line item value of \$500 or more
 - (b) Repair parts with a purchase cost of \$100 or more
- (c) Compressed gas cylinders (see AR 700-68/DLAR 4145.25/ NAVSUPINST 4440.128C/MCO 10330.2C/AFR 67-12)
- (d) Aeromedical Evacuation materiel: This materiel could include litters and mattresses, pillows, blankets, litter straps, and patient restraints.
- m. The IMSA/MLC/MMC must dispose of or destroy excess material not meeting the criteria above. Destruction or disposal can be completed through the use of:
 - (1) Government awarded pharmaceutical return contracts
 - (2) Contracts with other DoD medical facilities
 - (3) Contracts with DVA
- (4) Other Government Agencies (National Institutes of Health and Public Health Services)
 - (5) Government awarded disposal contracts
 - (6) Supporting Defense Reutilization and Marketing Office (DRMO)
- n. The IMSA/MLC/MMC will transfer the excess materiel within three weeks of disposition instruction receipt. The gaining activity is responsible for all shipping costs (see this publication chapter 5-15).
 - o. Non-reportable excess materiel follows:
 - (1) Non-expendable:
 - (a) Uneconomically repairable equipment with no recoverability code
 - (b) Equipment where the manufacturer no longer exists
 - (c) Equipment that lacks a model or part number
- (d) Equipment that is no longer made or has exceeded its life expectancy (TB MED 7 or manufacturer literature)
 - (e) Equipment with a condition code "F"
 - (2) Expendable and durable:
 - (a) Materiel with an expiration date of 3 months or less
 - (b) Refrigerated and freezer items
 - (c) Veterinary items
 - (3) Miscellaneous materiel:

(a) Medical books and scientific journals: In OCONUS, Operating Force units should turn in obsolete, unserviceable excess medical books to the supporting medical facilities with the appropriate ACOM/ASCC/DRU/Command Surgeon approval. Volumes containing official AMEDD history will be sent to:

Director, Center of Military History ATTN: DAHM-HM Washington DC 20314-0200

- (b) Radioactive Materiel (see AR 385-11)
- (c) Flags and Guidons (see AR 840-10)

3-47. REPORTING EXCESS

- a. The IMSA/MLC/MMC must report any reportable excess material monthly (quarterly for DWCF sites) in the form of a manual or automated report. The *AR 725-50* prescribes the codes for the automated report.
- b. The RMCs/MSCs will establish manual reporting procedures for non-expendable and expendable excess materiel within their command. The USAMMA will establish manual reporting procedures for the USARC, ARNG, CONUS, and OCONUS activities not supported by an RMC.
 - (1) Examples of manual reporting procedures for non-expendable material follow:
- (a) For regulated medical items including MES, include the set control code, estimated dollar value or shortages, and a statement of the set's condition. Aeromedical evacuation material and equipment is reported per procedures in AR 40-538/ Department of the Navy, Bureau of Medicine and Surgery Instruction (BUMEDINST) 6700.2B/AFR 167-5.
- (b) For equipment requiring special disposal procedures, report through the commodities NICP or the responsible governing agency.
- (2) The RMCs/MSCs will establish manual reporting procedures for expendable materiel. One category of expendable materiel requiring specific reporting is compressed gas cylinders. These cylinders should be reported for turn-in by using the NSN of an unserviceable (empty) cylinder.

3-48. ADVERTISING EXCESS

- a. The RMC/MSC will establish advertising procedures within their health care boundaries for excess equipment and materiel. The RMC/MSC will consolidate and screen all excess reports from their supporting activities. The RMC/MSC will satisfy any requirement within the command during the screening process.
- b. DWCF sites will establish procedures that meet the DLA requirements listed previously in the SB.
- c. The RMCs/MSCs will advertise excess materiel distributed throughout the command for no longer than 15 calendar days 21 calendar days for DWCF owned materiel. If an organization outside of the RMC/MSC boundaries requests an item on the advertised excess list, the RMC/MSC must request an exception to the redistribution priority scheme from the USAMMA or DLA if at a DWCF sites. Lateral transfer procedures will apply (see *AR 710-2*). After the 15-day period, RMC/MSC will submit the consolidated excess materiel report to the USAMMA.
- d. The USAMMA will consolidate the excess reports from the RMCs/MSCs. The consolidated excess report will be distributed worldwide for advertisement purposes via message format and the USAMMA home page. After the 30-day advertisement period, the

 $\label{local_model} \mbox{IMSA/MLC/MMC can process the unclaimed, unwanted equipment or material through the DRMO.}$

3-49. DISPOSAL THROUGH DRMO

- a. The IMSA/MLC/MMC will manage medical materiel turn in from installation and area activities to the DRMO. Other medical supply operations will turn-in materiel through the IMSA/MLC/MMC to the DRMO. The IMSA/MLCs/MMC will establish local procedures to minimize redundant storage and handling of turn-in materiel. When conditions permit, The IMSA/MLC/MMC should process and approve documentation for materiel turn in with condition codes that indicate a continued value to the government. This materiel will move directly from the unit to the DRMO. The Property Book Officer (PBO) may turn in medical equipment with condition codes "H" and "S" directly to the DRMO. The IMSA/MLC/MMC will:
 - (1) Report the materiel turn-in to the DRMO
 - (2) Provide technical assistance to the DRMO as required
 - b. The DRMO will process materiel requiring special handling as follows:
- (1) Medical materiel that is unserviceable, uneconomically repairable, or otherwise unsuitable for use will be marked

"CONDEMNED - NOT FOR PATIENT CARE"

Medical materiel determined hazardous, where the hazardous condition cannot be repaired, will be clearly marked and tagged stating the nature of the hazard. This marking will render the materiel unusable for its intended purpose before turn-in.

- (2) Serviceable stock/materiel with lot or batch numbers and an acquisition cost of \$500 or more per lot or batch number will be processed according to *DoD 4160.21-M*. Examples are as follows:
- (a) The FSC 6505 Drugs, Biologicals and Reagents (excluding filled gas cylinders) will **not** be disposed through the DRMO. The IMSA/MLC/MMC may request DRMO assistance in reutilization or donation of non-controlled, non-hazardous drugs following.
 - (b) The FSC 6510 Surgical Dressing Materiel
 - (c) The FSC 6515 Sutures Only
- (3) Compressed gas cylinders will be prepared for turn-in as prescribed in AR 700-68 DLAR 4145.25 NAVSUPINST 4440.128C MCO 10330.2C AFR 67-12, prior to transfer to the DRMO. As an alternative, the IMSA/MLC/MMC may contract for gas cylinder disposal with vendors licensed in accordance with Federal, State, and local laws.
- (4) The IMSA/MLC/MMC will retain physical custody of standard and nonstandard pilferable items listed below until disposition instructions are provided by the DRMO.
- Medical items containing recoverable amounts of precious metals. The IMSA/MLC/MMC should precisely mark the items so that disposal personnel may take special handling precautions (see *DoD 4160.21-M*). Standard pilferable items are identified as Note "M" in the FSC and as Recoverability Code "A" in the AMDF or FEDLOG.
- Standard precious metals: Are identified as Note "R" in the Federal Supply Catalog.
- Tax-free alcohol and serviceable hypodermic needles and syringes: Clearly identify before transferring to the DRMO ensuring special processing (see *DoD 4160.21-M*).
- (5) Unexposed and unexpired medical and dental film will be disposed through the precious metals recovery program.
- c. The ACOM/ASCC/DRU/Command Surgeons will establish property disposal policies and procedures based on local command and DRMO procedures and the above guidelines.
- d. Medical materiel eligible for disposal may be designated for training with the HCA commander's approval. Items approved for training use will be clearly identified with a "FOR TRAINING ONLY" label preventing accidental use on patients. Medical personnel must ensure approved training materiel has been properly disposed after the training mission. Expired drugs, biologicals, intravenous solutions, and reagents may be used for training purposes.

e. To prevent needed medical materiel from being transferred or disposed prematurely, obtain professional guidance outside Logistics Division, e.g., pharmacy, pathology/laboratory, radiology departments, to consider potential further use.

3-50. MANAGEMENT AND DISPOSITION OF DEAD STOCK

- a. Accountable Officers have the fiduciary responsibility for materiel management and to ensure that efficient use of funds is employed. Accountable Officers will limit stockage of materiel to items that are demand stocked and meet stockage criteria. Stocks that remain on the shelf without movement over time are an inefficient use of funds. All efforts should be made to expend funds only for items that have an imminent requirement. Items that remain on the shelf for extended periods of time are referred to as Dead Stock.
- b. Dead Stock is classified as any stocked item that has had no sales against it within the past 6 months or more. There are two basic categories of Dead Stock
- (1) 6-12 months items that have had no sales transactions within 6 to 12 months
- (2) 12+ months items have had no sales transactions for more than 12 months. **at DWCF sites, DLA considers this category as Excess stock and DWCF sites are required to list these items as excess and report to DLA for disposition instructions
 - c. All efforts will be made to reduce Dead Stock from the inventory.

3-51. DISPOSITION AND REPLACEMENT CREDITS FOR EXPIRED DRUGS, BIOLOGICALS, AND REAGENTS

- a. The MTF/IMSA/MLC/MMC/AMEDDCS can use pharmaceutical returns contracts for expired drugs and biologicals. These contracts are with companies generically called 'Reverse Distributors' who remove expired drugs and biologicals from an activity and obtain credits from pharmaceutical manufacturers for these unserviceable products. The reverse distributors then return the credits to the DLA Troop Support Pharmaceutical PV which the activity can use for the procurement of new pharmaceuticals. Accumulated credits will be used within 90 days in accordance with the DLA Troop Support Prime Vendor Contract. For pharmaceuticals where no credits can be obtained, the company must destroy the unserviceable materiel per Federal, state, and local laws.
- b. The DLA Troop Support and DVA have partnered in a national contract (SPO200-05-R-1608) with three reverse distributors: EXP Pharmaceutical Services, Guaranteed Returns, and Pharma Logistics, for processing expired pharmaceuticals. Use of this contract by activities is mandatory and is restricted for the return of expired drugs and biologicals only. The website below has the DLA Troop Support online enrollment procedure and the downloadable contract information:

https://dmmonline.dscp.dla.mil/pharm/reversedistribution.asp.

- c. The Chief of Logistics and the Chief of Pharmacy will ensure procedures are inplace addressing handling and accounting procedures ensuring maximum credit to the activity, and proper disposition of pharmaceuticals in accordance with all applicable federal, state, and local regulations.
- d. The contractor must fully document the disposal of all pharmaceuticals and provide the activity pertinent documentation. The contractor will provide the activity with at least quarterly reports for the returned drugs showing the status of the disposed pharmaceuticals and credits. A contractor representative visiting a facility to assist in preparing expired drugs for shipment is required by law to provide a detailed inventory of all Schedule II drugs before leaving the facility.

e. The activities DLA Troop Support Pharmaceutical PV COR will serve as the activities COR for the reverse distributor contract.

3-52. THE WEB CUSTOM ARMY REPORTING SYSTEM (WEBCARS)

- a. Delinquent receiving reports over 30 days are incurring costly interest penalties to USA MEDCOM. The ACSLOG goal is to ensure receiving reports are provided to Vendor Pay Offices within five working days of receipt or completion of services in accordance with *Office of Management and Budget, 5 CFR Part 1315*. Meeting this goal can be best accomplished through electronic submission of invoices and receiving reports in WAWF–Receipt and Acceptance (WAWF-RA).
- b. Assistant Chief of Staff for Resource Management (ACSRM), Finance and Accounting Office (F&AO) developed a web-based program that allows activities to monitor contract payments. The WEBCARS program tracks open invoices within the DFAS payment system. The program extracts data almost daily from the DFAS-Rome Commercial Accounting and Payment System Worldwide (CAPS-W), providing payment status on contracts. (DMLSS transactions are paid at Columbus and will not be in WEBCARS).
- c. Logistics Divisions will monitor their contracts using the MEDCOM WEBCARS tool and WAWF as often as daily or at least weekly to prevent aged invoices from accumulating interest penalties. All Invoices 16 days and older are of particular concern and require immediate attention. Contract payment information can be reviewed by installation name, DODAAC and Site, Region, and Command within WEBCARS for all invoices needing a receiving report. WAWF 2n1 invoice actions can only be monitored in WAWF because receiving report has to be signed to transmit both invoice and receiving report to the accounts payable system, and are requiring action by the MEDCOM Activity to either sign receipt and acceptance or return with valid reason. Often the 2n1 will age at the activity and will pay interest when processed to DFAS.
- d. The CARS report is located on the MEDCOM Resource Management Finance and Accounting website at http://www.medcomrm.amedd.army.mil/WebCars/WebCars.aspx. The step-by-step below will assist in accessing the report.
- (1) Once on the MEDCOM RM, F&A website you can pull up your Activity's detail data by different Search Level methods. Further, there are management reports to assist leaders illustrating data in an aggregate view by each MEDCOM Activity or by Regional Medical Command/Major Subordinate Command (RMC/MSC).
- (2) From the MEDCOM WEBCARS select the Database where your activity's data is stored. At the Search Level box you can select three different search criteria by Region, Site, or DODAAC. To view only your activity, the best search method would be by Site.
- (3) Once you have executed the search method, your activity's data will appear with the projected interest accrued and aged due-ins if any. When exporting the data into an Excel Spreadsheet, all the detail of the line items retrieved will export. You then can save the spreadsheet for reviewing and working with the aged due-ins. If you do not see your activity listed from the database you selected then there are no aged invoices.
- e. Logistics Division reviewing/submitting receiving reports must pay close attention to the received date, projected interest amount, age group, and the EOR column. The "Invoice Received Date" column is the date DFAS received the vendor's invoice and alerts the activity to submit their receiving report to DFAS. The projected interest amount column represents the projected interest amount payable on the Inv Amount column. Interest penalties begin to accrue when invoices are overdue 30 days unless the contract states differently. Be sure to review contract terms to see when payment is due.

3-53. WIDE-AREA WORKFLOW - RECEIPTS AND ACCEPTANCE (WAWF-RA)

- a. All USAMEDCOM activities are required to utilize the DoD e-commerce initiative, WAWF-RA, for contractual goods and services not purchased by credit card or convenience check. This initiative, which uses existing systems compliant with the Prompt Payment Act, will decrease interest penalties. The DoD paperless contracting initiative was created in response to the DoD Comptroller Management Reform Memorandum #2, 21 May 1997, "Moving to a Paper-free Contracting Process by January 1, 2000".
- b. The WAWF-RA enables vendors and government officials to electronically access and process the documentation to generate payment for goods and services. This is done by utilizing contracts, invoices and receiving reports within a web-based system.
- c. The WAWF-RA offers important benefits to the Logistics, Resource Management and Finance communities.
- (1) Users have global access to basic and supporting documents to reduce the need for re-keying, improve accuracy, and provide real-time processing with access to documents status. Users will no longer handwrite information, manually fax, or mail forms to DFAS.
- (2) Users have instant visibility of contracts, thus eliminating the 5-day waiting period required by contracting to forward paper documents and complete receiving reports. The DFAS will have all documentation required to pay vendors, which minimizes late interest penalties.
- d. The Chief of Logistics' key role in WAWF-RA implementation is to ensure receiving reports are promptly signed and submitted electronically IAW *Office of Management and Budget, 5 CFR Part 1315.* The following guidelines are provided:
- (1) Activities will operate only at the assigned basic DODAAC address level. Activities utilizing extensions, Accounting Processing Code (APC), dummy DODAAC, or equivalent will be dropped from WAWF.
- (2) Activities receiving goods and services must record the receipts upon delivery or completion of services. Medical Maintenance and Property Management will ensure they receive and process receipts prior to completing technical inspections, calibration, or equipment system tests.
- (3) Commercial items and services are not subject to extended acceptance periods. The inspection and acceptance process must be completed within five working days unless contract specifications state otherwise.
- (4) Activities will forward receiving reports to the designated DFAS by the fifth working day after acceptance, or as otherwise specified in the contract.
- e. Designated Logistics personnel will have their computers configured with WAWF-RA and will then complete the DD Form 2875, System Authorization Access Request Form, available at https://wawf.eb.mil. Submit the DISA form and then self-register at the site. Users are highly encouraged to register with the Electronic Document Access located at http://eda.ogden.disa.mil. This site has valuable information on validating receiving report data, vendor invoice data, contract numbers, and other important data field information.
- f. Additional information on WAWF-RA e-commerce is available at https://wawf.eb.mil. The website contains information such as Web-based Training, Active DODAACs and Roles, Frequently Asked Questions, DD Form 2875, and Policies and Procedures for Submitting Receiving Reports. Utilization of WAWF-RA is a Command Logistics Review Program item, and activities will be inspected for compliance.

3-54. DEFENSE ATTACHÉ MEDICAL SUPPLY SUPPORT

Medical funds available to the command will finance medical supplies issued pursuant to this section unless different billing arrangements have been made.

- a. Army personnel serving as Defense Attachés will use local supply sources or HCA located within a reasonable distance.
 - b. Major OCONUS Commanders will provide medical supply support upon request if:
 - (1) The personnel are stationed within the command's area of support.
- (2) Communications and transportation permit: Examples of communication and transportation that may be available are State Department pouch, US Military Post Office, or Embassy Post Office.
- c. Prescription-type items will be dispensed from a pharmacy when a doctor's prescription is presented.
- d. Requests for exception to this procedure will be forwarded to USAMEDCOM, ATTN: MCLO-O, Fort Sam Houston TX 78234.

3-55. RENOVATION OF HEALTH CARE FACILITIES

- a. Obtain equipment and furnishings needed to support Medical Military Construction (MILCON) projects by using MEDCASE procedures (see the current edition of the *SB 8-75-MEDCASE*).
- b. Use GSA or commercial interior design services to determine entire furnishing requirements and design decor when renovating entire offices or areas. Fund design services from local operating funds.

3-56. REVIEW PROGRAM FOR DURABLE MEDICAL MATERIEL

- a. The HCA Commanders/Command Surgeons must establish a formal program for reviewing the consumption of durable medical materiel. This program is designed to:
 - (1) Improve supply discipline
 - (2) Emphasize economy
 - (3) Monitor usage
 - (4) Focus attention on the prudent use of durable medical materiel
- b. To manage the program, commanders must conduct semi-annual consumption reviews. The review should include the 20 durable medical materiel items where the activity experienced the greatest expenditure during the last year. During the semi-annual review, Commanders should focus attention on increased usage and potential savings for the activity. MTF reviews are to focus on internal hospital consumption of durable items as demands for external customers are beyond their control. Reviews may also be conducted on the remaining durable medical materiel items for which the activity desires control visibility, such as items experiencing a high loss rate. From this review, items will be selected for intensive management and will be managed as stated below (see Para c and d). The ARNG activities will conduct annual reviews.
- c. Durable medical materiel selected for intensive management may be managed as turn-in and direct exchange items. If an unserviceable item is not available for exchange, the IMSA/MLC/MMC justifying the items can require a letter or form.

- d. Usage levels can be established for the organization and for individual customers. Actual usage should be reviewed against established usage levels. Activities will document the review to include corrective action taken or the cause(s) for usage in excess of the established rate. These reviews will be maintained according to *AR 25-400-2*.
- e. The Operating Force units normally will not establish usage levels unless actively engaged in patient care.
- f. Activities will dispose of uneconomically repairable durable medical materiel items through their IMSA/MLC/MMC to the DRMO.

3-57. GOVERNMENT PURCHASE CARD (GPC) PROGRAM

- a. Monthly reconciliation process for DHP and DWCF-funded activities.
- (1) The Access Online (AXOL) tool is the new US Bank electronic access system which allows review of transactions and electronic payments for purchase card purchases. The US Bank GPC billing cycle ends on the 19th of each month. Approving Officials (AOs) have <u>five business days</u> from the end of the billing cycle to reconcile their GPC Accounts <u>but NLT the 28th of the statement month</u>. AXOL Purchase Card Quick Reference Guide is posted under the LOGISTICS OMD (Operations & Management Division) REPORTS on MEDLOG Support under Logistics OMD reports; you can using your CAC card to access this by logging onto AKO at https://www.us.army.mil/suite/doc/12931507.
- (2) The DMLSS purchase card reconciliation process is mandatory for both DHP and DWCF sites. The AOs have <u>five business days</u> from the end of the US Bank GPC billing cycle to reconcile their DMLSS account <u>but NLT the 28th</u> of the statement month. DMLSS Purchase Card Reconciliation Guide is posted on MEDLOG Support [<u>see item (1) for instructions</u>].
- b. The AXOL electronic printed statement will list all purchases for audit/oversight. The AXOL printed statement along with receipts will document approvals for purchases IAW the FAR/DFARS/AFARS. For more information about AXOL, review the website at https://wbt.access.usbank.com.
- c. The DMLSS Purchase Card Register provides line item detail for complete visibility and allows AOs the capability to view cardholder's purchases. AOs can monitor unauthorized, erroneous or questionable purchases to ensure compliance with the DA Government Purchase Card Regulation, *AR 715-XX*. The DD1155 form that is printed from DMLSS will be maintained with other supporting documentation to validate purchases are entered into DMLSS. For more information about DMLSS, review the MEDLOG Support website AMEDD Link, DMLSS e-learning Center for instructions (https://iml149.dmlss.detrick.army.mil/DMLSSU/).
- d. For DWCF sites only The AMMA empowers select Army sites to use the DWCF funded GPC. These credit cards are provided to give the AMMA site the flexibility it requires to support its retail customer when required items are unavailable through electronic DLA ordering programs. Use of DLA funded credit cards must be within the parameters outlined in the AMMA and must be consistent with DoD and Army medical materiel procurement management policies. The core concept of AMMA is that the AMMA site purchase medical materiel using the DWCF for the express purpose of **imminent** resale to a DLA retail customer and DWCF reimbursement. Any purchase, to include credit card purchases, must be consistent with this core concept. AMMA sites must be capable of tracing all materiel purchases made with DLA funds (fund code 7H) to the resale of that specific materiel to a retail customer and a subsequent reimbursement action to the DWCF.
- e. USAMEDCOM will provide a list of DWCF purchase cardholders to DLA Troop Support. Each DWCF site will submit a list of all stock fund/DLA purchase cardholders to ACSLOG, USAMEDCOM, ATTN ACSLOG-OMD, DWCF manager, twice each year (Oct & Apr). The list will contain the following information:

- 1. Name of card holder
- 2. Single Purchase card limit
- 3. Monthly purchasing limit
- 4. Approving/Billing Official
- 5. Start date of card
- 6. Expiration date of card
- f. Nominations/recommendation for all new Stock Fund purchase cardholders will be sent to DLA-TS, PRIOR to sending the request to the bank for approval. A copy of the nomination will be provided to ACSLOG, USAMEDCOM. Additional information is outlined in the AMMA Standard Operating Procedures. The nomination request will include the following information:
 - 1. Name
 - 2. Rank/grade
 - 3. Site Name
 - 4. Single Purchase Limit
 - 5. Monthly Purchase Limit
 - 6. Approving/billing Official
 - 7. List of training completed
 - 8. Short explanation of need for GPC

Notification of GPC account termination must be provided to DLA within 3 business days of termination request.

3-58. AUTOMATED FINANCIAL AND COMMAND MANAGEMENT REVIEW AND MANAGEMENT REPORTS FOR DHP AND DWCF ACTIVITIES

- a. The following procedures outline the management report submittals in support of the Command Management Review (CMR) and other management requirements for DHP and DWCF activities. The overarching goal is to minimize and standardize the submission of electronic management reports and eliminate hard copy/facsimile submittals.
- b. Activities should review these reports to assess their position and performance toward USAMEDCOM goals and management objectives; this encourages corrective actions to affect change before quarterly updates to TSG. DMLSS reports will be e-mailed in Excel® format using the "DHP-Funded Activities" or the "DWCF-Funded Activities" workbook (as applicable) posted at MEDLOG Support. You can access this by logging onto AKO at $\frac{https://www.us.army.mil/suite/files/13686791}{https://www.us.army.mil/suite/files/13686791}.$
- c. DMLSS and TEWLS reports are submitted in Excel format and are due to USAMEDCOM by Close of Business (COB) the 10th of the month for the preceding month. This allows for required posting and reconciling of the data (Purchase Card, etc.). Submit all reports in accordance with your RMC instructions for submittal to USAMEDCOM.
 - d. DMLSS reports required monthly are (all in Excel® format):
 - (1) Refundable Items Sales Report (On AKO)
 - (2) Receipt By Supplier Type (DMLSS IM Reports)
 - (3) USAMEDCOM RA Report IM Roll-up (and the ERMC format for ERMC activities)

(On AKO)

- (4) Prime Vendor Fill Rate (for PVP and PVM by Call Number Seq.) [not required from ERMC MEDDACs] (DMLSS IM Reports)
 - (5) Stock Status (Summary) (DMLSS IM Reports)
 - (6) IM Dashboard (DMLSS IM Reports)
 - (7) Balance of Obligation Authority DWCF vs. Receipt (DWCF activities only) (On

AKO)

(8) Summary Total of the Monthly Purchase Card Bank Statement(s) (DWCF activities only)

- e. TEWLS reports required monthly are (all in Excel format): (As of the printing of this SB no TEWLS reports are available to meet this requirement. Applicable activities will be notified when reports become available)
 - (1) Balance of Obligation Authority Report
 - (2) Transaction Summary Totals
 - (3) Stock Status Summary Recap
 - (4) USAMEDCOM CMR Report
 - (5) Summary Total of the Monthly Purchase Card Bank Statement(s)
- f. DMLSS reports must be run on or after the 1st of the month for the prior month. Please make sure the latest versions of the Business Objects reports are used as posted at the above referenced Web Site. The resultant Excel® workbook must be submitted in accordance with your RMC instructions and must reach USAMEDCOM NLT COB the 10th of the month. DMLSS activity step-by-steps (use the applicable DHP or DWCF Funded Activity Excel® workbook). Prior to pasting the applicable data from the applicable reports ensure that each page in the workbook is cleared of any prior data by selecting the entire available worksheet and press <delete> or start with a "new" workbook.
 - (1) Refundable Items Sales Report
 - (a) In DMLSS open Business Objects (Medical Materiel)
 - (b) From AKO site: https://www.us.army.mil/suite/files/13038031
 - (c) Open Refundable Items Sales Report
 - (d) Refresh the report and select the applicable date range
 - (e) Click on the Refundable Items Sales Roll-up report tab
 - (f) From the Edit drop down menu select "Copy All"
 - (g) Open the Excel® workbook at the appropriate tab and right click in the first

cell (A10)

- (h) Select "Paste Special" from the clip board and click on "Values" or "Text" followed by OK
 - (2) Receipt by Supplier Type Report
 - (a) In DMLSS IM click on REPORTS icon (top tool bar)
 - (b) Click the desired report (Receipt by Supplier Type)
 - (c) Select the Scope of IM
 - (d) Enter the appropriate date-range (month)
 - (e) Click OK
 - (f) From the right edge toolbar select "Save to File"
 - (g) From the "Save to file" screen select Desktop from the drop down
 - (h) Select Excel® Files (*.XLS) as the "Save as Type"
 - (i) Name the file "Receipt by Supplier Type"
 - (j) Once saved on your desk top, open that report and highlight and copy the

data

(k) Open the $\mathsf{Excel}^{\scriptscriptstyle{(\!\varrho)}}$ workbook at the appropriate tab and right click in the first

cell (A14)

- (I) Select "Paste Special" from the clip board and click on "Values" or "Text" followed by OK
 - (3) MEDCOM RA Report IM Roll-up-ORACLE
 - (a) In DMLSS open Business Objects (Medical Materiel)
 - (b) From AKO site: https://www.us.army.mil/suite/files/13038031
 - (c) Open MEDCOM RA Report IM Roll-up
 - (d) Refresh the report and select the applicable date range
 - (e) From the Edit drop down menu select "Copy All"
 - (f) Open the Excel® workbook at the appropriate tab and right click in the first

cell (A9)

(g) Select "Paste Special" from the clip board and click on "Values" or "Text" followed by OK

- (4) Prime Vendor Fill Rate (source of Supply: PVP & PVM), Not required from ERMC MEDDACs or MEDDAC-K
- (a) In DMLSS IM click on REPORTS icon (horizontal tool bar)Click the desired report (Prime Vendor Fill Rate)
- (b) Select primary source of supply (both PVP & PVM), specify month as applicable, select summary report and show by call number, click on OK
 - (c) From the right edge toolbar select "Save to File"
- (d) From the "Save to file" screen select Desktop from the drop down of the "Save to File" section
 - (e) Select Excel® Files (*.XLS) as the "Save as Type"
 - (f) Name the file Stock "Prime Vendor Fill Rate"
- (g) Once saved on your desk top, open that report and highlight and copy the data
- (h) Open the Excel® workbook at the appropriate tab and right click in the first cell (A11)
- (i) Select "Paste Special" from the clip board and click on "Values" or "Text" followed by OK
 - (5) Stock Status Report
 - (a) In DMLSS IM click on REPORTS icon (horizontal tool bar)
 - (b) Click the desired report (Stock Status)
- (c) Select the Summary report radio button and click OK (NOTE: do not select any management notices; this is for detail reporting only).
 - (d) From the right edge toolbar select "Save to File"
- (e) From the "Save to file" screen select Desktop from the drop down of the "Save to File" section
 - (f) Select Excel Files (*.XLS) as the "Save as Type"
 - (g) Name the file "Stock Status"
 - (h) Once saved on your desk top, open that report and highlight and copy the
 (i) Open the Excel® workbook at the appropriate tab and right click in the first

cell (A12)

data

- (j) Select "Paste Special" from the clip board and click on "Values" or "Text" followed by OK
 - (6) IM Dashboard Report
 - (a) Go into IM and select Utilities on top of the horizontal tool bar
 - (b) From the drop down menu select Dashboard
 - (c) From the top toolbar select the save Icon
- (d) From the "Save as" screen select Desktop from the drop down of the "Save to in" section
 - (e) Keep the default "Save As" and "File Name of "Dashboard Summary"
- (f) Once saved on your desk top, open that report and highlight and copy the data
- (g) Open the Excel[®] workbook at the appropriate tab and right click in the first cell (A10)
- (h) Select "Paste Special" from the clip board and click on "Values" or "Text" followed by OK
- (7) (DWCF-Funded Activities only) Balance of Obligation DWCF vs. Receipts Report

 (a) Prior to running this report, ensure Purchase Card(s)/Bank Statement(s)

 are reconciled in DMLSS through the last PC reconciliation period.
 - (b) In DMLSS open Business Objects (Medical Materiel)
 - (c) From AKO site: https://www.us.armv.mil/suite/files/13038031
 - (d) Open Balance of Obligation DWCF vs. Receipts Report
 - (e) Refresh the report and select the applicable FY
 - (f) From the Edit drop down menu select "Copy All"
- (g) Open the Excel® workbook at the appropriate tab and right click in the first cell (A10)

- (h) Select "Paste Special" from the clip board and click on "Values" or "Text" followed by OK
- (8) (DWCF-Funded Activities only) Summary DWCF Credit Card Statement(s). At the end of the Billing Cycle and upon receipt of the Bank Statement, record the summed total of charges for (all) Purchase Card(s) at the appropriate tab of the Excel® workbook.
- g. TEWLS reports must be run on or after the 1^{st} of the month for the prior month. The resultant reports must reach USAMEDCOM NLT COB the 10^{th} of the month. TEWLS activity step-by-steps:
- (1) Balance of Obligation Authority Report (information will be provided when available)
 - (2) Transaction Summary Totals (information will be provided when available)
 - (3) MEDCOM R&A Report. (information will be provided when available)

3-59. MEASURING MEDICAL SUPPLY PERFORMANCE

Paragraphs 3-62 through 3-65 provide formulas for computing medical supply performance standards (in addition to those outlined in *AR 710-2*).

3-60. MEASURING CUSTOMER SUPPORT

- a. Demand satisfaction: Demand satisfaction represents the percentage of demands for stocked lines satisfied by 100% of the total quantity demanded. Used the formula shown below to compute this figure:
 - (1) Formula:

Valid Demands for Stocked Items

 $\frac{100\% \, \text{Filled}}{\text{Total Valid Demands for Stocked}} \times 100 = \text{Demand Satisfaction Stocked I tems Satisfied by } 100\%$

Items Received

(2) Example: 6,378 of 6,700 total demands for stocked items were 100% filled.

$$\frac{6,378}{6,700} \times 100 = 95\%$$

- (a) Performance measures are as follows:
 - 1) Management objective: 95%
 - 2) Management level: 90 to 98%
- (b) Indicate the adequacy of RO levels; that is, whether stockage quantities are sufficient considering OST and fluctuating demands.
- (c) May indicate, if extremely high, that stock levels are too high. If demand satisfaction is low, examine the following items:
 - 1) Zero-balance rate
 - 2) Receipt processing time.
 - 3) Validity of OST quantities based on recent experience
- b. Demand accommodation: Not generally applicable for items obtained through Prime Vendor (PV) contracts.
- (1) Demand accommodation indicates the IMSA's/distribution centers success at stocking items demanded by customers and response to changing customer demand patterns.

- (2) It must be used with caution since some customers are research activities, specialty treatment centers and or special deploying forces whose demands are nonrecurring or materiel requirements that should not be stocked because of rapid obsolesce or short shelf life. Additionally, the command accommodation is of limited use for an IMSA when in lieu of stocking an item the IMSA passes the requisition directly to the PV and receives next day delivery for that item.
- (3) Demand accommodation will show the percentage of total valid stocked demands (total demands minus rejected demands) received. It is computed as shown below:
- (a) Formula: Divide the number of demands for stocked items by the total number of demands received, and multiply the resulting number by 100
- (b) Example: 6,700 demands for stocked items are received out of 10,000 total demands received: 6,700 divided by 10,000 X 100 = 67%
 - (4) Performance measures are as follows:
 - (a) Management Objective: 75%
 - (b) Management level: 65 85%

3-61. MEASURING INVENTORY MANAGEMENT

- a. Zero balance rate (percentage out of stock).
- (1) The zero balance rate indicates the percentage of stocked lines at zero balance.
- It is an indicator of inventory management effectiveness and is usually related to demand satisfaction
- It is a measurement that detects inventory management problems earlier than other indicators
- It gives a rapid general picture of inventory status for RO/level (demand supported) stocked lines at a given point in time

Potential problems highlighted by this indicator may not have been discovered with other indicators, because the system deficiency may have occurred only recently. For example, if a series of requisitions to a supply source had been lost or if transportation breakdowns had frustrated one or more shipments, this measure would quickly reflect either problem. Only later would these same problems also affect the demand satisfaction. A very low zero balance rate may reflect significant improvements in the resupply system, improvements in transportation support to the IMSA, or a significant downturn in customer demands.

(2) Formula:

(3) Example: If there are 70 stocked lines at zero balance out of a total of 1,578 stocked lines, then:

$$\frac{70}{1,578} \times 100 = 4\%$$

- (4) Performance measures are as follows:
 - (a) Management objective: less than 5%
 - (b) Management level: 2 to 8%
- b. Issue Priority Designator (IPD) high priority request/requisition rates.

- (1) This rate indicates the percentage of all requisitions placed upon a supply source (either local procurement or the DLA supply system) that have an IPD of 01-08 (exclude life or death IPD 03 requisitions from all calculations).
 - (2) Use the formula below for computing these rates
 - (a) Formula:

(b) Example: If there are 17 IPD 01 through 08 requests/requisitions out of 189 total requests or requisitions submitted,

$$\frac{17}{189} \times 100 = 9\%$$

- (3) Performance measures are as follows:
 - (a) Management objective: Less than 20%
 - (b) Management level: None
- (4) Excessive use of high IPDs is symptomatic of a variety of potential problems but may, infrequently, be totally reasonable and necessary. Routine use of IPDs 01 through 08 indicates the following:
 - (a) Basic data believed reliable in establishing OST values may not be valid
 - (b) Proper materiel is not stocked
- (c) Customers require assistance in identifying new requirements for IMSA/MLC/MMC stockage or need assistance in establishing a local resupply mechanism
 - (d) The pipeline for heavily demanded materiel has been interrupted
 - (e) A new, high priority mission is demanding expedited support
 - c. Inventory accuracy rate
- (1) The inventory accuracy rate provides information regarding the accuracy of on-hand balances recorded on accountable records.
 - (a) Formula:

Then, 100% - Percentage = Inventory Accuracy Rate

(b) Example: If 100 lines required adjustment at the conclusion of the inventory and 1,000 lines were counted,

$$\frac{100}{1,000}$$
 × 100 = 10%

Then, 100% - 10% = 90%

The inventory accuracy rate is 90%.

- (2) Performance measures are as follows:
 - (a) Management objective: 95%
 - (b) Management level: 90% or above
- (3) Values less than 90% indicate a problem with the reliability of on-hand balances. Problems affecting accuracy may be failure to post receipts in a timely manner or issuing items by the wrong unit of issue.

- d. Percent of excess to total inventory.
- (1) Excess inventory is that materiel measures both the stocked and non-stocked inventory that is not supported by demands
 - (a) Formula:

(b) Example: The account has \$25,000 of excess (stocked and non-stocked combined) as shown in the Stock Status Report (or DMLSS Excess Report). Total dollar value of on-hand inventory is \$1,000,000. The percent of excess to total inventory would be:

$$\frac{\$25,000}{\$1,000,000} = 0.025 \times 100 = 2.5\%$$

- (2) Performance measures are as follows:
 - (a) Management objective: 10% or less
 - (b) Management level: less than 15%
- (3) A rate greater than 15% indicates that the account is not taking timely action to remove non-demand supported items from the inventory.
- e. Maximum percent of IMSA/MLC pharmaceutical stockage levels CONUS activities only).
- (1) This measures the percent of pharmaceutical stocks compared to the value of annual pharmaceutical orders. The intent is to maximize utilization of government contracted commercial distributors (PV/ECAT). Utilizing these contracts results in inventory reduction through engaging "Just in Time" supply support.
 - (a) Formula:

(b) Example: The IMSA/MLC has a stockage level for pharmaceuticals valued at \$50,000. During the year, the pharmacy service ordered \$5,000,000 of pharmaceuticals directly from a government contracted commercial distributor. The percent of IMSA/MLC pharmaceutical stockage level would be:

$$\frac{\$50,000}{\$5,000,000} = 0.01 \times 100 = 1\%$$

- (2) Performance measures are as follows:
 - (a) Management objective: Less than 4%
 - (b) Management level: None
- (3) A rate of 4% or greater may indicate that the IMSA/MLC is investing too many dollars in pharmaceutical inventory. In this case the IMSA/MLC is not taking advantage of PV/ECAT contracts as a means of reducing inventory.

3-62. MEASURING PROCESSING TIME

- a. Request processing time:
- (1) For stocked lines, it is the number of days from the date a customer request is received at the IMSA/MMC/MLC to the date the materiel is delivered to the customer or the customer is notified that the materiel is ready for pickup.
- (2) For nonstocked lines, it is the number of days from the date a customer request is received at the IMSA/MMC/MLC to the date the request is passed to the supply source or to the supporting contracting activity.
- (a) To compute the request processing time at the IMSA/MMC/MLC, survey past customer requests. The date received is not counted; however, the date passed to the supply source or supporting contracting activity is counted, as is the date of delivery or date of notification to the customer. The computation is:

The Processing Time = Date Passed minus (-) the Date Received plus (+) 1

As such, when the requisition is passed on the same day it was received the Processing time is one (1) day.

- (b) This measure indicates the efficiency of the IMSA/MMC/MLC in processing requests for both stocked and nonstocked lines. Longer processing times may indicate:
 - System deficiencies
 - Inadequate staffing
 - Training shortfalls
 - A combination of these factors
 - (3) Performance measures are as follows:
 - (a) Management objective: One (1) day
 - (b) Management level: One to two (1 to 2) days.
 - b. Receipt processing time:
- (1) This measure represents the lapsed time from the receipt of materiel at the IMSA until the receipt is posted to accountable records.
- (2) Use the receipt documentation and accounting records to obtain needed information. The date received is not counted; however, the date posted is counted. The computation is similar to above, Receipt Processing time = Date Posted Date Received + 1.
 - (3) Performance measures are as follows:
 - (a) Management objective: 1 day
 - (b) Management level: 1 to 2 days
 - (4) Longer processing times may indicate:
 - (a) Inadequate receiving or posting procedures
 - (b) Training needs
 - (c) Staffing level problems

3-63 MEASURES OF STORAGE MANAGEMENT

- a. Materiel release denial rate (warehouse denials).
- (1) This is the percentage of Materiel Release Orders (MRO)/pick list denied by storage. It indicates the number of MROs/pick list lines generated where stock is not on-hand in the warehouse, though records indicate that on-hand balances exist.
 - (a) Formula:

 $\frac{\text{Number of MRO Denials}}{\text{Total MROs}} \times 100 = \text{Materiel Release Denial Rate}$

(b) Example: If there are 28 MRO/pick list denials out of 3,253 total MROs/pick list lines, then:

$$\frac{28}{3.253} \times 100 = 0.9\%$$

- (2) Performance measures are as follows:
 - (a) Management objective: 1%
 - (b) Management level: 0-2%
- (3) This measure can indicate a variety of potential problems, such as:
 - (a) Erroneous inventories
 - (b) Locator inaccuracies
- (c) Stocks released to customers without the transaction being posted to accountable records
 - (d) Inaccurate selection of materiel for shipment or delivery
 - (e) Erroneous quantities verified on receipt documents
 - (f) Erroneous posting of receipt documents or misappropriation.
 - b. Location accuracy (see AR 710-2).
- (1) This measure is a comparison of locator records with actual physical location of assets expressed as a percentage of accuracy. It is produced from a random sample of storage locations from either the locator records or from the physical location.
 - (2) There are two types of location survey errors:
- (a) Location records showing a recorded location without corresponding stock at that warehouse location, provided that a permanent location is not being reserved for the item.
- (b) Physical assets in warehouse locations without a supporting location record.
 - (3) Formula

Total Correct Inventory Locations ×100 = Location Accuracy Total Inventory Locations Surveyed

(4) Example: If out of 150 locations surveyed, 146 were correct, then:

$$\frac{146}{150}$$
 × 100 = 97%

- (5) Performance measures are as follows:
 - (a) Management objective: 98%
 - (b) Management level: Greater than 95%
- (6) Location accuracy shows the effectiveness of the storage activity at placing materiel in its designated location and posting appropriate data to locator records, to include deleting invalid location assignments resulting from re-warehousing (reorganizing and restocking the current warehouse) and stock depletion.

3-64. TEMPERATURE SENSITIVE MEDICAL PRODUCTS (TSMP) STORAGE AND HANDLING

a. General. Vaccines, blood products, tissue, temperature sensitive reagents and other temperature sensitive items are collectively referred to as Temperature Sensitive Medical Products (TSMP). For purposes of this policy, there are two classes of TSMP: Vaccines & Mission Essential TSMP (V&ME TSMP), and General Use TSMP (GU TSMP). The activity Commander or his designee must identify and designate Mission Essential TSMP; GU TSMP will include all Non-Vaccines and Non-Mission Essential TSMP. These two categories have different monitoring and storage requirements. The intent of this guideline is to safeguard the efficacy of the products and reduce potential losses by ensuring AMEDD and AMEDD supported activities develop proper storage and handling requirements of TSMP from receipt throughout the distribution process until administered. Product specific guidelines may be published by other entities (Centers for Disease Control (CDC), product manufacturers, etc.) addressing

proper vaccine and other TSMP storage and handling requirements. If a conflict exists between this guideline, manufacturer specifications or other regulatory requirements, the AMEDD and AMEDD supported activities will follow the most stringent guidelines.

- (1) Vaccines and Mission Essential TSMP: V&ME TSMP storage refrigerators and freezers will be connected to an emergency or backup power source to ensure proper storage conditions are maintained during commercial power interruption. A central electronic alarm system that is monitored both electronically and physically on 24-hours a day, seven days per week (24/7) basis must be installed on the V&ME TSMP storage unit. A temperature log must be posted in a readily accessible location on the storage unit and maintained on file for at least three years. The V&ME TSMP refrigerators and freezers must be physically checked every 6 hours (4 times each day) and the temperature recorded on the log. The four times daily temperature checking and logging is required in addition to a continuous electronic recording device. Each refrigerator and freezer must be labeled as "Refrigerator" or "Freezer" and must be labeled for "Vaccines & Mission Essential Temperature Sensitive Medical Product storage" on the outside of the unit. Exceptions to these requirements are outlined in para f below.
- (2) General Use TSMP: The Commander shall identify an acceptable dollar value risk level below which refrigerators/freezers used solely for GU TSMP do not require a centrally monitored electronic alarm system. The risk level must be identified per TSMP refrigerator and freezer. A refrigerator or freezer designated for GU TSMP may not be used to store V&ME TSMP. GU-TSMP may include but are not limited to Antidotes, Specific Laboratory Reagents and supplies, and medicines requiring temperature controlled storage, provided these supplies are not designated as mission essential by the commander or his designee. A temperature log must be posted in a readily accessible location on the GU TSMP storage unit. The Commander must outline inspection and recording requirements for these applicable storage units, minimum requirement is twice daily, 7 days per week). Each refrigerator and freezer must be labeled as "Refrigerator" or "Freezer" with the corresponding dollar value risk posted. Additionally, the refrigerator or freezer must be labeled for "General Use Temperature Sensitive Medical Product storage only, do not store Vaccines or Mission Essential TSMP or exceed the (\$xxx) dollar value risk level. If GU TSMP is co-located in refrigerators or freezers designated for V&ME TSMP, or the dollar value risk level is exceeded, the more stringent requirements outlined in para a. (1) apply. Exceptions to these requirements are outlined in para f below.
- b. Policy Requirements. Each AMEDD and AMEDD-supported activity will develop and maintain a policy that includes all requirements set forth in this SB regarding the monitoring, storage, documenting and reporting requirements for TSMP. The policy will address TSMP storage, handling and monitoring requirements, training and required actions to be taken in the event of a compromised storage environment. Other topics to be included are:
 - (1) Locations of applicable refrigerators and freezers storing TSMP.
- (2) Alternate storage facility locations (i.e., Clinic, Laboratory, Pharmacy, external storage facility, etc.) with specified building and room number which have emergency/back-up power (i.e. generator) and storage capacity where the TSMP can be temporarily relocated and monitored. If the TSMP is moved to an interim storage location, the activity will document the chain of custody and accountability for the items.
- (3) The methodology used to determine viability of compromised TSMP and the approving authority utilized (i.e. pharmacy, USAMMA, manufacturer, CDC).
 - (4) Emergency contact and notification information for the following:
 - Logistics, Pharmacy, Laboratory, and Medical Maintenance personnel
 - Refrigerator/freezer repair technician or emergency repair companies
 - Temperature alarm repair technician
 - Dry ice vendors
- (5) A current list of vaccines stocked in the activity and the telephone listing of all applicable vaccine manufacturers, USAMMA and the CDC.
- c. Storage Requirements. Specialized procedures and equipment are required to protect TSMP viability until the time of administration. TSMP are frequently sensitive to sunlight, heat, freezing temperatures, moisture and humidity which will reduce its efficacy and

suitability for its intended purpose. Maintaining TSMP in optimal condition throughout all phases of the distribution and issue process is called "Cold Chain Management." Proper temperature monitoring is paramount to cold chain management. TSMP may require controlled storage temperatures between 2°C and 8°C (35°F to 46°F) while others may require temperatures between -25°C and -10°C (-13°F and 14°F). Blood and Blood products may have a. different storage requirement of 1°C whereas some blood products require 1°C to 6°C and frozen blood requires <-65°C. Blood products require compliance with applicable guidelines. Refrigerators and freezers used for TSMP storage must be dedicated for storage of TSMP, maintain the required storage temperatures, be appropriately labeled per para b.1 and b.2 and have a calibrated (periodically calibrated by medical maintenance and calibration label affixed) working recording thermometer. The manufacturer specified environmental conditions must be maintained to ensure potency, purity, chemical, and biological viability of the TSMP. All activities/sections handling TSMP will comply with any special handling instructions on the TSMP, shipping label, manufacturer's literature, Universal Data Repository, or in the Federal Supply Catalog.

- d. TSMP Coordinators. The Commander will designate a primary and alternate TSMP coordinator, on orders, with overall responsibility for monitoring the TSMP program for their activity. The alternate TSMP coordinator will ensure 100% coverage during periods when the primary TSMP coordinator is on leave, TDY, etc. The designated coordinators are responsible to ensure policies are in place and procedures are being followed to safeguard the efficacy of TSMP. Staff working with TSMP and the Administrative Officer of the Day (AOD) monitoring and documenting temperature of TSMP storage units must know how to respond to, take and document actions when the storage temperature is outside the manufacturer's specified range. The TSMP coordinator will review and maintain refrigeration temperature logs for at least three years along with the documentation of cold chain management training and certificates.
- e. Training Requirements. Regional Medical Commands (RMCs) will establish a formal cold chain management training program that includes initial and annual refresher training based on a MEDCOM provided TSMP Training format. The TSMP Coordinator, alternate TSMP Coordinator and identified activity staff members routinely handling TSMP will be certified (documented training) in cold chain management procedures. The TSMP coordinator and/or alternate will at a minimum weekly review and maintain refrigeration temperature logs for at least three years along with the documentation of cold chain management training and certificates.
- f. Outlying Clinics. Proper TSMP handling processes and procedures must be maintained when TSMP is transported and while used at the off-site clinics and other remote locations (away from the main activity) such as a Soldier Readiness Processing site. To reduce potential losses at these sites, minimize on-hand material and return remaining TSMP to a properly monitored and alarmed storage area at the end of each duty day. The storage temperature must be monitored and documented every six (6) hours during clinic operation at these clinics. The RMC Commander may designate specific remote and isolated clinics where travel or personnel staffing prevents the daily return of TSMP to a designated location as exempt from the monitoring and/or physical check requirements during non-duty hours. In this instance, the RMC Commander must specify a maximum risk dollar value of TSMP that may be stored in that clinic only. RMCs must maintain annual risk assessments of these isolated clinics and will periodically monitor quantities of TSMP on hand at these clinics to ensure the maximum risk dollar value remains within specified limits. RMCs must develop specific guidelines that outline procedures for the verification of nightly storage temperatures at the start of each work day to prevent administering potentially non-viable or compromised TSMP. All installed alarm systems must meet requirements outlined in para g. below.
- g. Temperature Alarm System(s). The optimal alarm choice is a system that will monitor and record temperatures and allows easy data retrieval. The alarm system must be capable of alerting individuals (telephonically, pager, etc.) tasked to take appropriate action and safeguard the TSMP should storage conditions become compromised. The entire alarm system from the refrigerator/freezer unit sensor to the remote monitoring station and telephone or pager must be tested at least monthly. The organization will retain

documentation of the test for a minimum of 3 years and a copy will be furnished to the TSMP coordinator. The alarm system on all units will be designed to notify the Administrative Officer of the Day (AOD), installation Fire Station, Provost Marshals Office, or other location that is monitored continuously (24/7). Alarms at these monitoring locations must be appropriately labeled and will clearly identify the type and cause of the alarm. Storage areas with restricted access will have appropriately labeled device(s) installed (light indicator/audible alarm) indicating the cause of the alarm when the storage conditions are compromised. Each device must incorporate a method that allows it to be activated or tested without physically entering the restricted area.

h. Commander's Critical Information Report (CCIR). A CCIR will be prepared documenting the circumstances of any TSMP loss, with an itemized loss listing, associated cost, the precise date and time sequence, and corrective actions taken to prevent future TSMP loss. The CCIR will be forwarded to the Commander and his designated appointee following the loss. A follow-up CCIR and synopsis of the results from any investigation or changes to the original CCIR must be immediately forwarded through the CCIR chain to MEDCOM, OPS21. In addition to the CCIRs, each incident with a TSMP loss greater than \$2,500 will require a Root Cause Analysis (RCA) which will result in a briefing to the MEDCOM Chief of Staff (CoS) by the RMC/MSC CoS. The briefing will include the cause, corrective measures directed at the cause, action taken against anyone at fault (punitive, administrative, pecuniary (if applicable), and your mitigation strategy to prevent future TSMP losses.

3-65. STORAGE METHODS FOR IMSAS, MLCS, MMCS, AND OTHER MEDICAL SUPPLY OPERATIONS

- a. Store medical materiel in unit of measure ONLY.
- b. Store controlled items that require special storage and handling procedures to protect against theft per *AR 190-51*.
- c. Store hazardous materiel, including acids, flammables, corrosives, gasses, and poisons per:
 - (1) Technical Manual (TM) 743-200-1
- (2) TM 38-410/Defense Logistics Agency Manual (DLAM) 4145.11/Navy Supply Publication 573/AFR 69-9/MCO 4450.12
 - (3) AR 200-1
 - (4) Applicable Federal, state and local laws
- d. When storing hazardous materiel/medical gases, at a minimum, the activities must:
 - (1) Consider the:
 - (a) Compatibility of chemicals
 - (b) Ventilation
 - (c) Fire protection
 - (d) Spill prevention and response
 - (e) Containment
 - (f) Protection from the weather
- (2) Locate an inventory list of hazardous materials and all applicable MSDS in each storage area where hazardous material/Medical gasses are maintained within the HCA.
- (3) Medical Gases. The Correct Commodity Class, MTF Restrictions and EORs will be assigned based on classification of the gases.
- e. Provide heat, refrigeration, and humidity control where necessary to protect stock (see *TM 743-200-1*). Physically separate suspended material from other stocks and mark with the authority for suspension.

- f. Establish stock locator systems, automated or manual, at each storage site to control the use of storage space. Survey all storage locations at least annually, and reconcile survey results with the locator file.
 - g. Medical supply operations must establish stock locator systems per:
 - (1) ACOM/ASCC/DRU or Command Surgeon guidance
 - (2) AR 710-2
 - (3) DoD 4145.19-R-1

3-66. REUSE AND REPROCESSING OF MEDICAL DEVICES LABELED FOR SINGLE-USE (SUD)

- a. The FDA provided guidance on Enforcement Priorities on Reprocessing SUDs Reprocessed by Third Parties and Hospitals on 1 June 2004. These and other pertinent documents are located at http://www.fda.gov/NewsEvents/Testimony/ucm114926.htm.
- b. The decision to reprocess SUDs must be made by each individual activity, supported by the command leadership, and documented. Definitive USAMEDCOM guidance is contained in OTSG/MEDCOM Policy Memorandum 10-030, "Use of Reprocessed Single-Use Medical Devices (SUDs)", 21 Apr 2010. Oversight shall be delegated to an appropriate internal command authority (e.g., the command's infection control or patient safety committee) to ensure compliance with the most current FDA guidance and to ensure adequate awareness and training of personnel is achieved in the reuse of SUDs. Activities should review their program on a periodic basis to assess its efficacy. Activities choosing to reuse SUDs must select an FDA-approved reprocessing vendor. Prior to soliciting information from a third-party reprocessing vendor, thoroughly review and understand the FDA guidelines. It is imperative that the full scope of the issue be addressed by a multidisciplinary group comprised of a Physician Representative, Nursing Representative, Patient Safety Representative, Infection Control Officer, Risk Manager, central service supply personnel, medical supply personnel, contracting personnel and other appropriate members.
 - c. Guidance to the military medical facilities (hospitals and clinics) is as follows:
- (1) Medical facilities may use third-party reprocessors to reprocess SUDs. The SUD categories normally processed by the third party are:
- (a) Critical SUDs: Those intended to contact normally sterile tissue or body spaces during use.
- (b) Semi-Critical SUDs: Those intended to contact intact mucous membranes and not penetrate normally sterile areas of the body.
- (c) Non-Critical SUDs: Those intended to make topical contact and not penetrate intact skin.
- (2) Regional Medical Commands interested in reprocessing and reuse of SUDs may use established IDIQ contracts or develop a regional contract initiative.
 - (3) The reprocessing contractor must:
 - (a) Comply with FDA guidelines.
- (b) Be a member of Association of Medical Device Reprocessors. A list of AMDR members are shown at http://www.amdr.org/
- d. Activities electing to use third-party reprocessors to process SUDs should first contact their Prime Vendor for service. The current DLA Troop Support PVs, Owens & Minor and Cardinal Health have agreements with third-party reprocessors. If the PV does not have an agreement with a particular reprocessor or the service is cost prohibitive, contact the DLA Troop Support, which has DAPAs:

Stryker Sustainability Solution DAPA SPO 200-06-H-0069

3.67. MEDICAL INSTRUMENT RECYCLING PROGRAM (MIRP)

- a. Program definition:
- (1) The MIREP provides for the repair, refinishing, and reconditioning of economically repairable instruments. It applies to medical and dental instruments and involves returning the instruments to a serviceable condition.
 - (2) Recycling includes:
 - (a) Replacing missing parts for example, screws and carbide inserts
 - (b) Adjusting for proper tension
 - (c) Redefining ratchets
 - (d) Sharpening cutting edges
 - (e) Cleaning, re-polishing, and re-plating surfaces
 - (f) Realigning tips and edges
- b. Implementation: The MTF commander will establish a MIREP if economically feasible based upon a cost benefit study. Costs inherent to administering the MIREP contract must be judiciously considered. A copy of the cost benefit study will be retained on file for review by the USAMEDCOM command logistics review program team. If determined not economically feasible, an update review of the cost benefit study will be conducted annually.
 - c. Recycling guidance:
- (1) Instruments damaged or unsuitable for use will be turned in to a designated collection point by the functional area within the MTF. String or other appropriate binding may be used to group like items for ease of management and turn in. Groups should be tagged. The tags should indicate the NSN/MCN (Management Control Number), nomenclature, total number in group, and generating functional area.
- (2) The designated collection point program manager will determine the procedures for turn-ins and account for all receipts, repairs, and disposals. If a PR is initiated for each turn-in to the contractor, a suspense copy should be retained on file.
 - (3) Recycling costs will be borne by the functional area
- (4) The MIREP assets will remain functional area-owned from the time of turn in until the item is subsequently reissued
 - (5) All instruments must meet the following recycling criteria:
 - The instrument should be unserviceable or otherwise unsuitable for use
 - A replacement item is required to accomplish the mission
 - The replacement unit cost exceeds \$8
 - (6) The estimated recycling cost is less than 60% of estimated replacement cost
- (7) The Accounting Requirements Code (ARC) is D (e.g., a durable item) in the AMDF or FEDLOG or a similar nonstandard item
- d. The MTF commanders may exempt any specific instrument from MIREP for a valid reason. A record of exempt items and the reason for exemption will be maintained on file.
- e. Medical instrument recycling equipment program contracts: Recycling services will be obtained through local purchase procedures. Contracts will provide for:
 - (1) An itemized receipt for instruments turned over to a contractor for recycling
 - (2) An itemized statement of recycling cost

3-68. CUSTOMER SUPPORT

The IMSA will have a "Customer Support Pamphlet" for the users detailing how to receive support from the IMSA. Support for external customers can either be an "Appendix A" to the pamphlet or a standalone document. As a minimum, that pamphlet will address:

a. The Logistics organizational structure with POCs and phone numbers

- b. Detailed, specific procedures for all functions of logistics (i.e., excess turn in, requisitioning, maintenance, obtaining status, etc.)
 - c. Sample documents that customers need to complete prior to visiting Logistics

3-69. ACCEPTANCE OF GIFTS OF MEDICAL MATERIEL OR EQUIPMENT

- a. Before any Logistical organization considers accepting a gift, they must contact the Judge Advocate Office for specific guidance. The following is general guidance.
- b. The Surgeon General may accept gifts to the USAMEDCOM organizations in accordance with *AR 1-100*, *Gifts and Donations*. Additionally, TSG and Commanders of RMCs/MRMC may accept gifts for distribution to individuals within their commands in accordance with *AR 1-101*, *Gifts for Distribution to Individuals*. Further, a recent amendment to *The Joint Ethics Regulation (JER)*, *DoD 5500.7-R* allows Soldiers having incurred illnesses or injuries as a result of armed combat or other covered activities, to accept more gifts than previously allowed
- c. Gifts to the Army. *Under AR 1-100, Gifts and Donations* the Secretary of the Army accepts conditional and unconditional gifts to Army schools, hospitals, libraries, etc. The Secretary of the Army has delegated authority to TSG to accept conditional and unconditional gifts of a value of \$20,000 or less. TSG must forward to the Secretary of the Army any offer of a gift of a value greater than \$20,000.
- (1) Treat unconditional gifts to the unit valued under \$1000 as gifts to the units' welfare fund in accordance with *AR 1-100*, paragraph 6b.
- (2) Forward all other offers of gifts to USAMEDCOM organizations thru the Staff Advocate to TSG. Documentation accompanying the offer should identify the donor, describe the gift and estimate the value of the gift. Additionally, the commander or head of the organization should determine whether the gift is appropriate for the activity, whether there are any advantages to accepting the gift, and whether the organization desires the gift. Acceptance of the gift cannot result in any special privileges, concessions, or preferential treatment to the donor. Finally, acceptance of the gift cannot adversely affect the public's confidence in the integrity of the Army.

3-70. SUBMITTING MEDICAL/DENTAL PRODUCT QUALITY DEFICIENCY REPORTS (M/DPQDR) {FORMERLY MEDICAL MATERIEL COMPLAINTS (SF 380S)}

SB 8-75-S3 (dated 20 March, chapter 2) has specific instructions for submitting all medical material complaints on an M/DPQDR, regardless of procurement source, to report material or equipment determined to be harmful and/or defective that may result in injury or death.

3-71. MATERIEL STANDARDIZATION OVERVIEW

- a. The DMMPO is responsible for DOD enterprise wide medical materiel standardization actions combining operational and institutional requirements for the purpose of improving clinical outcomes, enhancing readiness and training, controlling costs, and improving interoperability. Commanders and Command Surgeons at all levels will maximize use of standardized products.
- b. The RMC/MSC Command appointed Designated Senior Logistician (DSL), Designated Senior Clinician (DSC), Associate Designated Senior Logistician (ADSL), and Associate Designated Senior Clinician (ADSC) will coordinate DMMPO standardization initiatives for all DoD healthcare activities within their respective Regions AORs.

- c. DSLs, DSCs, ADSIs, and ADSCs will work with the Medical Materiel Enterprise Standardization Offices (MMESOs), the operation and management arm of the DMMPO to:
 - (1) Define regional target products and/or product groups.
- (2) Recommend to the MEDCOM regional target products (supplies & equipment) for standardization.
- (3) Conduct standardization evaluations for specific product groups as directed by the MEDCOM.
 - (4) Monitor and enforce MTF standardization compliance.
- d. All MTFs and healthcare activities will establish internal processes that support DMMPO/MMESO data calls and standardization efforts. These processes will be developed and documented to include mechanisms that indicate how they comply with enterprise standardization decisions.
- e. Individual MTFs and healthcare activities will coordinate with their supporting contracting office to establish local standardization processes for products in addition to those directed by MEDCOM but those processes must complement, not compromise MEDCOM/DMMPOs enterprise wide standardization efforts. Any items or products selected for standardization in exception to those directed by MEDCOM must receive prior approval through the appointed DSL/DSC for that Region. When a local standardization action is established, the metrics to track the process will mirror enterprise supplied metrics that:
 - (1) Adopt best practices to enhance clinical outcomes.
- (2) Facilitate clinical participation and acceptance of standardization efforts while incorporating best clinical practices.
- (3) Comply with mandatory participation in MEDCOM/DMMPO enterprise-wide standardization initiatives.
 - (4) Decrease inventory while increasing product velocity.
 - (5) Create supply cost savings or cost avoidance.
- f. The MEDCOM is coordination with the RMC's/MRMC will evaluate supplies and equipment items recommend for standardization and forward appropriate suggestion to the DMMPO for consideration of DoD Enterprise wide standardization.

CHAPTER 4. QUALITY CONTROL INFORMATION

This chapter provides sequential procedures for activities that store medical materiel.

4-1. QUALITY CONTROL

Medical logistics activities [IMSA/MSA/MLC/MMC/Army Pre-Positioned Stock (APS)] are the focal point for all Quality Control Information, which includes:

- a. Collect and disseminate Medical Material Quality Control (MMQC) information
- b. Establish and operate medical materiel surveillance programs, including registering and maintaining materiel in the DoD/FDA SLEP Program
- c. Initiate Action on all Quality Control (QC) information by ensuring that all sequentially numbered USAMMA Quad-Service DoD-MMQC; vendor generated messages; *SB 8-75 series* and recall notices from the supporting commercial distributors' PV are received, registered, validated, observed and disseminated to all customers
 - d. Act on all sequentially numbered DoD/FDA SLEP Messages
- e. Provide QC information to medical receiving, storage, shipping, and maintenance elements and to supported activities that consume medical materiel
- f. Provide QC information (such as reports of materiel defects) to the wholesale system based on surveillance findings and reports from customers
- g. Prepare reports or take action as required by Regulation, SB-8-75-S7, SB-8-75-S10 (ARNG only) and this SB
- h. Ensure that materiel is stored in such a manner as to prevent deterioration and in accordance with manufacturer's guidance
- i. Act as a source of QC information by conducting a constant surveillance program of medical materiel in storage or use
- $j. \quad \text{Dispose of unserviceable materiel through the use of national, regional, or local disposal contracts} \\$
 - k. Provide logistics assistance to supported units for QC matter

4-2. SOURCES OF QUALITY CONTROL INFORMATION

- a. Quality Control Information is disseminated in the following ways:
 - (1) Department of Defense MMQC (DoD-MMQC) messages
 - (2) Army Medical Materiel Information (MMI) messages
 - (3) DoD/FDA Shelf Life Extension Program Messages (SLEP)
- b. Procedures: Supply accounts at the IMSA/MSA/MLC/MMC/APS level will maintain a record, either automated or manual, of these messages in numerical sequence. As a minimum, the data will reflect the date received, message number, NSN (or other identifying number), nomenclature, action required, and remarks. If a message is missing, initiate tracer action through message-routing channels or obtain a copy from either:
 - (1) World Wide Web Address: http://www.usamma.army.mil
 - (2) Commander, USAMMA ATTN: MRMC-Distribution Operations Center 693 Neiman Street Fort Detrick MD 21702-5001
 - (3) The DoD/FDA SLEP System: https://slep.dmsbfda.army.mil
- (4) Activities with an automated QC module in the inventory management system, i.e., TEWLS/TAMMIS/DMLSS, are not required to maintain a manual register, except

for the MMQC messages and DoD/FDA SLEP messages; these will be retained for at least the current- and the prior- calendar year per AR 25-400-2.

c. Transmission:

- (1) DoD-MMQC messages are published on the USAMMA website (http://www.usamma.army.mil). Units and activities of Active Army, USAR, and ARNG, as well as other services are required to register on the USAMMA website to receive Department of Defense Medical Materiel Quality Control (DoD-MMQC) messages via email. These messages are also disseminated via FTP to MMCs, and are also provided to the JMAR and DMLSS for dissemination.
- (2) USAMMA MMI messages are also published on the USAMMA website (http://www.usamma.army.mil). Only registered US Army Activities, (Active Army, USAR, and ARNG) will receive the MMI messages via email as well.
- d. The DoD SLEP Messages are the responsibility of the DMMPO. The website is: https://slep.dmsbfda.army.mil
- (1) Effective 13 June 2005 the DMSB (now the DMMPO) established the DoD/FDA SLEP Web Based System. This system (a one-stop shopping for SLEP management) allows each activity to:
 - Enter their own inventory
 - View results of FDA testing of their inventory
 - View SLEP messages
 - Be tasked to provide samples to the FDA for testing
 - Receipt for Labels (for extended materiel)
- (2) Access is limited by password and user permissions. This includes access to the SLEP messages. All testing and extension data provided to the SLEP by the Food and Drug Administration (FDA) is considered **For Official Use Only** and cannot be shared with anyone outside the user's organization. Sharing this information with local, civilian counterparts is a violation of the terms agreed to by the FDA but also a violation of the MOA each participant organization signs prior to entering the SLEP program. Non-SLEP organizations that use SLEP information are in violation of Federal law [Code of Federal Regulations (CFR) 21] governing "misbranded" pharmaceuticals.
- (3) Activities may register for access to the SLEP system. To access the SLEP web application:
 - Open your Internet Explorer
 - Click on File
 - Click on Open
 - Type in the following URL https://slep.dmsbfda.army.mil
 - Click Okay
 - Save this page as one of your favorites
 - You should now be at the SLEP Main Page
 - Click on <USER REGISTRATION> on the top Left on the page
 - Read the General Counsel Directive
 - Click Continue
- Scroll down the page and make sure that you see a <SUBMIT APPLICATION> button at the bottom of the page. If not, close your Internet Browser and begin again because the page did not completely load
- If the <SUBMIT APPLICATION> button is at the bottom of the form, complete the form; ensure you indicate why you need access to the SLEP System (limited to 4 lines). Make sure you use your Activity's Mailing Address. This is where the labels will be sent.
- Once granted access to the system, go to <INVENTORY>, download and print the <INVENTORY HELP>. This will walk you through the program along with the Frequently Asked Questions (FAQs).

NOTE: Your Password and User ID will be sent to you in 1-2 working days after your Security Officer has responded back to the email requesting verification that you have a positive National Agency Check (NAC).

See the SLEP FAQ on the LEFT side of the MAIN Menu before sending email questions to: dmsbdod-fdaslep@amedd.army.mil

- (4) Activities must be registered to receive SLEP messages. Only SLEP Messages for FY04 and before are available on the USAMMA Web site. All SLEP Messages from 2005 forward are on the DoD/FDA SLEP Web Site.
- e. The IMSA/MSA/MLC/MMC/APS are responsible for making distribution of messages to supported customers except the DoD/FDA SLEP Messages, which are for internal use only.
- f. Army National Guard actions: Upon receipt, Chief, National Guard Bureau (NGB) will distribute copies of all MMQC messages to DMSO and ARNG training sites operating troop medical clinics. Additionally, the Chief, NGB, will immediately distribute all MMQC messages concerning Type I medical materiel complaints and the FDA Class I recalls to the State Safety Office and all medical elements in the State, including separate medical detachments and medical sections of maneuver battalions. ARNG units who store stockpiles of medical materiel, e.g., the Weapons of Mass Destruction Civil Support Teams (WMD-CST) will register and maintain their inventory in the DoD/FDA SLEP System as directed by the National Guard Bureau and *SB-8-75-S10* dated 20 October.
- g. The USAR action: The MLCs and USARC medical units designated as a SSA within a command or area of operations are responsible for the distribution of all applicable DoD-MMQC messages to supported customers, minus the DoD/FDA SLEP Messages; they are for internal use only. USAR medical units, e.g., MLCs, ASMB and hospitals will register for the DoD/FDA SLEP program upon mobilization.
- h. On-line query search: The USAMMA has an on-line query capability for all QC messages, SLEP messages before FY05, and information bulletins. Search by Message MMQC/MMI Number, NSN, National Drug Code (NDC), Subject, or Lot Number by accessing the USAMMA homepage at http://www.usamma.army.mil
- i. The *SB 8-75 series:* The SBs are distributed through normal Army distribution channels and provide other essential medical logistical information.
- j. The AR 702-18, DLAR 4155.37, and AFR 67-43: These publications contain storage QC procedures and serviceability standards applicable at all levels of materiel management. Questions related to information contained in the publications may be directed to:

Commander, USAMMA

ATTN: MCMR-FPD, Contingency Planning

693 Neiman Street

Fort Detrick MD 21702-5001

The MEDSILS, FLIS, AMDF, FEDLOG, and, UDR: The MEDSILS, AMDF, or FEDLOG, UDR, and FLIS are the official sources of supply management data, i.e., Shelf Life Codes (SLCs), and AAC. They have precedence over conflicting data published in other Army publications as well as AR 702-18, DLAR 4155.37, and AFR 67-43, unless otherwise stated in DoD-MMQC messages. Issues with SLCs may be sent to DLA Troop Support through https://dmmonline.dscp.dla.mil, NSN Action Feedback Form or to the DoD/FDA SLEP Program at the following email address: dmsbdod-fdaslep@amedd.army.mil.

4-3. STORAGE PROCEDURES AND SHELF LIFE OF MEDICAL MATERIEL

- a. All activities that store medical materiel are responsible for the:
 - (1) Care, preservation, and surveillance of all medical materiel under their control.
 - (2) Establishment of storage policies for the materiel they store.
- b. Store medical materiel in unit of issue and/or unit of measure. Establish stock control records for both unit of issue and unit of measure items. Determine the unit of measure price by dividing the unit price by the number of units of measure in the unit of issue.

<u>Unit Price</u> = Unit of Measure Price # of Units of Measure In the Unit of Issue

- c. Storage conditions. Specialized procedures and equipment are required to prevent the deterioration of medical materiel in storage. Medical materiel is frequently sensitive to sunlight, temperature extremes, and moisture. Therefore,
- (1) Controlled items requiring special storage and handling procedures to protect against theft will be stored per *AR 190-51* and chapter 3 of this *SB*.
- (2) Temperature Sensitive Medical Products (TSMP) will be stored and handled as outlined in chapter 3 of this SB.
- (3) Hazardous materiel, including acids, flammables, corrosives, gasses, and poisons will be stored per:
 - (a) TM 743-200-1
- (b) TM 38-410/DLAM 4145.11/Navy Supply Publication (NAVSUP PUB) 573/ AFR 69-9/MCO 4450.12
 - (c) AR 200-1
 - (d) Applicable Federal, state and local laws
 - (4) When placing medical materiel in storage, at a minimum, consider the following:
 - (a) Temperature requirements
 - (b) Compatibility of chemicals.
 - (c) Ventilation.
 - (d) Fire protection.
 - (e) Spill prevention and response.
 - (f) Containment.
 - (g) Protection from the weather.
- (5) Post an inventory list and all applicable MSDSs near the storage area within the activity.
- (6) Suspended materiel will be physically separated from other stock and marked with the authority for suspension, e.g., DoD/FDA SLEP Message # xx, MMQC Message yy
- d. Retention of QC records: The IMSA/MSA/MLCs/MMC will maintain QC records for all on hand expiration-dated materiel. These records will be maintained in the DMLSS/TEWLS/TAMMIS QC module. Activities without the DMLSS/TEWLS/TAMMIS QC module will use the DoD/FDA SLEP System for all QC records for stocked materiel and the DA Form 4996-R (Quality Control Card) for all other non-FSC 6505 materiel. Other medical supply operations (those without automated QC systems) will maintain QC records in accordance with command or command surgeon guidance. As a minimum, QC records will reflect the manufacturer, lot number, and current expiration date. Use 8-inch by 5-inch card stock to reproduce the DA Form 4996-R (see Figure 4-1, next page). Table 4-1 provides the preparation steps for DA Form 4996-R. Use QC records to:
 - (1) Ensure rotation of stocks.
- (2) Prepare reports of items that cannot be used prior to expiration for extension, disposal, or destruction.
 - (3) Budget for replacement of expired stocks.

NSN	ISN DESCRIPTION					DATE LAST	DATE NEXT
NSN DESCRIPTION INSP INSP INSP QUALITY CONTROL CARD For use of this form, see AR 40-61; the proponent agency is OTSG							
МО			DATE MFG	SHELF L	IFE C	ATE RECD	
1							
2							
3							
4							
5							
6							
7							
8							
9							
10							
NSN	DESCRIPTION			INSP FREQ	DATE LAST INSP	DATE NEXT	

Figure 4-1. Sample of DA Form 4996-R

e. Marking potency extensions: Medical items whose potency expiration date is being extended will be re-marked with the new expiration date. The DoD/FDA SLEP will provide labels for each item extended in the SLEP program. Any updated information for labeling requirements will be posted on the SLEP website. Before issue, the label with the new expiration date must be attached covering the current expiration date. The large labels are to be used on the carton/box/pallet, the smaller labels for the individual item. The quantities and lots of labels provided are based on the on-hand inventory reported in the SLEP system during the time of testing. You may not line out expiration dates. Additional direction on placement and use of the labels will be on the back of each label or as directed by USAMMA.

Table 4-1. Steps to Prepare DA Form 4996-R

Step	Description
1	NSN: NSN/MCN/Universal Product Number (UPN)/NDC (pen entry)
2	Description: Name of item (pen entry)
3	Inspection frequency: How often does this item require inspection? [See AR 702-18 / DLAR 4155.3 7 / AFR 67-43, UDR, or Defense Logistics Information System (DLIS)]
4	Date last inspected: (pencil entry)
5	Date next inspection: (pencil entry)
6	Manufacturer: Name of manufacturer. There may be more than one.
7	Lot number: Lot number from package.
8	Expiration date: Expiration date on package, if applicable.
9	Date manufactured: Date manufactured on package, if applicable.
10	Shelf life: Type I (excluding pharmaceuticals/drugs), Type II, and Estimated Storage Life (ESL) from FEDLOG or UDR
11	Date received: (pencil entry)

4-4. DETERMINING SHELF LIFE FOR MEDICAL MATERIEL

- a. The Shelf Life starts when an item is manufactured. The 21 CFR requires all Pharmaceutical items to have an expiration date [Potency and Dated (P&D)] affixed. The US Pharmacopeia (USP) founded in 1820, is a nongovernmental, nonprofit organization whose mission is to promote public health and is recognized by Federal law as the official body that sets standards for prescription drugs. The USP defines the expiration date as "the time during which the article may be expected to meet the requirements of the pharmacopeia monograph provided it is kept under the prescribed conditions." The expiration date, which limits the time during which the article may be dispensed or used, is based on scientifically sound stability studies and is usually expressed in terms of the month and year, as stated on the manufacturer's container. The product may be used until the last day of the stated month and year, unless it has been extended by the FDA through empirical testing at its labs through the DoD/FDA SLEP program. Medical materiel storage periods are categorized as follows:
- (1) Type I shelf life items: Type I items are supply items having a definite storage period terminated by an expiration date that was established by empirical and technical test data. Routinely, these supply items are considered non-extendable except when large quantities are being stored for contingency purposes. In these cases, the supply item may qualify (based on technical and economic considerations) as a candidate for the DoD/FDA SLEP. This program requires testing by the FDA. These items are identified by "01" in the fourth and fifth positions of the MCSC and by an **alpha** character in the SLC.
- (2) Type II shelf life items: Type II items are supply items having a definite storage period terminated by an expiration date that may be extended after a prescribed inspection or restorative action. These are identified by "02" in the fourth and fifth positions of the MCSC and by a **numeric** entry in the SLC.
- (3) Shelf life condition codes: Shelf life medical materiel is condition coded per AR 702-1 8 / DLAR 4155.3 7 / AFR 67-43 as follows:
 - (a) Condition code A 6 months remain on the shelf life
 - (b) Condition code B 3 to 6 months remain on the shelf life
 - (c) Condition code C less than 3 months remain on the shelf life
- (4) Reclassified materiel: Medical materiel bearing expiration dates are reclassified from condition code A to B or C based upon the number of months remaining in the unexpired dating period. This is automatically done to the items in the DoD/FDA SLEP system. The CONUS and OCONUS activities may receive condition code A stocks for shelf life materiel issued from DLA Troop Support. Condition code B stocks are only issued to CONUS activities, with prior approval OCONUS activities may agree to accept Condition Code B stocks. Activities will use, the **SHIPMENT DISCREPANCIES** guidelines (see chapter 3, paragraph 3-46, of this SB) to report any P&D materiel, which OCONUS activities receive with a shelf life condition coded B or C or CONUS activities receive with a shelf life condition coded C.
- b. The FDA, under the DoD/FDA SLEP is the approving authority for medical extensions on Type I shelf life items.
- c. The Shelf Life of a medical item is only for the period of time it is in storage. Once removed from storage, its Service life begins. The Service life for a medical item is the period of time it may be used after it is removed from storage and or issued. It is determined by:
 - (1) How was it stored?
 - (2) Its current expiration date
- (3) The number of hours, days, months it may be used after it is mixed or removed from refrigeration or the freezer, e.g., Pyridostigmine Bromide Tables may only be out of the refrigerator for a total of 90 days to be eligible for issue to an individual.
- (4) A maximum of one (1) year from the day issued, per the *US Pharmacopeia* < 1136 > Guidelines.

4-5. MANAGEMENT OF SHELF LIFE ITEMS

- a. Medical logistics activities managing Army Pre-positioned Stocks, MCDM, Unit Deployment Packages (UDP), Installation CBRN, and any other stockpile of Army medical materiel will:
 - (1) Register for and participate in the DoD/FDA SLEP Program
 - (2) Issue the earliest dated materiel first
- (3) Enter on-hand, stockpiled inventory in the DMLSS/TEWLS/TAMMIS QC module or in the SLEP system as soon as the items are received and update the inventory on a quarterly basis
- (4) Store all materiel in a controlled environment under conditions recommended by the manufacturer. Those stocks that were stocked outside of the manufacturer's recommended storage parameters will be reported to USAMMA, ATTN: MCMR-FPD.
- (5) Maintain an automated or manual log of the daily temperature and humidity in the storage facility. This information may be reported in the DoD/FDA SLEP System on a monthly basis. Normal temperature for pharmaceutics as defined by the US Pharmacopeia as Controlled Room Temperature is 68-77 degrees Fahrenheit at 60% relative humidity and allows for a variation of between 59-86 degrees Fahrenheit which may be experienced in pharmacies, hospitals and warehouse.
- (6) Send all samples requested by the FDA for testing within 14 days of the request. Instructions on how to ship and where to ship are on the DoD/FDA SLEP site, SLEP message 2005-57.
- (7) Comply with all directions in the DoD/FDA SLEP message, e.g., suspend, destroy, re-label.
- (8) Re-Label all products in accordance with the SLEP message. As a minimum, relabel the exterior package/pallet/box. The individual items do not need to be labeled until issued.
- (9) See SB-8-75-S7 for additional directions on management of MCDM, APS, UDP and the DoD/FDA SLEP Program.
- b. Biologicals. The FDA will not accept shelf life extension requests for FSC 6505 items classified as "biologicals", e.g., vaccines or lab reagents. The USAMMA will provide guidance through MMQC messages on reporting and disposal of biologicals.
- c. Criteria for field initiated extension requests. Items reported for potential extension will meet the following criteria:
- (1) Stocks on hand will reach their expiration dates or assigned shelf life prior to use.
- (2) Generally, the quantity projected to be on hand at the time of shelf-life expiration must have acquisition costs of \$10,000 or more per lot. USAMMA will authorize by message the destruction of lines with acquisition costs of less than \$10,000 per lot once the stocks reach the assigned expiration dates, unless extensions have been given.
- (3) The testing of P&D items for possible shelf-life extension will be confined to MU items and medical pharmaceutical items in limited production and/or indefinite manufacture backorder and could have potentially adverse impacts on medical readiness.

4-6. SURVEILLANCE OF MATERIEL

- a. All activities stocking medical materiel will establish a surveillance program to:
 - provide for the scheduled inspection of medical materiel
 - provide for rotation of mobilization reserve stocks with operating stocks
- provide for timely action to preclude undue loss through deterioration or destruction

The basic publications and systems used for surveillance programs are:

- MEDSILS, FLIS, AMDF, FEDLOG and UDR
- AR 702-18/DLAR 4155.37/AFR 60-10, Appendix M
- DA SB 8-75 series
- Military Item Disposition Instructions (MIDI)
- Universal Data Repository (UDR)
- Defense Logistics Information System (DLIS)

- Military Environmental Information Source (MEIS)
- DoD-MMQC messages
- DoD/FDA SLEP messages

b. AR 702-18 / DLAR 4155.3 / AFR 60-10 / and DLAM 4155.5, Appendix M, contains procedures and standards for visual inspections of medical materiel. The standards identify the physical properties (discoloration, precipitation, odor change, and so forth) indicating product deterioration rendering the item unsuitable for issue and use. The Appendix M is available on the USAMMA web site at http://www.usamma.army.mil.

4-7. INSPECTION OF LOCALLY PURCHASED MATERIEL

- a. Personnel assigned to the receiving section of the IMSA/MSA/MLC/MMC/APS will inspect all materiel before acceptance. When materiel is delivered direct to the activity/ requester, individuals receiving materiel are required to conduct an inspection prior to acceptance. Applicable MMQC, MMI and SLEP messages should be used for this surveillance. Furthermore, IMSA/MSA/MLC/MMC/APS will report any problems discovered relative to usage as medical materiel complaints. This requires a visual inspection of materiel to ensure that the product appears in good condition. For specialized materiel requiring inspection expertise beyond the capabilities of the IMSA/MSA/MLC/MMC/APS, the requester or other appropriate specialist should assist in the inspection. The supporting medical maintenance activity will perform technical inspections of all medical equipment as appropriate. Receiving reports will be processed in a timely manner. Report problems with materiel identified after processing the receiving report to the supporting contracting officer for appropriate resolution. The USAMMA can provide assistance in specialized or technical inspections.
- b. The IMSA/MSA/MLC/MMC/APS or credit card holder will respond within the scope of their authority using local credit card procedures to resolve the issues. Contact the issuing contracting office for further resolution as required.
- c. The receiving activity/requester must forward a copy of the MSDS when direct delivery occurs to the IMSA/MSA/MLC/MMC/APS and comply with the activity's hazard communication program.

4-8. RECALL OF NONSTANDARD DRUGS AND DEVICES

- a. A nonstandard drug is defined as any item that does not have a DMMPO-approved NSN. Nonstandard drugs and devices announced by the FDA as being recalled by manufacturers/distributors will be published in DoD-MMQC messages.
- b. Activities having quantities of these items on-hand will suspend the materiel from issue and use.
- c. The CONUS activities will contact the respective manufacturer or distributor for disposition instructions.
- d. The OCONUS activities will comply with DoD-MMQC messages. If further disposition instructions are required, report NSN and quantities suspended to:

Commander, USAMMA ATTN: MCMR-FSD 693 Neiman Street Fort Detrick MD 21702-5001

Reports must include the following items:

- MMQC message reference
- Nomenclature
- Lot or batch number

- Quantity
- Requisition number under which the materiel was obtained
- Purchase order or contract number
- Location of the materiel
- e. The USAMMA will coordinate with DLA Troop Support or the manufacturer for disposition instructions and will advise the reporting activities.
- f. The OCONUS activities may contact the responsible manufacturer or distributor for items procured directly from an overseas acquisition source other than DLA Troop Support.

4-9. DISPOSAL AND DESTRUCTION

The preferred method of destruction is using contracted services for disposal of unserviceable medical materiel. In the event that the item(s) cannot be disposed of using contracted services, then local destruction of unserviceable medical materiel is authorized. Local destruction is restricted to those items approved by the Environmental Science Officer (ESO) of the Preventive Medicine (PMed) Service consultants or ESO from the RMC/MSC.

- a. The IMSA/MSA/MLC/MMC/APS will accept items for destruction from any activity not capable of accomplishing destruction actions. This acceptance constitutes informal accountability and storage by the IMSA/MSA/ MLC/MMC pending review by the ESO destruction officer. The IMSA/MSA/MLC/MMC/APS will sign the DA Form 3161 (Request for Issue or Turn-In) from the activity to show acceptance and storage of the items pending environmental review and destruction.
- b. The activity submitting medical materiel for destruction will complete a DA Form 3161 clearly marked "FOR DESTRUCTION PURPOSE ONLY" (see Table 4-2). Document numbers for the DA Form 3161 will be assigned by the requesting activity. The IMSA/MSA/MLC/MMC/APS will assign a voucher number to the document (considered a debit/credit voucher and not posted to the accountable records) for internal control and filing.
 - c. Medical materiel authorized for destruction will be processed as follows:
- (1) The fixed facility HCA or deployable unit commander will appoint a disinterested officer (E7/GS 07 or above) to be responsible for all destruction at the IMSA/MSA/MLC/MMC/APS or deployable unit and for controlled substances at the user level.
- (2) The ESO/destruction officer will certify as to the accuracy of all facts entered on destruction documents. Units not authorized TEWLS/TAMMIS-MEDSUP/DMLSS may use DA Form 3161 as their destruction document (see Table 4-2). Activities using TEWLS/TAMMIS-MEDSUP/DMLSS will use the system generated destruction document. The statement shown in Figure 4-2, signed by two witnesses, will be placed on the destruction document below the signed certificate of the ESO/destruction officer.
- d. The MIDI/MEIS provides guidance for the destruction of materiel. If a method of destruction code is required but not assigned, contact:

Commander, US Army Center for Health Promotion and Preventive Medicine ATTN: MCHB-TS-EHM 5158 Blackhawk Rd. Aberdeen Proving Ground MD 21010-5403

Items included are as follows:

(1) Unidentifiable items or items which, when intended to be disposed of, are hazardous wastes according to criteria developed under the authority of Public Law 94-580 and its implementing Federal and state regulations, such as *Title 40*, Parts 260-270, (40 CFR 260-270).

- (2) Partially used excess items. These items tend to deteriorate faster after the opening of a container. The packing list or attached covering label may not actually describe the contents of the container.
 - (3) Items cited for destruction by the MMQC or MMI messages
- (4) Items cited for destruction by the DoD/FDA SLEP messages and the DA SB 8-75 series
 - e. Destruction and documentation of destruction will comply with the following:
- (1) When a contractor disposes of hazardous waste, contracts will contain a statement requiring the contractor to furnish a certificate of destruction with the invoices for payment. Follow-up will be made on the status of destruction when invoices are received without a certificate of destruction.
- (2) A witnessing statement on the DA Form 3161 is not required when a contractor accomplishes destruction of hazardous waste.
- (3) Local controls will be established to ensure that the contractor is given an itemized listing indicating the product identification number, nomenclature, unit of issue, quantity, and shipping weight of all items to be picked up for destruction. This listing will be filed with the required DA Form 3161.
- (4) The completed DA Form 3161 will be used as a voucher for dropping the material from accountability. It will cite the reason for destruction, method of destruction (disposal code) (MIDI), and the location of destruction.
- (5) When instructed by the USAMMA or DLA Troop Support, the medical activity will submit certificates of destruction. Where credits are involved, the local finance and accounting division must also submit MILSTRIP DIC FAE (request for billing adjustment) transaction. This transaction generates interfund credits from the DLA Troop Support while the certificate is used by the DLA Troop Support to support claims for reimbursement against contractors. (See *AR 725-50*)
- (6) The Chief of Preventive Medicine Service [or designated representative(s)] will review destruction documents from HCA customers and certify that the destruction codes assigned to the items are correct. The installation environmental coordinator will review destruction documents from deployable units that have the capability of performing their own destruction actions. The destruction codes will be checked using the publications stated above. The following statement will be cited on all destruction documents and will be signed by the ESO or installation environmental coordinator:
 - "I certify that the destruction codes assigned to the above items are acceptable, environmentally sound, destruction/disposal methods for this materiel, and comply with Federal, state, and local laws."
- (7) Materiel in less-than-unit-of-issue quantity will be informally accounted for pending destruction. Keep a copy of the turn-in document with the materiel until destruction. Upon destruction, file the copy with the destruction certificate.
- (8) Note R and Q drugs less-than-unit-of-issue quantities will not be turned in to IMSA/MSA/MLC/MMC/APS. They will be returned to the supporting pharmacy for destruction.

TABLE 4-2. STEPS TO PREPARING DA FORM 3161 AS A DESTRUCTION DOCUMENT

	TABLE 4-2. STEPS TO PREPARING DA FORM 3161 AS A DESTRUCTION DOCUMENT				
Step	Step Description				
1	Sheet Number: Self-explanatory.				
2	Number of Sheets: Self-explanatory.				
3	Voucher Number: Self-explanatory.				
4	4 Send to: Destruction.				
5	Request from: Activity/unit desiring destruction.				

(Con't) Table 4-2. Steps To Preparing DA Form 3161 As A Destruction Document					
6	Item Number: Self-explanatory.					
7	Stock Number: Enter NSN, MIIN (Medical Item Identification Number), NDC, UPN, or MCN.					
8	Item Description: Brief nomenclature, manufacturer, lot number, expiration date/manufacture date, and reason for destruction, e.g., expired, MMQC message, manufacturer's recall, broken, non-returnable excess.					
9	Unit of Issue: Self-explanatory. (Continued on next page)					
10	Quantity: Enter quantity to be destroyed.					
11	Code: Destruction Code from the MIDI, US Army Center for Health Promotion and Preventive Medicine, or activity ES/PMed officer. If the code is obtained from other than the MIDI, state from whom and when.					
12	Supply Action: The quantity actually destroyed. Entered by Destruction Officer.					
13	Unit Price: Self-explanatory.					
14	Total Cost: Self-explanatory.					
15	Sheet Total: The sum of all lines on the sheet.					
16	Grand Total: The sum of all sheet totals for the same voucher number.					
17	The document will be closed with either "LAST ITEM" or "NOTHING FOLLOWS."					
18	The destruction officer's certificate will begin on the next available line or on a continuation sheet. The certificate will be signed and dated. The destruction officer's name and grade of the will typed. The certification statement should state specifically how each line was destroyed following the codes assigned and definitions provided in the SB 8-75 series. NOTE: If the items are turned over to a contractor for destruction, the name of the contractor will be shown, the destruction certificate will be changed to reflect this action, and the representative will sign for receiving the items in the presence of the two witnesses.					
19	If the materiel is buried in an on-post landfill, the grid coordinates of the site will be shown. If using an off-post landfill, include specific address (street, city, state) and grid coordinates. If the materiel is incinerated, include the on-post building number or specific off-post address.					
20	The witnesses' statement (see the sample in figure 4 below), will start on the next available line. The statement will be signed and dated by both witnesses. Be sure typed names and grades are included.					
21	The certification of the ESO/destruction officer will begin on the next available line. When an ESO is not assigned, the appointed Destruction Officer will sign the certification. This certification is required for Federal, state, and local environmental standards.					
22	Add a statement on the destruction document that credit was sought but not granted if the destruction includes nonstandard drugs or biologicals with a line acquisition value of \$100 or more and replacement or credit was not obtained.					

An example of the Destruction Statement Format is shown in Figure 4-2, below.

I have witnessed the destruction of the materiel described which was (were) destroyed on the date and in the manner stated.					
(Signature)	Witness 1) (Typed name, Witness 1))			
(Signature)	Witness 2) (Typed name, Witness 2))			

Figure 4-2. Destruction Statement Format

4-10. QUALITY ASSURANCE FOR MEDICAL GASES

- a. Bulk (liquid) gases may be oxygen or ethylene oxide. The Quality Assurance (QA) procedures for bulk (liquid) gases are:
- (1) The HCA Commander will designate in writing, those individuals who received training in the use of the gas analyzer as being responsible for monitoring bulk gas deliveries. These individuals will:
- (a) Document name of individual responsible for receipt of bulk gas and date and time of delivery
 - (b) Document the results of gas analysis before acceptance
 - (c) Document amount received
- (d) Document corrective actions if gas fails to meet U.S Pharmacopeia standards (less than 99.0% by volume for oxygen)
- (e) Maintain (or cause certification/documentation) of accuracy of the gas analyzing equipment
- (2) The HCA Commander will ensure that the bulk gas storage container has an outlet that allows for gas analysis. Specific storage procedures for bulk gases are found in AR 700-68 and NFPA codes.
- (3) Records of receipt and gas analysis must be maintained for two years per AR 25-400-2.
- (4) The HCA Commander will establish a written plan to handle bulk gas emergencies (medical gas alarms or equipment failures). This plan must identify clinical areas requiring alternate gas supply until the central supply is functioning properly.
- (5) Equipment using bulk gases must be tested for proper functioning before patient's use. Follow manufacturer guidelines to complete this testing.
- (6) The HCA Commander must ensure that all personnel handling bulk gases are properly trained. Initial training must be conducted, and refresher training every three years. Training must be documented and documentation retained for duration of employment.
- b. The HCA Commander must ensure that all personnel handling medical gases in cylinders are properly trained on transporting, handling, storing and the hazardous of working with medical gases. Initial training must be conducted, and refresher training every three years. Training must be documented and documentation retained for duration of employment.
 - c. Medical gases maintained in cylinders require the following QA procedures;
- Upon receipt, the cylinders containing oxygen must have DD Form 1191 (Warning Tag for Medical Oxygen Equipment) attached (*TB MED 245*). The oxygen purity percentile, name of individual testing the oxygen purity and date of the test will be written on the DD Form 1191.
- Oxygen cylinders must be tested for purity upon receipt and documented on DD Form 1191
- Document corrective actions if gas fails to meet U.S Pharmacopeia standards (less than 99.0%)
- Oxygen Cylinders must have empty, full, in-use tags attached to cylinder
- Cylinders containing any gas must have the cylinder valve cap in place when so designed
- Cylinders must be inspected upon receipt for proper color-coding, bulges, or damage (*MIL-STD-101*)
 - Cylinders must be stored per NFPA codes and AR 700-68
- Cylinders cannot be refilled and shipped beyond retest date(s). Using gas from a cylinder that is past due for retest is permitted. No time limit is imposed.
 - Safe handling practices of cylinders (TB MED 245) must be followed
 - Disposal and turn-in procedures are contained in AR 700-68, Sect. 7 & 8.

- Physical Security must be conducted on medical gas storage locations IAW *MEDCOM Reg. 190-1*
- Medical Gas storage areas must be added on the Mission Essential/Vulnerable Areas (MEVA) listed IAW MEDCOM Reg. 190-1

4-11. SUBMITTING MEDICAL MATERIEL COMPLAINTS (MEDICAL/DENTAL PRODUCT QUALITY DEFICIENCY REPORT)

- a. A Medical or Dental Product Quality Deficiency Report (M/DPQDR) should be submitted to report material or equipment determined to be harmful and/or defective that may result in death, injury, or illness. M/DPQDRs are categorized into two types:
- **Category I**: Materiel determined by use or testing to be harmful or defective to the extent that its use has or may cause death, injury, or serious illness.
- **Category II**: Drugs, devices, supplies, or equipment that is suspected of being harmful, defective, deteriorated, or unsatisfactory because of malfunction or design, which are attributable to faulty materiel, workmanship and/or quality inspection, or performance or are otherwise unsuitable for use.
- b. An M/DPQDR is the customer's way of alerting the system that there is a quality deficiency with a medical or dental product. Deficiencies should be submitted on standard and nonstandard items. The submitter will receive a copy of the e-mail sent to DLA Troop Support, the DMMPO and the Services' Medical Logistic Offices at Ft Detrick. Once the form is received, DLA Troop Support will assign a Report Control Number (RCN) in the Product Data Reporting and Evaluation Program (PDREP), and respond back to you normally within two days. For more information about the PDREP program go to http://www.nslcptsmh.csd.disa.mil/pdrep/pdrep.htm
- (1) All medical materiel complaints, regardless of procurement source, will be submitted on a Complaint Form to DLA Troop Support via online at https://dmmonline.dscp.dla.mil/forms/mpqdr_entry_new.asp
- (2) Complaint Forms completed on nonstandard items procured through DLA Troop Support must cite the purchase order number and document number.
- (3) Report the circumstances of Type I complaints immediately to DLA Troop Support, through the quickest means, that is, by telephone or immediate message.
- **During normal duty hours** (0700 1700 hours Eastern Time), call the DLA Troop Support MCOC at DSN 444-2111/2112, or commercial 215 737-2112. A fax may also be sent to: Commercial 215 737-2081/7109 or DSN 444-2081/7109.
- **After duty hours**, these numbers will automatically transfer to the Staff Duty Officer. If the transfer does not occur or the call is not answered, call the following number: DSN 444-2341 or commercial 215-737-2341.
- The HCA submitting Type I complaints will document the call immediately and send written confirmation within 12 hours via facsimile or submit a Complaint Form online. For Type I complaints only, the identity and contact information for the authorizing Medical Officer is required.
- (4) When a Type II complaint is determined appropriate, the medical unit will submit the Complaint Form within 48 hours to/by:
 - Facsimile to DSN 444-3120/Commercial 215-737-3120 or
 - Telephonically to DSN 444-2891/Commercial 215-737-2891 or
 - Email: by going to website

https://dmmonline.dscp.dla.mil/Portal/Customer/PqdrInstructions.aspx and click on the "SUBMIT REPORT" link, or by mail to the DLA Troop Support at:

Director, DLA Troop Support ATTN: DLA Troop Support-MRCM 700 Robbins Ave Philadelphia PA 19111-5092 Send a follow up request by hard copy or electronic mail with photographs and drawings of the equipment with Type III complaints to help describe or substantiate the complaint.

- (5) Include a specific statement on the storage conditions of the materiel on the Type II complain. An example of the statement would be: "Controlled temperature warehouse or unheated warehouse."
 - (6) Forward copies of the Complaint Form as directed below:
- (a) If not submitted online, forward one copy of complaints regardless of procurement source to

Director, DLA Troop Support-M ATTN: DLA Troop Support-MRCM 700 Robbins Avenue Philadelphia PA 19111-5092

Also send one copy of complaints on standard and nonstandard materiel purchased locally to the appropriate local contracting activity.

- (b) For GSA catalog materiel submit one copy to the GSA regional office.
- (c) One information copy of all complaints will be sent to the following:

DMMPO ATTN: Staff Director 693 Neiman Street Fort Detrick MD 21702-5013

And / Or

Commander, USAMMA ATTN: MCMR-DOC 693 Neiman Street Fort Detrick MD 21702-5001

- (7) The preferred method of submitting a complaint is by completing the electronic Complaint Form at https://dmmonline.dscp.dla.mil/forms/mpqdr_entry_new.asp. This method provides simultaneous copies to DLA Troop Support, the DMMPO, and the USAMMA. Receipt of the complaint is acknowledged by DLA Troop Support via email or other method.
- (8) Medical material complaints submitted on a Complaint Form are exempted from information requirements control under *AR 335-15*.
- c. The *21 CFR* prescribes reporting certain materiel/equipment conditions to the FDA under the Safe Medical Devices Act (SMDA). Logistics personnel will coordinate and provide a copy of the Complaint Form to the Risk Manager as part of the Risk Management Program. The Risk Manager is required under Joint Commission (JC) guidelines to review the SMDA information on the Complaint Form and assess the potential risk. Additional reports may be required under *AR 385-40*.

CHAPTER 5. MEDICAL EQUIPMENT MANAGEMENT

5-1. PROPERTY ACCOUNTABILITY AND MANAGEMENT

- a. The USAMEDCOM requires activities to maintain formal property book accounting records only for equipment costing \$5,000 or more with the exception of equipment that falls into one of the below criteria, these items require formal property book accountability regardless of cost:
 - (1) Rented, leased, or loaned Property.
- (2) Maintenance significant equipment including Test, Measurement and Diagnostic Equipment (TMDE).
- (3) Army-managed items with Reportable Item Control Codes of 2, A, B, C, D, E, F, G, H, and J.
- (4) Army-managed items with CIIC 1-9, \$, N, Q, R, and Y (night-vision goggles) (these items are categorized as sensitive and inventoried quarterly).
- (5) Property determined to be highly pilferable to include property potentially convertible to private use, or has a high potential for theft. Regardless of cost, this property is recorded and controlled as accountable property. Included in this category, but not limited to, are the following items:

SAMPLE ACCOUNTABLE PROPERTY ITEMS					
Photocopy Machines	Video Cameras	Video Cassette Recorders All Firearms			
Televisions	Automatic Data Processing Equipment [Personal Computer Systems, Laptop Computers, External Modems and disk drives, personal data assistants (PDAs) Printers and Plotters]				
Facsimile Machines Portable and Cellular Telephones					

- (6) Property authorized by TDA.
- (7) Property authorized by CTA 50-900.
- (8) Property authorized by CTA 50-909.
- (9) Research, development, test and evaluation property authorized by AR 70-6.
- (10) On-hand commercial items similar to items coded non-expendable in FEDLOG.
- (11) Homeland Defense and Special Medical Augmentation Response Team equipment. For purposes of accountability, Homeland Defense equipment is defined as all Hazardous Materiel (HAZMAT) and specialized equipment designed to support MCDM, incidence response. This includes personal protective equipment, decontamination equipment and any other locally procured defensive or response equipment.
- b. Leased, Loaned, Rented, Cost Per Test, and No Cost Equipment: The PBO will establish property accountability for this equipment within three working days after receipt, regardless of the length of the lease, loan, rented, cost per test or no cost contract or agreement. Identify this equipment with the appropriate ownership code in accordance with system (DMLSS) procedures. This includes the following
 - Leased Operating Leased
 - Rented Operating Leased
 - Cost Per Test Non-Gov. Owned
 - No Cost Non-Gov. Owned
 - Loaned Non-Gov. Owned
- (1) The PBO will maintain a leased equipment file for each contract IAW AR 710-2. The PBO will establish similar folders for rented, loaned, Cost per Test, and No-Cost

- equipment. For medical equipment, include a copy of the maintenance acceptance inspection work order in addition to the documents required by AR 710-2 and AR 71-32.
- (2) A lease/purchase analysis is required for each lease/rental over 60 days in accordance with the DFARS, sub-part 207.4, paragraph 207.401. A copy of the lease/purchase analysis will be kept in the leased-equipment file.
- c. Authorization of Property: Property authorizations serve as the authority (but not funding source) to requisition and retain equipment to perform directed missions. Commanders will ensure all property acquired from whatever source, to include excess, will have the proper authorization and justification documents developed and in place prior to obtaining the property.
- d.Authorization Documents: The authorization document is the basis and authority for submitting requisitions for authorized equipment listed in the document. The property book will reflect this authorization. Non-expendable personal property acquired for use within USAMEDCOM will use the following authorization documents:
- (1) A TDA is a document that prescribes the organizational structure, personnel, equipment authorizations and requirements of a command. **Procedures for modifying a TDA are contained in Appendices C and D** (MEDCOM Guide to TDA Changes/Equipment Authorization, and Annex A & B). AR 71-32 governs TDAs. A TDA consists of the following three sections:
- Section I: General describes summary of manpower/equipment, the mission, organization, capabilities, and other general information pertinent to the unit.
- Section II: Personnel Allowances reflects the types and quantities of civilian and military expertise at paragraph and line level of detail. It includes position titles, MOS, grade/rank, identity code, branch code requirements authorizations, and remarks codes.
- Section III: Equipment Allowances documents at the LIN level detail, the controlled and non-controlled Army-adopted items of equipment having a standard LIN in SB 700-20, except for CTA items listed in Chapter 8. LIN, generic nomenclature, and the required and authorized quantities identify equipment allowances.
- (2) The Common Table of Allowances (CTA) is an authorization document for items costing less than \$100,000 required for Army-wide use. The CTA purpose is to authorize widely used items of relatively low-dollar value in one document rather than documenting the items separately in each TDA. Items authorized by a CTA will not be further documented in the TDA. CTA items can be authorized for various purposes and are addressed in:
 - CTA 8-100, Army Medical Department Expendable/Durable Items
 - CTA 50-900, Clothing and Individual Equipment
 - CTA 50-909, Field and Garrison Furnishing and Equipment
- CTA 50-970, Expendable/Durable Items (except Medical, Class V, Repair Parts and Heraldic Items)
- (3) Non-expendable property authorized in CTAs 50-900 and 50-909 will be accounted for on property books as prescribed in AR 710-2, paragraph 2-5. Include the appropriate LIN from the cited CTA in the authorization information.
- (4) Printed or hard copies of these CTAs are no longer available through publications channels. Electronic versions of these publications are located on the US Army Force Management Support Agency (USAFMSA) web site at: http://www.usafmsa.army.mil/usafmsa/.
- (5) As a general rule ARs are not equipment authorization documents; however, the regulations listed below are exceptions. Listed with each regulation and directive is a brief description of the equipment the regulation authorizes. The regulations and directives listed below can be used as authorization on the property book:
- AR 1-100, *Gifts and Donations*, 15 Nov 83. Donated, conditional or unconditional gifts of tangible personal property.
- AR 25-1, Army Knowledge Management and Army Information Management, 12 April 2008. Non-investment systems or equipment for authorized visual information activities.
- AR 40-61, Medical Logistics, Policies and Procedures, 28 Jan 2005. Medical equipment and supplies not listed in Chapters 2, 4, or 6 of SB 700-20. Medical equipment

assigned a LIN and listed in the above document must have TDA authorization.

- AR 70-6, Development, Test, and Evaluation Army Appropriation,
- 16 Jun 86. Research, Development, Test, and Evaluation (RDTE) property.
- AR 600-8-22, Military Awards, 11 Dec 2006. Trophies and similar devices (See Chapter 11).
- AR 608-4, Control and Registration of War Trophies and War Trophy Firearms, 28 Aug 69. War trophies and war trophy firearms.
- AR 725-1, Special Authorization and Procedures for Issues, Sales and Loans, 17 Oct 03. General officer pistol and flag.
- AR 840-10, Flags, Guidons, Streamers, Tabards and Automotive and Aircraft Plates, 1 Nov 98. Flags, guidons, plates, and tabards.
- AR 870-20, Museums, Historical Artifacts, and Art, 1 Nov 99. Historically significant items such as weapons, military equipment, flags, or articles of uniform or personal equipment.
- Local Commander Authorized Approval. This is an authorization for personal property item that is not covered under above sources, not qualified for inclusion on the TDA, and is required by the command. It will be identified on the property book using equipment authorization *AR 71-32*.

5-2. EQUIPMENT RECEIPT PROCESSING

- a. All accountable property items will be processed through the organization's PBO so that the control and accountability for the property can be established and maintained.
 - b. When accountable property is received, the PBO will:
- (1) Update the property records. File the receipt document in the supporting document file to support the increase to the property accounting records. Submit a work order to the medical maintenance branch for a Technical Inspection (TI) of all medical equipment. Medical maintenance personnel will perform a TI of the equipment to ensure the delivered equipment is in compliance with the specifications of the contract, and is operational and safe for patient use. Attention to detail should be given to this process as some equipment may require vendor installation and any package opened may void the contract. A complete TI, if possible, will be performed within four (4) workdays of receipt of the work order by medical maintenance. Upon release of the equipment by medical maintenance personnel, arrange for delivery to the using activity and obtain the hand-receipt holder/custodian's signature on the hand-receipt transaction register/custodial actions list or DA Form 3161 if equipment is issued before the hand-receipt transaction register/custodial actions list is produced. Equipment requiring an extended storage period before installation or acceptance will remain the custodial responsibility of the PBO until installation and acceptance are completed.
- (2) File the signed copy of the hand-receipt transaction register/custodial actions list or DA Form 3161 in the applicable hand-receipt/property custodian file. Destroy this copy when the item appears correctly on the hand-receipt/custodian-receipt/locator list and the hand-receipt-holder/custodian has signed it.
- c. No equipment will be delivered directly to the end user. However, should delivery occur, the end user/hand-receipt holder/custodian is required to notify the PBO immediately. Local instructions will be published to inform customers of this requirement. The PBO will coordinate the proper receipt and inspection with the appropriate supply support activity and medical maintenance, if applicable.
- d. Receipts for accountable property must be posted to the property records within three working days of receipt of the item. The three working days begin when Property Management personnel physically receive the item as signified by the date the receiving document is signed. No delay in the receiving process is authorized for TI of the equipment either by the vendor or Medical Maintenance Branch.

Note: See chapter 6-14 for establishing medical equipment maintenance records.

e. Concern for voiding a manufacturer's warranty as a result of opening packages to obtain receipt data is not reason for delay in posting items to the property book. While it is important not to unpack equipment prior to the arrival of a vendor who is contractually bound to assemble or install the equipment, this does not prevent recording the receipt of the equipment. Information from the receipt document or packing list accompanying the equipment should be used to process an initial receipt. When the vendor installs the equipment, the initial receipt can then be adjusted with the actual data required to properly account for the item on the property book. In this way, both accountability and responsibility for the equipment are established without invalidating the warranty. The longer equipment remains unaccounted for at an activity, the higher the probability for theft, diversion, or misappropriation.

5-3. DEFENSE MEDICAL LOGISTICS STANDARD SUPPORT (DMLSS) PROPERTY RECORD ADMINISTRATIVE ADJUSTMENT REPORTS

- a. Property Record Administrative Adjustment (PRA) reports are automatically generated by DMLSS when transactions are processed to change the serial or stock number of an item. The report documents minor changes used to adjust or correct property record deficiencies. The PRA report will not be used as a substitute for financial liability investigations of property loss or other adjustment documents when the possibility of physical substitution or actual loss of property exists.
- b. The PRA reports produced by DMLSS will contain a document number with a Julian date equal to the current date and DMLSS assigned serial number. The DMLSS-assigned document number will be used to record and file the automated PRA report.
- c. The PBO and the Chief of Logistics will sign the last page of the PRA report indicating a review and concurrence of actions taken. The report contains only minor property adjustments; therefore, there is no need for command review or approval. Once signed, the PRA report is filed in the supporting document files. All documents supporting entries to the accounting data record in the property book will be filed in the supporting document file and retained for a period of 6 years. Contract files are considered supporting document files. All source documents supporting the initial purchase of capital equipment (over \$100,000 in unit cost) entered on the property book must be maintained on file on a permanent basis. The documentation will be transferred with the capital equipment upon lateral transfer, turn-in to the national level or to the DRMO. A statement will be prepared to substitute for a missing supporting document. The statement will include all information recorded in the document register for the lost document. The PBO must sign the statement.

5-4. HAND-RECEIPT HOLDER/CUSTODIAN PROCEDURES

- a. Acceptance of and relief from custodial responsibility for accountable property will be accomplished as follows:
- (1) When hand-receipt/custodial responsibility is to be assumed, the PBO will provide the hand-receipt holder/custodian with a Hand-Receipt/Custodian-Receipt/Locator Listing (initiated from the originating office) showing all property charged and due in to the hand-receipt/custodian account. Upon signing and dating the listing, the hand-receipt holder custodian assumes responsibility for all in-use items in the quantities indicated and verifies the requirement for all due-ins on the listing. The hand-receipt-holder custodian will return the original signed listing to the PBO and retain a signed copy as a record of equipment authorized and on hand or due in. As items are issued to or turned in from the account, the hand-receipt holder/custodian will keep a signed hand-receipt transaction register/custodian action list or DA Form 3161 showing the action taken, until the item is correctly listed on the applicable hand-receipt/custodian-receipt/locator list at which time it may be destroyed.
- (2) The hand-receipt holder/custodian will ensure, by spot check and periodic inventory, that all property in the account is properly charged to the account, is physically on

hand, or that appropriate action has been taken to effect settlement for missing or damaged items.

- (3) Before a hand-receipt holder/custodian is relieved from duty, transferred, separated from service, or absent from the account for a period longer than 30 days, the PBO will transfer the property to an authorized successor. The hand-receipt holder/custodian will not be relieved of property accountability responsibility until officially cleared by the PBO.
- b. Contractors or contractor's personnel shall not be hand-receipt holders/custodians for equipment listed on a USAMEDCOM activity's property books. A contractor can only have responsibility for specifically identified Government Furnished Property (GFP) provided to the contractor under the terms of the contract.

c. Annual Property Inventory.

- (1) All property will be inventoried annually by the hand-receipt holder/custodian in coordination with the PBO. The PBO will establish a schedule with which to complete the inventory, conduct training, ensure bar code scanners are used, and accomplish the automated reconciliation process available in DMLSS to determine discrepancies between the physical inventory and the property book.
- (2) Hand-receipt holders/custodians will use bar code scanners to scan all property, conduct a thorough physical area search for any non-expendable property not bar coded. Record the results of the inventory including any overages or shortages on a memorandum. The hand-receipt holder/custodian will sign the memorandum. The original copy of the memorandum is filed in the hand-receipt/custodian receipt/location list file maintained by the PBO. The hand-receipt holder/custodian retains the duplicate copy.
- (3) The PBO will review all inventory memorandums submitted by hand-receipt holders/custodians for completeness and conduct causative research of any discrepancies. Causative research includes but is not limited to, comparing all postings to the applicable property book records against documents that support those postings, verifying all hand-receipt/custodian receipt/location listing change documents, and searching storage areas controlled by the PBO.
- (4) A Financial Liability Investigation of Property Loss will be initiated and properly adjudicated for any property losses that cannot be reconciled (See Chapter 5-5).
- (5) Establish property-book accountability for un-reconciled overages using "found on installation" procedures.
- (a) If no requirement exists for the found (property book) item, gather as much information about the found property as possible and fill out a DA Form 2765-1, Request for Issue or Turn-in. Forward the documentation to PBO and request disposition instructions. The PBO will attempt to direct the item to a unit with a requirement.
- (b) If a requirement and authorization exists for the found item, fill out a DA Form 2765-1 and place "FOUND ON INSTALLATION" in block P, then the unit commander must sign. Deliver the document to the PBO for processing.
- (c) If a requirement exists *without* an authorization for the found item, prepare and process a DA Form 2765-1. In addition, prepare Request for Retention paperwork. This consists of a memo, DA Form 4610-R and supporting documentation. This paperwork must be submitted through S3/G3 channels to validate the requirement and adjust the authorization document.

5-5. PROCEDURES FOR PROCESSING THE FINANCIAL LIABILITY INVESTIGATION OF PROPERTY LOSS

a. IAW AR 735-5, Chapter 13-7 the initiator of a financial liability investigation of property loss will normally be the hand receipt holder or the accountable officer. The Financial Liability Investigation of Property Loss (FLIPL), DD Form 200 with instructions for completion (Fig 13-4, AR 735-5)) and the mandatory DA Form 7531 (Fig 13-3, AR 735-5) FLIPL Checklist are used to document the circumstances surrounding the loss, damage, or destruction of government property and assess financial liability where appropriate.

- (1) IAW 735-5 reference F The approving authority for liability investigations is the first Colonel (O-6), supervisory GS-15, or YC band 3 in the rating chain and cannot be delegated below this level. (IAW 735-5 Chapter 13 paragraph 20 (6)) Without exception the FLIPL register DA Form 1659 (or automated substitute) and the files of approved FLIPLs are maintained at the headquarters of the approving authority. (see *AR 735-5*, 13-20 (6) for exceptions) The FLIPL register, DA Form 1659 (or automated substitute) and files are completed and maintained according to *AR 25-400-2*, and figure 13-11 of *AR 735-5*. Automated substitutes of DA Form 1659 must contain all the elements of information contained on the DA Form 1659.
 - (2) A FLIPL must be initiated for the following reasons:
- (a) Negligence or willful misconduct is suspected as the cause but there is no admission of liability and refusal to make payment (individuals will always be offered a statement of charges if there.
- (b) For all sensitive items (CIIC of 1–6, 8, 9 \$, N, P, Q, R, and Y) an AR 15-6 investigation is required and the results are attached to the DD Form 200. In this case, the FLIPL is used as a voucher to adjust the property.
- (c) The property involves a change of an Accountable Officer's inventory and there is no voluntary reimbursement by the outgoing accountable officer
 - (d) The value of the property involved exceeds the individual's base pay
- (3) For more information on how to initiate and conduct a Financial Liability Investigation of Property Loss refer to AR 735-5 Chapters 13 and DA PAM 735-5.

5-5. PROCEDURES FOR MANAGING AND CONTROLLING DURABLE ITEMS/EQUIPMENT

- a. Durable property is personal property that is not consumed in use and/or does not require property book accountability, but because of its unique characteristics requires control when issued to the user. The following classes or types of property will be coded durable and responsibility assigned as follows:
- (1) All hand tools in FSCs 5110 , 5120 , 5130 , 5133 , 5136 , 5140 , 5180 , 5210 , 5220 , and 5280 with a unit cost of \$50.00 or more, but less than \$300. When the unit of issue contains more than one item (such as, package, box, dozen, and so forth and the cost of a single item (unit of measurement) is less than \$50.00, the hand tool will be treated as an expendable item at the user level, even though it is coded as durable in the AMDF contained on FEDLOG.
- (2) Personal property having a unit cost over 300, but less than 5,000, assigned a CIIC of "U" or "7," and a RICC of "0."
- (3) Non-consumable supply class 8 items as limited by AR 40-61 and not otherwise coded with an ARC of "N" (nonexpendable) in the AMDF contained on FEDLOG.
- (4) Commercial and fabricated items similar to those items coded with an ARC of "D" (durable) in the AMDF contained on FEDLOG.
 - (5) Audiovisual production master material and copies accounted for under AR 25-1.
- (6) Cellular phones, pagers, and research in motion (RIM) Blackberry units with a unit cost of less than \$1,000.
 - (7) Durable software will be controlled in accordance with AR 710-2, para 2-35h.
 - b. Exceptions to this are:
 - (1) Property that is classified, and/or sensitive.
 - (2) Property that is medical-maintenance significant.
 - (3) Leased, rented, historical, heraldry or negotiable media.
- (4) Automated Data Processing Equipment (ADPE); defined as laptop computers, notebook computers, central processing units, printers, digital assistants (DA), and communications equipment.
 - (5) Items listed on the Table of Distribution and Allowances (TDA).
 - Test, measurement, and diagnostic equipment requiring calibration.
- (6) The above items [(1) (6)] will be accounted for as non-expendable regardless of their acquisition cost. Because of its unique characteristics and the nature of the item, it must be controlled and responsibility assigned when issued to the user.

c. Responsibilities

- (1) The Commander is responsible for conducting an annual management review of all on hand durable items per AR 735-5, paragraph 7-7b(3), to determine whether any items are missing, or for indications of fraud, waste, or abuse. The Commander will utilize the Logistics Division's Command Supply Discipline Program (CSDP) to conduct the management review of durable property. The CSDP will document the results and what corrective actions, if needed, were taken.
- (2) AR 735-5 reminds us that every supervisor has the obligation to ensure all Government property issued to or used by his or her subordinates is properly used and cared for, and that proper custody, safekeeping, and turn-in action promptly takes place.
- (3) Since the supervisory position is a specific position on the TDA, some responsibilities cannot be delegated. For instance, the following supervisory responsibilities are inherent and are NOT contingent upon signed receipts or responsibility statements. Supervisors shall:
 - Provide proper guidance and direction
 - Enforce all security, safety and accounting requirements
 - Maintain a climate facilitating proper care and use of Government property.

d. Durable Items/Equipment Accounting Procedures

- (1) Accounting procedures for durable items before issue to the user level are the same as for expendable and nonexpendable items.
- (a) Accounting for durable property at the user level is not required. However, because of the nature of these items, they must be controlled and responsibility assigned as follows:
- Durable hand tools that are components of sets, kits, and outfits will be controlled using hand receipt annexes or component hand receipts, per AR 710–2, para 2–10i.
- Durable hand tools that are not components of sets, kits and outfits will be controlled using hand receipts and sub hand receipts. Tool room or tool crib procedures may be used in lieu of hand receipts and sub hand receipts in accordance with AR 710–2, para 2–10i or j, as applicable, and DA Pam 710–2–1, para 6–3.
- (b) Expendable property is property that is consumed in use, or loses its identity in use. It includes items not consumed in use, with a unit cost of less than \$300 and having a CIIC of "U" or "7" assigned.
- (c) Nonexpendable property requires formal accountability throughout the life of the item. Nonexpendable items will be accounted for at the using unit level using property book procedures in accordance with AR 710-2, para 2-5.
- (2) Each activity will establish a method to account for on-hand durable items/ equipment. You may develop your own accounting system or you may use one of the following management tools to track your durable items/equipment:
- (a) Utilize Microsoft Excel[®] software to create a spreadsheet that depicts each user by name and identify each piece of equipment by description, serial number, location, etc., in his/her possession/control. Be sure to gain the signature and date of each individual on the customized spreadsheet.
- (b) Setup a manual system of manila folders by individual name. Prepare and issue equipment on the DA Form 2062, Hand-receipt/Annex Number (Sub-HR form) to each individual. Retain the original of the signed DA Form 2062 in the individual's respective folder.
- (c) Develop a journal/register. Prepare and maintain equipment information as cited above and update as necessary.
- (3) Whatever accounting system selected/developed, a clear audit trail of equipment acquisition to disposal must be maintained through the retention of various documents, such as issue, turn-in, or transfer documents. Each type of transaction document must be signed and dated by the individual. Update the documents as changes occur or at least quarterly. File and retain the documents for two years before destruction.

- e. Annual Management Review Procedures
- (1) The Chief of Logistics will oversee the management review for the Commander; ensure Department Chiefs/Supervisors throughout the facility are maintaining a durable hand-receipt inventory in accordance with the above guidance and the Commander's guidelines. The CSDP, Logistics Division personnel will inspect activities to ensure compliance of the property accountability requirements for durable equipment. The following questions will be added to the existing CSDP checklist:
- Has there been any loss of durable items/equipment during the past twelve months? If yes, identify the nomenclature and quantity of the lost item(s).
 - Was the supervisor notified of this loss? If not, why? Explain.
- Was the loss reported to the Provost Marshall and /or Security Guard force? If not, why? Explain.
 - Was a Security Investigation Report completed?
- Was a DD Form 200, Financial Liability Investigation of Property prepared for the lost item(s)? If not, why? Explain.
 - Is a file maintained of the DD Form(s) 200 IAW AR 735-5?
- (2) The CSDP representative will be responsible for inspecting, collecting copies of the Durable Hand Receipt Inventory, reporting non-compliance through the Chiefs of Logistics, and provide the commander a written report of the inspection results.
- (3) The commander will annually certify the review of durable items/equipment by compiling the findings of the CSDP inspection results, and what, if any, corrective actions were taken, in a Memorandum For Record format, when signed by the commander, this documents the annual management review of durable items.
- (4) AR 735-5, paragraph 7-7b (3) outlines the commander's responsibility to perform and document the annual management review. Documentation will be prepared in the form of a memorandum for record in duplicate. One copy will be retained at the unit or activity, and one copy provided to the next level of command. These memorandums for record will be retained on file for 2 years before being destroyed. The activity property book officer may not be delegated to monitor the completion of the annual management review.

5-6. MONTHLY WEAPONS AND AMMUNITION INVENTORY

- a. AR 710-2, Table 2-2j, prescribes monthly physical inventories of weapons and ammunition. Standard procedures for performing the inventory are in DA Pam 710-2-1, paragraph 9-10. Specific procedures for USAMEDCOM activities are outlined in the paragraphs below.
- b. The Commander or Command Surgeon LTC or above will: (Appointment responsibility cannot be delegated) A disinterested officer (this may be an officer, noncommissioned officer or civilian of appropriate rank/grade, E7 or GS-7 or above) IAW AR 40-3.
- (1) Appoint a different disinterested inventory officer each month in writing on orders.
 - (2) Provide written inventory procedures based on current Army/AMEDD regulations.
- (3) PBO, Hand receipt holder or custodian and unit armorers may not be appointed as disinterested officers.
 - c. The PBO will monitor and receive inventory results. As a minimum, the PBO will:
 - (1) Establish stringent controls on conducting inventories monthly.
- (2) Provide the appointed disinterested inventory officer with a Defense Medical Logistics Standard Support (DMLSS): automated controlled items inventory list (DMLSS Standard Equipment Management Report)
- (3) When DMLSS is not mandated for use or the DMLSS system is down, the PBO may use preprinted serial number memorandum.

- (4) Confirm someone other than the responsible hand-receipt holder/custodian/ Unit Armorers conducts/ the monthly inventory
 - (5) Ensure the same individual does not conduct consecutive inventories.
- (6) Ensure Weapons are inventoried with AIT devices (bar code scanners) when functionality allows.

Note: If other regulatory guidance has more stringent requirement the more stringent requirement will be followed.

- (7) PBO of DMLSS activities will ensure that the Equipment Detail record contains at a minimum accurate Location data (i.e., building, equipment location, floor or room) or temporary location if needed.
- (8) Establish and maintain weapons and ammunition supporting documentation file. The files will contain as a minimum:
- (a) Copies of the monthly inventory reports and results on file IAW DA Pam 710-2-1, paragraph 9-10b (4) (two years if no discrepancy noted; four years if a discrepancy was noted).
- (b) Copies of Disinterested Inventory Officer Appointment Orders for (two years if no discrepancy noted; four years if a discrepancy was noted).
- (c) Original DMLSS automated controlled items inventory list (serial number listing) two years if no discrepancy noted; four years if a discrepancy was noted). Original DMLSS Official Generated Inventory report for two years if no discrepancy noted; four years if a discrepancy was noted).
- (9) PBO will maintain a current listing of all weapons not on hand because of repair. (Copy of listing will be provided to disinterested officer appointed for inventory).
 - (10) Ensure all weapons and ammunition inventoried are on the property book.
- (11) Procedures to account for ammunition can be found on https://www.us.army.mil/suite/files/16471443.
 - (12) Take immediate corrective action to resolve all discrepancies.
- d. The disinterested officer appointed to conduct the monthly weapons/ammunition inventory will:
- (1) Record the serial number of weapons inventoried and weapons properly checked out.
- (2) Clearly distinguish between the two groupings. Notify responsible individual and PBO of any listed weapons you cannot locate, or which are not properly checked out.
- (3) Ensure weapons checked out will have a DA Form 3749Equipment Receipt, in the arms rack.
- (4) Record the ammunition inventoried by quantity, lot number, and NSN. Clearly highlight discrepancies noted during the inventory of both weapons and ammunition with information recorded on the memorandum or automated listing provided by the property book Officer.
 - (5) Sign and date the inventory reports and forward the original copy to the PBO.

5-7. MANAGEMENT OF CAPITAL EQUIPMENT

- a. Equipment that is defined as investment or capital equipment must be accounted for and reported for capitalization and depreciation in accordance with the Chief Financial Officer (CFO) Act of 1990 and the Federal Financial Management Improvement Act of 1996. USAMEDCOM is responsible for reporting medical investment equipment accounting information to DFAS annually for all USAMEDCOM activities.
- b. Automated property accounting system user will adhere to their automated system's procedures when entering investment/capital equipment into the system.
- (1) Depreciation of investment equipment is calculated in DMLSS, based on a straight-line depreciation method over a five-year life. Fully depreciated equipment will have zero depreciation at the end of the five years and will no longer be reported. The useful life of five years does not change the life expectancy for the equipment listed in *TB MED 7*.

- (2) Original acquisition cost includes all costs incurred to bring capital equipment into service for its intended use. These costs include amounts paid to vendors, transportation to point of initial use, handling and storage costs, interest costs paid, direct and indirect production costs, installation costs, value of equipment traded-in, and training costs.
- (3) Investment equipment acquisition date (in-service date) is the date when the title for the equipment passes to the Army or when the item is delivered to the Army or to an agent of the Army. Investment equipment acquired under a capital lease should be recorded as an asset at lease inception. For constructed assets, the "acquisition date" should be the date the asset is placed in service.
- (4) Only add the value of upgrades/improvement costs if equal to or greater than \$100,000.
- (5) Transportation costs for lateral transfers must be added to the equipment CFO Record for a single piece of equipment or to the system line. Do not add it to the component lines. The losing PBO must request a copy of the Government Bill of Lading showing the transportation cost, shipping and handling from the Installation Transportation Office (ITO). For shipments containing multiple items, ask the ITO to list the costs of the individual items of equipment, if possible. If the ITO cannot provide the separate lines, then pro-rate the cost to each item by dividing the total cost equally among the items and input to the CFO Record. If the transportation cost is not available at the time of shipment, the losing PBO will, upon receipt of the transportation costs, adjust the equipment record. Print and fax a copy of the adjusted CFO Record to the gaining activity with the added transportation cost. The transportation costs are depicted on both property books, as a loss to the loosing activity and a gain to the receiving activity.

NOTE: The 2% cost associated with DLA Troop Support Medical contracts is not included on acquisition cost.

c. The PBO is responsible to ensure required source documentation is maintained for all capital equipment on hand. Capital equipment (including central purchases) will be supported by the contract (DD Form 1155), receiving report (DD Form 250), vendor invoice, and other sources that capture and document ancillary costs. Transferred capital equipment will be supported by the DD Form 1149/DA Form 3161, contract, receiving report, vendor invoice, and other appropriate documents. Figure 5-1 outlines procedures the PBO must follow to locate the source documentation if not on file.

MISSING DOCUMENTATION

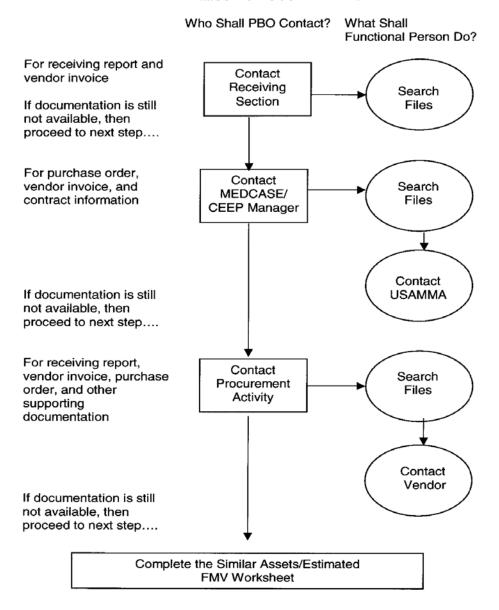


Figure 5-1. Locating Missing Documentation

If the source documents cannot be obtained, the PBO will prepare a Similar Assets/Estimated Fair Market Value (FMV) Worksheet. A copy of the instructions and worksheet are Appendix A.

- (1) Donated or found capital equipment will be supported by the Similar Assets/Estimated FMV Worksheet.
- (2) Searching for source documentation or preparing the Similar Asset/Estimated FMV Worksheet is not required for fully depreciated equipment as of 1 October 2003.
- (3) Acquisition cost estimates will be used only when the acquisition cost is unknown, source documentation is unavailable, and a similar asset exists. If a cost estimate is required for capital equipment item, the PBO will proceed as follows:
 - (a) Locate a similar asset using the property book database.
 - (b) Determine if the assets have similar model years.

- (c) If the previous two criteria are met:
- 1) Obtain a copy of the supporting documentation and document on a Similar Assets/Estimated FMV Worksheet why the assets are comparable.
- 2) Review the documentation for cost information, specifications, and other pertinent information (method of acquisition, nomenclature, and description of function) to assign an acquisition cost. The estimated acquisition cost may be based on the following information:
 - The cost of similar assets at the time of acquisition, or
- The acquisition costs of similar assets, taking into consideration changes in the Consumer Price Index between the date the item was acquired and the date the similar asset was acquired.
- (d) If a similar asset cannot be located, determine the capital equipment's FMV from the vendor quote, the catalog price, or the GSA schedule. Document the information on the Similar Assets/Estimated FMV Worksheet.
- (e) In the event the documents described above are not available, document the justification for the estimated FMV on the Similar Assets/Estimated FMV Worksheet.
- d. When transferring capital equipment between property books, data required by the CFO Act must be entered on the applicable lateral transfer document (DD Form 1149 or DA Form 3161). Data elements required in addition to identification data elements are:
 - (1) Acquisition Cost required
 - (2) Residual Value optional (only required if assigned by losing activity)
 - (3) Transportation Cost optional (only required if assigned by the losing activity)
 - (4) Improvement Cost optional (only required if assigned by the losing activity)
 - (5) Accumulated Depreciation mandatory
 - (6) Accumulated Improvement Depreciation optional
- (7) (This is only required if assigned by losing activity. If there is an improvement cost there must be accumulated improvement depreciation.)
- e. All documentation must accompany equipment when it is transferred. This includes the documents from the supporting document file, MEDCASE file and a copy of the CFO Record. Copies of supporting documentation shall be retained by the transferring activity; the originals are forwarded to the gaining activity. The gaining PBO must contact the losing PBO if this documentation isn't received with the equipment.
- f. The lateral transfer loss is not removed from the loosing activity accountable records until a copy of the signed DD Form 1149 or DA Form 3161 is received from the gaining PBO.
- g. Capital equipment leases are leases that transfer substantially all benefits and risks of ownership to the lessee. If, at its inception, a lease meets one or more of the following four criteria, the lessee should classify the lease as a capital lease.
- (1) The lease transfers ownership of the property to the lessee by the end of the lease term.
 - (2) The lease contains an option to purchase the leased property at a bargain price.
- (3) The lease term is equal to or greater than 75% of the estimated economic life of the leased property.
- (4) The present value of rental and other minimum lease payments, excluding that portion of the payments representing executor cost, equals or exceeds 90% of the fair value of the leased property.
- h. If the leased equipment meets any one of the four criteria for capital lease, identify it on the automated property records as such in accordance with the system procedures. The acquisition cost will be the actual cost of a like item or the fair market value if no like item is available. An acquisition cost is required regardless of the type of lease. Leases not meeting the above criteria are classified as an operating lease. Operating leases are leases in which the activity does not assume the risks of ownership of the equipment. Multi-year service contracts and multi-year purchase contracts for expendable commodities are not capital leases.

i. Reporting and turn in of investment equipment is processed IAW *AR 710-2* and *AR 40-61*. All documentation will be transferred with the equipment when turned-in to the supply support activity or DRMO. The PBO will retain a copy of this documentation on file along with the turn-in documentation.

5-8. MANAGEMENT OF SYSTEMS AND COMPONENTS

- a. Accountable property should be recorded on an item-level basis (i.e., each individual item in a separate record). However, when considered advantageous to do so or required to comply with capital equipment reporting requirements, records will be maintained on a system basis. The system method may be used when:
 - (1) Two or more individual items (equipment components) are part of a system; and
- (2) The system is considered to be incomplete or inoperable in the absence of any one of its component equipment items.
- b. DMLSS users will adhere to the following procedures to establish a system on the property book:
 - (1) Establish a "due-in" for the item in accordance with DMLSS procedures.
- (2) Receive the system in accordance with DMLSS and local procedures. Identify this with an Equipment Type of "System". This is an actual item and should be the major component of the system. Record the total cost of the system on this Equipment Control Number (ECN).
- (3) Gain the other components of the system using the DMLSS ETM Gain module with the reason "Component Gain" and Equipment Type of "Component" with an acquisition cost of \$0.00. Ensure the components are associated with the system ECN.
- (4) Return to the system record and select the Acquisition Cost icon and adjust the purchase price to reflect the actual acquisition cost, installation cost, trade-in value, etc. The total cost of the system is recorded on the system line.
- (5) Identify components requiring medical maintenance services. Update the catalog record to signify which components require maintenance services.
- c. USAMEDCOM activities with Digital Imaging Network Picture Archiving Communications Systems (DIN-PACS) will ensure the system and all components are properly accounted for in DMLSS. Device tracking is a requirement of JCAHO. Appendix B contains detailed procedures.

5-9. MILITARY MEDICAL BENEFITS PROPERTY (MMBP) LOAN PROCEDURES

- a. Activities maintaining equipment accounting record using the DMLSS system will manage the MMBP loans in accordance with the applicable system's operating procedures.
- b. Activities using manual equipment accounting records or an automated system without a specific MMBP loan process will account for and record MMBP property loans as follows:
 - (1) MMBP property will be listed on a separate hand receipt.
 - (2) MMBP property lent to a patient will be listed on DA Form 3161.
- (a) Block 2 of DA Form 3161 will reflect the complete name, address, category, telephone number, and social security number of the borrower.
- (b) DA Form 3161 will have, in addition to a listing of the loaned equipment, the following statement:

I hereby acknowledge acceptance of the above-listed Government—owned equipment received in good working order and repair, for temporary use. During the period (enter date) to (enter date). I understand that I am responsible for proper care and safekeeping of the equipment and will promptly return it/them in the same condition as received, fair wear and tear expected, upon termination of the loan period specified unless an approved extension is obtained, or at such earlier date as I may elect. In the event of loss, damage or destruction of the equipment through fault or neglect, I agree to reimburse the Government the cost of repair or fair market value of the equipment as appropriate.
I have been informed that periodic maintenance services are to be performed (insert frequency). Service is required (
It is further understood that the equipment on loan is not to be permanently removed from the address indicated in block 2 of the hand-receipt without prior authorization of the commander (name of the HCA).
(Signature of patient or sponsor)

- (c) DA Form 3161 will be prepared in duplicate and signed by the patient or sponsor accepting the loan. The MMBP manager will keep the original copy with the written prescription or letter. The second copy will be given to the borrower.
- (d) MMBP Reconciliation: The physical inventory of MMBP equipment on loan is not required. However, equipment on loan will be reconciled each year to verify the accuracy of property book and hand-receipt balances. Reconciliation may be accomplished telephonically or by certified mail. If all efforts to reconcile lent MMBP property fail, obtain relief from property accountability through procedures in AR 735-5.

5-10. LOAN OF OPERATING FORCE MATERIEL (EQUIPMENT) IN SUPPORT OF PROJECTS AT HEALTH CARE ACTIVITIES

- a. These loans apply to Active Army-owned/controlled assets only, not to USAR or NGB-controlled assets.
- b. Requesting HCAs must ensure that funding is available to cover all associated costs such as transportation, materiel fielding, travel, maintenance/repair, and site preparation. HCAs must identify and program for the loan of equipment early in their budget cycles to avoid delays.
- c. Requesting HCAs will prepare and submit MOAs/MOUs through their supporting RMCs, ACOM/ASCC/DRUs, USAMMA, USAHFPA, and OTSG for approval.
 - d. MOAs/MOUs will undergo the following approval process:
 - (1) RMCs and ACOM/ASCC/DRUs will—
 - (a) Coordinate and validate information in the MOAs/MOUs.
 - (b) Ensure funding is available.
 - (c) Recommend approval and forward to USAMMA.
 - (2) USAMMA will—
- (a) Review the MOAs/MOUs to determine whether the equipment is available or that the action will not impact fielding of equipment to Operating Force units.
 - (b) Provide technical assistance to the HCAs.
 - (c) Recommend approval/disapproval.

- (d) After final approval, field the equipment in the same manner as normal DEPMEDS unit fielding to include pre-brief, hand-off, and displacement.
- (e) Prepare loan agreements and provide disposition instructions. (See AR 700-131 for additional information on loan agreements.)
 - (f) Forward approval to USAHFPA.
 - (3) USAHFPA will-
- (a) Assist HCAs in developing phasing plans and requirements for temporary facilities during the design and development process.
 - (b) Provide technical assistance on medically related space and utilities issues.
- (c) Upon ACOM/ASCC/DRU approval, review the MOAs/MOUs to confirm that they effectively support the MILCON projects.
 - (d) Recommend approval/disapproval.
 - (e) Forward approval to OTSG.
 - (4) OTSG will-
 - (a) Resolve conflicts between offices.
 - (b) Provide final approval/disapproval.

5-11. LOAN OF MEDICAL EQUIPMENT TO CIVILIAN AUTHORITIES

Army medical equipment may be loaned to civilian authorities. Loans, whether emergency or preplanned, must be processed IAW AR 700-131.

5-12. OXYGEN FOR HOME USE

Oxygen and oxygen-related supplies provided to outpatients for home use may be provided pursuant to the availability of funds by one of the following methods:

- a. The HCA may contract with a local oxygen supplier to provide complete home service. This service should include safety and operating instructions, gas cylinders, tubing, regulators, maintenance, and all other related supplies.
- b. When a HCA does not contract for home oxygen service, government-owned cylinders and equipment may be provided for outpatient use. If this method is used, follow these guidelines:
- (1) Establish local procedures to provide safety, operating, and refill procedures as well as tubing, regulators, and other necessary supplies.
- (2) Establish procedures for medical maintenance to inspect regulators and other oxygen related equipment prior to issue or loan to the patient, during home use, and upon return of the equipment to the HCA.

5-13. ORGANIZATIONAL CLOTHING AND INDIVIDUAL EQUIPMENT (OCIE) WAIVER PROCEDURES

- a. All USAMEDCOM activities/units located on an installation with a Central Issue Facility (CIF) must seek and obtain OCIE support from the supporting CIF. Coordination should be made with the supporting CIF to transfer on-hand property book OCIE items and determine specific method of support; support levels and means or reimbursement must be documented on an Installation Support Agreement. When the activity/unit is not located on an installation, or located on an installation without a CIF, and the distance is such as to cause significant inconvenience/hardship, the activity/unit must request authorization to maintain OCIE as an exception to policy.
- b. The request must explain why installation support is not used. Along with the request for an exception to policy, the activity/unit must submit its written operating procedures for the unit OCIE Issue Point in accordance with AR 710-2, DA Pam 710-2-1, and AR 735-5. The exception to policy must be submitted through formal channels beginning with the applicable RMC or MSC through USAMEDCOM to the DA. The USAMEDCOM will review and

submit to DA (for approval/disapproval) only those exceptions to policy, which meet the criteria identified above.

c. Commanders authorized to maintain OCIE on their property books will follow procedures described in *DA Pam 710-2-1* (Chapters 4 and 10) to account for and assign responsibility of OCIE, respectively.

5-14. LATERAL TRANSFER PROCEDURES

- a. Activities may laterally transfer excess equipment with a unit price less than \$250,000 without reporting it as excess if they have identified a gaining activity. Activities will report excess equipment command wide if they cannot find a gaining activity.
- b. The losing activity commander signs the lateral transfer document as the approving authority. The RMC can withdraw or modify lateral transfer authority from its activity commanders. The RMC commander can supplement these lateral transfer procedures as they see appropriate. The losing activity will:
 - (1) notify the gaining activity of the transfer arrangements
 - (2) Complete all necessary documentation per AR 710-2 to facilitate the transfer
- (3) Ensure that appropriate maintenance personnel technically inspect the equipment to be transferred. A DA Form 2407 will be completed and sent with the equipment
- (4) Ensure equipment is properly packed, crated and shipped per AR 746-1. The following must accompany the shipped equipment:
 - (a) Supporting supplies (expendables) and accessories
 - (b) Repair parts and listing
 - (c) Operator and technical manuals and manufacturer literature
- (d) The maintenance history/records to include the work order requesting the excess technical inspection for condition code. Activities using DMLSS to account for their property will send the Historical Maintenance Report and the Equipment Detail Report. Both reports are printed from the Equipment Management equipment detail window
- (5) Ship equipment to the gaining activity within three weeks of disposition instruction receipt
 - (6) Receive a signed copy of the completed lateral transfer document
- (7) Notify the Resource Management Office to obtain the LIN deleted from the TDA, if applicable
 - (8) Delete the property record
 - (9) Maintain the lateral transfer documentation for two years
 - c. The gaining activity will be is responsible for all shipping costs, and will:
 - (1) Notify the USAMMA of the requirement for excess equipment/materiel
 - (2) Arrange the transfer with losing activity's point of contact
 - (3) Upon receipt of the excess equipment:
- (a) Inspect transferred equipment for damage and resolve discrepancies with the losing activity. If improper packaging is suspected, notify the USAMMA.
- (b) Sign and return the original lateral transfer document to the losing activity within 3 days
 - (4) Establish a property book record within 3 days of receipt
- (5) Submit DA Form 2028 (Recommended Changes to Publications and Blank Forms) to their Resource Management Office to add the LIN to the TDA, if applicable
 - (6) Maintain accountability for the transferred equipment throughout its life cycle.
- (7) Place the signed copy of the documentation for the lateral transfer in the supporting document files.
- d. Transferred from a DMLSS Property Book to another DOD-Non DMLSS Property Book.
- Equipment that is being transferred from a DMLSS property book to another DOD non DMLSS property book, the most appropriate Property Book Loss Transaction Reason

is "Turn-in to Installation Supply". This reason will allow the PBO to print all required documents and have an audit trail established for their supporting document file.

5-15. EXCESS EQUIPMENT MANAGEMENT PROGRAM (EEMP)

- a. The AMEDD Generating Force activities will use DMLSS ETM for reporting non-expendable equipment. Activities using DMLSS ETM will report equipment excess in accordance with the procedures outlined in Chapter 5, Para 5-13. The Operating Force units will follow guidance from either their ACOM/ASCC/DRU or the USAMMA when using PBUSE. The Operating Force can only generate excess non-expendable equipment through a change of the MTOE (authorization document), fielding plans, and/or deployment/contingency.
- (1) The Property Book Officer (PBO), when using DMLSS ETM, will establish excess property records for reportable excess equipment. The USAMMA coordinates the report of excess equipment worldwide for redistribution.
- (2) Automation equipment requires specific automated reporting procedures (see *AR 25-1*). The AMEDD activities will establish an Automation Resources Management Systems account with the Defense Automation Resources Management Program to report excess automation equipment per *DoD 7950.1M*.
- b. The RMC/MSC will require the following information on manual or automated excess reports:
 - (1) Nomenclature, make, and model number
 - (2) NSN, if assigned
 - (3) Date placed in service
 - (4) Quantity
 - (5) Line item dollar value
 - (6) Condition code
 - (7) Local point of contact

5-16. EXCESS PROPERTY PROCEDURES

- a. Efficient and prudent logistics management is more than getting the right equipment to the right place at the right time; it also includes eliminating redundant or excess equipment. Annually, the Army spends an enormous amount of time, labor, and money maintaining and storing excess equipment. These expenses are avoidable. Effective and efficient utilization and disposal of excess equipment is one of the most important phases in life-cycle management. Every facility benefits from timely and proper disposal of excess property because:
 - timely disposal makes property available to the entire DoD.
 - possibly reduce costs by using other facility's excess equipment.
- disposal of excess equipment reduces the time needed to locate unused equipment during required inventories and for maintenance services.
 - being properly prepared for any audit.
- (1) The objective for each property book is to have no more than 3% (equipment items and/or property book value) as excess.
- (2) Each activity will establish controls to ensure that all hand-receipt holders/custodians continually evaluate the need for assigned equipment. Hand-receipt holders/custodians will retain only that equipment necessary to perform the assigned functions. When excess equipment is identified, it will be turned in for reassignment or disposal as excess.
- (3) Equipment determined to be excess to an activity is transferred to the designated excess hand-receipt/custodian location list in accordance with automated property book system procedures. A technical inspection/classification will be initiated by the equipment maintenance officer within 15 days of the date the equipment is turned-in as excess. It is essential that an accurate CONDITION CODE be assigned to all equipment prior to it being reported as excess. This equipment is redistributed directly from one activity to

another based on the reported CONDITION CODE. The credibility of this program is a direct result of the reporting activity's ability to correctly identify the condition of each piece of equipment.

- (4) Equipment turned in that is neither serviceable nor economically repairable due to normal usage will be disposed of in accordance with DoD Regulation 4160.21-M within 30 days of turn-in.
- (5) Serviceable/economically repairable equipment will be advertised to internal customers. The property book officer will broadcast the availability of excess equipment to internal sections and staff using standard departmental e-mail, posted lists and/or routed notices. Excess equipment not re-distributed internally will be reported as excess within 30 days of excess determination in accordance with automated property book procedures. The 30-day time limit starts on the date of transfer to the excess hand-receipt/custodian location list.
- b. DMLSS Reporting and Requesting Materiel through the Tri-Service Medical Excess Distribution System (TRIMEDS)
- (1) All excess reported by DMLSS sites is posted daily on the TRIMEDS website: https://medlog.detrick-af.mil. Users can browse the website at their convenience. Air Force as well as Army excess is advertised on this site and is available to all three services. The reporting criterion for excess equipment is as follows:
 - Total minimum line item value is \$250.
 - Condition Codes A, B and C are the only acceptable codes.
- (2) Excess will be advertised for 45 days through the TRIMED website. Army excess will be available to Army activities only for the first 20 days and then to all other eligible requesters for the remaining 25 days (totaling 45 days). The gaining activity is responsible for coordinating the acquisition of excess equipment. The gaining activity is responsible for all shipping costs.
- (3) Activities should screen the TRIMED website excess list at https://medlog.detrick.af.mil index.cfm closely for equipment that can be used in their activities before creating a new-purchase request. Pay particular attention to condition codes and dates. When requesting equipment items, the Medical Maintenance at the requesting activity should contact the Medical Maintenance at the reporting facility to determine if the equipment can meet the requesting activity's needs.
- (4) Gaining activities that receive discrepant shipments or do not receive a shipment within normal pipeline time for the mode of transportation used will notify the reporting activity in writing requesting an explanation for the delay or explaining the discrepancy. File a copy of the written notice with the receipt document.
- (5) Reporting activities not receiving redistribution instructions by the end of the 45-day advertisement period will initiate a turn-in to the DRMO in accordance with DoD 4160.21M. Turn in will be accomplished within 30 days of the end of the advertising period.

CAUTION: Excess property may not be provided to governmental agencies outside DoD such as the DVA, Public Health Service (PHS), Indian Health Service (IHS), or to state and local governments, or civilian concerns without prior screening by USAMEDCOM activities, other Army activities, and DoD, and without going through the local DRMO. DRMO is the official conduit for transferring DoD excess property to any agency outside DoD. Assistance may be obtained from the local DRMO.

c. Turn-in Procedures: The IMSA/MLC/MMC will manage medical materiel turn in from installation and area activities to the DRMO. Other medical supply operations will turn-in materiel through the IMSA/MLC/MMC to the DRMO. The IMSA/MLCs/MMC will establish local procedures to minimize redundant storage and handling of turn-in materiel. When conditions permit, The IMSA/MLC/MMC should process and approve documentation for materiel turn in with condition codes that indicate a continued value to the government. This materiel will

move directly from the unit to the DRMO. The PBO may turn in medical equipment with condition codes "H" and "S" directly to the DRMO. The IMSA/MLC/MMC will:

- (1) Report the materiel turn-in to the DRMO
- (2) Provide technical assistance to the DRMO as required
- d. Equipment reported and not being transferred to another activity or is unserviceable, and cannot be economically repaired, may be turned-in directly to the DRMO. The following turn-in procedures apply:
- (1) The PBO shall prepare a DD Form 1348-1A (Issue Release/Receipt Document) in accordance with $DoD\ 4160.21$ -M.
- (2) The property and a properly prepared DD Form 1348-1A will be taken to DRMO where the document is stamped/signed to verify receipt. An unsigned/unstamped (by DRMO) DD Form 1348-1A is not acceptable as a supporting document for the loss.
- (3) The equipment will be removed from the property book following the automated procedures for the applicable system.
- (4) Periodically, the PBO shall obtain a listing of all equipment received by DRMO from his/her activity and compare that listing to activity records to ensure that all items sent to DRMO were properly documented and processed in the property system. The PBO should resolve any errors within 5 business days. The reconciliation records should be maintained in the property records until the next reconciliation. The recommend source for this review is WEBDOCS; http://www.drms.dla.mil/. Components will not have cost associated to them. Cost for components should be placed in the notes field of the component or system record. If system record, each component will be identified by MFG/MDL/SR#/ECN and Cost.

5-17. MONTHLY REPORTING TO PROPERTY MANAGEMENT

All MTFs will submit the Property Book, Equipment Account Summary Report from DMLSS, and the following to their region for consolidation and forwarding to USAMEDCOM, ATTN: MCLO-O (Property), no later than the 7th of every month:

- a. Number of hand receipts
- b. Percentage of the annual property book inventory complete
- c. Number of items on excess hand receipt
- d. Dollar value of excess hand receipt
- e. Total FLIPLs
- f. Number of closed FLIPLs
- g. Number of open FLIPLs
- h. Number of open FLIPLs greater than 75 days
- i. Provide an explanation for all FLIPLs over 75 days and the reason for not being completed
- j. Total Amount Charged
- k. Total Loss to Government
- I. Property Book Value
- m. Number of Equipment Records on the Property Book

5-18. QUARTERLY REPORTING REQUIREMENT TO PROPERTY MANAGEMENT

- a. The RMC/MSCs will submit to USAMEDCOM, ATTN: MCLO-O (Property) a quarterly status report of actions IAW OPORD10-74 (MEDCOM Property Accountability Initiative) and *FRAGO 1 OPORD 10-74*. Reports are due in (5) calendar days after the end of each quarter. All reports will contain the following information:
- (1) Quantity and dollar amount of major end items of equipment brought to record (i.e. found on installation or otherwise gained on the property book).
- (2) Quantity and dollar amount of all other materiel and supply classes that have been brought to record and assigned disposition.
 - (3) Number of LINs that were cross leveled to fill existing shortages.

- (4) Quantity and dollar amount of excess property turned in and brought to record for potential redistribution.
- (5) Number of OIP and/or CLRP visits conducted during the reported period down to the company level.
- (6) CSDP and property accountability initiatives underway to educate and mentor junior leaders.
 - b. Reporting Format: 1.(a-d) (Brought to record, redistribution and excess turn in)

CLASS / ITEMS	FOI BROUGHT TO RECORD		REDISTRIBUTED TO OTHER NEEDED UNITS		TURNED IN AS EXCESS TO INSTALLATION	
	QTY	COST	QTY	COST	QTY	COST
CLASS VII ITEMS NON-SENSITIVE						
CLASS VII ITEMS SENSITIVE (WEAPONS, NVD)						
CLASS II, IV						
CLASS V						
CLASS VIII						
CLASS IX						
NON-STANDARD EQUIPMENT						

As per ANNEX A (Reporting Format) to *OPORD 10-74* (MEDCOM Property Accountability Initiative)

c. Reporting Format: 1.(e) (CSDP and CLRP results)

COMMAND	# ELIGIBLE	# VISITED	% PROPERTY BOOK ACCURACY

- (1) **Report format F (Training and mentoring of junior leaders):** Provide a list of ongoing initiatives to include a narrative of steps the command has taken to facilitate the mentoring and training of their junior leaders. This will assist in developing new ideas and reuse by other commands.
- (2) **Point of contact**: Contact the USAMEDCOM ACSLOG, Operations Management Division, telephones 210-221-7127/7018; DSN is 471.

5-19. PROPERTY BOOK CLOSEOUT PROCEDURES

The USAMEDCOM MSCs are responsible for verifying the final closeout of property book(s) belonging to their subordinate units, installations and activities. The purpose of verifying closure of the property book is to validate the accuracy and completeness of the property book and supporting documents, to ensure all property-book-recorded assets have been properly disposed of, and all open requisitions have been cancelled or a new **Ship To** address is reflected in the logistics records. The verification process will be performed by an individual (verifying officer) from an organization other than whose property book is closing out. When a property book is to be closed, the following guidelines apply:

- a. The MSC Commander will advise the unit/installation/activity commander, in writing, of the effective date and the reason for the closeout. One copy of this notification or other pertinent orders will be filed with the property records.
- b. The PBO will conduct a complete physical inventory of property recorded on the property book and either laterally transfer those assets to another property book or turn in those assets to the supporting stock record account or DRMO. The property book will reflect these transactions. The intent is to bring each record on the property book to zero balance prior to the close out effective date.
- c. The unit/installation/activity inactivating will submit requests for cancellation of those requisitions for all supply classes not expected to be consumed prior to the inactivation effective date. The common sense rule applies. The document register should reflect these actions. When verification of the cancellation request is not received the request for cancellation will serve as the supporting document to close the property book.
- d. Request cancellation of the property book DODAAC once all property book records are reduced to zero.
 - e. The verifying officer will:
- (1) Initiate the verification process within 10 workdays after all property book on-hand balances are reduced to zero.
 - (2) Include as part of the verification process that:
- (a) The recorded balance on each property record was properly brought to zero balance through turn-in or lateral transfer procedures.
- (b) Documents listed on the document register have a corresponding hard copy supporting document on file.
 - (c) All open supply requests are cancelled.
 - (d) The non-expendable document register is closed.
 - (e) The assigned property book DODAAC was cancelled.
- f. Since it is not likely that all line items on the unit's property book can be verified, the verifying officer must take a sample. The size of the sample should not necessarily be a set percentage (10%, 15%, etc.) of the property book line items. The extent of this verification should depend on the results of recent inspections of the activities' property book. In other words, if significant discrepancies were disclosed, a more extensive examination should be done. The line items selected for sampling should be selected on the basis of cost, sensitivity, desirability, or any other factor which may warrant inclusion. Since the examination will include only a portion of the total property book line items, it is critical that items selected for the sample have significance.
- g. Upon completion of the property book closeout verification the verifying officer will report in writing to the commander that appointed the PBO that he/she has verified the property book has been closed out. When the accuracy and completeness of the property book cannot be verified, the verifying officer will recommend action under the provisions of AR 15-6 or 735-5 to his/her appointing authority.

- h. The commander that appointed the PBO will:
- (1) If the property book close out cannot be verified, the commander will direct actions to correct any discrepancies. The notice of corrective action undertaken and estimated completion date will be sent to notify the RMC commander or the activity's next higher command and:

CDR, USAMEDCOM

ATTN: MCLO (Property Management)

2748 Worth Rd., Ste 8

FT Sam Houston TX 78234-6008

- (2) When satisfied that all required actions are completed and no formal audit, i.e., Criminal Investigation Division or AR 15-6 investigation, is necessary, the commander will prepare a statement certifying all actions in paragraph (1) above are completed. Provide a copy to the MSC commander and the office at the above address and:
 - (3) Rescind the PBO's appointment.

Final disposition of documents supporting entries to the property book will be in accordance with AR 25-400-2.

Note: The PBO will not be relieved from accountability until all property has been accounted for.

5-20. CAPITAL EXPENSE EQUIPMENT PROGRAM

- a. Capital expense equipment (CEEP) is defined as capital expense-type equipment with a unit price less than \$100,000, classified under element of resource (EOR) 31**, and is property of a durable nature (property normally expected to have a period of service of a year or more after being put into use without material impairment of its physical condition). This includes both medical and non-medical equipment, and consists of capitalized as well as non-capitalized equipment. Included are:
- (1) Furniture and fixtures obligations for movable furniture fittings, fixtures, and household equipment. This includes desks, table, chairs, etc.
- (2) Medical and non-medical obligations for surgical instruments, x-ray apparatus, signaling equipment, telephone and telegraph equipment, medical related electronic equipment, scientific instruments and appliances measuring and weighing instruments and accessories, photographic equipment, picture projection equipment and accessories, and mechanical drafting devices.
- (3) IM/IT and telecommunications equipment obligations for hardware, such as central processing units (CPUs), peripheral devices, input/output devices, modems, and personal computers. Includes office automation equipment, such as micro-graphics, and word processors. Excludes office copiers as part of IM/IT equipment.
- b. All CEEP requirements require local approval before purchase. Activities must use DA Form 5027 and 5028 (MEDCASE Program Requirement/MEDCASE Support and Transmittal Form) or a locally developed form that captures the same data.
- c. CEEP equipment marked for turn in will be reported as excess or another appropriate disposition within 30 days of receipt of new equipment unless approval is obtained for retention. Such retention or potential transfer to other in-house activities must be approved by the local Commander.
- d. A portion of each activity's internal budget will be soft fenced for CEEP expenditures. The MEDCOM calculates the CEEP soft fence in the first quarter of the fiscal year by deriving the three-year rolling average of equipment what will reach its life expectancy in the current and two out years. Information is obtained utilizing the Joint Medical Asset Repository. The three-year rolling average dollar amount is converted to a percentage by dividing the MTF's three-year rolling average into the total MEDCOM three-year rolling average. The final CEEP soft fence is then derived by applying MTF's percentages against total

soft fence target provided by MEDCOM Resource Management. Finally, each MTF is expected to meet or exceed the CEEP soft fence target or provide adequate justification as to why the target was not met.

CEEP Priority List.

- (1) Each MTF will develop an annual CEEP program, which will consist of an end-to-end, prioritized listing of all approved requirements to be procured as funding becomes available. A copy of this prioritized list will be forwarded through the region to the ACSLOG, Technology Acquisition Programs.
- (2) The prioritization of CEEP requirements will be completed by the activity Program Budget Advisory Committee (PBAC) or similar committee in the first quarter of the new fiscal year. Approved PBAC or similar committee minutes will be maintained on file for the fiscal year addressed, plus one year. A copy of the minutes relating to equipment prioritization recommendations will be retained in Logistics.
- (3) All valid requirements will remain on the CEEP priority list regardless of procurement status. Requirements may be added throughout the year; however, only requirements that are no longer needed may be deleted from the list. For example, if a requirement was purchased in FY10, it must remain on the FY10 CEEP priority list.
 - e. CEEP Expenditure Reporting.
 - (1) The CEEP unit threshold for reporting expenditures is \$200 \$99,999.99.
- (2) The MTF will provide a quarterly report detailing CEEP expenditures against the CEEP soft fence to the RMC. The RMCs will compile the CEEP expenditures for the respective region and forward report to the office of the ACSLOG, Technology Acquisition Programs. Reports must be submitted by the 10th of the month following the end of the quarter. Issues related to an activity's inability to make quarterly submissions should be brought to the RMC's and ASCLOG's attention immediately.
- (3) All requirements executed against the CEEP soft fence must be listed on the priority list. Requirements will be divided into four major categories: furniture, medical, non-medical, and IM/IT equipment.

MEDCASE/SuperCEEP policies and procedures are outline in the current edition of the SB 8-75-MEDCASE.

CHAPTER 6. MEDICAL EQUIPMENT MAINTENANCE

6-1. MEDICAL EQUIPMENT MAINTENANCE PROCEDURES FOR OPERATING FORCE UNITS

The medical equipment maintenance procedures for Operating Force units are contained in *TB MED 750-2, Operating Guide for MTOE Medical Equipment Maintenance*, dated November 2006.

6-2. MEDICAL EQUIPMENT MAINTENANCE FOR USAMEDCOM GENERATING FORCE ACTIVITIES

Medical equipment maintenance procedures for USAMEDCOM Generating Force activities are contained in *TB MED 750-1* dated April 1998. *TB MED 750-1* procedures are further supplemented in this chapter of *SB 8-75-11*. The following chapter addresses:

Paragraph 6-3, Contracting for maintenance services

Paragraph 6-4, Performance Work Statements for Maintenance Contracts

Paragraph 6-5, Commander's Maintenance Directive

Paragraph 6-6, Policy for Medical Maintenance Activities

Paragraph 6-7, MMQC and MMI messages

Paragraph 6-8, Medical Maintenance Man-hour Accounting for Defense Medical Logistics Standard Support (DMLSS) Users

Paragraph 6-9, Management of Non-Army Owned Medical Equipment

Paragraph 6-10, Radiation Protection Program Files

Paragraph 6-11, Repair Parts Management

Paragraph 6-12, Equipment Not Located for Scheduled Services

Paragraph 6-13, Cancellation of Scheduled Work Orders

Paragraph 6-14, Establishing Medical Equipment Maintenance Records

6-3. CONTRACTING FOR MAINTENANCE SERVICES

- a. The DLA Troop Support Medical has negotiated maintenance service contracts with a number of vendors for the support of imaging equipment, physiological monitoring systems and digital imaging network picture archiving and communications systems (DIN-PACS). The DLA Troop Support Medical engineers and contracting personnel will help you obtain quality, comprehensive medical equipment maintenance services. The service programs are extremely flexible, permitting you to customize your maintenance requirements. The contracts can provide scheduled and unscheduled services, glassware, first-look options, plus 24/7 access to contractor services. All federally funded sites, CONUS and OCONUS, may use the DLA Troop Support Medical contracts.
- b. Managers of USAMEDCOM maintenance activities will use the DLA Troop Support Medical contracts as the primary source for contract maintenance support. For exceptions to the use of the DLA Troop Support Medical contracts you must forward your complete proposed contracts to USAMEDCOM for approval. Send your exception request to:

CDR USAMEDCOM ATTN: MCLO-O 2748 Worth Road, Ste 8 FT Sam Houston, TX 78234-6008

c. For additional information and/or assistance, you may contact the following offices:

CDR DLA Troop Support Medical

ATTN: DLA Troop Support Medical-FSDB, Technical POC Imaging

700 Robbins Ave Philadelphia PA 19111

DSN 444-0741, Comm. 215-737-0741 / FAX 215-737-5752/8002

CDR DLA Troop Support Medical

ATTN: DLA Troop Support Medical-FSDA, Technical POC Physiological Monitoring Systems

700 Robbins Ave Philadelphia PA 19111

DSN 444-2845, Comm. 215-737-2845 / FAX 215-737-8002

CDR DLA Troop Support Medical
DLA Troop Support Medical-FSDB, DLA Troop Support Medical
Technical POC DIN-PACS
700 Robbins Ave
Philadelphia PA 19111
DSN 444-3138, Comm. 215-737-3138

CDR DLA Troop Support Medical
DLA Troop Support Medical-FSDB, DLA Troop Support Medical Contracting POC
700 Robbins Ave
Philadelphia PA 19111
DSN 444-5753, Comm. 215-737-5753 / FAX 215-737-5752/8002

d. The USAMEDCOM POC is:

CDR USAMEDCOM ATTN: MCLO-O 2050 Worth Road, Ste 8

FT Sam Houston, TX 78234-6008

DSN 471-7151

6-4. PERFORMANCE WORK STATEMENTS (PWS) FOR MAINTENANCE CONTRACTS

- a. Annual and one-time maintenance service contracts are effective management tools when accompanied by a comprehensive PWS informing contractor service personnel what is required. Contractor service personnel are obligated to provide only those services delineated in the contract PWS. To ensure that maximum value is obtained from service contracts, maintenance managers should include the following clauses in the PWS for each contract as applicable:
- (1) For Repair and Return. "Upon completion of services, a written service report shall accompany the equipment being returned. The service report shall provide detailed information regarding the cause of the equipment malfunction and corrective action taken. Include, at a minimum, the time required to complete the work, price of labor (hourly rate), and a list of parts replaced with prices for each part."
 - (2) For On-site Repairs:
- (a) "Contracted services are to be performed during the month(s) of _____ and____ (list the required months). Contractor is required to respond within (state hours/days) (during normal duty hours) (after duty hours/weekends/holidays)."
- (b) "Contractor's service representative shall report in person or telephonically notify the maintenance manager, Building No. _____ (for the maintenance activity), Telephone No. _____, prior to commencing services during normal duty operating hours (state duty hours). During other than normal operating hours, the contractor's representative shall report to the Administrative Officer of the Day (AOD), Building No. _____ (for the medical treatment facility)."

- (3) "The government and the contractor's service representative will exchange hazard communication information before the commencement of any repair."
- (4) "When required, the contractor's service representative will comply with the Office of Safety and Health Administration lockout/tag-out standards while performing maintenance on equipment."
- (5) "Upon completion of services by the contractor's service representative, a written service report shall be provided to the maintenance manager or the AOD. The service report shall provide detailed information regarding the cause of the equipment malfunction and corrective action taken. Include, at a minimum, the time required to complete the work, price of labor (hourly rate), and a list of parts replaced with part numbers and prices for each part."
- (6) "In the event all information is not available to the contractor's service representative when services are performed, the initial service report shall include all available information. The contractor shall provide the balance of the required information to the maintenance manager no later than 10 days after services are completed."
- (7) "After performing Calibration/Verification/Certification services, the contractor's service representative will affix and/or update DD Form 2163 (Medical Equipment Verification/Certification). The contractor shall complete DD Form 2163 in accordance with the instructions provided in *TB 38-750-2*, or by the maintenance activity's internal SOP."
- (8) "Contractor's service representative will be factory trained and have a minimum of two years of experience working on the contracted equipment."
- (9) "Contractor must furnish all software upgrades issued by the equipment manufacturer."
- (10) "Contractor shall have access to all necessary diagnostic software (if applicable).
 - (11) "Contractor shall use only new or OEM refurbished repair parts."
- (12) "For all contracts that require calibration of x-ray systems, include this statement: 'The contractor shall complete DD Form 2164 (X-ray Verification/Certification Worksheet) in accordance with the instructions provided in *TB 38-750-2*. A continuation sheet shall be attached to the DD Form 2164 indicating the manufacturer, model, serial number, and date of calibration expiration of all items of test, measurement and diagnostic equipment used to perform the calibration.'
- (13) "Required forms and extracts from pertinent directives will be furnished to the contractor's service representative by the government."
- b. If the contractor's calibration equipment produces a printed summary of the calibration procedure used, attach the printed summary to the DD Form 2164. Ensure that the heading of the DD Form 2164 is filled out and that the form is properly signed.
- c. The maintenance manager will document unscheduled services performed under an annual or one-time service contract utilizing the work by other tab in the DMLSS maintenance module using the contractor's hourly rate and parts cost. Maintain service reports provided by the contractor in the contract files.
- d. The maintenance manager will document scheduled services performed under an annual service contract using the automated maintenance system generated scheduled service transaction. Use an unscheduled work order transaction, with the applicable action code, when performance of scheduled services by the contractor occurs at an interval other than that for which the equipment item is normally scheduled.
- e. Maintenance managers must ensure that all services performed under an annual or one-time service contract are captured in the maintenance data base as work by other

Note: The maintenance manager is required to perform an economic analysis prior to initiation or renewal of any annual service maintenance contract, and maintain a copy of the economic analysis in the contract file. Economic analyses are also required for one-time service contracts.

6-5. COMMANDER'S MAINTENANCE DIRECTIVE

- a. Commanders of US Army Medical Command activities [MEDCEN/MEDDAC/US Army Health Clinic/Medical Research and Materiel Command (MRMC)] with organic medical equipment repair capability will publish a maintenance regulation (Commanders Maintenance Directive). The Commanders Maintenance Directive will establish basic maintenance policies and responsibilities for the performance of the activities' maintenance mission.
- b. At a minimum, the CDR Maintenance Directive will include comprehensive maintenance program responsibilities for the following:
 - (1) Commander
 - (2) Director of Logistics/Chief Logistics Division
 - (3) Chief, Equipment Management Branch
 - (4) Supervisors of equipment operators
 - (5) Equipment operators
 - c. The regulation should also:
- (1) Establish the activity's program for the performance of scheduled and unscheduled services.
- (2) Identify the individual(s) having authority to approve waivers of maintenance expenditure limits, with explanatory procedures for processing a request for a waiver.
- (3) Identify the individual(s) authorized to initiate maintenance service contracts and delimiting who has authority to contact vendors for warranty and contract maintenance services.
- (4) Require that the Equipment Management Branch be involved with all medical equipment procurements and that all regulatory requirements are met when new medical equipment items are requested and received by the activity.
- (5) Define the procedure for handling nongovernment owned (rented/leased/cost per test/reagent contract) patient care and diagnostic medical/laboratory equipment to comply with regulatory guidance and accreditation agency requirements.
- (6) Ensure all nongovernment owned patient care and diagnostic equipment is added to the activity's property book and is entered into the maintenance program.
- (7) Define the commander's policy for handling items of medical equipment that cannot be located for the performance of scheduled maintenance services.

6-6. POLICY FOR MEDICAL MAINTENANCE ACTIVITIES

- a. Field Maintenance. Maintenance of Army Medical Department equipment will be as follows:
- (1) Perform field maintenance locally IAW AR 750-1, AR 40-61, TB MED 750-1, and this SB 8-75-11.
- (2) All USAMEDCOM maintenance facilities may perform field maintenance. This includes overhaul if it is within the unit's capabilities.
- (3) If appropriate, contact the US Army Medical Materiel Agency/Medical Maintenance Management Directorate for maintenance support for the repair and return of economically repairable medical equipment that cannot be repaired locally. Your point of contact at USAMMA is available at DSN 343-4378/4368 or commercial 301-619-4378/4368.
- (4) Prior to the use of any commercial maintenance source, determine that no other government facilities are available. Perform an economic analysis to ensure that commercial repair is the most cost effective method to use.
- (5) Satellite Units dependent on stations or other larger units for medical supply support will ordinarily receive medical maintenance support from the same source on a non-reimbursable basis.
- (6) Establish comprehensive scheduled services programs for all medical technical equipment requiring periodic service and/or repair. Activities will vigorously pursue these programs. The performance of scheduled services on medical equipment will take priority over all maintenance responsibilities except for emergency equipment repairs.

- (7) Perform inspection and testing programs for medical electrical or electronic equipment safety IAW the standards of the *National Fire Prevention Association Standard for Health Care Facilities (NFPA 99)* and command guidance.
- (8) Schedule and perform preventive maintenance on medical equipment in accordance with manufacturer's recommendations.
- (9) Program, accomplish, and document calibration, verification and/or certification of medical equipment as required by directives and/or manufacturers' recommendations.
- (10) Schedule and perform scheduled parts replacement in accordance with manufacturers' recommendations.
- (11) In accordance with MEDCOM Regulation 40-21, USAMEDCOM Medical Centers (MEDCENs), Medical Department Activities (MEDDACs), and other USAMEDCOM activities with medical equipment maintenance capability, will provide medical equipment maintenance support within their geographical area of responsibility as follows:
- (a) On a scheduled and/or requested basis to non-USAMEDCOM Active Army activities without an authorized organic medical equipment maintenance capability. On installations with non-USAMEDCOM tenant units possessing organic medical equipment maintenance capability, USAMEDCOM maintenance activities will provide support **only after** all existing non-USAMEDCOM unit maintenance assets have been exhausted.
- (b) As requested for other non-USAMEDCOM Active Army activities with an authorized organic medical equipment maintenance capability. On installations with non-USAMEDCOM tenant units possessing organic medical equipment maintenance assets, provide support only after all existing non-USAMEDCOM unit maintenance assets have been exhausted.
- (c) As requested for USAR to the extent that requirements permit and if capabilities and capacities exist.
- (d) As requested for ARNG to the extent that requirements permit and if capabilities and capacities exist.
- (e) As requested for other DoD and Federal government agencies to the extent that requirements permit and if capabilities and capacities exist.
- b. Reimbursable and non-reimbursable policy. Reimbursement policy (see summary table) for medical equipment repair parts and other medical equipment maintenance services provided non-USAMEDCOM activities is as follows:
 - (1) Repair parts.
- (a) Medical repair parts issued by the installation medical supply activities (IMSA) to any activity are reimbursable. The USAMEDCOM medical equipment maintenance activities will not issue repair parts to any activity.
- (b) Provide medical repair parts used by USAMEDCOM medical equipment maintenance activities when performing unit or direct support maintenance on medical equipment belonging to any Active Army unit on a non-reimbursable basis. This includes Operation and Maintenance, Defense (OMD) or OMA-funded units.
- (c) Medical repair parts used by USAMEDCOM medical equipment maintenance activities when performing unit or direct support maintenance on medical equipment belonging to any other activity other than identified in paragraph (2) above are provided on a reimbursable basis.
 - (2) Labor costs.
- (a) Military and civilian labor costs for the support of the Active Army are not reimbursable.
 - (b) Military and civilian labor costs for the support of ARNG are reimbursable.
- (c) Military labor costs for the support of USAR, DoD, and other Federal agencies are not reimbursable.
- (d) Civilian labor costs for the support of USAR, DoD, and other Federal are reimbursable.
- (3) Reimbursable maintenance cost policy. When the reimbursable maintenance costs (parts cost plus applicable labor cost) are less than \$100 per calendar quarter, the reimbursement may be waived.
 - (4) Temporary duty (TDY) expenses.
- (a) The TDY expenses to support Active Army OMD or OMA-funded organizations medical equipment are not reimbursable.

- (b) The TDY expenses to support any activity other than those in paragraph 4(a), above, are reimbursable.
- (c) Maintenance support (labor, repair parts, TDY) provided to Dental Activities (DENTAC), Veterinary Activities, and Military Entrance Processing Stations (MEPS) are not reimbursable.

REIMBURSEMENT POLICIES (Summary Table)								
ITEM	ACTIVE ARMY	OTHER DOD USAR ARNG AGENCIES						
REPAIR PARTS ISSUED BY IMSA	YES	YES	YES	YES				
REPAIR PARTS UTILIZED ON WORK ORDER	NO	YES	YES	YES				
MILITARY LABOR	NO	NO	YES	NO				
CIVILIAN LABOR	NO	YES	YES	YES				
TDY EXPENSES	NO	YES	YES	YES				

NOTE: Total maintenance costs (parts cost plus applicable labor cost) more than \$100 for any non-OMA- funded activity are reimbursable

TDY EXPENSES to support all activities other than active Army are reimbursable

- c. Maintenance services.
- (1) Ensure that equipment density lists and scheduled services lists are developed and maintained IAW AR 40-61, TB MED 750-1, and DMLSS procedures.
- (2) Provide admin/support services in support of radiation surveys, the MEDCASE program, and other programs as required.
- (3) Provide supportive maintenance services to other MEDCEN/MEDDAC activities as prescribed by other command directives.
 - d. Performance objectives of the maintenance activities are to:
- (1) Support medical equipment necessary to sustain the high standards of health care IAW policies stated in AR 40-61 by providing:
 - (a) Effective and timely repair services
 - (b) Cyclic preventive maintenance
 - (c) Inspections and/or electrical safety testing
 - (d) Calibrations
 - (e) Scheduled parts replacements
 - (f) Efficient utilization of maintenance personnel
- (2) The USAMEDCOM objective is to complete 100% of those services scheduled during any monthly maintenance cycle. The USAMEDCOM minimum acceptable performance levels for the completion of all services scheduled each month are as follows:

(a) Calibration
(b) Preventive maintenance
(c) Inspections
(d) Scheduled parts replacement
97%
97%

- (3) Manpower utilization is a ratio of direct labor man-hours actually expended on the maintenance workload (scheduled and unscheduled work orders) expressed as a percentage of the total net hours available for maintenance.
- (4) The USAMEDCOM acceptable range for the utilization of personnel is between 95% and 100%. If your utilization factor is less than 95% or greater than 100%, you must analyze your personnel usage and take any needed corrective actions required.
- e. Backlog. Work order backlog is defined as those received work orders for which repair work has not been completed.

- (1) Generally, a 5-day backlog is considered nominal. A backlog in excess of 5 days may indicate an existing problem with work-order processing or a staffing shortfall. Management should investigate to determine the reason for the excessive backlog.
- (2) The nominal 5-day workload is determined by dividing the monthly average jobs completed for the previous 6 months by 4.2.

6-7. MMQC AND MMI MESSAGES

- a. The Distribution Operations Center (DOC), USAMMA, researches and disseminates all DoD MMQC messages and MMI messages IAW *21 CFR*, the Safe Medical Devices Act (SMDA), and the FDA Medical Device Report Regulations.
- b. The RMC Medical Maintenance Managers and Operating Force Medical Maintenance Managers at the TLAMMs, MMCs, and MLCs will ensure maintenance activities within their area of operation comply with MMQCs and MMIs and report completed actions through the USAMMA, DOC.
- c. Maintenance managers and Biomedical Equipment Specialists (BESs) will comply with instructions in MMQC and MMI messages pertaining to medical equipment. Maintenance managers and manager designated BESs must register on the USAMMA website to receive the messages via email. Contact the USAMMA, NMP, if you need assistance with the registration process.

6-8. MEDICAL MAINTENANCE MAN-HOUR ACCOUNTING FOR DMLSS USERS

- a. The DMLSS Maintenance Management Report (MMR) is one of the critical tools a maintenance manager has to evaluate the overall performance of his/her maintenance program. An MMR that contains inaccurate data, or is missing data, is of limited value and reflects unfavorably on the maintenance manager and his/her staff.
- b. The following paragraphs contain requirements, suggestions, and information to assist management personnel to correct and/or improve the quality of man-hour accounting data appearing on your MMR:
- (1) Each medical maintenance activity, regardless of size, contains at least two functional internal work centers. These always include a direct labor work center (hands-on equipment service) and an indirect labor work center (management, administration, repair parts, etc.).
- (2) A current copy of the TDA must always be on-hand in the maintenance activity. Enter all personnel, direct labor and indirect labor on the monthly time sheet. The numbers for authorized personnel annotated on the monthly time sheet will come from that TDA. Enter only the number of authorized and on-hand direct labor personnel on the bottom blocks of the monthly time sheet. The on-hand figures entered on the monthly time sheet will reflect the numbers of direct labor personnel assigned to the maintenance activity on the last duty day of the report month. Under Time Sheet Information on page 3 of your Maintenance Management Report, the Personnel Assigned field should account for all shop personnel, direct and indirect. Use the instructions below when entering data into your monthly timesheet in the DMLSS Maintenance Module.
- (3) Regular hours. These are the number man-hours available to each direct labor individual based the number of normal working days in the report month, multiplied by eight (8) hours per day (assigned hours for personnel authorized alternate work schedules may differ slightly from this). If the maintenance activity has contractor personnel working full time in the shop, their hours should be counted as regular hours, if not, their hours should be accounted as work by other. Other services personnel or reservists on active duty should have their hours included in the regular hours. Direct labor personnel on Temporary Duty (TDY) or deployed on a Temporary Change of Station (TCS) will have a full month of regular hours entered into the DMLSS Monthly Timesheet. Annotate page three of the MMR with information relating to contractor, reserve or other service personnel. For direct labor

personnel who were departing or arriving, and were not available for the entire report month, enter only their actual available duty man-hours in the regular hours blocks. For indirect labor personnel, enter zero man-hours on the monthly time sheet. If indirect labor personnel (OIC, NCOIC, etc.) do complete some scheduled or unscheduled services, add their actual expended hours, from the completed work orders, in the 'regular hours' blocks. Otherwise, enter zeros in the regular hours block for all indirect labor personnel. Manually annotate information on all arrivals and departures of personnel during the report month in the remarks section on page three of the MMR.

Note: Training holidays called by a commander are duty days and must be included in the regular hours. The training holiday hours are to be captured as non-duty absence. Conversely, a holiday or administrative absence declared by the president (i.e., Christmas Eve, National Day of Mourning, etc.) is not a duty day.

- (4) Overtime hours are those direct labor man-hours that exceed 40 hours per week in the performance of the medical equipment maintenance mission and for which $\underline{\mathbf{no}}$ compensatory time is given.
- (5) Non-duty absence hours are direct labor man-hours not available to the work center. Some categories of non-duty absence are annual leave, sick leave, sick call, time off (but not compensatory time for working overtime), hospitalization, personnel affairs, absent without leave, leave without pay, and imprisonment. A training holiday called by a commander in the chain of command is a normal duty day that military personnel have off, but civilian personnel must take leave to be absent. Include the training holiday hours in the regular hours and account for the personnel absences as non-duty absence. Note the training holiday information in the remarks section of the MMR.
- (6) Duty absence hours are those expended direct labor man-hours performed away from the work center that cannot be captured on work orders. This category includes security briefings, hazardous materiel/hazardous communications training, military training, Basic Noncommissioned Officer Course, and Advance Noncommissioned Officer Course. Also, extra duties such as CQ, duty NCO, or duty officer (performed during normal duty hours), TDY for off-installation technical training at a manufacturer's training site, other off installation TDY, TCS to Global War on Terror (GWOT) operations, Professional Officer Filler Information System (PROFIS) deployment, and personnel in/out processing are examples of duty absences. The TDY performed in support of satellite activities is covered in subparagraph (10) below.
- (7) Admin/Support hours are direct labor man-hours lost from the direct labor (hands-on) work center. When a direct labor individual is detailed to act as work order clerk or repair parts clerk, etc., enter the lost direct labor repair man-hours into the data base as admin/support hours. Hours spent entering work order data into the DMLSS data base are admin/support. Hours spent researching equipment for the CEEP/MEDCASE program or performing pre-procurement technical surveys are admin/support. If a direct labor individual is loaned to the MTF headquarters to be the Commander's driver, or is directed by the Logistics Chief to perform other duties outside of the work center, account for these lost direct labor man-hours as admin/support hours. In a small maintenance activity having only direct labor personnel, document all man-hours expended by direct labor individuals to perform administrative and management functions as admin/support hours. Shop clean-up, area police, motor stables; operator vehicle maintenance; and researching information on repair parts not connected with an open work order are other examples of admin/support hours. Explain all admin/support direct labor hours in the MMR remarks section.
- (8) Technical training hours are man-hours expended by direct labor personnel that contribute to the maintenance mission but cannot be captured on work orders. Commonly, hours spent attending in-house or on-installation technical training would qualify as technical training. Hours of training provided on-site by a vendor or other outside source would be captured as technical training. Explain technical training in the remarks section of the MMR. Mandatory non-technical training for military and civilian personnel will be entered as duty absence.
- (9) Supervisory hours are man-hours expended by direct labor personnel performing supervisory functions. Do not enter supervisory man-hours expended by indirect labor personnel. Direct labor personnel involvement in supervisory functions should be held to

a minimum in maintenance activities with assigned supervisory personnel. An exception might be when a junior NCO is tasked to fill in as NCOIC when the assigned shop NCOIC is absent on leave or pass. Being a team leader is not considered to be a supervisory function.

- (10) Travel-time hours are direct labor man-hours expended traveling to and from scheduled and unscheduled maintenance visits. Charge travel-times of 0.3 hour or less to the work in progress. On the MMR, enter as travel-time only travel hours that exceed .3 of an hour one-way. TDY for the purpose of servicing satellite activities will involve travel. For those satellites more distant than 0.3 of an hour of travel time, collect the direct labor manhours expended to perform the travel to and from the satellites as travel-time. There will be hours of travel to the remote work site, hours of work accumulated on work orders at the work site, and travel back to the home station.
- c. Personnel utilization is a measurement of management excellence and indicates how efficiently and effectively the work center's direct labor assets are used. The utilization rate is computed by dividing the charged hours by the hours available for maintenance. The USAMEDCOM has established an acceptable range for the utilization of personnel between 95 and 100%. The maintenance manager will explain utilization percentages above 100% or below 95% on the MMR.

Note: Hours Available for Work are those hours remaining after Non-Duty Absence and Duty Absence hours are subtracted from Total Hours. Hours Available for Maintenance are those hours remaining after Admin/Support, Technical Training, Supervisory Hours, and Travel Hours are subtracted from Hours Available for Work.

- d. The blocks labeled Authenticating Officer should be signed by the Chief, Logistics. The senior maintenance manager present for duty should sign the blocks labeled Maintenance Manager. Your MMR is due at USAMEDCOM within 5 working days of your end-of-month cycle. Include your DMLSS Monthly Timesheet with your MMR.
- e.Adding remarks to page 3 of the MMR is extremely important. The maintenance manager will use page 3 to document unusual entries or changes that appeared on the MMR or the DMLSS Monthly Timesheet. Maintenance managers will explain completion rates for scheduled services which fall below the USAMEDCOM minimum acceptable performance level. Managers will explain all unscheduled work orders in assigned status over 60 days and scheduled work orders in assigned status over 30 days. Identify personnel departing and arriving each month. Managers will explain and/or provide status of prior month MMR's unable to locate (UL) equipment. Information in the remarks section is of great value when, at a later date, the manager needs to explain or justify data appearing on an MMR. Detailed remarks enhance the usefulness of the MMR to the manager in evaluating the operation of the maintenance activity. If space on the MMR is insufficient, you may attach additional remarks using plain paper.

6-9. MANAGEMENT OF NON-ARMY-OWNED MEDICAL EQUIPMENT

- a. Army Medical Department Facilities uses many items of non-Army-owned medical equipment in the care, diagnosis, and treatment of patients as well as in performing research. This includes, but is not limited to, medical and laboratory equipment that is leased, rented, loaned, provided on a reagent contract, or identified as cost per test equipment. The management of these categories of medical equipment presents a unique challenge to the medical maintenance manager. Compliance with the Joint Commission, the College of American Pathologists, and other accrediting organizations is a significant part of that challenge.
- b. To ensure compliance with requirements from accrediting organizations, regulatory guidance, and other standards, maintenance managers must be involved in all aspects of life cycle management for non-Army-owned medical and laboratory equipment used within the activity.

- c. Chiefs, Logistics/Directors of Logistics will ensure that:
- (1) The maintenance activity is involved in all phases of the acquisition process for non-Army-owned medical equipment.
- (2) A PWS identifies who is responsible for the repair and/or, performance of scheduled services for the equipment.
- (3) The PWS includes the requirement for comprehensive reports from the vendor's representative for the services performed on this equipment.
- (4) Regardless of ownership, each item of medical equipment received by an activity is technically inspected by medical maintenance personnel prior to release for use in the diagnosis and/or care of patients or for research use.
- (5) Medical and laboratory equipment items that require a documented scheduled service are picked up on the activity's property book and identified as an item requiring maintenance.
- (6) The equipment is scheduled for any required services using the authorized automated maintenance management system.
- (7) It is USAMEDCOM policy that all medical equipment, regardless of source, will be included in the maintenance management program. The activity safety committee may approve extended maintenance intervals for selected items of medical equipment after a risk assessment performed by the maintenance manager demonstrates that it is safe to do so.
- d. Formulating the program for maintaining non-Army-owned medical and laboratory equipment you should keep the following guidelines in mind:
- (1) The organization will have a management plan that addresses medical equipment. The process for selecting and acquiring medical equipment is a part of this plan.
 - (2) The organization maintains documentation of:
- (a) A current, accurate, and separate inventory of all equipment in the medical equipment management program, regardless of ownership.
- (b) Performance testing and safety testing of all equipment included the management program prior to initial use and periodically thereafter. An equipment testing time frame longer than 12 months may be justified based on previous experience, risk assessment, and safety committee approval.
- (c) Performance of scheduled services according to a schedule based on current organizational experience and ongoing monitoring and evaluation.
- e. The PWS for contract/purchase requests for nongovernment-owned medical and laboratory equipment might not list a requirement for the performance of periodic scheduled services. In some instances, the vendor's service representative may state that no periodic scheduled services are required on a specific item of medical equipment because all functions are verified each time that the medical equipment is repaired. For those items of nongovernment-owned equipment, for which no scheduled services are identified, the following procedure should be used by the maintenance manager:
- (1) Identify those items of nongovernment-owned medical and laboratory equipment for which no scheduled services have been identified or contracted.
- (2) Establish scheduled preventive maintenance, electrical safety testing, and calibration/verification/certification services for the equipment. Establish base dates for these equipment items in the automated maintenance management data base. Use the scheduled services already assigned to like items of equipment as a guide.
 - f. The maintenance manager will:
- (1) Inform the supervisors of the equipment operators that the maintenance activity requires copies of all completed service reports provided by equipment manufacturer/vendor service representatives. Equipment operators and their supervisors should not contact vendors for equipment services unless appointed as Contracting Officer Representatives.
- (2) Ensure that upon receipt of a vendor's service report, the completed service is recorded in the automated data base.
- (3) Adjust the scheduled services base date forward one-year. If the manufacturer has recommended a different interval for the performance of scheduled services, use the most stringent interval.

(4) Ensure that the DD Form 2163 (Medical Equipment Verification/Certification) is attached or updated to serve as a visual indicator of the date the next service is due. The DD Form 2163 may be updated by the vendor service representative or by the activity maintenance personnel.

6-10. RADIATION PROTECTION PROGRAM FILES

- a. The permanent Radiation Protection Program Files (RPPF) will be established IAW AR 25-400-2 [The Army Record Information Management System (ARIMS)] using file number 750-8i. The RPPF are mandated by provisions of 21 CFR, subchapter J; TB MED 521; and TB MED 750-1. A separate RPPF will be initiated and maintained for each certified x-ray unit/system (medical, dental or veterinary) owned by a USAMEDCOM activity. Six-part folders are recommended but not required to contain the RPPF. At a minimum, each RPPF must contain the following documents:
- (1) Initial acceptance inspection package (for locally purchased x-ray units, a copy of the acceptance work order meets the requirement for an acceptance package).
- (2) The owner's copy of all manual or automated FDA Forms 2579, submitted to the Food and Drug Administration.
- (3) The latest DD Form 2164 with attached list of TMDE used to perform Calibration/Verification/Certification citing manufacturer, model number, serial number and date of calibration expiration of the TMDE.
 - (4) Copy of the initial radiation survey and most recent radiation survey.
 - (5) Current copy of the applicable automated maintenance history.
 - (6) All work orders generated subsequent to the date of the maintenance history.
- (7) Copies of all forms generated when an x-ray unit/system is disposed of through DRMO.
- (8) Copy of the DMLSS work order used to TI the x-ray unit/system for disposal or trade-in.
- (9) Copy of change of custody document for x-ray unit/system traded in to a manufacturer against the purchase of a new x-ray unit/system.

Note: The Form FDA 2579 must be completed and forwarded to the FDA within 15 days of the installation of x-ray equipment. If the x-ray equipment is installed by contractor personnel, the contractor must furnish you the original of the owner's (pink) copy of the Form FDA 2579 (or a paper copy of the electronic form transmitted to FDA) within 15 days. If the x-ray equipment is installed by MTF personnel, the installer must submit the FDA Form 2579 to the FDA and maintain the installer's (blue) copy in his/her personnel file for five years.

- b. The individual RPPF may be used as the warranty and/or contract file for each x-ray unit/system. If used as a warranty file, copies of all purchase requests and shipping documents should be in the RPPF if available. If used as the contract file for the x-ray unit/system, a copy of the annual service contract, if applicable, should be in the RPPF. If an x-ray unit/system is serviced by a contractor, copies of all contractor service reports should be placed in the RPPF.
- c. The Command Logistics Review Team (CLRT) continues to find deficiencies in the RPPF. The primary problems are missing documents, incomplete documents, and/or outdated documents:
 - (1) The FDA Forms 2579 incorrectly filled out or missing.
 - (2) The DD Form 2164 not signed by BES performing calibration.
 - (3) Failure to attach list of TMDE to DD Forms 2164.
 - (4) Calibration due date of TMDE listed instead of expiration date of calibration
 - (5) Missing initial and latest radiation surveys.
- (6) Current radiation surveys not posted to maintenance history using appropriate procedures.

- (7) Outdated maintenance histories.
- (8) Missing DRMO turn-in documents or contractor trade-in document.
- (9) Destruction dates for files not correctly annotated to the file folder label.
- d. Whenever any of the required documents is missing from an RPPF, the Maintenance Manager will make every effort to locate the missing documents. The Maintenance Manager will place an explanatory, signed memorandum in the appropriate RPPF to account for the documents not located. For missing radiation protection surveys, contact the Radiation Protection Officer. If an FDA Form 2579 is missing, contact the vendor who installed the x-ray unit/system. If no FDA Form 2579 can be located, the maintenance manager will initiate a duplicate form in accordance with instructions in *TB MED 750-1*.
- e. If the x-ray unit/system is laterally transferred, the entire RPPF will be sent to the receiving activity. If the x-ray unit/system is sent to DRMO or traded-in toward the acquisition of a new x-ray unit/system, the RPPF must be retained in the current file area (CFA) for a period of five years. The file folder label of a unit/system turned-in to DRMO or traded-in to a vendor should be annotated "Destroy in CFA on... (insert a date that is five years forward from the date of acceptance by DRMO or acceptance by an equipment manufacturer as a trade-in)".

6-11. REPAIR PARTS MANAGEMENT

- a. Commanders of USAMEDCOM activities with organic medical equipment maintenance capability may authorize a limited stock of repair parts (shop stock) and bench stock to ensure expeditious accomplishment of the assigned maintenance mission. The activity commander or his designee must approve and sign the shop stock listing semi-annually. The senior maintenance manager must approve and sign the bench stock listing semiannually.
- b. All USAMEDCOM maintenance activities must use the DMLSS to manage shop stock and bench stock. The purchase of shop stock or bench stock will be cataloged in the DMLSS. When entering bench stock items into the DMLSS data base, prefix the location code for each item with BS for bench stock.
- c. Shop stock will be inventoried quarterly. Results of the inventory will be documented and retained until the next scheduled inventory. Bench stock will be reviewed semiannually. Results of the review will be documented and retained until the next scheduled review.

6-12. EQUIPMENT UNABLE TO LOCATE (UL) FOR SCHEDULED SERVICES

- a. Medical equipment that cannot be located by medical maintenance personnel for the performance of scheduled services presents a potential hazard to patients and staff. Additionally, failure to periodically service medical equipment could result in adverse findings by the Joint Commission (JC).
- b. Asset visibility and medical equipment maintenance are command responsibilities; as such the following procedures apply:
- (1) Maintenance Managers will provide equipment custodians with a list of equipment scheduled for maintenance services prior to the beginning of each month.
- (2) Equipment custodians will identify the location of all equipment listed to ensure that equipment is available for maintenance services.
- (3) Maintenance personnel will make a reasonable effort to locate and service all equipment on the list of equipment requiring scheduled services.
- (4) Maintenance Managers must ensure the equipment custodian (or the authority having jurisdiction of the department/clinic/activity) is briefed and provided a copy of the list

of completed and not completed maintenance services with a suspense date to locate the equipment, based on guidance published in the facility's Commander's Maintenance Directive (MEDCEN, MEDDAC, *Clinic Reg. 750-1*). If the equipment has not been turned in to maintenance by the established suspense date, notify the property manager, in writing, of the discovery of loss. *AR 735-5* requires that a Financial Liability Investigation for Property Loss (FLIPL) be initiated within 15 days of discovery of loss.

- (5) On the first working day of each month Maintenance Managers will provide a list of all equipment items not located for service to the Property Book Officer (PBO). This list will indicate how long the equipment has been identified as unable to locate.
- (6) Retain the scheduled service work order(s) with the UL status until the equipment is located or until a FLIPL is initiated and the item is dropped from property accountability. Upon initiation of a FLIPL, the scheduled work orders may be cancelled. Annotate page 3 of your MMR with an explanation of the cancellation(s). Do not use the 'Failed' status when dealing with UL scheduled services. Report all UL equipment items to the Environment of Care Committee/Safety Committee. Also, explain and/or provide status of prior month UL equipment items on your MMR's.
- (7) If the equipment is located as a result of the FLIPL, perform all required scheduled maintenance services and return the equipment to the equipment custodian. Enter the completed scheduled services data into the DMLSS.

6-13. CANCELLATION OF SCHEDULED WORK ORDERS

- a. Only a limited number of valid reasons exist for a maintenance manager to cancel scheduled maintenance work orders.
- (1) The medical equipment item has been turned-in to the PBO as excess to the activity and is on the excess hand receipt.
- (2) The medical equipment item is in administrative storage due to renovation, mission change, etc.
- (3) The medical equipment item was erroneously scheduled for a service (i.e. the item was scheduled for a calibration when none was required).
- (4) The medical equipment item is listed on a FLIPL and is being dropped from property accountability.
- b. Currently, the DMLSS Maintenance Management Report (MMR) lumps all cancelled services together so it is impossible to tell from the report what services were cancelled.
- c. In the remarks section on page 3 of the MMR, or on an attached sheet of paper, the maintenance manager will list the scheduled service work orders that were cancelled by action (INSP, PM, CL, SPR) and the reason for the cancellation. Do not make changes to the number of scheduled or completed scheduled work orders listed on your MMR.
- d. Upon receipt of your MMR at MEDCOM, these cancellations will be reviewed. If the cancellations were for one of the valid reasons listed above, they may be credited to your completed scheduled services reported on your MMR.

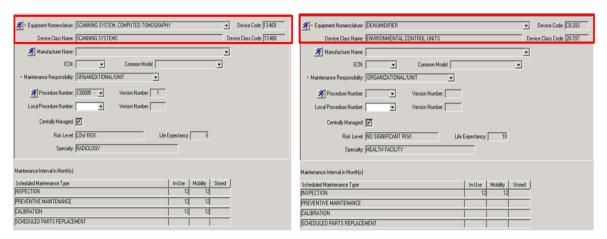
6-14. ESTABLISHING MEDICAL EQUIPMENT MAINTENANCE RECORDS

- a. When establishing the maintenance record for medical equipment in the DMLSS, all activities will:
- (1) Use Centrally Managed* device information to identify and manage medical devices within the system.

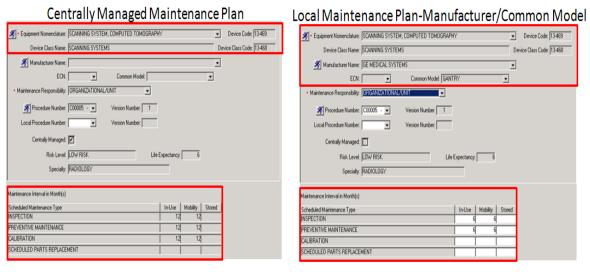
*Centrally Managed is:

- (a) The ECRI Universal Medical Device Nomenclature System (UMDNS) that uses a five digit numeric device code and related nomenclature.
 - Example: 13469 SCANNING SYSTEM, COMPUTED TOMOGRAPHY

- (b) The DMLSS assigned five digit alpha numeric device code and related nomenclature.
 - Example: C0203 DEHUMIDIFIER



- (2) Use DMLSS Centrally Managed maintenance plans as the primary Device/Equipment Nomenclature Level minimum maintenance standard. Always perform maintenance in accordance with Original Equipment Manufacturer (OEM) guidance.
- a) Use the following guidance if the Centrally Managed maintenance plan does not comply with OEM guidance:
- 1) Create a Local Maintenance plan using the Centrally Managed* device information at the following levels:
 - Manufacturer and Common Model Level
 - Individual Equipment Control Number (ECN) Level
- b) Utilize the business rules of making the standard more stringent for safety/failure rate reductions and/or submit recommendations to reduce unwarranted Medical Equipment Life Cycle Management (MELCM) costs. See Tables following this paragraph.



- (3) Submit recommended Centrally Managed device information changes and request guidance/approval for the use of Locally created device information through the following:
- a) Designated Regional Medical Command (RMC), Assistant Chief of Staff for Logistics (ACSLOG) ETM3 Lead. RMC ETM3 Leads will establish processes to monitor, send, and receive device information recommendations for their activities to higher.
- b) Medical Command (MEDCOM), Assistant Chief of Staff for Logistics (ACSLOG) Operations Management Division (OMD), ETM3 Lead. MEDCOM ETM3 Lead will enforce policy and provide guidance/approval through RMCs and the Command Logistics Review Program (CLRP).

CHAPTER 7. ENVIRONMENTAL SERVICES

7-1. ENVIRONMENTAL SERVICES MANAGEMENT - SCOPE

- a. The scope of Environmental Services (ES) management in the HCA encompasses four core functions:
 - Housekeeping Services
 - Textile Care Services (Laundry, Linen Management and Distribution)
 - Regulated Medical Waste Management
 - Transportation Coordination
- b. Procedural Guidance. The current editions of following publications will be maintained in a central library and readily accessible: AR 40-61; AR 40-5; AR 58-1; AR 210-130; SB 8-75-11; MEDCOM Regulation 40-35; 29 CFR 1910.1030; American National Standards Institute ANSI/AAMI ST65:2008, Processing of Reusable Surgical Textiles for Use in Health Care Facilities, the JC Accreditation Manual for Health Care Organizations, and AHA / ASHES: Practice Guide for Health Care Environmental Cleaning.
- c. Reporting Procedures. MEDCOM HCAs will report key performance data using the USAMEDCOM Environmental Service Management Information System (ESMIS) at https://medlogspt.army.mil website.
 - (1) MEDCOM HCAs will report the following performance data:
 - (a) Facilities: Total housekeeping square feet.
 - (b) Housekeeping:
- 1) Contractor, Contract number, Contract cost by service type, Contract start and end dates.
 - 2) Quality Assurance inspections programmed (based on normal sampling
 - 3) Quality Assurance inspections actually performed.
- 4) Direct labor hours expended by the Contractor in the performance of housekeeping services (linen distribution labor hours, if applicable, are not reported under this category).
 - (c) Laundry:
- 1) Contractor, Contract number, Contract price, Price/lbs, Contract start and end dates.
 - 2) Monthly invoiced cost, pounds cleaned.
 - 3) Quality assurance inspections programmed (based on normal sampling

levels).

levels).

- 4) Quality assurance inspections actually performed.
- (d) Regulated Medical Waste:
 - 1) Contract number, Contract start and end dates.
 - 2) Invoiced cost, Containers processed, Pounds processed.
 - 3) Quality assurance inspections programmed (100% inspection).
 - 4) Quality assurance inspections actually performed.
- (2) Input Facilities information when change occurs. Contract data is entered within 10 days of award or exercise of option year.
- (3) Input monthly performance data no later than the 10th day of the following month.

7-2. MANAGEMENT OF HEALTH CARE TEXTILE CARE SERVICES

- a. Textile Accounting: Government owned textiles are accounted for on DA Form 1296 (Stock Accounting Record) or automated equivalent. Automated records must provide for the recording of the beginning balance, recording increase transactions, recording decrease transactions and ending balance. Accounting records must always be kept up to date. Current and accurate postings will be made so that the records always show the true balance of stock. Transactions showing gains or losses will be posted to the records within 3 workdays after receipt. Records having delinquent postings are of little value for controlling levels or gathering statistics. When using DA Form 1296 to account for Government-owned textiles the following procedures apply:
- (1) A DA Form 1296 is used to record all transactions for a single textile item. File DA Form 1296 in visible file cabinets. File alphabetically by item description. Make all entries in ink. The required entries on the DA Form 1296 are as follows:

(a). Stock number block. STOCK NUMBER Gown, Patient Exam 6532-00-186-6696 scc PAR = 658 Enter the item description and national stock number (NSN), DATE **DEMAND** vendor's catalog number, or DATE DODAAC LOSS BALANCE **GAIN** other identifying number used SERIAL RECUR to identify the item. 743 BALANCE BROUGHT FORWARD 8032 (b). Date column. Enter the 8044 26 チュチ Julian date of each posting. 7009 8012 8050 48 765 7012 (c). Balance brought forward. Enter the date and balance 8235 8235 31 734 found in the balance carried 7023 forward entry on the previous 8333 2334 12 722 7011 9087 (d). Date/serial column. 679 9093 43 Enter the voucher number 7001 9123 28 651 9130 7015 (e). Gain column. Post receipts, turn-ins, adjustments, and any other transactions that increase the balance as a gain. (f). Loss column. Post issues, shipments, adjustments, and any other transactions that decrease the balance as a loss. (g). Balance column. Enter the balance after the previous balance has been increased or SUMMARY OF DEMANDS decreased by the posting. MONTH (h). Balance carried forward. RECUR Enter the date and balance to be entered in the balance NON-RECUR brought forward entry on the STOCK ACCOUNTING RECORD next form. APD PE v1 00 FOR USE OF THIS FORM, SEE DA PAM 710-2-2. THE PROPONENT AGENCY IS ODCSLOG.

Figure 7-1. DA Form 1296

Edition of Aug 55 is obsolete.

DA FORM 1296, JAN 1982

All transactions entered on DA Form 1296 must have a hard copy document with a voucher number recorded on the document.

- (2) Voucher documents are used to support all entries on the DA Form 1296 or automated equivalent. The voucher is evidence of a transaction. Documents processed as adjustments, issues, shipments, turn-ins, or receipts are vouchers. Hard copy documents with signatures will be maintained for receipt, issue, turn in and balance adjustment transactions. Voucher documents are held for two years and then destroyed.
- (3) DA Form 2064 (Document Register for Supply Actions) or automated equivalent is the source for recording all voucher numbers entered on DA Form 1296. Instructions for preparing DA Form 2064 are contained in DA Pamphlet 710-2-1. A sample document register is provided below. Automated equivalent applications will have the same data elements as the DA Form 2064. Each voucher will be recorded immediately after initiation so that the register is current. Voucher register entries will be made in indelible ink. DA Form 2064 is maintained by calendar or fiscal year.

DOCUMENT REGISTER FOR SUPPLY ACTIONS For use of this form, see DA PAM 710-2-1. The proponent agency is DCS, G-4.		ELEMENT KEEPING THE REGISTER Linen Service HQ, USAMEDCOM				DOD ACTIVITY ADDRESS CODE W45GCM			UNIT IDENTIFICAT	TION CODE	PAGE NUMBER		
DOCUMENT DATE a	SERIAL b	DOCUMENT SENT TO	STOCK NUMBER d	NOUN e	REQUEST FOR f	PD g	INITIALS	REQUEST i	QUANTITY REC'D/ TURN-IN j	DUE IN	DATE FOLLOW-UP DUE l	DATE COMPLETED m	REMARKS n
9161	7000	IMPC	7210-00-717-2000	Sheet, Bed, Cotton		12		96	96			9181	
9161	7001	IMPC	6532-00-631- 7 25 7	Píllowcase		12		48	48			9181	
9176	7000	DRMO	6532-00-299-9628	Trousers, OR, sml					23			9176	
9176	7001	DRMO	6532-00-299-9629	Trousers, OR, med					15			9176	
9176	7002	DRMO	6532-00-299-9630	Trousers, OR, lrg					30			9176	
9176	7003	DRMO	6532-00-299-9631	Trousers, OR, Xlrg					11			9176	
9185	7000	Finance	6532-00-165-6607	S/C					3			9185	
9248	7000	LMC	6532-01-458-6602	IAR					4 <i>7</i>			9276	
9253	7000	IMPC	6532-01-058-2625	Gown, OR		12		24					
9258	7001	IMPC	6532-00-296-5924	undershirt, Infant		12		240					
9258	7003	IMPC	6532-00-186-6696	Gown, Patient Exam		12		96					
9258	7004	IMPC	6532-01-469-3214	Shírt, Opert, med		12		7 2					
9258	7005	IMPC	6532-01-469-3211	Shírt, Opert. Lrg		12		60					
9258	7006	IMPC	7210-00-718-8325	Washcloth		12		108					

DA FORM 2064, JAN 82

EDITION OF SEP 65 IS OBSOLETE.

APD V2.01

Figure 7-2. DA Form 2064

- b. Textile Stockage: Textile stockage levels are referred to as "par". Par is the quantity of each textile item needed in circulation for a 24-hour period. One par level (24-hour supply) is the cumulative quantity of each item of linen found in the following stages of the textile service cycle:
 - In use
 - Soiled linen bag
 - Transport to the laundry
 - Laundry processing
 - Transport to the HCA
 - Clean linen storage area
 - Cart or customer storage unit
 - Safety level (Inventory replacement for torn, stained, or "lost" linen)
- (1) Par Level Management. Par levels vary and must be adjusted regularly in order to remain an effective tool in the overall textile services program. Conduct a review of the circulating inventory par levels semi-annually. Perform a linen usage study prior to the review. The usage study consists of collecting piece counts of linen issued to customers over at least 30 days. The following formula is used to determine the circulating inventory par level:

Average Daily Usage X Par Level Days X Safety Stock (Safety Stock Factor - 1.25) = Circulating Inventory Par Level

(2) The number of par level days circulating in the inventory are calculated as follows:

Inventory Record Balance / Average Daily Usage = Par Level Days

- (3) Circulating inventory par levels are recorded on DA Form 1296 in pencil.
- c. Customer Textile Stockage Levels:
- (1) Economic stockage levels are established for each customer's location based on type of activity, nature of patients, linen service delivery schedules safety levels and beds occupied. This level will constitute the maximum quantity stocked by the customer.
- (2) Customers will coordinate established levels with the linen management officer for approval.
- (3) Customer linen usage is periodically reviewed, and patterns of inappropriate use are corrected.
- d. Textile Handling, Storage and Distribution: Textiles handling, storage and distribution shall comply with the standards of the American National Standard Institute/Association for the Advancement of Medical Instrumentation ANSI/AAMI ST65: 2008 publication.
- (1) Clean textiles are stored at least 8 inches from the floor on solid shelving, at least 18 inches from the ceiling, and at least 2 inches from outside walls.
- (2) Clean linen is delivered to the user in a manner that minimizes microbial contamination from surface contact or airborne deposition.
- (3) Collection and processing of soiled linen is performed in accordance with the OSHA Blood-borne Pathogens standards. Written procedures are developed for laundry cart cleaning and disinfection
 - (4) Soiled Linen is transported in closed containers.
- e. Textile Weight Management: The primary reason for weighting linen is to verify the poundage for which the HCA will be invoiced. Another reason for weighting the linen is to assess whether or not the HCA is experiencing losses from the laundry. The incoming and outgoing weights of linen sent to the laundry must be documented for each pick-up and delivery. The following daily weights form can be used for documenting weights and losses

			FT Home Hea	Ith Care Activity						
Daily Weights				Daily Weights						
Month:				Month:						
		Clean	Soiled			Clean	Soiled			
Week 1	SUN			Week 1	SUN					
	MON	3,175	3,406		MON					
	TUE	3,156	3,357		TUE					
	WED	3,147	3,359		WED					
	THU	3,129	3,387		THU					
	FRI	3,102	3,324		FRI					
	SAT				SAT					
TOT	ALS	15,709	16,833	TOT	ALS					
Week 2	SUN			Week 2	SUN					
	MON	3,160	3,345		MON					
	TUE	3,202	3,560		TUE					
	WED	3,125	3,349		WED					
	THU	3,138	3,524		THU					
	FRI	3,200	3,460		FRI					
	SAT	45.005	47.000		SAT					
TOT	ALS	15,825	17,238	TOT	ALS					
Mook 2	CLIN			Wook 2	CLINI					
Week 3	SUN MON	2.002	3,305	Week 3	SUN					
	TUE	3,082 3,156	3,346		MON TUE					
	WED	3,147	3,340		WED					
	THU	3,160	3,336		THU					
	FRI	3,202	3,402		FRI					
	SAT	3,202	3,402		SAT					
TOT		15,747	16,758	TOT	TOTALS					
101	/\LS	13,747	10,730	101	/ LO					
Week 4	SUN			Week 4	SUN					
	MON	3,175	3,368		MON					
	TUE	3,156	3,425		TUE					
	WED	3,147	3,369		WED					
	THU	3,129	3,387		THU					
	FRI	3,025	3,324		FRI					
	SAT	·			SAT					
TOTALS		15,632	16,873	TOT	ALS					
Week 5	SUN			Week 5	SUN					
	MON	3,175	3,406		MON					
	TUE	3,156	3,357		TUE					
	WED				WED					
	THU				THU					
	FRI				FRI					
	SAT				SAT					
TOT		6,331	6,763	TOT						
MONTH TOTAL		69,244	74,465	MONTH	TOTAL					

Figure 7-3. Sample Daily Weights Form

(1) This system provides for a continuing audit by comparing the weight of linen sent to the laundry to the weight of the linen received from the laundry. The clean to soiled ratio variance is computed as follows:

(3) Applying this formula to the above figures would result in this:

Soiled pounds minus clean pounds

Clean pounds

X 100 = clean to soiled ratio variance

- (4) Perform causative research when the monthly clean to soiled ratio variance exceeds the 8% standard in *AR 40-61*. Document the results of the causative research on a memorandum for record. When the causative research indicates losses are occurring at the laundry, provide a copy of the Memorandum for Record, the daily weights form, delivery and pick-up tickets and Contract Deficiency Report to the contracting officer for resolution.
- (5) File completed daily weights forms, delivery and pick-up tickets, and causative research documentation with the laundry contract files maintained by the COR.
- f. Textile Disposal: Government owned linen which cannot be repaired or reconditioned economically will be classified as salvage. Local procedures will provide standards for linen items and inspection and classification procedures. Persons authorized to classify linen as not economically repairable or reconditioned will be designated by duty title in local procedures. Salvage linen may be disposed of as follows:
- (1) By turn-in to the Defense Reutilization and Marketing Office (DRMO) using established procedures.
- (2) By conversion of salvaged linen to rags (dyed). Each item converted to rags will be listed on DA Form 3161, request for Issue or Turn-in, which is then assigned a voucher number from the DA Form 2064. A disinterested officer appointed on orders by the commander to certify that salvageable Government-owned textiles are converted to rags. The disinterested officer will make the following certification on the DA Form 3161.
- "I certify that all items listed hereon were determined to be uneconomically repairable, and are to be converted to rags. Adjustments to the accounting records and termination of accountability for items/quantities listed are authorized."
- (3) The disinterested officer and linen management officer will sign the DA Form 3161, which will be used to adjust the accounting records.
 - (4) Adjust the accounting records to record the disposition of all linen.
- (5) Close the DA Form 2064 entry and file the document in the supporting voucher files.
- g. Textile Inventories: Conduct linen inventories no less than annually. It is recommended that inventories be conducted on a semi-annual basis to properly monitor changes in the linen system. A physical inventory will help the linen management officer determine if the HCA has an adequate supply of linen in circulation and plan future purchases accordingly. It can also help locate dead linen stock, due to overstocking and/or hoarding, and inject it back into circulation. The Linen Management Officer announces the exact date and time for the inventory.
 - (1) Steps to follow for performing a linen inventory:
- (a) **Identify all linen using areas and products** to be counted and generate inventory forms. If you are using a computerized linen management program, customized inventory forms should be available.
- (b) **Preparation and Scheduling**. It's entirely possible to schedule an inventory during regular working hours as long as you minimize the "hardship factor." There's a greater chance of getting more cooperation from people and access to as many areas as possible. Mondays should generally be avoided because they tend to be heavy linen delivery days. Doing an inventory off-hours can bring up issues of overtime and conflicting schedules. Also, certain areas will be locked at night and the people who normally provide access to these areas won't be back until morning.

- (c) **Public Relations.** Make sure your staff and your customers are aware of the importance of conducting accurate inventories. A memo should be sent to all linen users in advance of the inventory to prepare all personnel for the inventory (sample memo included at the end of this chapter). It seems like a lot of work in the beginning, but the results will be worthwhile. Stress that problems which may potentially affect their productivity can be avoided linen shortages, etc.
- (d) **Conduct an Inventory In-Service** for those persons who have been assigned to count. The in-service is a good time to distribute the inventory forms, explain the inventory procedures, review product terminology and exactly what should be counted and answer questions. Reference Figure 7-4, SAMPLE MEMORANDUM (Inventory Announcement), on page 7-11 of this chapter.
- (e) Conduct the Inventory by linen using area. Allow two to three hours for all areas to complete the count. Inventory in the laundry will take 24 to 48 hours to complete as linen is processed and counted when clean. It is advantages to walk the facility during the inventory to be certain everyone is counting. Be sure all forms are returned by the specified deadline and review each form for accuracy.
- (f) **Generate the Results.** Compile the inventory information. If you have a computerized linen management system, input the inventory information and run the appropriate reports.
- (2) Prepare DA Form 444, Inventory Adjustment Report, or automated equivalent for Government owned- textiles to record results of the inventory and document inventory gains and losses to the accounting records.
- (a) Assign a voucher number to the DA Form 444 or automated system form from the DA Form 2064.
- (b) Causative research will be performed on all lines showing losses in excess of ten percent of the line's total dollar inventory. If appropriate, a financial liability investigation of loss will be initiated and an investigation conducted if there are significant loses (of total or individual items) that warrant further investigation. Applicable guidance is provided in *AR 735-5*.
- (3) Inventory results for Government owned textiles are reported through the LMC to the Commander for appropriate action and approval. The LMC will review the inventory results and provide comments and recommendations to the Commander for improving linen management as necessary.
- (4) Adjust the accounting records to record the inventory results [see paragraph g(1)(d), above].
- (5) Close the DA Form 2064 entry and file the document in the supporting voucher file.
- h. Textile Security: An effective security program will reduce linen losses and becomes the most important tool for lowering cost and improving linen service. To begin, all clean linen storage areas and soiled linen collection areas should be locked. Here are several other practical points.
- (1) Clean linen service carts on the patient floors should be located where they can be observed at all times, have covers, be stocked at a minimum par level, and be removed from the hallway during visiting hours.
- (2) Make sure all linen is visibly marked with the hospital's logo. This acts as a deterrent and gives the hospital a way of identifying its linen from other activities.
- (3) Clean linen rooms on nursing floors should not be marked with signs that identify them. Someone should be designated to be responsible for the key and access to the room. This person should be present when linen is removed during non-service hours.
- (4) Maintain established par level for the clean linen supply room(s). If linen levels are allowed to build up because of reduced census, it communicates a low value attitude that encourages waste, and results in theft and abuse. Return excess linen to central storage.
- (5) Limit by written policy who has permission to wear surgical scrubs and where they can be worn.

(6) Set up an education program that creates a sense of pride and willingness to reduce losses and safeguard property. Never miss an opportunity to speak about laundry and linen at orientations and departmental staff meetings.

Linen security should be structured with the hospital's operation in mind. The same care and concern given to personal valuables should be applied to linen items. The principal is the same and the threat of loss is just as great.

- i. Textiles Serviceability Standards: The textiles the HCA provides its clientele convey a message about the quality of care they can expect to experience in the facility. Textiles can be a powerful medium through which a HCA can communicate either positively or negatively with its clientele. An important goal of textile management is to make this communication one that contributes to improved patient care. Every patient is in intimate contact with sheets, pillow cases, towels, patient gowns and other textile items throughout his/her visit. Each patient's perception of care is directly related to personal comfort and the appearance of these items.
- (a) Serviceability of a textile product in a healthcare environment depends on meeting five major factors or requirements.
- (1) Aesthetic Appeal The degree of pleasantness to the sensory mechanisms of the user, which includes the state of cleanliness, retention of the original color, and physical integrity of the product.
- (2) Comfort The ability to provide the user with freedom from pain and/or discomfort.
- (3) Durability The ability to retain its physical integrity, that is, resistance to mechanical deterioration and flaws such as tears, holes, abraded areas and open seams.
- (4) Performance This deals with what the textile can do; that is, the manner in which or the efficiency with which the product reacts or fulfills its intended purpose.
- (5) Health/Safety/Protection The characteristics of textiles that make them potentially hazardous to humans and/or the environment.

An excellent source for product specifications to develop local requirements with or contract specifications is the Textile Rental Services Association of America's booklet *Purchasing Specifications for Health care Textiles*.

(b) Serviceability also implies fitness for purpose. To apply the fitness-for-use concept to textile products they must be free from stains, material defects (holes, rips, or tears), open seams, loose or hanging threads.

7-3. MANAGEMENT OF HEALTH CARE HOUSEKEEPING SERVICES

- a. Healthcare Housekeeping Performance Work Statement Review. HCAs will develop their follow-on healthcare housekeeping requirements in accordance with the timeline and suspense dates provided below.
- b. The Chief, Environmental Services will submit requirements to the MEDCOM Assistant Chief of Staff for Logistics (ACSLOG), ATTN: ES Program Manager, 18 months prior to the required service start date for review and approval. This action and the below time line is essential to insure adequate time to develop the requirement and perform acquisition and award.
 - c. General Processing Timeline:
- 18 Months Out From Start Date: ACSLOG, ES provides Contract Development Package through RMC to the HCA.
 - 18-13 Months Out: HCA Develops Requirement Package.
- 13 Months Out: ACSLOG, ES approves Requirement Package for submission to Contracting.
 - 12 Months Out: HCA Submits Requirement Package to Contracting for acquisition.
 - 12-4 Months Out: Contracting Office performs acquisition.
 - 3 Months Out: Contracting Office Awards Contract.
 - 3-1 Months out MTF and Contractors transition to new contract

- 0 Months Out: Start Contract Support.
- d. Cleaning Products: The HCA's Infection Control Committee provides written approval, in its meeting minutes, of all cleaning products used by the housekeeping organization. Cleaning products must be approved annually or more often as necessary. The housekeeping organization shall make maximum usage of USDA designated bio-based products without jeopardizing the intended end use or detracting from the overall quality of the work. All bio-based supplies and materials shall be of a type and quality that conform to applicable Federal specifications and standards. Information about this requirement and these products is available at www.biopreferred.gov. Use of hazardous chemicals will be eliminated where practicable in accord with the USAMEDCOM Sustainability Strategy.

7-4. MANAGEMENT OF REGULATED MEDICAL WASTE (RMW)

a. RMW Definition: Waste generated in the diagnosis, treatment, or immunization of human beings or animals which is capable of causing disease or which, if not handled properly, poses a risk to individuals or a community. These wastes may also be called:

Infectious Waste Biohazardous Waste Clinical Waste Biomedical Waste, or simply Medical Waste

Terms may vary from state to state and country to country.

- b. Procedural guidance for the management of RMW is contained in *MEDCOM Regulation 40-35*. The procedures specified in *MEDCOM Regulation 40-35* are mandatory for MEDCOM organizations
- c. The HCA Preventive Medicine Service will assist the Logistics Division in developing local policies and procedures, monitoring the program performance, providing technical advice and planning and providing training.

SAMPLE MEMORANDUM

(INVENTORY ANNOUNCEMENT)

MEMORANDUM FOR All Linen Customers

SUBJECT: Linen Inventory (insert Date & Time)

On **(insert Date & Time)** we will conduct a complete linen inventory. This linen inventory is a vital step in our program to improve the laundry/linen system. The purpose of this memorandum is to outline the steps necessary to manage an effective and efficient inventory.

- 1. During morning report on (insert DATE approximately one week prior to inventory) the staff will be advised that a linen inventory is to be conducted as noted above. At that time, at least one (1) representative should be designated from each nursing unit and clinical area. These individuals will actually conduct the inventory and they will be fully orientated to their duties and responsibilities during an inventory in-service (insert DATE, TIME AND LOCATION).
- 2. Please ask your staff to place all soiled linen in the soiled linen areas by (____insert time____). Linen personnel will remove it shortly thereafter.
- 3. All linen in patient rooms that is not being utilized should be sent with the dirty linen to reduce the amount of linen that needs to be counted.
- 4. The designated representatives must attend the inventory inservice. This in-service should take approximately 15 minutes. When they return from the in-service, they will be fully prepared to conduct the inventory.

Thank you for your cooperation.

Figure 7-4. Sample Inventory Announcement

CHAPTER 8. ARMY MEDICAL FACILITY MANAGEMENT

8-1. PURPOSE

This chapter of the *SB 8-75-11* prescribes OTSG/USAMEDCOM requirements for managing facilities at the medical treatment center or activity level.

8-2. SCOPE

This chapter describes the roles and responsibilities of the facility manager at the installation level. It describes the functions associated with operating, maintaining, repairing, and constructing USAMEDCOM facilities. It is developed as a life cycle (cradle-to-grave) standard for facility management.

- a. Facility Life Cycle Management (FLCM). FLCM is the process of economically managing facility operations, maintenance, repair, and alterations from the time a facility is constructed until it is demolished, in order to maximize productive use of the facility and realize a positive economic return on investment. The execution of FLCM requires that all statutory and headquarters-based financial thresholds be adhered to. Thresholds annotated in this document can change so it is incumbent upon the facility manager to verify the threshold before proceeding with any repair or construction activity.
- b. Investment Strategy. A sound investment and management strategy is essential for the effective allocation of limited financial, personnel and environmental resources necessary for the successful implementation of a facility management program. Elements of the USAMEDCOM Sustainability Strategy, such as the Leadership in Energy and Environmental Design (LEED) requirements will be implemented to ensure this success. In order to gauge the success of the program and ultimately the mission of USAMEDCOM as a world-class health care organization, components of the program must be evaluated against performance indicators that reflect the best in private and governmental health care facility management. This document is the basis for a facility management performance plan.

8-3. APPLICABILITY

This document applies to all MEDCENS, MEDDACs, Health Clinics, and all facility management activities within USAMEDCOM MSCs. These include RMCs, AMEDD Center and School, USAPHC, US Army Dental Command (DENCOM), US Army MRMC, and the Armed Forces Institute of Pathology. It is not limited to only those facilities managed through the Office of the Assistant Secretary of Defense for Health Affairs (ASD/HA) Defense Health Program.

8-4. FACILITIES STRATEGY, VISION, MISSION, OBJECTIVES

- a. Facilities Strategy. USAMEDCOM facilities strategy is to:
- (1) Acquire, locate, size and configure facilities to meet the current USAMEDCOM mission and patient demands as well as ensuring that the future mission of MEDCOM can be accomplished in line with the goals of the MEDCOM Sustainability Strategy.
- (2) Acquire and maintain facilities that provide a quality environment of care. The facilities strategy focuses on sustainment and modernization of facilities, available funding on the right projects, integration and prioritization of maintenance and repair, military construction resources, and establishment of a clear and stable facility investment environment. Key elements of the Facility Strategy include the assessment of existing facilities, the projection of mission and workload demands, and the needs of local commanders. The assessment of

USAMEDCOM facilities is based on a consistent application of the Facility Condition Index (FCI). The projection of mission and workload demands is based upon workload analysis and/or the health care requirements analysis of patient demand.

- b. Vision. The vision of the USAMEDCOM facilities is one of having safe and reliable facilities available when and where needed with capabilities necessary to effectively support OTSG/USAMEDCOM missions.
- c. Mission. The mission of the USAMEDCOM facilities program is to provide, operate and maintain in a cost-effective manner the facilities necessary to support OTSG/USAMEDCOM in both war and peace.

d. Supporting Objectives.

- (1) Required Capabilities. Facilities are structured to provide the right capabilities. Capabilities address such issues as ensuring that facilities are correctly sized to meet the mission and workload demands. The overall inventory of USAMEDCOM facilities will be monitored to insure that it is composed of the correct type of facilities and in the correct numbers to meet mission demands. The facilities will be configured to support the mission (specialty vs. primary care clinics, outpatient facilities vs. inpatient, and appropriate type of laboratory facility). The facilities will be located where they are needed and can best serve the beneficiary population.
- (2) Required Conditions. Facilities are maintained and operated to provide the right conditions. Conditions address the state of the facilities that exist. Facilities will be in compliance with regulatory standards (Joint Commission, American Association for Accreditation of Laboratory Animal Care (AAALAC), etc.), and be safe and reliable. Facilities will also provide quality working conditions for USAMEDCOM personnel. Facilities management staffs will take actions to assure that the property assets are protected from deterioration, thus providing USAMEDCOM personnel with platforms for effective and efficient operations.
- (3) Appropriate Level of Resources. Resources address the funding necessary to acquire, sustain, restore, and modernize both the facilities and the support elements necessary to manage and safely operate USAMEDCOM's facilities.
- (4) IM/IT Systems (IM/ITS) Capabilities. IM/ITS are leveraged to support facility operations. Information addresses the data necessary for management of the facilities, reporting the progress of the strategic plan, the condition of the inventory and the justification for resources.

8-5. FACILITY LIFE-CYCLE INVESTMENT PROGRAM ELEMENTS

- a. General. The facility investment program is defined in accordance with current DOD program elements of Sustainment, Restoration, And Modernization (SRM), cost benefit analyses, and master planning. The SRM program elements must be prioritized to ensure maximum effective use of available resources. They are defined in accordance with *DoD Financial Management Volume 2B*, Chapter 8, as follows:
- (1) Sustainment means the maintenance and repair activities necessary to keep an inventory of facilities in good working order. It includes regularly scheduled adjustments and inspections, preventive maintenance tasks, and emergency response and service calls for minor repairs. It also includes major repairs or replacement of facility components (usually accomplished by contract) expected to occur periodically throughout the life cycle of facilities. This work includes regular roof replacement, refinishing of wall surfaces, repairing and replacement of heating and cooling systems, replacing tile and carpeting, and similar types of work. It does not include environmental compliance costs, facility leases, or other tasks associated with facilities operations (i.e., custodial services, grounds services, waste disposal, and the provision of central utilities).
- (2) Restoration means the restoration of real property to such a condition that it may be used for its designated purpose. Restoration includes repair or replacement work to restore

facilities damaged by inadequate sustainment, excessive age, natural disaster, fire, accident, or other causes

- (3) Modernization means the alteration or replacement of facilities solely to implement new or higher standards, to accommodate new functions, or to replace building components that typically last more than 50 years (such as the framework or foundation).
- b. Cost Benefit Analysis. See Part I, Section E of *MIL-HDBK-1191* for more information regarding life-cycle analysis of facilities.

c. Master Planning.

- (1) General: Master plans should be updated every five years in accordance with AR 210-20. The purpose of the Master Plan is to assess the condition and capabilities of health, dental, veterinary and medical research laboratory facilities, identify current and future facility needs, and recommend strategies for facility development needed to accommodate anticipated growth and/or change in the facility and/or its mission. The Master Plan will provide a guideline to assist in identifying proactive solutions to changing mission requirements, and allows senior leadership an orderly transition plan from current facilities to a future health care delivery environment based on predicted resource needs. The Master plan analysis should include all existing facilities to provide a comprehensive long term plan. This insures that future changes or renovation projects are not only considered individually, but for how they affect the facility as a whole, and enables the organization to match missions with facility capabilities. The master plan should address all the new components under
- AR 210-20 for all the mission requirements. In addition, a department-level facility Master Plan, developed in accordance with the specific medical/dental activity Business Plan, the Multi Service Market, RMC and TriCare Regional Office (TRO) Business Plans, is required to guide the Facility Manager and the Health Facility Planning Agency (HFPA) so that needed facility repairs, upgrades, modifications, restoration, modernization or replacement projects are planned and executed based upon a comprehensive Master Plan. Properly planned, phased, funded, and prioritized, projects supporting the business plan and Master Plan, will provide cost effective and efficient facility solutions to the USAMEDCOM Facility Life Cycle Management program.
- (2) Description: The effort contained in the scope of work will provide the subject facility and USAMEDCOM/HFPA with a Master Plan for department-level space planning correlated with health care analysis and planning. The end result will include a list of prioritized project technical solutions to identified facility and operational space deficiencies with a phased plan of correction, and other required deliverables. These solutions and corresponding quantifiable support will follow the methodology listed below to ensure compatibility with other USAMEDCOM/HFPA master planning products. The Master Planning Scope of Work will outline the process and products required for the Master Planning effort and outlines details, timelines, delivery schedule, required analysis or services and any deliverables associated with those tasks. Requirements for the Scope of Work are detailed below.

(3) Process:

(a) Project Initiation. A master plan update should be scheduled and requested by the effected MTF, either in accordance with a proposed recurring plan, or in response to, or anticipation of, a significant operational impact. Central funding is sometimes available from USAMEDCOM, but Master Plans can also be resourced at lower levels. Once a requirement for a master plan is identified, scheduling and funding should be coordinated with USAMEDCOM and HFPA, which will manage and perform the master planning activities. Once a scope is defined, and support activities are in place, a kick off meeting will be scheduled, including a briefing to the Commander on project goals, assumptions, process and schedule. MTF, regional and local network management will be contacted to obtain, evaluate and validate site specific data such as facility assessments, Statements of Condition, business plans, raw data (population workload, staffing) and other information deemed necessary. Specific site visits will be coordinated directly with HFPA and the local leadership. HFPA will normally attend all site visits and a mutually agreed upon calendar will be coordinated in advance. A number of site visits will be required to develop the identified site-specific deliverables. The following will be the typical minimum number of general tasks and site visits:

Data collection:

- 25%: Project Kickoff Meeting and Health Planning Review.
- 50%: Staffing, Program for Design (PFD), scenarios and concept design options.
- 90%: Final Planning review with test & fit options and draft phasing approach.
- (b) Health Care/Business Analysis. Retrospective and prospective data analysis to identify trends. Different alternatives will be developed based on alternative futures identified by the organization.
- (c) Data Collection. Workload, staffing, and customer base information will be collected and analyzed to help validate any previous business planning efforts. This includes, but is not limited to, validation of the mission statement, business plans, beneficiary population data (MCFAS, user MCFAS and user CHCS), workload data (MEPRS/CHCS), and staffing (TDA or contracted staff). Data collection should also include all existing facilities with their condition based on ISR/VFI reports.
- (d) Demand Analysis. A demand analysis will be developed based on population served, enrollment (into TRICARE Health, TRICARE Dental Plan, and other enrollment programs). Based on this analysis, utilization trends will be projected.
- (e) Planning Scenarios. Based upon this data, provider and staffing requirements, volume thresholds/optimization, and functional alignment options will be established. These options will be based on the various futures identified by the organization.
- (f) Space Requirements Forecast. Based on the scenarios and requirements listed above, the contractor will develop PFDs. These PFDs will demonstrate the space required to meet the planning scenarios and demand analysis.

(4) Site/Facility Analysis:

- (a) Data Collection Facilities. All existing space utilization plans, architectural Computer-Aided Drafting and Design (CADD) or hard copy drawings, site drawings, list of current projects and any facility assessments or deficiency tabulations will be collected. This information will be integrated into the facility planning scenarios
- (b) Facility Planning Scenarios. Based on the Health Care/Business Operations Analysis and the Site/Facility Analysis, a functional facility analysis will be conducted resulting in alternative architectural solutions. Facility planning will be summarized in both narrative and graphic representations.
- (c) Existing conditions. The current space utilization and departmental boundaries of the existing structures will be documented in existing condition Computer-Aided Design/Drawing (CAD).
- (d) Master plan concept. Departmental function alignment options (big-block design) will be developed in narrative and CAD format and will be based on the projected PFD and future health care scenarios. These drawings will be submitted in the interim and final deliverables, but will also be used as a tool to facilitate alternative development with the MTF leadership.
- (e) Plans of correction. Final master plan concept and test-fit design will be developed as the culmination of health care analysis, site/facility assessment and facility planning. The plans of correction will be a comprehensive use/reuse plan for the organization's total infrastructure requirement (all buildings identified in the project specific requirements). The plan will account for facility opportunities and constraints and solutions will comply with all applicable standards and health care codes to include the following: life safety; ADA (Americans with Disabilities Act); Joint Commission; NFPA; OSHA; AAALAC; Council of American Pathologists (CAP); and American Institute of Architects (AIA). Test-fit design will be developed for specific projects identified as the organization's priority. These projects will be categorized based on the Levels of Facility Alteration outlined in paragraph 1-8.1 in the *UFC 4-510-01 (Military Medical Facilities)*. The purpose of the test-fit design includes the following: graphic presentation of how specific functions fit into identified space; precursor to full design or work plan development; and to provide detailed information for cost estimate development.

- (f) Implementation Plan and Cost Estimates. Based on the agreed-upon alternatives, a sequenced phasing of projects will be developed based on funding opportunities and constraints. The implementation plan will detail how an organization can execute the moves, upgrade, renovation and/or replacement objectives outlined in the plans of correction. Phases are intended to reflect functional, engineering and transitional requirements. Project descriptions will contain general scope and cost estimates will be sensitive to the integrated engineering and architectural findings but will also consider different funding options [i.e., Operations & Maintenance (O&M) funds, Host Nation, MILCON and alternative timelines particular to the military].
- (5) Final Reports. Results of all analysis, planning, recommendations, and discussion with regard to the specified deliverables will be documented in a final report, including a separate executive summary. The narrative will be directly keyed to supporting graphics and photography, including supporting digital photographs and graphics (CD-ROMs with CADD drawings). There shall be one combined final report and executive summary for each of the following. Copies of the Reports will be called out in the Project Specific Scope and provided to the following:
 - Subject Facility/Organization
 - RMC (if subject facility/organization is a sub-unit of an RMC)
 - US Army Health Facility Planning Agency, Falls Church, VA
 - US Army USAMEDCOM, Office of the Assistant Chief of Staff for Facilities (ACSFAC), Fort Sam Houston, San Antonio, TX

8-6. ORGANIZATIONAL ALIGNMENT

- a. General. The organizations primarily involved in the administration of facility life-cycle management within the US Army Medical Command are:
 - (1) Facility management component and/or logistics division at the activity level:
 - (2) Facility Director and/or logistics division at the RMC/MSC;
 - (3) US Army Health Facility Planning Agency (HFPA); and
 - (4) Office of the Director ACSFAC at USAMEDCOM Headquarters.
- b. The ACSFAC is the principal staff officer to the USAMEDCOM Commanding General and the Army Surgeon General. ACSFAC is the proponent for USAMEDCOM installation management. ACSFAC interfaces with Army planners, obtains and distributes resources, conveys facility program guidance, policies and priorities, assesses and evaluates facility programs, and takes action to optimize facility investments.
- c. The HFPA is ACSFAC's proponent that directly supports RMCs/MSCs and MTFs in planning, health care construction standards and technology, design and construction facilitation, and project integration of large capital investment projects. HFPA administers the Medical Military Construction program. HFPA is also the designated User Representative for the Office of the Surgeon General, per *AR 415-15*.
- d. RMCs/MSCs are both tactical and operational in mission. Tactical functions have a planning horizon of one to two years. RMCs/MSCs are focused on integration of health care and facility planning and compliance with USAMEDCOM policies and procedures. RMC/MSC facility directors have functions delegated to them by ACSFAC. RMC/MSC facility management functions cover the following areas:
 - (1) Facility assessment and oversight
 - (2) Major Repair and Restoration, Modernization program
 - (3) Medical Military Construction Program
 - (4) Technical assistance
 - (5) Facility management program execution

- e. Facility Management Staffing and Organization (see enclosed proposed structure):
- (1) General. Each MTF, MEDCEN, and research facility shall establish and staff a facility management section proportional to their respective facility. It is required that the section be either a branch established in the logistics division under the C, Logistics, or organized as a Division under Deputy Chief of Administration.
- (2) Facility Management Branch. The Facility Management Branch (FMB) performs functions associated with operating, maintaining, and repairing medical and research facilities. In addition to these core functions, a FMB may also perform a wide range of additional responsibilities to include administration of housekeeping, safety, physical security, transportation, medical equipment programs, etc. This document will not address the staffing or organizational requirements for these additional responsibilities. The organizational elements of a facility management branch can be divided into the following:
 - (a) Management/Administrative
 - (b) Engineering/Technical Support
 - (c) Operations and Maintenance (O&M)
- (d) Contract Administration/Quality Assurance (this position is a contractor in the new RMC structure (see enclosed).
- (3) Management and Administrative Functions. The management/ administrative element coordinate the planning, organizing, staffing, directing, and control of all facilities support. This element consists of a Chief, Facility Management Branch, and a clerk/typist. Functions for this activity include:
- (a) Coordination of planning, organizing, staffing, directing, and controlling facility activities
 - (b) Serving on key committees and boards
 - (c) Administrative approval of projects and programs
 - (d) Oversight of financial programs and budgets
 - (e) Insuring that facilities meet all applicable requirements for accreditation
- (f) Establishing and maintaining liaison with the US Army Installation Director of Public Works (DPW)
 - (g) Personnel administration and training
- (4) Engineering and Technical Support. The engineering/technical support element provides design and engineering services, programming of major construction, space utilization/space management, and technical support. This element usually consists of an engineer, preferably with electrical or mechanical background, and an engineering technician. The Chief, FMB, may assume the responsibilities of this organizational element. Functions for this activity include:
- (a) Manage, track, and monitor engineering work requests, execution, closeout, and warranty issues
 - (b) Energy management and conservation, and monitoring and control systems
 - (c) Implementation of Automated Data Processing support systems for

maintenance, financial, and project management

- (d) Consulting engineering studies and services
- (e) Facility master planning
- (f) Planning and estimating work
- (g) Management of all major repairs: A portion of sustainment and restoration and modernization projects
 - (h) Space utilization/space management
 - (i) Project scope development and design
- (j) Coordination on the design and execution of Military Construction, Army (MCA) projects
 - (k) Management of facility as-built plans

- (I) Document Lessons Learned and provided to ACSFAC/HFPA as appropriate in order to realize improved efficiencies and quality in all phases of health facility planning, design, and construction.
- (5) Operations and Maintenance Function. The operations and maintenance support element manages maintenance and repair to buildings and structures, and supply and storage of tools and spare parts. This administrative portion of this element typically consists of an engineer with experience in facility maintenance, and an engineering support clerk who is responsible for maintaining job order logs, data entry into DMLSS-FM, maintenance of a facility library, and general clerk/typist. The wage-grade element varies widely depending on whether maintenance is performed in-house or under contract. As a minimum, it is recommended that a small team of maintenance workers be assigned directly to the FMB to handle minor maintenance and repairs. Functions for this activity include:
 - (a) Operation and maintenance of utility plants and systems
 - (b) Storage and maintenance of spare parts, materials, and supplies
 - (c) Maintain an up-to-date equipment inventory
 - (d) Coordination of work planning and programming activities
- (e) Cyclical inspections to systematically identify maintenance and repair requirements
- (f) Maintain all critical system records, test reports, and emergency procedure plans
- (g) Develop and maintain a maintenance program that provides a quality of service consistent with best practices to achieve more cost-effective reliability through the implementation of better operations and maintenance practices such as Reliability Centered Maintenance (RCM) to include Predictive Maintenance and Condition Monitoring.
- (h) Monitor, evaluate, and/or analyze maintenance data in order to identify trends and significant deviations so that corrective action can continuously improve reliability, operations, and cost reduction
 - (i) Coordinate maintenance-training activities
- (j) Maintain a library of (or insure access to) all applicable regulations, codes, and standards as needed to comply with applicable sections of this document.
- (6) Contract Administration Function. The contract administration/quality assurance element manages contract activities associated with facilities maintenance and engineering, financial planning, programming, budgeting, execution, accounting, and review. This element typically consists of a contract specialist or resource management analyst, and a facility Quality Assurance Evaluator who is usually an engineering technician with experience in facility maintenance. The Chief, FMB, may assume the contractual and financial duties. Functions for this activity include:
- (a) Management of applicable sections of Inter-Service Support Agreements (ISSA) and MOA with support agencies, such as DPW.
 - (b) Financial oversight of reimbursable accounts.
- (c) Administration of contracts within delegated authorities, including conduct of quality assurance, surveillance/evaluation of contractor performance.
 - (d) Prepare reports required by higher headquarters.
- (7) Job Qualifications and Descriptions. Facility Manager minimum qualifications should be:
- (a) Education: Undergraduate and Graduate Education with a major study in engineering, industrial arts, property management, or business administration.
- (b) Experience: A minimum of 2 years experience in managing a maintenance program for hospitals, medical clinics, or medical research laboratories, or equivalent. Experience should include planning maintenance activities and developing preventive maintenance programs. Conducting surveillance activities over construction and maintenance operations performed by a variety of private contractors, including reviewing project plans and specifications for workability, informing contractors of construction and reporting requirements,

and supervising operations for conformance with project plans. Performing maintenance or construction work, including estimating material and labor costs for a variety of construction or maintenance projects (such as construction or maintenance of brick, frame, structural steel, reinforced concrete, and other type structures ranging from one- or two-story buildings to larger structures), directing actual work operations, and maintaining appropriate contacts with the organization funding the project.

(c) Certification: It is preferred that Facility Managers possess their certification as a Certified Health Facility Manager (CHFM) from the American Hospital Association or obtain it within the first year in their position.

(8) Staffing Guidelines.

- (a) Actual staffing requirements fluctuate based on the needs of the facility, and depend largely on the extent that maintenance is outsourced or contracted out. USAMEDCOM ACSLOG is implementing a template that will be used by the manpower community to identify requirements. However, the following data listed below will generate the necessary detail to further strengthen any requirements not identified in the template.
- (b) Staffing requirements for O&M type work can be accurately based on calculations related to Preventive Maintenance (PM) effort. The number of support personnel (non-O&M) is often based on the number of O&M personnel. Staffing for trade supervisors are based on the total number of tradesmen required. Once staffing requirements have been determined, they can be benchmarked against industry wide standards.
- (c) To determine staffing requirements, an availability factor must be derived. The availability factor is used to determine the actual man-hours that can be applied to O&M work once training, sick leave, vacation time, holidays, and discretionary time is accounted for.
- (d) Non-O&M staffing requirements can be based on roughly 15% of total PM requirements. Staffing organizational arrangements will vary widely depending on the specific needs of the activity.

f. Responsibilities.

(1) HFPA

- (a) Provide Medical Support Commands and Regional Support Commands with annual programming guidance and criteria for development of medical facility projects and programs.
 - (b) Provide Program Analysis and Evaluation for the Medical MILCON Program.
 - (c) Perform Master Plans and special studies for AMEDD facilities
 - (d) Develop planning and justification packages for Medical MILCON Projects.
- (e) Perform clinical and technical reviews of Army medical facility designs (regardless of funding source) for medical functionality.
- (f) Validate work plans IAW DoD medical facility criteria and gain necessary waivers thereto.
- (g) Submit the proposed Army medical facility program to the ASD(HA) Portfolio Planning and Management Division
 - (h) Monitor and analyze medical construction program execution.
 - (i) Manage the Unspecified Minor Medical MILCON program.
- (j) Provide additional assistance in project development, management, criteria evaluation/application, and construction quality assurance as resourcing allows.
 - (k) Manage, in conjunction with ACSFAC, the Transition Project Support program.
- (2) ACSFAC. ACSFAC has the responsibility for management of project support services and the toolbox program. ACSFAC will:
- (a) Identify MSTs to provide the acquisition and engineering/technical support for toolbox and negotiate MOUs.
- (b) Identify and provide scopes of work to MSTs for those services required by FMs support operations and maintenance.
 - (c) Issue and maintain the toolbox manual.

- (d) Provide technical assistance to the FMs using project integrators.
- (e) Coordinate COR duties in support of the contracting officer.
- (f) Provide technical assistance to FMs in preparation of development of work plans and cost estimates.
- (g) Review request for contract services from FMs and forward to Medical Support Team (MST).
 - (3) Facility Managers. FMs will:
 - (a) Develop internal procedures for implementation of toolbox contracts.
- (b) Establish working agreements with the DPW and other host installation support activities for processing work requests and obtaining approval for reimbursable projects.
 - (c) Identify to ACSFAC any additional services desired for inclusion into toolbox.
- (d) Ensure the complete requests for services packages are prepared for processing through the MSTs.
 - (e) Maintain a file of each delivery order issued by the contract POC for the activity.
 - (f) Provide required level contract management of each project.
- (g) Provide the contract POC a receiving report or completion of services statement, as required.
 - (4) DPW Interface. The DPW must:
 - (a) Receive requirements for the FM.
- (b) For approval of repair work or new work, return approval to the FM with a DPW signed work request, DA 4283, showing work classification, K, L, etc.
 - (c) Accomplish work by:
 - In-house work forces or other pre-established contracts.
 - Competitive bid.
 - Accomplish work using toolbox contracts.

8-7. FACILITY OPERATIONS AND MAINTENANCE ACTIVITIES

General. Operations and maintenance is the cycle of on-going, routine repair, alteration, maintenance and operation of the facility. Operating and maintaining health care and research facilities and associated common use areas is the responsibility of the facility manager.

- a. Preventive Maintenance (PM). PM consists of regularly scheduled inspection, adjustments, cleaning, lubrication, parts replacement, calibration, and repair of components and equipment. PM is also referred to as time-driven or interval-based maintenance. PM schedules periodic inspection and maintenance at pre-defined intervals (time, operating hours, or cycles) in an attempt to reduce equipment failures for susceptible equipment. It assumes that these variables can be determined statistically, and therefore one can replace a part due for failure before it fails. The availability of statistical failure information tends to lead to fixed schedules for the overhaul of equipment or the replacement of parts subject to wear. PM is based on the assumption that the overhaul of machinery by disassembly and replacement of worn parts restores the machine to a like-new condition with no harmful effects.
- (1) A routine maintenance plan is required on all major and critical equipment, major systems, and components. The plan shall provide procedures with detailed maintenance tasks and associated frequencies. It shall also include a master schedule indicating when maintenance tasks should be performed, so that work is spread evenly throughout the year.
- (2) Detailed PM procedures should include the time standard for each procedure (O&M manuals, manufacturer's data, etc.), assignment of crafts or shops to each PM procedure, assignment of tools and materials to each PM procedure, and special notes and warnings.
- b. RCM. The basis for RCM improvements is maintenance best business practices through a failure mode driven strategy. This process is designed to identify any non-value added tasks in a typical maintenance program that not only wastes valuable crafts time, but by means of

intrusive inspections, actually increase their chances for infant mortality problems due to improper re-assembly or lubrication contamination. Clear guidelines are set for determining what tasks remains a part of the maintenance program, sometimes referred to as an enhanced maintenance plan. Any task that is to remain in the maintenance program must meet at least one of the following criteria:

- Prevent a failure mode from occurring
- Detect failure modes once they have occurred
- Statutory or regulatory in nature
- Tasks that are administrative in nature
- (1) The following are fundamental items that must be completed to develop a RCM maintenance strategy:
 - (a) Identification of the equipment and components that make up the equipment
 - (b) Accurate catalogue of installed equipment
 - (c) Accurate attribute data for components
- (d) Equipment criticality ranking A Criticality Assessment is a process for determining the relative ranking of items in a system. The purpose of ranking the items is to determine which items get preferential treatment with respect to resource allocation and aides in the planning / scheduling function.
- (e) Failure Mode Analysis (FMAs) A failure mode is (are) the condition(s) that exist(s) that will cause a functional failure(s). Another way to think of it is simply: "the part" + "what is wrong with the part" + "the reason".
- (f) Enhanced Maintenance Plan (EMP) An EMP only includes interval-based inspections and inspection-based activities designed to identify a failure mode, prevent a failure mode or address activity that is statutory or regulatory in nature. An EMP is a detailed maintenance plan for the lowest maintainable item.
- (g) Preventive Maintenance (PM) Optimization A gap analysis is performed comparing the engineered maintenance strategy to the existing strategy. This is a process where PM's tasks are created or re-engineered targeting specific failure modes.
- (h) Condition monitoring operational procedures Written standards that outline personnel certifications and qualifications, inspection procedures and individual technology standards.
- (i) Deployment of Condition Monitoring (CM) technologies Common technologies are vibration analysis, infrared Thermography, oil analysis, motor circuit evaluation and ultrasound.
- (j) Training sessions covering Planning, Scheduling, Root Cause Failure Analysis (RCFA), Developing Effective Work Procedures, Materials Management and RCM implementation series. Elements required to efficiently and effectively enable the RCM maintenance strategy are listed below. It is important to understand these items can be addressed prior to the RCM initiative.
- (k) Planning The act of assessing a job, prior to execution, for the purpose of identifying and eliminating delays, both common and unique.
- (I) Scheduling The published assignment of many planned and unplanned jobs into a defined period of time in order to optimize the use of resources within their constraints.
- (m) Craft Skills More often than not, the root cause of many of the failures found in modern facilities is the result of poor craft skills. Specifically, these are the precision skills of the crafts personnel to properly address fits, tolerances and alignment.
- (n) Lubrication Program The storage and handling of lubricants is usually poor. The importance of contamination control and its effect on equipment reliability cannot be understated.
- (o) Operator Care The operators are the first line of defense for any asset. Where the operator is involved in the care of the asset and the maintenance of the asset, the equipment always runs more reliably.
- (p) RCFA RCFA is generally used to figure out the cause(s) of a specific event(s) so they can be eliminated in the future.

- (q) Process Verification Techniques One of the most cost effective on condition maintenance tasks, process verification uses field instruments and PLC programming of trends, set-points and alarms to detect and alarm potential failure conditions.
- (2) Critical RCM Positions: In addition to the standard maintenance positions (e.g., Project Superintendents, Foremen, various trade mechanics, etc) there should be a minimum of one qualified Planner/Scheduler or one Planner and one Scheduler, depending on the size of the MTF and the workload. The Planner and Scheduler must be a journeyman level electrical or mechanical tradesman or have a minimum of three years experience as a planner and scheduler related to facility operations and maintenance. A new Planner or Scheduler must receive training in effective maintenance planning and scheduling and have a qualified Planner coach for a minimum of two weeks.
- c. Commander's Critical Information Requirement (CCIR). A CCIR will be prepared documenting the circumstances of any impending or actual loss/damage of significant operational capabilities of installations or facilities (even if backup systems allow for no change in care, bed capacity, surgical capacity, requirement to reschedule appointments, etc.) by manmade, technological, or natural disaster including storm, fire, flood damage IAW OTSG/MEDCOM Policy Memorandum 09-030.
- (1) Facilities Management will identify and verify Engineering related required information as follows:
 - (a) Description of incident or failure
 - (b) Impact on mission/patient care
 - (c) Interim solutions/corrective actions taken to remediate:
 - Immediate Impact on mission/patient care
 - Damage caused by the Incident or failure
 - (d) Root cause of the incident or failure:
 - If Incident was a storm or flood, identify how it caused damage
 - If Incident was a fire, identify how fire started
 - (e) Corrective actions taken to ensure incident or failure will not happen again
 - (f) Identify any project(s):
 - Generated as a direct result of incident or failure
 - Or any unfunded project(s) that would have prevented incident or failure
 - All critical system deficiencies identified in CCIRs that warrant a project, will be entered into the DMLSS-FM Requirements Module
 - All critical systems that have had repetitive failures will be prioritized as Priority 1 in DMLSS-FM Requirements Module
- (2) Submission of initial reports will not be delayed due to incomplete information. Additional required information will be provided in subsequent Executive Summaries (EXSUMs) until the situation is resolved and all required information is included.
- d. Records and Documentation. The facility manager shall be responsible for maintaining the following maintenance records and documentation. This does not preclude any additional documentation required for regulatory compliance or higher headquarters requirements.
- (1) Utility connection/Cutoff plans: Provide site and floor plans that indicate the main interior and exterior connection and cutoff points of all utilities. Plans shall contain enough information to enable someone unfamiliar with the facility to locate the connection/cutoff points. The plans shall indicate the room number, panel number, circuit breaker, valve number, etc., of each connection/cutoff point; as well as which system, portion of system, or area that connection/cutoff point controls. These plans are physically distinct from site and floor plans discussed above.
- (2) Warranty information: List each piece of equipment furnished by the construction contract and provide a cross reference to the written warranties. The equipment list shall indicate the duration of the warranty, start and end date of warranty, and point of contact for fulfillment of the warranty. Also list all maintenance required by the government to keep the warranty valid.

- (3) Equipment inventory: Provide major and critical equipment, major systems, and component inventory in hierarchical format.
- (4) Training requirements: Provide a list of recommended training related to operation and maintenance of each installed system including training which is available from the manufacturer or other source.
- (5) As-Built Drawing List: Provide a list of up-to-date as-built drawings. Include drawing number and title, and indicate where the drawings and specifications are physically located.
- (6) System description: Provide a detailed description of system composition and operation. Descriptive matter and theory shall include technical details essential for understanding the system.
- (7) Start-up and shutdown procedures: Provide step-by-step instructions to bring systems from static to operational status and from operating to shutdown status.
- (8) Normal operating instructions: Provide discussion of the normal operation and control of the system. Include operating norms, i.e., temperatures, pressures, and flow rates expected to each zone and phase of the system. The information shall be supplemented with control/wiring diagrams and data.
- (9) System flow diagrams: Provide flow diagrams indicating system liquid, air or gas flow during normal operations.
- (10) Emergency operating procedures: Provide emergency procedures for equipment malfunctions and shutdown instructions for fire, explosion, spills, or any other contingency.
- (11) Environmental considerations: Provide a listing of systems/equipment which requires special environmental consideration, reporting, testing, analysis, or inspection to comply with Federal and related state/local environmental laws. Examples are backflow-preventer inspections, underground storage tank testing, etc.
- (12) Safety instructions: Provide a list of all personnel hazards and equipment safety precautions including recommended safeguards.
- (13) Provide a list of all major valves associated the system including valve type, number, function, and location.

e. IM/ITS:

- (1) Computer-Aided Design (CAD). It is required that CAD systems, or other automated techniques, be employed to maintain as-built drawings, and other records and documentation.
- (2) Computerized Maintenance Management Systems. It is the objective of USAMEDCOM to employ DMLSS-FM in all facilities. Typically, the Computerized Maintenance Management Systems (CMMS) provides for storage and tracking of work orders, routine maintenance, labor information, inventory, and equipment information. This section provides guidelines to assist facility managers in determining the division of work between in-house personnel and contractors. Implementation of DMLSS-FM at a medical or research facility will result in a number of benefits which include reduced equipment downtime, better organization and access of information for accreditation inspections, such as Joint Commission, CAP, and AAALAC, improved inventory management, increased labor efficiency, identification of chronic equipment malfunctions, centralized maintenance data, extended equipment life, and reduced maintenance costs.
- (a) Requirements of DMLSS-FM can be subdivided into those necessary to support accreditation inspections, those required specifically at Army facilities, and those related to data reliability, security, user interface, and information transfer and exchange.
- (b) Proper organization of utility systems data and reporting methodology are essential in supporting documentation for accreditation. Below is a list of reports that DMLSS-FM should include to meet this need:
 - Report listing all components and characteristics of utility systems.
- Report detailing all work orders performed on critical systems, such as the emergency power system.
- Work order summary report that includes description of problems, responses and associated response dates, and the name of the individual responding.

- Report demonstrating trends of equipment failures, and how these failures are addressed.
- Report summarizing the total work order history for the preventive maintenance program.
- (c) Successful implementation of DMLSS-FM is to a large extent determined by the following factors:
- Accurate and up-to-date data collection on equipment, spare parts/materials, vendors, contractors, and personnel.
- On-site training of users and managers. A minimum of 24 hours of input training and 16 hours of output training should be provided.
- System commissioning under operating conditions by creating sample work orders, printing sample reports, etc. The software vendor should provide at least 40 hours of system commissioning.
- (3) Nurse Call Systems. Many hospitals need to update or replace their antiquated systems. The ACSFAC and the Deputy Chief of Staff for Logistics have entered into a joint venture focusing on updating this critical communication system. Facility Managers and Chiefs, Property Management Branches should determine if their system needs updating or replacing. Such factors as reliability, maintainability, and technical obsolescence, should be considered. The nursing staff is a vital source of information on how the system meets their needs. Departments of Nursing may volunteer to assign a nurse project officer to evaluate the existing system and to recommend upgrades or replacements.
- (a) Nurse Call System Classification. Nurse call systems are considered installed building equipment (IBE) (*DA Pam 420-11 section 2–8. Work classification*).
- (b) Funding. Nurse call systems are purchased as projects based on priority ranking and availability of funds by the activity, RMC/MSC or ACSFAC IAW the appropriate funding level authority.
- f. Maintenance Contracts. Maintenance contracts are essential elements of a well-rounded facility management program. In most cases, the complexity of modern building equipment makes it unfeasible for maintenance personnel to handle all aspects of building maintenance. Many types of equipment require maintenance to be performed by specially trained personnel. Maintenance contracts can be administered as individual service contracts, comprehensive facility wide contracts, post wide contracts, and regional wide contracts. Typically, facility, post and regional wide maintenance contracts include routine and unscheduled maintenance, with provisions for repairs, and minor construction.
- (1) Contract Type: It is the responsibility of the FM to support and provide input into an analysis to determine the most cost effective type of contract to be used. Ultimately, the cost of the contract must be within the funding level provided by higher headquarters.
- (2) Major Repairs/Minor Construction (MR/MC): Provisions for minor construction and major repairs can be included as part of a facility maintenance contract. The level of participation by the maintenance contractor in MR/MC should be evaluated in terms of the capability of the FM to perform MR/MC through Job Order Contracting, DPW, and other locally available contract acquisition sources.
- (3) Division of Work: Maintenance work is divided into levels depending on the response time and work priority. Work that is not classified as routine preventive maintenance is considered demand maintenance. Each work order is assigned a priority to distinguish the most urgent response requirements from those that require less immediate response. The work order priorities are assigned on the basis of a particular piece of equipment. Each major and critical equipment item, and major system, or major system components will have a response priority assigned to it. The priority categories are as follows:
- (a) Priority 1, EMERGENCY: This is work that is required to correct an emergency condition detrimental to the facility mission or that endangers the health and welfare of the staff and patient and reduces the operational effectiveness. Corrective action for emergency work should start immediately and continue until completed.

- (b) Priority 2, URGENT: This is work to correct an unsafe condition that is not an immediate hazard to personnel, but must be initiated within the shift and completed within 5 working days.
- (c) Priority 3, ROUTINE: This is work to improve the operation of the facility that can be completed within 30 working days.
- (d) Priority 4, SCHEDULED: This is work that is not one of the above and can be accomplished within 120 days.

g. Utility Management

- (1) Central Plant Operation. Utility management is the management of utilities (electrical, water, natural gas, etc.) necessary to maintain continuous operation of equipment and systems in a facility. It is the responsibility of the facility manager to ensure the operation, maintenance, repair, and improvement of utility plants and systems, including water supply, electrical, heating and ventilation, refrigeration, fuel dispensing, and air conditioning systems is performed in accordance with applicable regulatory and policy guidance.
- (2) Operator Training. It is the responsibility of the facility manager to maintain a current list of required operator training.
- (3) Permits. The facility manager shall be responsible for maintaining a consolidated list of operator permits in accordance with current statutory and regulatory requirements.
- (4) Plant Management Systems. It is the responsibility of the facility manager to operate and maintain plant management systems in an efficient and cost effective manner.

h. Energy Management

- (1) General. It is the responsibility of the facility manager to administer an energy management program for their respective facilities. Facility managers shall maintain an up-to-date monthly log of all utility metered readings. Reference the DoD Energy Managers Handbook. The *National Energy Conservation Policy Act of 2005* (NECPA05) and Executive Order 13423 collectively established the current energy goal of a 30% reduction by FY15, relative to the FY03 baseline. The Energy Independence and Security Act of 2007 also establishes the water consumption reduction goal of 15% by 2015 (vs. 2007), and establishes additional policies regarding renewable energy sources, sustainability, emissions, and similar. In addition to establishing the energy goal, NECPA05 also re-authorized alternative funding methods to finance costs associated with achieving the specified reductions.
- (2) Energy Conservation Investment Program (ECIP). ECIP is a DoD military construction funded program for projects for improving the energy efficiency of existing Army facilities or constructing new, high efficiency energy systems (although \$750K is considered the minimum threshold for MILCON funding, USAMEDCOM routinely receives ECIP funding for projects with CWEs as low as \$150K. ECIP projects do not compete for resources with MCA or OMA requirements. DAIM-FDF-UE conducts an annual call for ECIP project submissions in the spring of each year. DD 1391s for ECIP candidate projects should be sent to the command headquarters by 31 July of each year, so they can be forwarded for consideration for the second following fiscal year (e.g. FY13 submissions must be submitted to USAMEDCOM in July, 2011). Information in the DD 1391 must include the cover sheet and a current well-supported economic analysis summary sheet. All appropriate savings from energy efficiency demand reduction, water conservation, reduced maintenance or manpower requirements, and utility rebates should be included.
- (3) The Energy Savings Performance Contract (ESPC). The *National Energy Conservation Policy Act of 2005 re*-authorized private sector funding to accomplish energy saving retrofits in Army facilities. The long term use of energy savings and performance contracts in USAMEDCOM is authorized, when administered in accordance with DA guidelines. The ESPC is a contracting methodology in which a private contractor, called an Energy Services Company performs services such as facility energy audits, installation, operation and maintenance of equipment, technical services, and similar work in "partnership" with the Army. ESPCs generally function as Indefinite Delivery/Indefinite Quantity contracts in which the contractor identifies energy improvements, performs the work at a fixed price, and secures financing to pay for the improvements. The Army then repays this loan from the realized energy savings. ESPC can be

used for any work that results in a simple payback of 10 years or less. The actual loan term can extend up to 25 years.

- i. Space Management and Utilization
- Space management is the process of identifying and projecting space requirements, identifying deficiencies, allocating available space to users in an equitable way, monitoring use, assisting users with space usage problems, and resolving space problems. Space management also addresses quality of space. Space management functions in USAMEDCOM facilities may or may not be a direct responsibility of the facility manager. However, the facility manager is responsible for reducing the cost of maintenance, repair, and operation of facilities through better space utilization and conservation, and avoiding unnecessary new construction projects. Space management ensures each user is assigned the appropriate space. When an activity obtains excess space, waste of scarce and expensive resources occurs due to under utilization. Conversely, over utilization occurs when an organization occupies less space than actually authorized. The costs of incorrect utilization may be additional utilities and maintenance funds and potentially degraded performance of a unit that could be occupying more productive space. Refer to the DoD's *Space Planning Criteria for Health Facilities* as applicable, for more details.
- j. Integrated Modular Medical Support System (IMMSS) Blanket Purchase Agreement (BPA)
- (1) General. The intent of IMMSS BPA is to provide a contract vehicle offering quality interior furnishings systems for USA MEDCOM facilities worldwide. The IMMSS BPA includes is a demountable and re-locatable furniture, furnishings and equipment systems composed of components, including but not limited to panels, rails and vertical and horizontal wall supports, work surfaces, storage units and electrical and plumbing hardware, that is panel/rail/wall support connected and supported to provide work stations and combined to meet various functional requirements of the facility. These products enable facilities to avoid product obsolescence due to changes of operation, equipment and personnel needs. The IMMSS BPA respects this intent and provides products which maximize maximum product integration and flexibility to accommodate changing medical technology and functional requirements. The products are durable, flexible, safe, have a professional appearance and are functional within the health care setting. Products offered on the IMMSS BPA coordinate and complement the building design and other furnishing items within a facility.
- (2) Product capability. A wide selection of components is provided to meet clinical, administrative, pharmaceutical and lab system, nurse station and material handling requirements. Products are modular and capable of being relocated anywhere within the facility. Components are designed to accommodate material movement in areas of large material flow. The complete line of products benefits the entire facility from multi-occupancy admin offices to clinical need areas. The IMMSS BPA provides the ability to relocate workstation components from one location to another as functions change, and products on the IMMSS BPA complement MEDCOM construction and renovation projects. There are four advantages of that will complement construction and renovation projects. This contract is especially beneficial when used in conjunction with a USAMEDCOM renewal project or a restoration, modernization project. A onetime Federal Prison Industries waiver/exception is required. (Note: The waiver requirement is frequently reviewed and the process can change. Contact HFPA for current guidance). Various support services include:
 - Design Services
 - Restorative Services
 - Inventory services
 - Reconfiguration services
 - Panel fabric replacement services
 - Clinical and functional analysis services
 - Trade-in services
 - Transportation Services
 - Warehousing Services
 - Extended Installation

- (3) Property Designation. Equipment provided under IMMSS is considered "personal property" not "real property" in accordance with *AR 735-5*. This means activities are required to use their core budget CEEP funds. Some exceptions may apply, (in some cases, IMMSS product may be procured with Initial Outfitting funds or transition funds when purchased under a MILCON or Capital Investment project). Under certain circumstances, extended installation resulting in modifications to the facility (real property) may be funded by alternate sources. However, IMMSS is predominantly personal property and considered equipment and paid for by the activity. Facility Managers will not normally use their "K" dollars provided by USAMEDCOM to purchase IMMSS. There are some exceptions regarding the extended
- (4) Installation portion of the work if the extended installation repairs or alters real property and existing real property installed building equipment. Please contact HFPA if you have questions.

k. Real Property Management

- (1) Conversions and Diversions. The Garrison (through DPW) has the primary responsibility for management, acquisition, and disposal of real estate (*DA Pam 420-9*). Conversions and diversions are spelled out in *AR 405-70*, paragraph 3-6. A conversion is a permanent change to a facility's design Category Codes (CATCODE). A diversion is a temporary change to a facility's current use CATCODE. Real property requirements for demolition and disposal are covered in *AR 405-90*. These actions are the responsibility of the real property specialist in the DPW. Conversions and diversions of facilities are defined in *AR 405-70*. Conversion and diversion of MTF require approval of the USAMEDCOM.
- (a) AR 405-70, paragraph 3-6.d. (10) states: "Diversion or conversion of facilities initially constructed or subsequently converted to a Medical Treatment Facility will not be converted or diverted without approval of the USAMEDCOM for United States based facilities, or the appropriate medical command if OCONUS."
- (b) USAMEDCOM or MSC approval of a major repair or minor construction project constitutes approval of a major change in the functional arrangement or layout of an MTF. Based on *AR 405-70*, paragraph 3-6.e, requests for conversion require the following items:
 - Facility number
 - Existing design use CATCODE
 - Proposed design use CATCODE
 - Justification
 - Date of proposed conversion
 - Signature of the Garrison Commander
 - Approval from MTF Commander
 - Statement that the real property records will reflect the conversion

(c) Or the following three items:

- An unexecuted, but completed, DA Form 337
- Signature of the Garrison Commander
- Approval from MTF Commander
- (2) Category Codes. Category Codes identify the facility class and the facility category group. CATCODEs for various types of facilities can be referenced in *DA PAM 415-28*.
- (3) Demolition. The DPW real property specialist must get predisposal clearances (Decommissioning) for all hospital and medical facilities before they finalized the disposal and demolition of the MTF buildings. *AR 405-90*, para 6-4.d., states in part: "The USAMEDCOM must concur in the disposal of hospitals and medical facilities under its control". Based on *AR 405-90*, paragraph 6-4.d, requests for predisposal clearance of MTF facilities must include the following:
 - (a) Name of installation
 - (b) Facility number and installation number
 - (c) Gross square feet and UM2 of the facility
 - (d) Facility type (permanent, semi-permanent, & temporary)
 - (e) Design use and current use CATCODE

- (f) Original cost and year built
- (g) Justification
- (h) Statement of how long the facility has been vacant
- (i) Date of proposed disposal
- (j) Signature of the installation commander
- (k) Approval from installation medical commander
- (4) Real Property Inventory Database. All buildings, including medical, are reported in the installation's IFS-M (or GFEBS) by the DPW Real Property specialist. Information in the IFS-M database includes size, age, available utilities, building materials, user, original cost, and capitalized improvements.
- (5) Building Ownership. All buildings "owned" by the Garrison Commander. The Garrison Commander has an assignment document for the facility, MOU and an ISSA with the MTF Commander for the use of buildings on the installation. The DPW provides services (fire protection, security, utilities, real property reporting, etc., and possibly others, such as maintenance) based on the MOU and ISSA.
- (6) Approval Process. The only person at the installation who can change the use of a building in the database is the Real Property specialist. The Real Property specialist has to obtain permission from their higher headquarters to change the use of buildings. Changing a building to, or from, a medical use category code needs approval from HQ USAMEDCOM, ACSFAC Real Property Officer. ACSFAC also coordinates all USPHC and DENCOM conversion requests.
- (7) Leases. FMs should coordinate with the HQ USAMEDCOM, ACSFAC Real Property Officer prior to pursuing any type of lease. Leases for additional space off post must be processed through the Garrison, the Installation Management Command (IMCOM) with approval/disapproval by the Office of the Assistant Chief of Staff for Installations (OACSIM). The lease process requires a minimum of 12 months lead time. All Army leases are required, by law, to be processed through the Army Corps of Engineers.
- (8) Modular Facilities are considered Real Property when they are installed and set in permanent footings (Reference AR 420-1).
- (9) Medical Equipment. Medical equipment inventory management is the responsibility of the Bio-medical Maintenance section of the MTF and follows the equipment approval and acquisition procedures per *AR 40-61*, *SB 8-75-11* and *SB 8-75-MEDCASE*, for CEEP, Super-CEEP and MEDCASE. Examples of medical equipment are Bio-Safety Level 3 Facility (BSL3) units and MRI units. If the purchase price is less than \$250,000, use OMD or OMA funds. If purchase price is equal to or greater than \$250,000, use OPD or OPA.
- (10) Real Property. Real property is defined as a separate and individual building, structure, utility system or other real property improvement identifiable in the three-digit category code listed in *AR 415-28* and following the requirements in *AR 420-1*. The DPW is the installation staff officer responsible for work classification and approval. Classification will be identified as repair, minor construction or MILCON. Sustainment, Restoration, Modernization funds are used only for property of this category.
- (11) Re-locatable Building. A re-locatable building is a personal property designed to be readily moved, erected, disassembled, stored, and reused. FMs should coordinate with the HQ USAMEDCOM ACSFAC prior to pursuing any type of re-locatable. Re-locatables must be processed thru Garrison and HQ IMCOM.
 - I. Equipment Site Preparation.
- (1) General. Equipment site prep is a responsibility of the Facility Manager. Facility Managers coordinate and develop requirements for installation of Super-CEEP and MEDCASE equipment purchases.
 - (2) Planning and Coordination.
- (a) Planning for site prep should begin during initial equipment programming. Funding to support Super-CEEP and MEDCASE site preparation is centrally managed at ACSFAC. Site prep should be completed prior to the equipment delivery date.
- (b) Repair or minor construction projects to support failing infrastructure, aesthetics or functional requirements should be planned and programmed as SRM projects and

timing should be in coordination with site prep activities. Funding to support repair or construction projects in support of these equipment purchases are addressed in this SB, Chapter 8, paragraph 8-8 d below. Items purchased for MILCON projects are exempt from the site preparation program.

- (3) The following list, though not all inclusive, provides guidance on what qualifies for site prep.
- (a) Site preparation consists of providing the means to physically attach the piece of equipment to the real property MTF, which may include plumbing, cabling, or wiring necessary for the specific item of equipment. It is not used to fund repair or construction projects in support of these equipment purchases.
- 1) Secondary utility work necessary to connect the equipment to existing utility services within the building. This work lies between the primary entry or source within the building and the room in which the equipment is to be placed.
- 2) Installation of air conditioning for types of equipment where the manufacturer's written specifications states that the equipment must be operated in an air-conditioned space and provides temperature and/or humidity parameters which cannot be sustained by existing air conditioning.
- Provision of false floors or platforms required solely for the operation of the equipment.
- 4) Installation of required shielding for electromagnetic radiating devices such as X-ray machines and linear accelerators. This includes wall construction with lead-lined sheetrock.
- 5) Temporary removal and reinstallation of items such as portions of walls, roof, and utility systems to permit installation of equipment. Reinstallation may involve rerouting or relocation of some items.
- (b) Most work eligible for funding as site preparation will be classified as "non-construction" (i.e., engineer's "M" cost account, municipal services) by the DPW on the work request (DA Form 4283). The DPW is responsible for properly segregating and classifying all work.
- (c) Site prep that adds real property outside the footprint of the MTF, such as a foundation and utilities for a Relocatable building, will be considered construction, NOT site prep.
- (d) Only that work which is specifically required to make the piece of equipment operate is eligible to be funded as site preparation. Work generated to repair failing infrastructure, or for aesthetic or functional reasons will NOT be funded with site prep funds.
- (e) The repair or minor construction work associated to repair failing infrastructure, improve aesthetics or functions may be performed in conjunction with the site prep work, but funding and approval will follow the procedures of this SB, paragraph 8-9.d.
- (f) The transportation, assembly, installation, calibration, and testing of the equipment are NOT site prep costs.

(4) Funding policy:

- (a) Site prep funds support equipment purchased through Super-CEEP and MEDCASE Programs. Items purchased for MILCON projects are exempt from this program.
 - (b) Site prep costing less than \$1,000 will be financed from local resources.
- (c) Activities are not authorized to reprogram site prep funds to any other requirement unless such reprogramming is approved by the ACSFAC.
- (d) The following documents are required to be submitted to the ACSFAC site prep point of contact for site prep funding release:
- An approved DA Form 4283 identifying work classification and approval amounts.
 - 2) Completed Site Prep Categories spreadsheet.
 - 3) Scope of work and cost estimate of site preparation to be completed.
- (e) Site preparation funding will be distributed via Financial Authorization Document (FAD) and will be accounted for under *Army Management Structure Code* (AMSCO) 847714.87.

- m. Support Agreements.
- (1) For ISSA, the FM should reference DD Form 1144 and AR 5-8. The ISSA designates a supplying and receiving activity, and governs services required from the providing agency to the receiving agency. As such, resource managers and Commanders or their designated representatives usually sign it. The proponent for the ISSA is Resource Management. For each support category, a basis for reimbursement and estimated reimbursement amount are provided. Support categories usually related to facility management functions are:
 - (a) Common Use Facility Operations, Maintenance, Repair and Construction
 - (b) Facility Maintenance and Repair of Real Property and Space Management
 - (c) Utilities
 - (2) MOA. The FM should include the following when developing a draft MOA:
- (a) Detailed Standard Level of Service (includes compliance standards, such as Joint Commission, response times, quality assurance)
 - (b) Quantity
 - (c) Frequency
- (d) Basis for Reimbursement (includes basis of payment, method of payment transfer, rate scheme)
- (e) For maintenance or service contracts where the COR is not within the FM organization (i.e., a post-wide maintenance contract that includes the medical or research facilities and the COR is located at the DPW) the Activity has approval over payment releases and/or input on award-fee boards.
- (3) Basis for Reimbursement. Basis for reimbursement can be complicated when installation facility support services are supplemented with contract support services. The FM is responsible for working with the RM and the supplying agency, in most cases the DPW, on development of a basis of reimbursement that offers the greatest economy, efficiency, and flexibility. Costs, such as annual fees, special service rates, and internal and external overhead, may be immediately apparent from the ISSA reimbursement schedule. A clause should be included giving the receiving agency, such as the MTF, the authority to use an alternate supplier, such as an outside contractor, if the supplier cannot meet the conditions stipulated in the ISSA. This is commonly referred to as right of first refusal.

8-8. O&M PROJECT MANAGEMENT

- a. General: Project management consists of planning, programming, budgeting, and executing sustainment, restoration and modernization projects. This section applies to major repairs for projects over \$25,000. Projects under \$25,000 are considered minor repairs. Minor repairs are managed as part of the activity's recurring maintenance and minor repair program.
- b. Minor Construction: Reference 10 USC. Public Law 107-107 (Section 2805) and AR 420-10. The threshold for minor construction projects is \$750,000.
- c. Life, Health, or Safety: A special threshold for minor construction projects to correct life, health, or safety deficiencies became effective with Section 2801 of *Public Law 107-107*. Effective with the President signing the FY02 Defense Authorization Act, Section 2805 of *Public Law 107-107* provides special threshold for unspecified minor construction projects to correct life, health, or safety deficiencies. The limits are not retroactive. The limits are as follows:
 - (1) The minor MCA subsection of the Law adds the following:
- "However, if the military construction project is intended solely to correct a deficiency that is life-threatening, health-threatening, or safety-threatening, a minor military construction project may have an approved cost equal to or less than \$3,000,000."

Medical Unspecified Minor Military Construction (UMMC) projects will be submitted to:

Health Facility Planning Agency (HFPA) 5109 Leesburg Pike, Suite 679 Fall Church VA 22041-3258

Submission of UMMC projects must be accompanied by photos, clear description of the project requirements, and justification identifying the life-threatening, health-threatening, or safety-threatening deficiencies.

- (2) O&M statutory limitations on the new work portion of an SRM project:(a) \$1,500,000, in case of a project intended solely to correct a deficiency that is life-threatening, health-threatening, or Safety threatening; or
 - (b) \$750,000, in the case of any other project.
- (3) IMCOM or ACOM/ASCC/DRU Commanders can approve the new O&M limit or delegate it to their Delegation of approval authority is to be in writing. The new special threshold does not change any other approval limits or work classification requirements. The local DPW maintains the responsibility for work classification. However, it is the responsibility of the Facility Manager to justify deficiencies questioned by the DPW. ACSFAC will assist the MTF in stating the life-threatening, health-threatening, or safety-threatening deficiencies and endorse the need for valid projects.
- d. USAMEDCOM Approval Process: The local Facility Managers, with approval from their Commands, submit all projects over \$25,000 to the RMC/MSC for validation, approval and regional prioritization. Upon approval, the RMC/MSC will prioritize and fund the project based on funds available and if it is within specified funding range. Currently, this range is \$25,000 to \$300,000. Projects greater than \$300,000 will be submitted by the RMC/MSC to ACSFAC as a Major Repair and Renewal (MRR) Project. The request for submission of unfunded MRR projects for the budget year plus 2 years will be requested annually via a data call in April of the current year. Facility Directors are responsible for obtaining Command approval of their program prior to submission to ACSFAC. Emergencies or urgent requirements identified in a current fiscal year that cannot wait for annual submission will be submitted through the RMC/MSC Facility Director to ACIE&FM for evaluation for insert into the current year program. Each request will include a justification of the emergent/urgent requirement and where in the regional priority list it will be inserted. During the fiscal year, when a project is 'ready', funding for a MRR project will be released via FAD to the MTF.
- e. Department of the Army Approval Process. Any repair project must have an approved DA 4283 work request and/or Maintenance & Repair (M&R) DD 1391 for the work being performed. It is the DPW/Garrison Commander's responsibility to classify work as maintenance, repair or new work (construction). An approved DA 4283 must be signed by authorized DPW personnel for the repair and/or construction of the project. Work classification ("K" & "L") should be identified on this document. If the repair ("K") work exceeds \$5M or the work exceeds 50% of the replacement value of the facility greater than \$750,000, then a Maintenance and Repair (M&R) DD 1391 must be developed and approved by the Department of the Army. Form DD 1391s are developed by the local DPW and forwarded up to the regional IMCOM. The Regional IMCOM will review the DD 1391 and forward it to Headquarters, IMCOM who forwards the DD 1391 to the Army Chief of Staff for Installation Management (ACSIM). Final approval is given by the Deputy Assistant Secretary of the Army (DASA) Installation and Housing. If the repair DD 1391 exceeds \$7.5 Million, then Congress must be notified 21 calendar days before project approval is given by DASA (I&H). M&R DD 1391s only approve repair work, if there is new work (construction) associated with the project within O&M limits, this work needs to be approved on a DA 4283 (In addition to the 1391 for Repair). This cost needs to be listed in the 1391 as associated cost with a short detail of the type of work to be performed. M line classification on

the DA 4283 will include initial outfitting and transition cost, design costs, and communication cost (see DA Pam 420-11 for work classifications). For MILCON projects, HFPA will handle all initial outfitting and transition (IO&T) cost.

- f. Medical Facility Support Program. The Medical Facility Support Program allows FMs and USAMEDCOM DPWs access to a number of innovative and cost-effective operations, maintenance, repair, minor construction contracts as well as a variety of facility-related services. The compilation of these contracts is called "toolbox". Toolbox contracts are in place at selected contracting activities called "Medical Support Teams" (MSTs) that meet the regulatory requirements under the Economy Act and Intra-DoD Offloading. The USAMEDCOM and has established MOUs with MSTs. This allows MTFs to obtain operations and maintenance and other support services on a timely and cost-effective basis. The DPW must be offered reimbursable projects prior to obtaining the services from alternate sources. Toolbox allows the FM and DPW a way to accomplish mission requirements. The USAMEDCOM TOOLBOX Manual provides guidance on planning, executing, and administering work within the Medical Facility Support Program.
- g. Work Plans. Work plans are an alternative means of project execution in lieu of the lengthy process of full-scale project design and execution. The contractor generates a work plan for the project based on a site visit and a written scope of work. This work plan is provided to the FM for review and comments. The FM must obtain all local reviews and coordinate the return of all comments. The work plan includes these items. Some of these can be waived on small and uncomplicated projects.
 - (1) Executive summary providing a brief description of the work
 - (2) Narrative description of work required, referencing study and design calculations
 - (3) Sequential listing of steps required for the project execution
 - (4) Work schedule
 - (5) Drawings, as applicable
 - (6) Standards and engineering specifications
 - (7) Engineering calculations and analysis
 - (8) Scope of work
 - (9) Material take-offs
 - (10) Catalog cuts and equipment specifications
 - (11) Manufactures and installation procedures or execution specifications
 - (12) Outline of training
 - (13) Outline of O&M documentation
 - (14) Video of site
- h. Work Plan Coordination. Reviews and coordination of SRM project work plans and/or design must be efficiently accomplished in order for toolbox major repair and minor construction projects to meet project goals and maintain schedule. This reduces the need for costly modifications and delays during the construction phase. All functional areas within the MTF should be involved in the reviews. Reviewers will screen proposed work plan for conflicts and/or omissions within their functional area. They should provide written comments in the Corps of Engineers comment review format (DrCheck's® software program, www.Projnet.org) within the suspense time set for the review by the Facility Manager. The Facility Manager will compile and forward comments to the appropriate Corps of Engineers District. The work plans should be reviewed in the following functional areas as applicable to the size and type of project:

FUNCTIONAL AREA

- Facility O&M
- Physical Security
- Information Systems
- Environmental Health
- Safety
- Fire Safety

REVIEW AGENCY

Facility Manager Phys Sec Br/ PMO Info Mgmt Office Occupational Health Safety Officer DPW Environmental Assessment
 Historical Compliance
 Utility System Standards
 Mechanical System Standards
 Technical Engineering Criteria
 Installation Design Guide

DPW
DPW

Medical Functional
 Space occupants and HFPA

Environment of CareDoD CriteriaHFPA

i. Initial Outfitting and Transition Cost: Initial outfitting is the placement of furniture, equipment and other user required furnishings. Transition is the associated cost of moving in out of a facility due to construction. Transition also includes other cost such as utilities and housekeeping of the temporary space or the final cleaning before the building occupancy. DHP MILCON, M&R MILCON and major SRM funded project typically require IO&T. These costs must be defined early in the project development so funding can be programmed in the year it is required. The FM will need to coordinate with the users and the Logistics staff for the IO&T requirement for the project. On DHP MILCON, HFPA will coordinate the IO&T. On SRM & M&R MILCON, the FM needs to ensure this information is captured and executed through Logistics channels. Each year a data call occurs for all IO&T requirements as well as detailed instructions and spreadsheets. It is critical that these requirements are documents and updated as the project moves forward.

8-9. MILITARY MEDICAL CONSTRUCTION

- a. Major recapitalization projects may be programmed through various sources depending on the justifications.
- b. Regulatory Basis. Chapter 4 of *AR 420-1 (Army Facilities Management*), establishes Army policies, responsibilities, and procedures for the development and execution of MCA and Unspecified Minor Military Construction, Army programs as well as the DA portion of the Nonappropriated-Funded (NAF) Construction program. Section 4-4.j.of *AR 420-1* specifies responsibilities of The Surgeon General in Medical Military Construction Programs. *DA Pam 420-9* shows an MCA program development flow chart, illustrating the process for MCA program design through execution.
- (1) Projects for construction of new or replacement facilities costing more than \$750,000 must be submitted to Congress for. The process for preparing the documentation for Congress is known as construction programming. Typically the installation master planner who works within the Directorate of Public Works prepares this documentation. Installation master planning supports the process by coordinating and preparing the 1391.
- (2) Medical Construction programming is divided into several funding categories. The medical construction program (MED MILCON) is used to fund construction of new, or expand, clinics, hospitals, medical training facilities, and medical research facilities. MCA is used to fund the construction of barracks, administrative buildings, childcare centers, and many other types of non-medical projects. Additionally, Army funding from MCA and BRAC may fund construction, replacement and/or expansion of medical facilities.
- c. Requirements Identification. Identifying requirements for the MED MILCON program is the responsibility of the entire Army Medical community. Once identified, MED MILCON projects are included in either the Future Years Defense Plan, or the Long Range Plan. The objective of a 50-year life cycle for the medical infrastructure can only be achieved if requirements for construction projects are identified early in the planning process and supporting documentation is carefully completed. All projects must have as a minimum a front page DD 1391 entered into the 1391 processor system, which accurately portrays the requirements, scope and cost for the proposed project.

- d. MED MILCON Development. To develop the MED MILCON Program, each year the ASD(HA) requests a prioritized listing of all requirements for MED MILCON projects for a six year period. The Army's listing of projects is developed by the MSCs and submitted through the USAHFPA and the Army Staff to ASD(HA). Typical projects include:
- (1) Complete replacement of a facility. Criteria for a justification for a replacement facility include:
 - There is an additional mission.
- The current facility is substandard and cannot pass accreditation (even if the Life Safety Upgrades (LSU) or Addition and/or Alteration (ADAL) is performed.
- An economic analysis identifies a new facility as more cost effective than the LSU or ADAL.
- (2) Consolidation of two or more freestanding facilities. Consolidations generally occur when two or more facilities are required for one mission. Justification for consolidation depends on the condition of the facilities and the impact numerous facilities have on the mission.
- (3) Addition and/or alteration (ADAL) to an existing facility. An ADAL is required when space, services, or systems are required in addition to the existing facility. This assumes that the existing facility is in adequate or repairable condition.
- (4) LSUs are required when NFPA standards are not met, or when the facility cannot obtain JC accreditation. Generally, Joint Commission accreditation is not obtained due to facility deficiencies, which cannot be remediated with simple repairs or corrections.
 - e. Documentation. Validation documentation required for a MED MILCON project:
- (1) Project Planning Package/1391. The DD 1391 is used to officially request project authorization and appropriation by Congress. As soon as a MED MILCON requirement is identified, a DD 1391 should be initiated at the Installation level. The MED MILCON program is a six-year program. The fiscal year of execution of a MED MILCON project can be estimated to be six years from the time of project identification. The fiscal year of execution will be adjusted annually, as the MED MILCON project develops. With few exceptions, such as a Congressional insert, DoD requires that project identification be at the 35% design (concept) stage before the DD 1391 is submitted to Congress.
- (2) Project Narrative. Project Narrative summarizes the sizing decision process, siting, significant planning information and results.
 - (3) PFD. PFD, space program, including the required number of parking spaces.
- (4) Equipment Planning. USAHFPA is responsible for planning for installed (built-in) medical and dental equipment and the associated MILCON budgeting to support this requirement. HFPA shall provide the MTF with an initial equipment listing based on the Program For Design for their review and input prior to furnishing the document to the Design Agent. Each equipment list may be tailored or modified by the using Military Department as appropriate. Equipment in Logistical category Codes E and F may be altered by the Military Department if funding source requirements are not exceeded.
- (5) Project Book. The Project Book summarizes existing site conditions and utilities. The following information, at minimum, is required:
- (a) Area maps, location maps, site location, site description (to include grades, gates, etc), style of architecture, construction season limitations, seismic, wind and snow considerations, SOFA, host country agreements, soil and foundation conditions, utility conditions (water, sewer, power, steam, electrical capacities and location), site restrictions (airfield, AICUZ potential helipad approach/departure zone obstructions, flood land, rights-of-way, etc.), and National Capitol Planning Region considerations, etc.
- (b) Utility availability, existing fuel sources, central heat or chilled water systems and capacities, power service characteristics and locations, electrical distribution, water and wastewater considerations.
- (c) Environmental impact requirements, archaeological and historical considerations, explosive ordinance locations, contaminated soil (fuel, asbestos, etc.), coastal zone considerations, wetlands and watershed considerations, threatened and endangered species

considerations, water quality, air quality, asbestos contamination, protection of natural resources information, and any other Environmental Protection Agency (EPA) or OSHA considerations necessary which might impact the MILCON project.

- (d) Security requirements, contingency or blast considerations and Anti-Terrorism / Force Protection (AT/FP) requirements.
 - (e) Fire protection considerations, such as accessibility and water supply.
- (f) Communications, information or data systems, telephone and signal interface requirements for fire, police, etc., telephone switch capacities and line availability for MILCON project, Energy and Utility Monitoring and Control System (EMCS/UMCS) interface, master antenna, cable TV and closed circuit availability, computer interface, and all other similar or useful information.
- (g) Preliminary analysis of replacement versus addition/alteration where requested by Defense Medical Facilities Office (DMFO).
 - (h) Completed site survey.
- f. MILCON Project Space Management: The MILCON replacement of a facility always draws auditors and high-level command interest and requires special emphasis. The cost-effective reuse/demolition of the old facility is always one of the major items of interest. It is mandatory to complete the following procedures at least 12 months prior to occupancy of the new facility. Once completed, update the process periodically until final disposition of the old facility occurs.
- (1) Establish a space utilization inventory for new and existing facilities by department or activity. The space inventory already exists for new facility in the form of the PFD. The PFD is the space program that the architect used to design the new facility. The PFD identifies assigned personnel (included are the contract and partners if identified during the programming stage) and the room or space required by these personnel and their activities. If the MTF does not have an existing inventory of assigned space, the MTF must develop it. If a building is excess, determine only the buildings gross area. This will identify all known excess facilities and provide a departmental inventory of assigned space for all activities not included in the new facility.
- (2) Calculate space requirements by department or activity. This requirement already exists in the PFD. The HFPA prepare the PFD to meet the DoD medical space planning criteria. The only activities not covered by the PFD should be as a result of new missions or activities purposely not included in the new construction. Calculate the space requirements for these activities using the DoD Medical Space Planning Criteria (MSPC). This criterion exists in a PC-based, automated format that is available from HFPA. The DoD MSPC is contingent upon optimal conditions at a medical center. Because of this, you may find that the criteria are above what your MTF actually requires. This will not be unusual especially at community hospitals. In those instances, use your professional and clinical common sense to establish a requirement that meets the needs of your activity. There should be few, if any, instances where the planning criterion does not provide sufficient space.
- (3) Identify space allocation deficiencies and excesses by department or activity. This step is simply a comparison of the space inventory versus the space requirements. This will identify space deficiencies and excesses.
- (4) Develop and evaluate space management options. There are basically three ways to satisfy space deficiencies.
- (a) Consolidate into the best existing facilities. The activity must begin by evaluating existing facilities to determine if any remaining facilities can satisfy the space deficit. If renovation is necessary, compare the renovation cost to the cost of new construction and leasing. If renovation is the most cost-effective solution, the activity must consolidate into the best facilities. In no instance will a World War II wood building be acceptable as a medical facility. Vacate all World War II wood buildings as soon as possible and find other facility solutions to replace them.
- (b) New construction, permanent, or temporary. If acceptable existing facilities are not available, take steps to initiate new construction projects. This can be done as a submission to our minor construction program (greater than \$25K but less than \$750K of new work); the Unspecified Minor Construction Program (greater than \$750K but less than \$1,500,000); or the

construction is not possible in the required time, a temporary facility may be the interim solution. In all instances, an Economical Analysis of renovation versus new construction versus lease must be available.

(c) Lease. If leasing is a viable option, the Economical Analysis must prove that it is the most cost-effective solution.

8-10. FINANCIAL MANAGEMENT

- a. General. Facility managers shall adhere to financial guidance published by ACSFAC and ACSRM on an annual basis, and any SRM and real property services policies issued by the DCSRM. All transfers of funds into and out of SRM Accounts (Resource Summary Programs R, S, and X) require HQ USAMEDCOM, Office of the ACSFAC approval. Reference DFAS-IN Manual 37-100-xx (year), OMD funds are to be used for all facilities in the DHP inventory. All new work less than \$25,000 will be charged to the activity mission core funds.
 - b. Facility Restoration and Modernization.
- (1) General. Restoration and Modernization provide resources for improving facilities. Restoration includes repair and replacement work to restore facilities damaged by lack of sustainment, excessive age, natural disaster, fire, accident, or other causes. Modernization includes alteration of facilities solely to implement new or higher standards (including regulatory changes), to accommodate new functions, or to replace building components that typically last more than 50 years (such as foundations and structural members).
- (2) Program X. Restoration and Modernization is distributed under the Program X of the Resource Summary through the major subordinates command or directly from HQ USAMEDCOM. Restoration and Modernization projects, termed renewal projects, which have a sustainment component, will be executed as restoration and mode.
- (3) Minor Construction. Minor Construction ("new work") over \$25K is part of Restoration and Modernization. Statutory limitations on minor construction projects are still in place under SRM. New work that is less than \$25K shall be funded with Program M and not with Program R dollars.

c. Sustainment.

- (1) General. Sustainment is distributed under Program (S) of the Resource Summary through the RMCs/MSCs or directly from HQ USAMEDCOM. Sustainment funding is programmed specifically for the routine maintenance, minor repair, and major scheduled repair of category 500 and certain non-category 500 buildings that are included in the baseline inventory to the five-foot line unless approved by MEDCOM Chief of Staff. This includes regularly scheduled adjustments and inspections, preventive maintenance tasks, and emergency response and service calls for minor repairs. It also includes major repairs or replacement of facility components (usually accomplished by contract) expected to occur periodically throughout the life cycle of facilities. It does not include repairing or replacing equipment in place (i.e., small refrigerators or X-Ray machines) or furniture, or building components that typically last more than 50 years (such as foundation and structural members), or housekeeping contracts.
- (2) Routine Maintenance, Minor Repairs. This portion of the Program (S) funds is distributed to the activity and is limited to direct cost of routine maintenance and minor repairs. The Facility Sustainment Model (FSM) is the basis for generating the funds for this portion of the Program (S) distribution. Program S funds should be allocated and monitored by the Regional Facility Director. Program S funds shall not be used for:
- (a) New work that alters or renovates areas or upgrades systems to higher standards. New work that is less than \$25K shall be funded with Program (M).
- (b) Core facility management branch staffing positions unless they are directly assigned to maintenance activities or quality assurance Inspections of maintenance activity. Core Staffing is distributed under Program (M).

- (c) Facility Operations: Facility operations includes manpower authorizations, peculiar and support equipment, necessary facilities, contracts, and associated costs to plan, manage, and execute these functions:
- Utilities to include plant operation and purchase of commodities which includes labor and materials such as chemicals for generating steam, hot water (potable and non-potable), chilled water and purchasing diesel fuel for the generators and/or boilers
 - Pavement clearance including snow and ice removal from roads, piers, and

airfields

- Lease costs for installation real property including off-base facilities
- Grounds maintenance and landscaping
- Real property management and engineering services including special

inspections of facilities and master planning

- Pest control
- Custodial services

Facility Operations is distributed under Program (M). Reimbursement for facility operations services should be based on the local ISSA.

- (d) Facilities not to be funded with DHP funds IAW DA Pam 415-28:
 - Barracks
 - In-out processing facilities
 - PX/Commissary Pharmacies
 - ASAP facilities
 - Non-cat 500xx or 310xx facilities
 - Leased facilities
 - Re-locatable facilities
 - WTU facilities (admin, SFAC, barracks, etc.)
- (e) Personal Property: Repairing or replacing non-attached equipment (portable food service equipment, refrigerators and/or ice makers on wards, etc.) or furniture.
- (f) Restoration and Modernization: Restoration includes repair and replacement work to restore facilities damaged or degraded by inadequate sustainment, excessive age, acts of war, natural disaster, fire, or accident. Modernization includes alteration of facilities solely to implement new or higher standards, to accommodate new functions, or to replace building components that typically last more than 50 years.
- (g) Other: Environmental compliance, specialized historical preservation or costs related to acts of God, which are funded elsewhere.
- (3) Scheduled Major Repairs. This portion of the Program (S) funds is limited to scheduled major repairs of building components that have reached their life expectancy. Program (S) includes major repair projects funded from the RMC \$25-500K funds. RMC \$25-500K funds used by the region for restoration or modernization projects are converted to the X program through ACSFAC. The availability of the funds for major repair projects may be dependent upon the severity of the decrease in funding level. ACSFAC will approve funding projects above \$500K based on priority ranking and availability of funds. Regional and local RMs should not fund projects greater than \$500K with Program (M) funds without ACSFAC approval of FSM and Maintenance Contracts. Existing maintenance contracts that do not have separate contract line items for work other than routine maintenance and minor repair, such as plant operations or ground maintenance shall be modified with new contract line items. Any changes to existing maintenance contracts shall not cause an increase in the approved Sustainment funding level. New maintenance contracts shall also be designed accordingly to be within Sustainment funding levels. Office of Secretary of Defense (OSD) FSM does not have a

requirement for plant operations, grounds maintenance OSD specifically excludes:
" custodial services, grass cutting, landscaping"
from the sustainment definition and states it should be part of facility operations.

- d. Capital Investment. USAMEDCOM real property investments in excess of statutory limits for the use of O&M funds for new work will typically be programmed as MED MILCON. Responsibility for this program rests with HFPA (see paragraph 8-9.) The MTF in concert with the MTF Master Plan development will identify long range MILCON initiatives through the RMC for corporate programming and support. Completion of a DA Form 4283 is recommended, though the project will require a DD Form 1391 for approval above USAMEDCOM and the Installation. HFPA will program for all related funds to support the project, including design, Initial Outfitting, and Transition.
- e. Real Property Services. Real Property Service includes the cost of utilities, plant operations, municipal services, fire and emergency response services, and facility engineering services. Facility managers should consult their respective Resource Manager to ensure utility payments are based on actual metered costs for those metered buildings.
- f. Environmental Program. Environmental dollars are "fenced" and can be used only for environmental projects. This program has high visibility. Execution is monitored against programmed requirements identified in the Environmental Program Requirements-USAMEDCOM (EPR-M) and the Environmental Program Requirements (EPR) data submittal for DHP dollars, respectively. DHP environmental dollars are distributed through Program E of the Resource Summary and are based on requirements identified in the EPR-M. Movement of Program E dollars between activities will be coordinated with the ACSFAC Environmental Office.
- g. Prior Year Funding. Projects awarded but not completed in the same year may require prior year dollars for within scope modifications. Send requests for prior year funds to your local resource manager. If funds are available, your resource manager will use the documentation to fund the increase. If funds are not available locally, forward the request to ACSFAC, or contact ACSFAC POC at 210 221-8077 or DSN 471-8077.
- h. Site Preparation. Refer to paragraph 8-9e of this chapter for financial limitations of equipment site preparation.

8-11. REGULATORY CONTROLS AND ACCREDITATION

- a. General. The FM shall be responsible for ensuring that all buildings are in compliance with regulations, codes, and accreditation standards applicable to the building's construction type and function. In all cases, the buildings shall comply with the Life Safety Code, NFPA 101. All buildings that house patients or in which patients receive treatment shall remain in compliance with Joint Commission standards. For research facilities, the FM shall comply with all applicable accreditation organizations, such as the CAP, and the AAALAC.
- b. Regardless of whether the facility must be accredited by the Joint Commission or not, the FM shall be responsible for the development of a Utility Management Performance Plan (UMPP) and coordination of pertinent sections of all other required performance plans. The UMPP shall cover:
 - FM Responsibilities, Organization, & Staffing
 - Systems Overview and description
 - Facility Training program and requirements
 - Critical Systems List and inventory
 - Maintenance procedures

- Emergency preparedness procedures
- Testing Requirements
- Performance Indicators
- c. Environmental Management.
- (1) Refer to AR 200-1 and AR 200-2. Within the context of the facility manager's organizational span of control, the facility manager, the Chief of Logistics, the Safety officer, and the Environmental Science Officer (ESO) are the primary personnel responsible for environmental compliance in USAMEDCOM facilities. Environmental compliance at the installation is the responsibility of the installation Environmental Division who often is part of the Directorate of Public Works. All regulatory issues should be coordinated through the ESO.
- (2) Environmental Compliance on Projects: It is the facility manager's responsibilities to make sure that scope of all major repair projects include environmental abatement, such as asbestos, lead paint, etc. where required. If not sure of the extent of environmental mitigation, the facility manager should have test performed for verification.
- d. DoD Medical Standards. DoD Medical Space Planning Criteria, DoD Medical Guideplates, and *UFC 4-501-1*, *Design: Medical Military Facilities* provide guidance for the planning, design, and construction of replacement USAMEDCOM health care, research and development, and medical education facilities. These standards provide the basis for HFPA's development of MED MILCON projects which are verified by PPMD. They also are guidance for the planning of various SRM projects, both medical functional Renewals and infrastructure repairs and upgrades. The Clinical and Technical Section (CaTS) of HFPA validates projects to ensure requirements are met, and assist with the development of alternative solutions where site conditions don't allow full compliance.
 - e. Acquisition regulations.

8-12. MEASURING PERFORMANCE

- a. General. All medical, dental, veterinary, research, support and installation facilities listed on the baseline real property inventory will be evaluated to identify condition and capability deficiencies as part of FLCM. In addition to FLCM, the USAMEDCOM Facility Strategy is influenced by the practice of management via a "Balanced Score Card" (BSC). The Surgeon General of the Army/ USAMEDCOM Commander has instituted the use of the BSC as the strategic management tool. It is the bridge to operational actions that realize strategic goals and objectives. Facility management performance is based on both internal program review and external benchmarks. Internal program review for facility management operations is accomplished through the Organizational Inspection Program (OIP) at the USAMEDCOM and RMC/MSC levels as prescribed by AR 1-201, AR 20-1 and MEDCOM Reg 1-2.
- b. MEDCOM facilities, including medical, dental, veterinary, research, support and installation facilities listed on the baseline real property inventory shall undergo a detailed engineered inspection every three years to identify valid infrastructure condition deficiencies.
- (1) All medical and dental facilities will be evaluated annually in conjunction with the tri-service business planning cycle to identify space capability deficiencies.
- (2) All valid condition and capability deficiencies will be listed IAW MEDCOM's Requirements and Project Management Modules guidance and procedures document titled "Requirement & Project Management Utilizing the DMLSS-FM Requirements Module & Project Management Module" dated 9 September 2010. Annually in October the list of condition and capability deficiencies shall be updated to remove funded or invalid deficiencies, to affirm or revise the deficiency priority, and to update the deficiency scope and estimated cost as necessary to reflect prior year investment activities and current mission changes. The procedures for updating the deficiency data is found in the MEDCOM's Requirements and Project Management Modules guidance and procedures document.

- (3) All capital investments including MILCON and Maintenance, Repair and Renewal (MRR) projects greater than \$25,000 that are submitted for funding or programming shall include the estimated cost of planned corrected condition and capability deficiencies as part of the data call. As projects are funded, the deficiency requirements will be removed from the condition and capability deficiency list IAW the MEDCOM's Requirements and Project Management Modules guidance and procedures document.
- (4) The MEDCOM and RMC/MSC balance score card will include a metric to measure facility improvement based on MEDCOM guidance and targets.
- (5) Annual submission of AMAP and ISR assessments will be accomplished as part of the November deficiency data update with reports generated from the updated data.

c. Responsibilities:

- (1) MEDCOM ACSFAC will:
- (a) Centrally plan and fund the tri-annual facility detailed engineered assessment.
- (b) Centrally pull annual data and complete capability analysis in conjunction with the tri-service business planning cycle.
 - (c) Initiate and assist MTF completion of the annual deficiency update process.
- (d) Provide annual guidance to Regions establishing critical systems improvement targets and requesting feedback for the current year project program.
- (e) Present quarterly AMEDD BSC metrics from planned capital investment information.
- (f) Centrally pull annual data and complete AMAP and ISR analysis for input to the annual Department of Army reports.
 - (2) RMCs/MSCs will:
- (a) Review and validate, with the local site facility managers, the engineered assessment data and annual capability deficiency evaluations.
- (b) Assure local site facility managers review all condition and capability deficiencies annually and update the data for accuracy and priority IAW the MEDCOM's Requirements and Project Management Modules guidance and procedures document.
- (c) Provide a feedback to ASCFAC indicating which critical system deficiencies will be corrected with the current year project program.
- (d) Present RMC/MSC BSC metrics to measure region progress towards targeted improvement and MEDCOM guidance.
- (e) Review AMAP assessment report and ensure regional capital investment program complies with the corrective action plan.
- (f) Provide ISR input data, from the MEDCOM deficiency analysis, to local site facility managers and review resultant ISR report.

d. Procedures:

- (1) Every three years an engineered assessment contract will be developed and awarded by ACSFAC to assess all real property assets listed on the MEDCOM baseline inventory.
- (2) An update of the condition and capability deficiency data will be initiated in October each year by MEDCOM and accomplished by activity facility managers. Each deficiency for the site will be reviewed for correct status, priority, scope and cost. Changes for the data will be made by the local staff when possible or centrally by MEDCOM ACSFAC as needed. At the conclusion of the update process, the data will be used for final end of FY BSC metric to measure improvement in condition and capability and will be the basis for the baseline deficiency list for the next FY investment program.
- (3) Each year as activities identify space capability deficiencies, they will be entered into the data base. The estimated scope and cost may be developed locally or with assistance from outside consultant sources. One source for identification of capability deficiencies will be the tri-service business planning cycle where space data will be compared to business data for analysis of space productivity. Invalid capability deficiencies should be removed from the data during the annual data update.

- (4) Each year as activities develop their capital investment program, they will provide the estimated cost for all condition and capability deficiencies being corrected by the investments submitted. The relationship between project data and requirements data will be accessible using JMAR.
- (5) Each quarter project management and requirements management data will be extracted from JMAR providing a measure of the planned improvement in condition and capability deficiencies obtained from within the capital investment of projects greater than \$25,000. This measure is the basis for the AMEDD and RMC/MSC BSC metrics.
- (6) Each year in October, MEDCOM ACSFAC will initiate an annual review and update of condition and capability deficiency data. At the completion of the update process, the data will be used by MEDCOM to generate the AMAP facility assessment for medical and dental facilities. Additionally, the updated data will be used to generate the Q-Rating report to ACSIM for top loading into the ISR.

8-13. FACILITIES ASSISTANCE AND ASSESSMENT SUPPORT TEAM (FAAST)

- a. General. The FAAST is the ACSFAC's strategic management tool to measure performance and provide quality assistance and support.
 - b. Vision: Consistently high standard for facility operations and sustainment processes.
- c. Mission: Improve Operations and Sustainment for AMEDD facilities through assistance, assessment, feedback, and oversight relative to FLCM and Best Business Practices
 - d. Objectives.
 - (1) Improve System Reliability
 - (2) Reduce risk of infrastructure failure
 - (3) More efficient maintenance process
 - (4) Reduce Cost
 - e. Types of Visits:
- (1) OIP: Organizational Inspection Programs at the USAMEDCOM level. Also, by request to assist at the RMC/MSC level.
- (2) CLRT: On occasion, the FAAST may accompany the Command Logistics Review Team (CLRT) to review facilities at the MTF and Research Facility level. Visits are scheduled.
- (3) Facility Manager Support Visit: When request to assist by the RMC/MSC, visit a new FM between 4 and 6 months after they are hired.
- (4) SAV: Staff Assistance Visits are requested through RMC/MSC OPS to MEDCOM OPS.

8-14. TRAINING AND CAREER DEVELOPMENT

- a. Purpose. Requirements of accreditation agencies, such as the Joint Commission, places significant emphasis on physical plant management and reinforce the need for a comprehensive facilities career enhancement and educational program.
- b. Facility Management Responsibilities. Facility managers are responsible for the development and implementation on all aspects of training associated with their core responsibilities. Facility managers are required to develop an annual training program for all personnel within the facility management branch. The program includes the nature of the training, whether the training is a regulatory requirement, the personnel assigned the training, the budgeted amount for the training, and the funding source. Training plans will be submitted to ACSFAC, Training Coordinator, as requested, on an annual basis, so that the Training Director

can consolidate, budget, and schedule training events associated with the USAMEDCOM facility management corporate program for career enhancement.

- c. ACSFAC Corporate Training Program. The USA USAMEDCOM ACSFAC Health Care Facilities Branch provides assistance to MSCs, Regional, and MTF Facilities personnel in areas of facility management training, and educational career enhancement guidance, and policy determination. These areas are addressed through the Facilities Management Training Coordinator and the Facility Management Support Operations Center. The Health Care Facilities Branch also offers technical guidance to MSCs, RMCs, and MTFs on O&M issues. The USAMEDCOM facility management corporate program for career enhancement analyses functional skills required for facility managers and FMB staff members, identifies primary training, continuing education, and developmental requirements, and develops staffing methodologies to maintain a high level of expertise in all USAMEDCOM facilities. Many functional skills sets and core competencies have been identified, and are being addressed in basic and advanced facility management courses. The objective of the USAMEDCOM facility management corporate program for career enhancement is to maintain a high competency rate for personnel within the facility management branches.
 - d. Training and Educational Programs.
- (1) A DoD Tri-Service Medical Logistics Facilities Management training program has been established to cover the basis areas necessary to manage health care facilities. The purpose of the course is to provide a broad overview of DoD Medical facility management, and to insure that facilities are operated and maintained in accordance with applicable standards, such as Joint Commission, NFPA, OSHA, and EPA.
- (2) The Facility Management Applied and Continuing Education course (FM-ACE) is offered through the USAMEDCOM ACSFACACSFAC Health Care Facilities Branch on an annual basis. The course is an applied continuing education course. The purpose of this course is to provide facility managers with an advanced level of continuing education and state-of-art information on a wide range of facility issues, such as CMMS, reliability-based maintenance, and enhancement of customer service.
- (3) The US Army Corps of Engineers, Huntsville Division, offers many training courses related to facility management through the Proponent Sponsored Engineer Corps Training course. Facility managers can contact US Army Corps of Engineers directly for application to courses.
- (4) The USAF Material Command, School of Aerospace Medicine offers environmental courses in hazardous waste and emergency response, as well as other environmental courses. Additionally, a comprehensive program for environmental training is offered at Fort Sill, OK, Directorate of Environmental Quality.
- (5) Some universities offer degree programs and short courses in facility management related subjects. At the time of this publication, a listing of these programs and courses is not available.
 - e. Facility Certification Courses.
- (1) The American Hospital Association offers a Certified Health Care Facility Manager certification exam for qualified facility managers.
- (2) Certification as a Facility Management Administrator is offered through Building Owners and Managers Institute (BOMI), Arnold, MD.
- (3) Other facility management certification programs include the Certified Plant Maintenance Manager course through the Association for Facilities Engineers and the Certification in Health Facility Management, offered through the American Society of Health Care Engineers (ASHE).
- (4) Funding. Funding for training, education, and certification is the responsibility of the activity. In some cases, sustainment funds can be used for this purpose (refer to the latest USAMEDCOM Facility Information Bulletin for limitations).

- f. Career Development. Facility Management Training:
- (1) Facility Management Basic Course: The objective is to introduce Facility Managers to the basic overview of the Medical Facilities Management and to teach the Integrated Facility Life Cycle Management philosophy.

Location:	San Antonio, TX	Frequency: Annually	Duration: One week
Location.	San Antonio, 12	Trequency. Annauly	Baration. One week

(2) Facility Management Applied and Continuing Education Course: The objective is to provide state of the art managerial and technical information for facility managers and facility directors.

Location: Varies	Frequency: Annually	Duration: One week
------------------	---------------------	--------------------

(3) Health Facility Planning Agency Post Graduate Short Course: The objective is to encourage AMEDD facilities community cross training and understanding as well as to enhance tri-service, interagency and civilian sector collaboration and synergy on execution processes and lessons learned to realize improved efficiencies and quality in all phases of health facility planning, design, and construction. Whenever practical, this symposium is held in conjunction with the ASHE Planning, Design, and Construction (PDC) Annual Conference.

Location: Var	es Fred	guency: Bi	iannually [Duration: C)ne week

(4) Joint Services Facility Management Symposium: The objective is to provide gain critical insight into external organizations from all services and the DVA with the goal of becoming competitive and proficient managers of our health care infrastructure. Whenever practical, this symposium is held in conjunction with the ASHE Annual Conference and Technical Exhibition.

Location: Varies	Frequency: Biannually - sponsorship rotates between services	Duration: One we	ek
------------------	--	------------------	----

(5) ASHE Annual Conference and Technical Exhibition. The objective is to promote professional facility management through a recognized institution for health care facilities planning and sustainment, and to provide a means for structured professional development and facility management certification. ASHE provides up-to-the-date information on health care engineering.

Location:	Varies	Frequency: Annually	Duration: Five Days
i i ocanon.	Valles	Frequency Annuany	LIDULATION, FIVE DAVS

(6) Corps of Engineers, Huntsville, AL, Corps of Engineers DFWPROSPECT Courses: The objective is to provide facility management personnel at all levels with access to current courses and areas of interest that may not be available though the Corporate Career Enhancement Programs. See Purple Book for details.

(7) Health Services Medical Materiel Management Course: The objective is to familiarize Logisticians with the organization and responsibilities of the facility management branch in a MTF.

Location: AMEDDC&S	Frequency: Varies	Duration: Two hours

(8) Intern Program. The objective is to supplement the attrition of USAMEDCOM's current inventory of professional facility managers and facility manager staff with newly trained staff. This program is operated through Madigan Army Medical Center Engineering Department. Applications are accepted on a bi-annual basis. Contact USAMEDCOM for detailed information.

9-1. AGENCIES SUPPORTING MEDICAL MATERIEL READINESS

- a. ACOM/ASCC/DRU (FORSCOM/USARPAC-EUSA/USAREUR): Sourcing Unit ACOM/ASCC/DRUs will provide Unit funding and identify requirements for all medical (SRC 08) units under their commands. ACOM/ASCC/DRUs are responsible for supporting the required Contingency Plan and Operations Plan with Units adequately resourced to meet the warfighting combatant commander's requirements.
- b. USAMEDCOM/OTSG: Programs, budgets, and executes central management of the Class VIII commodity, to include DA-funded, centrally-managed programs APS, MCDM, UDP, Installation Support Package (ISP) and commercial business interaction. They also provide the doctrine, regulations, and policy for the medical force.
- c. Medical Research and Materiel Command (MRMC): Serves to integrate the testing, research, and materiel developer to identify the future medical threat, treatment requirements, and provide the standardized support for Operating Force organizations. MRMC commands the USAMMA and the MMC. These two USAMEDCOM materiel agencies provide assembly management and other centrally-managed support to CONUS and OCONUS theaters.
- d. The USAMMA: Serves as the designated central medical materiel manager for USAMEDCOM/OTSG. The USAMMA manages strategic and operational medical materiel programs that support Operating Force Units in all components and serves as the materiel developer for Army standardized sets.
- e. Medical Logistics Support Team (MLST): Represents the USAMMA capability to handoff APS and other TSG contingency stocks to deploying units falling in on APS. The MLST operates under the operational control of the Army Materiel Command's (AMC's) Logistics Support Element and IAW the command surgeon guidance.
- f. Regional Medical Command (RMC): RMCs shift assets to support major mobilization requirements and provide resource management and contracting support to adequately support installation and deploying Unit requirements at the direction of USAMEDCOM/OTSG. RMC directs IMSA actions to support mobilization, deployment, and redeployment activities.
- g. Installation Medical Supply Activity (IMSA) [Force Projection Platform {FPP}/Force Support Platform {FSP}]: Provides direct support for all standard and non-standard requests for medical material and equipment maintenance:
- (1) Assists with storage and distribution of USAMEDCOM/OTSG centrally managed programs.
 - (2) Provides all required Class VIII support to deploying units.
- h. DLA Troop Support: Provides DLA/DoD interface for the Class VIII commodity. Provides commercial contracting and medical materiel support capability through the Defense-Wide Working Capital Operating Fund.
- i. Medical Logistics Management Center (MLMC): Provides an automated Single Integrated Medical Logistics Manager (SIMLM) support function for the Combatant Commander (COCOM) collecting and providing detailed medical materiel management functions allowing real-time commodity management and feedback to the force provider to ensure complete logistics coverage for a theater of operations.
- j. Army Medical Department Center & School (AMEDDC&S): Develops the doctrine, validates the current standards of care, and trains the medical logistician. Additionally, AMEDD&S Coordinates the training and modernization of the medical force with other Services and within the DA.

k. The Directorate of Combat and Doctrine Development (DCDD): Serves as the combat developer, integrating doctrine and standardizing requirements in conjunction with the expressed capability requirements of the combat force.

9-2. BACKGROUND ON MEDICAL MATERIEL READINESS

- a. Class VIII materiel support for Army Units is divided into several categories:
 - (1) Non UA Materiel (clinician or mission specific, non-standardized)
 - (2) Non Centrally-Managed UA Materiel (Unit funded, centrally standardized)
 - (3) Centrally Managed (the USAMMA and DLA Troop Support-managed, standardized)
 - (4) Medical CBRN Defense Materiel (MCDM)(OTSG-owned, USAMEDCOM/USAMMA-

Managed)

- (5) Army Pre-Positioned Stocks (APS geographically distributed, DA-owned, USAMMA managed)
- (6) Army Emergency First Responder Program (AEFRP) and the joint Installation Protection Program (IPP) (USAMEDCOM-owned and managed)
 - (7) Radioprotectants (DoD-owned)
- b. The USAMMA is responsible for the initial fielding of the MMS and MESs that comprise a Unit Basic Load (UBL). These SKOs are currently fielded as outlined in *AR 40-61*. The IMSA is the source of supply to fill Unit-generated shortages (consumed items, unit assemblage updates, expired items, and field losses) for all Units. In order to maintain readiness, all supplies must be on hand, on order, or part of a pre-arranged agreement where previously identified items may be obtained through PVs or other contract sources. Based upon unit deployment timelines, it is the Unit's responsibility to maintain their basic load, unless covered by a centrally-managed program. Units must submit funded requisitions to procure these items. The IMSA will map requirements to ensure that there is a viable acquisition tool in place to procure these items. The Unit is required to make annual coordination with the IMSA to identify shortages and coordinate sources of supply.
- c. All medical Units must coordinate their requirements for medical materiel to the supporting IMSAs annually. Reserve Units will maintain only the non-expendable and durable components of their UBL. The IMSA will be the source of supply to acquire the Class VIII expendable UBL items to support Reserve Component (RC) Units upon mobilization. The IMSA will match these requirements to a source of supply to ensure rapid acquisition. All Units will validate that the acquisition timeline supports their wartime mobilization mission.

d. Managed Materiel

- (1) Non Centrally Managed: Division And Below (DAB) Units must maintain their basic loads and fill Unit-generated shortages, UA updates, and mission-specific items. Commanders will maintain UAs per guidance in this *SB 8-75-11*, Chapter 10. The AMEDD does not centrally manage material for active component divisional Units. DAB medical units are expected to deploy with their entire Class VIII UBL.
- (2) Centrally Managed: For rapid deployment/contingencies, however, DA Deputy Chief of Staff Operations may identify and direct that a DAB Unit will be supported by centrally managed Brigade sets from APS (reference *SB 8-75-S7*, 20 July). These directions will be published in the applicable OPORD.
- e. The USAMMA centrally manages Class VIII materiel for early deploying Active and Reserve Medical Units at the level above Division. This materiel serves as initial deployment medical UBL for deploying Units. The materiel contained in this program is identified in the SB 8-75-S7. The USAMMA, USAMEDCOM, and the deploying Unit will coordinate for acquisition and hand off of class VIII materiel in a contingency. The MLST is the medical materiel hand-off team that is an integral part of the Army Materiel Command Logistics Support Element (LSE). The MLST will hand off Class VIII UDPs and APS as directed by the USAMMA in coordinated effort with the deploying Unit.

9-3. COMMON READINESS MATERIEL ITEMS

CTA 8-100 is the source for all deployable Unit common medical items (Chap Stick™, foot powder, first-aid kits, etc.). These items are requested through the supporting IMSA. CTA 8-100 provides a basic guideline for the quantity of items to order for a given Unit. Unit supply personnel order these items using OMA funds.

- a. Combat Lifesaver (CLS) Bags/Training: These are service-regulated items. They are ordered through the supporting IMSA with a justification memorandum attached detailing the personnel who will receive the MES, and their current training qualification. Only currently certified CLS personnel will receive the MES. Units will store the controlled components of CLS bags to prevent misuse IAW *AR 190-51* (Unit safe, with designated/controlled access; inventoried quarterly). MES CLS is accounted for as a durable item and hand-receipted to the user level.
- b. Patient Movement Items (PMI): PMIs are initially issued with SKOs to Units identified during contingency operations. Replenishments are done by line-item requisition or direct exchange on a one-for-one basis with other Units during patient transfer. PMIs are service certified for Air-Worthiness Standards based on Service specific airframes and intended to be used on the service associated evacuation platforms. Hand-receipted durable items are accounted for by item, not serial number or other marking method. Nonexpendables are controlled by serial number except where transferred for patient evacuation (ambulance exchange) see Chapter 12, *DoD Patient Movement Items*, for more information on PMI.
- c. Moulage: Casualty simulation sets, or moulage sets, are CTA-authorized items. Typically, the supporting installation Training Aid Support Center will maintain sets for use. Otherwise, Units will order the sets according to *CTA 8-100* through their servicing IMSA. The sets are durable items and replenished by line-item requisition.

9-4. LEVELS OF SUPPORT FOR MEDICAL MATERIEL READINESS

- a. Division Units: For Units in Divisions, Regiments, and Separate Brigades, medical materiel support is provided by the Division/Brigade/Regiment Surgeon's Office via either the Division Surgeon or the Division Materiel Management Center (DMMC) Medical Supply section (current system). Medical materiel in combat units is highly standardized, decentralized (controlled and managed by operational funds at the lowest level), and sustained by the owning Unit.
- (1) Fielding of UBL: Units are fielded their MESs and other authorized medical items by the USAMMA. The USAMMA Fielding Team conducts scheduled fieldings of Unit MES and other centrally-managed Sets, Kits and Outfits (SKOs) within the Division. The USAMMA provides a one-time fielding for the SKO and upon completion of fielding, transfers accountability to the Unit to maintain and provide status on the SKO through command channels.
- (2) Unit shortages/Sustainment of UBL: Units are funded and expected to maintain their sets to the highest level of fill to ensure readiness of the sets. Initial fielding shortages are filled by follow on ship short packages or direct funding to the Unit to order locally to fill any SKO shortages. Sustainment of the sets is the responsibility of the Unit commander and Division Surgeon (DS). Units will have materiel available within 72 hours. This means that materiel will either be accounted for as on hand, on order with a valid status, or directly available from the source of supply (for unfunded requirements). Units will validate annually through their source of supply (DMMC, and IMSA) the availability of all materiel requirements currently not on hand. Sets with specialty items (Chemical Patient Decontamination) or short shelf-life items (Field Laboratory) will be closely managed to avoid expiration of vital components.
 - (3) The MCDM:
- (a) Deployable Force Package assets of MCDM are centrally managed to support initial issue Individual Service Member requirements for Army personnel deploying to high threat areas. See *SB-8-75-S7* (20 July) for details on management and release of this materiel.

- (b) MES, Chemical Agent Patient Trmt, LIN: M23673 P&D items are centrally managed for early deploying units plus forward deployed, See *SB-8-75-S7* for detail on management and release of this materiel.
- (4) Mobilization/deployment instructions: Upon deployment or mobilization notification, Units will validate their deployment Class VIII DODAAC and order all shortages from the supporting IMSA/SSA for receipt and packaging. Unit UBL is typically considered To Accompany Troops (TAT) and loaded with other Unit equipment. It is essential that these Units deploy with 100% of the required capability as sustainment is based upon that planning assumption.
- b. Levels Above Brigade (EAB): For Corps and higher level units, the typical structure of a Medical Brigade or Command will have medical logistics elements specifically designated to support the medical materiel and equipment requirements for those Units. Unit medical supply personnel will integrate via automated systems into the MLC Combat Automated Support Server Medical system to order shortages and validate status. Units will order and maintain their basic load except where covered by a centrally managed program as discussed below. Where Units are not supported in garrison by their MLC, they will maintain active accounts with their IMSA for all deployment and training Class VIII requirements.
- (1) Fielding of UBL: the process for these Units is essentially the same as Divisional Units; the key difference for selected early deploying (D-Day through D+30) EAB Units is the coverage by UDP for various Unit types (see SB 8-75-S7). For Units covered by UDP, only select materiel is fielded to accompany the non-expendable and durable ARC N and D components of Medical SKOs. Potency and Dated (P&D) items between 1 and 60 months of shelf life are centrally managed in the UDPs associated with those Units, and the Units are not required to maintain or sustain those lines. For Units not covered by a UDP, the requirement for those Units is no different from Divisional Units maintain sets to 100% on hand, on order, or validated as available from the local source of supply.
- (2) Unit shortages/Sustainment of UBL: Units covered by UDP will maintain only designated "non UDP" covered lines at 100% fill. Units not covered by UDP will maintain highest level of fill funded and validate all unfunded requirements through source of supply to ensure acquisition capability subsequent to deployment funding supplements or project codes.
- (3) MCDM: Units will draw/issue/turn-in their MCDM in the same manner as Divisional Units. Hospitals with a DS support requirement will also order and distribute MCDM in accordance with their DS support instructions. (For example, a CSH that supports three (3) Forward Surgical Teams (FSTs), provides MCDM and other supply support.)
- (4) Mobilization/deployment instructions: Per SB 8-75-S7, Units supported by UDP will maintain current contact information with the USAMMA and support fielding and issue plans for that materiel. Except for early deploying Units falling in on APS (UDP and other items), Units will plan and coordinate the transportation of Class VIII through their ITO. The level above Division medical Units is typically more diverse than Divisional Units, and acquisition strategies to cover the greater range of requirements must occur annually between the IMSA and the unit.
- (5) Redeployment: Units redeploying will either conduct a transfer of centrally-managed assets to the relieving Unit (in place) or turn in the centrally-managed assets to the supporting Medical Logistics Unit for return to centrally managed programs. Retention of those centrally managed assets requires further accountability by those Units until they turn in those items.
- c. Operating Force Hospitals (Active Component): Medical Reengineering Initiative hospitals represent the Level 3 and 4 [North Atlantic Treaty Organization (NATO) Role 3] requirements for surgical stabilization and intensive care management of casualties. They also provide direct support for subordinate assigned and attached units, and Area Support for medical logistics when not co-located with MEDLOG Detachments or Companies.
- (1) Fielding of UBL: The USAMMA provides centralized fielding and modernization of Operating Force hospitals. Units are fielded to the current Program Objective Memorandum budget for that year, typically resulting in a 90% fill of non-UDP covered MMS and MESs. Additionally, APS cover early strategic hospitalization requirements due to the large transportation requirement required to move Hospitals.

- (2) Unit shortages/Sustainment of UBL: Units are expected to maintain the fielded level of fill for their sets regardless of their designation as an early deployer (may be required to fall in on APS).
- (3) MCDM: Units will draw/issue/turn-in their MCDM in the same manner as Divisional Units. Hospitals with a DS support requirement will order and distribute MCDM in accordance with their DS support instructions. (For example, a CSH that supports three FSTs will provide MCDM and other supply support.)
- (4) Mobilization/deployment instructions: Upon confirmation of deployment orders, the designated Unit will either receive augmentation in the form of UDP at mobilization station (assisted by the USAMMA Materiel Fielding Team {MFT}) if they are deploying with the first thirty (30 days) or (for early deploying Units) move via airlift (TAT only) and fall in on APS (assisted by the USAMMA MLST).

d. Operating Force Hospitals (Reserve Component):

- (1) Fielding of Mission Essential Equipment Training (MEET) sets: MEET sets are the non-expendable and durable components of selected MMS modules that make up a reserve hospital. MEET sets allow reserve hospital commanders the opportunity to perform the major tasks of setting up (complexing) hospitals and establishing the physical layout without buying and maintaining a vast amount of potency dated or maintainable items. MEET sets are fielded by the USAMMA to reserve component medical hospitals. Units conducting normal Reserve training drill or annual training are expected to purchase expendable components with training funds to make the MEET sets capable of supporting training objectives.
- (2) Reserve Component Hospital Decrement (RCHD) Program: RCHD augments the MEET sets to fill out the remaining requirements to make the hospital fully operational for mobilization and deployment. RCHD assets are stored at Sierra Army Depot (SIAD) and fielded to the Unit at the mobilization station. Units may also be issued a Combat Support Hospital (CSH) from the Mredical Materiel Readiness Porgram (MMRP), which is also stored at SIAD. The Unit and USAMMA MLST or MFT field RCHD.
- (3) MCDM: Units will draw/issue/turn-in their MCDM in the same manner as Divisional Units. Hospitals with DS requirements will support in the same manner as Active Operating Force hospitals.
- (4) Mobilization/deployment instructions: Upon receipt of an alert order, Unit Reserve Support Center liaisons should initiate contact with the OTSG to begin the process of identifying the Unit RCHD requirements to augment MEET sets or the MMRP requirements. Reserve Units, deploying after D+30, are expected to bring their full equipment load to the mobilization station, to further augment with RCHD to the full capacity of their respective TOE/MTOE strength. Units will also receive any supporting UDPs at this time and flow with full equipment. Selected Reserve Units may fall in on active component sets that were released by Active APS supported hospitals.
- (5) Re-deployment: RC Units will redeploy with their equipment. Federal Law requires that RC Units maintain accountability within their component meaning that Active Component Units cannot fall in on RC equipment unless they exchange equipment or receive exception consideration from DA G-3/G-4 via sourcing ACOM/ASCC/DRU FORSCOM, USARPAC/EUSA, and USAREUR]. Upon redeployment, Units will return RCHD/MMRP elements to the RCHD/MMRP program with assistance from the USAMMA MLST or MFT.

e. All Units:

- (1) COMPO 1 Units will establish, at a minimum, an account with valid Assumption of Command orders and current DA 1687 (Delegation of Authority Signature Card). Units will provide a copy of their Class VIII shortages to their supporting IMSA on an annual basis.
- (2) COMPO 2/3 units will provide valid unit contact information. This information should include at a minimum, unit name, Commander's name, address, phone number, email address of medical supply POC. This information must be updated biennially or upon unit relocation.
- (3) Units are expected to maintain the highest level of readiness for which they are funded. Units are expected to deploy at greater than 90% of MTOE required strength for equipment in order to be certified by an installation commander.

(4) Units will receive applicable centrally managed materiel (typically MCDM) upon receipt of valid deployment orders or by Surgeon General directed and approved release (contingency support requirements).

9-5. MEDICAL CBRN DEFENSE MATERIEL (MCDM)

MCDM is centrally managed by the OTSG and executed by the USAMMA. See DA *SB-8-75-S7* for details on management and release of this materiel.

9-6. ARMY EMERGENCY FIRST RESPONDER PROGRAM AND THE INSTALLATION PROTECTION PROGRAM

The AEFRP and the joint IPP provide CBRN Pharmaceutical Countermeasures (CPCs) to protect and treat emergency first responders and mission critical personnel who are exposed to CBRN agents, as a result of a CBRN incident on a installation.

- a. Consequence Management Sets (CM Sets) consist of 4 separate medical sets which provide a deployable response capability to a Chemical-Biological-Radiological-Nuclear-High yield Explosive (CBRNE) incident.
- b. Consequence Management Sets (CM Sets) are pre-positioned at designated RMC Storage Sites in CONUS and OCONUS; see *AR 40-61* for details on the management and release of this materiel. CM Set Locations:

Fort Belvoir, Virginia
Fort Sam Houston, Texas
Fort Gordon, Georgia
Fort Bragg, North Carolina
Joint Base Lewis-McChord, Washington
USAMMC-K, Korea and
USAMMC-E, Pirmasens Germany.

Fort Campbell, Kentucky

c. Pharmaceutical Packages (Pharm Pks) are pre-positioned at various RMC MTFs throughout CONUS and are designed to augment MTF support to chemical and biological casualties. See *AR 40-61* for details on the management and release of this material. Pharm Pks are located at:

Fort Knox, Kentucky Fort Drum, New York Fort Wainwright, Alaska Fort Richardson, Alaska Fort Bliss, Texas Fort Carson, Colorado Fort Riley, Kansas West Point, New York Fort Leavenworth, Kansas Fort Leonard Wood, Missouri Fort Meade, Maryland Fort Rucker, Alabama Fort Benning, Georgia Fort Stewart, Georgia Fort Eustis, Virginia Fort Hood, Texas Aberdeen Proving Grounds, Maryland Redstone Arsenal, Alabama Fort Polk, Lousiana Fort Sill, Oklahoma, and Fort Jackson, South Carolina

9-7. MEDICAL MATERIEL READINESS SPECIAL CONSIDERATIONS

These categories of items require special attention and management beyond what has been addressed previously. Additionally, these are specific readiness items that affect Unit deployments and sustainment due to acquisition restrictions and distribution controls not regulated by USAMEDCOM/OTSG policies. (Controlled substances are discussed in other chapters of *AR 40-61* and *AR 190-51*.)

a. Lab Reagents: Lab reagents are characterized by three important factors:

Limited Shelf Life - Temperature Regulation - Limited Commercial Production

As such, laboratory reagents are typically acquired by either local purchase or utilizing DLA Troop Support E-CAT web ordering tool from a vendor. Lab reagents may have long lead times for acquisition utilizing standard ordering procedures. The expected means of acquiring these items is through utilization of the DLA Troop Support MCOC for deploying and deployed medical Units requiring lab reagent support.

- b. Cold Chain management: TSMP require specific transportation controls to ensure maintainance of their viability between source and patient delivery. For items requiring cold chain management functions, the supporting SIMLM or the USAMMA Distribution Operations Center will support all packing and transportation instructions to ensure adequate cold chain management measures are performed. Suspect medical materiel will be segregated and reported using M/DPQDR formerly SF380--Medical Complaint procedures to prevent patient injury or death.
- c. Transport of HAZMAT: Transportation of HAZMAT must meet Department of Transportation (DOT) and DoD requirements for safe movement. Storage of HAZMAT will be according to specific storage instructions for each item and category. Applicable MSDS and other OSHA requirements will accompany all HAZMAT items for storage, shipment, and usage. HAZMAT must be packed and shipped separate from other supplies and equipment and specific handling instructions will be clearly marked on each package or container. Personnel handling HAZMAT must be certified according to ACOM/ASCC/DRU and OSHA requirements before transporting, packing, or handling HAZMAT items.

9-8. OCONUS MEDICAL LOGISTICS SUPPORT

- a. MMCs: USAMMC-E serves as the Theater Lead Agent for Medical Materiel (TLAMM). The USAREUR is the SIMLM for European Command; USAMMC-SWA is TLAMM for Africa; and South West Asia and ARCENT/CFLCC is the SIMLM. These organizations provide medical materiel management, depot-level medical maintenance, and multivision optical fabrication for all Services. USAMMC-K: This organization serves as the TLAMM and the Eighth Army is the SIMLM for Korea. They provide medical materiel management, GS medical maintenance, and multivision optical fabrication for all services on the Korean peninsula.
- b. Air Force Medical Operations Agency: Designated as TLAMM for Southern Command. US Army South is the SIMLM. USAMEDCOM is designated as TLAMM for Northern Command. US Army North is the SIMLM. USAF 18th MED Group, Okinawa is the TLAMM for PACOM while USARPAC is the appointed SIMLM.

9-9. SOLDIER READINESS PROCESSING (SRP)

a. The USAMEDCOM responsibility for SRP/Predeployment Processing (PDP) is to provide screening checks for medical, dental, and visual readiness. Personnel are given updated medical examinations, dental examinations, eye and hearing examinations and medical appointments to ensure the war-fighter has an updated chronic medication prescription on file, and all necessary

standards of fitness are achieved prior to deployment. IMSAs are funded to provide those basic services and are coordinated by the hosting installation for Unit SRP functions.

- b. Supplies are ordered from the supporting IMSA and paid for by the Unit's Army Command (i.e, FORSCOM, First Army) for all SRP requirements.
- (1) Theater prophylactic requirements are defined by the sourcing and requiring commands. Vaccinations and other forms of prophylaxis are distributed prior to deployment and managed by the Unit surgeon for continued treatment upon deployment. Personnel medical records are updated during SRP to show initial vaccination and issue of prophylactic medicines.
- (2) Optical devices will be prescribed and issued prior to deployment of personnel from the Mobilization station. The basic requirement will be:

One pair standard eyewear
One protective mask insert
One combat eye protection insert and

One Land Operations (LO) frame for those personnel who meet the vision readiness requirement for corrective eyewear as determined by competent medical authority.

10-1. ACCOUNTING, MANAGEMENT, AND UPDATE OF MEDICAL ASSEMBLAGES

- a. The Operating Force commander responsibilities for accounting and managing of components of Medical Assemblages are:
- (1) Establish and maintain property accounting records on each authorized non-expendable item using the manual property accounting procedures, or an approved DA-automated property accounting system (see *DA PAM 710-2-1*).
 - (2) Establish a viable Quality Control program for all dated items.
- (3) Under the inventory provisions of AR 710-2 and DA PAM 710-2-1, manage expendable and durable ARC "X" or "D" components of MESs on-hand-receipts {Supply Catalog (SC) 6545-8 Series}, or as part of the Unit Assemblage Listing (UAL). These components are listed in the SC or UAL to identify authorized quantities. Units are responsible for maintaining the assemblages they were fielded; however, Commanders wishing to upgrade their sets may use the most recent UAL document.
- (4) Medical items are classified as durable because users do not expend them in the first use. Unless there is evidence of pilferage, treat the loss of these items as if they were expendable. Commanders are not required to account for durable losses from MES/MMS under the provisions of *AR 735-5*, paragraph 14-25, unless the commander suspects negligence, theft, or willful misconduct.
- (5) Commanders will inventory MES components against the fielded UAL at least every six months (12 months in RC) to measure readiness. Units may perform this inventory in conjunction with other required inventories as long as it meets the requirements stated above.
- (a) Commanders of Medical Reengineering Initiative Hospitals with equipment in long-term storage under the AMEDD Hospital Optimization Standardization Program (HOSP) will follow procedures outlined by their ACOM/ASCC/DRU.
- (b) Items listed in the Section II of the fielded UAL and in Section III of the SC 6545-8 series are Associated Support Items of Equipment (ASIOE) end items dedicated to the operation and maintenance of the medical assemblage. These ASIOE NSNs are identified in the Supply Catalogs series published on LOGSA's Logistics Information Warehouse (LIW) with a special statement in the Item Description window designating "Associated Support Item of Equipment". The information is for guidance only and does not constitute an additional authorization. The Unit's MTOE/TDA reflects total authorizations.
 - (6) Record and account for inventories as follows:
- (a) The approved system for management of all medical equipment/materiel set inventory is the Medical Materiel Mobilization Planning Tool (M3PT). M3PT is located at www.mods.army.mil.
- (b) Medical equipment/materiel set management requirements for all units are as follows:
- 1) Request access to M3PT at www.mods.army.mil Commanders will designate individuals within the unit for write access to M3PT. Write access allows users to input/edit inventory of a unit.
- 2) Unit personnel will conduct an inventory of their fielded MES/MMS using component listings available in M3PT. Units must select the version of the MES/MMS that they were fielded. If fielded MES/MMS version is not available it can be built in the set tool module of M3PT and downloaded into the unit assemblage management tool (UAMT) module of M3PT.
- 3) Unit authorized personnel will input the inventory results for each MES/MMS into the UAMT Inventory results include quality assurance/control information and medical maintenance for items as required by M3PT in the special handling codes column.
- 4) Upon completion of inventory input, unit will use the *AR 220-1* percentage of fill calculation generated by M3PT to determine the on hand status of each MES. Refer to *AR-220-1* chapter 5, paragraph 5-5, for evaluating component part availability.
- (c) Operating Force hospitals and division/brigade/regimental MSOs will manage ASL items in anticipation of a re-supply mission.
- 1) Establish a DA form 1296 for each item for which you expect demands. Use the component listing of the authorized MES and *CTA 8-100* as a guide. Detailed instructions for using stock accounting records are in *DA PAM 710-2-2*. Use these forms, with

support records, to informally manage supply activities upon mobilization. Advance preparation will enhance your operational readiness upon mobilization or deployment.

- 2) Establish a DA form 4998-R for each medical item with a shelf-life and for which you expect demands. This form will help you manage required QC actions.
 - b. Medical Assemblage Updates: Non-hospital commander responsibilities.
- (1) Maintain your assemblages in the UAL configuration based on the set NSN you were fielded.
- (2) There is no requirement to purchase OMA-funded components for cyclic MES changes. Units will move forward to the new UAL configuration, and corresponding NSN, when fielded by USAMMA.
- (3) Units are not precluded from selectively upgrading OMA-funded set components to the most current configuration if unit funding is available. If commanders selectively upgrade set components, they will inform USAMMA of any changes.

USAMMA ATTN: MCMR-FSD 693 Neiman Street Fort Detrick MD 21702-5001 DSN 343-7161 or Commercial 301-619-7161

or

Customer Relations Management (CRM) Office DSN 343-4301/4316 or Commercial 301-619-4301/4316 E-Mail: *USAMMACRM@amedd.army.mil*

- (4) Execute an NSN change IAW *DA PAM 710-2-1* to property-accountable records for sets the unit fully upgraded to the new UAL configuration.
- c. Commanders of DEPMEDS equipped units will inventory the medical assemblage against the UAL (Assemblage Control Number (ACN)/Build Directive Number (BDN) specific) that is provided when fielded to the unit until authorized for update by the USAMMA.

10-2. PROCEDURES FOR LOAN OF OPERATING FORCE MATERIEL (EQUIPMENT) IN SUPPORT OF PROJECTS AT HEALTH CARE ACTIVITIES (HCAS)

- a. For guidelines for temporary loan of Operating Force Assemblages/Equipment to HCAs/Generating Force facilities see *AR 700-131*, para 2-2 and applicable local command guidelines.
 - b. Procedures for loan of medical equipment to units from USAMMA
- (1) Policy. AR 700-131, Loan, Lease, and Donation of Army Materiel, sets forth the policies and procedures for loan of Army materiel to both DoD and non-DoD activities of the Federal Government and loan, lease or donation of materiel to non-Federal civilian activities and agencies. It outlines when loans, leases, or donations of Army materiel can be made.
- (2) Responsibility. The Surgeon General is responsible for loans of medical materiel IAW, AR 700-131 (Table 2-1). The Commander, USAMMA, is responsible for approving requests for loan or lease of principal medical end items IAW, AR 700-131 (Table 2-1) and AR 40-61, Medical Logistics Policies. The Commander, USAMMA, may approve principal medical end items in wholesale level inventories for loan unless the loan would at any time interfere with issue against the Dynamic Army Resourcing Priority Listing. In such cases, requests will be forwarded for approval to the following:

Office of The Surgeon General ATTN: DASG-LOZ 5109 Leesburg Pike Falls Church VA 22041-3258

The Commander, USAMMA, may approve minor medical materiel in wholesale inventories for loan.

- (3) Types of equipment available for loan. Medical materiel available for loan include, but are not limited to, Computer Tomography (CT) Scanners, DEPMEDS, ISO Shelters, Non-Medical ASIOE, Environmental Control Units, and Heaters.
- (4) Duration of loan agreements. Loan agreements with USAMMA are typically one year in length; however, agreements for periods of less than one year, but greater than six months are also available.
- (5) Submitting requests for loan of equipment. Requests for loans of equipment will be approved or disapproved based on the purpose, duration of the loan, and consideration of the following factors that can take precedence over any loan or lease:
 - Military requirements and priorities.
 - Stocks and programmed Army requirements.
 - Type classification with pending changes.
 - Minimum diversion of Army stocks.
 - Adequacy of the borrower's resources.
 - Availability of alternative sources such as commercial leases.
 - Eligibility of the recipient.

Units must complete DA Form 4881-6-R, using DA Form 4881-2-R if more than one item is required and forward with a memorandum of justification, signed by a Colonel (O-6 or higher) through command channels to Headquarters, US Army Medical Command (USAMEDCOM) for approval. If a MFT is required to field the materiel, the requesting unit is responsible for travel and per diem expenses (military and civilian) for the initial set up and their return upon termination of the loan agreement. In addition, the requesting unit is responsible for packing, crating, handling, and shipping of materiel from supply source to destination and return. This includes port handling and off loading, if applicable. The requesting unit must pay for the refurbishment cost to bring the equipment back to condition code "B".

(6) Points of contact

(a) The mailing address and point of contact at USAMEDCOM is:

Department of The Army CDR USAMEDCOM ATTN: MCLO-P Building 2792, Room 333

2748 Worth Road

Fort Sam Houston TX 78234-6000

POC DSN: 471-6040

(b) The mailing address and point of contact at USAMMA is:

US Army Medical Materiel Agency

ATTN: MCMR-FSD 693 Neiman Street

Fort Detrick MD 21702-5001

POC DSN: 343-9951

11-1 OPTICAL FABRICATION AUTHORITY AND OVERVIEW

Optical fabrication has become a consolidated effort within DoD. In response to this consolidation, the Optical Fabrication Enterprise (OFE) was formed, with the Navy Surgeon General designated responsible for management of the OFE.

- a. The OFE was created to manage the DoD's optical fabrication assets, and meet optical fabrication requirements of all services. The OFE charter includes all DHP supported laboratories.
- b. The Navy Surgeon General, in turn, designated the Commander of Naval Ophthalmic Support and Training Activity (NOSTRA) to provide day-to-day oversight of the enterprise. To manage and maintain DoD optical fabrication, an Optical Fabrication Advisory Board (OFAB) was established.
- c. The OFAB acts as the primary advisor to the OFE. The OFAB operates with a combined staff consisting of members from the Army, Air Force, Navy and one representative from DoD's Secretariat. The chairman of the OFAB is either the US Army Medical Command's Chief of Staff for Logistics or Assistant Chief.
- d. The Army Optical Fabrication Laboratories (OFL) and Units fabricate prescription eyewear that includes spectacles, protective mask inserts, Military Combat Eye Protection inserts and similar ocular devices for eligible personnel under the guidance of:
 - AR 40-63
 - NAVUSAMEDCOMINST 6810.1
 - AFR 167-3
- e. This chapter identifies requirements used for the management of Army optical fabrication laboratories located at both Generating Force and Operating Force activities/Units.

11-2 OPTICAL FABRICATION ENTERPRISE (OFE) REPORT

The OFE Report provides data on optical devices fabricated by optical laboratories. It is used in:

- Planning mobilizations
- Preparing budgets
- Assigning opticians (68Hs)
- Analyzing inter-service support
- Utilization of manpower
- Analyzing cost/production efficiency

11-3 COMPLETING OFE REPORT WORKSHEETS

- a. General information and instructions for completing and submitting the OFE Report worksheets are available from the USAMEDCOM, ACSLOG, Operations Management Division, or NOSTRA.
- b. The report is located on https://medlogspt.army.mil and is a fully integrated, online, data-reporting tool. The OFE Optical Fabrication Web-tool consists of four reports with content-sensitive instructions integrated within each metric. The reports metrics are titled: Production, Financial, Staff, and Performance. These on-line reports have been developed to capture data and additional information required by OFE and USAMEDCOM.

- c. To access from the web: Use https://medlogspt.army.mil; personnel must register on the site then contact USAMEDCOM ACSLOG, Operations Management Division for access to the OFE optical Fabrication web tool. Once verification and user level is determined, access will be granted to the OFE Web tool.
 - Clicking on the OFE button (top menu) will bring you to the OFE page.
 - Afterwards, click on the left display menu bar; select Programs.
- Thereafter, click on the top display areas for the various reports metrics titled, Production, Financial, Staff, and Performance.
- Once input is made, click on submit. The information will be stored on an archived-retrievable database.
 - b. All Generating Force optical laboratories and USAMMC-K will:
- (1) Submit a monthly, consolidated, OFE report located at https://medlogspt.army.mil.
- (2) The submitted report will be staffed/reviewed through command channels to the appropriate RMC or Command Surgeons. The report will then be reviewed by USAMEDCOM NLT the fifth of each month.
- (3) If additional information or guidance is required on optical issues, please contact:

USAMEDCOM ATTN: MCLO 2050 Worth Road Fort Sam Houston TX 78234-6008

12-1. PATIENT MOVEMENT ITEMS (PMI) EQUIPMENT

- a. Definition: PMI is the specific medical equipment and durable supplies that must be available to support patient transport. The PMI program consists of designated medical equipment assets (including the consumable supplies needed for their proper use) and associated durable supplies necessary for patient transport. The DoD PMI Program inventory is contained in the allowance standard (AS) 887P series. Examples of standardized PMI include: Zoll Defibrillators, Ventilator Impact 754M, Controller Ivac Alaris MedSystem III, Suction Impact 326M, Monitor Propaq 206EL, Pulse Oximeter BCI 3303 and Oxygen Analyzer MiniOX 3000. The mission of the PMI system is to support patients in transit, to exchange in-kind PMI without degrading medical capabilities, and to provide prompt recycling of PMI. It is the originating MTF's responsibility to provide the PMI required for supporting the patient during movement. PMI accompanies a patient throughout the chain of movement, from the originating MTF to the destination MTF, whether it is an intra-theater or inter-theater transfer. Planners must ensure that PMI is available at the correct location and ready for use.
- b. Air-Worthiness Release (AWR): AWR has been approved for the standardized PMI used during evacuation of patients on military aircraft. Requests to add items to the AWR list should be sent IAW AR 40-61, Section 3-22, paragraph 6d, and coordinated with HQ Air Mobility Command/Surgeon General (AMC/SG) to include fixed-wing, air-worthiness approval. to:

Commandant, AMEDDC&S ATTN: HSMC-FC Fort Sam Houston TX 78234,

c. Patient Movement Item Tracking System (PMITS): PMITS is a software system used to keep track of moveable medical assets such as PMI. It was developed by a commercial vendor and managed by the Program Management Office Defense Medical Logistics Standard System (DMLSS). PMITS keeps track of equipment by collecting scans and sharing the information with other PMITS users, thereby making the data available to those managing resupply. The software is installed on a laptop computer and uses a barcode scanner to load the label readings into a network providing the PMI type, model and serial number of the asset. The PMITS laptop maintains the database that is refreshed every twenty-four hours. The PMITS database contains information to identify ownership, and the movement history of all scanned and tracked items. There are special printers at the PMI Centers available to create bar-code labels to place on equipment. Not all units or MTFs will have a PMITS system. Those who do not have PMITS will need to track the PMI manually, as described below in para. 12-2, Procedures for Processing PMI.

12-2. PROCEDURES FOR PROCESSING PMI

a. Theater Units: Combatant Commander. Intra-theater movement of PMI is the responsibility of the theater commander. Theater policy for PMI will be established and distributed to the applicable units, as required.

b. CONUS MTFS

- (1) As patients are evacuated back to MTFs closer to home station, their care is the first priority. Once they are stabilized and transitioned to a Ward at the MTF, the PMI is no longer needed for those patients. The PMI will be recycled, and returned to medical logistics and in turn to the nearest PMI Center.
- (2) The three Divisions within the MTF that coordinate the patient's movement with PMI are; Patient Administrative Division (PAD), the Emergency Division (ED) and the Logistics Division (LOG).

- (a) The Chief of PAD will ensure that the timely notification of all inbound and outbound patients is provided to ED and LOG. PAD will also provide them a copy of the Patient Movement Request (PMR).
- (b) The Chief of ED will manage the patients and the PMI that accompanies them. Once the PMI is no longer needed for the patients, PAD will notify LOG that the PMI is available for pick up.
- (c) The Chief of LOG will ensure that PMI is picked up, as required, from ED and will be recycled to the nearest PMI center within 7 days of arrival to the MTF with the exception of wound vacs and IV pumps. Due to the high demand of wound vacs and IV pumps, these assets must be delivered to the nearest PMI Center location immediately. The MTF gaining the equipment is responsible for the shipment of the equipment back to the local PMI Center. Managing PMI assets includes tracking each item by using manual transfer documents or scanning the items using PMITS where available.
- (3) Funding for PMI shipment is the responsibility of the gaining MTF OPORD 07-31.
 - c. The Air Force-designated PMI locations are:
 - (1) 779th Medical Group PMI Center Andrews AFB, MD (DSN 857-7957) (Comm 240-857-7957) (FAX 240-857-7951) 3244 Tennessee Ave Andrews Air Force Base, MD 20762-5184
 - (2) 375th Medical Group PMI Center Scott AFB, IL (DSN 576-1173) (Comm 618-256-1173) (FAX 618-256-1175) 120 South Adams Street, Bldg 4020 Scott AFB, IL 62225-5300
 - (3) 60th Medical Support Squadron PMI Center Travis, AFB, CA (DSN 799-7976) (Comm 707-423-7976) (FAX 707-423-2313) 101 Bodin Circle, Bldg 795 Travis AFB, CA 94535-1800
 - (4) 435th Medical Group PMI Center Ramstein AB, Germany (DSN 314-479-2437) (Comm 011-49-6371-46-2437) (FAX 011-49-6371-46-2569) Lincoln Blvd BLDG 2497 Ramstein-Flugplatz, Germany 66877 Unit 3215 APO AE 09094-3215
 - (5) Air Force Medical Support Agency (AFMSA/SGSLW) DSN 945-6061 Mark For: Patient Movement Items (PMI) Recycling 601 Davy Crockett Drive, Bldg 1534 Kelly USA, TX 78226-1885
 - (6) 374th Medical Support Squadron PMI Center Yokota AB, Japan (DSN 315-225-5234) (Comm 011-81-311-755-5234) (FAX 011-81-425-30-3352) Building 4145, Unit 5225 APO AP 96328-5225
 - d. Regional Medical Commands will:
- (1) Ensure that their subordinate MTFs process the PMI in an efficient and timely manner.
 - (2) Consolidate quarterly reports for submission to MCLO-O.

- (3) Collect information quarterly to provide a report that reflects the MTF, PMI, quantity, date received, date shipped, and ship to address. A sample report is enclosed in Annex S (SAMPLE PMI REPORT). This will be a standing report until further notice.
- (4) Email quarterly reports to <u>OTSG-OMD</u>, ATTN: PMI according to the following schedule:
 - -1st Quarter: due the second Wednesday of January
 - - 2nd Quarter: due on the second Wednesday of April
 - -3rd Quarter: due the second Wednesday of July
 - -4th Quarter: due the second Wednesday of October

12-3. REFERENCES

- a. Army Regulation 40-61, Chapter 5, Medical Logistics Policies and Procedures, dated 25 January 1995.
- b. Air Force Instruction (AFI) 41-209, Chapter 8, Patient Movement Items (PMI) dated 10 March 2004.
- c. *Joint Pub 4-02*, Doctrine for Health Service Support in Joint Operations dated 30 July 2001.
- d. *Joint Pub 4-02.1*, Joint Tactics, Techniques, and Procedures for Health Service Logistics Support in Joint Operations dated 6 October 1997.
- e. *Joint Pub 4-02.2*, Joint Tactics, Techniques and Procedures for Patient Movement in Joint Operations dated 30 December 1996.
- f. FM 4-02.1, Combat Health Logistics, Appendix F, Patient-Movement Items dated 28 September 2001.

12-4. BARCODING METHODOLOGY AND CODES FOR

PMI will be identified and tracked using a barcode system. The item identification code has 14 positions to identify the type of item and model:

(10 Aug 06, check for latest version at: https://private.amc.af.mil/sq/sqsl/sqslpmi)

a. Positions 1-3 are alpha characters and identify the type of equipment item.

	Item Codes		
DEF	Defibrillator	STR	Stryker frame
IVC	IV Controller	SXN	Suction apparatus
MON	Vital signs monitor	OAN	Oxygen analyzer
POX	Pulse oximeter	VEN	Ventilator
PCA	Pain pump (ambit) *		

***NOTE**: The PCA pain pump is not an approved PMI, but is officially tracked by the PMITS. The PCA pain pump is reusable and should be returned to theater via the AF transportation system like all PMI. **No exceptions.**

b. The 4th position for each equipment item will have an alpha character to specify the manufacturer and model. This means that each type of equipment (i.e., DEF or VEN) can have up to 26 combinations of manufacturer and models in the PMI program. For example, an oxygen analyzer manufactured by MSA such as Miniox 3000 would be "OANA", while the same manufacturer's older model, the Miniox III that is still in use, would be an "OANB." The 4th position would be a separate table of manufacturers and models for each equipment type. The

codes for an OAN would not be the same for an MON or VEN. HQ AMC/SG will establish and maintain the list and ensure coordination with the PMI Centers.

- c. Positions 5-14 characters (numbers or letters) of the item's serial number (self explanatory). One key issue for the PMI Centers and Office of the Surgeon General, South ATTN: MCLO-P, and HQ AMC/SG is the barcode must contain all 14spaces. If while creating a barcode you have not filled in all 14 spaces add Zeroes right after the 4th position so all 14 spaces are completely filled. Some older bar codes may exist using the 5-digit index number (ECN). Those will continue to work and will eventually be changed. The PMI center will identify a user location code in the database of PMITS representing the property book owner.
- d. Of the 15 items formally in the PMI program, seven will be tracked as "groups" and will be counted as lot quantities versus by serial number. These items (litters, blankets, etc.) will use a 14-position combination of alpha characters and spaces. Changes or additions will be coordinated through ACSLOG and allow for variations or items unique to a particular Service or PMI Center.

LITTER_NATO or LITTER_OTHER LITTER_PADS RESTRAINT SET BLANKET Wool/Cotton LITTER STRAPS I_V_POLES SPINAL_BOARD

12-5. REQUESTING BARCODE LABELS

a. The protocol for requesting barcode labels is a controlled process to maintain integrity of the PMI data base. This is at no cost to the Unit. The requesting location must complete a Bar Code Request Form and submit the request to:

Office of the Surgeon General ATTN: MCLO-P 2050 Worth Rd Ft Sam Houston, TX 78234

b. You don't require a PMITS system to label your PMI. The primary reason to put labels on Operating Force PMI-Like items is in case float PMI is not available and the unit has to use property book assets to send with an evacuated patient. The PMI Center will mail the labels to the unit for application to the PMI. However, prior to printing or requesting labels, the unit shall contact this office for ownership assignment in the PMITS database.




Figure 1: Bar Code Example

Barcode Reques	st Form	HQ AMC SGXL	-	DSN: 779-6952	
Requester Name: Mailing Address:			Phone:		
When requesting barcode	es, the following	j information mu	st be provided.	Please fill out the table	below.
Equipment Model:	Identifies the equ Lifepak 10-59)	ipment so that we c	an choose the cor	rect 4 letter id for the barcode	e (example:
PMITS Code:	The 4 letterid tha	at we will use in the	barcode, this field	is not required (example: DB	EFA)
Index #:	The number assi	gned by MERC, this	is used as the las	t numbers of the barcode (e	xample: 2056)
Serial #:	The number assigned by the manufacturer of the equipment, this will be entered into the database (example: 00033676)				
Project or Ownership #:	Project: the category the equipment belongs to (Unit Asset, WRM - MASF, WRM - AELT, WRM - AE				
		orresponding owner will be entered int t		mown, it can be used instead se	of the project
Recert Due Date:	The date when m "None") (exampl		assigned by MER(C (if there is no recertification	date, put
*Required Fields				Dynin sé/Huié	*Danast Dua

Figure 2: Bar Code Request Form

CHAPTER 13. HAZARDOUS MATERIALS AND MATERIEL POLICIES AND PROCEDURES

This chapter addresses the receipt, handling and disposition of hazardous materials and materiel with the exception of Radioactive Materials. The Radioactive Materials are addressed in each facility's United States Nuclear Regulatory Commission license, *MEDCOM Reg 40-35*, Regulated Medical Waste (RMW), as well as in Chapter 7 of this Supply Bulletin.

13-1. MANAGEMENT OF HAZARDOUS MATERIALS AND MATERIEL (HM)

In an effort to be good stewards of our environment and in line with the USAMEDCOM Sustainability Strategy, every effort should be made to reduce the amount of HM purchased throughout the USAMEDCOM. Reductions in HM purchases can occur via product substitution or process changes. Where HM must still be used, it is the Commander's responsibility to ensure the HM Management Program is in compliance with applicable government and local directives/regulations. This chapter provides policies and procedures for the management of HM and is applicable to any person/organization that has the ability to procure/store/use and dispose of HM. Bypassing the Directorate of Logistics/Logistics Division (DOL/Log Div) in obtaining/handling/storing/disposing of HM does not alleviate responsibility to comply with Federal, State, Local, DoD, Army and OCONUS laws. This chapter specifically addresses the storage and use of HM within the DOL/Log Div.

a. This guidance applies to all USAMEDCOM: Installations, MEDCENs, MEDDACs, RMCs, the USAPHC, the US Army MRMC and its laboratories, the DENCOM, DENTACs, and USAPHC Veterinary Services. Local jurisdictions (to include foreign host nations) may have more stringent rules than those specified in Federal Regulations. The installation must adhere to the most stringent rules that apply. A local policy will be established and kept current to ensure that the procedures meet the governing laws. For the purposes of this chapter, all USAMEDCOM Installations, MEDCENs/MEDDACs, RMCs, USAPHC, MRMC laboratories, and DENCOM DENTACs, USAPHC Veterinary Services are hereafter referred to as activities.

NOTE: Outside of the Continental United States, installations should consider the *Department of Defense Instruction (DODI) 4715.5* when establishing policies.

- b. The policies prescribed in this guidance are applicable to all branches of the DOL/Log Div. The term "logistics activities" is used throughout this guidance to refer to the different logistics areas (property management, medical maintenance, etc.) collectively.
- c. Radioactive Materials and RMW are not discussed in this chapter. Procedures for handling Radioactive Materials are addressed in each facility's United States Nuclear Regulatory Commission license. RMW is addressed in *MEDCOM Regulation 40-35* and in chapter 7 of this SB.
- d. References used are listed in this chapter, paragraph 13-5. Definitions and Acronyms are listed in the Glossary. To obtain further guidance regarding the handling and/or disposition of HM, contact:

Commander, USAPHC ATTN: MCHB-TS-EHM 5158 Blackhawk Road Aberdeen Proving Ground MD 21010-5403

e. General: Properly managed HM poses little or no threat to the environment. However, when improperly managed, HM may contaminate drinking water, air, and soil resulting in injury to plants, animals, and humans. The indiscriminate handling of HM is against the law. DoD personnel are required to comply with all Federal, State, and local laws designed to protect the environment and to safeguard the health, safety, and welfare of people. Violators can be held personally liable for cleanup costs and penalties. Violators may include the actual person who caused the contamination

as well as the supervisors and commanders who allowed the environmental violations to occur. To avoid potential environmental noncompliance citations and penalties, MEDCOM will institute USAMEDCOM Sustainability Strategy elements such as pollution-prevention program, a HM minimization program, and implement sound HM management policies and procedures.

- (1) Minimization of HM is an integral part of the Army goal to reduce Hazardous Waste (HW) and is in accord with the USAMEDCOM Sustainability Strategy. The USAMEDCOM activities are encouraged to avoid and reduce the use of HM and the generation of HW within the activity. Where HM is needed, users are to adhere to all applicable Federal, State, local, and DoD regulations and Army policies regarding the management of HM. In the absence of regulations, users will apply the best available technology and management in the use, handling, storage, and disposal of HM.
- (2) Establish procedures to control HMs by limiting their use to the maximum extent practicable without adverse impact on patient care. Use the smallest amount of HM required to accomplish the mission.
- (a) The storage activity will retain minimal quantities of HM to effectively support mission requirements.
- (b) Order only HMs contained on the current inventory of items stocked or procured through logistics activities. If this is not possible, coordinate the requirement through an appropriate committee for substitution of the HM. For example, refer a request for nonstocked cleaning supplies to the Infection Control Committee to determine if a suitable stocked item would satisfy the requirement.
- (c) Design new systems, equipment, and maintenance procedures to minimize the use of HM. Where HM is required and a substitute non-hazardous or less hazardous chemical is not available, adequate engineering controls and personal protective equipment (PPE) shall be specified, provided, and used.

13-2. HM MANAGEMENT RESPONSIBILITIES, POLICIES, AND PROCEDURES

- a. Requests for HMs. Requests for HMs forwarded to Logistics Divisions will be processed as follows (see para 13-3 for listing of common HM users and types of HM):
- (1) Establish customer procedures requiring the user to identify whether the ordered item is a HM. Screen the requisition against the inventory listing of hazardous chemical items stored or procured by the activity and developed in accordance with 29 CFR 1910.1200.
- (2) When a requirement is received for a chemical not on the list, it must be screened against the Hazardous Material Information Resource System [Online or CD-ROM (DoD 6050.5)] and the USAPHC Military Item Disposal Instructions (MIDI) system, to determine if the chemical is hazardous. If the chemical cannot be readily identified, contact the requesting department and Preventive Medicine Services for further assistance. If more information is required, contact the

USAPHC Hazardous and Medical Waste Program
Telephones are DSN 584-3651 or commercial 410-436-3651

This process will enable the supervisor, Preventive Medicine Services, and Logistics, to determine if the chemical is hazardous, if a substitute can be obtained, the minimum amount of the chemical needed, the MSDS requirements, and personnel training requirements.

- b. Storage Activities Receiving HMs.
- (1) Materials classified by the DOT as hazardous for transport purposes are easily recognized by:
- (a) The DOT placards (applicable for standard and nonstandard supplies) on the packaging.
 - (b) The MSDS accompanying the product as specified by Federal Standard No. 313D.
- (2) Materials categorized by the US Environmental Protection Agency (USEPA) as hazardous waste for disposal may be difficult to identify on receipt. A listing of HM as outlined in 29 CFR 1910.1200(e) (1) (i) will be prepositioned in the warehouse. This listing will help in identifying HMs and assist the receiving section with labeling requirements.

(3) Assigned personnel must wear the appropriate PPE when handling HMs. The applicable MSDSs list PPE requirements and should also be included on the organization Workplace Hazard Assessment as prescribed by *29 CFR 1910.132*.

NOTE: The MSDS-required PPE may not apply to a warehouse person but rather to a laboratory person who actually uses the HM.

c. Storage of HM: All HMs will be properly stored. The DOT HMs will be stored according to procedures contained in:

TM 38-410, DLAM 4145.11, NAVSUP PUB573, AFR 69-9, MCO 4450-12, and DoD 4145.19-R-1, Section 4, Hazardous Commodities.

Additional storage requirements for DOT items are as follows:

- (1) The HMs will be stored according to compatibility. National stock number sequence has a lower priority than proper compatibility. Assign and record location in automated systems.
- (2) Storage facilities must be designed, constructed, maintained, and operated to minimize possible risk of fire, explosion, or any unplanned release of HM or HW.
 - (a) Incorporate such safeguards as dikes and catchment areas.
 - (b) Contain the flow of hazardous substances.
 - (c) Allow for chemical compatibility considerations.
 - (d) Have adequate safeguards, such as,
 - > covered lighting (explosion-proof where required);
 - > an accessible eye wash/shower system that requires no more than 10 seconds to reach with an unobstructed travel distance no greater than 100 feet from the hazard (*American National Standard Institute Z358.1-1998*); **NOTE: Exposure to highly corrosive chemicals may require that the eye wash/shower systems are installed within the room near the hazards**.
 - > fire protection, such as sprinklers, fire walls, extinguishers (29 CFR 1910 and National Fire Protection Association (NFPA) 45 requirements);
 - > safety equipment; and
 - > MSDSs. The MSDSs must be in close proximity to the HM storage room.
- (e) Display a placard on the outside of the building or storage facility in accordance with NFPA 325.
 - (f) Allow for adequate ventilation.
- d. Hazard Communication Program (HCP): All logistics activities will implement the HCP, as required by 29 CFR 1910.1200. The HCP requires each branch in the DOL/Log Div that stores HM to protect their employees by communicating chemical hazard information through hazard warning labels, MSDSs, and employee training programs.
- e. Transportation Requirements: Transportation requirements for HM are prescribed in 9 CFR 107 and 49 CFR 171 through 178.
- f. Training Requirements: All personnel (including supervisory personnel) who use, work in, or operate HM storage areas will receive hazardous communication training as prescribed in 29 CFR 1910.1200(h). Contact the installation Preventive Medicine Service, Environmental Office, and/or Safety Office for further information about training.
- g. Inspection Requirements: Inspect HM storage areas monthly and document the inspection. At a minimum, the inspection will:
- (1) Identify any leaking or damaged containers and ensure appropriate action is taken to correct such deficiencies.
 - (2) Ensure proper segregation of HMs.

- (3) Ensure proper labeling and marking of all containers.
- (4) Verify rotation of inventory to ensure older materials are used before new stock.
- (5) Validate only needed materials are on hand/being purchased.
- (6) Ensure spill containment kits and safety equipment are:
 - (a) On hand and in serviceable condition.
- (b) Available in sufficient quantities to meet spill containment needs based on types and quantities of HM being stored or used. See para. 13-4 for guidance on the development of a Spill Contingency Plan/Standing Operating Procedure.
 - (c) Replenished or replaced after use.
- (d) Costs to procure and maintain spill kits should be included in the Environmental Program Requirements Report.

13-3. COMMON HM USERS AND TYPES OF HM

Departments, services, branches, or sections that typically generate toxic and HM include:

Department	Materials Used
Nursing	Alcohol, disinfectants, cytotoxic drugs, etc.
Radiology	disinfectants
Surgery	Anesthetics, disinfectants, flammable liquids
Laboratory	Flammable liquids, toxic and poisonous chemicals
Housekeeping	Disinfectants, cleaning compounds
Facilities Operations and Maintenance	Cleaning compounds, solvents, paints, glues, flammable liquids
Physical Therapy	Cleaning compounds, disinfectants
Pharmacy	Cytotoxic drugs, flammable liquids

13-4. SPILL CONTINGENCY PLAN (SCP)

- a. General:
- (1) Handle, use, and store all HM to avoid or minimize the possibility of an accidental spill and potential pollution of land, air, and water.
 - (2) HM storage facilities will be designed to:
 - (a) Incorporate such safeguards as dikes, catchment areas, and relief vessels.
 - (b) Contain the flow of hazardous substances.
- b. Responsibilities: Supervisors of storage activities with substances hazardous to human health and the environment will:
- (1) Keep a copy of the installation's Spill Prevention Control and Countermeasure Plan and the installation SCP readily accessible.
- (2) Develop and implement a local SCP SOP that contains procedures and provides resources to prevent spills based on the guidance outlined in paragraph 3, below.
- (3) Ensure that all hazardous substances are used, stored, and otherwise handled so as to avoid or minimize the possibility of spills.
- (4) Identify, program, and budget for the staffing, materials, equipment, Safety and Occupational Health training programs, and periodic health monitoring necessary for personnel to carry out spill prevention, countermeasures, control, and emergency response.
- (5) Coordinate with the Safety Officer, Environmental Science Officer, and Installation Environmental Engineer to identify adequate safeguards for preventing spills of stored hazardous substances (that is, dikes, catchment areas, etc.).

- (6) Report all releases/spills of hazardous substances in accordance with the installation SCP.
- c. Developing an SOP: Guidance on developing an SCP SOP includes minimizing hazards to human health and environment. At a minimum, the SCP SOP must:
 - (1) Address specific responsibilities.
- (2) Contain instructions on prompt and adequate reporting, containment, and spill cleanup of hazardous substances that occur at or near the area of operations
- (3) Contain a description of the actions facility personnel must take in response to fires, explosions, or any unplanned release of HW or HW constituents to air, soil, or surface water at the facility.
- (4) Describe arrangements agreed to by local police departments, fire departments, hospitals, contractors, and State and local emergency response teams to coordinate emergency services.
- (5) List names, addresses, phone numbers (office and home) of all persons qualified to act as emergency coordinator. This list must be kept current. Where more than one person is listed, name one as primary emergency coordinator, and list the others in the order in which they will assume responsibility as alternates.
- (6) Include a list of all emergency equipment at the facility (for example, fire extinguishing systems, spill control equipment, communications and alarm systems (internal and external), and decontamination equipment). This list must be kept current. In addition, the plan must include the location and a physical description of each item on the list, and a brief outline of its capabilities.
- (7) Include an evacuation plan for facility personnel. This plan must describe signal(s) used to begin evacuation, evacuation routes, and alternate evacuation routes.

13-5. REFERENCES FOR CHAPTER 13

- a. Current version of the *Joint Commission Comprehensive Accreditation Manual for Hospitals, Joint Commission on Accreditation of Health Care Organizations*
- b. ANSI Z358.1-1998, American National Standard for Emergency Eyewash and Shower Equipment, 1998
 - c. 29 CFR, Part 1910, Subparts H, I, and Z
 - d. 49 CFR Transportation (Parts 107 and 171-178)
- e. Federal Standard 313D, Material Safety Data, Transportation Data, and Disposal Data for Hazardous Materials Furnished to Government Activities, 3 Apr 96
 - f. NFPA 45, Fire Protection for Laboratories Using Chemicals, latest edition
 - g. NFPA 99, Health Care Facilities, latest edition
 - h. NFPA 101, Life Safety Code, latest edition
- i. NFPA 325, Fire Hazard Properties of Flammable Liquids, Gases, and Volatile Solids, latest edition
 - j. DoD 4145.19-R-1, Storage and Materials Handling, latest edition
 - k. DoD 6050, Hazardous Material Information System (CD or online)
- I. DoDI 4715.5, Management of Environmental Compliance at Overseas Installations, latest edition
 - m. AR 40-5, Preventive Medicine, latest edition

- n. AR 200-1, Environmental Protection and Enhancement, latest edition
- o. AR 385-10, The Army Safety Program, latest edition
- p. AR 420-49, Utility Services, latest edition
- q. AR 700-143, Performance Oriented Packaging of Hazardous Materials, latest edition
- r. TM 38-410, Storage and Handling of Hazardous Materials, latest edition
- s. MEDCOM Regulation 40-35, Management of Regulated Medical Waste, latest edition
- t. Emergency Planning and Community Right-to-Know Act of 1986
- u. USAMEDCOM Business Operations Management Bulletin XX-XX, Hazardous Waste Policies and Procedures
- v. The MIDI contains technical guidance for disposal of small, unused quantities of Medical Materiel, hazardous waste, non regulated special waste, RMW and excess Medical Materiel. To obtain this guidance contact

Commander, USAPHC ATTN: MCHB-IP-EHM 5158 Blackhawk Road Aberdeen Proving Ground, MD 21010-5403

Aberdeen Proving Ground, MD 21010-540: http://usaphcapps.amedd.army.mil/MIDI/

CHAPTER 14. NON-TACTICAL VEHICLE OPERATIONS IN USAMEDCOM ACTIVITIES

This chapter addresses the acquisition and management of Army-owned-or-controlled transportation assets.

14-1. POLICY AND PROCEDURAL GUIDANCE

- a. This policy applies to all categories of Army–owned-or-controlled motor vehicles of commercial design, whose mission is non tactical in nature; this includes but is not limited to: motorized vehicles, trailers, or low speed electric vehicles, i.e., golf carts etc..
- b. The Commander will appoint, in writing, a Transportation Coordinator (TC) IAW *DoD 4500-36R* to execute management policy and procedures to obtain and coordinate transportation services.

14-2. RESPONSIBILITIES

- a. The Chief of Logistics oversees the day to day management of all transportation assets of the organization and its satellite locations, including identifying requirements, accountability, security, safety, dispatching, reporting, proper operator maintenance, training, education and liability.
 - b. The TC shall:
 - Comply with current regulatory guidance,
 - Provide a documented training program for vehicle operators,
 - Participate in emergency management and mobilization planning,
- Develop Maintenance, Training, and Reporting programs IAW para 14-4 through 6 of this document,
 - Use the following regulations to establish and maintain the Non-Tactical Vehicle

Program:

- 41 CFR 102-34, Federal Management Regulation
- Motor Vehicle Management
- DoDM 4140.25-M, Vol. II, Chapter 16
- AR 58-1
- AR 735-5
- AR 600-55
- AR 750 Series
- DoD 4500.36R
- MEDCOM Reg 500-5-3
- MEDCOM OPORD 07-4

14-3. VEHICLE ACQUISITION

- a. Non-Tactical Vehicle (NTV) requirements are established by authorization documents and satisfied through centralized procurement managed by TACOM or leasing actions.
- (1) Primary method of requesting vehicles is through the installation transportation motor pool.
- (2) Requests for Army Owned vehicles are submitted through the Annual Forecasting report collected during the 1st Qtr of every year.
- (3) Commercial leases (non GSA) are available on both short-term and long-term basis when Army owned or GSA assets are not available.
 - (a) Short-term See AR 58-1, para 3-10
- (b) Long-term See AR 58-1, para 3-11. Packets for long-term commercial leases will contain Letter of Justification, Statement of Non-Availability, TDA Authorization Documentation,

and three lease proposals. This packet will be routed through the organization's chain of command to USAMEDCOM Logistics Transportation Officer for approval.

b. Ensure that all long-term commercially leases- and Army owned vehicles are listed on the activity's TDA. For instructions on adding items to the TDA see Appendix D this document.

14-4. VEHICLE MAINTENANCE

The TC will establish a NTV maintenance program at a minimum encompassing the following:

- a. Ensures vehicles are maintained in accordance with manufactures' guidelines and established maintenance procedures,
- b. Utilizes Preventive Maintenance Checks and Services (PMCS) checklists to conduct and document maintenance activities. See your Installation motor pool for assistance or use Figure 10-1 in *AR 58-1* as an example in developing a local PMCS form,
- c. Maintains PMCS records for each vehicle until the next dispatch from the TMP. For example: if vehicles are dispatched monthly you will maintain a month's worth of PMCS records until the TMP recalls the vehicle for dispatch,
 - d. Ensures proper and safe utilization of vehicles. See AR 58-1 para 2-3.
- e. Mileage reports are maintained and reviewed monthly for verification of vehicle utilization standards. See *AR 58-1*, para 2-5.

14-5. TRAINING

The TC will establish a NTV training program containing at a minimum the following:

- a. proper guidance to all vehicle operators,
- b. Standing Operating Procedures providing guidance on all aspects of the transportation program to include proper maintenance, fueling, dispatching, training, accident, prohibited items and locations.
- c. Requirement for all drivers to complete the accident avoidance course prior to operating any NTVs. Reference http://www.bragg.army.mil/ITO/Accident_Avoidance/start.html
- See *DoD 4500-36R*, para C2.7.8, for policy regarding use of wireless phones while operating a government owned or leased vehicles.
 - For driver selection see AR 600-55
 - Use of NTVs by Contractor Personnel see Chapter 8,.AR 58-1

14-6. TRAINING

The TC will be responsible for providing reports IAW AR 58-1 and MEDCOM OPORD 07-45 (Vehicle Reporting). Reports include, but are not limited to:

a. Federal Acquisition Statistics Tool (FAST)

- b. Top 10 required vehicles per categories below:
 - (1) Special Purpose Vehicles
 - (2) Fire Fighting Apparatus
 - (3) Contingency Operations
- c. RCS CSGLD 1577 TACOM Report (see AR 58-1)

14-7. DISPOSITION OF ARMY-OWNED VEHICLES

- a. Disposition of all Army-owned vehicles must be approved by the $\mbox{ACOM/ASCC/DRU}.$
- b. Forward vehicle disposition request through chain of command for submission to USAMEDCOM Logistics Plan and Readiness Division
 - c. Request for disposition will include the following:
- (1) Memorandum requesting disposition containing the vehicle LIN, NSN, Serial number and mileage.
 - (2) Completed DA Form 461-5 (Vehicle Classification Inspection).

14-8. FUEL CARDS

See DoDM 4140.25-M, Vol. II, Chapter 16, for Roles And Responsibilities of DoD Fleet Card.

APPENDIX A

SIMILAR ASSET/ESTIMATED FAIR MARKET VALUE (FMV) WORKSHEET

APPENDIX A. SIMILAR ASSET/ESTIMATED FAIR MARKET VALUE (FMV) WORKSHEET

INSTRUCTIONS

The Similar Asset/Estimated FMV Worksheet (see page A-2 of this Appendix) is used to document the estimated acquisition cost and acquisition date for capital assets lacking proper source documentation. This worksheet, when properly completed, serves as a substitute for original acquisition documentation and should be used when all attempts to locate actual documentation have been exhausted. Instructions below are provided for completion of the FMV worksheet.

Section A (Capital Asset General Information):

This information is required to accurately identify the asset. This information should be obtained through physical examination, observation, and inquiries with using personnel.

Section B (Similar Asset Comparison):

This section allows the activity to estimate the acquisition cost and useful life of the capital asset. It is important that every effort is made to ensure that the similar asset is a close match.

Once a similar asset is found, source documentation, if available, should be obtained to substantiate acquisition cost and date.

If a similar asset cannot be located, Step 2 of Section C should be completed.

Section C (Determine Acquisition Cost):

If copies of the source documentation of the similar asset are available, record the acquisition cost in Step 1. Include other costs (installation, site prep, training, etc.) if known or listed on the similar asset source documentation.

If a similar asset cannot be located, estimate the fair market value of the asset by using other sources of pricing information (e.g., FEDLOG, GSA acquisition schedules, vendor quotes). Obtaining this information mat require consultation with other activity personnel, e.g., Resource Management, Contracting, Materiel Management.

Document the source of the estimated fair market value information and record the value amount in Step 3 of this section.

Section D (Determine Acquisition Date):

If source documentation for the similar asset was available, record the acquisition date on the lines listed in Step 2.

If source documentation could not be obtained for the similar asset, the acquisition date will be determined by judgmentally selecting the most appropriate date from Step 2.

Section E (Documentation Requirements):

File this worksheet and all supporting documentation in accordance with *SB 8-75-11*, Chapter 5. The file is maintained until the asset is disposed. The file must accompany the equipment upon transfer or turn-in.

Certification:

The PBO will sign and date this form to certify the accuracy of this information.

The Similar Asset/Estimated FMV Worksheet is used to document the estimated acquisition cost and acquisition date for capital assets lacking proper source documentation. This worksheet, when properly completed, serves as a substitute for original acquisition documentation and should be used when all attempts to locate actual documentation have been exhausted.

A. Capital Asset General Information

UIC/Activity Name:			
Location:			
Hand-receipt/Customer:			
Document Number:			
Nomenclature:			
Stock Number/Item ID:			
Serial Number:			
Manufacturer:			
MMCN/ECN:			
Method of Acquisition:			
Local Purchase Requis	sition Transfer	Donated	Found
Location of similar asset: Activity owning similar asset: Similar asset comparison:			
Similar asset companson.	Capital Asset		Similar Asset
Nomenclature:	Capital Asset		Similal Asset
Stock Number/Item ID:			
Serial Number:			
Manufacturer:			
Model:			
Model Year:			
Description of Function:			
Acquisition Cost:			
Receipt Date:			
C. Determine Acquisition Cost:	:		
1. If the assets are similar, ob attach to this form. Record the	tain copies of the acquisiti	ion documentatior	n for the similar asset and
Acquisition Cost:			
Other Costs:			
Total			

((continued)	Appendix A.	Similar	Asset/Estimated	FMV	Worksheet
١,	Continuca	, Appendix A.	Jiiiiiai	ASSCI/ ESTITIATED	1 1VIV	VVOIRSIICCE

		d, estimate the fair in the following sources			e capital asset as of thir ir market value:	ne
Source	Company	Contract #	Acq.	Cost	Date	
FEDLOG Price	FEDLOG	N/A				
GSA Schedule Price						
Vendor Quote:						
3. Record the follow	wing information b	pelow:				
Estimated FMV:						
Other Costs:						
Total:						
D. Determine Acqu	isition Date					
1. If similar assets the information below		copies of the acquis	ition docu	ments fo	the similar asset. Re	ecord
2. If source docume	entation is not ava	ailable, obtain the ac	cquisition	date in th	e following order:	
2. If source docume	entation is not ava	ailable, obtain the ac Document #	equisition	date in th	e following order: Date	
If source docume Source Document	entation is not ava		equisition	date in th	-	
	 DD Form		equisition	date in th	-	
Source Document Transfer Date on E 1149/DA Form 316	 DD Form		equisition	date in th	-	
Source Document Transfer Date on E 1149/DA Form 316 transfers	 DD Form		cquisition	date in th	-	
Source Document Transfer Date on E 1149/DA Form 316 transfers Shipping Date	 DD Form		cquisition	date in th	-	
Source Document Transfer Date on D 1149/DA Form 316 transfers Shipping Date Inspection Date	DD Form 51 for		equisition	date in th	-	
Source Document Transfer Date on D 1149/DA Form 316 transfers Shipping Date Inspection Date Date Found	DD Form 61 for Sition Date		equisition	date in th	-	
Source Document Transfer Date on E 1149/DA Form 316 transfers Shipping Date Inspection Date Date Found Determined Acquis E. Documentation F	DD Form 61 for ————————————————————————————————————	Document #			-	5.
Source Document Transfer Date on E 1149/DA Form 316 transfers Shipping Date Inspection Date Date Found Determined Acquis E. Documentation File this document	DD Form 61 for ————————————————————————————————————	Document #			Date	ō.

		Research	
Printout of FEDLOG Er	ntry Copy of relev	vant GSA Schedule	Copy of vendor quote
	Acquis	sition date	
Transfer Document	Shipping Invoice	Inspection work order	Copy of physical inventory
CERTIFICATION:			
I certify that the capital as	set information record	led above is accurate to t	he best of my knowledge.
Name	Activity	Signature	Date

APPENDIX B.

INSTRUCTIONS FOR RECORDING DIN-PACS MEDICAL SYSTEMS ON THE ACTIVITY PROPERTY BOOK FOR SITES USING DMLSS

APPENDIX B. INSTRUCTIONS FOR RECORDING DIN-PACS MEDICAL SYSTEMS ON THE ACTIVITY PROPERTY BOOK FOR SITES USING DMLSS

DMLSS users will adhere to the following procedures to establish DIN-PACS as a system on the property book.

- 1. Establish a due in for the item in accordance with DMLSS procedures.
- 2. Receive the system in accordance with DMLSS and local procedures. Establish the Equipment Type as "System" (System ECN). This is an actual item and should be the major item of the system. For DIN-PACS, this item will be one of the main servers as identified by the Army PACS Program Management Office (APPMO), phone 301-619-3322. Ensure that the total system acquisition cost, including all PACS components, is reflected on this system ECN.
- 3. Gain the other components of the system using the DMLSS ETM Gain module with the reason "Component Gain" and Equipment Type of "Component" with an acquisition cost of \$0.00. Ensure the components are associated with the system ECN. The device nomenclatures for the components are listed in the table below.

Device	Nomenclature	Class Code	Maint Cycle
16247	Information System, Picture Archiving and Communication, Radiology	17960	None
22509	Information System, Picture Archiving and Communication, Cardiology	17960	None
17960	Information System, Picture Archiving and Communication	17960	None
20763	Dictation Systems, Digital Speech recognition/ Transcription	17960	

Device	Nomenclature	Class Code	Maint
Device	Nomendature	Class Code	Cycle
C0325	Workstation, Digital Radiography, Mammographic, M2	21952	12m
C0076	Monitor, Video Medical	16603	12m
C0076	Monitor, Video Medical	16603	12m
C0125	Monitor, Computer	C5114	None
C0322	Workstation, Digital Radiography, Diagnostic, D4	21952	12m
C0076	Monitor, Video Medical	16603	12m
C0076	Monitor, Video Medical	16603	12m
C0125	Monitor, Computer	C5114	None
C0323	Workstation, Digital Radiography, Diagnostic, D4	21952	12m
C0076	Monitor, Video Medical	16603	12m
C0076	Monitor, Video Medical	16603	12m
C0076	Monitor, Video Medical	16603	12m
C0076	Monitor, Video Medical	16603	12m
C0125	Monitor, Computer	C5114	None
C0335	Workstation, Digital Radiography, Review, R1	21952	12m
C0076	Monitor, Medical	16603	12m
C0336	Workstation, Digital Radiography, Review, R2	21952	12m
C0076	Monitor, Medical	16603	12m
C0076	Monitor, Medical	16603	12m
C0333	Workstation, Digital Radiography, Quality Control, QC1	21952	12m
C0076	Monitor, Medical	16603	12m

Device	Nomenclature	Class Code	Maint Cycle
C0334	Workstation, Digital Radiography, Quality Control, QC2	21952	12m
C0076	Monitor, Medical	16603	12m
C0076	Monitor, Medical	16603	12m
C0337	Workstation, Digital Radiography, System Administration	21952	12m
C0125	Monitor, Computer	C5114	None
C0125	Monitor, Computer	C5114	None
C0286	Workstation, Digital Radiography, Operating Room	21952	12m
21969	Information System, Picture Archiving and Communication, Three-Dimensional Image	21952	12m
22813	Information System, Picture Archiving and Communication, DICOM CD/DVD	21952	12m

- 4. Finally, ensure components requiring medical maintenance services have a Maintenance Requirements Indicator of "YES" in the catalog record and appropriate services scheduled.
 - 5. If the DIN-PACS system is already on the property book, the following is required:
- a. Confirm the system ECN is the major item of the system. For DIN-PACS, this item will be one of the main servers as identified by the Army PACS Program Management Office (APPMO), if necessary, change the Equipment Type of the identified major end item to "System." Do this by opening the appropriate equipment record and selecting "System" in the Equipment Type drop down window found on the Main tab.
- b. Validate the total system acquisition cost, including all PACS components is reflected on the system ECN. Update the system acquisition cost by opening the equipment record for the system ECN and click on the Acq. Cost icon on the vertical tool bar. In the Acquisition Cost Change window, adjust the values as necessary. Click OK. Click Save in the Equipment Detail window.
- c. Ensure all component equipment records have an Equipment Type of "Component," the appropriate System ECN and an acquisition cost of 0.00.
- d. Identify components requiring medical maintenance services. Update the catalog record to signify which components require maintenance services.

APPENDIX C.

USAMEDCOM GUIDE TO TDA CHANGES/EQUIPMENT AUTHORIZATIONS

USAMEDCOM Guide to TDA Changes/Equipment Authorizations

Summary.

This pamphlet provides guidance and instructions for preparing and submitting requests for changes for equipment listed in Section III of the TDA.

Applicability. This pamphlet applies to all activities assigned to US Army Medical Command (USAMEDCOM).

Chapter 1 General

1.1 Purpose. The purpose of this pamphlet is to define USAMEDCOM's role in documentation and set procedures and guidance for preparing and submitting TDA change requests. This pamphlet clarifies guidance from various Army regulations and is intended as a ready reference for use by USAMEDCOM activities at all levels of command. When a conflict exists between guidance contained in this pamphlet and a Headquarters, Department of Army (HQDA) publication, HQDA policy will be followed. Most USAMEDCOM medical equipment is authorized by *AR 40-61*. However, Department of Army (DA) controlled items of medical equipment as identified by *SB 700-20* require TDA documentation. Guidance is found in *AR 71-32*.

Chapter 2 Tables of Distribution and Allowances (TDA)

2.1 Proponency

- The United States Army Force Management Support Agency (USAFMSA) is the HQDA proponent agent for TDAs. Approval authority for DA controlled TDA equipment is DA, G-3, Equipment Review and Validation Board (ERVB). "DA Controlled" items can be identified by researching the CIC code in SB 700-20. Most items of equipment are found in Chapters 2 and 6. Chapter 4 has been reserved for new or experimental items (Zulu LINs). If the CIC contains the letter "C", the item is a DA controlled item and must be approved by DA, G-3 and USAFMSA prior to being purchased. If the CIC code lists an "O", the item is approvable at USAMEDCOM level. Only equipment items with LINs assigned can be added to the TDA. Chapter 8 of SB 700-20 contains a listing of CTA items. CTA items cannot be added to the TDA. The CTA, itself, is the authorization for you to have the item of equipment. The G-3/FMP TDA Equipment Review and Validation Board will approve or disapprove all TDA equipment requests for all intensely managed items contained in SB 700-20, Chapters 2 and 4, coded as Controlled Item Code (CIC) "C" and Reportable Item Control Code (RICC) "2" or equivalent. HQDA controlled items of equipment may only be requisitioned or issued to an organization when it is included in an approved authorization document. For USAMEDCOM units, this means the item must be approved and listed in the Section III portion of the activity's TDA prior to purchasing. Adherence to this policy will be an item of command interest in future CLRT visits.
- b. The USAMEDCOM retains the authority to document all equipment transfers between paragraphs inside a specific Unit Identification Codes (UICs). Requests to document transfers of LINs between UICs within the same ACOM/ASCC/DRU will be forwarded to the Equipment Review and Validation Board for decision only if the LINs are intensively managed as noted above. All requests to document Inter-Command equipment transfers must be submitted through G-3/7/FMP to the TDA Unit Equipment Review and Validation Board for review and decision and include concurrence signed by an officer (COL, GS-15 or above) in the losing command. The Equipment Review and Validation Board will convene no earlier than the 16th day of each month. MEDCOM requests will only be boarded during the months of September and March. If equipment is considered mission critical for support to overseas contingency operations and cannot wait until the next scheduled ERVB submit a priority request for submission to an ERVB that is not regularly scheduled for MEDCOM activities. Board decisions will be distributed no later than the last working day of each month. After the Board approves the DA Form 4610-R, G-3/7/FMP will approve a documentation strategy. If the LIN is critical

to the unit or activity then an Out of Cycle (OOC) document will be directed for implementation. The HQ, USAMEDCOM, is the approval authority for those DA-controlled items coded "MAPP" (ACOM/ASCC/DRU approval) in *SB 700-20*, those included in the Force Management Bulletin Board for which requirements have been established in Basis of Issue Plans (BOIPs) and approved by HQDA, and those select DA controlled items of equipment for Training Support Centers for which USAFMSA granted a waiver.

- c. BOIPs are developed for new or improved items of equipment. A BOIP describes in detail a new item, its capabilities, component items of equipment, where the item is to be used, and identifies the associated support items of equipment and personnel. BOIPs are required documents used to plan and manage the introduction of developmental and non-developmental items of equipment. It is not an authorization document. It is a requirements document.
 - d. The USAMEDCOM retains the authority to document all equipment deletions.

2.2 How TDAs are Organized

- a. TDA Development. The TDA prescribes the organizational structure for a unit having a support mission for which a Table of Organization and Equipment (TOE) does not exist and may include civilian positions. They are developed based on the type and level of workloads associated with the unit's mission.
 - b. TDA Composition. The TDA document is composed of three sections as follows:
- (1) Section I, General. Includes unit designation, mission statement, capabilities, and administrative data.
- (2) Section II, Personnel Allowances. Contains by paragraph and line number, detailed information on required and authorized personnel, followed by a recapitulation by civilian and/or military grade and skill and Army Management Structure Code (AMSCs), of all positions in the organization.
- (3) Section III, Equipment Allowance. Contains by paragraph and LIN, all equipment required and authorized for the unit, followed by a recapitulation in LIN sequence.

2.3 Responsibilities

Installation/Activity Commanders will:

- a. Ensure that \underline{no} DA controlled items of equipment are purchased prior to receiving approval from the DA, G-3.
- b. Report unused equipment as excess and delete from authorization documents unless justified for retention by a letter request or an economic analysis or as job peculiar.
- c. Institute procedures to ensure turn-in or transfer of excess equipment identified by equipment authorization surveys within timeframe identified.
- d. Designate one person within logistics as the Equipment Manager. This would normally be the Property Book Officer (PBO).

2.4 Equipment Usage Management

In the area of equipment usage management, the Army's objective is to obtain optimum use and efficient management of equipment used by Generating Force activities to meet mission requirements with the minimum of equipment. Usage of medical equipment will be managed per AR 40-61.

2.5 Guidelines for Changing Authorization Document

Most changes originate at the unit level with the need or desire for changes (more, less, or different equipment). The following list shows How to Submit a Change. Use the following steps to submit an authorization document change:

- a. Determine the change needed.
- b. Consult the current and future versions of the TDA to see if the change has already been applied. Note: The activities' Resource Management Division has copies of the latest TDA and change documents.
- c. Prepare the request for change utilizing guidance in this document, DA Form 4610-R, *Equipment Changes in MTOE/TDA*, and *AR 71-32*.
- d. Make sure the justification is clear and can be understood by someone not familiar with your unit organization or method of operations. USAMEDCOM unit structure is very diversified; no two or alike. The clearer and more logical the justification, the better the chance it will be approved. Requests for equipment changes must be approved by the Equipment Review and Validation Board managed by DA, G-3.
 - e. Ensure all numbers add up.

2.6 Procedures for Changing TDA Equipment

An activity submits a completed DA Form 4610-R, Equipment Changes in MTOE/TDA, utilizing the new automated Force Management System Website (FMSWeb) DA Form 4610-R Tool (Instructions are in Annex A and B). Currently a security clearance is required to access this site. Efforts are being made to change this requirement. Once the form has been completed it will automatically appear in the FMSWeb inbox of the USAMEDCOM Command Approver. The Command Manger will, in turn, ensure that all requirements of AR 71-32 have been met and will forward the electronic form for presentation to the DA G-3 Equipment Review and Validation Board. If approved at G-3, the packet will be submitted to USAFMSA for documentation in the next Management of Change (MOC) window. The MOC window usually opens in January of each year. There is no longer a requirement to submit the manually prepared DA Form 4610-Rs as in the past unless access to the FMSWeb Tool is not granted. If the packet is disapproved, it will be sent back through the chain of command for rework or more justification. The importance of the justification cannot be overstated. Justifications should be very thorough and explain why the item is needed. One-line justifications are no longer adequate for presentation to the Board. AR 71-32, Appendix E, provides a comprehensive checklist to follow in writing justifications. The following are important areas that need to be addressed in each justification:

- a. Show that the request has been reviewed by interested staff agencies (as applicable).
- b. Include a statement in the justification on why like items presently authorized cannot be used to accomplish the mission.
 - b. State the function the item will serve and how it will be used.
 - c. State the specific impact on Unit mission if the item is not obtained.
- d. When the request is for support of a new mission, cite the authority to perform the mission and clearly state how the requirement(s) will be satisfied.
- e. When tactical communications equipment is being requested for a Generating Force unit, comply with AR 71-32, paragraph D-57 and paragraph N-4.
- f. When the request is based on an increase in equipment usage, consider actual use of all like type equipment on the current TDA considered to determine whether the increase can be accommodated within current resources. State why it is not feasible.
- g. Include the DA TMDE registration number (*DA Pam 700-20*) with request for TMDE. TMDE should never be procured prior to receiving approval from the USAMEDCOM TMDE Coordinator.
- h. When commercial equipment (SB 700-20, Chapter 6) is being requested, consider standard items excess to total requirements.
- i. When the request pertains to tool sets, test equipment, and other maintenance related items, cite the level of maintenance to be performed, the end item to be maintained , and the page numbers of the Technical Manual (TM) that prescribes the specific use.
- j. When the request pertains to power driven equipment, include a statement as to the source of power for such equipment.

k. When the request is for Materials Handling Equipment (MHE) provide evidence of coordination with the appropriate installation MHE control office.

2.7 Before Preparing TDA Equipment Changes

- a. Contact your Resource Management office to ensure you are reviewing current authorization in the latest approved/projected TDA.
- b. If nothing suitable is presently authorized, review *SB 700-20* to determine additional requirements.
 - c. Determine what items, if any, can be deleted if requested equipment is approved.
 - d. Ensure current manpower authorizations are sufficient to support additional equipment.
- e. Ensure that equipment requested is the minimum essential for mission accomplishment; not just "nice to have".
 - f. Ensure the requirement cannot be met by borrowing from another activity.
- g. Ensure that mixing of models of the same type of equipment is kept to a minimum or eliminated.
- h. Ensure that requested equipment can be maintained with currently authorized maintenance personnel and equipment.
 - i. Ensure that facility size and structure can accommodate the new equipment.
 - j. Ensure that requested equipment is compatible with already authorized equipment.
 - k. Ensure that equipment is not already authorized by a CTA.

2.8 Preparing TDA Equipment Change Requests

A TDA Equipment Change Request Package will consist of a completed DA Form 4610-R, utilizing the FMSWeb DA Form 4610-R Tool as described above in paragraph 2-6.

- a. Tactical Wheeled Vehicles (TWV): The Tactical Wheeled Vehicle Requirements Management Office (TWVRMO) is tasked by HQDA to review current initial issue quantities; TOE, MTOE, TDA, and the Basis of Issue Plan (BOIP) documentation; and associated justification to provide impact analysis and maintain an audit trail of the fluctuations to the overall Tactical Wheeled Vehicle (TWV) fleet. DA Form 4610-R and the TWVRMO Questionnaire for TWV will be forwarded through command channels. Per AR 71-32, Chapter 6, all requests for tactical wheeled vehicles will be reviewed by the Tactical Wheeled Vehicle Requirements Management Office (TWVRMO), Fort Lee, VA. To avoid unnecessary delays TWV requirements should not be mixed with other HQDA controlled equipment on the same request. TWV request packets should be sent through FMSWeb to USAMEDCOM and not directly to the TWVRMO. USAMEDCOM will review and forward the request.
- b. Non-tactical Vehicles (NTVs): If an organization has their own account with GSA and does not utilize the installation transportation motor pool (TMP) for support, these vehicles must be authorized on the activity's TDA. If, however, the activity is drawing vehicles from the installation and reimbursing, these vehicles would be documented in the installation TDA, not the USAMEDCOM activity's TDA.
- c. Government-Owned/Contractor-Operated (GOCO) Equipment: Submission of DA Forms 4610-R is not required for GOCO equipment. Any contract that obligates the government to provide equipment to a contractor is recognized as an authorization document for purposes of requisitioning. The Contracting Officer for the respective Commands will be the approving authority for this equipment.
- d. Commercial Non-standard Equipment: Submission of DA Form 4840-R requesting LIN assignment is required for commercial nonstandard equipment with a unit cost of \$250,000 or over. A package consists of a Memorandum of Transmittal, properly completed DA Form 4840, Request for Type Classification Exemption (TCE)/LIN for Commercial Equipment, and manufacturer's brochure, photographs, drawings or specifications. These items can then be documented in the TDA once the LIN is assigned and appears in SB 700-20. With the exception of those class items listed in AR 71-32, Chapter 6, commercial nonstandard equipment with a unit cost of less than \$250,000 is subject to local approval. TCEs are normally not required on systems unique to the Army Medical Department such as nurse call systems etc, these should be handled on a case by case basis.

2.9 Equipment not to be Documented in TDAs

- a. Equipment authorized in another document and used for the same purpose.
- b. Equipment authorized by another TDA.
- c. Equipment on hand through temporary loan.
- d. RDTE equipment purchased with RDTE funds.
- e. Maintenance float, sizing float, repair parts and expendable or durable items.
- f. Equipment procured with non-appropriated funds.
- g. Prefabricated buildings.
- h. Operational float stocks obtained under AR 710-1.
- i. Real property.
- a. Equipment procured exclusively for DoD civil defense efforts.
- I. Any nonexpendable item of serviceable equipment that is withdrawn from the DRMO.
- m. Equipment used for experiments and tests.

Chapter 3 Guidance for Selected Types of Equipment

3.1 Ammunition and Related Items

- a. Targets, target equipment, and ammunition are authorized by CTA 50-909.
- b. Training ammunition authorizations are provided to ACOM/ASCC/DRUs by DA training ammunition memorandum.

3.2 Armament and Weapons

- a. General. Weapons included in TDAs will be limited to the minimum essential types and quantities. Individual Type Weapons. These weapons are provided for the protection and security of the unit, personnel in the unit, or the wounded and sick in their charge. Weapons are not authorized for chaplain and general officers. As a rule, individual weapons on hand will not exceed the total number of required, authorized, or assigned personnel. General officers are authorized a weapon per *AR 725-1*.
 - b. Generating Force Activities.
- (1) Each military individual assigned to OCONUS Generating Force organizations and to CONUS based Generating Force organizations with contingency missions to support deployed forces requiring movement of personnel into threat areas will be provided an individual weapon in accordance with the appropriate basis of issue (BOI). The exception is AMEDD personnel assigned to Generating Force activities in OCONUS commands who will be authorized individual weapons on the basis of one-for-two individuals. Alaska and Hawaii and other areas outside the contiguous United States are included in geographical connotation of OCONUS.
- (2) Ceremonial Rifles. Selected honor guards established per *AR 71-32* will use the M14 as the honor guard rifle. Other honor guards not recognized by this regulation but have been approved by ACOM/ASCC/DRU commanders will also use the M14. Honor guards other than described above, color guards, and burial details will be equipped with presently authorized TDA weapons.
- (3) Bayonets. Bayonets are authorized for all individuals authorized an individual weapon except medical personnel and medical units, Chaplains are not authorized bayonets, but chaplain's assistants are, since they are issued individual weapons.

3.3 Books

The nonexpendable books or publications required by Generating Force units will be included in Section III of the TDA if listed in *SB 700-20* and *is not* carried on library accounts. Book sets are listed as sets in *SB 700-20*.

3.4 Camouflage Clothing and Equipment

- a. CTA 50-900 authorizes individual camouflage clothing and equipment.
- b. Requirements and authorizations for camouflage net requirements will be included in the TDA.
- c. Camouflage net requirements for the purpose of supporting specific operations, contingencies, or war plans for a specific geographic area should be justified as operational project items under *AR 710-1*.

3.5 Chaplain and Chapel Equipment

CTA 50-909 authorizes chaplain and chapel equipment.

3.6 Civilian Guard Equipment

CTA 50-900 authorizes civilian guard equipment.

3.7 Clothing and Individual Equipment (CIE)

- a. Prescribed Items. The following publications are the only DA authorization documents permitting the use of appropriated funds to procure individual and organizational CIE for personnel in the Army.
- (1) AR 700-84 Authorizes civilian clothing for military individuals, special measurement clothing and clothing for prisoners in Army installation confinement facilities.
 - (2) CTA 50-900 Authorizes individual clothing and equipment
 - (3) CTA 8-100 This authorizes AMEDD expendable/durable items.
- (4) CTA 50-970 This authorizes expendable/durable items (except medical, class V, repair parts, and heraldic).

3.8 COMSEC Equipment

COMSEC equipment to provide secure transmission of information will be documented as required if meeting requirements outlined above and in *SB 700-20*. Note: The old STU III phones are CTA items. The new tactical STE phone is a TDA item.

3.9 Dayroom Furniture

CTA 50-909, Tables 41, 42, and 43 authorizes dayroom furniture.

3.10 Flags and Related Items

- a. Heraldic items. Heraldic items are described in *AR 840-10* for display by organizations and individuals such as guidons, flags etc. They will not be included in the TDA.
- b. Non-heraldic items. CTA 50-909 and CTA 50-970 authorize non-heraldic flags and related items.

3.11 Food Service Equipment

CTA 50-909 authorizes equipment with unit cost less than \$250,000 for all Army appropriated fund food service facilities. Army-appropriated fund food-service equipment costing \$250,000 and over is authorized by the TDA.

3.12 Laundry and Dry-Cleaning Equipment

CTA 50-909 authorizes equipment with unit cost less than \$250,000. Fixed-laundry and dry-cleaning equipment costing \$250,000 and over is authorized by TDA.

3.13 Materials Handling Equipment (MHE)

For storage operations forklift requirements will be computed as prescribed in AR 71-32, Appendix D-29, Tables D-1, D-2, D-3 and D-4.

3.14 Protective Masks

Protective masks are documented in the TDA as follows:

- a. Each individual (military and civilian) in an OCONUS Generating Force organization operating in a chemical or biological threat area will be authorized a protective mask of a type commensurate with the individual duty position.
- (1) The basis of issue for a civilian in an OCONUS Generating Force organization is one per emergency essential civilian designated on the OCONUS mobilization TDA and one per civilian designated as host-nation support and not otherwise provided a protective mask.
- (2) Protective masks are not authorized for family members or other civilians not listed above.
- b. Individuals assigned to CONUS-based Generating Force organizations with missions to support deployed forces requiring injection of personnel into chemical or biological threat areas will be authorized a protective mask commensurate with the individual's duty position. This also applies to civilian employees who have agreed to deploy with an organization.
- c. CONUS-based non-deployable organizations will include sufficient masks in TDA to meet unique mission requirements or to support individual proficiency.
- d. Units may stock up to 105% of the TDA authorization to enhance readiness by facilitating ready exchange or replacement items which are defective or of incorrect size.

3.15 Recreation Equipment

CTA 50-909 authorizes recreation equipment for physical training programs. Recreation equipment costing greater than \$250,000 will be placed on the TDA.

3.16 Relocatable Buildings

Relocatable buildings will normally be accounted for as real property and not be included in the TDA.

3.17 Tentage, Tarpaulins, and Related Items

CTA 50-909, Table 61, authorizes tentage, tarpaulins, and related items costing less than \$250,000. Items cost greater than \$250,000 will be place on the TDA.

3.18 Tool Sets

Tool sets and equipment for machinists, mechanics, repairers, helpers, and similar categories of personnel will be provided to military and civilian personnel on an individual basis in TDAs as required.

Consideration will be given to quantities of available equipment, number of shifts in operations and minimum allowances required to accomplish the mission. Standard items should be procured as much as possible.

3.19 Training Devices

Training devices are authorized on the training support center TDA, unless another TDA or TDA paragraph has been authorized as an exception per *AR 25-1*. In turn, the devices will be issued on a loan basis to using activities as required.

3.20 Aircrafts

Aircraft will be authorized for inclusion in Generating Force units only when a continuing need is demonstrated. Justification will show, by reference to the appropriate TDA, sufficient supporting personnel and equipment are authorized, or will be authorized to operate and maintain the requested aircraft. *AR 71-32*, Appendix D, Section II Aircraft, details requirements of procuring and documenting aircraft.

3.21 Communication Equipment

In Generating Force activities, communications equipment requirements and allowances will be determined in accordance with policy and procedures in *AR 25-1*. Authorizations will only be approved when justified as a continuous requirement vital to the mission of the unit. When tactical communications equipment is being requested for a TDA unit, comply with paragraph D-57 and paragraph N-4 of AR 71-32.

3.22 Motor Vehicles

- a. Vehicles will be included in TDA in the minimum justified and approved quantities required to provide essential mobility to maintain the mission capabilities of units and activities.
- b. <u>Vehicles will not be authorized to individuals, but will be authorized on the basis of functional or activity requirements.</u>
- c. Vehicles will not be authorized for the sole purpose of transporting infrequently moved equipment. DA DCSLOG established an ACOM/ASCC/DRU ceiling for all authorized NTV. Each ACOM/ASCC/DRU has a ceiling with authority to increase, decrease or substitute vehicles between subordinate elements as long as the changes do not exceed the ceiling. The ACOM/ASCC/DRU NTV ceiling cannot be increased without express written approval of the DA DCSLOG.
- d. The non-tactical wheeled vehicle fleet contains motor vehicles for general purposes and passenger transport purposes. These will be authorized by TDA. Per *AR 71-32*, motor vehicle requirements for this type of vehicle will be authorized in the transportation motor pool paragraph of the installation TDA. The only exception is that GSA lease general purpose and passenger transport vehicles may be documented in the Directorate of Public Works (DPW) paragraph of the installation TDA when the DPW has an existing lease for special purpose vehicles directly with GSA. Running motor pools is not in our core mission; vehicles should be drawn from the installation Transportation Motor Pool when possible. Authorization for prestige sedans are subject to Office of the Secretary of Defense (OSD) and Office of Management and Budget (OMB) approval. Additional information on both tactical and nontactical vehicles can be found in *AR 71-32*, Appendix D, Section IV.
- e. Requests for tactical vehicles must be approved by the Tactical Wheeled Vehicle Requirements Management Office (TWVRMO) prior to being submitted to the Equipment Review and Validation Office.
 - f. Materials Handling Equipment is not considered wheeled vehicles.

3.23 Office Type Furniture and Equipment

Except as otherwise stated *CTA 50-909* is the only DA authorization documents for office type furniture and equipment.

3.24 Test, Measurement and Diagnostic Equipment (TMDE)

- a. Activities will comply with the acquisition requirements of AR 750-43, Army Test, Measurement, and Diagnostic Equipment.
 - b. Route request **through**:

United States Medical Materiel Agency (USAMMA) ATTN: MCMR-MMO M 693 Neiman Street Fort Detrick MD 21702-5001

to the address listed in subparagraph c, below.

c. Before requisitioning any item of TMDE, receipt of acquisition approval is necessary from the

US Army TMDE Activity ATTN: AMXTM-LM-A

Redstone Arsenal, AL 35898-5400

The acquisition request is now automated. You may request online using website https://TMDE-Register.us.army.mil. You will need an AKO login and password to access the TMDE Register.

d. The AR 750-43 lists those items exempt from acquisition approval. Preventive Medicine activities utilize many items of testing equipment that is exempt from the approval process, e.g., air flow meters, sound level meters etc.

3.25 Research, Development, and Test Equipment (RDTE)

- a. Equipment that will be documented includes:
- (1) HQDA controlled equipment required for support of base operations at RDTE installations. This includes but is not limited to facility engineer, message center, security, motor pool, and installation maintenance.
- (2) HQDA controlled equipment required for support of RDTE projects or specific test requirements for a period exceeding 2 years.
- (3) Items acquired with RDTE funds for testing purposes which are still available at completion of the test program and are reassigned for operational use or inventory will be documented in the TDA.
 - b. Equipment that will not be documented includes:
 - (1) Equipment procured with RDTE funds.
 - (2) Special purpose equipment required for RDTE activities.
 - (3) Prototypes required by an RDTE activity to support experiments.

3.26 Morale Support Activities

In order that the morale support activities program can meet the changing needs, interests, and offduty requirements of the soldier and his or her family, equipment to support these programs are authorized as follows:

- a. Investment (\$250,000 and over) equipment- installation TDA.
- b. Expense (less than \$250,000) equipment- CTA 50-909.
- c. Expendable or durable equipment- CTA 8-100 and CTA 50-970.

Chapter 4 Command Review

Command involvement is of vital importance to ensure that only mission essential equipment is authorized. Review procedures will be established to ensure determination of the need before requesting an item. At the initiating level, the commander involved will explore all feasible alternatives prior to the submission of a material request. When, in the commander's opinion, the item desired is the most efficient and cost-effective to accomplish the mission, he or she will initiate the request

- a. When a request for a commercial item is being processed, the reviewing commander will compare the commercial item cost with that of the related standard adopted item, determine whether it is more cost effective to lease or purchase, and select an alternative, when possible, that will eliminate the need for the requested item of equipment.
- b. Commanders will review the need for all equipment during each annual inventory. Equipment no longer needed will be turned in, using normal supply procedures, and appropriate document changes will be initiated.
- c. Command control of equipment purchases with credit cards is essential to ensure that equipment is not purchased without following the above listed requirements. Controls will be put in place to prevent unauthorized purchases of equipment.

APPENDIX D.

TABLE OF DISTRIBUTION AND ALLOWANCES (TDA) UNIT EQUIPMENT REVIEW AND VALIDATION BOARD

DAMO-FMP

SUBJECT: Table of Distribution and Allowances (TDA) Unit Equipment Review and Validation Board

ANNEX A: ADDITIONAL GUIDANCE AND EQUIPMENT AUTHORIZATION DOCUMENTS

1. Additional Guidance:

- a. Do not forward to the TDA Unit Equipment Review and Validation Board if the item(s) requested are within the proponent approval authority.
- b. When the request is for support of a new mission, cite the authority to perform the mission and clearly state how the requirement(s) will be satisfied by transfer from one or more The Army Authorization Documents System (TAADS) documents. List the deletions.
- c. When tactical communications equipment is being requested for a Generating Force unit, comply with paragraph D-57 and paragraph N-4 of *Army Regulation (AR) 71-32*.
- d. Include the DA Test, Measurement, & Diagnostic Equipment (TMDE) Logistics Control Code (*AR 750-43*) with the request for TMDE at the beginning of the Justification.
- e. Prepare and include communication net diagrams for TDA requests (wire or radio diagrams). All attachments require control numbers to be annotated and submitted through command channels to command managers via e-mail. Do not paste any attachments into the FMSWeb DA Form 4610-R tool.
- f. When the request pertains to tool sets, test equipment, and other maintenance related items, cite the level of maintenance to be performed, the end item to be maintained, and the page numbers of the TM that prescribes the specific use.
- g. When the request pertains to power driven equipment, include a statement as to the source of power for such equipment.
- h. Include a specific statement that the item can be stored and maintained. Indicate whether the personnel associated with the equipment are included only in a Concept Plan or whether they are already in a published TDA.
- i. When the request is for materials handling equipment (MHE), provide evidence of coordination with the appropriate installation MHE program manager. (See paragraph D-29 of *Army Regulation* 71-32).
- j. All medical equipment must be reviewed and approved by the Office of the Surgeon General prior to submission to G-3/7/FMP and TDA Unit Equipment Review and Validation Board.
- k. Ensure that the requested equipment meets the minimum essential requirement necessary to accomplish the mission.
- 2. Regulations That Are Also Equipment Authorization Documents:
 - a. AR 1-100, Gifts and Donations
 - b. AR 25-1, Army Knowledge Management and Information Technology
 - c. AR 40-61, Medical Logistics Policies
 - d. AR 40-63. Ophthalmic Services
 - e. AR 70-6, Management of the Research, Development, Test, & Evaluation, Army Appropriation
 - f. AR 71-32, Force Development and Documentation Consolidated Policies
 - g. AR 350-2, Opposing Force (OPFOR) Program
 - h. AR 570-7, Equipment Survey Program
 - i. AR 600-8-1, Army Casualty Program

- j. AR 600-8-22, Military Awards
- k. AR 608-4, Control and Registration of War Trophies and War Trophy Firearms
- I. AR 670-10, Furnishing Uniforms or Paying Uniform Allowances to Civilian Employees
- m. AR 700-84, Issue and Sale of Personal Clothing
- n. AR 700-90, Army Industrial Base Process
- o. AR 710-2, Supply Policy Below The National Level
- p. AR 725-1, Special Authorization and Procedures for Issues, Sales, and Loans
- q. AR 750-43, Army Test, Measurement, and Diagnostic Equipment
- r. AR 840-10, Flags, Guidons, Streamers, Tabards, and Automobile and Aircraft Plates
- s. AR 870-20, Army Museums, Historical Artifacts, and Art

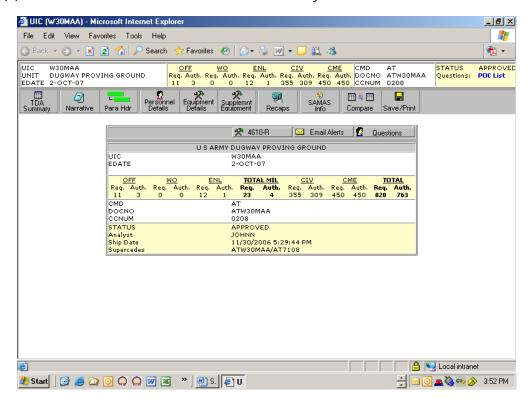
ANNEX B: FMSWeb DA FORM 4610-R TOOL

- 1. Initial requirements.
 - a. Units:

Submit equipment requests via the FMSWeb DA Form 4610-R Tool.

- b. Commands:
- (1) Command Approvers must request permission from their Command Manager to have approval authority for their Command. Suggest that Commands have more than one person with approval authority. This request must be in a memorandum signed by a COL or GS-15, listing those who are nominated for Command Approval privileges. The Command Approver must have an account on FMSWeb.
- (2) Command Approvers approve or disapprove requests from their units. Command approvals must be completed by the close of business of the last working day of the month preceding the TDA Unit Equipment Review and Validation Board. If a LIN is approved by the Command, the Command Approver assigns a Command Log Numbers as follows: The number will be assigned in sequential order and consist of the Command Control Number (CCNUM) prefix, the sequence number (three digits), and the current fiscal year suffix; for example TC 001-10 would be the first request submitted by TRADOC in fiscal year 2010. The FMSWeb DA Form 4610-R automatically puts in the Command Code and Fiscal Year. The Command assigns the sequence number. One sequence number per UIC, all LIN requests for a specific UIC have the same sequence number for that month. Sequence numbers may only be used once during a fiscal year.
 - c. Command Managers:
- (1) Review, approve (or disapprove) and forward Command Approved HQDA requests to TDA Unit Equipment Review and Validation Board coordinator. Command Managers must review submissions from their Command on the first three working days of the month the TDA Unit Equipment Review and Validation Board meets. USAFMSA equipment requests are between the Command and USAFMSA.
- (2) Command Managers will be given permission to approve or disapprove HQDA equipment requests from their Commands.
 - d. TDA Unit Equipment Review and Validation Board:
- (1) Lock Command Manager approved HQDA requests on the fourth working day of the month the TDA Unit Equipment Review and Validation Board meets.
- (2) Send Command Manager approved HQDA requests to Board members on fourth working day of the month.
- 2. Using the DA Form 4610-R Tool.
 - a. Basic requirements and features:
 - (1) Users must have an account on USAFMSA FMSWeb.
- (2) Each level of approval or disapproval locks out the lower level, i.e. when the Command approves a request, the Requester is locked out; when the Command Manager approves a request, the Command is locked out.

- b. Basic tools are:
- (1) Current Requests list of active requests by type, status, command, UIC, etc. A request is considered active until a new CMD/DOCNO/CCNUM has been assigned to the request by USAFMSA or the request is denied at any level.
- (2) Archived Requests list of inactive requests from past Boards and USAFMSA reviews by type, status, command, UIC, etc. and disapprovals at any level
 - (3) HQDA CMD Managers list of HQDA Command Managers
 - (4) FMSA Approvers list of USAFMSA approvers
 - (5) CMD Managers list of Command approvers
- (6) TMVRMO LINs list of Tactical Wheeled Vehicle Requirements Management Office (TWVRMO) LINs
 - c. Units and Activities
 - (1) Log into FMSWeb
 - (2) Click on AUTHORIZED Doc. Review
 - (3) Click on TDA Documents
- (4) Find Table of Distribution and Allowances (TDA) where equipment will be added or deleted by either clicking on Unit By Command, Unit By Sub Command, or Unit By UIC
 - (5) Open TDA
 - (6) Click on the 4610-R button in the TDA Summary



- (7) In the DA Form 4610-R Request window, enter the following information:
 - (a) Paragraph
 - (b) Line Item Number (LIN)
 - (c) Quantity Required to Add (QTY REQ ADD)
 - (d) Quantity Authorized to Add (QTY AUTH ADD)
 - (e) Quantity Required to Delete (QTY REQ DEL)
 - (f) Quantity Authorized to Delete (QTY AUTH DEL)
- (g) New Paragraph Quantity Required (NEW PARA QTY REQ) (new total for paragraph automatically calculated)
- (h) New Paragraph Quantity Authorized (NEW PARA QTY AUTH) (new total for paragraph automatically calculated)

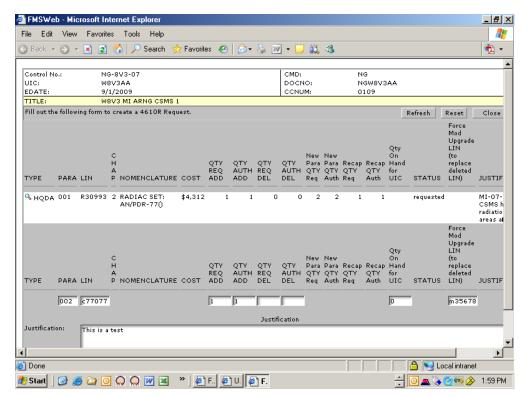
SB 8-75-11

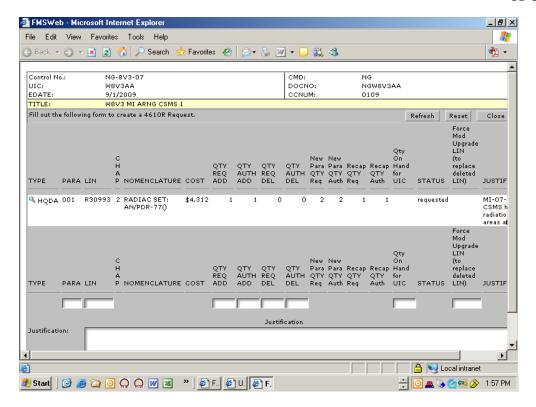
- (i) Recap Quantity Required (RECAP QTY REQ) (current total on TDA automatically calculated)
- (j) Recap Quantity Authorized (RECAP QTY AUTH) (current total on TDA automatically calculated)
 - (k) Quantity On Hand For UIC (QTY ON HAND FOR UIC)
- (I) Force Modernization Upgrade LIN (to replace deleted LIN) if an obsolete LIN is being deleted for a modern LIN, enter the modern LIN here. Enter documented

(obsolete) LIN with quantities to be deleted. Enter Force Mod LIN with quantities to be added. Enter justification for the Force Modernization Upgrade LIN. Then click on Continue.

- (m) Justification, up to 255 characters
- (n) Click on Continue after all data has been entered for the LIN.

Keep entering paragraph and LINs as appropriate for the UIC, when finished (all LINs are shown in the data entered window), click on the Close Window button to return to the last window.

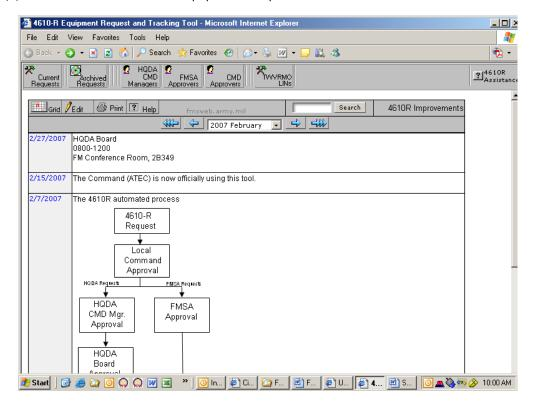




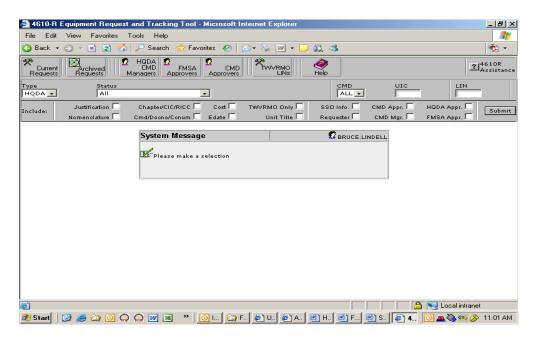
- (o) A red flag by the LIN means this item requires Tactical Wheeled Vehicle Requirements Management Office (TWVRMO) review. Click on the little red flag for a prompt to save the TWVRMO LIN Tactical Wheeled Vehicle Justification Questionnaire (TWVJQ) file. The TWVJQ must be submitted to TWVRMO for review and recommendation. TWVRMO web site is http://www.transchool.lee.army.mil/twvrmo
- (p) A small thumbs-up icon by the LIN means the item being deleted is because of a LIN Upgrade. Put your mouse over the icon for the upgrade LIN.
- (8) In the main FMSWeb window, there is a button for 4610-R TDA Equipment Request Tool. Use this button to determine Current Requests, Archived Requests, list of Command Requesters and Command Managers, and list of TWVRMO LINs.



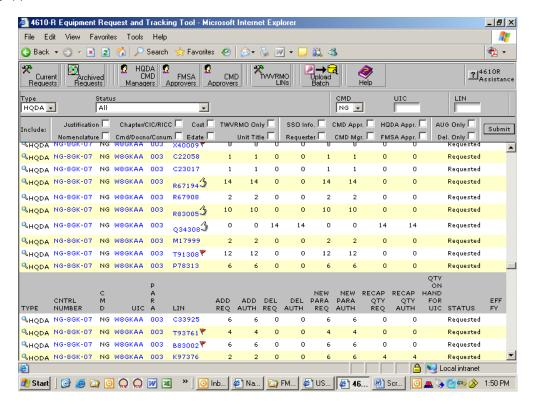
- d. Commands
 - (1) Log into FMSWeb
 - (2) Click on the 4610-R TDA Equipment Request Tool



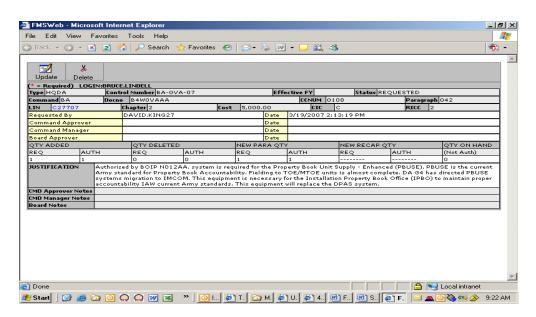
3. Click on Current Requests



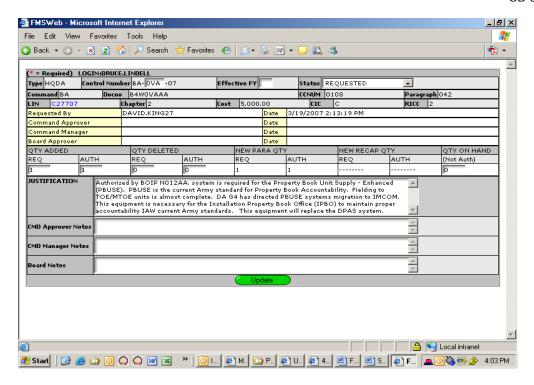
- (4) Click on arrow at the Type Window and chose HQDA
- (5) Click on arrow at the Status Window and chose Requested
- (6) Click on arrow at the CMD Window and chose your Command Code
- (7) Click on any of the following boxes if you wish to see that data:
 - UIC enter specific Unit Identification Code
 - LIN enter specific Line Item Number (A small thumbs-up icon by the LIN means the item being deleted is because of a LIN Upgrade. Put your mouse over the icon for the upgrade LIN.) (A red flag by the LIN means this item requires Tactical Wheeled Vehicle Requirements Management Office (TWVRMO) review). Click on the little red flag for a prompt to save the TWVRMO LIN Tactical Wheeled Vehicle Justification Questionnaire (TWVJQ) file. The TWVJQ must be submitted to TWVRMO for review and recommendation. TWVRMO web site is http://www.transchool.lee.army.mil/twvrmo
 - Justification justification, up to 255 characters
 - Nomenclature nomenclature
 - Chapter / CIC / RICC chapter, Controlled Item Code (CIC) and Reportable Item Control Code (RICC) in SB 700-20
 - Cmd / Docno / CCnum Command code / document number (command or subcommand code and UIC) / command control number (TDA sequence number and fiscal year)
 - Cost cost rounded to the nearest dollar
 - Edate effective date
 - TWVRMO Only list of only LINs that require TWVRMO review
 - Unit Title unit designation
 - SSO Info. System Synchronization Officer name and Office symbol
 - Requester requester
 - CMD Appr. Command Approver name and approval or disapproval date
 - CMD Mgr. Command Manager name and approval or disapproval date
 - HQDA Appr. HQDA TDA Equipment Board lock (being reviewed), approval, or disapproval
 - FMSA Appr. USAFMSA approval (FMSA approved or disapproved LIN)
- (8) Click the Submit button for a listing of Requests from units in your Command (if green, LIN is approved, if red, LIN is disapproved at the level shown in Status)



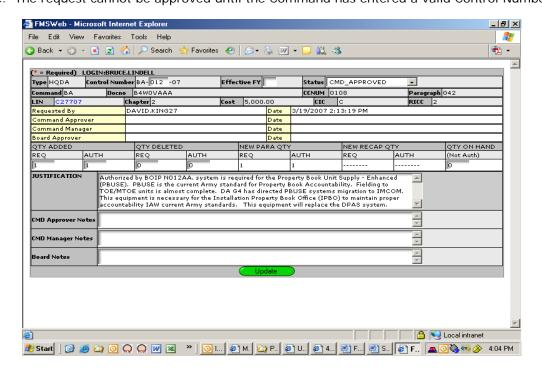
- (9) Approving LINs individually
 - (a) Click on magnifying glass by item to be reviewed



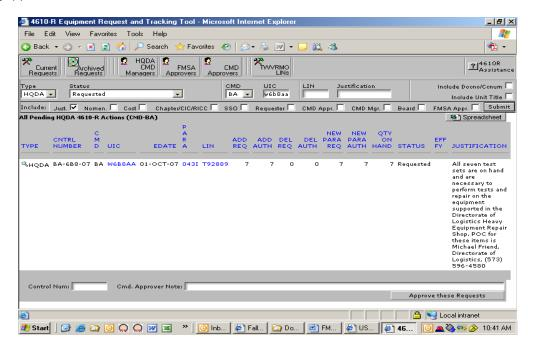
(b) Click on the Update button to make changes



(c) Click on arrow at the Status Window and chose CMD_APPROVED or CMD_DENIED (d) If CMD_APPROVED (Command Approved), enter the Control Number, one per UIC per month (can be up to three digits, cannot have been used in a previous Board submission) (Command Code and FY are entered automatically). Enter any Command Approver Notes if appropriate. Click on Update. The request cannot be approved until the Command has entered a valid Control Number.



(e) Keep reviewing items until finished.



- (10) Approving LINs by UIC
 - (a) Click on arrow in Status Window and chose Local Command Approved
 - (b) Enter Command Code in the CMD box
 - (c) Enter UIC in the UIC box
 - (d) Check Justification box
 - (e) Click on Submit
 - (f) Review LINs being requested and justification
 - (g) Enter Control Number
- (h) If desired, enter Command Approver Notes (up to 200 characters) (these notes will apply to all LINs being approved with that Control Number)
 - (i) Click on Approve these Requests

Repeat on all UICs that have LINs to be Command Approved

- e. Command Managers
 - (1) Log into FMSWeb
 - (2) Click on 4610-R TDA Equipment Request Tool
 - (3) Click on Current Requests
 - (4) Click on arrow at the Type Window and chose HQDA
 - (5) Click on arrow at the Status Window and chose Local Command Approved
 - (6) Click on arrow at the CMD Window and chose your Command Code
 - (7) Click on any of the following boxes if you wish to see that data:
 - UIC enter specific Unit Identification Code

LIN – enter specific Line Item Number (A small thumbs-up icon by the LIN means the item being deleted is because of a LIN Upgrade. Put your mouse over the icon for the upgrade LIN.) (A red flag by the LIN means this item requires Tactical Wheeled Vehicle Requirements Management Office (TWVRMO) review). Click on the little red flag for a prompt to save the TWVRMO LIN Tactical Wheeled Vehicle Justification Questionnaire (TWVJQ) file. The TWVJQ must be submitted to TWVRMO for review and recommendation. TWVRMO web site is

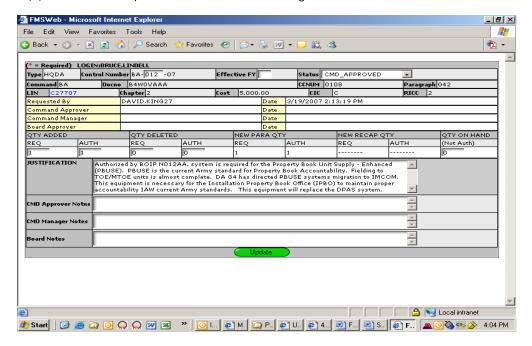
http://www.transchool.lee.army.mil/TWVRMO/default1.htm

- Justification justification, up to 255 characters
- Nomenclature nomenclature
- Chapter / CIC / RICC chapter, Controlled Item Code (CIC) and Reportable Item Control Code (RICC) in SB 700-20
- Cmd / Docno / CCnum Command code / document number (command or subcommand code and UIC) / command control number (TDA sequence number and fiscal year)
 - Cost cost rounded to the nearest dollar

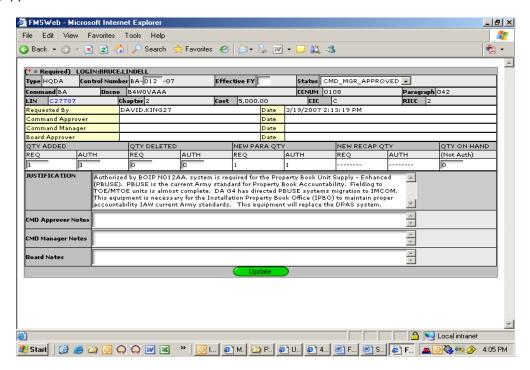
- Edate effective date
- TWVRMO Only list of only LINs that require TWVRMO review
- Unit Title unit designation
- SSO Info. System Synchronization Officer name and office symbol
- Requester requester
- CMD Appr. Command name and approval or disapproval date
- CMD Mgr. Command Manager name and approval or disapproval date
- HQDA Appr. HQDA TDA Equipment Board lock (being reviewed), approval, or

disapproval

- FMSA Appr. USAFMSA approval (FMSA approved or disapproved LIN)
- (8) Click on Submit button for a listing of Requests from units in your Command
- (9) Approving LINs individually
 - (a) Click on magnifying glass by item to be reviewed
 - (b) Click on the Update button to make changes

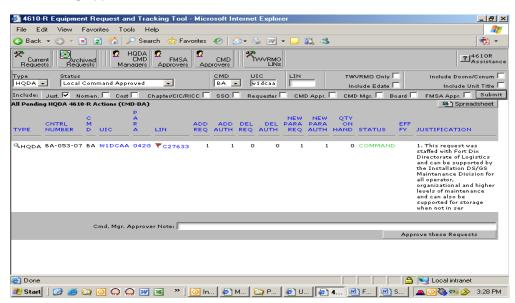


(c) Click on arrow at the Status Window and chose CMD_MGR_APPROVED or CMD_MGR_DENIED or CMD_MGR_DEFERRED

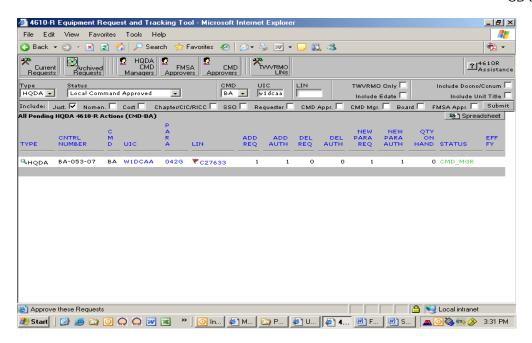


Keep reviewing items until finished.

- (10) Approving LINs by UIC
 - (a) Click on arrow in Status Window and chose Local Command Approved
 - (b) Enter Command Code in the CMD box
 - (c) Enter UIC in the UIC box
 - (d) Check Justification box
 - (e) Click on Submit
 - (f) Review LINs being requested and justification
- (g) If desired, enter Command Manager Notes (up to 200 characters) (these notes will apply to all LINs being approved with that UIC)

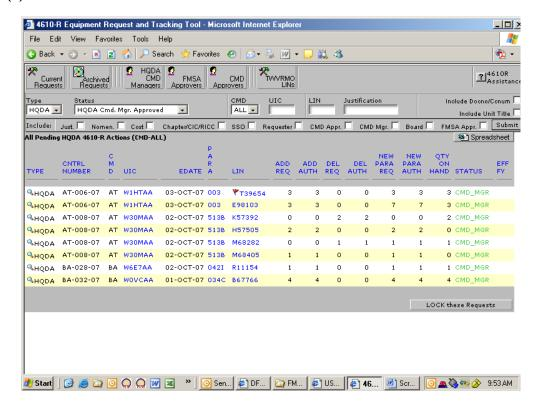


(h) Click on Approve these Requests

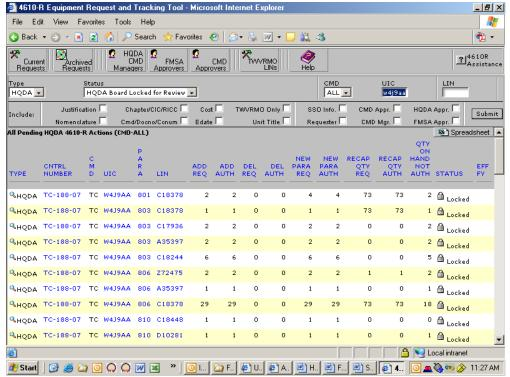


Repeat on all UICs that have LINs to be Command Approved

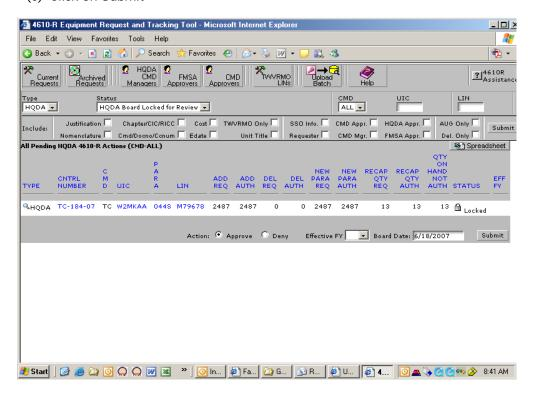
- f. Table of Distribution and Allowances (TDA) Unit Equipment Review and Validation Board
 - (1) Log into FMSWeb
 - (2) Click on 4610-R TDA Equipment Request Tool
 - (3) Click on Current Requests
 - (4) Click on arrow at the Type Window and chose HQDA
 - (5) Click on arrow at the Status Window and chose HQDA Cmd. Mgr. Approved
 - (6) Click on Submit



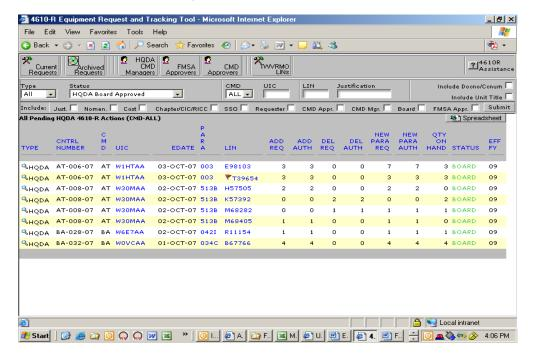
(7) Click on Lock these Requests (HQDA Board Locked for Review becomes the new status)



- (8) After the Board has met
 - (a) Click on arrow at the Type Window and chose HQDA
 - (b) Click on arrow at the Status Window and chose HQDA Board Locked for Review
 - (c) Click on Submit



- (d) For items HQDA Board Disapproved, click on magnifying glass by item disapproved, click on the Update button to make changes, click on the Update button to make changes, click on arrow at the Status Window and chose BOARD_DENIED; or for bulk disapprovals, enter UIC and/or LIN and click on Submit for list by UIC and/or LINs to be disapproved, enter Board Date (do not enter Effective FY), then chose Deny and click on Submit (be careful not to disapprove LINs that have been approved or deferred)
- (e) After all HQDA Board Disapproved have been recorded, click on Submit for a new listing of HQDA Board Locked for Review
- (f) Enter Effective FY and Board Date, then chose Approve and click on Submit (be careful, if there are LINs that have been deferred, also enter UIC and/or LIN for bulk approvals and click on Submit for list by UIC and/or LIN for LINs to be approved)
 - (g) For those items with a different FY, change FY as needed
- (h) Status changes to HQDA Board Approved or HQDA Board Denied and EFF FY column shows the effective FY the LIN is to be placed on the TDA.



- g. Equipment Survey Results and Bulk Equipment Transfers
- (1) If an equipment survey has been performed or there is a bulk transfer of LINs from one UIC to another UIC (usually between Commands), the Batch Upload process may be used.
 - (2) The process to use the Batch Upload option is as follows:
- (a) A Microsoft Access or Microsoft Excel (if Excel, must be converted to Access before uploading) file is created with the following structure:
- CNTRLNUMBER control number (Command Control Number (CCNUM) prefix, the sequence number (three digits), and the current fiscal year suffix; for example TC-001-07 would be the first request submitted by TRADOC in fiscal year 2007)
 - DOCNO document number (command code and UIC)
 - CCNUM Command Control Number (i.e. 0108, must be four characters)
 - PARA paragraph (i.e. 003 or 005B)
 - LIN Line Item Number
- LINUM_UPGRADE Force Modernization Upgrade LIN (to replace deleted LIN) if an obsolete LIN is being deleted for a modern LIN, enter the modern LIN
 - ADD REQ quantity required to add (must be digits, not text)
 - ADD_AUTH quantity authorized to add (must be digits, not text)
 - DEL_REQ quantity required to delete (must be digits, not text)
 - DEL_AUTH quantity authorized to delete (must be digits, not text)

- QTY_ON_HAND_FOR_UIC quantity on hand for UIC (must be digits, not text)
- JUSTIFICATION justification (up to 255 characters). For equipment surveys, start the justification with "Equipment Survey conducted on" and other justification as necessary. For equipment transfers, start the justification with "Transfer from WxxxAA name of unit to WyyyAA name of unit" and other justification as necessary. For approved Concept Plans, start the justification with "Part of approved Concept Plan xxxxx" (title) and other justification as necessary.
 - REQUESTER_NAME requester name (Army Knowledge Online name, i.e., john.doe)
 - REQUEST_DATE requester date (day month year i.e. 01-APR-07)
 - CMD_APPR_NAME command approver name (Army Knowledge Online name, i.e.,

mary.m.smith)

- CMD_APPR_DATE command approver date (day month year i.e. 01-APR-07)
- CMD APPROVER NOTES command approver notes (up to 200 characters)
- (b) The Batch Upload file is sent to your USAFMSA documenter for review and uploading.
- (c) Forces Command (FORSCOM) has a FORSCOM Equipment Survey Program that automates an equipment survey and will export the equipment survey results in the correct format. Contact US Army Forces Command, ATTN: AFOP-FDO, 1777 Hardee Avenue SW, Fort McPherson, GA 30330-1062 or telephone Mr. Royce Rhoades, DSN 367-6778, COM (404) 464-6778, e-mail royce.rhoades@forscom.army.mil.
- (3) Equipment will be tagged as either HQDA or FMSA. If the LIN is tagged as HQDA, the Command Manager will review and approve or disapprove the request. If Command Manager approved, the LIN will be reviewed by the HQDA TDA Unit Equipment Review and Validation Board. If the LIN is tagged as FMSA, the documenter will review and approve or disapprove the request. LINs with the TWVRMO flag require the Tactical Wheeled Vehicle Justification Questionnaire (TWVJQ) be submitted to TWVRMO for review and recommendation. Click on the little red flag for a prompt to save the TWVRMO LIN TWVJQ Form. TWVRMO web site is http://www.transchool.lee.army.mil/twvrmo

GLOSSARIES of ACRONYMS and TERMS/DEFINITIONS

ACRONYMS are listed on pages GL ACRONYMS - 1 through GL ACRONYMS - 12

TERMS/DEFINITIONS are listed on pages GL TERMS 13 through GL TERMS - 15

ACRONYM DEFINITION

AAALAC American Association for Accreditation of Laboratory Animal Care

AAC Acquisition Advice Code
ACN Asset Control Number

ACSFAC Assistant Chief of Staff for Facilities
ACSLOG Assistant Chief of Staff for Logistics

ACSRM Assistant Chief of Staff for Resource Management

ACOM Army Command

ADA American with Disabilities Act

ADAL Addition or Alteration

ADSC Associate Designated Senior Clinician

ADSL Associate Designated Senior Logistician

AEFRP Army Emergency First Responder Program

AFARS Army Federal Acquisition Regulation Supplement

AESIP Army Enterprise Systems Integration Program

AFR Air Force Regulation

AIS Automatic Information System

AHLTA Armed Forces Health Longitudinal Technology Application 3.3

AIA American Institute of Architects
AIT Automatic Information Technology

AKO Army Knowledge Online
ALSI AMEDD Limited Support Items
AM Assemblage Management
AMC Army Materiel Command

AMC/SG Air Mobility Command/Surgeon General

AMDF Army Master Data File

AMEDD Army Medical Department

AMEDDC&S Army Medical Department Center and School

AMMA Army Medical Materiel Agreement
ANSI American National Standard Institute
AMSCO Army Management Structure Code

AO Approving Official

AOD Administrative Officer of the Day

AOR Area of Responsibility
APC Accounting Processing Code
APS Army Preposition Stocks

AR Army Regulation

ARC Accounting Requirements Code

ARIMS Army Record Information Management System

ARNG Army National Guard

ARSAMS Army Reserve Supply and Maintenance System

ASARDA Assistant Secretary of the Army for Research, Development and Acquisition

DEFINITION

ACRONYM

ASCC Army Service Component Command

ASD/HA Assistant Secretary of Defense for Health Affairs **ASHE** American Society of Health Care Engineers

ASHES American Society of Health Care Environmental Services

ASIOE Associated Support Items of Equipment

ASL Authorized Stockage List ASN Allotment Serial Number

Anti-Terrorism / Force Protection AT/FP

Air-Worthiness Release AWR

AXOL Access Online

BDN Build Directive Number

BES Biomedical Equipment Specialists BMSO(s) Brigade Medical Supply Office(s)

Business Objects ВО Basis of Issue BOI

BOMI **Building Owners and Managers Institute**

BPA Blanket Purchase Agreement

Balanced Score Card BSC BSL3 Bio-Safety Level 3 Facility

BUMEDINST Bureau of Medicine and Surgery Instruction (Navy)

C, ES Chief, Environmental Services

CaTS Clinical and Technical Section (of HFPA)

CAD Computer-Aided Design/Drawing CADD Computer-Aided Drafting and Design CAIM Customer Area Inventory Management CAP Council of American Pathologists

CAPS-W Commercial Accounting and Payment System Worldwide

CARS Custom Army Reporting System

CATCODE Category Code

CBRN Chemical Biological Radiological and Nuclear

CBT Computer-Based Training

CCI Commander's Critical Information Requirement

CDC Center for Disease Control

CDR Commander

CEEP Capital Expense Equipment Program

CFA Current File Area CFO Chief Financial Officer CFR Code of Federal Regulations **CHFM** Certified Health Facility Manager Clothing and Individual Equipment

Central Issue Facility CIF

CIIC Controlled Inventory Item Code CLRP Command Logistics Review Program CLRT Command Logistics Review Team

CLS Combat Lifesaver CM **Condition Monitoring**

CIE

DEFINITION

CM(S) Consequence Management (Sets)

CMMS Computerized Maintenance Management System

CMR Command Management Review

COB Close of Business

COCOM Combatant Command(er)
CONUS Continental United States

COR Contracting Officer's Representative

CoS Chief of Staff

CPC CBRN Pharmaceutical Countermeasures

CPTS Chemical Patient Treatment CPU(s) Central Processing Unit(s)

CRE Cost Recovery Fee

CREST Contractually Required Equal/Exceed Ship Total

CRF Cost Recovery Fee

CRM Customer Relations Management

CRR Cost Recover Rate
CS Customer Support

CSS Combat Services Support

CSDP Command Supply Discipline Program

CSH Combat Support Hospital
CT Computer Tomography
CTA Common Table of Allowances

DA Department of the Army

DAAS Defense Automatic Addressing System

DAPA/DAPA-DMS Distribution and Pricing Agreement/DAPA Management System

DAB Division and Below

DBBS Defense Blood Bank System

DBPA Decentralized Blanket Purchase Agreements

DCAM DMLSS Customer Assistance Module

DCDD Directorate of Combat and Doctrine Development

DCM DMLSS Communications manager
DEA Drug Enforcement Administration

DENCOM Dental Command
DENTAC Dental Activity

DEPMEDS Deployable Medical Systems

DFAR DoD Federal Acquisition Regulation

DFARS DoD Federal Acquisition Regulations Supplement

DFAS Defense Finance and Accounting Service

DFAS-IN Defense Finance and Accounting Service - Indianapolis Center
DFAS-SA Defense Finance and Accounting Service - San Antonio
DHIMS Defense Health Information Management System

DHP Defense Health Program
DIC Document Identifier Code

DIN-PACS Digital Imaging Network—Picture Archiving Communications System

DISC Defense Industrial Supply Center

DLA Defense Logistics Agency

DLAM Defense Logistics Agency Manual

DEFINITION

DLAR Defense Logistics Agency Regulation
DLIS Defense Logistics Information System
DMFO Defense Medical Facilities Office

DMLSS Defense Medical Logistics Standard Support

DMLSS-FM DMLSS Facility Management Module

DMLSS-W DMLSS Facility Management Module - Wholesale

DMMC Division Materiel Management Center
DMMPO Defense Medical Materiel Program Office
DMSB Defense Medical Standardization Board

DOC Distribution Operations Center

DoD Department of Defense

DODAAC Department of Defense Activity Address Code

DoDI DoD Instruction
DOL Director of Logistics
DOS Days of Supply

DOT Department of Transportation
DPW Director of Public Works

DRMO Defense Reutilization and Marketing Office

DRU Direct Reporting Unit
DS Division Surgeon

DSC Designated Senior Clinician
DSL Designated Senior Logistician
DSN Defense Switching Network
DVA Department of Veterans Affairs
DWCF Defense Working Capital Fund

E&TM Equipment and Technology Management

EAB Echelon/Levels Above Brigade

EAC Echelons Above Corps
EBS Enterprise Business System

ECAT Electronic Catalog

ECIP Energy Conservation Investment Program

ECN Equipment Control Number
ECP Exposure Control Plan
ED Emergency Division
EDI Electronic Data Interface

EEMP Excess Equipment Management Program

EMP Enhanced Maintenance Plan

EOD End of Day

EOQ Economic Order Quantity
EOR Element of Resources

EPA Environmental Protection Agency
EPR Environmental Program Requirements

EPR-M Environmental Program Requirements - USAMEDCOM

ERVB Equipment Review and Validation Board

ES Environmental Services
ESL Estimated Storage Life

ESMIS Environmental Service Management Information System

ACRONYM DEFINITION

ESO Environmental Science Officer

ESPC Energy Savings Performance Contract

EXSUM Executive Summary

F&AO Finance and Accounting Office

FAAST Facility Assistance and Assessment Support Team

FAST Federal Acquisition Statistics Tool FAD Financial Authorization Document FAQ Frequently Asked Question

FAR Federal Acquisition Regulation FCI Facility Condition Index

FDA Food and Drug Administration
FEDLOG Federal Logistics Record

FIA Financial Inventory Accounting FLCM Facility Life Cycle Management

FLIPL Financial Liability Investigation of Property Loss

FM Facilities Management, or, Field Manual (when followed by a number)

FMA Failure Mode Analysis
FMB Facility Management Branch

FMSWeb Force Management System Website

FMV Fair Market Value FOA Field Operating Agency

FORSCOM U. S. Army Forces Command FPP Force Projection Platform

FSC Federal Supply Catalog / Federal Supply Class

FSM Facility Sustainment Model

FSMC Forward Support Medical Company

FSP Force Support Platform
FSS Federal Supply Schedules
FST Forward Surgical Team
FTP File Transfer Protocol

FY Fiscal Year

GCSS-A Global Combat Support System-Army
GFEBS General Fund Enterprise Business System

GFP Government Furnished Property

GOCO Government-Owned/Contractor Operated (Equipment)

GPC Government Purchase Card
GSA General Services Administration

GU General Use

GWOT Global War on Terrorism

HA Health Affairs
HAZMAT Hazardous Materiel
HCA Health Care Activity

HCP Hazard Communication Program
HFPA Health Facility Planning Agency

HM Hazardous Materiel

ACRONYM DEFINITION

HOSP Hospital Optimization Standardization Program
HQIFS Headquarters Integrated Facilities System
HQIIS Headquarters Installation Information System

HTTPS Hyper Text Transfer Protocol

HW Hazardous Waste

IA Inventory Adjustment Report

IAW In Accordance With

IBE Installed Business Equipment

IFS-M Integrated Facilities System Mini/Micro

IHS Indian Health Service
IM Inventory Management

IM/IT Information Management/ and Information Technology

IM/ITS Information Management and Information Technology Systems

IMA Installation Management Activity

IMMSS Integrated Modular Medical Support System

IMSA Installation Medical Supply Activity
IO&T Initial Outfitting and Transition
IPD Issue Priority Designator

IPP Installation Protection Program

IS Information Systems

ISP Installation Support Package
ISSA Inter-Service Support Agreements
ITO Installation Transportation Office

JC Join Commission (Accreditation of Health Care Organizations)

JDF Joint Deployment Formulary
JER Joint Ethics Regulation

JMAR Joint Medical Asset Repository

LAN Local Area Network

LEED Leadership in Energy and Environmental Design

LIN Line Item Number

LIW Logistics Information Warehouse LMC Linen Management Committee

LOG Logistics (Division)

LSE Logistics Support Element
LSU Life Safety Upgrade

MACOM/ASCC/DRU Major Command (US Army)
MCA Military Construction, Army
MCDM Medical CBRN Defense Materiel
MCN Management Control Number

MCO Marine Corps Order

MCOC Medical Customer Operations Center
MCSC Materiel Category Structure Code

M/DPQDR Medical/Dental Product Quality Deficiency Report

MEDCASE Medical Care Support Equipment

DEFINITION

MEDCAT Medical Catalog
MEDCEN Medical Center

MEDCOM US Army Medical Command MEDDAC Medical Department Activity

MEDLOG Medical Logistics

MEDPDB Medical Products Data Base

MEDSILS Medical Services Information Logistics Systems

MEDSUP Medical Supply MEDSURG Medical/Surgical

MEET Mission Essential Equipment Training
MEIS Military Environmental Information Source

MES Medical Equipment Sets

MEPS Military Entrance Processing School

MFT Materiel Fielding Team

MHE Materials Handling Equipment

MHS Military Health System

MIDI Military Item Disposition Instructions

MILCON Military Construction

MILSBILLS Military Standard Billing System

MILSTRIP Military Standard Requisitioning and Issue Procedures

MIREP Medical Instrument Recycling Program

MLC Medical Logistics Company

MLMC Medical Logistics Management Center
MLID Medical Logistics Informatics Division
MLST Medical Logistics Support Team
MMBP Military Medical Benefits Property

MMC Medical Materiel Center (Refers to USAMMC-E, USAMMC-K, and

USAMMC-SWA)

MMESO Medical Materiel Enterprise Standardization Office

MMI Medical Materiel Information
MMQC Medical Materiel Quality Control
MMR Maintenance Management Report
MMRP Medical Materiel Readiness Program

MMS Medical Materiel Sets

MNT Maintenance

MOA Memorandum of Agreement MOC Management of Change

MOU Memorandum of Understanding
MOF Master Ordering Facilities
MOV Materiel Obligation Validation

MPL Mandatory Part(s) List

MR/MC Major Repairs/Minor Construction

MRMC Medical Research and Materiel Command

MRO Materiel Release Order MRR Major Repair Renewal

MSC Major Subordinate Command
MSDS Materiel Safety Data Sheets
MSE Mobile Subscriber Equipment

ACRONYM DEFINITION

MSMC Main Support Medical Company

MSO Medical Supply Officer

MSPC Medical Space Planning Criteria

MTDA Modified Table of Distribution and Allowances

MTF Medical Treatment Facility

MTOE Modified Table of Organization and Equipment

NAC National Agency Check

NAF Non-Appropriated Funded/Funding NATO North Atlantic Treaty Organization

NAVSUP PUB Navy Supply Publication
NAVSUPINST Navy Supply Instruction
NDC National Drug Codes

NFPA National Fire Protection Association

NGB National Guard Bureau

NICP National Inventory Control Point

NLT Not Later Than

NNI Non-supportable, Non-sustainable, and Obsolete Items

NOSTRA Naval Ophthalmic Support and Training Activity

NSN National Stock Number NTV Non-Tactical Vehicle

O&M Operations & Maintenance

OACSIM Office of the Assistance Chief of Staff for Installations
OCIE Organizational Clothing and Individual Equipment

OCC Out of Cycle

OCONUS Outside Continental U. S.

OEM Original Equipment Manufacturer
OFAB Optical Fabrication Advisory Board
OFE Optical Fabrication Enterprise
OFL Optical Fabrication Laboratories
OIP Organizational Inspection Program
OMA Operations and Maintenance, Army
Operations and Maintenance, Defense / Or

Operations & Management Division

OPA Other Procurement, Army
OPD Other Procurement, Defense

OPORD Operations Order

OSD Office of Secretary of Defense

OSHA Occupational Safety & Health Administration

OST Order and Shipping Time
OTR Oracle Tech Refresh

OTSG Office of The Surgeon General

P&D Potency & Dated

PAD Patient Administration Division

PARC Principle Assistant Responsible for Contracting

OMD

DEFINITION

ACRONYM

PBA Performance-Based Agreement

PBAC Program Budget Advisory Committee

PBO Property Book Officer

PBUSE Property Book Unit Supply Enhancement

PC Personal Computer

PDC Planning, Design, and Construction

PFD Program for Design
PHS Public Health Service
PM Preventive Maintenance
PMBS Precious Metals Bearing Scrap
PMC Precious Metals Coordinator

PMI Preventive Medicine
PMI Patient Movement Items

PMITS Patient Movement Item Tracking System

PMM Precious Metals Monitor
PMO Program Management Office
PMRP Precious Metals Recovery Program

POA Power of Attorney
POC Point of Contact
POU Point of Use
PR Purchase Request

PRA Property Record Administrative Adjustment
PROFIS Professional Officer Filler Information System

PRweb Purchase Request Web

P Prime Vendor

PVM Prime Vendor MEDSURG
PVON Prime Vendor Order Number
PVP Prime Vendor Pharmaceutical
PWS Performance Work Statements

QA Quality Assurance QC Quality Control

RC Reserve Component RCA Root Cause Analysis

RCFA Root Cause Failure Analysis

RCHD Reserve Component Hospital Decrement

RCM Reliability Centered Maintenance

RCN Record Control Number

RDTE Research Development Test and Evaluation
RFI Radio Frequency Identification Devices

RIA Regional Incentive Agreement

RIC Routing Identifier Code

RICC Reportable Item Control Code

RMI Research In Motion

RMA Readiness Management Application

RMC Regional Medical Command RMW Regulated Medical Waste

ACRONYM DEFINITION

RO Requisition Objective
ROD Report of Discrepancy

ROP Re-Order Point

RPPF Radiation Protection Program Files

SALE Single Army Logistics Enterprise

SAMS-1 Standard Army Maintenance System Level 1 SAMS-2 Standard Army Maintenance System Level 2

SAP Systems Applications and Products

SB Supply Bulletin SC Supply Catalog

SCP Spill Contingency Plan SCR System Change Request

SECNAVINST Secretary of the Navy Instruction

SF Standard Form
SIAD Sierra Army Depot

SICC Service Item Control Center

SIMLM Single Integrated Medical Logistics Manager

SIR Serious Incident/Accident Report

SKO Sets, Kits, and Outfits

SLC Shelf Life Code

SLEP Shelf Life Extension Program SMDA Safe Medical Devices Act

SOMARDS Standard Operations and Maintenance Army Research and Development

System

SOS Source of Supply SOW Statement of Work

SRM Sustainment, Restoration, and Modernization

SRP Soldier Readiness Processing

SRTS/SRTS II Spectacle Request Transmission System / II

SSA Supply Support Activity
STANFINS Standard Finance System

SUD Single Use Device SWA South West Asia

TAADS The Army Authorization Documents System

TAMMIS Theater Army Medical Management Information System

TARA Technology Assessment Requirements Analysis

TAT To Accompany Troops
TB Technical Bulletin

TB MED Technical Bulletin, Medical TC Transportation Coordinator

TCAM TAMMIS Customer Assistance Module

TCE Type Classification Exemption

TCS Temporary Change of Station (i.e., Temporary Deployment)

TDA Table of Distribution and Allowances

TDY Temporary Duty (Station)

TEWLS Theater Enterprise Wide Logistics System

DEFINITION

TI Technical Inspection

TLAMM Theater Lead Agent for Medical Materiel

TM Technical Manual

TMDE Test, Measurement, and Diagnostic Equipment

TMOP Tricare Mail Order Pharmacy

TMIP Theater Medical Information Program

TMU Table Maintenance Utility

TOE Table of Organization and Equipment

TRIMEDS Tri-Service Medial Excess Distribution System

TRO Tri-Care Regional Office
TSG The Surgeon General

TSMP Temperature Sensitive Medical Products

TWV Tactical-Wheeled Vehicles

UA Unit Assemblage
UAL Unit Assembly Listing

UAMT Unit Assemblage Management Tool

UBL Unit Basic Load

UDP Unit Deployment Packages
UDR Universal Data Repository
UIC Unit Identification Code
UL Unable (to) Locate

ULLS-G Unit Level Logistics System Ground
ULLS-S4 Unit Level Logistics System – S4
UMMC Unspecified Minor Military Construction
USAFMSA US Army Force Management Support Agency
USAHFPA US Army Health Facility Planning Agency

USAMEDCOM US Army Medical Command

USAMITC US Army Medical Information Technology Center

USAMMA US Army Medical Materiel Agency

USAMMC-E / US Army Medical Materiel Center - Europe USAMMC-K / US Army Medical Materiel Center - Korea

USAMCC-SWA US Army Medical Materiel Center - Southwest Asia USAMMDA US Army Medical Materiel Development Activity

USAPHC US Army Public Health Command

USAR US Army Reserve

USARC US Army Reserve Command

USAREUR US Army Europe USARPAC US Army Pacific

USEPA US Environmental Protection Agency

USP United States Pharmacopeia

USPFO United States Property and Fiscal Officer

V&ME Vaccines and Mission Essential

WAWF Wide Area Work Flow

WAWF-RA Wide Area Work Flow-Receipts and Acceptance

WEB-CARS WEB Custom Army Reporting System

DEFINITION

YVAC	Anthrax/Smallpox Vaccine
YAV1	Anti-Viral (Pandemic Influenza)
YABX	Antibiotic (Pandemic Influenza)
YAFR	Army Emergency First Responder
YEXS	Reportable Excess
YIPP	Installation Protection Program
YMBC	MNBCDM
YBLU	Prussian Blue

GLOSSARY of Terms

TERM	DEFINITION
Accountability	Obligation to keep records of property, documents, or funds, such as item identification data, gains, losses, dues-in, dues-out, and balances on hand or in use. (AR 40-61, AR 710-2, AR 735-5, DA PAM 710-2-1, DA PAM 710-2-2)
Accountable officer	Person officially appointed in writing to maintain a formal set of accounting records of property or funds. This person may or may not have physical possession of the property or funds. Two types of accountability most common to medical facilities or organizations are: a. Formal – Stock record accounting for supplies being held for issue from time of receipt until, issued, shipped or dropped from accountability. (AR 40-61, AR 710-2, AR 735-5, DA PAM 710-2-1, DA PAM 710-2-2). b. Property Book – Accounting for nonexpendable organization property upon receipt and until subsequently turned-in, used (consumed) for authorized purposes, or dropped from accountability. (AR 40-61, AR 710-2, AR 735-5, DA PAM 710-2-1, DA PAM 710-2-2).
Army Master Data File (AMDF)	An official source of supply management data used in medical logistics. The US Army Materiel Command publishes it monthly.
Army Medical Command	An organization that has command over one or more MEDCENs, MEDDACs, or medical research activities. Includes US Army Medical Command, US Army Medical Research and Materiel Command, and 18th Medical Command.
Bulk (liquid) gases	A fixed, central system consisting of a main storage tank that pipes oxygen, ethylene oxide, or other gasses to patient care areas.
Capital Expense Equipment Program	Equipment having a unit price less than current OPD threshold.
Command Surgeons	Senior Medical Corps officer who is part of the Division/Corps/Theater/ ACOM/ASCC/DRU special staff. Keeps the commander informed regarding medical aspects of operations.
Durable item	An item of Army property coded with an ARC of "D" in the AMDF or DoD Medical Catalog. Durable items do not require property book accountability. Durable items are identified with an ARC "D" in the AMDF or UDR. Commercial and fabricated items similar to items coded "D" in the AMDF or UDR are considered durable items.
Expendable	An item that is consumed or loses its identity in use. Expendable items are identified with an ARC of X in the AMDF or UDR.
Gas analysis	A measurement of the percentage of the gas in a sample by volume using a battery-operated, portable, hand-held instrument.
Generating Force	A Generating Force is a unit organized and authorized on a Table of Organization and Equipment (TOE) or Modified Table of Organization and Equipment (MTOE).

TERM	DEFINITION
Health Care Activity (HCA)	All Operating Force and Generating Force facilities that provide medical care and support. Includes hospitals, clinics, dental activities, veterinary activities, combat stress, preventive medicine, logistics, and evacuation.
Installation medical supply activity (IMSA)	In CONUS, the SSA for medical materiel for an installation or geographic area. In OCONUS, it is normally the primary SSA for medical materiel for a designated geographic area.
Leased Equipment	Leased equipment requires legal agreement and accountability. Files should contain authorization, lease agreement with applicable amendments, and receipt of turn-in/return documentation.
Loaned Equipment	Equipment provided "free of charge" while using vendors' software applications and reagents in the medical arena. This includes vendor equipment furnished with established Blanket Purchase Agreements.
Major Subordinate Commands (MSC)	MSCs under USAMEDCOM; includes RMCs, USAPHC, DENCOM, AMEDDC&S, and USAMRMC.
Management level	An acceptable range of performance expressed with upper and lower control limits. Performance that is not within the acceptable range warrants management review.
Management objective	The point of measured performance that is generally attainable under normal operating conditions.
Medical Care Support Equipment (MEDCASE)	That equipment required in AMEDD Generating Force fixed health care activities that is authorized for acquisition through OPD and MED MILCON funding programs.
Medical materiel	Medical materiel includes nonexpendable, durable, and expendable supplies used in HCAs, medical research and laboratory facilities and other medical related institutions and units in the AMEDD.
Military Medical Benefits Property (MMBP)	Consists of equipment loaned from a treatment facility to authorized personnel when needed for the treatment of injury or disease.
Operating Force	An Operating Force is a unit organized and authorized on a Table of Distribution and Allowances (TDA).
Performance measures	A selected indicator that is used as a barometer or gauge to compare actual performance against a management objective or the parameters of a management level.
Preventive Maintenance Checks (PMC)	Operator PMC and maintainer scheduled services are the systematic care, servicing, and inspection of medical equipment IAW <i>TB MED 750–1, TB MED 750-2</i> , and manufacturer's literature.
Regulated Medical Items	Materiel identified in the AMDF or FEDLOG or UDR with an AAC A. Examples would be MES, patient-movement items, and ASIOE.

TERM	DEFINITION
Regulated Medical Waste	Includes liquid or semi-liquid blood or other potentially infections materials; contaminated items that would release blood or other potentially infectious materials in a liquid or semi-liquid state if compressed; items caked with dried blood or other potential infectious materials during handling; contaminated sharps; and pathological and microbiological waste containing flood or other potentially infectious materials
Type I complaint	Initiated when materiel (including equipment items) is determined by use or test to be harmful or defective to the extent that its use has caused or may cause death, injury, or illness. Immediate action will be taken to report such items and suspend them from use.
Type II complaint	Initiated when medical materiel other than equipment is suspected of being harmful, defective, deteriorated, or otherwise unsuitable for use. Expeditious action will be taken to report these items and suspend them from use.
Type III complaint	Initiated when equipment is determined to be unsatisfactory because of malfunction, design, or defects (attributable to faulty materiel workmanship and/or quality inspection or performance). Does not necessarily require suspension of the item.

SUBJECT	Page
А	
Abbreviations in SB 8-75-11	1 1
Acceptance Of Gifts of Medical Materiel or Equipment	
Accounting for Implantable Medical Devices	
Acquisition Methodology And Strategy Policy	
Advertising Excess	
Agencies Supporting Medical Materiel Readiness	
Appendix A Similar Asset/Estimated FMV Worksheet	
Appendix B Recording Din-PACS Medical Systems On The	
Appendix C USAMEDCOM Guide To TDA Changes/Equipment Authorizations	
Appendix D Table Of Distribution And Allowances (TDA) Unit Equipment	
Review And Validation Board	D-1
Army Emergency First Responder Program and the Installation Protection Program	
Army Medical Facility Management:	
Purpose	
Scope	
Applicability Facilities Strategy	
Army Reserve Medical Management Procedures	
Automated Financial and Command Management Review and Management Reports for	
DHP and DWCF Activities	3-44
В	
Barcoding Methodology and Codes	12-3
Barcode Request Form	
Requesting Barcode Labels	
Background on Medical Materiel Readiness	
background on Medical Materiel Reddiness	7 2
С	
Cancellation of Scheduled Work Orders	6-13
Capital Expense Equipment Program (CEEP)	5-22
Command Management Review And Management Reports	3-40
Commander's Maintenance Directive	6-4
Common Readiness Materiel Items	
Completing OFE Report Worksheets	
Contracting For Maintenance Services	6-1
Controlled Medical Items:	
Other Items Requiring Control	
Periodic Inventories of Controlled Medical Items	
Requisitioning Controlled Medical Items	
Shipment of Controlled Medical Items	
Storage and Issue of Installation Stocks of Controlled Medical Items	
Controlling Needles and Syringes	3-26
Critical Items	
Customer Support (IMSA)	3-57

SUBJECT	
D	
Dead Stock - Management and Disposition	3-39
Defense Attaché Medical Supply Support	3-42
Defense Working Capital Fund (DWCF) Sites	
Department Of Veterans Affairs	3-15
DIN-PACS Medical Systems:	
Instructions for Recording DIN-PACs Medical Systems on the Activity Property Book	
Sites Using DMLSS	
Disposition and Replacement Credits for Expired Drugs, Biologicals, and Reagents	
Disposal Through DRMO	
DMLSS Property Record Administrative Adjustment Reports	5-4
DOD Patient Movement Items (PMI) Equipment	
Durable Medical Materiel	3-39
E	
Emergency Requisitions	3-0
Environmental Services	
Inventory Announcement (Sample Memorandum)	
Management of Health Care Housekeeping Services	7-9
Management of Health Care Textile Care Services	
Management of Regulated Medical Waste (RMW)	
Scope	
Equipment Unable to Locate for Scheduled Services	
Equipment Receipt Processing	5-3 and
Establishing Medical Equipment Maintenance Records	
Excess Equipment Management Program	
Excess Property Procedures	
Expired Drugs, Biologicals, And Reagents	
F	
Facilities Assistance And Assessment Support Team (FAAST)	
Facilities Strategy, Vision, Mission, Objectives for Army Management	
Facility Financial Management	
Facility Life-Cycle Investment Program Elements	
Facility Life-Cycle Management Organizational Alignment	
Facility Mangers Training And Career Development	
Facility Operations And Maintenance Activities	8-9
Financial Management (Army Medical Facility)	8-25
G	
Glossaries of SB 8-75-11 Acronyms and Terms/Definitions	
Government Purchase Card	3-43

SUBJECT	Pag
н	
Hand-Receipt Holder/Custodian Procedures	5-4
Hazardous Materials (HM) And Materiel Management	
Common HM Users	13-4
Management of Hazardous Materials and Materiel (HM)	
Management Responsibilities, Policies, and Procedures	
References for Hazardous Materiel and Chapter 13	
Spill Contingency Plan (SCP)	
Health Care Housekeeping Services	
Health Care Textile Care Services	7-1
I	
Identifying and Cataloging New Materiel	
IM/IT Help Desk	
IM/IT System Change Process	
Implantable Medical Devices	
Information Management/Information Technologies (IM/IT)	
Information Systems (IS)	
Installation Medical Supply Activity (IMSA)	3-2
Instructions for Recording DIN-PACS Medical Systems on the Activity Property Book for Sites Using DMLSS	D 1
Introduction to SB 8-75-11	
Inventory Accounting	
Inventory and Adjustment	
Joint Deployment Formulary	3-6
South Doping Milliand y	0 0
L	
Lateral Transfer Procedures	5-16
Levels of Support for Medical Materiel Readiness	
Loan of Medical Equipment to Civilian Authorities	
Loan of Operating Force Materiel (Equipment) in Support of Projects at Health Care Facilities	
Local Purchase For Medical Materiel And Services	
Local Purchase of Controlled Medical Items	
Local Purchase of Selected Items of Medical Materiel	
Local Purchase Restrictions	
Local Purchase Support	3-30
M	
Management Of Capital Equipment	5-8
Management of Hazardous Materials and Materiel (HM)	

SUBJECT	Page
Management Of Medical Assemblages	10-1
Management of Non Army-Owned Medical Equipment	
Management of Systems and Components	5-13
Managing And Controlling Durable Items/Equipment	
Management and Disposition of Dead Stock	
Management of Capital Equipment	5-9
Materiel Obligation Validation	3-23
Materiel Standardization Overview	
Measures of Storage Management	
Measuring Customer Support	
Measuring Inventory Management	
Measuring Medical Supply Performance	
Measuring Performance (Army Medical Facility Management)	8-28
Measuring Processing Time	
Medical Assemblages	
Accounting, Management, and Update of Medical Assemblages	
Procedures for Medical Assemblages	10-1
Procedures for Loan of Operating Force Materiel (Equipment) in Support of	
Projects at Health Care Activities (HCAS)	
Medical CBRN Defense Materiel (MCDM)	
Medical/Dental Product Quality Deficiency Reports	3-55
Medical Equipment And Provisioned Items	
Medical Equipment Maintenance Procedures	
Medical Equipment Maintenance for USAMEDCOM-Generating Force Activities	
Medical Equipment Management	
Medical Facility Management	
Medical Instrument Recycling Program	
Medical Logistics Companies/US Army Medical Materiel Centers	
Medical Logistics Systems	2-1
Medical Materiel Management Procedures By USAR and ARNG Personnel Assigned A	
Patient-Care Mission	
Medical Maintenance Man-Hour Accounting for DMLSS Users	
Medical Materiel Complaints (Medical/Dental Product Quality Deficiency Report)	
Medical Materiel Management	
Medical Materiel Readiness	
Background on Medical Materiel Readiness	
Common Readiness Materiel Items	
Levels of Support for Medical Materiel Readiness	
Special Considerations	
Medical Supply Support Activity (SSA) Operations	
Military Medical Benefits Property (MMBP) Loan Procedures	
Military Medical Construction	
Monthly Reporting to Property Management	
Monthly Weapons and Ammunition Inventory	
MMQC and MMI Messages	6-7

SUBJECT	Page
N	
National Guard Units	3-3
Non-Army-Owned Medical Equipment	
Non-Tactical Vehicle Operations (NTVO)	
Disposition of Army-Owned Vehicles	
Fuel Cards	
Policy and Procedural Guidance	
Reports/Reporting	
Responsibilities	
Vehicle Acquisition	
Vehicle Maintenance	
Training for NTVO	
Ο	
O&M Project Management	8_10
OCONUS Medical Logistics Support	
Optical Fabrication	
Optical Fabrication Enterprise Report	
Ordering Expendable, Durable And Non-Expendable Items	
Organizational Alignment (USAMEDCOM)	
Organizational Clothing And Individual Equipment	
Overview of SB 8-75-11	
Oxygen For Home Use	
P	
Patient-Movement Items (PMI)	12 1
Performance Work Statements (PWS) for Maintenance Contracts	
PMI Bar Coding Methodology And Codes	
Policy For Medical Maintenance Activities	
Precious Metals Recovery Program	
Prime Vendor And Electronic Catalog As A Source of Supply	
Procedures For Loan Of Operating Force Materiel	
Procedures for Managing and Controlling Durable Items/Equipment	
Procedures for Management of Medical Assemblages	10_1
Accounting, Management, and Update of Medical Assemblages	
Procedures for loan of Operating Force Materiel (Equipment) in Support of Projects at	10-1
Health Care Activities (HCAS)	10_2
Procedures For Processing PMI	
Procedures for Managing and Controlling Durable Items/Equipment	
Procedures for Processing the Financial Liability Investigation of Property Loss (FLIPL)	
Property Accountability and Management	
Property Book Closeout Procedures	5 21
Purchasing Services And Rentals	
Purchasing Special Dental Materiel	

SUBJECT	Page
Q	
Quality Assurance For Medical Gases	4-12
Quality Control Information	
Determining Shelf Life for Medical Materiel	4-6
(continued, Quality Control Information)	
Disposal and Destruction of Medical Materiel	4-9
Inspection of Locally Purchased Materiel	4-8
Management of Shelf Life Items	4-7
Recall of Nonstandard Drugs and Devices	4-8
Sources of Quality Control Information	4-1
Storage Procedures and Shelf Life of Medical Materiel	4-4
Submitting Medical Materiel Complaints [Medical/Dental Product Quality Deficiency Report] Surveillance of Materiel	4-13
Quarterly Reporting Requirement to Property Management	
R	
Radiation Protection Program Files	6 11
Radioactive Material	
Radioactive MaterialRadioactive Material Programmes And Devices	
Reference Book Sets	
References for Chapter 13	3-10
References for PMIs	12.2
Regulated Medical Items	
Regulated Medical Waste (RMW)	
Regulatory Controls And Accreditation	
Renovation Of Health Care Facilities	
Repair Parts Management	
Reportable and Nonreportable Excess Materiel	
Reporting Excess	
Reprocessing And Reuse Of Single Use Devices (SUD)	
Requesting Clarification	
Requesting Deviation Authority	1-1
Requisition Procedures	
Requisitioning Controlled Medical Items	
Local Purchase of Controlled Medical Items	
Requisitioning Standard and Nonstandard Medical Materiel	
Requisition Support Procedures for Medical Activities Ordering Expendable, Durable, and	3 0
Non-Expendable Items	3-22
Reuse and Reprocessing of Medical Devices Labeled for Single-Use (SUD)	
Review Program for Durable Medical Materiel	

SUBJECT	Page
S	
SB 8-75-11 Purpose	1-1
Shipment Discrepancies	
Similar Asset/Estimated Fair Market Value (FMV) Worksheet	
Soldier Readiness Processing (SRP)	9-7
Stockage	3-4
Storage and Issue of Installation Stocks of Controlled Medical Items	3-25
Storage Methods For IMSAs, MLCs, MMCs, And Other Medical Supply Operations	3-55
Storage Procedures And Shelf Life	4-4
Submitting Medical/Dental Product Quality Deficient Reports (M/DPQDR) [Formerly named	
Medical Materiel Complaints (SF 380s)]	
Supply Support Activities	3-1
Surveillance Of Materiel	
Systems And Components	
System Change RequestSystem Change Request	2-8
Т	
Table of Distribution Allowances (TDA):	
Unit Equipment Review and Validation Board	
ANNEX A - Additional Guidance and Equipment Authorization Documents	
ANNEX B - FMSWeb DA Form 4610-R Too	
Temperature Sensitive Medical Products (TSMP)	
Training and Career Development, Facility Management	8-30
U	
Unable To Locate Medical Equipment For Scheduled Services	6-12
Unsatisfactory Local Purchase Support	
USAMEDCOM Guide to TDA Changes/Equipment Authorizations	
US Army National Guard Units	3-3
v	
V	
Vendor Inventory Service	3-14
W	
Weapons And Ammunition Inventory	5-7
Web Custom Army Reporting System (WEBCARS)	
Wide-Area Workflow - Receipts and Acceptance (WAWF-RA)	3-41

By Order of the Secretary of the Army:

MARTIN E. DEMPSEY

General, United States Army Chief of Staff

Official:

JOYCE E. MORROW

Administrative Assistant to the Secretary of the Army

Distribution:

This publication is available through Electronic Media Only (EMO) by accessing the Army Knowledge Online (AKO) website and is intended for the use of command levels C, D, and E for the Active Army, the Army National Guard/Army Nationall Guard of the United States, and the US Army Reserve.

PIN: 018136-000