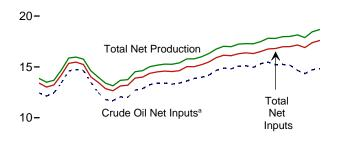
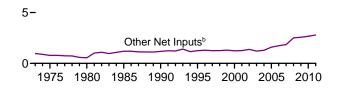
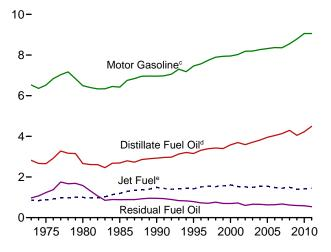
Figure 3.2 Refinery and Blender Net Inputs and Net Production (Million Barrels per Day)

Net Inputs and Net Production, 1973-2011

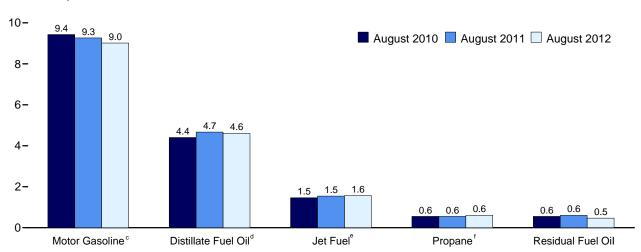




Net Production, Selected Products, 1973-2011

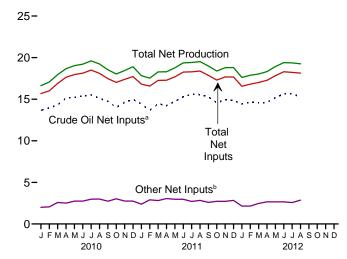


Net Production, Selected Products

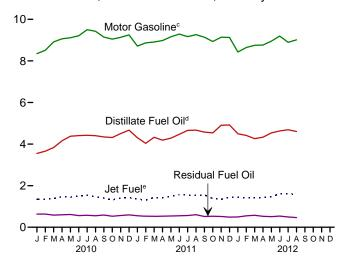


^a Includes lease condensate.

Net Inputs and Net Production, Monthly



Net Production, Selected Products, Monthly



Web Page: http://www.eia.gov/totalenergy/data/monthly/#petroleum. Source: Table 3.2.

^b Natural gas plant liquids and other liquids.

^cBeginning in 1993, includes fuel ethanol blended into motor gasoline.

^d Beginning in 2009, includes renewable diesel fuel (including biodiesel) blended into distillate fuel oil.

^e Beginning in 2005, includes kerosene-type jet fuel only.

f Includes propylene.