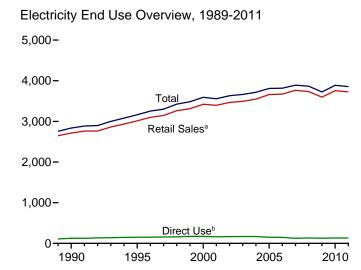
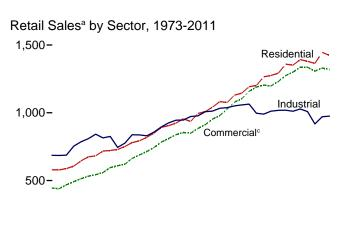
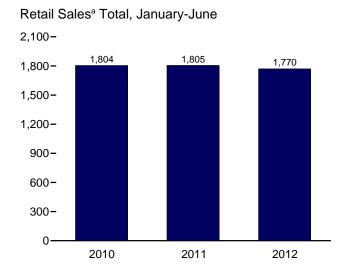
Figure 7.6 Electricity End Use (Billion Kilowatthours)

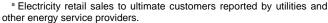




1975 1980 1985 1990 1995 2000 2005 2010

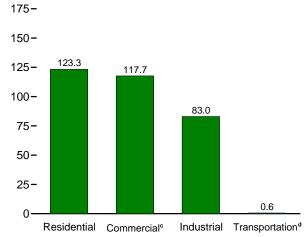
Transportation⁶



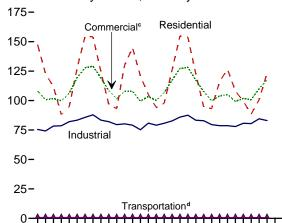


^b See "Direct Use" in Glossary.

Retail Sales^a by Sector, June 2012

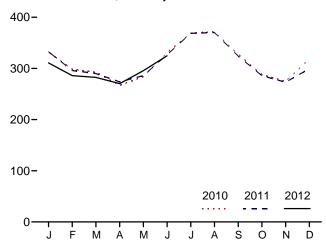


Retail Sales^a by Sector, Monthly





2010



J FMAMJ JA SOND J FMAMJ JA SOND J FMAMJ JA SOND

2011

2012

departmental sales, and other sales to public authorities.

d Transportation sector, including sales to railroads and railways.

Web Page: http://www.eia.gov/totalenergy/data/monthly/#electricity.

Source: Table 7.6.

[°] Commercial sector, including public street and highway lighting, inter-