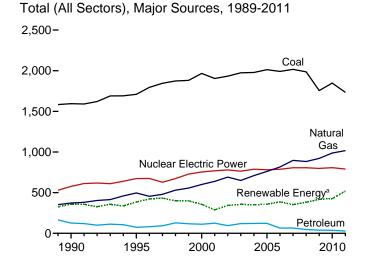
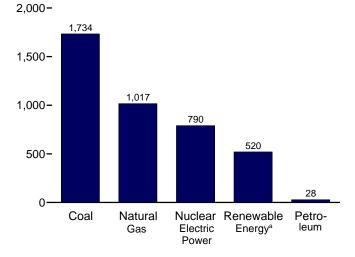
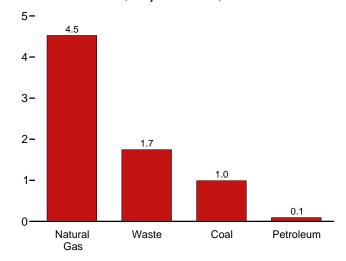
Figure 7.2 Electricity Net Generation (Billion Kilowatthours)



Total (All Sectors), Major Sources, 2011

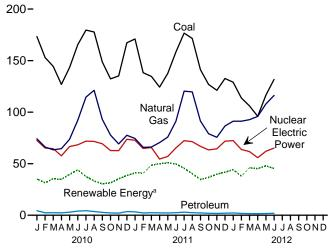


Commercial Sector, Major Sources, 2011

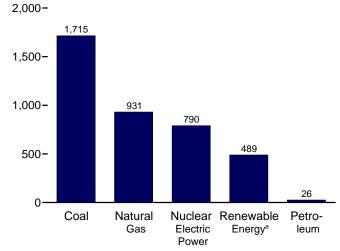


^a Conventional hydroelectric power, wood, waste, geothermal, solar/PV, and wind.

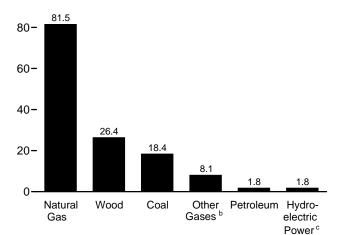
Total (All Sectors), Major Sources, Monthly



Electric Power Sector, Major Sources, 2011



Industrial Sector, Major Sources, 2011



^c Conventional hydroelectric power.

Web Page: http://www.eia.gov/totalenergy/data/monthly/#electricity. Sources: Tables 7.2a–7.2c.

100-

^b Blast furnace gas, propane gas, and other manufactured and waste gases derived from fossil fuels.