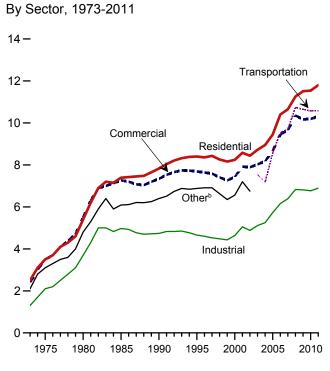
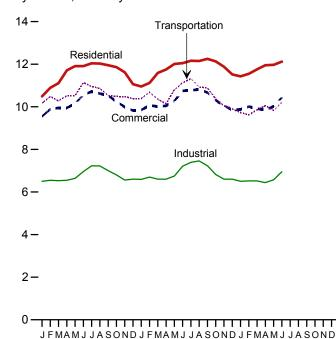
Figure 9.2 Average Retail Prices of Electricity

(Centsa per Kilowatthour)



^aPrices are not adjusted for inflation. See "Nominal Price" in Glossary. ^bPublic street and highway lighting, interdepartmental sales, other sales to public authorities, agricultural and irrigation, and transportation including rail-roads and railways.

By Sector, Monthly

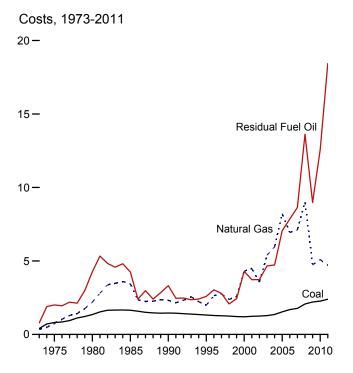


Note: Includes taxes. Web Page: http://www.eia.gov/totalenergy/data/monthly/#prices. Source: Table 9.9.

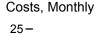
2011

2012

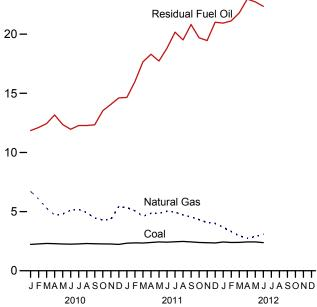
Figure 9.3 Cost of Fossil-Fuel Receipts at Electric Generating Plants (Dollarsa per Million Btu, Including Taxes)



^aPrices are not adjusted for inflation. See "Nominal Dollars" in Glossary.



2010



Web Page: http://www.eia.gov/totalenergy/data/monthly/#prices. Source: Table 9.10.