Strategic National Arts Alumni Project

NEA Cultural Workforce Forum

November 20, 2009

2008 Field Test

STRATEGIC NATIONAL ARTS ALUMNI PROJECT Tracking the Lives and Careers of Arts Graduates in America								
						Со	ntact us Sav	e and exit
Since graduating, how often have you used each of the following support services offered at University of Rochester Eastman School of Music?								
	Very often	Often	Rarely	Never		Do not need or want service	Support service is not offered	
Career services – helping you find work experience	0	•	0	0		0	0	
Continuing education and training (workshops, classes, seminars)			•					
Networking opportunities	•	0	0	0		0	0	
Opportunities to present artistic work	•	0		0		0		
Resources to produce work (e.g., space and grants)	0	•	0	0		0	0	
Other Job Vacancy Newsletter	•							
Previous Next								
Enlarge Lifemap >								

2008 IR - Front

Institutional Report 2008

Strategic National Arts Alumni Project

Tracking the lives and careers of arts graduates in America





2008 IR - SNAAPshot



SNAAPshot

What Snaapville College Undergrad Alumni Said About... Training, Degrees, and Credentials

This SNAAPshot and the accompanying frequency distribution report make up one section of a larger report which includes details about the scope of the survey, the study methodology and background of the SNAAP project.

This section summarizes some aspects of your graduates' arts training, including their experiences prior to and while they attended your institution and time to degree.

Training Prior to Your Institution

Most common arts-related programs, activities, or schools attended prior to your institution^a:

- Private lessons 41%
- Intensive summer arts program 34%
- In-school arts courses at a public high school 34%

Percent who pursued a 2- or 4-year degree before enrolling at your institution:

25%

Most common degree pursued or earned prior to attending your institution:

Associate's Degree – 26%

Training at Your Institution

Most common degrees pursued or earneda:

- BA 34%
- BM or BMus 34%
- BFA 30%

Progress to Degree (Cont.)

Most common majors or areas of study by alumni cohort: 1988 Cohort

- Music 41%
- Theater 34%
- Art and Design 14%

1993 Cohort

- Music 43%
- Theater 20%
- Art and Design 12%

1998 Cohort

- Music 44%
- Art and Design 28%
- Theater 14%

2003 Cohort

- Music 49%
- Art and Design 25%
- Theater 11%

Percent that changed majors while attending your institution:

11%

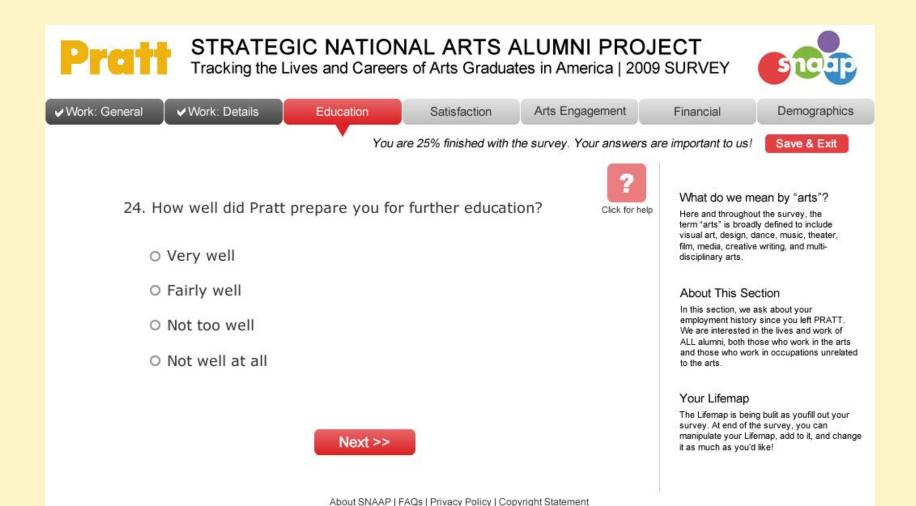
2008 IR – Sample Frequency



SNAAP 2008 - Frequency Distributions Training, Degrees, and Credentials Snaapville College

				Snaapville College		SNAAP Undergraduate Institutions	
	Variable	Response Options		Count	%	Count	%
Type of programs, activities, or schools you attended prior to attending this institution that prepared you for this institution	pprg_arts	Intensive summer arts program		66	34%	319	27%
	pprg_hs	Arts high school		25	13%	129	11%
	pprg_coursepri	In-school arts courses at a private high school		14	7%	124	11%
	pprg_coursepub	In-school arts courses at a public high school		65	34%	455	39%
	pprg_after	After-school program		58	30%	329	28%
	pprg_private	Private lessons		80	41%	284	24%
	pprg_intn	Internship or volunteering		4	2%	49	4%
	pprg_collegesch	College level arts school		22	11%	178	15%
	pprg_collegeclass	College level arts classes		34	18%	323	28%
	pprg_wk	Work experience		23	12%	132	11%
	pprg_oth	Other		28	14%	196	17%
			Totala	-	-	_	-
Type of high school attended prior to enrollment	q4_1	Public arts high school		20	10%	78	6%
		Private arts high school		7	3%	30	2%
		Public high school		146	71%	931	74%
		Private/parochial high school		32	16%	218	17%
			Total	205	100%	1,257	100%

2009 Consultant Mock-up



2009 Survey Example 1



STRATEGIC NATIONAL ARTS ALUMNI PROJECT Tracking the Lives and Careers of Arts Graduates in America | 2009 Survey



Work: General

Work: Details

Satisfaction

Experiences

Education

Arts Engagement

Facts & Figures

You are 3% finished with the survey. Your answers are important to us!

Save & Exit

Your Professional Life

In this section, we ask about your employment history since you left Test University School of Music. We are interested in the lives and work of ALL alumni, both those who work in the arts and those who work in occupations unrelated to the arts.

In which of the following capacities have you worked since leaving Test University School of Music?

	I do this currently	I have done it in the past but no longer do it	I have not done this
Work in an occupation outside of the arts	•	0	0
Work as a professional artist	0	•	0
Work as a teacher of the arts (e.g., giving private lessons at a community or arts organization, or in a classroom setting)	0	0	•
Work in an arts-related profession (e.g., arts administration, but not as a professional artist or teacher)	0	•	©

Next »

About this Section

In this section, we ask about your employment history since you left Test University School of Music. We are interested in the lives and work of ALL alumni, both those who work in the arts and those who work in occupations unrelated to the arts.

What do we mean by "the arts"?

Here and throughout the survey, the "arts" are broadly defined to include visual art, architecture, design, dance, music, theater, film, media, creative writing, and multidisciplinary arts.

Survey Mechanics

If you need to review a previous answer, you may use your browser's back button or click on the tabs at the top of the page to go to the beginning of a previous section. You cannot use the section tabs to go forward in the survey. If you change a previous answer you may need to answer new questions as a result. These new questions may appear between questions you have already answered, so please review carefully.

Some questions have a "?" button. Click on this button if you need clarification of what is being asked, if you're uncertain of how to answer the question, or if you need definitions of key words.

2009 Survey Example 2

Test University School of Music

STRATEGIC NATIONAL ARTS ALUMNI PROJECT

Tracking the Lives and Careers of Arts Graduates in America | 2009 Survey



Work: General

Work: Details

Satisfaction

Experiences

ducation

Arts Engagement

acts & Figures

You are 8% finished with the survey. Your answers are important to us!

Save & Exit

Please select all the <u>arts-related</u> occupations in which you have worked, now or in the past. Click the heading of a general area below to view a list of specific arts-related occupations.

Expand all

- ► PERFORMING ARTS, FILM and MEDIA:
- ► FINE ARTS, DESIGN, PHOTOGRAPHY, and ARCHITECTURE:
- **▶** WRITING:

▼ EDUCATION:

- Art, Drama, or Music Teacher- Higher Education
- Art Teacher K-12
- Dance Teacher K-12
- Drama Teacher K-12
- Media Arts Teacher K-12
- Music Teacher K-12
- Writing Teacher K-12

► ARTS ADMINISTRATION:

▶ OTHER:

Next »

?

Click for

This section allows you to provide specific information about your career path and current work.

What do we mean by "the arts"?

Here and throughout the survey, the "arts" are broadly defined to include visual art, architecture, design, dance, music, theater, film, media, creative writing, and multidisciplinary arts.

Survey Mechanics

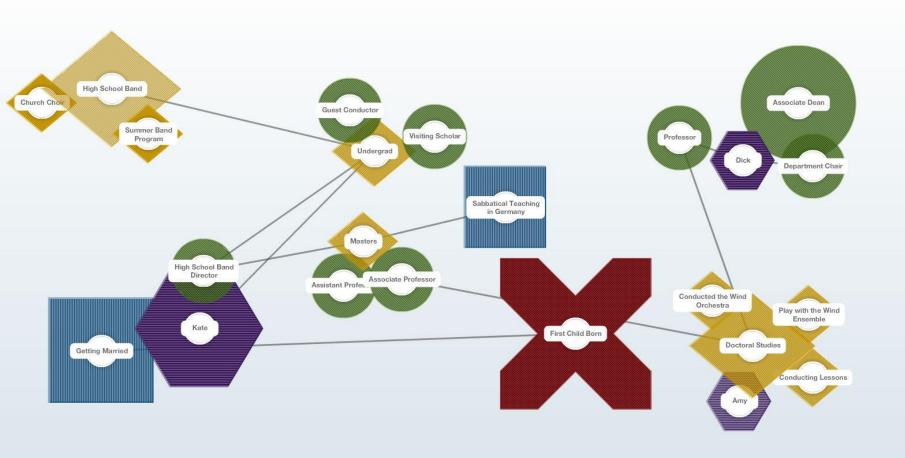
About this Section

If you need to review a previous answer, you may use your browser's back button or click on the tabs at the top of the page to go to the beginning of a previous section. You cannot use the section tabs to go forward in the survey. If you change a previous answer you may need to answer new questions as a result. These new questions may appear between questions you have already answered, so please review carefully.

Some questions have a "?" button. Click on this button if you need clarification of what is being asked, if you're uncertain of how to answer the question, or if you need definitions of key words.

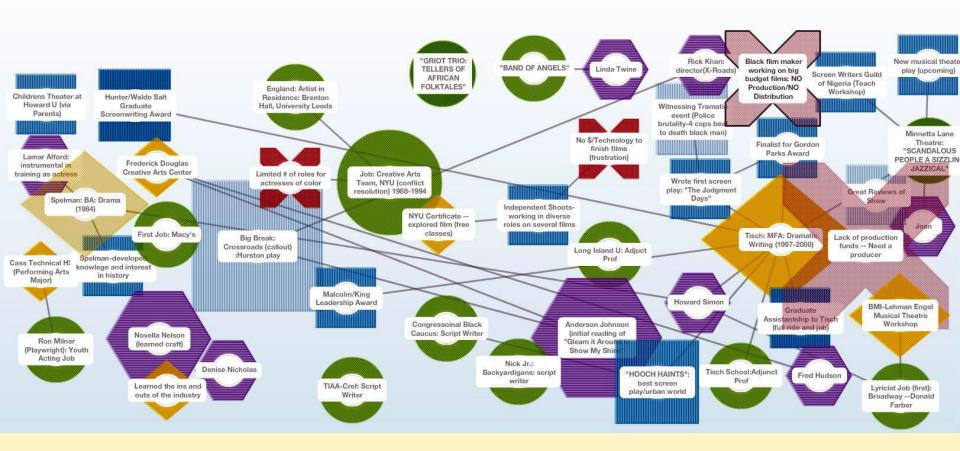
Sample Lifemap Design







SAMPLE LIFEMAP





SAMPLE LIFEMAP

