# IHS Influenza Kick Off 2012-2013 Season

# Overview

- Update from CDC Dr. Lisa Grohskopf
  - Overview of the 2011-2012 influenza season
  - Vaccination and antiviral treatment recommendations for 2012-2013
  - Update on H3N2 variant
- IHS Influenza Awareness System (IIAS) Amy Groom
  - National ILI reports
  - New Area ILI report
  - Accessing reports
- IHS 2011-2012 recap Amy Groom
  - Influenza-Like-Illness
  - Vaccine coverage
- Influenza educational resources Cheyenne Jim

# **IHS Influenza Awareness System**

IIAS TEAM: AMY GROOM, CHEYENNE JIM, LARRY LAYNE, DEBORAH SUMMONS

## IHS Influenza Awareness System (IIAS)

- Developed in March 2009 in response to the H1N1 pandemic
- Collects data on influenza-like-illness and influenza vaccinations on daily basis from RPMS databases at participating sites
  - Data are securely transmitted to the IHS Division of Epidemiology and Disease Prevention
- Weekly reports on ILI and influenza vaccination will be posted on the IHS flu website beginning Oct. 4<sup>th</sup> (www.ihs.gov/flu)
- Participation in the IIAS meets the Meaningful Use requirement re: syndromic surveillance
- Information on installing the patch, troubleshooting problems, and setting email notifications for IIAS exports can be found at: <u>www.ihs.gov/flu</u>

# Reports

- National report
  - Posted weekly
  - ILI trend over time
  - ILI by IHS region
  - Influenza vaccine coverage by age and risk groups
- NEW Area level report
  - Available weekly to Area contacts
  - ILI trend over time for Area vs. National
  - Influenza vaccine coverage by facility
- To request access to reports, send an email to: <u>Deborah.Summons@ihs.gov</u> and <u>Larry.Layne@ihs.gov</u>

### IHS 2011-2012 INFLUENZA SEASON -RECAP

# 2011-2012 IIAS Participation

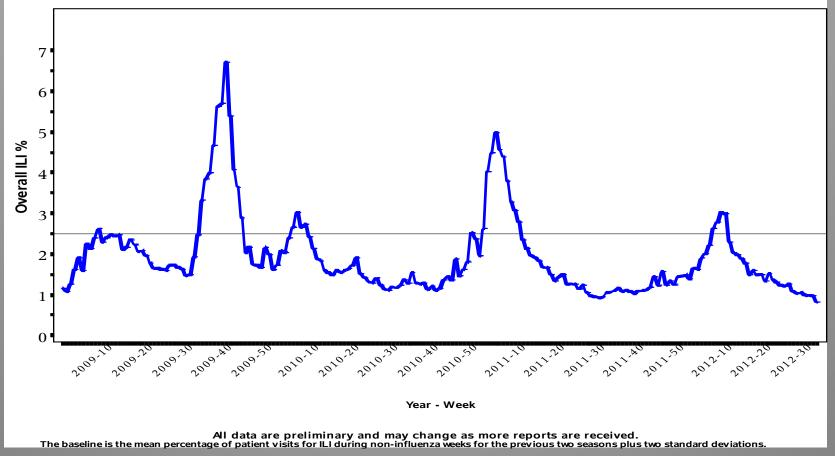
- 136 155 exporting databases
  - Exporting databases may contain data for multiple facilities
- Issues
  - Sites dropping on and off
  - Non-RPMS sites
  - Data are dynamic

#### IHS Influenza Awareness System (IIAS)

#### Influenza-like-Illness (ILI)

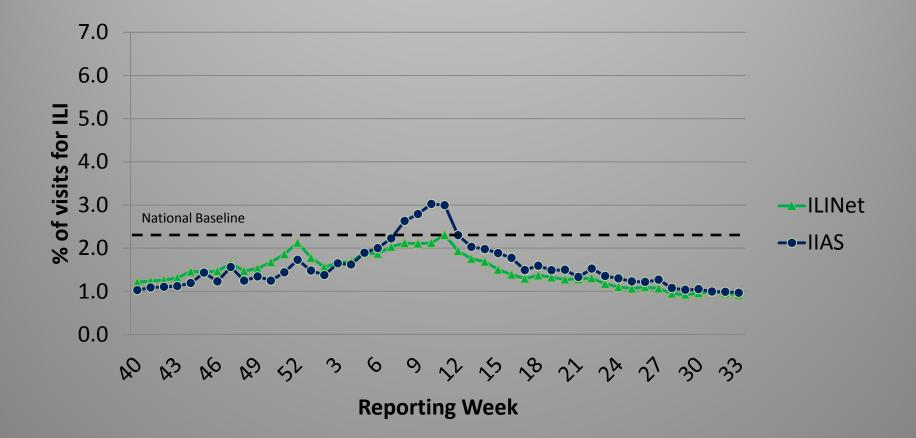
#### March 2009 – Aug. 2012

Percentage of Visits for Influenza-like Illness (ILI) per week Overall ILI % (ILI visits per week / Total visits per week) (ILI) in IHS, 03/23/2009 through 08/25/2012

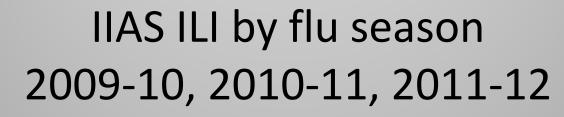


Source: IHS Influenza Awareness System. www.ihs.gov/flu

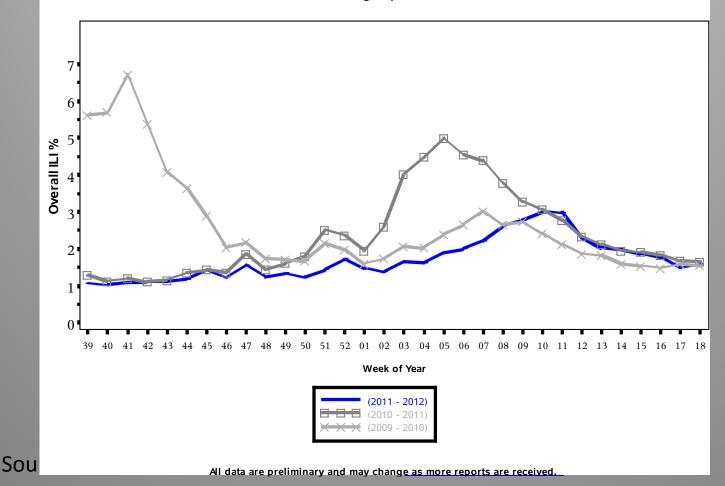
## ILI for 2011-2012 Season IIAS\* vs. ILINet\*\*



IHS Influenza Awareness System, 2011-2012 season, weeks 40 - 33. <u>www.ihs.gov/flu</u>
\*\* ILINet, 2011-2012 season, weeks 40 - 33 - available at: <u>http://www.cdc.gov/flu/weekly/</u>

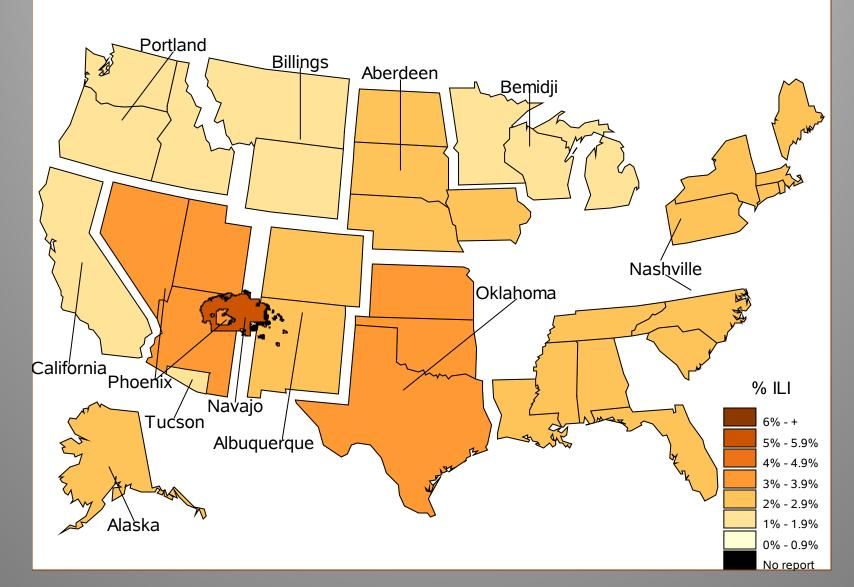


Percentage of Visits for Influenza-like Illness (ILI) per week Overall ILI % (ILI visits per week / Total visits per week) (ILI) in IHS, October through April



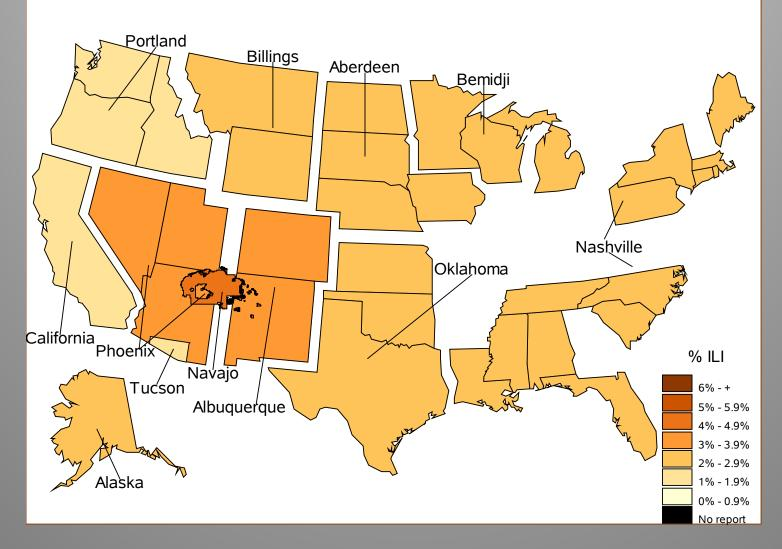
### ILI by IHS Area – Week 10

#### Percentage of Influenza-Like Illness Visits by Region



## ILI by IHS Area Week 11

#### Percentage of Influenza-Like Illness Visits by Region



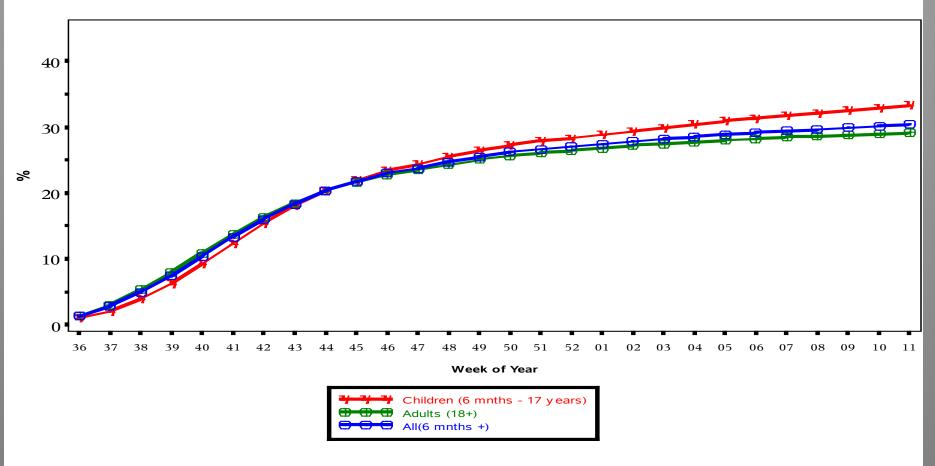
### **INFLUENZA VACCINE COVERAGE**

# Influenza Vaccine Coverage

- Multiple tools to monitor flu vaccine coverage throughout the season
  - IIAS reports
  - RPMS Immunization Package influenza reports
- Final influenza vaccine coverage report for patients and Healthcare Personnel for the 2011-2012 season can be found at: <u>www.ihs.gov/flu</u>, under the "Educational Resources" link.

## IIAS Overall Influenza Vaccine Coverage as of 3/17/12

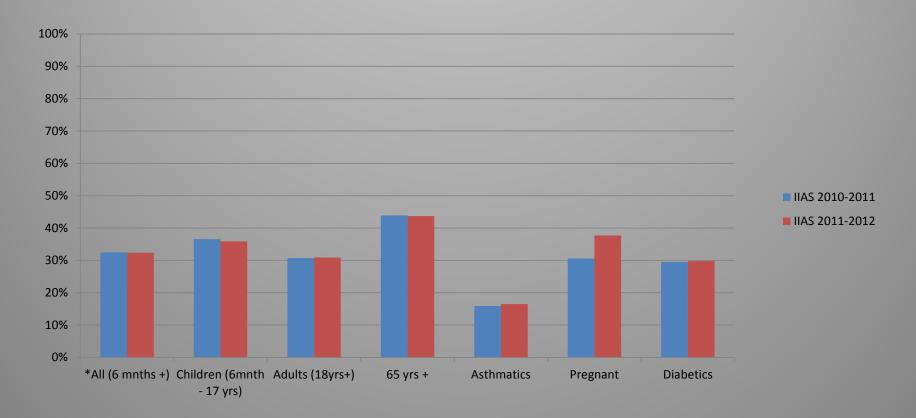
Influenza Vaccine Coverage, IHS Influenza Awareness System Weeks 36 (09/04/2011) through 11 (03/17/2012), 2011 - 2012



(Active Clinical Population covered by the IIAS) ( \*Includes all doses administered.

### IIAS

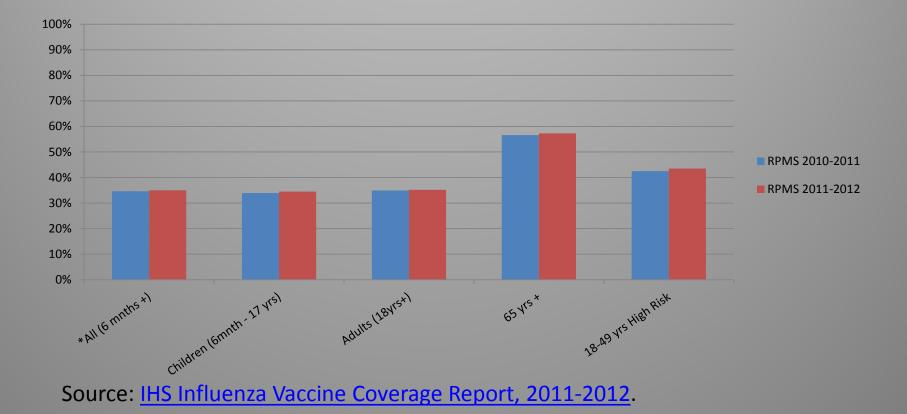
#### National IHS Influenza Vaccine Coverage End of Season (April/May)



Source: IHS Influenza Vaccine Coverage Report, 2011-2012.

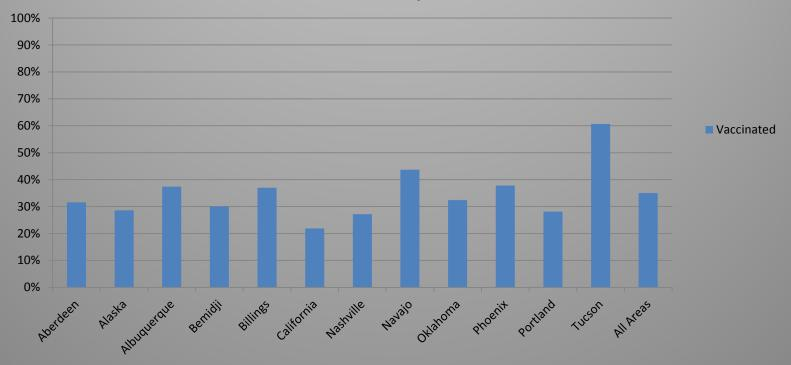
## **RPMS** Immunization Reports

National IHS Influenza Vaccine Coverage as of March 31<sup>st</sup>, 2012



## **RPMS** Influenza

IHS Influenza Vaccine Coverage by IHS Area All Ages As of March 31<sup>st</sup>, 2012

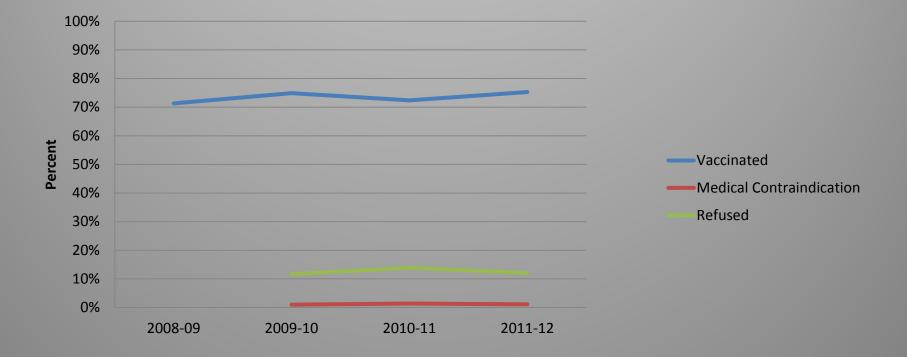


N = 808,178. Based on Active Clinical Users

Source: IHS Influenza Vaccine Coverage Report, 2011-2012.

### **Healthcare Personnel**

Healthcare Personnel Seasonal Influenza Vaccine Coverage 2008 - 2012\*



# Summary

- IIAS ILI trend very similar to ILI trend reported by CDC from ILINet
- 2011-2012 was a late, relatively mild influenza season
  - ILI for IHS peaked in weeks 10 and 11 (March  $4^{th} 17^{th}$ , 2012)
  - ILI for U.S. (ILINet) peaked at week 11
- Influenza vaccination rates within IHS remained static compared to coverage for the 2010-2011 season
- Overall coverage was ~ 33% 35%
  - Significant variation by IHS region
- We must do better

Area Level

- Encourage site participation in the IIAS
- Review Area IIAS reports to identify trends in ILI and facilities with low vaccine coverage

Facility Level:

- Increase access to flu vaccines pharmacy-based clinics, walk-in clinics, community clinics
- Monitor influenza vaccine coverage weekly using the RPMS Influenza report
- Utilize reminder recall