Discovering New Markets:

Utilizing USA Trade® Online

July 25, 2012



Today's Speakers

Host: Michael Cook

Chief of Public Affairs and Media Events

Public Information Office

Presenter: Fay Johnson

Data Dissemination Branch

Foreign Trade Division

The U.S. Census Bureau measures the nation's People, Places, and our Economy

www.census.gov



Fundamentals of Exporting

Created by the Foreign Trade Division of the U.S. Census Bureau, this in-depth webinar series provides the tools necessary for a strong foundation in the fundamentals of exporting.

Discovering New Markets: Utilizing USA Trade Online

The second webinar in the 8-part series

http://www.census.gov/newsroom/releases/archives/news conferences/webinars exporting.html



Foreign Trade Division

The **Foreign Trade Division** is the *official* source for U.S. export and import statistics and is responsible for issuing regulations governing the reporting of all export shipments from the United States.



Trade Statistics

Exports

 Measure of the total movement of goods and services out of the U.S. to foreign countries.

Imports

 Measure the arrival of goods and services into the U.S. from other countries

Balance of Trade

Exports – Imports = Balance of Trade



U.S. International Trade



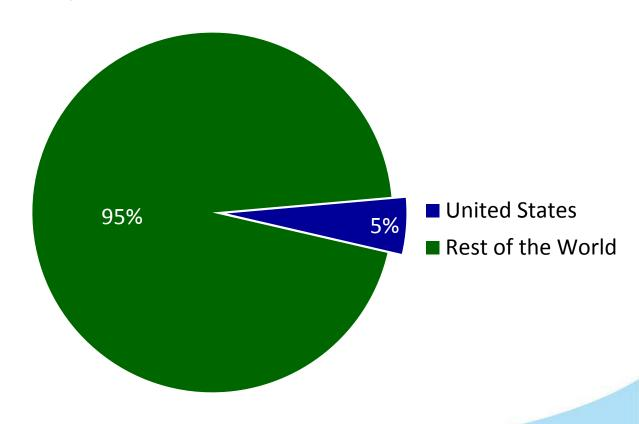
In 2011, the U.S. exported **\$2.1 trillion** in goods and services to 240 markets worldwide.



International Market

Did you know...?

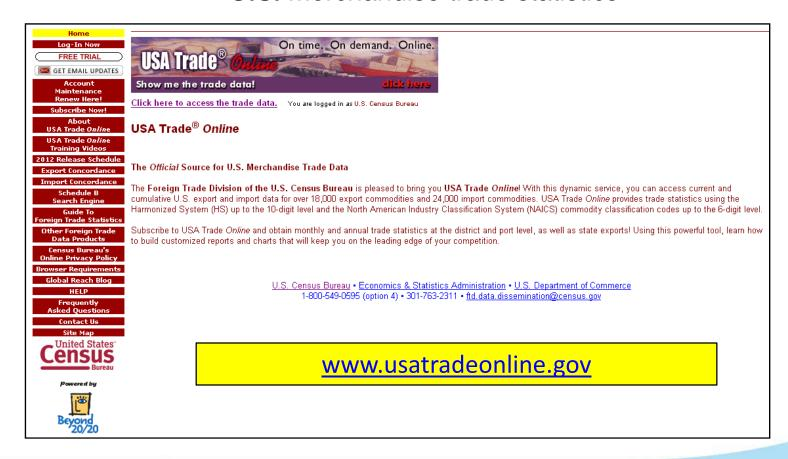
95% of all consumers are outside of the United States.





USA Trade® Online

USA Trade *Online* (<u>www.usatradeonline.gov</u>) is the *official* online source of U.S. merchandise trade statistics





Commodity Classification

USA Trade Online incorporates the following product classifications:

- Harmonized System (HS)
 - Schedule B https://uscensus.prod.3ceonline.com/
 - HTS http://hts.usitc.gov/
- North American Industry Classification System (NAICS)
 - NAICS Product Search -http://www.census.gov/eos/www/naics/index.html



USA Trade Online Data Offerings

Data Level	HS	NAICS	Measures
District Level Annual Data 1992 – present (HS) 2002 – present (NAICS) Monthly Data 2002 – present	2-, 4-, 6- and 10- digit	3-, 4-, 5- and 6-digit	HS: Total Value, Quantity and Unit Price NAICS: Total Export Value, Domestic Export Value, Foreign Export Value, General Imports for Consumption Value, General Imports CIF Value, Imports for Consumption Customs Value, Imports for Consumption CIF Value, and Balance of Trade
Port Level Annual and Monthly Data 2003 – present	2-, 4- and 6-digit	N/A	Total Value, Vessel Value, Vessel SWT, Air Value, Air SWT, Containerized Vessel Value and Containerized Vessel SWT
State Level Annual and Monthly Data Exports 2002 – present Imports 2008 – present	2-, 4-, 6-digit	3- and 4-digit	Total Value, Vessel Value, Vessel SWT, Air Value, Air SWT, Containerized Vessel Value and Containerized Vessel SWT



Standard Report

Use the Standard Report to customize every aspect of your trade report with as little or as much detail as you want.

Data Source Selection Welcome to USA Trade ® Online.				
Data are available through May 2012				
Harmonized System (HS) District-level Data				
Standard Report	<u>Imports</u>	<u>Exports</u>		
Trade By Commodity	<u>Imports</u>	Exports		
Country By Commodity	<u>Imports</u>	<u>Exports</u>		
Data are available through May 2012				
Harmonized System (HS) Port-level Data	<u>Imports</u>	<u>Exports</u>		
Data are available through May 2012				
State Export Data (Origin of Movement)	<u>HS</u>	NAICS		
Data are available through May 2012				



Commodity Selection

Select the products you want to analyze using one of the following:

- CommoditySelection Tree
- ➤ Search Box
- Create a Custom Commodity Group

```
■ 03 Fish, Crustaceans & Aquatic Invertebrates 
■ 04 Dairy Prods; Birds Eggs; Honey; Ed Animal Pr Nesoi 
■ 0401 Milk And Cream, Not Concentrated Or Sweetened 
■ 1 0402 Milk And Cream, Concentrated Or Sweetened 
■ 1 0403 Buttermilk, Yogurt, Kephir Etc, Flavord Etc Or Not 
■ 0404 Whey & Milk Products, Sweetened Etc. Or Not, Nesoi 
■ 0405 Butter And Other Fats And Oils Derived From Milk 
■ 0405 Butter And Other Fats And Oils Derived From Milk 
■ 0406 Cheese And Curd 
■ 1 0407 Birds' Eggs, In Shell, Fresh, Preserved Or Cooked 
■ 2 1 0408 Birds' Eggs, Not In Shell & Yolks, Fresh, Dry, Etc 
■ 0409 Honey, Natural 
■ 0409000020 Honey, Natural, Packaged For Retail Sale (kg)
■ 0409000025 Comb Honey And Honey Packaged For Retail Sale (kg)
■ 0409000050 Honey, Natural, Nesoi (kg)
```



Custom Groups



Click the

Custom groups tab to

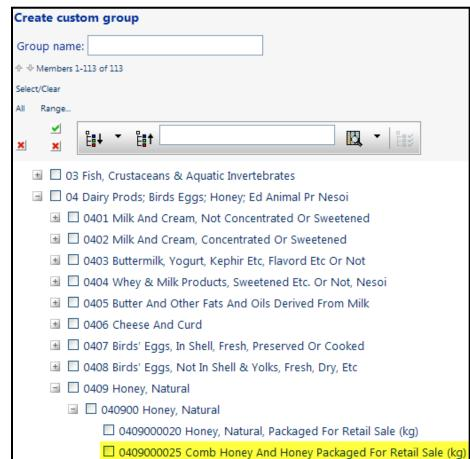
create your own
distinctive groupings.

Also available for the following options:

- Country
- Port

State

District

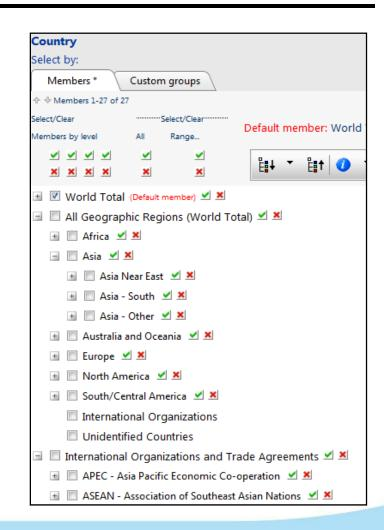




Country Selection

Country Options:

- World Total and Individual Countries
- Geographic Regions
- International Organizations and Trade Agreements





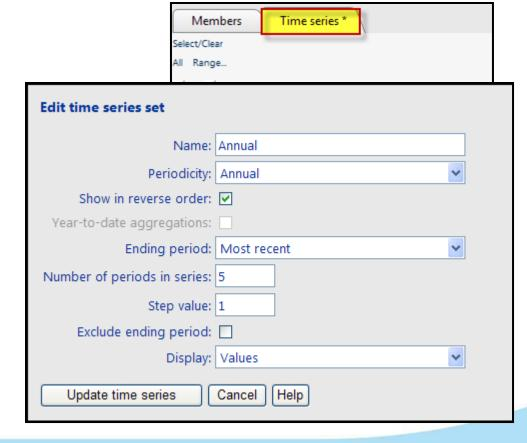
Managing Time Selection

Monthly, annual and year-to-date time

options available

Monthly and Annual Selection Tree

> Time Series Sets



View Your Report

Completed Customized Report

									_
III	Commodity	<u> x</u>	0409000025 Comb Honey And Honey Packaged For Retail Sale (kg)						
111	<u>Time</u>	<u> x</u>	2012 through May		<u>2011</u>		2010		
#	Measures	<u> x</u>	Value (Dollars)	Quantity	Value (Dollars)	Quantity	Value (Dollars)	Quantity	
##	Country	<u>×</u>	↑ ₽ ₽ 🖶	◆ ◆ ● ■ ■	· 수 문 등 를	· 수 문 등 를	· 수 문 등 를	· 수 문 등 를	
Wor	<u>ld Total</u>		4,939,279	1,413,300	10,436,419	3,014,860	7,648,889	2,259,025	^
Yeme	en		1,330,370	303,427	2,512,845	566,867	1,989,736	471,351	
Japa	n		641,373	148,907	1,077,370	249,437	845,496	204,786	
Kuw	ait		499,050	127,538	504,277	206,021	715,135	294,629	≣
Phili	ppines		455,414	184,049	602,582	242,266	465,307	188,469	
Israe	el .		411,684	81,200	972,131	247,100	252,735	60,900	
Unit	ed Arab Emirates		364,131	150,013	747,240	288,830	965,895	344,203	
Indo	nesia		357,045	147,096	445,606	180,922	104,708	40,462	
Hon	g Kong		155,285	31,183	241,671	71,959	81,094	17,214	
Sauc	di Arabia		129,475	53,341	3,020	680			
Mex	ico		121,049	49,869			6,492	2,322	
Bahı	rain		58,608	24,145	35,753	14,729	77,823	32,061	
Sing	apore		58,028	20,786	113,243	38,594	53,660	18,651	
Pola	nd		55,692	22,944					
Barb	ados		43,462	7,126	38,544	8,030	11,881	4,729	
Pana	ama		42,752	6,968	48,096	7,537			
Guya	ana		37,860	7,020	29,138	3,756	19,821	2,940	Y



Additional Features

World Total

Japan

Sort

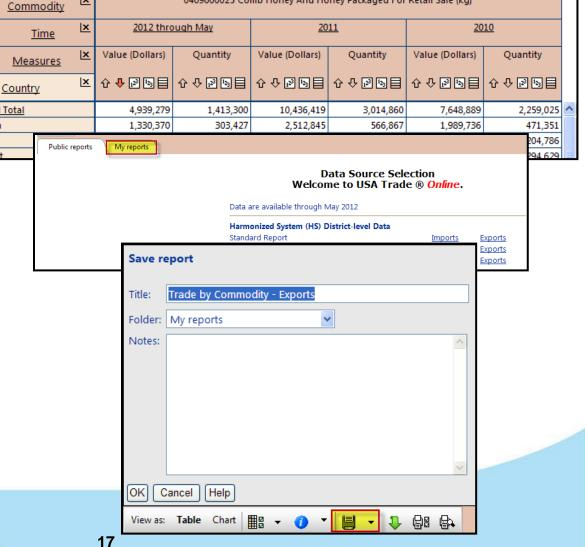
My Reports

 Automatic Monthly **Updates**

Saves Custom Groups

Searchable

- **Download**
 - XML for Excel
 - Comma-delimited



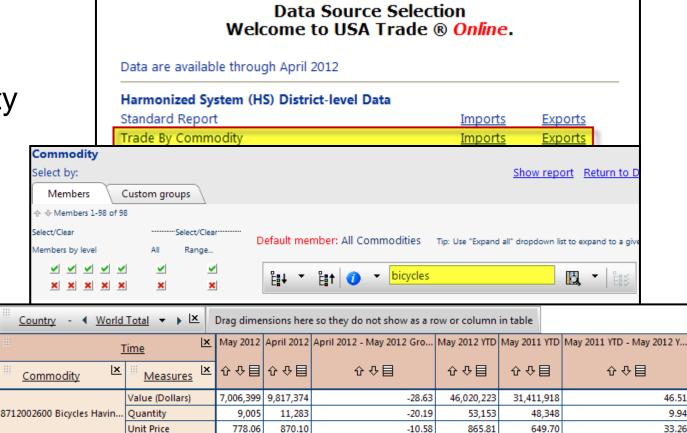
0409000025 Comb Honey And Honey Packaged For Retail Sale (kg)



Quick and Easy

Create a comprehensive trade report in 3 steps

- Select Trade by Commodity
- 2. Select the Product(s)
- 3. View the Report





Trade by Commodity

Live Demonstration



NAICS-Based Statistics

NAICS-Based Reports at the District-Level offer:

- Product and Industry Groupings
- Exports, Imports and Balance – Side by Side



Commodity 🗵	111 Agricultural Products			
III <u>Time</u>	2012 through May			
[™] Measures x	Total Export Value	General Imports Customs V	Balance	
Ecountry ×	↑ ♣ № ■	◆◆₽≥■	♦₽₽₽₽	
World Total	29,175,655,408	13,958,434,251	15,217,221,157	
China	7,806,199,231	222,332,313	7,583,866,918	
Mexico	3,825,304,697	4,312,980,109	-487,675,412	
Japan	3,051,382,117	8,238,749	3,043,143,368	
Canada	3,017,027,623	1,584,767,966	1,432,259,657	
Korea, South	1,532,506,241	13,619,539	1,518,886,702	
Taiwan	724,320,413	24,818,034	699,502,379	



USA Trade Online Subscription

- >7-day Trial Free
- ➤ One Week Subscription \$25
- ➤ One Month Subscription \$75
- ➤ One Year Subscription \$300
- Federal Depository Libraries Free



Additional Training Tools

- Webinars
- Export training videos
- ➤ Global Reach Blog
 http://globalreach.blogs.census.gov





March 2012 Trade Numbers

Deficit: \$51.8 Billion Exports: \$186.8 Billion Imports: \$238.6 Billion

Next release: June 8, 2012 Complete Release Schedule

Upcoming Seminars and Workshops

June 5-6, 2012 AES Compliance, Glen Ellyn, Illinois



For More Information

- Media Inquiries:
 - Public Information Office: 301-763-3030
- > FTD Call Center: 800-549-0595
 - Option 1 AES Assistance
 - Option 2 Commodity Classification Assistance
 - Option 3 Regulations Assistance
 - Option 4 Data Dissemination Branch
- Fax: 301-763-8835
- E-mail: ftd.data.dissemination@census.gov



Questions?





Upcoming Webinars

For more information or to sign up for our next webinar go to:

http://www.census.gov/newsroom/releases/archives/news_conferences/webinars_exporting.html

- All Products Have a Classification Number Learn How to Find Yours: August 8, 2012
- Foreign Trade Regulations Demystifying the Rules of Exporting: August 22, 2012
- Filing Export Information Electronically The ABCs of AES: September 5, 2012
- > Your Free Tools of Trade AESDirect and AESPcLink: September 19, 2012
- ➤ Getting it Right the First Time How to Avoid Common Penalties: October 3, 2012
- What is a Foreign Trade Zone and How Can It Help You?: October 17, 2012

