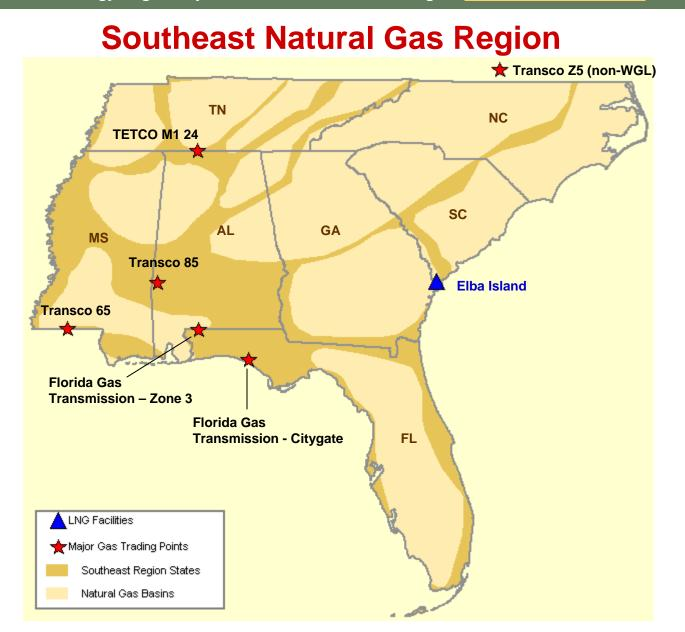
Southeast Gas Market: Overview and Focal Points

Federal Energy Regulatory Commission • Market Oversight • <u>www.ferc.gov/oversight</u>



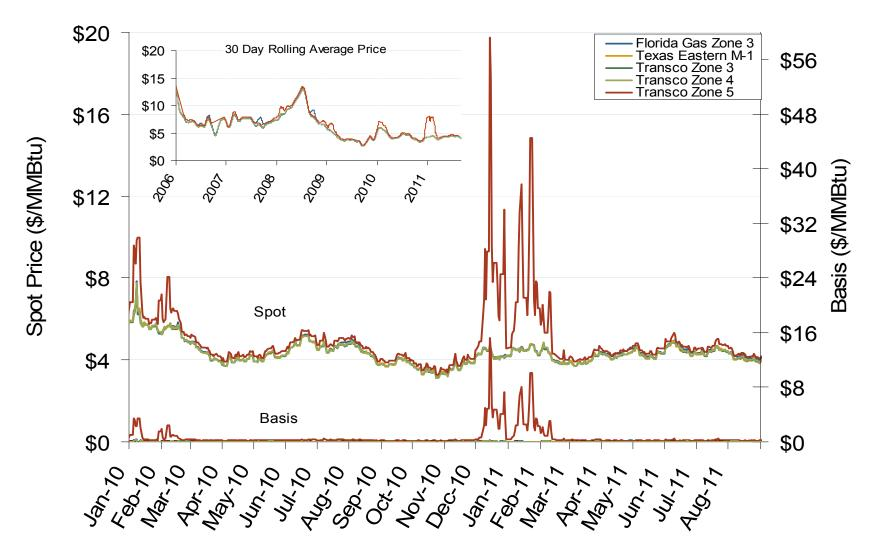
Federal Energy Regulatory Commission • Market Oversight • <u>www.ferc.gov/oversight</u>

Southeast Annual Average Spot Hub Prices

Annual Average Day Ahead Prices (\$/M	MBtu)					
	2006	2007	2008	2009	2010	5-Year Avg
Henry Hub	\$6.74	\$6.94	\$8.85	\$3.92	\$4.37	\$6.16
Florida Gas Zone 3	\$7.01	\$7.32	\$9.13	\$3.98	\$4.42	\$6.38
Transco Station 65	\$6.84	\$7.05	\$8.92	\$3.96	\$4.38	\$6.23
Transco Zone 4	\$6.93	\$7.17	\$8.98	\$3.98	\$4.39	\$6.29
Transco Zone 5	\$7.13	\$7.41	\$9.46	\$4.33	\$5.04	\$6.67
Tetco M1	\$6.79	\$7.07	\$8.98	\$3.98	\$4.40	\$6.25

Federal Energy Regulatory Commission • Market Oversight • <u>www.ferc.gov/oversight</u>

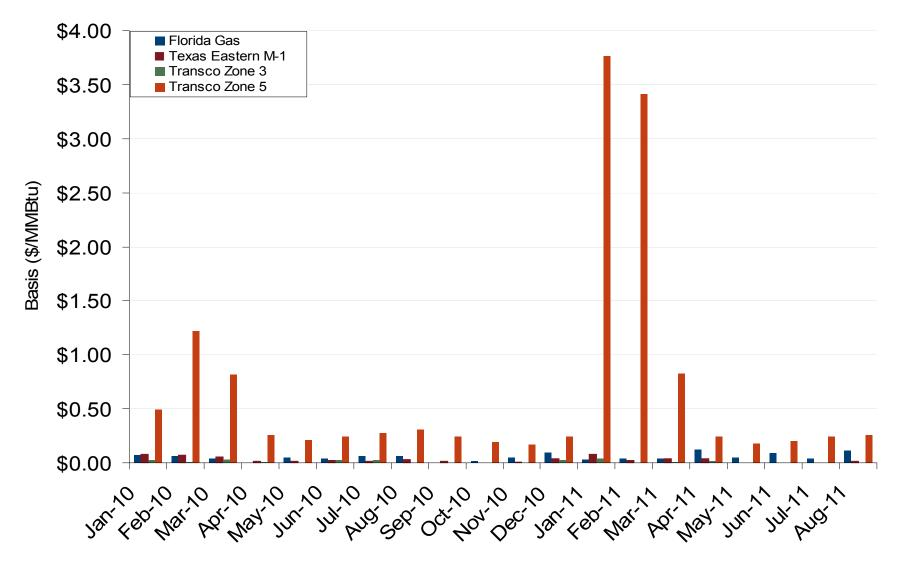
Southeastern Day-Ahead Hub Spot Prices and Basis



Southeast Natural Gas Market: Average Basis to Henry Hub

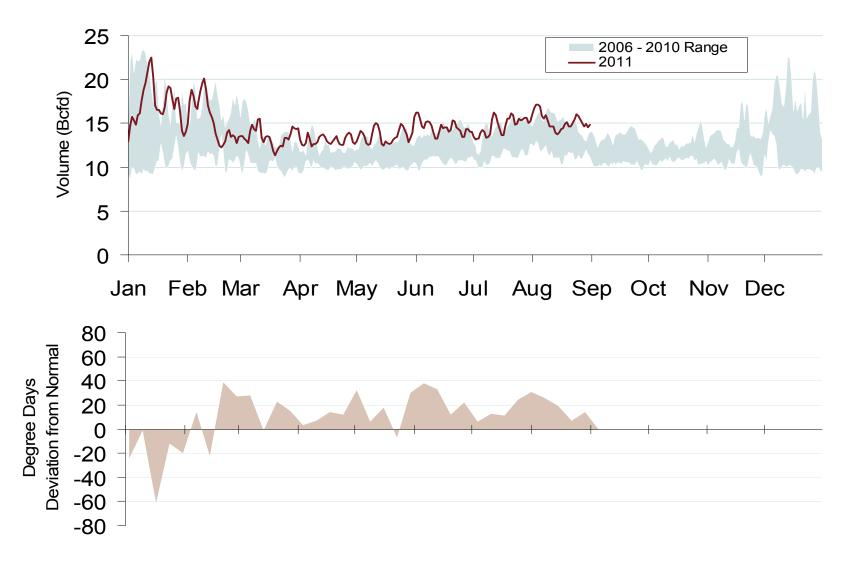
Federal Energy Regulatory Commission • Market Oversight • www.ferc.gov/oversight

Southeastern Monthly Average Basis Value to Henry Hub



Federal Energy Regulatory Commission • Market Oversight • <u>www.ferc.gov/oversight</u>

Daily Southeast Natural Gas Demand - All Sectors



Southeast Natural Gas Market: NG Consumption for Power Generation

Federal Energy Regulatory Commission • Market Oversight • www.ferc.gov/oversight

Southeast Natural Gas Consumption for Power Generation

