# District of Columbia ESEA Flexibility Request



Revised July 11, 2012

U.S. Department of Education Washington, DC 20202

OMB Number: 1810-0581

Paperwork Burden Statement

According to the Paperwork Reduction Act of 1995, no persons are required to respond to a collection of information unless such collection displays a valid OMB control number. The valid OMB control number for this information collection is 1810-0581. The time required to complete this information collection is estimated to average 336 hours per response, including the time to review instructions, search existing data resources, gather the data needed, and complete and review the information collection. If you have any comments concerning the accuracy of the time estimate or suggestions for improving this form, please write to: U.S. Department of Education, Washington, D.C. 20202-4537.

#### INTRODUCTION

The U.S. Department of Education (Department) is offering each State educational agency (SEA) the opportunity to request flexibility on behalf of itself, its local educational agencies (LEAs), and its schools, in order to better focus on improving student learning and increasing the quality of instruction. This voluntary opportunity will provide educators and State and local leaders with flexibility regarding specific requirements of the No Child Left Behind Act of 2001 (NCLB) in exchange for rigorous and comprehensive State-developed plans designed to improve educational outcomes for all students, close achievement gaps, increase equity, and improve the quality of instruction. This flexibility is intended to build on and support the significant State and local reform efforts already underway in critical areas such as transitioning to college- and career-ready standards and assessments; developing systems of differentiated recognition, accountability, and support; and evaluating and supporting teacher and principal effectiveness.

The Department invites interested SEAs to request this flexibility pursuant to the authority in section 9401 of the Elementary and Secondary Education Act of 1965 (ESEA), which allows the Secretary to waive, with certain exceptions, any statutory or regulatory requirement of the ESEA for an SEA that receives funds under a program authorized by the ESEA and requests a waiver. Under this flexibility, the Department would grant waivers through the 2013–2014 school year, after which time an SEA may request an extension of this flexibility.

#### **REVIEW AND EVALUATION OF REQUESTS**

The Department will use a review process that will include both external peer reviewers and staff reviewers to evaluate SEA requests for this flexibility. This review process will help ensure that each request for this flexibility approved by the Department is consistent with the principles described in the document titled ESEA Flexibility, which are designed to support State efforts to improve student academic achievement and increase the quality of instruction, and is both educationally and technically sound. Reviewers will evaluate whether and how each request for this flexibility will support a comprehensive and coherent set of improvements in the areas of standards and assessments, accountability, and teacher and principal effectiveness that will lead to improved student outcomes. Each SEA will have an opportunity, if necessary, to clarify its plans for peer and staff reviewers and to answer any questions reviewers may have. The peer reviewers will then provide comments to the Department. Taking those comments into consideration, the Secretary will make a decision regarding each SEA's request for this flexibility. If an SEA's request for this flexibility is not granted, reviewers and the Department will provide feedback to the SEA about the components of the SEA's request that need additional development in order for the request to be approved.

#### **GENERAL INSTRUCTIONS**

An SEA seeking approval to implement this flexibility must submit a high-quality request that addresses all aspects of the principles and waivers and, in each place where a plan is required, includes a high-quality plan. Consistent with ESEA section 9401(d)(1), the Secretary intends to grant waivers that are included in this flexibility through the end of the 2013–2014 school year. An SEA will be permitted to request an extension of the initial period of this flexibility prior to the start of the 2014–2015 school year unless this flexibility is superseded by reauthorization of the ESEA. The Department is asking SEAs to submit requests that include plans through the 2014–2015 school year in order to provide a complete picture of the SEA's reform efforts. The Department will not accept a request that meets only some of the principles of this flexibility.

This version of the *ESEA Flexibility Request* replaces the document originally issued on September 23, 2011 and revised on September 28, 2011. Through this revised version, the following section has been removed: 3.A, Option B (Option C has been renamed Option B). Additions have also been made to the following sections: Waivers and Assurances. Finally, this revised guidance modifies the following sections: Waivers; Assurances; 2.A.ii; 2.C.i; 2.D.i; 2.E.i; Table 2; 2.G; and 3.A, Options A and B.

<u>High-Quality Request</u>: A high-quality request for this flexibility is one that is comprehensive and coherent in its approach, and that clearly indicates how this flexibility will help an SEA and its LEAs improve student achievement and the quality of instruction for students.

A high-quality request will (1) if an SEA has already met a principle, provide a description of how it has done so, including evidence as required; and (2) if an SEA has not yet met a principle, describe how it will meet the principle on the required timelines, including any progress to date. For example, an SEA that has not adopted minimum guidelines for local teacher and principal evaluation and support systems consistent with Principle 3 by the time it submits its request for the flexibility will need to provide a plan demonstrating that it will do so by the end of the 2011–2012 school year. In each such case, an SEA's plan must include, at a minimum, the following elements for each principle that the SEA has not yet met:

- 1. <u>Key milestones and activities</u>: Significant milestones to be achieved in order to meet a given principle, and essential activities to be accomplished in order to reach the key milestones. The SEA should also include any essential activities that have already been completed or key milestones that have already been reached so that reviewers can understand the context for and fully evaluate the SEA's plan to meet a given principle.
- Detailed timeline: A specific schedule setting forth the dates on which key activities will begin
  and be completed and milestones will be achieved so that the SEA can meet the principle by the
  required date.
- 3. <u>Party or parties responsible</u>: Identification of the SEA staff (*e.g.*, position, title, or office) and, as appropriate, others who will be responsible for ensuring that each key activity is accomplished.

- 4. <u>Evidence</u>: Where required, documentation to support the plan and demonstrate the SEA's progress in implementing the plan. This *ESEA Flexibility Request* indicates the specific evidence that the SEA must either include in its request or provide at a future reporting date.
- 5. <u>Resources</u>: Resources necessary to complete the key activities, including staff time and additional funding.
- 6. <u>Significant obstacles</u>: Any major obstacles that may hinder completion of key milestones and activities (*e.g.*, State laws that need to be changed) and a plan to overcome them.

Included on page 19 of this document is an example of a format for a table that an SEA may use to submit a plan that is required for any principle of this flexibility that the SEA has not already met. An SEA that elects to use this format may also supplement the table with text that provides an overview of the plan.

An SEA should keep in mind the required timelines for meeting each principle and develop credible plans that allow for completion of the activities necessary to meet each principle. Although the plan for each principle will reflect that particular principle, as discussed above, an SEA should look across all plans to make sure that it puts forward a comprehensive and coherent request for this flexibility.

<u>Preparing the Request</u>: To prepare a high-quality request, it is extremely important that an SEA refer to <u>all</u> of the provided resources, including the document titled *ESEA Flexibility*, which includes the principles, definitions, and timelines; the document titled *ESEA Flexibility Review Guidance*, which includes the criteria that will be used by the peer reviewers to determine if the request meets the principles of this flexibility; and the document titled *ESEA Flexibility Frequently Asked Questions*, which provides additional guidance for SEAs in preparing their requests.

As used in this request form, the following terms have the definitions set forth in the document titled *ESEA Flexibility*: (1) college- and career-ready standards, (2) focus school, (3) high-quality assessment, (4) priority school, (5) reward school, (6) standards that are common to a significant number of States, (7) State network of institutions of higher education, (8) student growth, and (9) turnaround principles.

Each request must include:

- A table of contents and a list of attachments, using the forms on pages 1 and 2.
- The cover sheet (p. 3), waivers requested (p. 4-6), and assurances (p. 7-8).
- A description of how the SEA has met the consultation requirements (p. 9).
- Evidence and plans to meet the principles (p. 10-18). An SEA will enter narrative text in the text boxes provided, complete the required tables, and provide other required evidence. An SEA may supplement the narrative text in a text box with attachments, which will be included in an appendix. Any supplemental attachments that are included in an appendix must be referenced in the related narrative text.

Requests should not include personally identifiable information.

<u>Process for Submitting the Request</u>: An SEA must submit a request to the Department to receive the flexibility. This request form and other pertinent documents are available on the Department's Web site at: <a href="http://www.ed.gov/esea/flexibility">http://www.ed.gov/esea/flexibility</a>.

<u>Electronic Submission</u>: The Department strongly prefers to receive an SEA's request for the flexibility electronically. The SEA should submit it to the following address: <u>ESEA flexibility@ed.gov</u>.

<u>Paper Submission</u>: In the alternative, an SEA may submit the original and two copies of its request for the flexibility to the following address:

Patricia McKee, Acting Director Student Achievement and School Accountability Programs U.S. Department of Education 400 Maryland Avenue, SW, Room 3W320 Washington, DC 20202-6132

Due to potential delays in processing mail sent through the U.S. Postal Service, SEAs are encouraged to use alternate carriers for paper submissions.

#### REQUEST SUBMISSION DEADLINE

SEAs have multiple opportunities to submit requests for the flexibility. The submission dates are November 14, 2011, February 28, 2012, and an additional opportunity following the conclusion of the 2011–2012 school year.

#### TECHNICAL ASSISTANCE MEETING FOR SEAS

The Department has conducted a number of webinars to assist SEAs in preparing their requests and to respond to questions. Please visit the Department's Web site at: <a href="http://www.ed.gov/esea/flexibility">http://www.ed.gov/esea/flexibility</a> for copies of previously conducted webinars and information on upcoming webinars.

#### FOR FURTHER INFORMATION

If you have any questions, please contact the Department by e-mail at <u>ESEAflexibility@ed.gov</u>.

### TABLE OF CONTENTS

Insert page numbers prior to submitting the request, and place the table of contents in front of the SEA's flexibility request.

CONTENTS		
Waivers		
Assurances		
Consultation		
Evaluation		
Overview of SEA's Request for the ESEA Flexibility		
Principle 1: College- and Career-Ready Expectations for All Students		
1.A	Adopt college- and career-ready standards	23
1.B	Transition to college- and career-ready standards	23
1.C	Develop and administer annual, statewide, aligned, high-quality assessments that	45
	measure student growth	
Principle 2: State-Developed Differentiated Recognition, Accountability, and		
Support		
2.A	Develop and implement a State-based system of differentiated recognition,	46
	accountability, and support	
2.B	Set ambitious but achievable annual measurable objectives	62
2.C	Reward schools	70
2.D	Priority schools	73
2.E	Focus schools	86
2.F	Provide incentives and supports for other Title I schools	94
2.G	Build SEA, LEA, and school capacity to improve student learning	98
Principle 3: Supporting Effective Instruction and Leadership		
3.A	Develop and adopt guidelines for local teacher and principal evaluation and support	103
	systems	
3.B	Ensure LEAs implement teacher and principal evaluation and support systems	119

#### WAIVERS

By submitting this flexibility request, the SEA requests flexibility through waivers of the ten ESEA requirements listed below and their associated regulatory, administrative, and reporting requirements by checking each of the boxes below. The provisions below represent the general areas of flexibility requested; a chart appended to the document titled ESEA Flexibility Frequently Asked Questions enumerates each specific provision of which the SEA requests a waiver, which the SEA incorporates into its request by reference.

- 1. The requirements in ESEA section 1111(b)(2)(E)-(H) that prescribe how an SEA must establish annual measurable objectives (AMOs) for determining adequate yearly progress (AYP) to ensure that all students meet or exceed the State's proficient level of academic achievement on the State's assessments in reading/Language Arts/language arts and mathematics no later than the end of the 2013–2014 school year. The SEA requests this waiver to develop new ambitious but achievable AMOs in reading/Language Arts/language arts and mathematics in order to provide meaningful goals that are used to guide support and improvement efforts for the State, LEAs, schools, and student subgroups.
- ≥ 2. The requirements in ESEA section 1116(b) for an LEA to identify for improvement, corrective action, or restructuring, as appropriate, a Title I school that fails, for two consecutive years or more, to make AYP, and for a school so identified and its LEA to take certain improvement actions. The SEA requests this waiver so that an LEA and its Title I schools need not comply with these requirements.
- 3. The requirements in ESEA section 1116(c) for an SEA to identify for improvement or corrective action, as appropriate, an LEA that, for two consecutive years or more, fails to make AYP, and for an LEA so identified and its SEA to take certain improvement actions. The SEA requests this waiver so that it need not comply with these requirements with respect to its LEAs.
- 4. The requirements in ESEA sections 6213(b) and 6224(e) that limit participation in, and use of funds under the Small, Rural School Achievement (SRSA) and Rural and Low-Income School (RLIS) programs based on whether an LEA has made AYP and is complying with the requirements in ESEA section 1116. The SEA requests this waiver so that an LEA that receives SRSA or RLIS funds may use those funds for any authorized purpose regardless of whether the LEA makes AYP.
- 5. The requirement in ESEA section 1114(a)(1) that a school have a poverty percentage of 40 percent or more in order to operate a schoolwide program. The SEA requests this waiver so that an LEA may implement interventions consistent with the turnaround principles or interventions that are based on the needs of the students in the school and designed to enhance the entire educational program in a school in any of its priority and focus schools that meet the definitions of "priority schools" and "focus schools," respectively, set forth in the document titled ESEA Flexibility, as appropriate, even if those schools do not have a poverty percentage of 40 percent or more.
- 🖸 6. The requirement in ESEA section 1003(a) for an SEA to distribute funds reserved under that

section only to LEAs with schools identified for improvement, corrective action, or restructuring. The SEA requests this waiver so that it may allocate section 1003(a) funds to its LEAs in order to serve any of the State's priority and focus schools that meet the definitions of "priority schools" and "focus schools," respectively, set forth in the document titled *ESEA Flexibility*.

- 8. The requirements in ESEA section 2141(a), (b), and (c) for an LEA and SEA to comply with certain requirements for improvement plans regarding highly qualified teachers. The SEA requests this waiver to allow the SEA and its LEAs to focus on developing and implementing more meaningful evaluation and support systems.
- 9. The limitations in ESEA section 6123 that limit the amount of funds an SEA or LEA may transfer from certain ESEA programs to other ESEA programs. The SEA requests this waiver so that it and its LEAs may transfer up to 100 percent of the funds it receives under the authorized programs among those programs and into Title I, Part A.
- ≥ 10. The requirements in ESEA section 1003(g)(4) and the definition of a Tier I school in Section I.A.3 of the School Improvement Grants (SIG) final requirements. The SEA requests this waiver so that it may award SIG funds to an LEA to implement one of the four SIG models in any of the State's priority schools that meet the definition of "priority schools" set forth in the document titled ESEA Flexibility.

#### Optional Flexibilities:

If an SEA chooses to request waivers of any of the following requirements, it should check the corresponding box(es) below:

- 11. The requirements in ESEA sections 4201(b)(1)(A) and 4204(b)(2)(A) that restrict the activities provided by a community learning center under the Twenty-First Century Community Learning Centers (21st CCLC) program to activities provided only during non-school hours or periods when school is not in session (i.e., before and after school or during summer recess). The SEA requests this waiver so that 21st CCLC funds may be used to support expanded learning time during the school day in addition to activities during non-school hours or periods when school is not in session.
- ≥ 12. The requirements in ESEA sections 1116(a)(1)(A)-(B) and 1116(c)(1)(A) that require LEAs and SEAs to make determinations of adequate yearly progress (AYP) for schools and LEAs, respectively. The SEA requests this waiver because continuing to determine whether an LEA and its schools make AYP is inconsistent with the SEA's State-developed differentiated recognition, accountability, and support system included in its ESEA flexibility request. The

SEA and its LEAs must report on their report cards performance against the AMOs for all subgroups identified in ESEA section 1111(b)(2)(C)(v), and use performance against the AMOs to support continuous improvement in Title I schools that are not reward schools, priority schools, or focus schools.

13. The requirements in ESEA section 1113(a)(3)-(4) and (c)(1) that require an LEA to serve eligible schools under Title I in rank order of poverty and to allocate Title I, Part A funds based on that rank ordering. The SEA requests this waiver in order to permit its LEAs to serve a Title I-eligible high school with a graduation rate below 60 percent that the SEA has identified as a priority school even if that school does not rank sufficiently high to be served.

#### ASSURANCES

By submitting this application, the SEA assures that:

- 1. It requests waivers of the above-referenced requirements based on its agreement to meet Principles 1 through 4 of the flexibility, as described throughout the remainder of this request.
- ≥ 2. It will adopt English language proficiency (ELP) standards that correspond to the State's college- and career-ready standards, consistent with the requirement in ESEA section 3113(b)(2), and that reflect the academic language skills necessary to access and meet the new college- and career-ready standards, no later than the 2013–2014 school year. (Principle 1)
- 3. It will develop and administer no later than the 2014–2015 school year alternate assessments based on grade-level academic achievement standards or alternate assessments based on alternate academic achievement standards for students with the most significant cognitive disabilities that are consistent with 34 C.F.R. § 200.6(a)(2) and are aligned with the State's college- and career-ready standards. (Principle 1)
- 4. It will develop and administer ELP assessments aligned with the State's ELP standards, consistent with the requirements in ESEA sections 1111(b)(7), 3113(b)(2), and 3122(a)(3)(A)(ii). (Principle 1)
- 5. It will report annually to the public on college-going and college credit-accumulation rates for all students and subgroups of students in each LEA and each public high school in the State. (Principle 1)
- Mode of the SEA includes student achievement on assessments in addition to reading/Language Arts/language arts and mathematics in its differentiated recognition, accountability, and support system and uses achievement on those assessments to identify priority and focus schools, it has technical documentation, which can be made available to the Department upon request, demonstrating that the assessments are administered statewide; include all students, including by providing appropriate accommodations for English Learners and students with disabilities, as well as alternate assessments based on grade-level academic achievement standards or alternate assessments based on alternate academic achievement standards for students with the most significant cognitive disabilities, consistent with 34 C.F.R. § 200.6(a)(2); and are valid and reliable for use in the SEA's differentiated recognition, accountability, and support system. (Principle 2)
- 7. It will report to the public its lists of reward schools, priority schools, and focus schools at the time the SEA is approved to implement the flexibility, and annually thereafter, it will publicly recognize its reward schools as well as make public its lists of priority and focus schools if it chooses to update those lists. (Principle 2)
- 8. Prior to submitting this request, it provided student growth data on their current students and the students they taught in the previous year to, at a minimum, all teachers of reading/Language Arts/language arts and mathematics in grades in which the State administers assessments in those subjects in a manner that is timely and informs instructional programs, or it will do so no later than the deadline required under the State Fiscal Stabilization Fund. (Principle 3)

- 9. It will evaluate and, based on that evaluation, revise its own administrative requirements to reduce duplication and unnecessary burden on LEAs and schools. (Principle 4)
- 10. It has consulted with its Committee of Practitioners regarding the information set forth in its request.
- 11. Prior to submitting this request, it provided all LEAs with notice and a reasonable opportunity to comment on the request and has attached a copy of that notice (Attachment 1) as well as copies of any comments it received from LEAs (Attachment 2).
- ≥ 12. Prior to submitting this request, it provided notice and information regarding the request to the public in the manner in which the State customarily provides such notice and information to the public (e.g., by publishing a notice in the newspaper; by posting information on its website) and has attached a copy of, or link to, that notice (Attachment 3).
- ≥ 13. It will provide to the Department, in a timely manner, all required reports, data, and evidence regarding its progress in implementing the plans contained throughout this request.
- № 14. It will report annually on its State report card, and will ensure that its LEAs annually report on their local report cards, for the "all students" group and for each subgroup described in ESEA section 1111(b)(2)(C)(v)(II): information on student achievement at each proficiency level; data comparing actual achievement levels to the State's annual measurable objectives; the percentage of students not tested; performance on the other academic indicator for elementary and middle schools; and graduation rates for high schools. It will also annually report, and will ensure that its LEAs annually report, all other information and data required by ESEA section 1111(h)(1)(C) and 1111(h)(2)(B), respectively.

If the SEA selects Option A in section 3.A of its request, indicating that it has not yet developed and adopted all the guidelines for teacher and principal evaluation and support systems, it must also assure that:

≥ 15. It will submit to the Department for peer review and approval a copy of the guidelines that it will adopt by the end of the 2011–2012 school year. (Principle 3)

#### CONSULTATION

An SEA must meaningfully engage and solicit input from diverse stakeholders and communities in the development of its request. To demonstrate that an SEA has done so, the SEA must provide an assurance that it has consulted with the State's Committee of Practitioners regarding the information set forth in the request and provide the following:

1. A description of how the SEA meaningfully engaged and solicited input on its request from teachers and their representatives.

In recent years, the District of Columbia has been hailed as a leader in many areas of school reform, including educator recruitment, retention, evaluation, and training; robust charter school options, innovation, and collaboration; and universal preschool. This strong reform agenda is backed by aligned leadership and support at all levels: the District of Columbia has both the experience and the political will to achieve exceptional outcomes. The list of factors that position the District of Columbia for success is extensive and includes a vibrant charter school sector that currently educates 41 percent of publicly educated pupils, a head start on transforming the traditional school system under mayoral control, improved state-level capacity, a supportive network of leading local and national partners, and District-wide interest and urgency around the work that remains to be done.

While the District of Columbia has made much progress, significant challenges remain. Despite the renewed focus on raising achievement, many schools and students still struggle. Statewide, only 45 percent of students are proficient in English/Language Arts and 47 percent are proficient in math, with stubbornly persistent performance gaps between subgroups. For students with special needs, only 16 percent are meeting proficiency in English/Language Arts and 19 percent in math. English language learners (ELLs) perform slightly better, with 25 percent meeting proficiency levels in English/Language Arts and 36 percent in math. With the District of Columbia's 2011 proficiency targets set between 70 and 74 percent, only 25 of 187 schools met adequate yearly progress (AYP) benchmarks in both English/Language Arts and mathematics last year, many because of the "safe harbor" provision that gives credit to schools able to reduce by 10 percent the number of students not meeting proficiency targets. Based on the graduation cohort calculation, which the District of Columbia calculated for the first time this year, the DC OSSE identified a graduation rate of 59 percent of students graduating within four years.

In addressing these challenges, it helps to understand the District of Columbia's unique context. Its 68 square miles of land, divided into eight wards, contain 54 local education agencies (LEAs): one large, traditional district, District of Columbia Public Schools (DCPS), and 53 independently operated charter LEAs. Together, these 54 school districts educate 78,469 students mostly from low-income families of color. In 2011, the District of Columbia led the nation in post-secondary participation, with 71 percent of 17- to 24-year-old young adults either residing in or relocating to the District having a college degree or enrolled in a post-secondary institution. Yet, many are not graduates of the District of Columbia's elementary and

secondary education sector; instead they are transplants to the DC metro area. Furthermore, the District of Columbia has a stratified education gap among residents wherein income and educational attainment differ between the upper Northwest and most of the city east of Rock Creek Park.

For decades, DCPS served as both the state education agency (SEA) and an LEA. In 2007, after Congress amended the District of Columbia Home Rule specifically to permit mayoral takeover of public education, the Public Education Reform Amendment Act (PERAA) was enacted and created the District of Columbia Office of the State Superintendent of Education (DC OSSE) to provide leadership in policy for all schools and act as the SEA for the District of Columbia. The same law established a State Board of Education (SBOE), with advisory, approval, and public-engagement mandates. As the DC OSSE continues to provide statewide leadership and support, it is committed to ensuring that all students in the capital of the world's most powerful nation have a fair shot at the American dream.

Pursuing ESEA flexibility is the right approach for improving education in the District of Columbia. This proposal seeks to reduce by half the number of students who do not meet proficiency within six years. At a minimum, the DC OSSE expects its students to reach proficiency at a rate of 73 percent in English/Language Arts and 74 percent in mathematics by 2017. Likewise, the DC OSSE expects the graduation rate to increase to 78 percent for students graduating within four years and to 90 percent for students graduating within six years by 2017 as an interim step to the state goal of an 85 percent graduation rate.

Flexibility will give the District of Columbia the opportunity to boost proficiency, narrow or close achievement gaps, reward successful schools, and support LEAs and schools to enable sustained and sustainable improvement. Toward that end, the DC OSSE plans to build upon the substantial work already undertaken as part of the Race to the Top (RTTT) grant, the Partnership for Assessment of Readiness for College and Careers (PARCC) consortium leadership, and School Improvement Grant (SIG) turnaround efforts. Beginning in school year 2012–13, the District of Columbia's new accountability framework will include composition. Science will be added in school year 2013–14.

The DC OSSE will expand upon efforts to help LEAs and schools transition to the Common Core State Standards (CCSS); provide differentiated rewards, interventions, and supports by implementing a new accountability index that measures proficiency and growth; and assist LEAs in developing and implementing improved teacher and leader evaluation systems. The flexibility provided if this application is approved will free up resources—both time and funds—so that school communities can craft interventions and programs tailored to meet their students' unique needs as well as help parents make more informed school choices. To ensure effective implementation, the DC OSSE is committed to establishing annual benchmarks and monitoring LEA and school progress toward them.

#### **Meaningful Engagement**

Developing a high-quality, comprehensive ESEA flexibility application and ensuring its successful implementation necessitated an aggressive public-engagement campaign to solicit community and stakeholder input. The DC OSSE conducted extensive outreach for several months to meaningfully engage a critical and diverse group of education stakeholders. They ranged from classroom and special education teachers to parents, students, administrators, nonprofit partners, political and business leaders, early childhood educators, and residents. In addition to hosting focus groups, the DC OSSE worked in partnership with the State Board of Education to hold dozens of community meetings throughout the District of Columbia's eight wards.

All told, more than 600 individuals participated in over 55 public events. The DC OSSE also solicited public input via a variety of media and provided opportunities for stakeholders to readily access information about the District's ESEA flexibility proposal. Most crucially, stakeholders had multiple ways to convey comments or concerns, whether electronically, by mail, or in person at community forums and the State Board of Education's public meetings, which are televised and rebroadcast throughout the month. These opportunities generated a significant amount of public comments that strengthened this ESEA flexibility request.

The outreach plan centered on a commitment to keeping the District of Columbia's public-education community informed of and involved in the consideration and development of the ESEA flexibility request to ensure it addressed the needs and concerns of the District's stakeholders. A parallel goal of the DC OSSE's outreach and consultation efforts was to create and fortify partnerships with individuals and groups who will implement, support, develop, or are affected by the educational strategies identified in this application.

The DC OSSE's extensive stakeholder engagement not only helped shape the draft application made available for public comment, it also resulted in several changes to the final application for submission. While early group discussions provided information about commonly held concerns and perceptions, the public comment period centered on specific strategies proposed in the draft that demanded greater detail and clarity. In developing the final application, the DC OSSE staff drew on this input to ensure that the District's education plan identified strategies that address issues or problems brought forward by the community, such as how schools will be held accountable for educating all students and not given a "pass" to lower expectations for or to ignore certain populations. The final application was crafted to improve student achievement, increase graduation rates, close achievement gaps, and develop globally competitive citizens who are prepared for college and career success while creating a more robust accountability system that strengthens parental engagement and preserves autonomy and flexibility for LEAs and schools.

#### **Engagement with Teachers, Principals, and Union Leaders**

As noted above, the District of Columbia operates in an education landscape that includes one large, traditional LEA (the DCPS) and its public schools, as well as a charter authorizer (the Public Charter School Board or PCSB) and multiple public charter schools responsible for the oversight of teachers and school administrators. To ensure that District public school teachers and their representatives were partners in the development of the ESEA flexibility request, the DC OSSE facilitated open forums, extended office hours, and provided online opportunities for teachers to participate in the development of the ESEA flexibility request. The DC OSSE met with representatives of the Washington Teachers Union (WTU) and the Council of School Officers, which is the association for DCPS principals, assistant principals, and other school leaders. Additionally, teacher-centered focus groups were held to ensure that the ESEA flexibility request application addressed the needs and concerns of District of Columbia educators. Teachers also participated in several of the focus groups detailed in the community engagement efforts included in this application.

Throughout the development of the ESEA flexibility request and the revised application, the DC OSSE also chaired multiple meetings with the DCPS, the District of Columbia PCSB, and school administrators. Administrators expressed concern about which indicators were to be included in the new accountability system, particularly the inclusion of current science and composition assessments, and the supports and interventions to be provided. While amenable to increased accountability, charter school administrators cited the preservation of flexibility to implement innovative programs and strategies—an authority granted under local charter school laws—as critical. Participants also were concerned about the addition of indicators that would impose added data collection and reporting burdens on LEAs and schools without providing meaningful information to education stakeholders. These concerns are addressed in detail throughout this document.

2. A description of how the SEA meaningfully engaged and solicited input on its request from other diverse communities, such as students, parents, community-based organizations, civil rights organizations, organizations representing students with disabilities and English Learners, business organizations, and Indian tribes.

In addition to inviting public comment via the state agency's website and at community meetings, the DC OSSE ensured that select stakeholders affected by the District of Columbia's education program had opportunities to participate in smaller focus groups to discuss their unique needs and perspectives. The DC OSSE worked to identify and leverage existing opportunities to obtain input, including consulting with existing advisory groups. Participants included experts and/or advocates representing specific wards (geographical regions) and groups, including homeless families, charter schools, delinquent students, youth leadership, faith and community-based organizations, parents, students, teachers, LEA administrators, institutes of higher learning, special education experts, local businesses, community liaisons, private schools, ELLs and elected representatives.

While initial efforts to seek input for the ESEA flexibility application from the larger community focused on town hall meetings, the engagement strategy was subsequently revised to ensure that appropriate forums and media were used for each critical stakeholder group to ensure maximum outreach and stakeholder participation. Some neighborhoods, for example, rely on flyers to receive notice about a public forum; others use e-mail alerts. To eliminate geographical, economic, or temporal barriers to participation, focus groups and forums were held in a variety of settings across the District of Columbia, including during evening Parent Teacher Association (PTA) meetings at schools and in neighborhood association meetings. This community-based approach resulted in transparent public forums in local settings that captured the ideas and concerns of hundreds of stakeholders who otherwise might not have had an opportunity to participate.

Information regarding the ESEA flexibility application was also made available to the public through a number of media outlets, including the DC OSSE website (accessed by more than 700 unique users), press releases, Facebook and other social networking sites (600+ tweets on Twitter), e-mail blasts, blogging, print media, public service announcements on the District of Columbia's public access channel, and extended open house and office hours. The DC OSSE newsletters published to address the ESEA flexibility option were widely distributed to more than 2,200 recipients. Stakeholders could participate by phone, through written or electronic mail, by webinar, by teleconference, and/or during in-person meetings. More than 55 meetings, town halls, and focus groups were held with stakeholders to discuss reforms related to the ESEA flexibility request. An open comment period on the resulting draft application began on January 18, 2012 and lasted until February 14, 2012 and again on May 23, 2012 through May 29, 2012 for the revised application. In addition, the DC OSSE provided further transparency by briefing the State Board of Education at its televised monthly public meeting on both the initial draft proposal and revisions suggested from these public feedback sessions.

The strategy of holding focus groups representing unique stakeholder communities produced critical feedback. Participants received an overview of the ESEA flexibility option and were advised that focus group results would be used to inform the application process. To facilitate and guide discussion, the DC OSSE facilitators asked open-ended questions that became increasingly specific. Participants were encouraged to share opinions, concerns, priorities, and perspectives relevant to the group and to the four principles of ESEA flexibility. Discussions addressed how proposed reforms will change the future of public education in the District of Columbia. Finally, participants were told how they could provide further input via e-mail, phone, or in person.

These outreach efforts resulted in significant, meaningful input from a diverse group of education stakeholders from across the District of Columbia. In the course of developing this application, the DC OSSE worked collaboratively with elected bodies, including the State Board of Education, the Council of the District of Columbia, and Advisory Neighborhood Commissions to solicit and encourage public input. Efforts to engage stakeholders and garner robust

discussion regarding the proposed plan continued until June 7, 2012. A summary of the critical feedback received from District of Columbia education stakeholders is described below.

#### PRINCIPLE 1: COLLEGE- AND CAREER-READY EXPECTATIONS FOR ALL STUDENTS

Stakeholders supported this outcomes-based principle across groups and emphasized the importance of including these expectations at the elementary level. The need for reporting, resources, and supports to address the dropout problem, attendance, and college preparation from preschool through graduation was expressed by several stakeholders, who also mentioned a desire for data that provide information regarding the extent to which students will be nationally and internationally competitive. Parents encouraged the DC OSSE to empower parents by providing teaching and training from pre-kindergarten through graduation. Several stakeholders stressed the importance of a well-rounded education that includes universal music education, before- and after-school services in high-need schools, equitable opportunities (e.g., gifted and talented programs) in all eight wards, and greater emphasis on physical education. There was also concern about the lack of support and resources for high-quality science education.

## PRINCIPLE 2: STATE-DEVELOPED DIFFERENTIATED RECOGNITION, ACCOUNTABILITY, AND SUPPORT

Focus groups generally agreed that current AYP targets had become unreachable and were no longer meaningful. Informal polls of multiple groups revealed a strong preference for setting annual targets to reduce achievement gaps by half within six years, with special provisions for students with special needs or who are ELLs. Participants advocated the development and implementation of accountability measures that reflect inequities related to unique challenges, school-level funding, school supports, and other resources at each public school. Stakeholders strongly encouraged leveraging existing reporting systems to create comparable information for parents and community stakeholders without placing undue reporting burdens on LEAs. Several parents and community advocates asked that the accountability plan address the need to provide stakeholders with transparent, meaningful, and comparable data for all LEAs. Although some stakeholders preferred an accountability system that does not extend beyond federally mandated elements, an equal number felt that items that reflect the capacity of District of Columbia students to be nationally and internationally competitive (e.g., writing, technology, etc.) should be included in the accountability plan. Parent and community representatives urged the inclusion of information regarding the distribution and availability of supports and resources for schools that would not be identified as priority or focus schools. Community advocates strongly expressed concern about how the District of Columbia could ensure that resources reached the neediest schools once federal funds were disbursed to LEAs.

#### PRINCIPLE 3: SUPPORTING EFFECTIVE INSTRUCTION AND LEADERSHIP

Several groups felt that tremendous focus had been placed on hiring teachers with subject area

expertise, while little attention had been given to the unique needs of a high poverty urban district and the skills that teachers need to succeed in these environments. Partnering with universities and LEAs to develop bachelors of education programs that prepare new teachers to succeed in a high poverty urban environment was suggested as one way the District of Columbia could support effective instruction. This effort is currently being undertaken by the University of the District of Columbia, which recently launched an urban teachers' residency program. There are also three teacher residency programs that the DC OSSE is supporting with Race to the Top funding. These programs are led by the following high performing charter LEAs working with four other charter LEAs in a consortium: KIPP and E.L. Haynes Public Charter School, Capital City Public Charter School, and Cesar Chavez Public Charter Schools. There was a call for better data on factors known to affect school effectiveness, such as truancy and teacher retention. As noted above, the groups also emphasized the importance of developing strong leaders.

#### PRINCIPLE 4: REDUCING DUPLICATION AND UNNECESSARY BURDEN

In considering differentiated measures of accountability, stakeholders asked for diligence in ensuring that duplicative and burdensome reporting requirements that have little or no impact on student outcomes be avoided. Although most supported the inclusion of a growth measure, some stakeholders did not want to see new measures added to the system because of the implied burden on LEAs. Most groups felt strongly that the ESEA flexibility request should leverage the two existing systems of performance (DCPS's School Scorecard and the PCSB's Performance Management Framework) while working to address parent calls for comparable data across the public school system. Additionally, as noted previously, there were concerns about developing non-academic measures and the potential burden on LEAs to develop new data collection and reporting strategies. Stakeholders asked that the DC OSSE data system be used to reduce the administrative burden on LEAs in capturing information for students who did not complete the formal transfer process but have transferred to other District of Columbia, Maryland, or Virginia schools.

#### Summary

Efforts to develop a high-quality and comprehensive ESEA flexibility request and ensure successful implementation once approved by the U.S. Department of Education (ED) necessitated an aggressive community and stakeholder engagement strategy. Outreach efforts led to energetic and creative discussions regarding all four principles. In developing the final application, the DC OSSE staff drew on this feedback to ensure that that the District of Columbia's education plan as articulated in this application included strategies that address the challenges identified by a wide array of stakeholders.

In general, parents and other community-based stakeholders expressed support for many of the proposed elements of the ESEA flexibility request while stressing the importance of continuing and regular communication between the DC OSSE and District of Columbia stakeholders. Several stakeholders requested clear statements about objectives, outcomes, timelines, responsible agencies, and staff. Continuing communication and collaboration were seen as a precursor to establishing trust and partnership with stakeholders, who spoke of the struggle to maintain ties with a system that has been restructured more than once in a short period. There was a call for greater clarity regarding the DC OSSE's role in monitoring and enforcing the implementation of federal requirements at local schools.

Outreach efforts also reaffirmed or resulted in partnerships that will be nurtured beyond the submission of the ESEA flexibility request. This is in keeping with the DC OSSE's vision of an educational system that recognizes the vital role of parents and community members as partners in achieving excellent outcomes for all students. The ESEA flexibility request plan represents a fresh opportunity for parents, students, teachers, schools, the DC OSSE, LEAs, community and business groups, and other District stakeholders to work collaboratively to reassess, redefine, and redress existing barriers. That information now will be used to ensure that all components of the District of Columbia's education system, including standards, assessments, and accountability, are aligned so that the District of Columbia's public schools serve as pipelines for preparing internationally competitive college- and career-ready adults.

#### **EVALUATION**

The Department encourages an SEA that receives approval to implement the flexibility to collaborate with the Department to evaluate at least one program, practice, or strategy the SEA or its LEAs implement under principle 1, 2, or 3. Upon receipt of approval of the flexibility, an interested SEA will need to nominate for evaluation a program, practice, or strategy the SEA or its LEAs will implement under principles 1, 2, or 3. The Department will work with the SEA to determine the feasibility and design of the evaluation and, if it is determined to be feasible and appropriate, will fund and conduct the evaluation in partnership with the SEA, ensuring that the implementation of the chosen program, practice, or strategy is consistent with the evaluation design.

X Check here if you are interested in collaborating with the Department in this evaluation, if your request for the flexibility is approved.

#### OVERVIEW OF SEA'S REQUEST FOR THE ESEA FLEXIBILITY

Provide an overview (about 500 words) of the SEA's request for the flexibility that:

- 1. explains the SEA's comprehensive approach to implement the waivers and principles and describes the SEA's strategy to ensure this approach is coherent within and across the principles; and
- 2. describes how the implementation of the waivers and principles will enhance the SEA's and its LEAs' ability to increase the quality of instruction for students and improve student

achievement.

In 2001, the passage of No Child Left Behind (NCLB) was a watershed moment for education in the United States. For the first time, SEAs were required to develop standards and assessments to measure student proficiency, enforce a system of accountability for schools, measure performance based on subgroups of students, identify underperforming schools, and implement prescribed interventions in those underperforming schools.

While the core tenets of NCLB are still relevant and important, the "one size fits all" approach did not effectively meet the needs of students in such a diverse and complex educational landscape as is found in the District. To meet the law's key requirement of having all students proficient in English/Language Arts and mathematics by 2014, the DC OSSE set proficiency targets between 70 percent and 74 percent in 2011. Only 25 of 187 schools met AYP benchmarks in both English/Language Arts and math. Of those 25 schools, over half made AYP due to the safe harbor provision that gave credit to schools able to reduce by 10 percent the number of students not meeting proficiency targets. Current NCLB accountability requirements do not account for schools making great strides in student growth "below the bar" or for demonstrating progress in other indicators that measure college- and career-readiness—and that admissions officers and employers value. Moreover, the prescribed interventions have not resulted in significant improvement in student outcomes.

The DC OSSE respects and supports the original intent of the federal law and wants to build upon it so that the DC OSSE can more effectively measure school success. As with NCLB, the DC OSSE expects 100 percent of its students will reach proficiency in the CCSS. In the proposed new accountability system, the DC OSSE now also expects that 100 percent of the District of Columbia's students will show growth each year.

#### The DC OSSE Approach

The DC OSSE believes that students come first, and what matters most is what happens in the classroom. The DC OSSE also believes that the teachers and school leaders are best qualified to affect student learning. By removing barriers to education and providing the necessary support to maximize student learning, school leaders and teachers, who are best qualified to provide solutions, can improve student outcomes. That is the fundamental premise behind this proposed action plan.

Flexibility from certain provisions of the ESEA will revitalize this current accountability system and set higher standards and expectations for teaching and learning. The improved accountability system will be based on a system of classification that will allow the DC OSSE, LEAs, and other education partners to target rewards and support based on academic achievement and needs. This improved accountability system will focus on creating incentives for continuous and sustainable improvement and supporting LEAs and schools that need assistance. LEAs and schools will have the flexibility to use federal funds to tailor programs and interventions, thus ensuring greater success in teacher and leader effectiveness and

student outcomes.

#### **Recent Accomplishments**

Over the last four years, the DC OSSE has demonstrated improvements in education and compliance with federal requirements. In several education areas, the DC OSSE has become a national leader in education in comparison to other states and urban centers. Last year, the District of Columbia led the nation in pre-kindergarten enrollment and ranked third nationally for child care center requirements and oversight. The District of Columbia also led the nation in providing school breakfast to children from low-income areas during the 2010–11 school year, increasing school breakfast participation for District public and charter school students by 35 percent and allowing Washington DC's national ranking to jump from 20<sup>th</sup> to 1<sup>st</sup> in one year.

The DC OSSE is the second SEA in the nation to align its English language arts (ELA) state assessments to college- and career-ready standards in its efforts to transition and implement the CCSS, with mathematics to be aligned in 2013. LEAs and schools will be able to tailor instruction and supports using student assessment results aligned to the CCSS.

Based on current improvements, the DC OSSE is seeking to exit federal High Risk status. Over the past year, the DC OSSE has worked diligently to resolve outstanding federal compliance issues. To date, the DC OSSE has addressed all 349 findings and has submitted the past three quarterly reports to the ED with zero open items.

Finally, the DC OSSE has made significant improvements in compliance with the Individuals with Disabilities Education Act (IDEA). While the District has historically been characterized by noncompliance with IDEA, since the creation of the DC OSSE, the District has demonstrated accelerated improvement in key areas of IDEA performance. In 2011, the DC OSSE was released from the Blackman portion of the long-standing Blackman Jones Consent Decree as a result of establishing a high-functioning State Hearing Office and meeting the numerical benchmark of 90 percent timely issuance of hearing officer determinations over 12 months.

In addition, the DC OSSE has made significant gains on key IDEA compliance indicators. Specifically, the DC OSSE is pleased to report the following current data trends:

- 94 percent timeliness rate for initial evaluations and placements;
- 89 percent timeliness rate for reevaluations; and
- 95 percent timeliness rate for transition from Part C to Part B.

These results are the product of the DC OSSE's efforts to implement a robust special education monitoring framework, create key IDEA policies and guidance, develop accurate special education data systems, and provide ongoing training and technical assistance to improve practice and outcomes for students with disabilities. To date, the DC OSSE has also met 100 percent of the 34 court-ordered metrics for transportation of students with disabilities.

#### The District of Columbia's Future Work

Politically, the District of Columbia is unique. Its size, education governance, and reform structures enable aggressive change at the state level that is able to reach individual schools, classrooms, and students with great speed and impact. Roughly 78,469 students attend just over 220 schools, with 90 percent of enrollment represented by 30 of the 54 LEAs that have committed to RTTT.

The implementation and sustainability of the principles required in the ESEA flexibility request are underway as part of RTTT. In June 2010, the District of Columbia adopted the CCSS. This year, the state assessment—the District of Columbia Comprehensive Assessment System (DC CAS)—will be aligned to the CCSS in ELA, with the mathematics assessment being aligned for the 2013 test administration. The DC OSSE is also providing RTTT funding to the DCPS in its school turnaround work, applying one of four turnaround models to the persistently lowest-achieving five percent of schools as well as the broader lowest-achieving 20 percent of schools. As part of the RTTT grant, the DC OSSE plans to increase SEA capacity and provide additional support to the lowest-achieving 20 percent of schools through a newly formed Innovation and Improvement team within the RTTT department.

This year, teacher and leader evaluation systems will also be implemented in RTTT-participating schools. To achieve this outcome, the DC OSSE worked in partnership with various task forces consisting of school representatives and 1) established statewide guidelines and requirements for teacher and leader evaluation systems for schools participating in RTTT, 2) adopted a teacher value-added model to identify levels of teacher effectiveness, and 3) developed an innovative statewide growth model currently being used by both charter and traditional public schools to compare schools' ability to improve student performance.

To increase the quality of instruction and improve student achievement under this ESEA flexibility request, the DC OSSE will concurrently establish a new set of statewide guidelines for LEA and school evaluation and a support system. The DC OSSE will build on the requirements already developed as part of RTTT to make sure all new evaluation systems meet federal standards. RTTT-participating schools with evaluation systems already underway will have an opportunity to strengthen them to meet the new statewide guidelines while non-RTTT schools can start anew.

At the same time, additional effort will be put into providing support, training, and technical assistance around job-embedded professional development and exemplars of best practice as well as aligning state assessments and teacher/leader evaluation systems with the CCSS. This work, described throughout this document will be carried out by the Division of Specialized Education Training and Technical Assistance unit within the Division of Specialized Education in coordination with the Department of Standards, Assessment and Accountability, which is part of the Division of Elementary and Secondary Education.

Pursuing ESEA flexibility is the right approach for education in the District of Columbia. Flexibility will provide the opportunity to increase proficiency, close achievement gaps, reward schools, and support LEAs and schools to assure continuous, sustainable improvement and improved student outcomes. The request for flexibility in certain ESEA provisions will free up both time and money so that school communities can focus on their unique needs and provide information to help parents make better school choices.

# PRINCIPLE 1: COLLEGE- AND CAREER-READY EXPECTATIONS FOR ALL STUDENTS

#### 1.A ADOPT COLLEGE- AND CAREER-READY STANDARDS

Select the option that pertains to the SEA and provide evidence corresponding to the option selected.

#### Option A

- The State has adopted college- and careerready standards in at least reading /language arts and mathematics that are common to a significant number of States, consistent with part (1) of the definition of college- and career-ready standards.
  - i. Attach evidence that the State has adopted the standards, consistent with the State's standards adoption process. (Attachment 4)

#### Option B

- The State has adopted college- and career-ready standards in at least reading/language arts and mathematics that have been approved and certified by a State network of institutions of higher education (IHEs), consistent with part (2) of the definition of college- and career-ready standards.
- i. Attach evidence that the State has adopted the standards, consistent with the State's standards adoption process. (Attachment 4)
- ii. Attach a copy of the memorandum of understanding or letter from a State network of IHEs certifying that students who meet these standards will not need remedial coursework at the post-secondary level. (Attachment 5)

#### 1.B Transition to College- and Career-Ready Standards

Provide the SEA's plan to transition to and implement no later than the 2013–2014 school year college- and career-ready standards statewide in at least reading/language arts and mathematics for all students and schools and include an explanation of how this transition plan is likely to lead to all students, including English Learners, students with disabilities, and low-achieving students, gaining access to and learning content aligned with such standards. The Department encourages an SEA to include in its plan activities related to each of the italicized questions in the corresponding section of

the document titled ESEA Flexibility Review Guidance, or to explain why one or more of those activities is not necessary to its plan.

In 2010, the DC OSSE adopted CCSS and has subsequently expanded its efforts to align statewide assessments and create high quality professional development to assist in the transition of college- and career-ready standards in classroom instruction. This puts the DC OSSE is in a unique position to use the CCSS to launch the next level of reform for all students in the District of Columbia, both in traditional public schools and those served by public charter schools. This governance structure in combination with the autonomy of charter LEAs creates an opportunity for the District of Columbia to serve as a model of school choice while maintaining the quality and rigor of instruction that the CCSS demand.

The DC OSSE's ultimate goal for the adoption of the CCSS is a District-wide understanding on a deep, internalized, and instructional level that benefits all learners by preparing them to succeed in college and careers. This aligns with the DC OSSE's belief that students come first and what matters most is what is happening in the classroom. The DC OSSE has the great opportunity to have a positive, direct impact on all teachers through state-level support and professional development. Also, the District of Columbia's size allows it to comprehensively implement the standards sooner than most states and begin the alignment of the statewide assessment to the CCSS.

Already, students have reaped benefits from the District of Columbia's commitment to the CCSS implementation. By removing barriers and providing the necessary supports to teachers, including holding information and professional development sessions for instructional coaches and principals, students began receiving instruction aligned to the CCSS at the beginning of School Year 2011–12, which will improve student outcomes now and in the future. At this point, the DC OSSE has adopted David Conley's definition of college- and career-readiness as "the level of preparation a student needs in order to enroll and succeed—without remediation—in a credit bearing course at a postsecondary institution that offers a baccalaureate degree or transfer to a baccalaureate program, or in a high-quality certificate program that enables students to enter a career pathway with potential future advancement."

Public engagement has been a crucial part of the entire CCSS adoption process. Stakeholders, including educators and national experts, were invited from the very beginning to review the standards and provide the DC OSSE with guidance on adoption. The DC State Board of Education held numerous public meetings, and several members attended Gates Foundation-sponsored CCSS study sessions with their National Association of State Boards of Education peers. LEA and school leaders were consulted on the implementation plan and transition to the assessment. At each decision point throughout the process, the DC OSSE turned to the District of Columbia's education community for input and guidance.

The DC OSSE's vision is to ensure all students graduate college- and career-ready. The CCSS focuses the District's efforts to realize that vision by better preparing all students to

participate fully in today's global, Information Age economy.

**ESEA Flexibility Guidance Question** - Does the SEA intend to analyze the extent of alignment between the State's current content standards and the college- and career-ready standards to determine similarities and differences between those two sets of standards? If so, will the results be used to inform the transition to college- and career-ready standards?

The DC OSSE began the analysis of alignment starting in 2009, adopted college- and career-ready CCSS in 2010, and is now focused on ensuring effective transition of CCSS into classroom instruction.

#### **Adoption Process**

Directly after the National Governors Association's Center for Best Practices and Council of Chief State School Officers released the draft of college- and career-readiness standards on September 21, 2009, the District of Columbia proactively began the process of adopting the CCSS. Communication with stakeholders began immediately.

On October 1, 2009, the DC OSSE released a memo inviting public comment on both the ELA and mathematics standards. Two public surveys were designed and made available to stakeholders via the Internet, with a request for feedback by October 15, 2009. A joint public hearing of the DC State Board of Education and the DC OSSE was held on October 7, 2009 to elicit public comment from the community.

Soon after the initial period for public comment, a joint letter was issued from former State Superintendent Kerri Briggs and former State Board of Education President Lisa Raymond to Gene Wilhoit, Executive Director of Council of Chief State School Officers (CCSSO) on October 21, 2009, indicating the continued support of both the DC OSSE and the State Board of Education for the common standards.

Once the newly drafted standards for kindergarten through grade 12 were made available to SEAs in March 2010, the DC OSSE staff created a comprehensive crosswalk of the District of Columbia's existing content standards with the proposed draft standards. The crosswalk compared the alignment of the CCSS with the District of Columbia's current standards to identify content gaps. The DC OSSE staff brought in over 50 stakeholders to review the crosswalk and collect feedback. The stakeholders included school leaders, instructional coaches, educators (including science and social studies teachers), parents, members of the business community, higher education faculty, and elected officials. Several public meetings were held to discuss the new standards, the changes those standards would bring, and to gather feedback on whether the new standards should be adopted.

The combined feedback was used to propose the adoption of the CCSS to the State Board of Education, which it approved on July 21, 2010. Then the more difficult job of implementation began.

#### **Implementation Plan**

Since June 2011, support has been provided to educators and administrators through statewide professional development with a goal to assist them in moving to the CCSS. At the same time, the DC OSSE has been conducting outreach to various stakeholders to solicit input on the process as well as the goals. Between the summer and the fall of last year, a number of activities have taken place, including the release of a blueprint that reinforces where District of Columbia's standards are strong and where new standards will strengthen the system and the administration of a survey identifying students' and educators' needs in terms of support and professional development.

Beginning with the 2012 state assessment system in English/Language Arts and composition, the DC CAS has been aligned to the CCSS. Mathematics instruction will transition to the CCSS in 2012–13. Currently, mathematics instruction focuses on priority standards—those current District of Columbia mathematics standards that will most prepare students to be successful in CCSS. These standards were identified in consultation with Student Achievement Partners and are indicated on the 2012 DC CAS mathematics blueprint published in June 2011. In conjunction with the priority standards, teachers are encouraged to incorporate the Standards for Mathematical Practice into instruction. These practices are also included on the 2012 DC CAS blueprint.

Following is a summary of the District of Columbia's plan for the adoption of the CCSS, as illustrated by a list of key milestones and the corresponding goals the DC OSSE aims to achieve. Please see the appendix for the detailed plan document:

- **Starting in June 2011—Statewide CCSS Professional Development**: Supports educators with instructional shifts required by the CCSS.
- **Starting in June 2011—Community Outreach**: Involves all stakeholders to have a voice and mutually benefit from the District of Columbia's goal and vision.
- June 2011—DC CAS Aligned to Common Core—Blueprint Released: Clarifies strength of the District of Columbia's standards and supports transition to new standards.
- July 2011—Crosswalk English/Language Arts Standards to Special Education (SPED)
   Entry Points: Assists SPED educators with transition and alignment of the District of Columbia's standards to the CCSS.
- August 2011—Conduct Professional Development Needs Survey: Identifies and documents student and educator needs.
- August 2011—Distribute Printed CCSS in Mathematics and ELA: Increases awareness of the CCSS to all stakeholders.
- Starting in November 2011—Develop New Composition Prompts Aligned to the CCSS and Offer Professional Development on the Transition: Aligns writing assessment to the CCSS and supports educators in transition to expectations of the CCSS.
- Starting in February 2012—Review Graduation Requirements for Math: Ensures the District of Columbia's students are prepared for college and careers.
- Starting in February 2012—Publish Historical Writing Data: Documents growth per AMOs.
- Starting in February 2012—Conduct Gap Analysis: Provides instructional and curricular

feedback.

- May 2012—Created State Team to Review Draft of Next Generation Science Standards (NGSS): Assessed current status of science to be able to provide educators with the best support to improve student learning.
- June 2012—Create Transition Units in Math: Supports educators in CCSS transition.
- June 2012—Distribute PARCC/SBAC Technology Survey: Assesses technology resources in preparation for PARCC assessment.
- July 2012—Transition Special Education Data System (SEDS) to Align to the CCSS:
   Supports SPED educators and ensures individualized education plan (IEP) goals are aligned with the CCSS.
- July 2012—Analyze Composition Data and Provide Additional Professional Development: Educators will be better prepared to teach writing; students will be prepared to meet college- and career-ready writing demands.
- **July 2012—Analyze Science Data**: Informs blueprint decisions and message to stakeholders.
- July 2012—Engage Stakeholders on Science Blueprint Decisions: Educators will understand the alignment of the assessment to science standards.
- **Starting in July 2012—Professional Development for Science**: Educators will receive tools to improve integrated science instruction.
- Starting in July-August 2012—CCSS Interactive Website launched: Creates a forum for District of Columbia-based Community of Learning around "real world" CCSS implementation.
- Starting in July–August 2012—CCSS Assessment Item Development: Integrates core knowledge of the CCSS into assessments.
- July-August 2012—Common Core Parent Institute: Increases awareness of the CCSS and alignment with home and school expectations.
- July–August 2012—Summer Workshop for 21st Century Parents and After-School Providers: Increases awareness of the CCSS and alignment with home, after-school, and school expectations.
- June 2013—Include DC CAS composition in Accountability Plan: By including composition, the District of Columbia will signal CCSS driven instructional shifts in writing, thereby encouraging high-caliber writing instruction.
- July 2014—DC CAS Science included in Accountability Plan: By including science, the DC OSSE will broaden the curriculum and promote scientific and critical thinking.

#### **Timeline for Implementation**

After the adoption of college- and career-ready standards, the DC OSSE collaborated with all LEAs to move toward implementation. In a joint decision by the DCPS and other charter LEAs, it was decided that the District of Columbia would target an aggressive implementation timeline, starting with the 2011–12 school year. Beginning in 2011–12, instruction has focused on the CCSS for all students, particularly for ELLs and students with disabilities in ELA and mathematics in grades K through 2. For grades 3 through 12, ELA instruction would focus

on the CCSS with a transition to informational text and writing to a text.

This aggressive timeline for implementation is critical to student success in the District of Columbia because it will begin to prepare them for the skills and knowledge required by the CCSS and lay the foundation for success on the PARCC assessment in 2014–15.

The timeline for DC CAS alignment to the CCSS appears in Table 1.B.i.

Table 1.B.i. Timeline for DC CAS Alignment to the CCSS

School Years	Instruction	Assessment
2011–12	K–12 Mathematics(aligned to the CCSS)	English/Language Arts: 3–8, 10
		Math: 3–8, 10—Priority Standards
	K–12 ELA (aligned to the CCSS)	Composition: 4, 7, 10
	K-12 Mathematics(DC Priority Standards)	Optional Grades 2 and 9: English/Language Arts and Math
2012–13	K-12 ELA (aligned to the CCSS)	English/Language Arts: 3–8, 10
	K–12 Mathematics (aligned to the CCSS)	Math: 3–8, 10
		Composition: 4, 7, 10
		Optional Grades 2 and 9: English/Language Arts and Math
2013–14	K-12 ELA (aligned to the CCSS)	English/Language Arts: 3–8, 10
	K–12 Mathematics (aligned to the CCSS)	Math: 3–8, 10
		Composition: 4, 7, 10
		Optional Grades 2 and 9: English/Language Arts and Math
2014–15	K-12 ELA (aligned to the CCSS)	PARCC Assessment
	K–12 Mathematics (aligned to the CCSS)	

**ESEA Flexibility Guidance Question** - Does the SEA propose to develop and disseminate high-quality instructional materials aligned with the new standards? If so, are the instructional materials designed (or will they be designed) to support the teaching and learning of all students, including English Learners, students with disabilities, and low-achieving students?

The DC OSSE has begun developing and disseminating high quality instructional materials aligned to CCSS, primarily as part of its RTTT initiatives.

Each LEA develops its own curriculum with support and evaluation by the DC OSSE on a

request basis only. This is primarily because the District's charter law (SRA) grants charter schools exclusive control over their instructional methods. However, since September 2011, the DC OSSE has provided professional development and exemplar lessons as resources to inform curriculum development at the LEA level.

Additional information on effective teaching and learning along with high quality instructional materials is available as part of the Professional Learning Communities of Effectiveness (PLaCEs) grant through RTTT, which provides funds to LEAs on a competitive basis to develop exemplar lessons aligned to the CCSS. The Transforming Instruction through Lesson Study (TITLeS) project provides teachers with the opportunity to work with their peers across the District to develop expertise in delivering exceptional lessons based on the CCSS. This professional learning community has created an online library of 50 CCSS video lessons per grade in both mathematics and English/Language Arts for grades 3 through 9 to support every teacher in the adoption of the CCSS, regardless of participation in RTTT. To date, 350 videos have been created with another 40 videos to be completed by the end of the school year. Additionally, the DC OSSE will look to curate exemplar lessons already developed and used by other states.

**ESEA Flexibility Guidance Question** - Does the SEA intend to conduct outreach on and dissemination of the college- and career-ready standards? If so, does the SEA's plan reach the appropriate stakeholders, including educators, administrators, families, and IHEs? Is it likely that the plan will result in all stakeholders increasing their awareness of the State's college- and career-ready standards?

The DC OSSE has and continues to conduct outreach and dissemination of CCSS to reach various stakeholders and increase awareness of the college and career ready CCSS.

#### **Outreach and Dissemination**

Outreach to stakeholders was the first action step in the implementation process. Because the District of Columbia has varying governing structures, the DC OSSE knew that for implementation to be successful its outreach had to be wide and deep and that much guidance and direction would be needed. To do so, the DC OSSE is leveraging all partnerships to be sure stakeholders, especially parents and teachers, have a full understanding of the shifts to the CCSS so that students will receive the necessary skills.

As a governing state of PARCC, the District of Columbia is prepared to provide the necessary guidance and direction to assist LEAs in preparing students for success in college and in the workforce. Additionally, the DC OSSE's continuing partnerships with the University of the District of Columbia, Achieve, the American Diploma Project (ADP), the CCSSO, and the National Center and State Collaborative (NCSC) provide guidance and information to support this transition to the CCSS and assessments.

In addition to these partnerships, the DC OSSE has accomplished the following:

 The original crosswalk of the District of Columbia's standards to the CCSS was posted on the DC OSSE website for teachers to use in their instructional planning. The DC OSSE then invited teachers to complete this work using the Achieve online tool and sent the analysis to a third party for the next iteration. The final version was reviewed and approved by selected teachers in the District of Columbia. This crosswalk was used to drive the blueprint for the 2012 DC CAS assessment.

- In June 2011, the 2012 DC CAS blueprint with the CCSS alignment was distributed to all LEAs and posted on the DC OSSE website.
- In August 2011, each teacher for mathematics and/or ELA in the District of Columbia received a printed copy of the standards. These standards were sent to each school site where each building leader distributed them to educators.
- The DC OSSE distributed printed PTA guides in English and Spanish to schools for each student to have a brochure introducing the CCSS to take home to parents.
   These were created for ELA and mathematics by grade and demonstrate to parents the importance of this shift and what they can expect in the classroom with the new standards.
- The DC OSSE held meetings for LEA leaders and educators to explain the shift to the CCSS and how this will translate in the classroom. These meetings discussed the changes to the assessment, changes in instruction, and what these changes look like in the classroom. Several experts spoke at these meetings, including David Coleman, one of the writers of the CCSS.
- Through RTTT, the DC OSSE created a Common Core Task Force with members representing over 20 of 30 participating LEAs. This task force helped to drive decision making around the implementation plan and became the CCSS experts for their LEAs to deliver updates and information. This Task Force was also asked to create a statewide message around the CCSS and to identify the shifts in instruction.
- The DC OSSE will be working with a contractor to create an interactive website with professional development units, sample test items aligned to the CCSS, information about the PARCC assessment, curriculum guidance, sample lesson plans, exemplar teaching units, student work, and teacher-created videos. A Request for Application (RFA) was submitted to the Office of Contracts and Procurement (OCP) for processing with the award tentatively scheduled to be determined by summer 2012. The DC OSSE will maintain control of this site to ensure high-quality materials aligned to the standards are posted.
- The DC OSSE sends out monthly newsletters and regular Twitter updates and has plans for future public meetings.
- The District of Columbia is currently planning an instructional and curriculum

summit for summer 2012 that will further support teachers in understanding the essential shifts in practice, curriculum, and assessment needed for full CCSS implementation. This summit will also bring together educators from all public schools to collaborate and share best practices for evaluating and developing curriculum and creating exemplar materials.

The DC OSSE is collaborating with the University of the District of Columbia to
examine the impact of the CCSS on K-12 instruction in preparation for PARCC. The
goal is that students who graduate from an LEA in the District of Columbia are
college- and career-ready and will not be required to enroll in developmental or
remedial courses.

**ESEA Flexibility Guidance Question** - Does the SEA intend to analyze the learning and accommodation factors necessary to ensure that students with disabilities will have the opportunity to achieve to the college- and career-ready standards? If so, will the results be used to support students with disabilities in accessing the college- and career-ready standards on the same schedule as all students?

The DC OSSE has analyzed the learning and accommodation factors necessary to ensure students with disabilities have the opportunity to achieve CCSS including using results to facilitate accessibility at the same schedule as all students.

The DC OSSE realizes the challenges implementation of the CCSS will present to special populations of students. The CCSS are for all students and implementation requires making the standards accessible to all students.

To support students with disabilities, the DC OSSE is committed to high quality professional development of special education teachers. As part of the DC OSSE's CORE professional development series offered by the Training and Technical Assistance Division, the DC OSSE has engaged in a comprehensive professional development model to support access to the CCSS for students with disabilities and to ensure that instruction and assessment for this population is rigorous and relevant. Professional development work includes collaboration with nationally recognized experts on differentiation and curriculum mapping. In addition, the DC OSSE is using RTTT funds to conduct a special education quality review project, which will result in a self-assessment tool for schools and LEAs to use to assess their practices against key indicators of quality for special education practices and identify effective interventions to accelerate progress. Concurrently, the DC OSSE is updating its Special Education Data System (SEDS) to ensure that Individualized Education Plan (IEP) goals are aligned with the CCSS and are standards driven.

At the operational level, the DC OSSE will continue to implement a number of key strategies to help LEAs ensure that students with disabilities are well positioned for a successful post-secondary transition to career and college. The DC OSSE continues to conduct quarterly monitoring of secondary transition requirements as required by the ED's Office of Special Education Programs. The DC OSSE's review of a sample of 100 IEPs for required secondary transition content is followed by LEA notification of the findings of each review via written

reports. These reports provide written notification to LEAs to correct identified noncompliance as soon as possible and no later than one year from identification.

In collaboration with the Division of Elementary and Secondary Education, the Division of Specialized Education has created a comprehensive strategic core professional development plan to support teachers with the implementation of the CCSS. District of Columbia LEAs received professional development trainings on effective IEP goal writing using the CCSS, authentic performance tasks, differentiated instruction, common formative assessments, and response to intervention tiered instruction to transition students from the District of Columbia's standards-based curriculum and instruction to the new CCSS to ensure that all students' academic needs are addressed.

To support teachers and leaders, the DC OSSE provides comprehensive training programs and continuous support through leadership of a State Secondary Transition Community of Practice (SSTCoP). Specifically, the DC OSSE has implemented a cohort training model with a local institute of higher education, George Washington University, to provide turnkey training at a local high school through a series of sessions and workshops throughout the year. This work will be expanded upon in the coming year. Under the leadership of the Division of Specialized Education's Director of Training and Technical Assistance, the SSTCoP meets monthly to implement a state plan that ensures cross-system support for students with disabilities transitioning from high school into adulthood. In collaboration with the SSTCoP, the DC OSSE has built a dedicated state secondary transition webpage (<a href="http://www.DC">http://www.DC</a> OSSEsecondarytransition.org/) for the District of Columbia where it publishes key information and tools for all education stakeholders, including parents and students.

The DC OSSE continues to strengthen partnerships with the Department on Disability Services and in particular the Rehabilitative Services Administration as it implements its agreement on shared obligations related to supporting the successful transition of secondary students with disabilities.

Finally, the DC OSSE's successful enhancement of the statewide special education data system, SEDS, in October 2011 included key updates to its secondary transition section. These updates encourage best practices, improve compliance, and support better student outcomes.

**ESEA Flexibility Guidance Question** - Does the SEA intend to analyze the factors that need to be addressed in preparing teachers of students with disabilities participating in a State's alternate assessment based on modified academic achievement standards (AA-MAAS) in order to ensure these students can participate in the assessments that will be aligned with college and career-ready standards?

The DC OSSE has and will continue to analyze the factors needing to be addressed to prepare teachers of students with disabilities participating in the alternate assessment with the goal of successfully preparing these students for participation in assessments aligned to CCSS.

For special education students in the 1 percent group (students taking the DC CAS Alternate test), it is most important that current entry points are aligned to the CCSS so that teachers

can differentiate instruction according to an individual student's starting point and allow students to set challenging but achievable academic goals. These entry points are used to guide the evidence-based portfolio assessment the DC OSSE uses for these students. The DC OSSE has currently aligned the DC CAS Alt Entry Points to the CCSS for ELA in preparation for this year's administration.

The DC OSSE has joined the assessment consortium with the NCSC and is a member of the Workgroup One Community of Practice. Through this partnership, the DC OSSE will continue to develop performance-level descriptors, claims, focal knowledge, skills, and abilities for mathematics to provide information and guidance about the CCSS. The goal of NCSC is to ensure that students with significant cognitive disabilities achieve higher academic outcomes to prepare them for post-secondary options. The DC OSSE believes in this goal and is excited to be involved with this work.

Once New Century Learning Consortiums (NCLC) releases the Learning Progressions, the DC OSSE will work to adopt these progressions; it also plans to facilitate teacher and educator professional development that will show IEP teams how to link curriculum and intervention resources to ensure standards progression throughout the school year for all students. Additionally, through this consortium, the DC OSSE is examining how the definition of college- and career-readiness applies to special-needs populations.

The District of Columbia currently has a Learning Progressions Community of Practice (LPCoP) consisting of approximately 20 individuals. They include general and special education teachers as well as technical assistance providers to ensure that curricular, instructional, and professional development modules developed by NCSC are practical and feasible. The LPCoP receives training on the CCSS, the relationship between content and achievement standards, curriculum, assessment, and universal access to the general curriculum. The LPCoP will implement model curricula and help to refine and clarify materials and resources.

Finally, SEDS will be upgraded to align with the CCSS and Learning Progressions. SEDS will contain a drop-down menu listing the CCSS to inform IEP writers. This functionality will allow educators to use the database to track IDEA compliance, develop IEP goals aligned with the CCSS, and monitor student progress toward those goals. The DC OSSE will provide training and support to all LEAs throughout this process, with this system ready for School Year 2012–13.

**ESEA Flexibility Guidance Question** - Does the SEA intend to analyze the linguistic demands of the State's college- and career-ready standards to inform the development of ELP standards corresponding to the college- and career-ready standards and to ensure that English Learners will have the opportunity to achieve to the college- and career-ready standards? If so, will the results be used to inform revision of the ELP standards and support English Learners in accessing the college- and career-ready standards on the same schedule as all students?

The DC OSSE has and will continue to analyze the linguistic demands of CCSS to inform the development of English Language Proficiency standards, including the use of results to inform revisions and instruction so that English Learners can access CCSS on the same schedule as all

students.

For ELLs, the DC OSSE has signed a Memorandum of Understanding with World-Class Instructional Design and Assessment (WIDA) to align the current language acquisition standards and assessment with the CCSS. The DC OSSE convened a group of school leaders to discuss ESEA flexibility and provide input on the proposed application, AMOs, and interventions as well as how to best support dual-language programs.

The District of Columbia also participates in the Assessment Services Supporting ELLs through Technology System (ASSETS) consortium, a four-year project launched earlier this year to build a comprehensive and balanced technology-based assessment system for ELLs. The assessment system will be anchored in WIDA's English Language Proficiency (ELP) standards, which are aligned with the CCSS, informed by current and ongoing research, and supported by comprehensive professional development.

The system will include a computer-based language proficiency test, screener, benchmark assessment, and formative resources to support teachers in implementing data-driven instruction for ELLs. The consortium will build on the foundation of standards, assessment, professional development, and research already developed by the managing partner, WIDA, to ensure that tools help ELLs succeed in becoming college- and career-ready. The consortium also assists in the development of online summative, benchmark, and screener assessments in addition to formative assessment resources for use in the classroom.

For ELL teachers to transition successfully into teaching the CCSS, they must understand the correlation between academic standards and English language development (ELD) standards. The District of Columbia teachers are currently using the 2012 Edition of the WIDA ELD standards, which is heavily influenced by the CCSS. Being a part of the WIDA Consortium gives teachers access to these new ELD standards, resource guides, online training, and support in synchronizing developing students' English language skills with their academic achievement.

Student performance data has shown that ELLs have demonstrated the most growth across the District of Columbia. The DC OSSE will look to those successes to continue the growth in ELL performance and will bring together leaders in the ELL community to evaluate how to meet the needs of the District of Columbia's ELL population while meeting the expectations of the CCSS. The District of Columbia will continue to provide professional development on ELD standards, language differentiation during content instruction and assessment, and ways to effectively use assessment results to increase student achievement.

Several professional development sessions are planned for summer 2012 for ELL educators. The Specially Designed Academic Instruction in English (SDAIE), for example, is a hands-on, practical course that focuses on strategies for making content area instruction comprehensible and meaningful for ELLs in grades 2 through 12. Strategies that participants will learn include cooperative learning, adapting text for ELLs, building on prior knowledge, offering multiple ways to engage, providing comprehensible input, and making a

home/school connection. This training will also be provided with a focus on early childhood for grades pre-kindergarten through first.

The DC OSSE continues to provide ongoing professional development for teachers, allowing them to obtain continuing education graduate credits, meet English as a Second Language (ESL) licensure and certification requirements, take advantage of the District of Columbia's free Special Education Praxis preparation materials, and build their capacities to meet the needs of diverse learners.

**ESEA Flexibility Guidance Question** - Does the SEA plan to evaluate its current assessments and increase the rigor of those assessments and their alignment with the State's college- and career-ready standards, in order to better prepare students and teachers for the new assessments. If so, is this activity likely to result in an increase in the rigor of the State's current assessments and their alignment with college- and career-ready standards?

The DC OSSE has and continues to evaluate its current assessments. In an effort to prepare students for the new PARCC assessments, the DC OSSE began the alignment of assessments to CCSS with English/Language Arts and Composition for the 2012 statewide assessment. The mathematics statewide assessment will be aligned to CCSS in 2013.

#### **Preparing for the Next Generation of Assessments**

District of Columbia educators decided to transition the statewide assessment to align to the CCSS as the best way to signal to the field the shifts in instruction. Starting in the summer of 2010, the DC OSSE worked with its test contractor to modify the current DC CAS. All field test items on the 2011 DC CAS were aligned to the CCSS, and in 2012, all items on the DC CAS English/Language Arts were aligned to the CCSS with a shift in the blueprint to include more informational text. District of Columbia educators also felt this would be the best training for its schools, educators, and students in preparation for the shift to the PARCC assessment to begin instruction in the CCSS as quickly as possible and give students a head start on success.

This will alert the field to the text complexity and genre selections found in the CCSS. The swift incorporation was possible because of the close alignment the DC OSSE found in the initial mapping of the District of Columbia's standards to the CCSS and the CCSS to the District of Columbia-owned English/Language Arts items. The 2012 DC CAS mathematics focused on priority standards to better prepare students for the transition to the mathematics CCSS in 2012–13. These mathematics standards were identified as the critical skills and knowledge students need to know to succeed on the CCSS and represent one or two essential skill sets in each grade for teachers to focus their instruction.

In addition, the DC OSSE will field test/operationalize new composition prompts that are aligned to the CCSS and focus on the essential skill of writing in response to a text. This is an answer to the indications in the PARCC Invitation to Negotiate (ITN) that demonstrates writing to a text will be crucial for students to be successful on the assessment and to address the shift from the old writing standards to the new standards.

Both the English/Language Arts and the composition DC CAS results will report on the CCSS

by student, school, LEA, and state levels to give schools, educators, students, and parents an indication of how students are performing on the CCSS. The DC OSSE worked with its Technical Advisory Council, consisting of local and national experts in the field of assessments, and test vendor to ensure that this transition maintains the achievement standards and does not disrupt trend lines in achievement. A cut score review will be conducted in the fall to ensure alignment.

The District's transition to a fully aligned DC CAS mathematics assessment to the CCSS will begin in 2012–13. Within the Department of Standards, Assessment and Accountability, the DC OSSE has formed an Assessment Task Force consisting of teachers, assessment coordinators, and other stakeholders to guide the development of the mathematics assessments and to address any instructional gaps. This allows the District of Columbia the best opportunity to have all students exposed to and instructed in the CCSS in preparation for the PARCC assessment in 2014–15.

The District of Columbia is one of the original governing states of PARCC and has been involved with the work from the beginning. Today, the DC OSSE is leading the work with 17 other states to develop and design the next generation of assessments aligned to the CCSS. The DC OSSE is a member of the Governing Board, Leadership Team, and Higher Education Leadership Team, and it serves as the chair for the Common Core Implementation and Educator Engagement working group. It also has representation on the PARCC Advisory Committee on College Readiness. The District of Columbia has attended design meetings, Common Core Implementation Institutes, and all other multistate meetings.

Currently, the District of Columbia is using the Model Content Frameworks to guide LEAs through their creation of curriculum plans aligned to the new standards and will take a team to participate in the Educator Leader Cadres preparatory meetings to develop experts in the field. The DC OSSE is actively involved in all decision making and reviews. Being a governing state allows the District of Columbia to lead the nation in this reform and to inform stakeholders on the coming shifts through extensive work with the CCSS and the goals of the new assessment. This gives the District a clear advantage in preparing schools, educators, and students for the next generation of assessments that will measure college- and career-readiness.

#### **Increased Rigor**

As the CCSS are more rigorous than the District of Columbia's previous standards, the DC OSSE recognizes the need to find ways to immediately increase the rigor of instruction in the classroom for successful implementation of the CCSS. The District is currently working in collaboration with the State Board of Education to review and revise graduation requirements to include more focus on college- and career-readiness. Also, a bill was recently passed and funded by the City Council that will require all students to take either the SAT or ACT and apply to college as part of the graduation requirements.

Through this application, the DC OSSE is reviewing its reporting requirements and plans to

include Advanced Placement and International Baccalaureate participation and proficiency, grade point average, dual enrollment, ACT and SAT participation and performance, and other indicators of college- and career-readiness. Through the State Longitudinal Data System, the DC OSSE also is beginning to collect data on post-secondary acceptance, attendance, and graduation. All these data points work together to signal to students, teachers, and parents the shift to more rigor in the classroom.

This public reporting will show the continuum of readiness across years and will indicate to schools, parents, and students the progress toward college- and career-readiness while allowing adjustments to be made along the way to ensure success for all students. The DC OSSE's continued partnership with DCPS, charter LEAs, the PCSB, and several advocacy groups will continue to push the level of rigor in all classrooms for all students. Through these partnerships, the DC OSSE can align its expectations for college- and career-readiness, work to promote higher-level courses, and share data to gauge student performance.

## Other Assessments: Composition and Science

The composition assessment in 2013 will be included in the accountability plan detailed in Principle 2. This is a crucial step to signal to educators and families the importance of students being able to write to a text. This is a major instructional shift found in the standards and one where data suggest school leaders, teachers, and students will need additional support. The DC OSSE first shared this information in June 2011 as part of the initial outreach to introduce school leaders to the CCSS and the shifts in instruction and assessments.

Over the summer, a panel of teachers reviewed and approved the prompts through content and bias review. In October 2011, the DC OSSE held an initial training for LEAs to explain the shift, describe the new rubric, and release a sample prompt. Additional training and outreach took place at the start of 2012. Once the DC OSSE receives the results of the 2012 assessments, results will be analyzed and used to guide more professional development for School Year 2012–13.

The District of Columbia's science standards were recently awarded an "A" by the Fordham Institute. Despite the high ranking on statewide science standards, an overwhelming number of students are not proficient. Based on 2011 National Assessment of Educational Progress (NAEP) science assessment, only 8 percent of students was proficient. For this reason, and in response to requests from parents, teachers, and other education stakeholders to increase the number of subjects included in the accountability plan, the DC OSSE will include a DC CAS science assessment beginning in 2014 as detailed in Principle 2.

The staggered timeline to include composition and science in our new accountability framework will allow more educators to be involved with blueprint development, item review, and data analysis. This also will create a positive transition plan for including new subjects while supporting schools and educators through the transition.

Table 1.B.ii is a timeline for **inclusion of assessments** to accountability framework.

Table 1.B.ii: Timeline for Inclusion of Assessments

School Years	Instruction	Assessment
2011–12	K–12 Mathematics (aligned to	English/Language Arts: 3–8, 10
	the CCSS)	Math: 3–8, 10—Priority standards
	K-12 ELA (aligned to the CCSS)	Composition: 4, 7, 10—Field test
	K-12 Mathematics (DC Priority Standards)	Science: 5, 8, and biology—Not included in accountability
	K–12 DC Science Standards	Optional Grades 2 and 9: English/Language Arts and Math
2012–13	K-12 ELA (aligned to the CCSS)	English/Language Arts: 3–8, 10
	K–12 Mathematics (aligned to	Math: 3–8, 10
	the CCSS) K–12 DC Science Standards	Composition: 4, 7, 10—Included in accountability
		Science: 5, 8, and biology—Not included in accountability
		Optional Grades 2 and 9: English/Language Arts and Math
2013–14	K–12 ELA (aligned to the CCSS)	English/Language Arts: 3–8, 10
	K–12 Mathematics (aligned to	Math: 3–8, 10
	the CCSS)	Composition: 4, 7, 10
	K–12 DC Science Standards	Science: 5, 8, and biology—Included in accountability
		Optional Grades 2 and 9: English/Language Arts and Math
2014–15	K–12 ELA (aligned to the CCSS)	PARCC Assessment
	K–12 Mathematics (aligned to the CCSS)	
	K-12 NGSS	

As with all other assessment development, educators will approve field test items through content and bias review; the DC OSSE will provide a strand-level blueprint to support schools

and teachers in preparing students for the assessment. This will also signal to the field the importance of science and give the DC OSSE an opportunity to begin the discussions on the NGSS expected to be completed this summer.

For the first time in 2012, the DC OSSE administered the DC CAS assessments in English/Language Arts and mathematics for grade 2 and English/Language Arts for grade 9 aligned to the CCSS. Originally, these second and ninth grade assessments were only for the DCPS, the District of Columbia's largest LEA. However, after several charter LEAs also requested the assessments, the DC OSSE assumed the DCPS's test contract and made the assessment available for no charge to charter LEAs as an option.

At this time, the DC OSSE does not plan to require these second and ninth grade assessments or to use the data at the statewide accountability level. However, that decision may change depending on input from stakeholders and the need for inclusion in the accountability framework. The benefit to offering these assessments is that it gives LEAs another data point to determine whether students are on track to succeed. The second and ninth grade assessments give LEAs an early indicator of students' achievement and instructional competencies aligned to the CCSS.

Through RTTT, participating LEAs have agreed to adopt interim assessments aligned with the CCSS in all schools. All other LEAs are encouraged to follow the same practice. The DC OSSE assists LEAs in choosing quality vendors by providing an "Interim Assessment Provider List." LEAs adopting paced-interim assessments have developed a supportive professional development plan designed to build teacher capacity around using student data to drive instruction.

To ensure consistent improvement, each LEA works with its vendor to collect data in a timely manner so the information can be analyzed during professional development to enhance teacher practice and inform future instruction. As the DC OSSE moves closer to the PARCC assessment, its goal is to have a robust DC CAS item pool aligned to the CCSS for LEAs to use as part of the interim assessment system.

**ESEA Flexibility Guidance Question** - Does the SEA intend to provide professional development and other supports to prepare teachers to teach all students, including English Learners, students with disabilities, and lowachieving students, to the new standards? If so, will the planned professional development and supports prepare teachers to teach to the new standards, use instructional materials aligned with those standards, and use data on multiple measures of student performance (e.g., data from formative, benchmark, and summative assessments) to inform instruction?

**ESEA Flexibility Guidance Question** - Does the SEA intend to provide professional development and supports to prepare principals to provide strong, supportive instructional leadership based on the new standards? If so, will this plan prepare principals to do so?

#### **Supporting Educators**

To promote the overall goal of statewide understanding of the CCSS and to ensure successful implementation, the DC OSSE is providing ongoing state-level training to LEA staff in the

areas of ELA, math, pedagogy, and assessment. The professional development will be provided for both educators and school leaders and will disseminate the state-level message as well as assist those LEAs with greater needs around curriculum planning. Lead authors of the CCSS have identified six instructional shifts in both ELA and math. The ELA shifts include balancing nonfiction and fiction text, building knowledge in the disciplines, and increasing text complexity with grade advancement, text-based answers, writing from sources, and academic vocabulary. Mathematics instructional shifts include focus, coherence, fluency, deep understanding, applications, and dual intensity of practicing and understanding.

The DC OSSE will provide schools with a specified level of professional development based on how they are classified, as detailed in Principles 2 and 3. For example, to ensure the District of Columbia meets the needs of teachers in the lowest-performing schools or teachers who are not rated effective or highly effective, preference will be given to them to attend live professional development sessions that fill up quickly. The DC OSSE will also be available to provide more on-site trainings at focus and priority schools. For educators and school leaders in other school categories, the DC OSSE will make available more webinars and online tools and will focus in-person trainings on specialized topics.

Rather than offer professional development that simply makes educators and school leaders familiar with a set of standards, the trainings the DC OSSE offers are delivered through the lens of the instructional shifts, thus promoting and supporting a deep and internalized understanding of the new standards' teaching and learning principles. This approach allows teachers and school leaders to become familiar with the CCSS, compare former District of Columbia standards to the CCSS, and develop an understanding of how teaching, learning, and instructional materials will need to evolve to meet the demand of the new standards' increased rigor.

Two specific examples of trainings the DC OSSE offers through the Department of Standards, Assessment and Accountability to teachers and administrators addressing these instructional shifts include *Instructional Routines for Effective Small Group Instruction and Intervention* and *Authentic Performance Tasks*.

The Instructional Routines for Effective Small Group Instruction and Intervention training is designed to support teachers across the District of Columbia, where approximately 55 percent of students (elementary and secondary) are scoring below proficient in English/Language Arts. Based on the "gradual release of responsibility" model (Pearson & Gallagher, 1983) and targeted to address specific English/Language Arts (ELA) needs (comprehension, fluency, phonics, vocabulary), the training aims to teach participants six explicit and systematic instructional routines. These routines provide precise teaching moves to accelerate students' learning and boost their ability to understand complex text.

The Authentic Performance Tasks training answers the call for building knowledge in the disciplines so that students develop deep understanding of text through intense practice and providing text-based answers. Having a collection of motivating, authentic performance assessments with corresponding tasks and rubrics aligned to the CCSS across grade levels and

content areas is a key strategy to differentiate instruction. Using these tools effectively also will motivate students, increase achievement, and save teachers' time. The seminar provides step-by-step procedures that will help educators make differentiated instruction happen in the classroom.

Specifically, to address and promote school leadership for implementation of the CCSS, the DC OSSE is offering a weeklong Summer Leadership Institute open to all schools willing to commit to a year-long, classroom based lesson study of CCSS implementation. The DC OSSE is collaborating with Achieve, the project management partner for PARCC, for additional support for principals, and principals, assistant principals, and others will participate in the Educator Leader Cadres.

To effectively implement the CCSS for mathematics, the DC OSSE will concentrate on addressing the instructional shifts between the District of Columbia's standards and the CCSS while incorporating the Standards for Mathematical Practice. In 2011, the DC OSSE conducted a crosswalk comparing the District of Columbia's standards and the CCSS. This analysis revealed major areas of difference, and those shifts are now driving the effort to tailor instruction aligned to the CCSS that ultimately will move student achievement upward.

The DC OSSE will provide opportunities for all LEAs to build their instructional capacity through various mediums, such as trainings, accessing videos that model exemplar lessons on the DC OSSE's Common Core website, reviewing exemplar tasks and lessons specifically aligned to the CCSS-M, and examining sample assessment items that provide students with consistent exposure to higher-level questions expected in instruction and parallels what will be seen on PARCC.

As part of the DC OSSE's commitment to continuous and sustainable improvement, participant feedback is solicited and analyzed after each professional development session. The feedback is, and will continue to be, used to inform both stakeholder understanding and future professional development sessions.

For the District of Columbia to be successful in improving student achievement, LEAs must be integrally involved in supporting teachers and school leaders as they bring the CCSS to the classroom. Through RTTT, each LEA created an implementation plan to include professional development, curriculum alignment, program evaluation, and analysis of quality material that was reviewed and approved by the Common Core Task Force. Each year, LEAs must revisit and revise their implementation plan and include in their statement of work how they will support the transition to the CCSS.

The 2011 PLaCEs grant supported a consortium of RTTT-participating charter LEAs and DCPS schools in developing a professional learning community that has created an online library of 50 CCSS video lessons per grade in both mathematics and English/Language Arts for grades 3 through 9 to support every teacher in the adoption of the CCSS, regardless of participation in RTTT. To date, 350 videos have been created with another 40 videos to be completed by the end of the school year. The consortium uses the internationally recognized technique of

lesson study: a collaborative approach in which teachers develop pedagogical content knowledge to research, evaluate, and refine the teaching of the CCSS. The consortium's lesson study teams are creating and refining exemplar lessons to add to the video lesson library. In an embedded "each one, teach one" approach, the consortium's first cohort of 12 schools will mentor a set of schools in year one that will become the consortium's second cohort in year two.

As a governing state of PARCC, the District of Columbia will make available all resources provided by the consortium, including, but not limited to, the principle of Universal Design for Learning. Currently, the District of Columbia serves as the chair for the Common Core Implementation and Educator Engagement working group. This group was integral in releasing the PARCC Model Content Frameworks and creation of Educator Leader Cadres. The District has disseminated the Model Content Frameworks and invited educators to take part in informational webinars.

The DC OSSE will also participate in the Educator Leader Cadres with members from both the DCPS and the charter schools to build expertise in the field by assembling a cohort of dedicated District of Columbia Educators to join the DC PARCC Educator Leader Cadre. These select individuals are experts in ELA and/or mathematics and will serve all of DC in leading the implementation of the Common Core State Standards. Cadre members will engage in professional development with other educators, from participating PARCC states. Through face-to-face meetings and virtual convening, the educator leaders will share best practices regarding implementation and use of PARCC materials, engage in reviewing PARCC and PARCC state developed instructional materials, and become active leaders in state and local implementation efforts. This work will be aligned with the District of Columbia's implementation plans and is expected to continue and grow through 2014-2015 and beyond.

A gap analysis conducted by an independent assessment contractor will also determine areas of improvement and/or need as determined by DC CAS scores and the grade correlation between the District of Columbia's current standards and the CCSS. This analysis will be completed by August 2012. Transition units will also be developed to help LEAs improve their instruction to the CCSS.

**ESEA Flexibility Guidance Question** – Does the SEA intend to work with the State's IHEs and other teacher and principal preparation programs to better prepare: 1) incoming teachers to teach all students, including English Learners, students with disabilities, and low-achieving students, to the new college- and career-ready standards; and 2) incoming principals to provide strong, supportive instructional leadership on teaching to the new standards? If so, will the implementation of the plan likely improve the preparation of incoming teachers and principals?

Through partnerships with the University of the District of Columbia (UDC), the DC OSSE is actively addressing teacher preparation courses focusing on the CCSS. Specifically, mathematics and ELA courses will be designed to give aspiring teachers greater exposure and interaction with the CCSS with considerations for all student populations, including English language learners and students with disabilities. The DC OSSE collectively recognizes that to have successful students who are ready for college and careers, it must have teachers who

are more than capable to prepare them. The DC OSSE and UDC are looking at ways that the CCSS can be infused into teacher preparation courses so that aspiring educators are competent and confident about implementing them in their daily instruction.

The DC OSSE will explore how teacher licensure criteria will change based on the CCSS, especially in the area of literacy. Because of the literacy standards for science, social studies, and other technical subjects in grades 6 through 12, the DC OSSE must determine whether all teachers in those subjects would be required to have some type of formal literacy training, since teachers in those subjects would also be teachers of English/Language Arts and writing skills. In addition, the DC OSSE will tailor professional development based on school designation described in Principle 2 and the tiered teacher effectiveness plan in Principle 3 to meet the needs of all teachers. The DC OSSE will provide guidance on how teacher effectiveness plans can be aligned to the CCSS.

Through partnerships with research institutions of higher education, the DC OSSE will address continuous teacher and principal improvement and development across all aspects of instruction related to the CCSS and educational leadership. Leader Preparation Report Cards will be developed and implemented through The DC OSSE's RTTT project to identify principal and school leadership professional development needs and develop aligned, relevant and timely professional development aligned to the CCSS. Combined with the DC OSSE's licensure process with state-approved programs, these efforts will serve as venues for leadership collaboration and capacity building to increase academic rigor for all students through the CCSS.

**ESEA Flexibility Guidance Question** - Does the SEA plan to expand access to college-level courses or their prerequisites, dual enrollment courses, or accelerated learning opportunities? If so, will this plan lead to more students having access to courses that prepare them for college and a career?

Currently, the DC OSSE is reviewing the graduation requirements in partnership with the State Board of Education to explore dual enrollment and competency-based opportunities for students.

In addition, the DC OSSE's Postsecondary Division in collaboration with the Division of Elementary and Secondary Education is developing regulations to guide dual enrollment course offerings throughout the District. A dual enrollment program enables high school students to enroll in approved college courses, taken on a college campus, and to simultaneously earn high school and college credit. Dual enrollment allows students to experience the college environment, the academic rigor of college courses, and allows them to better understand what is required of them to succeed in college. Dual enrollment course opportunities also increase students' engagement by giving them access to more academic courses and incentivize their pursuit of postsecondary enrollment by reducing the time to complete a postsecondary degree. Finally, dual enrollment provides an opportunity for high schools and postsecondary institutions to collaboratively strengthen their institutional and curricular partnerships.

The DC OSSE is on track to submit Proposed Regulations by September 2012, and submit the Final Regulations, Guidance, and FAQs by October 1, 2012. The DC OSSE has been collaborating closely with both DCPS and the PCSB on the regulations. All LEAs interested in offering dual enrollment opportunities to their students will begin collaborating with the District's postsecondary institutions shortly thereafter to create Dual Enrollment Partnership Agreements. If funds are available, the DC OSSE will support a financial aid and college preparation boot camp program for dual enrollment students with the first boot camp program by January 2013.

The DC OSSE provides access to rigorous career preparation for DC high school students through the Office of Career and Technical Education. This office provides guidance and funding to DCPS and other local education agencies, including charter schools, in support of high quality career and technical education. Using both local and federal funding streams, the Office supports programs in 16 career clusters representing high skill/ high wage employment opportunities, particularly in STEM fields.

Located in 20 of the 32 District high schools, these programs reach over 5000 students annually. With guidance from the DC OSSE, these high schools offer a sequence of career and technical education courses that combine rigorous academics and advanced technical knowledge. The course sequences are organized around industry-based standards, assessments, and curricula. In addition the courses provide high school students with the opportunity to participate in internships, gain early college credit though dual enrollment, and earn certificates or industry-recognized credentials. Examples of successful programs include whole-school reform initiatives such as the six high schools involved in Project Lead the Way and the two high schools involved in High Schools that Work.

Other notable programs include STEM-based programs such as the pre-engineering programs at Cardozo and Dunbar Senior High Schools, and the science and technology programs at Wilson and McKinley. The DC OSSE also supports the Microsoft Academy at Woodson High School, an intensive information technology program, and Prime Movers Media, a rigorous multi-media journalism program operating in seven schools across the District. Through these programs, the DC OSSE's Office of Career and Technical Education is exposing District of Columbia high school students to diverse career pathways and increasing their opportunities for educational and career success.

#### Summary

The District of Columbia's size and proximity makes it nimble, which provides a great advantage in the implementation of the CCSS and transition to aligned assessments. From the very start of the process, there has been stakeholder buy-in, support, and a desire for an aggressive time frame for implementation. This timeline will allow the District of Columbia to get a head start in providing schools and educators the necessary resources and support so that the standards can be implemented with fidelity by 2014–15. This will give students the

best opportunity to show success through the PARCC assessment and to demonstrate college- and career-readiness.

For additional information, see Attachment 12: Principle 1 Documents

Key Milestones Chart (All Principles)

2012 DC CAS Blueprints for English/Language Arts and Math

Grade 4, 7, and 10 Common Core Aligned Prompts-Composition

The DC OSSE CORE Professional Development

# 1.C Develop and Administer Annual, Statewide, Aligned, High-Quality Assessments that Measure Student Growth

Select the option that pertains to the SEA and provide evidence corresponding to the option selected.

# Option A

- X The SEA is participating in one of the two State consortia that received a grant under the Race to the Top Assessment competition.
  - i. Attach the State's Memorandum of Understanding (MOU) under that competition. (Attachment 6)

# Option B

- The SEA is not participating in either one of the two State consortia that received a grant under the Race to the Top Assessment competition, and has not yet developed or administered statewide aligned, high-quality assessments that measure student growth in reading/language arts and in mathematics in at least grades 3-8 and at least once in high school in all LEAs.
  - i. Provide the SEA's plan to develop and administer annually, beginning no later than the 2014–2015 school year, statewide aligned, high-quality assessments that measure student growth in reading/language arts and in mathematics in at least

# Option C

- The SEA has developed and begun annually administering statewide aligned, high-quality assessments that measure student growth in reading/language arts and in mathematics in at least grades 3-8 and at least once in high school in all LEAs.
- i. Attach evidence that the SEA has submitted these assessments and academic achievement standards to the Department for peer review or attach a timeline of when the SEA will submit the assessments and academic achievement standards to the Department for peer review. (Attachment 7)

grades 3-8 and at least once in high school in all LEAs, as well as set academic achievement	
standards for those	
assessments.	

# 2.A DEVELOP AND IMPLEMENT A STATE-BASED SYSTEM OF DIFFERENTIATED RECOGNITION, ACCOUNTABILITY, AND SUPPORT

2.A.i Provide a description of the SEA's differentiated recognition, accountability, and support system that includes all the components listed in Principle 2, the SEA's plan for implementation of the differentiated recognition, accountability, and support system no later than the 2012–2013 school year, and an explanation of how the SEA's differentiated recognition, accountability, and support system is designed to improve student achievement and school performance, close achievement gaps, and increase the quality of instruction for students.

**ESEA Flexibility Guidance Question** - Does the SEA's accountability system provide differentiated recognition, accountability, and support for all LEAs in the State and for all Title I schools in those LEAs based on (1) student achievement in reading/language arts and mathematics, and other subjects at the State's discretion, for all students and all subgroups of students identified in ESEA section 1111(b)(2)(C)(v)(II); (2) graduation rates for all students and all subgroups; and (3) school performance and progress over time, including the performance and progress of all subgroups?

The District of Columbia application for flexibility proposes a system of school recognition, accountability, and support-based interventions that will focus on enhancing student growth and enhanced achievement. These goals will be achieved through clear expectations, targeted supports, and leveraging a wide array of District resources. This proposal capitalizes on the distinct functions within our system, differentiating the DC OSSE's role as State education agency (SEA), the Public Charter School Board's (PCSB), role as the charter authorizer, and the variety of public schools, with one geographical, traditional LEA and 53 charter schools. This model relies upon in-depth and accurate data collection to support decisions targeted at student achievement and growth including identified subgroups, and accountability and support to schools and education professionals.

In recent years, LEAs have spent considerable time designing and implementing frameworks for school evaluations. The PCSB created the Performance Management Framework (PMF) for charter schools, and the District of Columbia Public Schools (DCPS) adopted the School Scorecard system. Both unveiled recently, the systems provide valuable insight with an array of comparable data points for the evaluation of school effectiveness on student learning. (See Attachment 13 for more information on the PMF and the School Scorecard system.) The District's proposal for flexibility will build on this work for the statewide accountability system.

This proposal is based on the belief that educators and professionals in schools are in the best position to identify and respond to student needs. The DC OSSE is committed to the autonomous school bargain, which provides LEAs with autonomy in exchange for performance

and results in student achievement and growth for all students and subgroups. Our ESEA waiver request extends this philosophy by establishing ambitious and achievable goals to improve student achievement.

Through the implementation of the new accountability framework, the DC OSSE expects to see a number of educational improvements. During School Year (SY) 2010–11, 45 percent of District of Columbia students were proficient in English/Language Arts and 47 percent tested proficient in math. Using strategies outlined in this ESEA flexibility request, proficiency rates are expected to improve statewide to 73 percent in English/Language Arts and 74 percent in mathematics by 2017. Additionally, the District expects to see graduation rates improve substantially. For SY 2010–11, the cohort graduation rate is 59 percent. The goal is to have a graduation rate of 85 percent. The District seeks to achieve this goal by setting targets that reduce the number of non-graduates by 10 percent each year.

#### **Commitment to Educational Excellence**

The District of Columbia has made tremendous efforts to drive academic achievement in schools through policy changes and support, including a commitment to charter schools, mayoral control, universal high-quality early childhood education, rigorous programs enacted under Race to the Top (RTTT), and a strong tradition of school choice.

In 2007 the District revamped its educational system with the passage of the Public Education Reform Amendment Act (PERAA). This Act brought about major shifts in management, accountability, and oversight. PERAA turned over control of the DCPS to the Mayor, which set the stage for reinvigorated efforts to improve public schools, including closing low-performing or under-enrolled schools, creating the IMPACT teacher and staff evaluation system, providing bonuses for highly effective teachers, and increasing momentum around improvement. Additionally, PERAA eliminated the DC Board of Education as a charter school authorizer, placed former Board of Education charter schools under the oversight authority of the PCSB, transferred the Board's state-level authority to a new SEA (the DC OSSE), and created the State Board of Education (SBOE) to provide leadership in policy for all publicly-funded DC schools.

In 2012, the Center for Education Reform ranked the District of Columbia first in the nation in its charter school law. Over the past 15 years, the Districts' robust charter schools have grown to serve 41 percent of District public school students, making the District of Columbia the state with the largest share of publicly-educated pupils enrolled in charter schools. New charters open each year, and existing charter schools consistently add grades each year.

Mayor Vincent Gray continues to focus support on universal, high-quality pre-K for District of Columbia three- and four-year-olds. This initiative has been exceptionally successful. According to the *Education Week for Quality Counts* report released in January 2011, the District has the highest participation rates for early childhood education in the nation, with more than 65 percent of three- and four-year-olds enrolled in academic programs, and 87 percent of kindergarten students enrolled in academic programs.

For elementary and secondary education, the District has an established effort around school

improvement that includes a vast majority of DC students—RTTT. The significant work that has been done under this grant provides a unique opportunity to expand collaboration, share best practices across DCPS and public charter schools, and provide effective recognition and professional development.

The RTTT framework provides opportunities to buttress the support system for the bottom 20 percent schools through the development of LEA and state-level data systems to support instructional improvement, and the expansion of new teacher evaluation systems based on student performance that have been implemented in 30 RTTT LEAs serving over 90 percent of pre-K–12 students.

One example of the District's ability to quickly enact reforms is our common core state standard (CCSS) adoption and transition efforts. The DC OSSE was the second SEA in the nation to align its English/Language Arts (ELA) state assessments to college- and career-ready standards and will align mathematics by 2013. This allows LEAs and schools to tailor instruction and supports using student assessment results aligned to the CCSS.

NCLB laudably focused on student performance and increased accountability for high-need students. However, it has resulted in unintended consequences, such as narrowing the scope of school curriculum. The focus on test scores to the exclusion of student growth and gains has inadvertently lowered rather than raised school standards. Interventions under this system continue to be a "one size fits all" approach, limiting LEAs and schools from tailoring services to more individualized student and school needs.

Under the status quo, the DC OSSE capacity and support for LEAs and schools is spread thin given the number of LEAs and schools under the current system that must be identified as "failing" schools. With this application, the DC OSSE broadens the scope of rewards and recognition to include schools that show significant student progress, and tailors state-level supports based on need.

The District of Columbia's application for ESEA flexibility is a commitment to smarter decisions based on innovative, research-based strategies to support dramatic improvements at low-performing schools and sustained improvement for all schools.

#### Annual Measurable Objectives (AMOs)

The DC OSSE proposes two AMOs for the District: proficiency in ELA and proficiency in mathematics. Proficiency AMOs will be reported annually at the state, LEA, and school levels for all students and all subgroups, and will be used to guide interventions in LEAs and schools identified as needing additional support. AMOs will initially be set at the school level based on school year 2010-11 performance; trajectories will be set to decrease by half the percentage of non-proficient students by 2017 through interim school-based targets.

The proficiency AMO seeks to reduce by half at the school level the number of students who are not proficient within six years. This trajectory will result in an average 4.5% annual growth in each school, which is projected to include approximately 1,450 additional students that will

be identified as proficient each year, or an average increase at each school of eight additional students achieving proficiency each year. The following charts show how these targets are projected under the waiver.

Figure 2.A.i.1: English/Language Arts State Targets

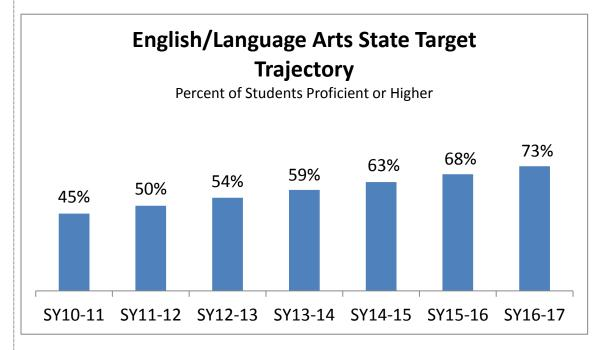
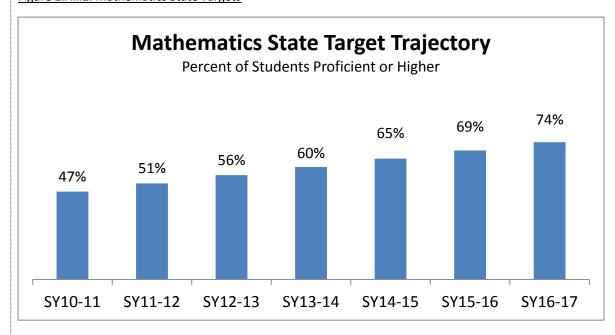


Figure 2.A.i.2: Mathematics State Targets



A more in-depth discussion of AMOs, their significance, and how they are calculated can be found in Section 2B.

#### **Graduation Rate**

The District's plan to maintain its statewide adjusted cohort graduation rate goal of 85 percent is consistent with the current graduation rate goal as listed in the accountability workbook. To reach this goal, the District has set interim graduation rate targets based on annually reducing the number of non-graduating students by 10% from the prior year's rate. This progression with the interim targets is shown below in Tables 2.A.i.1 and Figure 2.A.i.3.

Table 2.A.i.1: Interim Graduation Targets

Year	Adjusted Cohort Graduation Rate Interim Target	Non-Graduates	Change in number of non-graduates
2010-11 Actual	58.6%	2095	
2011-12 Interim Target	62.7%	1886	209 (10%)
2012-13 Interim Target	66.5%	1697	(10%)
2013-14 Interim Target	69.8%	1527	170 (10%)
2014-15 Interim Target	72.8%	1374	153 (10%)
2015-16 Interim Target	75.5%	1237	137 (10%)
2016-17 Interim Target	78.0%	1113	124 (10%)
DC Goal	85.0%	758	

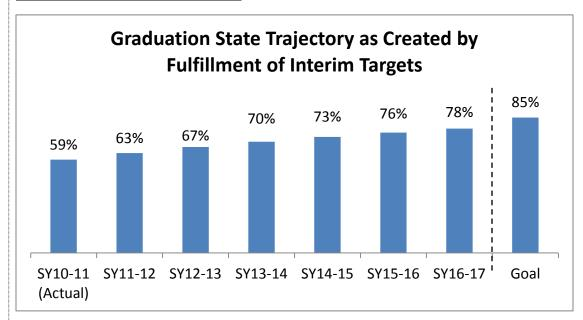


Figure 2.A.i.3: Interim Graduation Targets

#### **SEA Accountability System: Identification and Classification**

The accountability system proposed in this application includes a classification system that uses student proficiency and growth to provide each school with a school index score (covering all students), and a subgroup index scores for all subgroups for which the school is accountable. The index scores will be used to identify high-performing, high-progress, and struggling schools on an annual basis.

For the identification of schools, as described later in this request, the DC OSSE will determine a school index score for each school. These school index scores are derived from student-level index values based on student performance of proficiency, advanced proficiency, or growth. There are two types of scores that will be created for each school. The first is an all students school index score, which represents all students the school is accountable for, and represents overall performance of the school. The second type of score is a subgroup index score for each subgroup for which that school is accountable, and it identifies any achievement gaps at the school. All students school index scores will be used annually to classify schools into five categories: reward, rising, developing, focus, and priority. "Subgroup" index scores will be used to classify schools as focus schools based on the achievement gaps. Both index scores are aspects of the overall accountability system, which also takes into account the adjusted cohort graduation rate, participation in School Improvement Grants, and assessment participation rates. These concepts are discussed further in Sections 2.B, 2.C, 2.D, 2.E, 2.F and 2.G.

Placement into the classifications based on the school index scores and other measures discussed herein will determine technical assistance, support, oversight, funding flexibility, and

recognition that a school will receive. Priority schools will receive intensive interventions, focus schools will receive targeted interventions, and developing/rising schools will receive guided interventions. Reward schools will receive maximum programmatic and fiscal flexibility. A more detailed and comprehensive explanation of the index scores, including how they are calculated, can be found in Section 2.B. Further discussion of implications of classifications can be found in Sections 2.C, 2.D, 2.E, and 2.F.

## **Report Cards**

The development of this proposed accountability system has created an opportunity to engage the broad spectrum of stakeholders (LEAs, charter school authorizers, parents, elected officials, community members, and interested individuals) in the development, collection, and reporting of educational data. The District plans to leverage this capacity to begin reporting on critical factors that parents need to make informed decisions about selecting a well-suited school for their children. The DC OSSE will collaborate with community partners to develop a program to assist parents in the use of accountability information, enabling greater transparency and sound educational decisions. The DC OSSE will achieve this goal, first, by creating annual school report cards, and, second, by training parents to understand and use these report cards. Report cards will include graduation rates by subgroup, elementary and middle school attendance rates, DC CAS participation rate by subgroup, and the AMOs. Participation rate and AMOs will be reported separately for reading and mathematics. Report cards will be published each summer, and will provide the performance on targets as well as the resulting school classification.

In addition to school-level report cards, the DC OSSE will report performance on AMOs by subgroup at the LEA and state levels. Since the DCPS LEA report card covers all DCPS schools, the DC OSSE will also issue a report card that includes overall performance of all charter LEAs based on subgroup and all students AMOs to inform school choice and support the monitoring of PCSB's roles and responsibilities with regard to ESEA accountability. Additional, detailed information about robust school reports can be found in Section 2F.

#### **Development and Dissemination of Additional Data**

The DC OSSE will continue to report information required by federal law, including student progress on measurable objectives, test participation rates, graduation rates for adjusted cohort, and other academic indicators. In addition, ongoing federal grant awards around the State Longitudinal Education Data system (SLED) and RTTT will support the DC OSSE's implementation of an online data portal that will provide parents and stakeholders with a detailed view into the range of school performance data including enrollment, college-readiness, assessments, and the accountability information proposed in this ESEA flexibility request. This portal will be available to the public in August 2012.

Although school choice presumes that families have adequate information to make informed decisions, the recent report on school choice by Russ Whitehurst of the Brookings Institute found that even states and school districts that encourage school choice do not provide in-

depth, transparent information on school performance, which inhibits comparisons of schools and undermines meaningful school selection. The Districts agrees and supports parents' ability to make informed decisions by providing school information including student and teacher data, absentee rates, parental satisfaction, course offerings, and the ratio of applications to the number of available slots as suggested by Mr. Whitehurst. The waiver will provide an opportunity to address the kinds of data gaps outlined in the Brookings institution.<sup>1</sup>

**ESEA Flexibility Guidance Question** - Does the SEA's differentiated recognition, accountability, and support system create incentives and provide support that is likely to be effective in closing achievement gaps for all subgroups of students?

#### Statewide Network of Tiered Recognition, Accountability, and Support

As the SEA, the DC OSSE is responsible for the statewide accountability system. This accountability system identifies and classifies schools into one of five categories based on relevant performance indicators. This tiered recognition system will be structured to provide schools with appropriate resources. The Division of Elementary and Secondary Education (ELSEC) within the DC OSSE has recently established the Innovation and Improvement team (INI) as part of RTTT. The INI is responsible for managing the school improvement process for the DC OSSE, including:

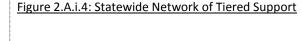
- Partnering with the DCPS and the PCSB to assist schools with their needs assessment, coordination, and development of programs and use of federal funds;
- Reviewing and providing recommendations to the DCPS and the PCSB regarding interventions for focus and priority schools;
- Providing on-going training, technical assistance and guidance to the DCPS and the PCSB regarding school improvement strategies;
- Developing, collecting, and disseminating progress reports through the DCPS and the PCSB on a bi-annual basis for focus and priority schools;
- Monitoring services provided by the DCPS and the PCSB as these entities implement interventions to focus and priority schools; and
- Convening a Cross-Functional Team (CFT) of key leadership from other divisions within the DC OSSE.

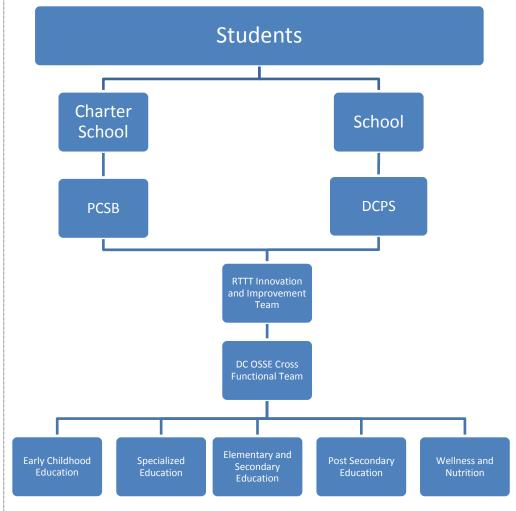
The role of the CFT is to advise the INI on how best to leverage state-level resources to assist school improvement efforts within focus and priority schools, and assist in the review of school plans submitted by the DCPS and the PCSB.

The chart below (Figure 2.A.i.4) provides an organizational representation of how the statewide level of tiered recognition, accountability, and support will be managed.

53

<sup>&</sup>lt;sup>1</sup> Whitehurst, Russ. "<u>The Education Choice and Competition Index: Background and Results 2011</u>." The Brookings Institute, Washington, DC, Nov. 30, 2011.





Like other SEAs, the DC OSSE assumes responsibility for clarifying roles, responsibilities, processes, supports, and accountability, and will ensure that the statewide system of tiered recognition, accountability, and support can help LEAs and schools improve academic achievement and graduation rates and close achievement gaps lowest-performing subgroups. Under this system, the DCPS and the PCSB are held accountable for the implementation and success of interventions and supports to schools, with the DC OSSE through the INI acting in a supportive role. It is essential for the DC OSSE to provide well-coordinated services to LEAs and schools in order to maximize all available resources and minimize the burden on the DC OSSE departments, LEAs, and schools. More information about tiered accountability and support can be found in Section 2.B, 2.D, 2.E, 2.F and 2.G.

The DC OSSE and the PCSB intend to enter into a Memorandum of Understanding ("Agreement") for the purpose of establishing roles and oversight methods for implementing

the terms specified by the U.S. Department of Education (Department) invitation and guiding principles established by the Department for SEAs requesting ESEA flexibility. This Agreement will address responsibilities of the DC OSSE as the SEA and the PCSB as the District public charter school authorizer consistent with Federal and District law and Department guidance. The DC OSSE and the PCSB are dedicated to working collaboratively to improve student outcomes. Details regarding roles and responsibilities of the PCSB are included throughout Principle 2.

The DC OSSE will also coordinate with the external partners, including education advocacy groups, community-based organizations, parents, teachers, and school leaders to develop a strong statewide network of tiered recognition, accountability, and support. These entities will also provide assistance to the INI as appropriate to help identify statewide needs and support implementation including the realignment of federal resources, monitoring progress, and reporting to the public. A more detailed discussion of rewards and supports that are already developed and established with stakeholder input can be found in Section 2.C and 2. F.

As the SEA, the DC OSSE will help build capacity at the LEA and school level through guidance, technical assistance/support, and opportunities to participate in state-level trainings on: CCSS implementation; developing and implementing teacher and leader evaluation systems; understanding and using the state-level differentiated recognition, accountability, and support system to inform instruction; and maximizing coordination of federal resources to serve special populations (Title I, SIG, Title II, Title III, and others).

The INI will collect bi-annual progress reports and conduct semi-annual monitoring of the DCPS and PCSB to allow for feedback and course corrections as needed. Such monitoring shall include evaluation of the DCPS's and PCSB's effectiveness in implementing accountability interventions and achieving progress in improving school performance and closing achievement gaps. The INI will notify the DCPS and the PCSB of the results of its monitoring and any noted deficiencies. As needed, the DCPS and the PCSB will be required to reply with their corrective action plans within 60 days. The expectation is for DCPS and PCSB to be held to a high standard of accountability so that schools can receive technical assistance and ultimately demonstrate improved academic achievement, increased graduation rates, and decreased achievement gaps among subgroups.

The DC OSSE believes it will best support student achievement by providing schools and LEAs with information on academic outcomes and college success, setting high standards for achievement, and providing supports in identified areas of potential improvement. In turn, schools and LEAs will have the ability to effectively target their resources to areas of need, such as implementing effective curriculum based on strong college- and career-ready standards, preparing all students for college and careers, and creating an effectiveness-driven human capital system for teachers and leaders to benefit students throughout the District of Columbia.

**ESEA Flexibility Guidance Question** - *Did the SEA provide a plan that ensures that the system will be implemented in LEAs and schools no later than the 2012-2013 school year?* 

The newly-developed, differentiated recognition, accountability, and support system will become operational over the summer as described in the timeline below. The successful enhancements of multiple data systems make it possible for real-time student and school-level information to be analyzed to determine classification of schools and student needs. In addition, the work already underway as part of RTTT has provided a jump start on the interventions and supports necessary for improved school and student academic achievement.

The timeline for this plan is below:

- June 2012 Data analysis of 2012 DC CAS performance as well as roster confirmation and appeals for 2012 accountability data
- June 2012 Communication of updated accountability system and changes in the reporting, intervention, accountability, and recognition system
- June 2012 Reporting of school level targets for the 2012-13 school year
- July 2012 Reporting of 2012 DC CAS results for AMOs, proficiency, and growth
- **July 2012** Revision of Title I grant guidelines and application required for schools that do not meet school level targets
- August 2012 Identification and distribution of school classifications to the public
- August 2012 Inventory and distribution of list of effective external partners and vendors providing services to LEAs
- August 2012 and beyond On-going technical assistance and monitoring as appropriate
- October 2012 Improvement plans for focus schools due to INI for review and recommendations
- October 2012 Revision of school level Title I plans and use of Title I funds to be completed by LEAs and schools that miss the same AMO for two consecutive years
- January 2013 Improvement plans for priority schools due to INI for review and recommendations
- January 2013 Mid-year progress reports due to INI from DCPS and PCSB for focus and priority schools June 2013 – Year-end progress reports due to INI from DCPS and PCSB for focus and priority schools

#### Summary

A statewide system of recognition, accountability, and support will address the broad spectrum of needs in the District of Columbia. The tiered accountability system envisioned in this application capitalizes on the roles and responsibilities of the SEA, the LEAs, and the charter authorizer for school accountability. Additionally, this system provides flexibility to LEAs and schools with respect to curriculum and programs to promote creative supports that have proven effective in growth and mastery of the Common Core State Standards (CCSS) competencies and District—specific academic content standards. Finally, accountability will focus on subgroups, particularly English language learners (ELLs) and students with disabilities, ensuring that results are reported for all subgroups. Subgroup performance data will be used to calculate subgroup index scores, which will allow identification of low performing subgroups (as compared to the state subgroup average), and within-school achievement gaps. The combined

efforts described in this application are specifically focused improving academic achievement, increasing graduation rates, and achieving mastery in the CCSS, while also avoiding unnecessary and counterproductive burdens on schools.

For additional information, see Attachment 13: Principle 2 Documents

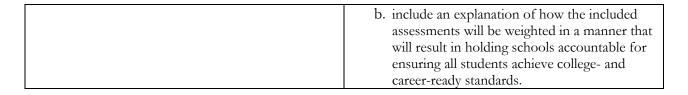
- DC CAS Performance Overview-Graphs
- AEI Journal Article: Choice without Options
- Why Is AYP a Poor School Performance Measure-FOCUS
- Letter from E. L. Haynes
- School Reporting Sample
- Article: A Closer Look at DC NAEP Scores
- DCPS and PCSB Accountability Systems
- The DC OSSE and PCSB Authority
- LEA and School-Level Recognition and Rewards
- LEA Accountability Priority and Focus Schools
- Special Education Trainings and Toolkits
- 2.A.ii Select the option that pertains to the SEA and provide the corresponding information, if any.

#### Option A

The SEA includes student achievement only on reading/language arts and mathematics assessments in its differentiated recognition, accountability, and support system and to identify reward, priority, and focus schools.

## Option B

- X If the SEA includes student achievement on assessments in addition to reading/language arts and mathematics in its differentiated recognition, accountability, and support system or to identify reward, priority, and focus schools, it must:
  - a. provide the percentage of students in the "all students" group that performed at the proficient level on the State's most recent administration of each assessment for all grades assessed; and



During the DC OSSE's conversations with educators, the State Board of Education members, parents, and community leaders, a number of stakeholders expressed concern about focusing solely on ELA and math for assessing student proficiency. Through this ESEA flexibility request, the District will redefine what "counts" for students in the District of Columbia with the inclusion of composition and science assessments in the new accountability system.

**ESEA Flexibility Guidance Question** - Did the SEA provide the percentage of students in the "all students" group that performed at the proficient level on the State's most recent administration of each additional assessment for all grades assessed?

Student performance on the DC CAS composition exam over the past four years has indicated that fewer than half of all students tested in grades 4, 7, and 10 perform at a proficient level. To address this finding, the DC OSSE will be including composition in the accountability system, to ensure a renewed focus on critical thinking and writing skills, so that students are prepared to compete successfully in colleges and careers. The following chart presents the percentage of the "all students" group proficient in composition at grades 4, 7, and 10.

Table 2.A.ii.1: District of Columbia Composition Proficiency Levels

	2008	2009	2010	2011
Grade 4	40.00%	38.29%	32.20%	34.01%
Grade 7	37.20%	42.07%	45.38%	33.32%
Grade 10	38.60%	24.59%	28.80%	31.01%

In 2012, the DC CAS composition assessment will be aligned to CCSS for ELA and will focus on responses to text. Students will be asked to analyze and compare contrasting texts, and to respond to questions by applying critical thinking skills, building upon skills taught in ELA and other subjects. The DC OSSE included the pilot composition assessment in the April 2012 DC CAS administration. The DC OSSE will analyze the results of the 2012 assessments and use this information to guide professional development in summer and fall 2012. The newly-aligned composition assessment will become a part of the accountability system starting with the 2013 test administration, allowing time for LEAs to become familiar with the assessment and to continue curriculum alterations in response to the adoption of the CCSS for statewide assessment.

Science assessments are important for promoting a comprehensive, well-rounded curriculum that is not limited to merely ELA and math. By including science in the accountability system, students will receive richer instruction across all content areas and become better lifelong learners through integration of mathematics and science skills. Supporting high-quality science

instruction bolsters efforts already underway at some LEAs and schools to engage students through hands-on science, technology, engineering, and mathematics (STEM) programs. The inclusion of science ensures attention to the subject's importance—underscored by President Obama's recent call to graduate 100,000 more scientists and engineers—and allows the DC OSSE to accelerate efforts to align to the Next Generation Science Standards (NGSS), which will be completed this summer.

The need to address science and enhance performance is clear from current science proficiency results, with fewer than 40 percent of the District's students in grades 5, 8, and high school proficient in science. Since science performance is closely tied to performance in ELA and math, the DC OSSE expects to see increases in student proficiency across all three subjects by integrating science into the accountability plan.

Table 2.A.ii.2: District of Columbia Science Proficiency Levels

	2008	2009	2010	2011
Grade 5	32.35%	34.78%	38.93%	37.84%
Grade 8	21.93%	29.89%	35.28%	36.90%
Biology	38.60%	24.59%	28.80%	31.01%

Recently, the District of Columbia's science content standards earned a grade of "A" by a Thomas Fordham Institute study. However, student performance on the DC CAS science assessment shows that the District's highly-ranked science standards are not resulting in increased student proficiency levels. The 2011 National Assessment of Educational Progress (NAEP) measured students' knowledge and abilities in physical science, life science, and earth and space sciences; The percentage of DC students that scored "proficient" was in single digits.

For these reasons, and in response to requests to increase the number of subjects included in the accountability plan, the DC OSSE will introduce a new DC CAS science assessment in 2014. The delayed inclusion is in response to LEA requests to allow time for more District educators to be involved in the blueprint development, item review, data analysis, and professional development related to teaching to the standards. This timeline will facilitate a positive transition plan for including new subjects while supporting schools and educators through the transition.

**ESEA Flexibility Guidance Question** - Does the SEA's weighting of the included assessments result in holding schools accountable for ensuring all students achieve the State's college- and career-ready standards?

The District of Columbia's new accountability system will include science and composition in the accountability index, and these new assessments will be weighted based on the percentage of total students taking these at a school during a given year; ELA and mathematics are assessed in seven grade levels, while science and composition are assessed only in three

59

<sup>&</sup>lt;sup>2</sup> Education Week. "2011 NAEP Science Scores, Achievement Levels, and Achievement Gaps." May 10, 2012. http://www.edweek.org/ew/section/infographics/naepscience\_charts.html

grades. This means that science and composition will typically comprise half the weight of other assessments and those weights will be based on the grade configuration of the school in question. As with all other assessment development, educators will approve the field test items through content and bias review, and the DC OSSE will provide a strand-level blueprint to support schools and teachers in preparing students for the assessment. The timeline for this process is below.

#### **Outreach and Dissemination**

To facilitate the introduction of the composition and science assessments as part of the new accountability system, the DC OSSE will collaborate with the DCPS, the PCSB, and others to ensure schools, teachers, and students are prepared. Outreach to stakeholders will be the first action step in the implementation process. The DC OSSE is prepared to provide the necessary guidance and direction to its LEAs and schools to prepare students for success in composition and science. The DC OSSE will also leverage all partnerships to be sure stakeholders, especially parents and teachers, have a full understanding of the shift to the CCSS.

In addition to these partnerships, the DC OSSE is committed to the following:

- Establish a stakeholder working group to help develop an implementation plan that will
  identify deliverables focused on supports necessary to teachers, schools, and LEAs to
  ensure a successful transition;
- Review alignment between composition and science assessments to current standards and make adjustments as necessary;
- Provide training and support to LEAs and schools on implementation of composition and science standards in classroom instruction; and
- Provide timely access to composition and science data and supports in understanding results to inform teacher professional development, instruction, and student performance.

#### Composition Transition to Common Core Standards

- April 2011 The DC OSSE shared with the vendor the vision for new composition
  prompts to assess the CCSS that would allow student to read and write to a text. The DC
  OSSE selected the CCSS in English/Language Arts and writing for the development of the
  prompts and created a new rubric for English/Language Arts so that both an
  English/Language Arts and writing score could be reported.
- May 2011 The DC OSSE approved the English/Language Arts passages selected by the vendor.
- **June 2011** The DC OSSE reviewed and approved the composition prompts developed by the vendor in collaboration with the DC OSSE.
- August 2011 The composition prompts were reviewed and approved by District of Columbia educators through content and bias review for field testing, and one prompt was selected from each grade level to be used and released as a sample.

- October 2011 The DC OSSE provided professional development to introduce the new prompts, discuss the changes from the previous prompts, and provide best practices for preparing students for the shift.
- November 2011 The DC OSSE posted sample prompts for each grade on the website.
- April 2012 The DC OSSE field tested the prompts during the DC CAS window.
- July 2012 The DC OSSE, with the vendors and District of Columbia educators, will
  participate in standard setting for the new prompts, write new performance-level
  descriptors, and select anchor papers for future scoring.
- August 2012 The DC OSSE will review the performance data and anchor papers of the prompts to develop professional development to be offered throughout the school year.
- August 2012 The vendor will do data analysis of the DC CAS composition performance with the DC CAS English/Language Arts performance to ensure comparability from year to year.
- April 2013 The DC CAS composition will be administered.
- June 2013 The results of the DC CAS composition will be used for accountability purposes.

## Transition to Next Generation Science Standards (NGSS) and Assessments

- May 2012 The DC OSSE state team meets to review standards and provide commentary for a report on the first round of public feedback and review of the NGSS draft.
- **June 2012** The DC OSSE will provide feedback from the state team to Achieve, and NGSS writing team reacts to the review.
- August 2012 The DC OSSE state team will meet and review standards for the second and final round of public feedback and commentary.
- **September 2012** The NGSS writing team reacts to the review and Achieve edits the final document.
- October 2012 Achieve will release the final version of the NGSS for adoption.
- December 2012 The DC OSSE state team reviews final release of the NGSS, examines
  the crosswalk between the District of Columbia's science standards and the final NGSS,
  and prepares a presentation to deliver to the State Board of Education recommending
  adoption.
- April 2013 Begin field testing items that are aligned to the NGSS.
- **Summer 2013** Provide professional development and summer institutes to support educators and school leaders in implementation.
- **Summer 2013** To support schools in implementation, the DC OSSE state team will develop a suggested scope and sequence for instruction and write items to create interim assessments aligned to the NGSS. The DC OSSE will propose a plan to administer statewide interim assessments for all schools.
- Summer 2013 The NGSS will be implemented in schools with support from the DC OSSE.
- September 2013 Release the blueprint for the shift to begin alignment to the NGSS.
- April 2014 Deliver DC CAS science with a shift to the NGSS and further field testing.

- June 2014 Include modified assessment in the accountability purposes.
- April 2015 DC CAS science fully aligned to the NGSS.

#### Summary

Feedback from focus groups clearly supports the decision to include additional assessments in the accountability plan. The DC OSSE will add composition to the accountability plan in 2013 and science in 2014. The goal is to promote student mastery in critical thinking and writing skills. Developing quality curriculum and instructional strategies that teach core skills necessary in a twenty-first century learning environment and creating aligned assessments can be a lengthy process. Thus, the District of Columbia will phase in new assessments with enough lead time for schools to adjust their curricula. The phase-in approach also provides teachers time to receive the technical assistance, resources and support they need. With improved data on student achievement outcomes, schools will have a greater opportunity to identify those who are on track for college- and career-readiness and those who may need additional help.

# 2.B SET AMBITIOUS BUT ACHIEVABLE ANNUAL MEASURABLE OBJECTIVES

Select the method the SEA will use to set new ambitious but achievable annual measurable objectives (AMOs) in at least reading/language arts and mathematics for the State and all LEAs, schools, and subgroups that provide meaningful goals and are used to guide support and improvement efforts. If the SEA sets AMOs that differ by LEA, school, or subgroup, the AMOs for LEAs, schools, or subgroups that are further behind must require greater rates of annual progress.

#### Option A

- Set AMOs in annual equal increments toward a goal of reducing by half the percentage of students in the "all students" group and in each subgroup who are not proficient within six years. The SEA must use current proficiency rates based on assessments administered in the 2010–2011 school year as the starting point for setting its AMOs.
  - i. Provide the new AMOs and an explanation of the method used to set these AMOs.

#### Option B

- Set AMOs that increase in annual equal increments and result in 100 percent of students achieving proficiency no later than the end of the 2019–2020 school year. The SEA must use the average statewide proficiency based on assessments administered in the 2010–2011 school year as the starting point for setting its AMOs.
  - i. Provide the new AMOs and an explanation of the method used to set these AMOs.

# Option C

- Use another method that is educationally sound and results in ambitious but achievable AMOs for all LEAs, schools, and subgroups.
- Provide the new AMOs and an explanation of the method used to set these AMOs.
- ii. Provide an educationally sound rationale for the pattern of academic progress reflected in the new AMOs in the text box below.
- iii. Provide a link to the State's report card or attach a copy of the average

statewide proficiency based
on assessments
administered in the
2010□ 2011 school year in
English/Language
Arts/language arts and
mathematics for the "all
students" group and all
subgroups. (Attachment 8)

**ESEA Flexibility Guidance Question** - Did the SEA provide the new AMOs and the method used to set these AMOs? Did the SEA use current proficiency rates from the 2010–2011 school year as the base year? If the SEA set AMOs that differ by LEA, school, or subgroup, do the AMOs require LEAs, schools, and subgroups that are further behind to make greater rates of annual progress?

The DC OSSE recognizes the value in the original intent of the NCLB and will build upon it to enhance performance and effectively measure school and student success. As with NCLB, the DC OSSE still expects that 100 percent of students will meet proficiency in the Common Core State Standards (CCSS). In the proposed new accountability system, the DC OSSE also expects that 100 percent of students will show educational growth each year.

## **Annual Measurable Objectives (AMOs)**

The DC OSSE will set two school-level AMOs:

- A proficiency-based AMO for English/Language Arts (ELA) by subgroup; and
- A proficiency-based AMO for mathematics by subgroup

The DC OSSE will establish AMOs at the state, LEA, school, and ESEA subgroup levels based on achieving the goal of reducing the number of non-proficient students by half over a six-year timeframe, using the 2010-11 school year as a baseline. Annual reporting will require schools to describe achievement outcomes.

#### **Proficiency AMO**

The proficiency AMO is established at the state, LEA, school, and subgroup levels with the goal of reducing by half the number of students who are not proficient within six years. Table 2.B.i. below is an example of the state-level subgroup targets in reading and math based on the 2011 assessment scores. The DC OSSE will calculate school-level targets in the same way based on reducing by half the percentage of students who are non-proficient over six years. Based on this logic and methodology, subgroups of students who are not proficient must make greater gains annually to meet the interim targets. Information about schools that fail to meet the AMO targets is found in section 2.F.

Table 2.B.i. State-Level Targets for Proficiency in Reading and Math

	Reading						
Subgroup	2011 – Baseline	2012 Target	2013 Target	2014 Target	2015 Target	2016 Target	2017 Target
Asian/Pacific Islanders	71.51%	73.88%	76.26%	78.63%	81.01%	83.38%	85.76%
Black/Non-Hispanic	41.28%	46.17%	51.07%	55.96%	60.85%	65.75%	70.64%
Hispanic	47.08%	51.49%	55.90%	60.31%	64.72%	69.13%	73.54%
Amer. Indian/Alaskan Native	56.52%	60.14%	63.77%	67.39%	71.01%	74.64%	78.26%
White/Non-Hispanic	88.26%	89.24%	90.22%	91.20%	92.17%	93.15%	94.13%
Disabled	15.94%	22.95%	29.95%	36.96%	43.96%	50.97%	57.97%
LEP/NEP	24.77%	31.04%	37.31%	43.58%	49.85%	56.12%	62.39%
Econ. Disadvantaged	38.34%	43.48%	48.62%	53.76%	58.89%	64.03%	69.17%
All Students (State Total)	45.46%	50.01%	54.55%	59.10%	63.64%	68.19%	72.73%

				Math			
Subgroup	2011 - Baseline	2012 Target	2013 Target	2014 Target	2015 Target	2016 Target	2017 Target
Asian/Pacific Islanders	82.02%	83.52%	85.02%	86.52%	88.01%	89.51%	91.01%
Black/Non-Hispanic	42.05%	46.88%	51.71%	56.54%	61.37%	66.20%	71.03%
Hispanic	53.07%	56.98%	60.89%	64.80%	68.71%	72.62%	76.54%
Amer. Indian/Alaskan Native	60.87%	64.13%	67.39%	70.65%	73.91%	77.17%	80.44%
White/Non-Hispanic	88.29%	89.27%	90.24%	91.22%	92.19%	93.17%	94.15%
Disabled	18.87%	25.63%	32.39%	39.15%	45.91%	52.67%	59.44%
LEP/NEP	35.95%	41.29%	46.63%	51.96%	57.30%	62.64%	67.98%
Econ. Disadvantaged	40.95%	45.87%	50.79%	55.71%	60.63%	65.55%	70.48%
All Students (State Total)	47.03%	51.44%	55.86%	60.27%	64.69%	69.10%	73.52%

# **SEA Accountability System: Identification and Classification**

The DC OSSE's proposed accountability system is based on an index comprised of values calculated based on student growth and proficiency on statewide assessments, assessment participation rates, School Improvement Grant (SIG) status, and adjusted cohort graduation

rates.

#### **Calculating Index Values**

The cornerstone of the accountability index is the proficiency and growth index value, which is generated at the student level. A student's achievement level in year 1 and year 2 will be compared to Figure 2.B.i to determine how many points to award depending on the achieved level of growth and proficiency.

Figure 2.B.i. Table Points Awarded for Proficiency and Growth Index Values

Minimu 25	ım N =	Current Score						
Prior	Score	Below Basic			Basic		Proficient	Advanced
Level	Group	Low	High	Low	Middle	High	All	All
ow sic	Low	0	20	40	60	80	100	110
Below Basic	High	0	0	20	40	60	100	110
	Low	0	0	0	20	40	100	110
Basic	Middle	0	0	0	0	20	100	110
	High	0	0	0	0	0	100	110
Proficient	All	0	0	0	0	0	100	110
Advanced	All	0	0	0	0	0	100	110
No Pri	or Score	0	0	0	0	0	100	110
	Alternate Assessment		0		0		100	110

Proficiency and growth index values will be used to calculate school and subgroup index scores.

#### **Index Score Calculation Business Rules**

The school and subgroups index score will be used by the DC OSSE to identify high-performing, high-progress, and struggling schools, and to provide corresponding recognition, support, and monitoring.

Table 2.B.ii. Calculating Index Scores: Methodology

Score	Description	Sample Calculation
School Index Score	The school index score is a weighted average of the value-table points assigned in reading and mathematics combined. This index identifies priority, reward, developing and rising schools.	(sum of all index scores for all students that are Full Academic Year/ number of FAY scores for tested grades and subjects = school index score)
Subgroup Index Scores	To identify focus schools, individual index scores for students within a subgroup, and for each subject, are averaged together to produce subgroup subject index scores.	(sum of subgroup subject index scores for all students that are Full Academic Year (FAY)) and belong to subgroup / number of FAY individual index scores that belong to subgroup = subgroup subject index score)

## **School and Subgroup Index Score**

Index values for all full academic year students at each school will be averaged to produce each school's index score. Tested subject values will also be calculated for each subgroup to create subgroup index scores. These subgroup index scores by subject will be used to classify schools as focus schools. All of these index scores will be used as measures of school progress. Table 2.B.iii below provides an example calculation for a school that has a school index score in English/Language Arts of 75 and a school index score in mathematics of 71. The school also has subgroup index scores for ELL English/Language Arts of 89 and ELL mathematics of 82.

Table 2.B.iii. Step 2, Subject Index Scores (Example)

	School Index Score by Tested		Subgroup Index Scores, by Te Subject		
	Student English/Language Arts Index Value	Student Mathematics Index Value	Subgroup: ELL (check if student is ELL)	Student English/Language Arts Index Value for ELL Students	Student Mathematics Index f Value or ELL Students
Student A	100	100	٧	100	100
Student B	110	100			
Student C	110	110	٧	110	110
Student D	25	50			
Student E	25	50	٧	25	50

Student F	100	100			
Student G	25	25			
Student H	25	0			
Student I	100	50	٧	100	50
Student J	110	100	٧	110	100
Student K	100	100			
Total Index Score	830	785		445	410
Number of Students	11	11		5	5
School or Subgroup Index Scores, by Tested Subject	830 / 11 = <b>75</b>	785 / 11 = <b>71</b>		445 / 5 = <b>89</b>	410 / 5 = <b>82</b>

#### **Use of Index Scores for School Classification**

The school index score will be used to classify the school as reward, rising, developing, and priority. This score is calculated by combining all index values that a school has earned in all tested subjects and then dividing by the total number of values.

The DC OSSE will also determine subgroups' index scores by subject (as shown in Table 2.B.iii) for the ESEA subgroups required to be used for accountability. These subgroup index scores by subject will be used to classify schools as focus schools based on the achievement gaps. Subsequent sections on priority and focus schools discuss how the school and subgroup index scores are used for school classifications.

#### Minimum N Size

Consistent with current practice, the DC OSSE will set the minimum subgroup *N* size for the accountability index and AMO reporting for accountability purposes at 25 but will produce non-accountability reports based on a minimum subgroup *N* size of 10.

#### **Test Participation**

The District of Columbia's accountability system will include test participation to ensure that schools are considering the performance of all students. Schools with a DC CAS test participation rate of less than 95 percent for two consecutive years for all students will be

classified as priority schools. Schools that have a DC CAS test participation rate of less than 95 percent for the same subgroup for two consecutive years will be classified as focus schools. The participation rate is calculated based on the number of test takers, minus any scores or classrooms invalidated due to test integrity, plus the number of medical exemptions, divided by the number of students enrolled on the first day of testing.

#### **Graduation Rates**

To determine the classification based on graduation rates of less than 60% for more than one year, the DC OSSE will use the leaver rate from 2010 and the adjusted cohort rate from 2011. This mixed methodology is being used since the DC OSSE only has one year of data available for the adjusted graduation rate calculation. Starting with determinations based on the 2012 graduates for the SY13-14 school year, the adjusted cohort graduation rate will be used for both years to determine whether a school must be classified as priority based on graduation rate. School year 2013-14 is used here because the graduation rate is a lagging indicator. Final calculations are not available in time for use in accountability determinations for the preceding year. Among other factors described in more detail in 2.D., a cohort graduation rate of below 60% for two consecutive years or more will classify a school as a priority school.

#### **Cut Scores and Classification**

The DC OSSE proposes a range of cut scores to determine the appropriate classification for each school under the proposed differentiated recognition, accountability, and support system. The proposed cut scores are established at levels that ensure that the categories for reward, priority, and focus schools meet the required definitions for performance and progress under ESEA flexibility. The following chart summarizes school classification and cut scores.

Table 2.B.vi. The DC OSSE School Classification and Cut Scores

Category	From	То	# of Schools	# of Title I Schools	% of All Schools	% of Title I Schools
Reward	80	100+	19	7	10%	4%
Rising	45	79	69	60	37%	36%
Developing	26	44	53	53	28%	32%
Priority	0	25	31	29	16%	17%
Focus (remaining schools with substantial achievement gaps)	0	100+	17	17	9%	10%
Total			189	166	100%	100%

The classification criteria and the order in which the business rules for classification will be

applied, is summarized below:

- A. From the pool of "all schools," "Priority school" will be the classification for:
  - 1. Any school that is a Tier I or Tier II SIG school improvement grant (SIG) school;
  - 2. Any school with a graduation rate of 60% or below for two or more consecutive years;
  - 3. Any school with a school index score of 25 points or below based on insufficient proficiency and growth; **or**
  - 4. Any school with an all students participation rate of less than 95% for two or more years, even if the school index score is above 25.
- B. From the pool of schools not identified as priority pursuant to Step A, "Focus school" will be the classification for:
  - Any school with a subgroup index score 20 points or more below the state subgroup index score for that subgroup, for each subject. The disproportionate subgroup performance index is calculated as follows: (statewide subgroup index score in subject – school subgroup index score in subject);
  - 2. Any school with a within-school achievement gap that is among the largest gap between the highest and lowest performing subgroup index scores within a subject. This is calculated by rank ordering schools based on the difference between the highest subgroup index score and the lowest subgroup index score from each subject. Schools are selected from this list based on the largest difference until 10% of the schools in the District have been identified as focus; **or**
  - 3. Any school with subgroup participation rate below 95% for two or more consecutive years in the same subgroup.
- C. From the pool of remaining schools that have not been classified as priority or focus pursuant to Steps A and B, "Reward school" will be the classification for:
  - 1. Any school with a school index score of 80 or above;
  - 2. Any school with a participation rate of 95% or better;
  - 3. Any school with a graduation rate above 60%; or
  - 4. Any school ranked in the top 5% in annual growth, based on reading and math combined across all content areas, in the all students group.
- D. All remaining schools not classified pursuant to Steps A-C will be classified as "<u>Developing/Rising school</u>," which is a single classification with an internal ranking system as either closer to Reward (Rising) or closer to Focus (Developing). Within this classification, schools will be classified as follows.
  - 1. Schools with school index scores between 26-44 are identified as developing schools; or
  - 2. Schools with school index scores at or above 45 are identified as rising schools;

Schools that are designated as priority or focus using this index-based, state-level accountability system will be required to implement differentiated interventions for subgroups, undergo

targeted monitoring, and increased planning and documentation around the use of Title I funds. Priority and focus schools will also receive intensive and/or targeted support from the DC OSSE, the DCPS and the PCSB. Further discussion of treatment for priority schools is found in Section 2.D, and further discussion of treatment for focus schools is found in Section 2.E.

# **LEA- and School-Level Accountability**

LEAs will be held accountable based on the reading and math AMOs by subgroup. AMO targets will be set for each LEA in the same way that AMOs are set for schools—by reducing the percent of non-proficient students by half over six years, with all students LEA and subgroup specific targets. Each year OSSE will publish the targets and AMOs for each LEA on LEA report cards. LEAs that fail to achieve AMO targets for the same subgroup in the same subject for 2 consecutive years will be held accountable as described in 2G.

# 2.C REWARD SCHOOLS

2.C.i Describe the SEA's methodology for identifying highest-performing and high-progress schools as reward schools. If the SEA's methodology is not based on the definition of reward schools in ESEA Flexibility (but instead, e.g. based on school grades or ratings that take into account a number of factors), the SEA should also demonstrate that the list provided in Table 2 is consistent with the definition, per the Department's "Demonstrating that an SEA's Lists of Schools Meet ESEA Flexibility Definitions" guidance.

**ESEA Flexibility Guidance Question** - Did the SEA's request identify both highest-performing and high-progress schools as part of its first set of identified reward schools? (Table 2)

**ESEA Flexibility Guidance Question** - Did the SEA describe its methodology for identifying highest-performing and high-progress schools as reward schools? If the SEA's methodology is not based on the definition of reward schools in ESEA Flexibility (but is instead, e.g., based on school grades or ratings that take into account a number of factors), did the SEA also demonstrate that the list provided in Table 2 is consistent with the definition, per the Department's "Demonstrating that an SEA's Lists of Schools Meet ESEA Flexibility Definitions" guidance?

The accountability system incorporates both performance and progress in one overall school index score. However, within the reward school classification, schools that are classified as reward due to high-performance as opposed to those that are classified as reward due to high progress will be identified. A school will be classified as a *high-performing* reward school if it achieves a school index score of above 80 and is not currently classified as a priority or focus school. This annual identification approach will eliminate the possibility of classifying a school as a reward school while the school exhibits significant achievement gaps or low student graduation rate for multiple years. A school will be classified as a *high-progress* reward school if it achieves a school index score that is in the top 5% of annual improvement among all schools. This enables recognition of growth in ELA and mathematics for the number of students who have demonstrated growth from year to year.

Table 2.C.i.1 demonstrates that the list of schools in Table 2 is consistent with the definition for reward schools under the ED's "Demonstrating that an SEA's Lists of Schools Meet ESEA

Flexibility Definitions" guidance document.

Table 2.C.i.1. Compliance with ESEA Flexibility Definitions

Category	Number
Total number of Title I schools	166
Number of reward schools identified by the DC OSSE	19
Total number of schools on list generated based on high performance	19
Total number of schools on list generated based on high progress	8 <sup>3</sup>

The total number of high-progress schools will be identified based on the 2012 statewide assessment results, which will be validated and finalized in July 2012. The inclusion of this new data may result in the identification of additional reward schools.

- 2.C.ii Provide the SEA's list of reward schools in Table 2.
- 2.C.iii Describe how the SEA will publicly recognize and, if possible, reward highest-performing and high-progress schools.

**ESEA Flexibility Guidance Question** - Are the recognition and, if applicable, rewards proposed by the SEA for its highest-performing and high-progress schools likely to be considered meaningful by the schools? Has the SEA consulted with LEAs and schools in designing its recognition and, where applicable, rewards?

#### **SEA Recognition and Rewards**

The DC OSSE has consulted with LEAs and schools to design a recognition process that recognizes and rewards highest-performing and high-progress schools in multiple ways. The DC OSSE developed its current Academic Achievement Awards policy, which is aligned with the current ESEA requirements, during School Year (SY) 2010–11 in consultation with its Title I Committee of Practitioners. The DC OSSE also reserves Title I funds, when available, to make financial rewards to Title I schools.

With 89 percent of publicly-funded District of Columbia schools receiving Title I funding, the Title I funding provides incentives for the majority of DC schools. The plan outlined below builds on the current award policy and leverages reserved funds that remain available. The most significant change is that the DC OSSE will be able to provide financial rewards from reserved Title I funds to highest-performing **and** high-progress Title I schools based upon the identification methodology described in 2.C.i, expanding the criteria to include growth.

<sup>&</sup>lt;sup>3</sup> Eight is an estimated number; the number of schools identified based on high progress will be confirmed when 2012 data is finalized.

#### **Red Ribbon School of Excellence Award**

The DC OSSE will identify schools eligible to receive a Red Ribbon School of Excellence in two categories: proficiency and progress. A reward school may receive both awards in a single year if it meets the criteria for both awards. The types of recognition may include:

- Letter(s) of recognition from the State Superintendent, President of the State Board of Education, Deputy Mayor for Education, and/or the Mayor;
- School visit by the State Superintendent, President of the State Board of Education, Deputy Mayor for Education, and/or the Mayor;
- Certificate identifying the school as a recipient of the Red Ribbon School of Excellence Award for Proficiency and/or for Progress, presented to each school at a State Board of Education meeting;
- Press release announcing Red Ribbon Award recipients;
- Eligibility for the DC OSSE's nomination as National Title I Distinguished School and/or Blue Ribbon School (as a prerequisite; not all Red Ribbon award recipients will be nominated);
- Special invitation to nominate one staff person to compete for one of two new "Red Ribbon Award Recipient" positions (one for proficiency and one for progress) on the DC State Title I Committee of Practitioners;
- Invitation to participate in a Red Ribbon Award colloquium to present or discuss practices that drive proficiency and progress within Title I schools;
- Technical assistance from the DC OSSE to prepare a presentation for the next National Title I Conference;
- Invitation to nominate staff to mentor lower-performing and low-progress schools as Superintendent's Ambassadors;
- Eligibility for Title I schools to apply for financial awards, when funding is available and as described in more detail below.

### **Financial Award**

While all reward schools that meet the criteria to receive a Red Ribbon School of Excellence Award for either proficiency or progress will receive the same non-monetary recognition, the DC OSSE may also identify certain award recipients as eligible to apply for a financial award in any year that funding is available from a reservation of Title I funds under Section 1117(c) of the ESEA (either from that fiscal year or carried over from a previous fiscal year) or from some other source. To clarify, Title I funds will not be used in any non-Title I schools identified as reward schools.

All award recipients that meet the following additional criteria during the school year for which they receive the Red Ribbon School of Excellence award will also be eligible to apply for a financial reward, as funds are available::

Received a Title I allocation and operated a Title I program; and

• Enrolled students without a selective admission process.

To be eligible to apply for this award the school must also identify the practices that led to their high levels of proficiency and/or progress. The school must specify the proposed use of award funds that either: (1) ensures the continuation or expansion of those practices, and/or (2) supports other practices that are designed to build on previous success. The Title I Committee of Practitioners will serve as the review panel and advise the DC OSSE on the selection of schools to receive financial awards.

The DC OSSE will develop and distribute information on a methodology for determining reward amounts for schools selected to receive financial awards. Based on previous consultation with the Title I Committee of Practitioners, awards will take into consideration the size of a school's population, the number of consecutive years the school has met the criteria to receive a Red Ribbon School of Excellence Award, exact rates of proficiency for schools eligible based on high proficiency, and exact rates of progress for schools that are eligible based on high-progress.

# Summary

Reward schools will be recognized and rewarded for demonstrated performance and progress. An accountability system that rewards success plays a critical role in supporting all schools to continue to progress.

# 2.D PRIORITY SCHOOLS

2.D.i Describe the SEA's methodology for identifying a number of lowest-performing schools equal to at least five percent of the State's Title I schools as priority schools. If the SEA's methodology is not based on the definition of priority schools in *ESEA Flexibility* (but instead, e.g. based on school grades or ratings that take into account a number of factors), the SEA should also demonstrate that the list provided in Table 2 is consistent with the definition, per the Department's "Demonstrating that an SEA's Lists of Schools Meet ESEA Flexibility Definitions" guidance.

**ESEA Flexibility Guidance Question** - Did the SEA describe its methodology for identifying a number of lowest-performing schools equal to at least five percent of the State's Title I schools as priority schools? If the SEA's methodology is not based on the definition of priority schools in ESEA Flexibility (but is instead, e.g., based on school grades or ratings that take into account a number of factors), did the SEA also demonstrate that the list provided in Table 2 is consistent with the definition, per the Department's "Demonstrating that an SEA's Lists of Schools Meet ESEA Flexibility Definitions" guidance?

The DC OSSE has proposed a range of cut scores to identify priority schools based on the required definitions for performance and progress under ESEA flexibility described in Section 2.B.

To summarize, priority school identification criteria includes the following order of

# operations:

- 1. Receives SIG funds as a Tier I or Tier II school; or
- 2. Has a graduation rate of 60 percent or less for two consecutive years or more; or
- 3. Has a school index score of 25 or less; or
- 4. Has a participation rate lower than 95 percent in the all students group for two consecutive years.

**ESEA Flexibility Guidance Question** -Did the SEA identify a number of priority schools equal to at least five percent of its Title I schools? Did the SEA's methodology result in the identification of priority schools that are —

- (i) among the lowest five percent of Title I schools in the State based on the achievement of the "all students" group in terms of proficiency on the statewide assessments that are part of the SEA's differentiated recognition, accountability, and support system, combined, and have demonstrated a lack of progress on those assessments over a number of years in the "all students" group;
- (ii) Title I-participating or Title I-eligible high schools with a graduation rate less than 60 percent over a number of years; or
- (iii) Tier I or Tier II schools under the School Improvement Grants (SIG) program that are using SIG funds to fully implement a school intervention model?

Table 2.D.i.1 demonstrates that the list of schools in Table 2 is consistent with the definition for priority schools under the ED's "Demonstrating that an SEA's Lists of Schools Meet ESEA Flexibility Definitions" guidance document.

Table 2.D.i.1. Compliance with ESEA Flexibility Definitions

Category	Number
Total number of Title I schools	166
Minimum number of priority schools required to be identified	8
Number of priority schools identified by the DC OSSE	31
Total number of schools on list generated based on overall rating that are currently Tier I or Tier II SIG schools	14
Total number of schools on list generated based on overall rating that are high schools with a graduation rate of less than 60 percent, based on the adjusted cohort graduation rate, over a number of years	1
Total number of schools on list generated based on all students participation rate of less than 95% for two consecutive years	0
Total number of schools on list generated based on overall rating among the lowest-achieving Title I schools (including the lowest 5%)	16

Because the leaver graduation rate used in 2011 is so much higher than the new adjusted cohort rate used in 2012, few schools are identified as priority based on graduation rate in

2011. Schools are identified and classified based on the order of operations shown above.

The DC OSSE's list of priority schools meets ESEA requirements for the minimum number of schools based on required criteria. In developing the final list of priority schools; however, based in part on input from stakeholder groups, the DC OSSE identified more than the minimum number of schools for support to ensure broader impact and sustained progress.

- 2.D.ii Provide the SEA's list of priority schools in Table 2.
- 2.D.iii Describe the meaningful interventions aligned with the turnaround principles that an LEA with priority schools will implement.

ESEA Flexibility Guidance Question - Are the identified interventions to be implemented in priority schools likely to

- (i) increase the quality of instruction in priority schools;
- (ii) improve the effectiveness of the leadership and the teaching in these schools; and
- (iii) improve student achievement and, where applicable, graduation rates for all students, including English Learners, students with disabilities, and the lowest-achieving students?
- (iv) Has the SEA indicated that it will ensure that each of its priority schools implements the selected intervention for at least three years?

The DC OSSE is committed to closing all achievement gaps and ensuring that all students in the District of Columbia graduate from high school and are college- and career-ready at graduation. To reach this goal, priority schools must make dramatic and rapid improvements that accelerate student achievement. The DC OSSE will provide tools for LEA and school-based improvement teams to assess their needs, develop a plan for improvement, and implement action steps to ensure student learning improves in each priority school. Through collaboration with the DCPS, the PCSB, the Human Capital Task Force, the Student Growth Task Force, the Deputy Mayor of Education's Office, State Board of Education, and other partners, the DC OSSE will enhance the effectiveness and coherence of district systems and the effective integration of external partners to support school improvement.

In addition, the DC OSSE will evaluate, support, and monitor schools through its oversight of the DCPS and the PCSB, as the charter authorizer, around instructional leadership, curriculum, professional development, instruction, assessments, staff evaluation, human capital, and financial/asset management. By doing so, the DC OSSE believes that the District's students will show annual academic growth, raise graduation rates, and close achievement gaps, particularly with regard to students with special needs and ELLs in priority schools.

# **SEA Support**

The Innovation and Improvement team (INI) will use the Cross-Functional Team (CFT) staffed by various DC OSSE personnel from multiple divisions and external partners where appropriate to ensure simultaneous and effective implementation in each priority school of meaningful interventions aligned with all turnaround principles for a minimum of three years. The interventions include strong principal leadership; effective staffing practices and instruction;

curriculum, assessments, and interventions; effective use of time; effective use of data; school climate and culture; and effective family and community engagement. The INI will provide training to enable the CFT to recognize an LEA's successes—both in terms of results in student learning and universal application of effective practice—and its deficiencies, enhancing the motivation for change.

Resources developed by the DC OSSE and used in priority school interventions will include CCSS curriculum and assessments, professional development supporting improved instruction, data systems for improving teaching and learning, guidelines for identifying quality enhanced and extended learning opportunities, and innovative strategies to support special education students, ELLs, and under-performing students.

The CFT will be convened by the INI and will be staffed with experts from each department within the DC OSSE, including Specialized Services, Elementary & Secondary Education, Health & Wellness, Early Childhood Education, and Post-Secondary Education. The fully-staffed CFT will be prepared to start work at the start of School Year (SY) 2012–13.

The DC OSSE senior staff will prioritize the resource needs of the CFT and continually improve the DC OSSE resources based on CFT feedback concerning school-level implementation. This process will efficiently leverage the DC OSSE staff to develop, adopt, or identify resources that can be used across all LEAs while requiring CFT to help support interventions and provide feedback on implementation issues to the INI. Taking the recommendations and advice from the CFT, the INI will work with DCPS and PCSB turnaround experts to determine training needs and provide tailored services to all priority schools, including training on strategies aligned with the seven turnaround principles. This system will be supported by strong communication and accountability for all parties to improve student achievement in these lowest-performing schools. The CFT will also have the freedom and flexibility to look outside of the DC OSSE to adopt resources, materials, or programs it believes will best meet the specific needs of students in the priority schools under its direction.

Since most of the District of Columbia's schools are subject to ESEA, LEAs will have to incorporate the priority schools' individualized improvement plan in a Web-based tool such as Indistar (a system that enables continuous planning, implementation, monitoring, and course adjustment that empowers the DC OSSE senior staff to continually track implementation and make tailored recommendations to achieve desired results in student learning). As a condition of SIG funds, all SIG participating priority schools are required to use Indistar as their web-based tool for improvement plans and monitoring of continuous improvement.

**ESEA Flexibility Guidance Question** - Are the interventions that the SEA described aligned with the turnaround principles and are they likely to result in dramatic, systemic change in priority schools? Do the SEA's interventions include all of the following?

(i) providing strong leadership by: (1) reviewing the performance of the current principal; (2) either replacing the principal if such a change is necessary to ensure strong and effective leadership, or demonstrating to the SEA that the current principal has a track record in improving achievement and has the ability to lead the turnaround effort; and (3) providing the principal with operational flexibility in the areas of scheduling, staff, curriculum, and budget;

- (ii) ensuring that teachers are effective and able to improve instruction by: (1) reviewing the quality of all staff and retaining only those who are determined to be effective and have the ability to be successful in the turnaround effort; (2) preventing ineffective teachers from transferring to these schools; and (3) providing job-embedded, ongoing professional development informed by the teacher evaluation and support systems and tied to teacher and student needs;
- (iii) redesigning the school day, week, or year to include additional time for student learning and teacher collaboration;
- (iv) strengthening the school's instructional program based on student needs and ensuring that the instructional program is research-based, rigorous, and aligned with State academic content standards;
- (v) using data to inform instruction and for continuous improvement, including by providing time for collaboration on the use of data;
- (vi) establishing a school environment that improves school safety and discipline and addressing other nonacademic factors that impact student achievement, such as students' social, emotional, and health needs; and
- (vii) providing ongoing mechanisms for family and community engagement?

Priority schools will be required to implement all seven turnaround principles using intervention strategies that are sufficient to achieve change and demonstrate progress. To ensure effective implementation of strategies addressing all seven turnaround principles, the INI will assign a team member to support the DCPS and the PCSB in creating a first-year plan that includes interventions and supports. All three parties (the DCPS, the PCSB, and the INI) will work to develop a communication plan that helps school staff and parents understand how the interventions are related and required to increase and sustain improved student achievement. This approach will enable staff and parents to better understand the plan and motivate them to put more support behind it.

The identified needs, specific interventions, and progress-monitoring goals will be included in individualized school improvement plans developed for each priority school and approved by the DCPS or the PCSB, as the charter authorizer. The INI, with advice from the CFT, will review plans and make recommendations as needed; at the same time, the INI will monitor the effectiveness of the DCPS's and PCSB's efforts using a common set of expectations.

Although all interventions will be implemented concurrently in priority schools, the interventions themselves are listed separately along with a set of strategies and expected outcomes so that the approach is clearly outlined and the effectiveness goals can be measured accordingly.

#### School Leadership

The priority school must develop a plan to implement one or more of the following intervention strategies:

- Evaluate, in-depth, the performance of the current leadership;
- Implement changes in leadership, where appropriate;
- Focus on instructional leadership including the collection of data and feedback mechanisms for continually improving instruction;
- Partner with a Reward school or obtain a leadership mentor to analyze existing

leadership models and develop a revised leadership plan;

- Provide flexibility in the areas of scheduling, budget, staffing, and curriculum; or
- Other promising strategies that meet this turnaround principle and are sufficient to achieve change and demonstrate progress.

To ensure that priority schools are able to implement the turnaround principles, the INI will monitor the DCPS's and the PCSB's effective oversight of intervention strategies that address school leadership. The effectiveness of these interventions will be measured by improved instructional leadership behaviors of the principal, school, and classroom-level achievement as well as the quality of the improvement plan and implementation. Effectiveness will ultimately be measured by improved student achievement on state-level assessments.

# **Effective Staffing Practices and Instruction**

The priority school must implement one or more of the following intervention strategies:

- Review and retain effective staff that have the ability to be effective in a turnaround effort;
- Develop a recruitment plan that screens out ineffective teachers from transferring into these schools;
- Ensure that all administrators in the school have the skills to effectively evaluate instruction and give quality feedback to teachers;
- Develop an overall recruitment and retention plan for the principal and leadership team;
- Provide additional instruction time for all teachers focused on effective instruction;
- Partner with outside master educators to conduct observations as part of a comprehensive evaluation process that supports reliable observations; or
- Other promising strategies that meet this turnaround principle and are sufficient to achieve change and demonstrate progress.

The INI will monitor the effective implementation of strategies by the DCPS and the PCSB to increase the recruitment, retention, and development of effective teachers and principals. The effectiveness of these interventions will be measured by improved instruction (walkthrough data, formal/informal observations), the teacher evaluation system, and improved student achievement as measured by state-level assessment.

# **Effective Use of Time**

The priority school must implement one or more of the following intervention strategies:

- Increase instructional time for students who need more time to meet the rigorous goals
  of the CCSS;
- Provide additional time focused on learning strategies for effectively working with students with disabilities or ELLs;
- Provide additional time focused on teachers developing and using common assessment

- data to inform and differentiate instruction;
- Focus on effective use of instructional time, including effective transitions and teacher collaborations; or
- Other promising strategies that meet this turnaround principle and are sufficient to achieve change and demonstrate progress.

While the form of these interventions may include extended learning time during the school day, it may also include extended learning opportunities in the form of either before-school or after-school programs consistent with the CCSS. The DC OSSE may partner with organizations (either for-profit or not-for-profit) and school-based entities to identify best practices and strategies for effective extended learning opportunities. Where the LEA, in consultation with the CFT, leaders, teachers, and parents of the priority school, determines that implementation of extended learning opportunities is necessary to help improve student achievement, the INI will work with the school to identify programs. To implement appropriate before-school or after-school tutoring or related supports, the school may provide these services directly or contract with an appropriate provider organization (either for-profit or not-for-profit) or school-based entity.

The INI will monitor the effective implementation of intervention strategies by the DCPS and the PCSB that address use of time. The effectiveness of these interventions will be measured by improved instruction for all students (walkthrough data, formal/informal observations), classroom-level assessment data for all students, and student achievement as measured by state-level assessments.

# Curriculum, Assessment, and Intervention System

The priority school must implement one or more of the following intervention strategies:

- Implement the CCSS and aligned model curriculum and unit assessments;
- Implement research-based interventions for all students two or more grade levels behind in ELA or mathematics; or
- Other promising strategies that meet this turnaround principle and are sufficient to achieve change and demonstrate progress.

The INI will monitor the effective implementation of intervention strategies by the DCPS and the PCSB to prepare all students, including students with disabilities, ELLs, and low-performing students, for college- and career-readiness. The effectiveness of these interventions will be measured by improved instructional data (walkthroughs, formal/informal observations), curriculum implementation data (walkthroughs, formal/informal observations), classroom-level assessment data, intervention implementation and achievement data, and improved student achievement measured by state-level assessments.

# Effective Use of Data

The priority school must implement one or more of the following intervention strategies:

- Use data to inform instruction including, where appropriate, the placement of a fulltime data specialist in the school focused on implementing a system for teachers to develop and use common assessment data funded by school-level Title I funds;
- Provide time for collaboration on the use of data to inform instruction;
- Use formative assessment design and data analysis to improve and differentiate instruction;
- Build the principal's capacity to collect and analyze data for improving instruction and the skills necessary to develop a schedule and system for increasing teacher ownership of data analysis for improving instruction;
- Develop or expand data collection systems to allow for customized, real-time data analysis; or
- Other promising strategies that meet this turnaround principle and are sufficient to achieve change and demonstrate progress.

The INI will monitor the effective implementation of strategies by the DCPS and the PCSB to increase the effective use of data to improve instruction. The effectiveness of this intervention will be measured by an increase in the numbers of teachers using data to inform and differentiate instruction as well as improved student achievement as measured by state-level assessments.

#### School Climate and Culture

The priority school must implement one or more of the following intervention strategies:

- Place, where appropriate, a climate and culture specialist in the school funded with school-level Title I funds to work with the leadership, staff, and families to develop or adopt a plan for creating a climate conducive to learning and a culture of high expectations;
- Address other non-academic factors that impact student achievement, such as students' social, emotional, and health needs by way of additional counseling, access to additional ancillary services, or other supports;
- Build capacity for all staff and leadership to implement a comprehensive plan for creating a climate conducive to learning and a culture of high expectations;
- Use relevant data and to inform appropriate actions for continually improving the climate and culture of the school; or
- Other promising strategies that meet this turnaround principle and are sufficient to achieve change and demonstrate progress.

The INI will monitor the effective implementation of intervention strategies by the DCPS and the PCSB to support the development of a safe and healthy learning environment capable of meeting students' social, emotional, and health needs. The effectiveness of these interventions will be monitored in part using attendance and discipline disaggregated data as well as climate survey responses from students, parents, and staff. Effectiveness will ultimately be measured by improved student achievement on school and state-level assessments.

# **Effective Family and Community Engagement**

The priority school must implement one or more of the following intervention strategies:

- Develop or expand functions of family and community engagement staff to focus engagement on academics;
- Build capacity for family and community engagement staff designed to increase their skill level in developing academically focused engagement opportunities for families and the community;
- Build capacity around development and implementation of effective, academicallyfocused family and community engagement, particularly for students with disabilities and ELLs and their families; or
- Other promising strategies that meet this turnaround principle and are sufficient to achieve change and demonstrate progress.

The INI will monitor the effective implementation of strategies by the DCPS and the PCSB to increase the engagement of families and the community. The effectiveness of these interventions will be measured by the change in the number of family and community engagement opportunities, including academically-focused activities, as well as improvement on key indicators of the school climate survey. In addition, effectiveness will be measured by student achievement in state-level assessments. Finally, the INI will also monitor the extent to which the DCPS and the PCSB are accomplishing the implementation of the interventions aligned to the turnaround principles.

In addition to the turnaround principles described above, the DCPS and the PSCB may select one of the four SIG turnaround models (see <a href="http://www2.ed.gov/programs/sif/2010-27313.pdf">http://www2.ed.gov/programs/sif/2010-27313.pdf</a>) after no fewer than six months and no more than a one-year planning period in each priority school. The four SIG models are as follows:

- 1. <u>Turnaround</u>: Replace the principal, rehire no more than 50 percent of the staff, and grant the new principal sufficient operational flexibility (including in staffing, calendars/time, and budgeting) to implement fully a comprehensive approach to substantially improve student outcomes.
- 2. <u>Restart</u>: Convert the school or close and reopen it under a charter school operator, a charter management organization, or an education management organization selected through a rigorous review process.
- 3. <u>Closure</u>: Close the school and enroll the students who attended that school in other schools in the district that are higher achieving.
- Transformation: Replace the principal and take steps to increase teacher and school leader effectiveness, institute comprehensive instructional reforms, increase learning time, create community-oriented schools, and provide operational flexibility and sustained support.

Schools identified by the DC OSSE as priority schools will have no less than half a year and no more than one year to plan for implementation of selected model and interventions. This time

frame will allow for sufficient collaboration between LEAs, schools, parents, and the school community.

Per ESEA flexibility request requirements for priority schools, the DC OSSE will require the development of a three-year improvement plan from the DCPS and the PCSB for each school identified as a priority school. To assist the school and LEA in development of the plan, a school-level needs assessment or quality school review will be conducted in each priority school by a visiting review team led by the DCPS Office of School Turnaround (for DCPS schools) or the PCSB (for public charter schools) that includes staff from the DC OSSE. Improvement plans for priority schools must incorporate an improvement plan that includes strategies and interventions addressing all seven turnaround principles or a SIG model.

Upon submission of the LEA improvement plan and performance targets for each school, the INI will review and make recommendations as needed. It will also approve the use of the LEA's and/or school's Title I funds to fund the LEA's improvement plan.

To ensure that the DC OSSE can provide effective guidance and support to LEAs and schools, each improvement plan will include annual performance targets set by the DCPS and the PCSB, in consultation with schools and parents, focusing on the more important aspects of each school's individual improvement plan. These ambitious and achievable performance metrics will be tailored to each school based on its data and needs assessment. The DCPS and schools will be allowed to use Title I reservations to support data management and reporting for the purposes of school improvement reporting. The DCPS and the PCSB (on behalf of charter schools) will submit to the DC OSSE mid-year and end-of-year reports for each priority school so that the DC OSSE can provide guidance and recommendations to ensure improvement. This reporting will support the DC OSSE's oversight of the statewide differentiated recognition, accountability, and support system.

# **SEA Monitoring**

During the school's first year of implementation, and for each year thereafter until the school exits status, the INI will monitor the DCPS and the PCSB in their implementation of each school's improvement plan and each school's progress. The INI will then make recommendations that take into account the advice of the CFT to adjust implementation of the improvement plan. Throughout the school year, the INI will also provide support to LEAs and in each priority school as needed. At the end of the school year, the INI will analyze data and conduct monitoring reviews to assess the school's success in implementing the required interventions. The INI will then develop an annual progress report for all priority schools that will be publicly available.

#### **Meaningful Consequences**

To ensure meaningful consequences are implemented for priority schools that do not make progress after full implementation of interventions, the DC OSSE will hold the DCPS and the

PCSB, as the charter authorizer, accountable for making significant progress towards improving achievement and narrowing achievement gaps in each school under their jurisdiction. (see Table 2.D.iii.1).

The DCPS and the PCSB have the primary responsibility for developing and implementing an improvement plan in each school identified as priority. During the first two years of being in priority status, the INI will review the DCPS and PCSB improvement plans and make recommendations that take into account the advice of the CFT as needed. The DCPS and charter LEAs will be required to reserve 20 percent of Title I funds for school-level interventions and supports for priority, focus, and other Title I schools as described throughout Principle 2.

Table 2.D.iii.1: DCPS, PSCB, and the DC OSSE Roles

Year	DCPS and PCSB Role	The DC OSSE Role
1	Develop and implement plan	Review and make recommendations
2	Adjust plan as needed	Review and make recommendations
3	Implement plan approved by the DC OSSE; At end of school year, recommend for closure or alternative governance if school does not meet priority exit criteria after 3 years	Approve plan and prescribe use of funds
4	If school still open under current priority status, implement plan approved by DC OSSE; Consider school closure or alternative governance	If school still open under current priority status, approve plan and prescribe use of funds
5	If school still open under current priority status, implement plan approved by DC OSSE; Consider school closure or alternative governance	If school still open under current priority status, approve plan and prescribe use of funds; At end of school year, recommend for closure or alternative governance if school does not meet priority exit criteria 3 out of 5 years

If a priority school fails to meet the exit criteria after two years, the INI will assume approval authority of the improvement plans submitted by the DCPS and the PCSB for priority schools. The INI will adjust interventions including, but not limited to, the following: a restriction of the flexibility in the use of Title I funds; the requirement that Title I plans address activities that have a greater likelihood of school improvement, such as hiring a school improvement coach and forming partnerships with external organizations with evidence of effectiveness in the area of school improvement; and the implementation of other SIG requirements, such as using the Indistar tool, found at <a href="https://www.centerii.org/SchoolRestructuring/login.aspx">www.centerii.org/SchoolRestructuring/login.aspx</a>, to manage the school improvement plan and activities. Indistar is the District of Columbia's online continuous school

improvement planning and monitoring tool developed by the Center on Innovation and Improvement. It allows schools to assess their implementation of indicators of effective practice, select priority objectives aligned to those indicators, plan action steps to address deficiencies related to those objectives, implement those action steps, and evaluate progress.

If a priority school does not meet the exit criteria for three out of five years, the DC OSSE will assess the school's likelihood of future progress and make a recommendation for closure or alternative governance based on that assessment.

# Summary

Using the DC OSSE school accountability index, priority schools—evidenced by low growth, low achievement, and/or low graduation rates for all students—will require support to implement their program with fidelity. The DC OSSE expects that through intensive intervention and supports more students will be ready for college and careers. To reach this goal, priority schools must make dramatic and rapid improvements that accelerate achievement for all students, including students with disabilities and ELLs. The DC OSSE will provide tools for LEA and school-based improvement teams to assess their needs, develop a plan for improvement, and implement action steps to ensure student learning improves in each priority school.

2.D.iv Provide the timeline the SEA will use to ensure that it's LEAs that have one or more priority schools implement meaningful interventions aligned with the turnaround principles in each priority school no later than the 2014–2015 school year and provide a justification for the SEA's choice of timeline.

**ESEA Flexibility Guidance Question** - Does the SEA's proposed timeline distribute priority schools' implementation of meaningful interventions aligned with the turnaround principles in a balanced way, such that there is not a concentration of these schools in the later years of the timeline?

All priority schools that were previously identified as persistently lowest-achieving schools and that are implementing SIG have already begun implementation of meaningful interventions aligned with the turnaround principles and will complete their three-year SIG interventions by the end of the 2012–13 or 2013–14 school year. Schools are required to implement the interventions for the entire length of the three-year grant period. Having learned the importance of an extended planning period, the DC OSSE will require all newly-identified priority schools to spend at least half of one school year planning for the implementation of meaningful interventions that meet the turnaround principles.

Schools listed in 2.D.ii that were not previously identified as persistently lowest-achieving schools will initiate this planning in School Year (SY) 2012–13 and begin implementation of the selected model by the beginning of SY 2013–14. This means that all newly identified priority schools will be in year two of a three-year intervention model by SY 2014–15.

Table 2.D.iv.1. SIG Cohorts Timeline 2011 to 2015–16

Cohort	2011–12	2012–13	2013–14	2014–15	2015–16
Cohort 1 (8 schools)	Year 2 implementation	Year 3 implementation	Continued monitoring and support	Continued monitoring and support	Continued monitoring and support
Cohort 2 (6 schools)	Year 1 implementation	Year 2 implementation	Year 3 implementation	Continued monitoring and support	Continued monitoring and support
Additional priority schools (17 schools)		Planning year	Year 1 implementation	Year 2 implementation	Year 3 implementation

This timeline aggressively targets persistently low-performing schools for intensive intervention and support by identifying schools beyond the minimum number of schools the SEA is required to identify at this time. This timeline also provides sufficient time for planning by schools, LEAs, and the DC OSSE to ensure full, effective implementation that will lead to dramatic increases in student achievement within newly identified priority schools.

2.D.v Provide the criteria the SEA will use to determine when a school that is making significant progress in improving student achievement exits priority status and a justification for the criteria selected.

**ESEA Flexibility Guidance Question** - Did the SEA provide criteria to determine when a school that is making significant progress in improving student achievement exits priority status? Do the SEA's criteria ensure that schools that exit priority status have made significant progress in improving student achievement? Is the level of progress required by the criteria to exit priority status likely to result in sustained improvement in these schools?

Once a school is identified as a priority school, it will remain in the priority classification for a minimum of three years, and will be required to implement the seven turnaround principles within that three-year period of time. To exit priority status, schools must demonstrate significant progress in improving student achievement and narrowing achievement gaps by meeting all of the following targets for three years, not necessarily consecutive years, within a five-year period:

- School Index Score: Exceed a school index score of 30;
- 4-year Cohort Graduation Rate: Exceed 60 percent; and
- Test participation: Exceed 95 percent participation for the "all students" subgroup.

At the end of each school year during the three-year implementation period, the INI will determine whether each priority school has made significant progress in each of these three areas and will make a summary determination of whether the school is on track to exit priority status.

If a priority school meets the exit criteria at the end of each of the originally planned three years of implementation, then the school will exit priority status at the end of the original

three-year implementation period. If, however, a school does not meet the exit criteria at the end of any year during its three-year implementation, it will be required to adjust its plan and add additional years to its overall intervention timeline until the exit criteria is achieved for three full years within a five-year period. The chart below shows several examples of exit timelines for priority schools; "Yes" indicates that sufficient progress was made, "No" indicates that sufficient progress was not made, and "Exit" indicates that the school exited priority status at the beginning of the school year.

Table 2.D.v.1. Exit Timeline for Priority Schools (Example)

School	Year 1	Year 2	Year 3	Year 4	Year 5	Year 6
School A	Yes	Yes	Yes	Exit		
School B	Yes	No	Yes	Yes	Exit	
School C	No	No	Yes	Yes	Yes	Exit

These criteria ensure that the lowest-performing schools in the District of Columbia are held to high standards for fully and effectively implementing selected intervention models to ensure that student achievement improves significantly over time. Three full years of meeting the exit criteria indicates that the school has built a sustainable foundation for academic achievement that justifies an exit from priority status.

# 2. E FOCUS SCHOOLS

2.E.i Describe the SEA's methodology for identifying a number of low-performing schools equal to at least 10 percent of the State's Title I schools as "focus schools." If the SEA's methodology is not based on the definition of focus schools in *ESEA Flexibility* (but instead, e.g. based on school grades or ratings that take into account a number of factors), the SEA should also demonstrate that the list provided in Table 2 is consistent with the definition, per the Department's "Demonstrating that an SEA's Lists of Schools Meet ESEA Flexibility Definitions" guidance.

**ESEA Flexibility Guidance Question** - Did the SEA describe its methodology for identifying a number of low-performing schools equal to at least 10 percent of the State's Title I schools as focus schools? If the SEA's methodology is not based on the definition of focus schools in ESEA Flexibility (but is instead, e.g., based on school grades or ratings that take into account a number of factors), did the SEA also demonstrate that the list provided in Table 2 is consistent with the definition, per the Department's "Demonstrating that an SEA's Lists of Schools Meet ESEA Flexibility Definitions" guidance?

**ESEA Flexibility Guidance Question** - Is the SEA's methodology for identifying focus schools educationally sound and likely to ensure that schools are accountable for the performance of subgroups of students?

Under its differentiated recognition, accountability, and support system, the DC OSSE will identify focus schools based on the performance of subgroups, both internally as compared to other student groups, and externally as compared to the state average. This approach

ensures that the category of focus schools meets the required definitions for performance and progress under ESEA flexibility.

Schools that meet any of the following criteria, and have not already been classified as priority schools, will be classified as focus schools:

- Disproportionate Subgroup Performance: Has a subgroup that performs
  disproportionately lower than the state average in any tested subject. The threshold
  for this category is a school subgroup index score 20 points or more below the state
  subgroup index score. The disproportionate subgroup index score is calculated as
  follows: (statewide subgroup index score in subject school subgroup index score in
  subject); or
- 2. Within-School Achievement Gaps: Has the largest gap between the highest and lowest performing subgroup index scores within a subject. This is calculated by rank ordering schools based on the difference between the highest subgroup index score and the lowest subgroup index score from each tested subject. Schools are selected from this list based on the largest difference until 10% of the schools in the District of Columbia have been identified as focus schools; or
- 3. **Participation Rate:** Has a subgroup with a participation rate lower than 95 percent for two consecutive years.

**.ESEA Flexibility Guidance Question** - Did the SEA identify a number of focus schools equal to at least 10 percent of the State's Title I schools? Did the SEA's methodology result in the identification of focus schools that have —

- (i) the largest within-school gaps between the highest-achieving subgroup or subgroups and the lowestachieving subgroup or subgroups or, at the high school level, the largest within-school gaps in the graduation rate; or
- (ii) a subgroup or subgroups with low achievement or, at the high school level, a low graduation rate?

Table 2.E.i.1 demonstrates that the list of schools in Table 2 is consistent with the definition for focus schools, as identified above, under the ED's "Demonstrating that an SEA's Lists of Schools Meet ESEA Flexibility Definitions" guidance document.

Table 2.E.i.1 Compliance with ESEA Flexibility Definitions for Focus Schools

Category	Number
Total number of Title I schools	166
Minimum number of focus schools required to be identified	17
Number of focus schools identified by the DC OSSE	17
Total number of schools on list generated that have had a graduation rate less than 60 percent over a number of years	0
Total number of schools on list generated that have greatest within-school gaps (Within-School Achievement Gaps)	0

Total number of schools on list generated based on all students participation rate of less than 95% for two consecutive years	0	
Total number of schools on list generated that have a subgroup or subgroups with low achievement (Disproportionate Subgroup Performance) or at the high school level low graduation rates	17	

**ESEA Flexibility Guidance Question** - Did the SEA identify as focus schools all Title I-participating high schools with a graduation rate less than 60 percent over a number of years that are not identified as priority schools? There are no schools identified as focus based on the graduation rate because schools with a graduation rate lower than 60 percent for two or more consecutive years will always be identified as priority schools in D.C.

- 2. E.ii Provide the SEA's list of focus schools in Table 2.
- 2.E.iii Describe the process and timeline the SEA will use to ensure that its LEAs that have one or more focus schools will identify the specific needs of the SEA's focus schools and their students and provide examples of and justifications for the interventions focus schools will be required to implement to improve the performance of students who are the furthest behind.

**ESEA Flexibility Guidance Question** - Has the SEA demonstrated that the interventions it has identified are effective at increasing student achievement in schools with similar characteristics, needs, and challenges as the schools the SEA has identified as focus schools? Has the SEA identified interventions that are appropriate for different levels of schools (elementary, middle, high) and that address different types of school needs (e.g., all students, targeted at the lowest-achieving students)?

As part of its statewide network of tiered support, the DC OSSE will collaborate and coordinate with the DCPS and the PCSB in the process for supporting schools. Schools identified by the DC OSSE as focus schools will be required to plan for selected models and interventions, and begin implementation of interventions and supports no later than 60 days after the start of the school year. This will allow for sufficient collaborations among LEAs, schools, parents, and the school community, which have requested that the DC OSSE have a clearer oversight role.

The DC OSSE will require the DCPS and the PCSB to develop a two-year improvement plan for each focus school. To assist in the development process, a school-level needs assessment or quality school review will be conducted in each focus school by a visiting review team led by the DCPS Office of School Turnaround (for DCPS schools) or the PCSB (for public charter schools) that includes staff from the DC OSSE. Information gathered from the needs assessment will inform the selection of the targeted interventions and the school's two-year plan. As part of its quality monitoring function, the Innovation and Improvement team (INI) will then make recommendations taking into account the advice of the Cross-Functional Team (CFT) and provide guidance to the DCPS and PCSB around the development and implementation of its school improvement plan.

The identified needs, specific interventions, and progress-monitoring goals will be included in individualized school improvement plans developed for each focus school and approved by the DCPS or the PCSB, as the charter authorizer, taking into account that schools have different quantities and qualities of need. The INI and CFT will review plans and make recommendations as needed; at the same time, the INI will monitor the effectiveness of DCPS's and PCSB's work using a common set of expectations. In addition, the DC OSSE will evaluate, support, and monitor school effectiveness through the DCPS and the PCSB around instructional leadership, curriculum, professional development, instruction, assessments, staff evaluation, human capital and financial/asset management.

The INI will use the CFT as explained in Section 2.A (staffed by various DC OSSE personnel from multiple divisions including school experts and external partners where appropriate) in an advisory role to ensure simultaneous and effective implementation of meaningful interventions in each focus school for a minimum of two years. LEAs will have to incorporate the focus schools' individualized improvement plan in a Web-based tool such as Indistar (a system that enables continuous planning, implementation, monitoring, and course adjustment that empowers the DC OSSE senior staff to make recommendations about changes in practice to achieve desired results in student learning).

To ensure that the INI can provide effective guidance and support to LEAs and schools, each improvement plan will include annual performance targets set by the DCPS and the PCSB, in consultation with schools and parents, focusing on the aspects of each school's individual improvement plan. These ambitious and achievable performance metrics will be tailored to each school based on its data and needs assessment, and will be used by the DC OSSE in its guidance, support, and monitoring of the DCPS and the PCSB. The DCPS and schools will be allowed to use Title I reservation to support data management and reporting for the purposes of school improvement reporting. The DCPS and the PCSB will submit mid-year and end-of-year progress reports to the INI so that the INI can provide guidance and recommendations to the LEA and school. This reporting will support the DC OSSE's oversight of school improvement.

Upon submission by the LEAs of school improvement plans and performance targets for each focus school to the DC OSSE, the DC OSSE will approve the use of Title I funds based on the quality of the school's needs analysis, intervention selection, improvement plan, and the DCPS and the PCSB capacity to implement targeted interventions.

# **Differentiated Interventions for Subgroups**

Focus schools that are identified as not meeting the needs of students based on subgroup performance will be required to implement intervention strategies similar to those research-based differentiated interventions discussed in section 2.D, but which are explicitly focused on the subgroups that placed the school in focus status. School leaders, the DCPS, and the PCSB will determine specific interventions to address the needs of students with disabilities and ELLs in Focus schools.

Focus schools that are identified as not meeting the needs of <u>students with disabilities</u> must include one or more of the following targeted intervention strategies:

- Align the curriculum to the CCSS;
- Increase collaboration among teachers;
- Improve use of data for differentiating instruction;
- Build capacity for all teachers, particularly for special education teachers to better understand the rigor of the CCSS; or
- Other promising strategies that differentiate interventions and are sufficient to achieve change and demonstrate progress.

Focus schools identified as not meeting the needs of <u>ELLs</u> must include one or more of the following targeted intervention strategies that:

- Include research-based strategies for teaching academic English;
- Improve the use of native language support;
- Scaffold learning to meet the rigorous requirements of the CCSS;
- Build capacity for all teachers to learn strategies for meeting the content learning needs of ELLs and to better understand the rigorous requirements of the CCSS; or
- Other promising strategies that differentiate interventions and are sufficient to achieve change and demonstrate progress.

To address the needs of <u>other subgroups of students</u>, the improvement plan must include one or more of the following intervention strategies:

- Build capacity for school leaders focused on instructional leadership including the collection of data and feedback mechanisms for continually improving instruction;
- Provide time for collaboration on the use of data to inform instruction;
- Use formative assessment design and data analysis to improve and differentiate instruction;
- Address other non-academic factors that impact student achievement, such as students' social, emotional, and health needs by way of additional counseling, access to additional ancillary services, or other supports;
- Build capacity for all staff on the effective support of students with disabilities and ELLs and their families;
- Build capacity for all staff on the development and implementation of effective, academically-focused family and community engagement;
- Extend learning time before, during, and after school that is aligned to CCSS; or
- Other promising strategies that address the areas of deficiency that placed the school in focus status and are sufficient to achieve change and demonstrate progress.

The INI team will regularly monitor the DCPS and the PCSB in the implementation and impact of interventions strategies to ensure that all schools are making progress toward increasing student achievement. The CFT will be in constant communication with the DC OSSE

leadership to ensure that the agency is continually designing and providing the resources and guidance most effective to drive school improvement.

# **SEA Monitoring**

The DCPS and the PCSB will be primarily responsible for the implementation of interventions and supports as part of turnaround plans that they have approved for their schools identified as focus and priority. The INI will monitor the progress of the DCPS and the PCSB and make recommendations and implement meaningful consequences, where appropriate.

During a school's implementation of the improvement plan and targeted interventions, the INI will monitor the DCPS's and/or the PCSB's implementation of the improvement plan as well as the school's progress. The INI will then make recommendations to the DCPS and the PCSB to adjust implementation of the improvement plan. Throughout the school year, the INI will also assign assistance liaisons and accountability monitors to provide support to LEAs and focus schools, as needed. At the end of the school year, the INI will analyze data and reports to assess these schools' progress in implementing the targeted interventions. The INI will then develop an annual progress report for all focus schools that will be publicly available.

To ensure effective implementation of strategies addressing the areas of deficiency that placed the school in focus status, the INI will assign a team member to support the DCPS and PCSB in creating a plan that includes appropriate, targeted interventions and supports. All three parties (the DCPS, the PCSB, and the INI) will work to develop a communication plan that helps school staff and parents understand how the interventions are related and required to increase and sustain improved student achievement. This approach will enable staff and parents to better understand the plan and motivate them to put more support behind it.

The INI will monitor the effective implementation of intervention strategies by the DCPS and the PCSB to prepare all students for college- and career-readiness, including students with disabilities, ELLs, and low-performing students.

# **Meaningful Consequences**

To ensure meaningful consequences are implemented for focus schools that do not make progress, the DC OSSE will hold the DCPS and the PCSB, as the charter authorizer, accountable for ensuring schools make significant progress in improving achievement and narrowing achievement gaps in each school under their jurisdiction (see Table 2.E.iii.1).

Similar to the model for priority schools, the DCPS and the PCSB have the primary responsibility of developing and implementing an intervention and support plan for schools identified as focus. During the first two years of being in focus status, the INI will review the DCPS and the PCSB intervention and supports plans and make recommendations that take into account the advice of the CFT as needed. A reservation of 20 percent of the total Title I allocation will be required at the LEA level for school interventions and supports.

Table 2.E.iii.1: DCPS, PSCB, and the DC OSSE Roles

Year	DCPS and PCSB Role	DC OSSE Role
1	Develop and implement plan	Review and make recommendations
2	2 Adjust plan as needed Review and make recommendations	
	If a focus school is re-identified as	focus after 2 years:
3 Implement plan approved by the DC Approve and prescribe use of fun OSSE		Approve and prescribe use of funds
4	Consider school closure or alternative governance	Evaluate whether to recommend for closure or alternative governance

If a focus school fails to meet the exit criteria after two years, the INI will assume approval authority of the school-level plans for interventions and supports. The DCPS and the PCSB will make adjustments to interventions including, but not limited to, the following: a restriction of the flexibility in the use of Title I funds; the suggested redirecting of Title I funds to activities that have a greater likelihood of school improvement, such as hiring a school improvement coach; forming partnerships with external organizations with evidence of effectiveness in the area of school improvement; and the implementation of other SIG requirements such as using the Indistar tool, or a comparable tool to manage the school improvement plan and activities. If a school that was identified as a focus school remains a focus school for a fourth year, the INI will assess the school's likelihood of future progress and evaluate whether to recommend for closure or alternative governance.

# Summary

Focus schools will be held to the same fundamental goals as priority schools for closing all achievement gaps and ensuring that all students in the District of Columbia graduate from high school college- and career-ready. To reach this goal, focus schools must make dramatic and rapid improvements that accelerate student achievement for all students and subgroups. The interventions for focus schools are similar to those for priority schools. The primary difference between the two is that focus school interventions target the subgroup that caused the school to be identified as a focus school. The INI will provide tools for LEA and school-based improvement teams to assess school and student needs, develop a plan for improvement, and implement action steps to ensure student subgroup learning improves in each focus school.

2.E.iv	Provide the criteria the SEA will use to determine when a school that is making significant progress in improving student achievement and narrowing achievement gaps exits focus status and a justification for the criteria selected.

**ESEA Flexibility Guidance Question** - Do the SEA's criteria ensure that schools that exit focus status have made significant progress in improving student achievement and narrowing achievement gaps? Is the level of progress required by the criteria to exit focus status likely to result in sustained improvement in these schools?

At the end of the school year during the two-year implementation of a school improvement plan and targeted interventions, the DC OSSE will determine whether each focus school has made sufficient progress to exit focus school status.

In summary, a school will exit focus status if it meets all of the following criteria:

- 1. No longer meets the definition of a focus school for two consecutive years:
  - Disproportionate Subgroup Performance: Reduces the achievement gap for all subgroups to below 20 for one or more years
  - Within-school Achievement Gap Index: Reduces the within-school achievement gap so that the school would not be identified for a within-school achievement gap
  - Participation: Exceeds 95 percent participation for the subgroup leading to the initial identification; and
- Its lowest-performing subgroups have met their AMOs for two years and/or have demonstrated high growth for two consecutive years as measured by the accountability index.

These criteria ensure that the lowest-performing schools in the District of Columbia are held to high standards for fully and effectively implementing selected intervention models to ensure that student achievement improves and achievement gaps decrease significantly over time. Evidence demonstrating the high standards for meeting the exit criteria indicates that the school has built a foundation for academic achievement that justifies exiting focus status. Only when this has been demonstrated will a school exit focus status.

Through collaboration with the DCPS, the PCSB, the Human Capital Task Force, the Student Growth Task Force, the Deputy Mayor of Education's Office, and other partners, the DC OSSE will enhance the effectiveness and coherence of district systems to support school improvement. In addition, the DC OSSE will evaluate, support, and monitor schools and LEAs around instructional leadership, curriculum, professional development, instruction, assessments, staff evaluation, human capital and financial/asset management. By doing so, the DC OSSE believes that the District of Columbia's students will show annual academic growth, raise graduation rates, and close achievement gaps, particularly with regard to students with special needs and ELLs in focus schools.

The INI will regularly monitor the DCPS's and the PCSB's implementations as well as the impact of the interventions to ensure that all schools are implementing interventions effectively and making progress toward increasing student achievement. The CFT will be in constant communication with the DC OSSE leadership to ensure that the agency is continually designing and providing the resources and guidance most effective to drive school improvement.

# 2.F Provide Incentives and Supports for other Title I Schools

2.F Describe how the SEA's differentiated recognition, accountability, and support system will provide incentives and supports to ensure continuous improvement in other Title I schools that, based on the SEA's new AMOs and other measures, are not making progress in improving student achievement and narrowing achievement gaps, and an explanation of how these incentives and supports are likely to improve student achievement and school performance, close achievement gaps, and increase the quality of instruction for students.

In the District of Columbia, 89 percent of schools receive Title I funds. Therefore, the majority of incentives and interventions outlined in this section and in the preceding sections will apply to nearly all District of Columbia schools.

Educators and professionals in schools are in the best position to identify and respond to student needs. Therefore, the DC OSSE seeks to maximize flexibility at the LEA and school level so that school professionals can plan and implement the most appropriate activities. The DC OSSE's role is to provide the tools necessary for school-based teams to assess needs, develop effective Title I plans, and implement action steps to ensure that student learning improves.

The DC OSSE will provide opportunities and services to all LEAs and schools based on the statewide network of tiered support. The requirements of the ESEA flexibility request align with the DC OSSE's differentiated approach to serving schools and will yield maximum benefit to LEAs, schools, and students.

# **Differentiated Interventions and Supports**

All schools that fail to meet the same AMO for two consecutive years and that are not already identified as priority or focus schools will be identified as schools requiring additional support. In partnership with the DCPS and the PCSB, these schools will be required to identify and respond to the needs of their students.

If a non-priority and non-focus school misses its performance on the same AMO for two consecutive years, the LEA will be required to expand their current Title I plan to describe the interventions and supports that address all students and/or subgroup(s) that missed the school AMOs. Additionally, as part of its Title I plan and Title I grant application, LEAs with schools that do not meet the same AMOs for two consecutive years must describe how the LEA will identify needs based on the school AMOs that were missed, select priority objectives and interventions aligned to those needs, plan action steps to address deficiencies related to those objectives, implement those action steps, and evaluate progress.

The LEA will be required to reserve 20 percent of Title I funds to implement interventions and supports necessary to improve student achievement on the school AMOs that were missed. Interventions and supports to address deficiencies in school-based practices may include one or more of the following options:

- Training to improve the quality of school leadership;
- High-quality curriculum aligned to the CCSS;
- Expansion of learning time before, during and after school to supplement instruction to school-selected students provided by external providers, schools, or LEAs;;
- Assistance in the analysis and use of data;
- Supplemental research-based and job-embedded professional development; or
- Any other activity that is specifically required by an action step included in the Title I
  plan of Title I grant application in support of an objective

The DC OSSE Department of Teaching and Learning (TAL) and the Innovation and Improvement team (INI) team will provide guidelines for updating Title I plans and Title I grant applications at the beginning of the 2012–13 school year.

Each school will be evaluated based on its achievement vis-à-vis targets, implementation of the interventions and supports as described in the revised Title I plan and in the Title I grant application, and the growth of its students as measured by the new accountability system. If the LEA does not meet targets or progress in the areas that were identified in need of improvement based on the school AMOs that were missed, the INI will make recommendations for the use of the 20 percent reservation of Title I funds and intensify guidance, technical assistance, and monitoring. The business rules for the 20 percent reservation and use of Title I funds is described in section 2G.

#### Additional Resources Available to All Schools

Beginning at the end of the 2012–13 school year, the INI will assess, review, and make recommendations to the interventions and supports plan as it relates to the use of the Title I reservation and alignment with the overall Title I program, offer technical assistance targeted to the struggling subgroup(s), and monitor school-level progress for future academic cycles and increase technical assistance when needed.

Schools will be invited and encouraged to attend regional trainings and professional development sessions designed around the DC OSSE interventions and school turnaround principles. The DC OSSE will place additional resources on the DC OSSE website for all schools to access. Online resources include, but are not limited to, webinars, online professional development courses, exemplar lessons aligned to CCSS, and toolkits.

# **SEA Level Engagement**

The engagement of the DC OSSE with LEAs and schools is based on school classification (Table 2.F.i) and AMOs. The OSSE will use AMOs to identify schools that need support with particular subgroups and subjects, which will guide professional development offerings. The DC OSSE will use school classifications to determine levels of support that schools receive. Priority schools will receive intensive interventions, focus schools will receive targeted interventions, and developing and rising schools will receive guided interventions. Reward schools that make progress will receive maximum flexibility in their allocate decisions around Title I and other

federal funds. Many DC OSSE supports remain available to reward schools, including support around CCSS implementation and statewide professional development.

	SEA Engagement with DCPS/PCSB	LEA/School Autonomy over Activities	LEA/School Flexibility in Use of Federal Funds
Priority Schools	Very High	Lower	Lower
Focus Schools	High	Moderate	Moderate
<b>Developing Schools</b>	Moderate	High	High
Rising Schools	Moderate	High	High
Reward Schools	Low	Very High	Very High

Table 2.F.i. The DC OSSE Level of Engagement by School Classification

The DC OSSE will implement a system of incentives and interventions in all District of Columbia schools (Table 2.F.ii).

Table 2.F.ii. The DC OSSE Incentives and Interventions by School Classification

SCHOOL CATEGORY:	Reward School	Rising School	Developing School	Focus School	Priority School
Receive SEA Recognition	Yes	No	No	No	No
Eligible to Receive SEA Financial Reward	Yes	No	No	No	No
Flexibility in the Use of Funds	Yes	Yes	Yes	No	No
Describe Continuous Improvement in Title I Grant Application	Yes	Yes	Yes	Yes	Yes
Implement Interventions and Supports If Statewide AMOs Not Met	Yes	Yes	Yes	Yes	Yes
Implement Turnaround Principles	No	No	No	No	Yes

The INI will monitor interventions and supports while working closely with the Cross-Functional team (CFT) and DC OSSE's senior leadership to ensure that all intervention and support initiatives are tightly coordinated and effective. The INI executes the process and ensures that LEAs comply with critical federal regulations and quality implementation related to school improvement.

# **LEA and School Performance Reports**

The DC OSSE's primary way to hold LEAs and schools accountable for performance is through publicly-available, annual performance reports. Each of an LEA's schools will be evaluated by the CFT based on school achievement on DC CAS assessments and the growth of its students in proficiency level descriptor, information on whether the school met targets for all students and subgroups, assessment participation rates, graduation rates for high schools, and demographic information, and fiscal data. Proficiency and growth will be reported over time for English/Language Arts (ELA), math, science, and composition for all students and for each subgroup. Each of an LEA's school will be compared to all schools in the District as well as to individual schools with similar student demographics. High-performing schools with different demographic compositions will be profiled to identify best practices. These will form the core of exemplars gathered by the DC OSSE to share with all schools, particularly those schools that may have similar demographic profiles.

The DCPS and the PCSB, as the charter authorizer, will be responsible for making data available to staff, parents, and others to aid in the identification of areas in need of improvement and make recommendations for interventions and supports. They will be required to have public meetings to review the data and identify the areas that need improvement. LEAs, the DCPS, and the PCSB will also be required to address performance gaps among subgroups and to develop proposed targets for improvement using the 20 percent reservation of Title I funds. The INI, with input from the CFT, will annually review these goals and will provide targeted technical assistance, where necessary.

Schools not classified as focus or priority status that miss their school AMOs will receive input from the CFT based on review of performance reports to identify areas for improvement, and to identify the combination of state-level services and interventions that could improve student learning.

# **DCPS and PCSB School Reports**

The DC OSSE recognizes that reports from the DCPS and the PCSB provide significant value to LEAs and schools. Both the DCPS School Scorecard and the PCSB PMF provide comprehensive information on school performance that goes beyond the data incorporated into the DC OSSE's system of classifying schools for recognition, accountability, and support. LEAs and schools can use this information to inform a needs assessment and planning for continuous school improvement. LEAs and schools retain the autonomy and responsibility for identifying and implementing strategies and activities that will most significantly and positively affect student achievement.

The DC OSSE's work supplements the work of both the DCPS and the PCSB, which have policies in place to ensure that schools that fail to improve over a significant number of years are closed. The DC OSSE will recommend school closure where appropriate, but the DC OSSE does not have and does not seek authority to require school closure.

#### Summary

The statewide network of tiered recognition, accountability, and support as described in this section will improve academic achievement, increase graduation rates, and close achievement gaps. Working in partnership with the DCPS, the PCSB, and charter LEAs will be critical to the successful implementation of the new accountability system.

# 2.G BUILD SEA, LEA, AND SCHOOL CAPACITY TO IMPROVE STUDENT LEARNING

- 2.G Describe the SEA's process for building SEA, LEA, and school capacity to improve student learning in all schools and, in particular, in low-performing schools and schools with the largest achievement gaps, including through:
  - i. timely and comprehensive monitoring of, and technical assistance for, LEA implementation of interventions in priority and focus schools;
  - ii. ensuring sufficient support for implementation of interventions in priority schools, focus schools, and other Title I schools identified under the SEA's differentiated recognition, accountability, and support system (including through leveraging funds the LEA was previously required to reserve under ESEA section 1116(b)(10), SIG funds, and other Federal funds, as permitted, along with State and local resources); and
  - iii. holding LEAs accountable for improving school and student performance, particularly for turning around their priority schools.

Explain how this process is likely to succeed in improving SEA, LEA, and school capacity.

Building capacity in the SEA, LEAs, and schools is critical for increasing student achievement, improving graduation rates, and closing achievement gaps. Throughout this document, examples of how the DC OSSE as the SEA, the DCPS, the PCSB as the charter authorizer, and charter LEAs will support the work already underway as part of Race to the Top (RTTT) and will be further enhanced to meet the requirements of Common Core State Standards (CCSS) implementation; differentiated recognition, accountability, and support system; and increased teacher effectiveness.

As part of its SEA responsibilities, the DC OSSE will build capacity at the LEA and school level by:

- Providing guidance, technical assistance/support, and opportunities to participate in state-level trainings on CCSS implementation and on anchor papers and other assessment preparation;
- Developing and implementing statewide guidelines for teacher and leader evaluation systems;
- Making information available that helps in the understanding the state-level differentiated recognition, accountability, and support system;
- Leveraging federal resources (Title I, SIG, Title II, Title III, and other federal) to maximize coordination and academic achievement;
- Developing websites and publications that help teachers align instruction to the

common core and share exemplary lessons;

- Providing high-quality data on DC CAS aligned to CCSS;
- Connecting schools struggling with external partners to ensure that students reap the maximum benefit from CCSS; and

The DC OSSE is committed to increasing academic achievement, closing achievement gaps and ensuring that all students in DC graduate from high school college- and career-ready.

**ESEA Flexibility Guidance Question** - Is the SEA's process for ensuring sufficient support for implementation of interventions in priority schools, focus schools, and other Title I schools under the SEA's differentiated recognition, accountability, and support system (including through leveraging funds the LEA was previously required to reserve under ESEA section 1116(b)(10), SIG funds, and other Federal funds, as permitted, along with State and local resources) likely to result in successful implementation of such interventions and improved student achievement?

# **Building DC OSSE Capacity**

As described in Section 2.A, the Division of Elementary and Secondary Education (ELSEC) within the DC OSSE will create a statewide network of tiered recognition, accountability, and support to maximize resources both within and outside of the agency. In the ELSEC division, the Innovation and Improvement team (INI), currently part of RTTT department, will oversee the implementation of the supports provided to LEAs and schools. This department then works to establish the Cross-Functional team (CFT) that will partner and assist LEAs and schools with needs assessment, coordination, and development of federal grants programs, and use of federal funds. The INI will concentrate primarily on priority and focus schools, and will be committed solely to driving capacity for the DC OSSE to deliver support to LEAs to improve student outcomes.

The CFT will include experts from across multiple domains within the DC OSSE and external experts as appropriate. The CFT will participate along with the DCPS and the PCSB in reviews of under-performing schools, assist in diagnosing the causes of schools' challenges, and provide the support and interventions required for meaningful and lasting improvement.

# **CCSS and Educator Evaluation Supports**

To build the capacity of LEAs, the DC OSSE will prioritize support in two critical areas: CCSS and teacher/leader evaluation.

The District of Columbia believes that the adoption and effective implementation of the CCSS will develop college- and career-ready learners. Due to the District of Columbia's small size and geographic footprint, the DC OSSE can comprehensively implement the standards sooner than most states and begin transitioning to aligned assessments. The DC OSSE aims to reach all teachers through state-level support and professional development.

To reach the District of Columbia's teachers of special education students, the Division of Specialized Education Training and Technical Assistance unit, in collaboration with other divisions within the DC OSSE, provides core professional development, training, and technical

assistance to all LEAs in the District. The core professional development program provides high-quality, evidenced-based training to all DC educators with a specific focus on improving the educational outcomes for students with disabilities.

The DC OSSE will help LEAs develop more rigorous teacher and leader evaluation and support systems by providing standards, guidance, and technical assistance. To advance this work, the DC OSSE has formed a teacher effectiveness team that will provide exemplars, technical assistance, and training to LEAs. The team will coordinate peer reviews of proposed LEA teacher and principal evaluation systems and other intra-district collaboration. Principle 3 of this flexibility request provides additional information on educator evaluation systems.

# **Monitoring of and Technical Assistance for Schools**

As discussed throughout Principle 2, the INI will monitor, provide technical assistance to, support, and hold LEAs accountable for interventions in priority and focus schools and other classified schools by first increasing the amount of actionable information on student achievement available to schools, districts, and the public. The new structure within the DC OSSE will also provide improved supports and foster new, high-quality education models so students attending the lowest-performing schools have improved options. The DC OSSE's INI and CFT will be responsible for supporting LEAs and focus and priority schools. Finally, the DC OSSE will use other federal resources, where appropriate, to provide supports and interventions to priority and focus schools.

## **Title I Funds**

Funds that were previously reserved under ESEA section 1116(b)(10) will be leveraged to support the implementation of interventions in schools that fail to meet the same AMOs for two consecutive years and in schools identified as focus or priority, as described throughout Principle 2. Although DC OSSE will not require LEAs to use the funds in a specific way, all decisions relating to the use of the 20 percent reservation must be made based on an LEA's careful analysis of local capacity and based on a comprehensive needs assessment. The LEA must demonstrate in its Title I Grant Application that resources have been allocated to support the interventions described for focus and priority schools and schools that miss the same AMOs for two consecutive years. If school AMOs are met, LEAs will no longer be required to reserve 20 percent of Title I funds in their grant application. Funds may then be used to support instructional programs at the district-level or by providing Title I funds in school allocations under ESEA section 1113(c).

#### **Other Federal Funds**

For focus and priority schools, LEAs may access RTTT and School Improvement Grant (SIG) funding to support the implementation of SIG models in schools that meet the federal criteria for receiving SIG funds. Additionally, the DC OSSE will make available other federal funds including Title I 1003(a), Title II, Title III, and funds from the Scholarships for Opportunities and Results (SOAR) Act to support school improvement.

**ESEA Flexibility Guidance Question** - Is the SEA's process for holding LEAs accountable for improving school and student performance, particularly for turning around their priority schools, likely to improve LEA capacity to support school improvement?

The success of this ESEA flexibility request and its implementation is founded on the belief that the DC OSSE plays both an oversight role as it relates to the statewide differentiated recognition, accountability, and support system, and a supportive role to LEAs and schools. For this reason, the DC OSSE believes in LEA flexibility, within the boundaries set by statute and regulations therein, in implementation of Title I programs and the use Title I funds. For this proposal to be successful, a strong belief in accountability is necessary to improve academic achievement and move students toward college- and career-readiness. As noted above, the PCSB and the DCPS have accountability systems that play a key role in statewide improvement, but they are not included in the waiver as they are not commitments of the SEA. A description of their accountability systems is included in this request as an attachment.

## **LEA Accountability**

As part of its SEA responsibilities, the DC OSSE will report AMOs at the LEA level on an annual LEA report card. For AMO purposes, the LEA-level report card will include AMOs for the DCPS as an LEA (inclusive of all DCPS schools) and for each charter LEA. Any LEA that fails to meet the same LEA-level AMO for two consecutive years will be identified as an LEA requiring additional support. These LEAs will be required to identify low-performing student groups and implement targeted interventions that respond to the needs of those students, and to expand their current LEA Title I plan to describe the interventions and supports that address all students and/or subgroup(s) that missed the LEA AMOs. Additionally, as part of their Title I plans and applications, LEAs that miss the same AMOs for two consecutive years must describe how the LEA will identify needs based on the LEA AMOs that were missed, select priority objectives and interventions aligned to those needs, plan action steps to address deficiencies related to those objectives, implement those action steps, and evaluate progress. The LEAs will additionally be required to reserve a reasonable and necessary amount of Title I funds to implement interventions and supports described in the revised Title I plans to improve student achievement on the LEA AMOs that were missed.

Interventions and supports to address deficiencies in LEA-Level practices may include one or more of the following options:

- Focusing on learning and achievement that includes continuously guiding site-based leadership through performance management and addressing barriers to education goals;
- Recruiting, supporting, and retaining highly-effective staff to build capacity and meet organizational expectations;
- Guiding the implementation of curriculum, instruction, and assessment that align to CCSS;
- Using data for planning and accountability, and distributing results to inform decision-

making;

- Engaging families and the community to promote positive student achievement and behavior;
- Addressing physical, social, and emotional needs of students to ensure safe and supportive learning environments;
- Ensuring equity and adequacy of fiscal and human resources to meet school and student needs; or
- Other strategies that are specifically required by an action step included in the Title I plan or Title I grant application in support of an objective.

The DC OSSE Department of Teaching and Learning and the INI team will provide guidelines for updating LEA Title I plans and Title I grant applications at the beginning of the 2012–13 school year. The DC OSSE Office of Data Management (ODM)—through the Statewide Longitudinal Education Data System (SLED) —will provide LEAs with a variety of data elements that can help guide instructional improvement. The ODM will provide LEAs with access to more comprehensive information on all state assessments, college attainment data, and college-readiness assessments. Over time, ODM will provide technical assistance to LEAs on how to better understand and make effective use of this data.

In addition to LEA level report cards, DC OSSE will issue a report card that includes overall performance of all charter LEAs based on subgroup and "all students" AMOs to gauge student performance and support the monitoring of the PCSB's roles and responsibilities with regard to Title I accountability.

# **SEA Monitoring of LEA Progress**

Each LEA will be evaluated based on its achievement vis-à-vis targets, implementation of the interventions and supports as described in the revised Title I plan and in the Title I grant application, and the growth of its students as measured by the new accountability system. For charter LEAs, the INI will work with the PCSB to ensure that appropriate oversight of interventions and supports, and monitoring of progress takes place. Combined with the activities embedded in the statewide network of tiered support described throughout Principle 2, LEA progress will be monitored on a bi-annual basis by collecting information to gauge implementation of interventions and supports that address the LEA AMOs that were missed. If the LEA does not meet targets or progress in the areas that were identified in need of improvement based on the LEA AMOs that were missed, the INI will make recommendations with input from the CFT for the use of Title I funds and intensify guidance, technical assistance, and monitoring.

**ESEA Flexibility Guidance Question** - Did the SEA describe a process for the rigorous review and approval of any external providers used by the SEA and its LEAs to support the implementation of interventions in priority and focus schools that is likely to result in the identification of high-quality partners with experience and expertise applicable to the needs of the school, including specific subgroup needs?

The DC OSSE will provide LEAs with information regarding effective external turnaround

service providers by the start of SY 2012-13. The DC OSSE will inventory its vendor database to compile a list of external partners that have a record of effectiveness in providing services to schools based on provision of research-based effectiveness models that have the greatest likelihood of increasing student academic achievement, alignment of services to needs of schools and LEAs, and timeliness of service delivery. To ensure that external providers used by LEAs have been rigorously reviewed and approved, the DC OSSE will collect information regarding effectiveness of external turnaround service providers by developing and implementing a performance matrix that takes into account the selection criteria listed above. This information will be made available to LEAs and schools as part of the DC OSSE's annual publication of school turnaround performance reports. External service providers that do not show a record of effectiveness will be given a probationary period not to exceed the next bi-annual review session to demonstrate effectiveness.

#### Summary

The District's proposed statewide system of recognition, accountability, and support will address the broad spectrum of needs in the District of Columbia. The tiered accountability system envisioned in this application capitalizes on the roles and responsibilities of the SEA and the LEAs for school accountability. All of these efforts combined are specifically focused on enhancing performance to improve academic achievement, increase graduation rates, and achieving mastery in the CCSS without creating unnecessary and counterproductive burdens on schools.

# 3.A DEVELOP AND ADOPT GUIDELINES FOR LOCAL TEACHER AND PRINCIPAL EVALUATION AND SUPPORT SYSTEMS

Select the option that pertains to the SEA and provide the corresponding description and evidence, as appropriate, for the option selected.

# Option A

- If the SEA has not already developed and adopted all of the guidelines consistent with Principle 3, provide:
  - i. the SEA's plan to develop and adopt guidelines for local teacher and principal evaluation and support systems by the end of the 2011–2012 school year;
  - ii. a description of the process the SEA will use to involve teachers and principals in the development of these guidelines; and
  - iii. an assurance that the SEA will submit to the Department a copy of the guidelines that it

# Option B

- If the SEA has developed and adopted all of the guidelines consistent with Principle 3, provide:
  - a copy of the guidelines the SEA has adopted (Attachment 10) and an explanation of how these guidelines are likely to lead to the development of evaluation and support systems that improve student achievement and the quality of instruction for students;
  - ii. evidence of the adoption of the guidelines (Attachment 11); and
  - iii. a description of the process the SEA used to

will adopt by the end of the 2011–2012
school year (see Assurance 14).

involve teachers and principals in the development of these guidelines.

Students come first, and the most effective way to improve student learning is to provide them with the most effective professionals, teachers, and school leaders. Effective teachers and school leaders have the skills and knowledge to remove barriers to education and provide the necessary support to maximize students' classroom experiences. Effective school leaders and teachers are those who are best qualified to provide solutions and to improve student outcomes.

The DC OSSE's theory of action with respect to supporting teachers and leaders is that providing exemplary standards, guidance, and technical assistance will help LEAs develop more rigorous teacher and leader evaluation and support systems. Rigorous and meaningful evaluation systems will help identify successful and unsuccessful instructional practices, resulting in increased teacher and leader effectiveness, greater student achievement, and higher graduation rates. Therefore, the DC OSSE's role is to develop policies that allow for local flexibility, provide guidance, disseminate best practices, and ensure effective monitoring by LEAs and the charter authorizer. The state evaluation guidelines and monitoring by the DC OSSE will ensure that teachers and leaders are prominently involved in the development of each LEA's new evaluation system.

The DC OSSE is in a unique position to allow for local flexibility with respect to teacher and principal evaluation systems due to the variety existing in the District's educational landscape. OSSE currently oversees 54 LEAs: one large traditional, school district LEA (DCPS) and 53 charter school LEAs. The DCPS and several of the charter LEAs have already implemented teacher and principal evaluation systems as a result of the DC OSSE's successful Race to the Top (RTTT) application. As described more fully below, each RTTT LEA has a memorandum of understanding (MOU) with the DC OSSE describing how the LEA will meet the RTTT requirements around teacher/principal evaluations. While there is considerable overlap between RTTT requirements and Principle 3 of ESEA flexibility, Principle 3 has three four particular requirements that are not found in RTTT. The DC OSSE will leverage the work that has already been done by enacting statewide guidelines for teacher/principal evaluations that include both RTTT requirements and the three four additional Principle 3 requirements. Accordingly, the DC OSSE has selected option A for this ESEA flexibility request.

With respect to public charter schools, the DC School Reform Act of 1995 provides charter schools with autonomy over personnel, including evaluation systems, hiring, and firing. ESEA likewise recognizes the autonomy of charter schools by allowing charter schools to adhere to the requirements of the State charter laws for the purposes of employing "highly-qualified teachers." According to the ED's ESEA Flexibility Frequently Asked Questions, if the SEA can demonstrate to the ED that all charter schools in the state are held to a high standard of accountability through a strong charter school authorizer system (consistent with the Department's Charter Schools Program (CSP) assurances for SEA grantees), the SEA may allow

its charter schools to develop and implement evaluation and support systems that meet all of the elements of Principle 3 but that do not necessarily adhere specifically to the SEA's guidelines.

Pursuant to a determination of the CSP Director at the U.S. Department of Education dated February 3, 2012, the PCSB is in compliance with assurances 3A and 3B of CSP. This means that the District is considered to have a strong charter school authorizer system. OSSE will, therefore, allow District public charter schools the flexibility to develop and implement evaluation and support systems that meet all of the elements of Principle 3, but that do not necessarily adhere to the DC OSSE-developed guidelines. Charter schools that already participate in RTTT will still be required to comply with those requirements as well as using their flexibility to fully implement the extra requirements of Principle 3 that are not covered by RTTT. The PCSB will ensure that the systems developed by charter schools meet the minimum requirements of Principle 3.

Table 3.A.1 below illustrates the types of LEAs and differences in the application of teacher and leader evaluation system requirements. LEAs are grouped into four categories, depending on their involvement in RTTT.

Table 3.A.1: Categorization of Types of LEAs for Teacher and Leader Evaluation Requirements

	DCPS	Charters
RTTT Participating LEAs	1 LEA	29 LEAs
	(CATEGORY A)	(CATEGORY B)
LEAs Not Participating in	N/A (All DCPS schools participate in RTTT)	21 LEAs <sup>4</sup>
RTTT		(CATEGORY C)

Category A—All DCPS schools participate in RTTT and so have developed teacher and principal evaluation systems that comply with RTTT. The DCPS is the sole LEA that will be required to implement evaluation systems that comply with the statewide guidelines to be implemented by the DC OSSE. The DCPS will need to amend its teacher/leader systems to implement the aspects not currently existing in DCPS's systems developed under RTTT. The primary substantive difference between RTTT and Principle 3 is the use of student growth in non-tested grades and subjects. The DC OSSE has selected in the statewide guidelines a weight of at least 15 percent, which will apply only to DCPS.

<sup>&</sup>lt;sup>4</sup> The District has a total of 54 LEAs. However, the numbers in this chart do not equal 54 because three charter LEAs are not subject to ESEA as they do not provide elementary or secondary education, but instead provide adult education services.

Category B—Charter LEAs currently participating in RTTT will need to amend their systems to incorporate the elements of Principle 3 that are not currently part of their RTTT-compliant teacher/principal evaluation systems, but will not be required to comply with the statewide guidelines developed by the DC OSSE. The primary substantive difference between RTTT and Principle 3 is the use of student growth in non-tested grades and subjects. RTTT participating charter LEAs will have flexibility in how they will incorporate student growth into their evaluation systems for teachers in non-tested grades and subjects and meet the requirements of Principle 3.

Category C—These charter schools do not participate in RTTT. They will have flexibility to develop, pilot, and implement teacher/leader evaluation systems that comply with the requirements of Principle 3, but will not be required to comply with the statewide guidelines developed by the DC OSSE or RTTT. They have flexibility in how they will incorporate student growth into their evaluation systems for teachers in both tested and non-tested grades and subjects and meet the requirements of Principle 3.

To support the implementation of high-quality teacher and leader evaluation systems, the DC OSSE will work closely with LEAs, schools, and other education partners. Specifically, the DC OSSE will develop state evaluation guidelines, develop voluntary professional standards for teachers and leaders, identify exemplary evaluation systems, and provide technical assistance around research and best practices. The DC OSSE will provide training and support for LEAs as they develop their systems, as detailed in the next section of this document, between October 2012 and March 2013. Schools will develop evaluation systems that meet the applicable requirements and will pilot these systems for one year before full implementation. The evaluation system developed by the DCPS will be approved by OSSE, while charter school systems will be approved by the PCSB.

**ESEA Flexibility Guidance Question** - Are the SEA's guidelines likely to result in support for all teachers, including teachers who are specialists working with students with disabilities and English Learners and general classroom teachers with these students in their classrooms that will enable them to improve their instructional practice?

# **Building on Race to the Top (RTTT)**

Increasing teacher and leader effectiveness was a primary goal of the District of Columbia's successful RTTT application. The District of Columbia understands that effective teachers and leaders are the foundation for a high-performing educational system. One of RTTT's primary strategies for increasing teacher and leader effectiveness is to improve the quality and rigor of educator evaluation systems. These systems should provide teachers and leaders with clear expectations, create a common vision of effective instruction for all students, including English language learners (ELLs) and students with disabilities, offer meaningful feedback about how to improve practice, and inform teacher and leader professional development needs. RTTT staff worked with the Human Capital Task Force to develop evaluation requirements with a goal to improve instructional practice in RTTT-participating schools. The Human Capital Task Force consists of representatives from RTTT schools that work on human

capital issues.

As noted above, of OSSE's 54 LEAs, 30 are participating in RTTT. RTTT LEAs comprise about 57 percent of the District's LEAs, and these LEAs enroll approximately 90 percent of the District's students. In its successful RTTT application, the DC OSSE required every LEA to develop a rigorous teacher and leader evaluation system that incorporates student outcomes, includes multiple measures of performance, provides teachers with timely and constructive feedback, and informs human capital decisions. The DC OSSE will modify the RTTT requirements to address new Principle 3 requirements for teacher and leader evaluation systems in the DCPS. Charter RTTT LEAs in the District of Columbia will need to amend their systems to incorporate the elements of Principle 3 that are not currently part of their RTTT-compliant teacher/principal evaluation systems, but will not be required to comply with the statewide guidelines developed by the DC OSSE. Table 3.A.2 below describes the requirements that are met by the RTTT evaluation requirements and those that will need to be added.

Each RTTT LEA has an MOU with the DC OSSE committing the LEA to meet the SEA's RTTT teacher and principal evaluation requirements. While there is considerable overlap between RTTT and Principle 3 of ESEA flexibility, Principle 3 includes four additional elements not found in RTTT. Specifically, the requirements that are <u>not</u> currently addressed in the RTTT Teacher and Leader Evaluation requirements are the following:

- Including student achievement or growth measures for all teacher and leader evaluations;
- Requiring that LEAs take specific procedures to validate measures
- Including teachers and principals in reviewing and revising evaluation systems; and
- Providing training to teachers, evaluators, and other school staff on evaluation systems, including working towards inter-rater reliability

RTTT LEAs will only have to meet the new requirements that were not already included in the RTTT Teacher and Leader Evaluation requirements. For DCPS schools, this will mean ensuring their evaluation systems comply with the statewide guidelines and amending them if necessary. For charter schools that participate in RTTT this will mean amending their systems to address the additional requirements of Principle 3, but not necessarily to address them in the manner recommended by the DC OSSE in statewide guidelines. These RTTT LEAs may apply to the DC OSSE for a waiver to differentiate student achievement and growth measures if they would like to use measures in addition to the DC value-added model for teachers in tested grades and subjects.

<u>Table 3.A.2: RTTT Requirements for Evaluation and Support System That Meet ESEA Flexibility Requirements and</u>
Those That Will Be Added to the New State Guidelines

ESEA Flexibility Requirement	Existing RTTT Requirement?	Will Be Included in State Guidelines?
Teacher and principal evaluation and support systems will be used for continual improvement of instruction	Yes	Yes
Differentiate performance meaningfully by using at least three performance levels	Yes	Yes
Use multiple valid measures in determining performance levels	Yes* (does not address validity)	Yes (State guidelines will also require LEAs to conduct or participate in a validity study)
Include as a significant factor data on student growth for all students (including ELLs and students with disabilities)	Yes* (does not specify a percent of growth data for non-tested grades and subjects)	Yes (State guidelines will require at least 15 percent growth for non-tested grades and subjects)
Include other measures of professional practice (which may be gathered through multiple formats and sources, such as observations based on rigorous teacher performance standards, teacher portfolios, and student and parent surveys)	Yes	Yes
Evaluate teachers and principals on a regular basis	Yes	Yes
Provide clear, timely, and useful feedback, including feedback that identifies needs and guides professional development	Yes	Yes
Use to inform personnel	Yes	Yes

decisions		
Include teachers and principals in reviewing and revising evaluation systems	No* (LEAs have instructional staff as part of RTTT Task Forces)	Yes
Provide training to teachers, evaluators, and other school staff on the evaluation system	No* (LEAs include PD on CCSS and other RTTT requirements in LEA RTTT plan)	Yes

## **Modifying State Requirements**

As noted above, in developing guidelines for compliance with new evaluation and support system requirements under Principle 3, the DC OSSE will build on the RTTT evaluation requirements to address the ED's ESEA flexibility requirements and to reflect lessons learned from the first year of implementation of the RTTT requirements. These guidelines will ensure that the District of Columbia's new evaluation systems offer reliable, valid, and complete data to inform personnel decisions. They also provide leaders and managers with information and tools to offer support to teachers and create opportunities for them to pursue professional development and growth.

Prior to submission of this flexibility waiver request application, the DC OSSE took the following steps towards implementation of statewide evaluation system guidelines:

- **Step 1**: The DC OSSE revised the RTTT guidelines to meet the ED's requirements starting June 4, 2012.
- **Step 2**: The Title I Committee of Practitioners reviewed and commented on the guidelines at a meeting on June 13, 2012.
- **Step 3**: The DC OSSE held a conference call with school leaders, posted the guidelines on the OSSE web site, and shared them with LEA leaders to get feedback on them from all LEAs the week of June 11, 2012.
- **Step 4**: The DC OSSE obtained feedback from the Human Capital Task Force on June 15, 2012 and June 21, 2012.
- **Step 5**: The DC OSSE revised and finalized the guidelines and submitted the guidelines to the ED on June 25, 2012.

The implementation process for these statewide guidelines in the District of Columbia requires only adoption by the DC OSSE after vetting through the Deputy Mayor of Education. Once flexibility has been granted to the District, the DC OSSE will publish the final approved version of the document entitled, "Teacher and Principal Evaluation and Support System Requirements," (Attachment 14) by posting the guidance on its website and distributing it to

LEAs.

## Other RTTT Initiatives that Support Teacher and Leader Effectiveness

Additional RTTT initiatives that align with the goal of increasing teacher and leader effectiveness include the Charter School Teacher Pipelines Grant and the Teacher Preparation Scorecard. The DC OSSE's Charter School Teacher Pipelines Grant supports the development or expansion of teacher residency programs that recruit, train, evaluate, and place highly effective teachers into both traditional and charter public schools in the District of Columbia. This is a competitive grant that is part of the RTTT grant program.

The Teacher Preparation Scorecard is a part of the RTTT program that is intended to evaluate teacher preparation programs in the District of Columbia using a number of performance indicators, including evaluation data, which will measure program completers' impact on student achievement.

Finally, another competitive grant that is part of RTTT, the Professional Learning Communities of Effectiveness grant, focuses on developing professional learning communities that work together to address an educational challenge. Last year, a grant was awarded to a consortium of LEAs led by E. L. Haynes Public Charter School, a high-performing local charter school, to develop an online library of video lessons aligned to the CCSS. In addition, the DC OSSE's Educator Licensure and Accreditation unit plans to incorporate CCSS components in its elementary, English, and mathematics licensure requirements as the unit revamps it state accreditation and licensure requirements in coordination with the signing of a renewed state partnership agreement with the Council for the Accreditation of Educator Preparation (formerly NCATE). The DC OSSE anticipates completing this work by the end of SY 2012–13.

**ESEA Flexibility Guidance Question** - Does the SEA have a process for ensuring that all measures that are included in determining performance levels are valid measures, meaning measures that are clearly related to increasing student academic achievement and school performance, and are implemented in a consistent and high-quality manner across schools within an LEA?

For grades and subjects in which assessments are required under ESEA section 1111(b)(3), does the SEA define a statewide approach for measuring student growth on these assessments?

For grades and subjects in which assessments are not required under ESEA section 1111(b)(3), does the SEA either specify the measures of student growth that LEAs must use or select from or plan to provide guidance to LEAs on what measures of student growth are appropriate, and establish a system for ensuring that LEAs will use valid measures?

Evaluation systems submitted by RTTT LEAs will have to meet the following new criteria:

 Ensuring validity of measures: The DC OSSE will analyze the relationship between student achievement and teacher/leader evaluation ratings for RTTT LEAs by analyzing the correlation between teacher/leader evaluation ratings and student growth and proficiency in a school. PCSB will conduct validity analyses for non-RTTT charter LEAs, and the DCPS will continue to conduct this analysis for its schools. The DC OSSE will provide exemplars of valid observation rubrics that LEAs can choose to adopt.

- <u>Training for teachers, leaders, and evaluators</u>: RTTT LEAs will be required to provide training to all of their evaluators and develop plans to work toward inter-rater reliability among evaluators within the LEA.
- Student growth measures: DCPS schools will be required to include a measure of student achievement as 50 percent of teacher evaluations in tested grades and subjects. Specifically, DCPS schools will be required to include a growth measure based on the DC CAS for at least 30 percent of the evaluation rating and may select another measure of achievement or growth for up to 20 percent of the evaluation rating. Schools will be required to include a measure of student growth as a significant component of principal evaluations. DCPS will have to explain how their student growth measures are consistent with their school mission, values, and goals. Charter RTTT LEAs will still be required to use the District of Columbia value-added model as 50 percent of the evaluation rating for teachers in tested grades and subjects unless they receive a student achievement waiver from the DC OSSE. For DCPS teachers in non-tested grades and subjects in grades K-12, schools will be required to select a measure of growth that will account for at least 15 percent of the evaluation rating. Charter RTTT LEAs will have flexibility in the weights assigned to student growth measures within teacher evaluation systems for teachers in non-tested grades and subjects. The DC OSSE will provide guidance and technical assistance to LEAs in using achievement measures within teacher evaluations.
- Include teachers and principals in reviewing and revising evaluation systems: LEAs will
  be required to describe how they include teachers and principals in reviewing and
  revising teacher and principal evaluation systems.

**ESEA Flexibility Guidance Question** - Does the SEA incorporate student growth into its performance-level definitions with sufficient weighting to ensure that performance levels will differentiate among teachers and principals who have made significantly different contributions to student growth or closing achievement gaps?

#### Student Growth in Teacher and Leader Evaluation Guidelines

To meet the requirements of ESEA flexibility, all schools subject to ESEA will have to incorporate student growth into teacher and leader evaluations. Student growth is defined as the change in student performance over a full school year. This could include a pre-test at the beginning of the year and a post-test at the end of the year, or a pre-test from the prior school year and post-test at the end of the current school year. For teachers in tested grades

and subjects, all LEAs must incorporate data from the state's ESEA required assessments.

All LEAs will have the following three options for including student growth data in teacher evaluations for teachers in non-tested grades and subjects:

- Use a measure of schoolwide growth that is based on the DC CAS in English/Language Arts and/or Mathematics. (The LEA may also include schoolwide growth results based on science and composition assessments when they are available);
- Develop a growth measure that is based on a standardized assessment that is aligned with or relevant to CCSS; or
- Develop student learning objectives for every classroom that are aligned with Common Core State Standards (CCSS) or DC or Industry Standards where CCSS are not available. In grades or subjects in which pre-tests are not available, educators will use all available prior assessments to set appropriate objectives.

In defining achievement measures for teachers in non-tested grades and subjects, LEAs must set achievement objectives based on mastery of Common Core Standards or DC standards where Common Core standards do not exist. Student objectives must require students to demonstrate a particular level of skill and knowledge in that specific course content or subject area. In setting these objectives, educators must consider prior achievement data that is available on their students.

A majority of DC teachers teach in subjects covered by state standards. Of a total 5709 teachers, 96% (5480) of teachers are teaching in subjects where there are state-level student content standards. Of that 96%, 13% (761) of teachers that are ESL, Bilingual Ed & SPED are resource teachers providing pull-out/push-in and/or collaborative consultation to teachers of record. These are not teachers working with a self-contained classroom of SPED students, for example. These resource teachers are covered under the state-level content standards since they are providing support in the core content areas. The remaining 4% (233) of teachers are teaching in subjects where there are no state-level student content standards. Subjects include Home Economics, JRRTOC, Technology, Business and Career & Technical Occupations. Although there are no state-level student content standards, these courses follow established industry standards.

For school leaders in DCPS schools, student growth will be a significant component of an evaluation system consisting of multiple components. For DCPS teachers in tested grades and subjects, 50 percent will be based on student achievement. Specifically, at least 30 percent will have to be a growth measure based on the DC CAS, and the remaining percent will have to be an achievement or growth measure determined by the LEA to make up the 50 percent total required. For DCPS teachers in non-DC CAS grades and subjects, at least 15 percent will have to be based on an LEA-determined measure of student growth. The DCPS will have to explain how their student growth measures are consistent with their school mission, values, and goals, as evaluating school leadership is different than evaluating teacher effectiveness.

Charter LEAs will have to meet the requirements of Principle 3 for incorporating student growth into teacher and leader evaluations. Specifically, charter LEAs must incorporate "as a significant factor data on student growth for all students." DC OSSE will incorporate steps to ensure this requirement is met as part of the MOA between DC OSSE and PCSB.

The student growth requirements are slightly different for RTTT LEAs. RTTT LEAs must use the value-added model (DC CAS) as 50 percent of the evaluation rating for teachers in tested grades and subjects unless they receive a student achievement waiver from the DC OSSE. If their waiver is approved, the LEA must use the value-added model as at least 30 percent of the evaluation rating and can propose other measures of achievement for the remaining percentage to equal 50 percent. The DC OSSE will encourage all LEAs to consider how their evaluation systems are aligned with the CCSS by providing guidance, technical support, and training in thinking through this alignment.

The District would like to take advantage of the expertise of principal managers who will consider multiple components in making human capital decisions about principals. Moreover, most LEAs make decisions about re-appointing principals before student achievement data is available. Therefore, LEAs may use ratings from other components of the evaluation system to make re-appointment decisions and use historical student achievement data as part of that decision as well. Finally, different weights may be appropriate for principals of schools serving different grade levels.

Different weights are also assigned for teachers in tested versus non-tested grades and subjects since student achievement is much harder to measure when standardized assessments are not available, and therefore should be used judiciously in evaluating teachers. For context, the DCPS uses Teacher-Assessed Student Achievement Data (TAS) to measure student achievement in the non-tested grades. Essentially, this a process by which principals and teachers set a goal for student achievement at the beginning of the year, identify an assessment to measure that goal, and then track progress throughout the year. At the end of the year, teachers receive a score from their principal on the data that they present. While TAS is a meaningful measure of student achievement that allows teachers to capture student growth not reflected on the DC CAS, TAS student achievement goals and assessments are not standardized or administered securely. For this reason, DCPS initially assigned a 10 percent weight to the TAS component. They have now implemented TAS for three years and have made improvements each year.

The DC OSSE will provide support to LEAs in developing appropriate growth measures and Student Learning Objectives (SLOs). The DC OSSE will develop guidelines during the 2012-2013 school year for Student Learning Objectives that LEAs can use if they intend to develop SLOs. The DC OSSE will also provide professional development and technical assistance to LEAs in developing and implementing SLOs and other growth measures into their evaluation systems. The DC OSSE has already begun the work of supporting LEAs in incorporating growth

measures into their evaluation systems by hiring an organization with expertise in this area to provide support to RTTT LEAs.

Effective implementation of the inclusion of student growth in teacher and leader evaluation systems will be monitored as part of the DC OSSE on-going monitoring cycle established through RTTT and other federal grant programs. The DC OSSE will monitor DCPS and PCSB to ensure appropriate student growth measures are being used and implemented effectively.

**ESEA Flexibility Guidance Question** - Will the SEA's guidelines ensure that evaluations occur with a frequency sufficient to ensure that feedback is provided in a timely manner to inform effective practice?

ESEA Flexibility Guidance Question - Will it [student growth] be used to inform personnel decisions?

The DC OSSE's Teacher and Principal Evaluation and Support System Requirements oblige that DCPS ensure teachers receive continuous and constructive feedback, since this feedback is critical to improving instructional practice. For teacher and principal evaluation systems for charter LEAs, the PCSB will review and provide feedback to ensure the requirements of Principle 3 are met. In addition to providing specific feedback, LEAs must ensure that schools provide targeted professional development based on evaluation findings to ensure that professional development focuses on the needs of educators in their schools. LEAs will gauge educator performance using a variety of measures to provide a holistic picture of educator performance. Finally, evaluation results are only meaningful if they are used to improve teacher practice and to inform personnel decisions. LEAs must ensure that schools use these results to inform personnel decisions, such as those about compensation, retention, and promotion.

## **Current Evaluation Systems in the District of Columbia**

RTTT LEAs have developed a variety of unique evaluation models that meet RTTT requirements. With the exception of one charter school LEA participating in RTTT, every RTTT LEA has developed an evaluation system that is rigorous and meets the unique needs of the LEA. The DCPS's IMPACT evaluation system is one of the more established systems and has received national attention from researchers, policymakers, and practitioners. KIPP DC provides another model of a rigorous evaluation system that also provides continuous feedback and support to teachers. Below is a description of both of these systems. These examples demonstrate how the District of Columbia can support a variety of evaluation models that are unique yet effective.

**District of Columbia Public Schools:** IMPACT is the DCPS's system for assessing the performance of teachers and other school-based staff. IMPACT ratings for teachers are based on the following elements:

 Student Achievement: The DCPS believes that a teacher's most important responsibility is to ensure that her or his students learn and grow. For this reason, educators are held accountable for the growth their students make on the DC CAS or

- on other assessments if they do not teach a DC CAS grade or subject.
- **Instructional Expertise:** This is assessed through up to five formal observations each year: three by teachers' administrators and two by independent, expert practitioners called master educators. Feedback and guidance for growth are provided in post-observation conferences.
- **Collaboration:** IMPACT factors in collaboration by measuring the extent to which educators work together.
- Professionalism: Teachers are also held accountable for key professional requirements, including following all school policies and procedures and interacting with colleagues, students, families, and community members in a respectful manner.

**KIPP DC:** KIPP DC has a system for evaluating teachers and supporting them in their professional growth through observation, coaching, and feedback. Teachers are evaluated on the basis of the following elements:

- Student Achievement (50 percent): This component includes value-added results for teachers in DC CAS tested grades and subjects and other measures of student achievement for other teachers.
- **School Outcomes Survey (5 percent):** KIPP DC administers a survey that assesses leading indicators of school health to students, parents, and faculty. These indicators assess school culture and climate and teaching and learning.
- Teacher Performance on the Competency Model (35 percent): KIPP DC has a rubric that assesses teachers' performance on six competencies: Planning, Teaching (instruction and delivery), Managing (behavior, culture, and systems), Assessing, Leadership and Professionalism, and Beliefs and Character.
- **School-Wide Achievement (10 percent):** All teachers are evaluated in part based on school-wide performance on the DC CAS and another standardized measure of school-wide performance.

#### **Guidance and Technical Assistance**

The DC OSSE will provide and facilitate technical assistance to LEAs and schools as they develop and implement evaluation and support systems. To ensure alignment with the CCSS, the DC OSSE will provide guidance and technical assistance in aligning the CCSS with teacher and principal evaluation systems and in evaluating teachers of ELLs and students with disabilities. The DC OSSE can use discretionary grant funds to provide technical assistance from national providers to LEAs in developing their systems.

Identifying exemplary evaluation systems is critical to this process. To that end, the DC OSSE will identify exemplary evaluation systems that national organizations have determined are

research-based and have evidence of validity during the winter of 2013. These exemplars will provide guidance to LEAs in developing or modifying their evaluation systems.

The DC OSSE will also develop a webpage that will be the source of information about teacher and principal evaluation requirements, standards, and evaluation systems during the winter of 2013. The webpage will include the DC OSSE policies, information about best practices, and presentation materials that LEAs and schools can use in their communications with teachers and principals. The DC OSSE will also create forums for LEAs and schools to share information about their challenges and successes in implementing teacher and principal evaluation systems.

**ESEA Flexibility Guidance Question** - Are the SEA's guidelines likely to result in differentiated professional development that meets the needs of teachers?

## **Professional Development**

The DC OSSE will provide professional development opportunities to support LEAs and schools in developing and implementing teacher and principal evaluation systems. During SY 2012–13, the DC OSSE will offer professional development sessions to LEAs on designing effective teacher evaluation systems. These sessions will focus on topics such as the components of effective evaluation systems, how to conduct observations and provide useful feedback, and how to ensure inter-rater reliability. Professional development sessions will also focus specifically on how teachers of students with disabilities and ELLs may be evaluated. Since LEAs will develop their own systems, they will be responsible for providing training on the systems themselves.

The DC OSSE will also continue to provide high-quality professional development offerings to teachers and principals throughout the District to help them effectively implement the CCSS and address areas of need identified through evaluations. The Office of Training and Technical Assistance Unit offers a variety of professional learning experiences for special and general educators that focus on the following areas:

- Compliance with federal and local requirements for special education and related services;
- Effective pedagogy and rigorous curriculum, including alignment to the CCSS;
- Implementation of differentiated instruction and behavioral support; and
- Appropriate use of accommodations, modifications, and assistive technologies.

In addition, there are several ways the DC OSSE will support the efforts of LEAs and schools to implement CCSS and to infuse CCSS into classroom teaching and evaluations. For example, the DC OSSE will provide professional development to LEAs and schools on methods for assessing the quality and complexity of texts and their ability to help students respond to text-based questions and write evidence-based responses. The DC OSSE will also assist LEAs and schools with infusing the CCSS in teacher evaluation systems by taking the following steps:

- Providing professional development around interpretation of the CCSS;
- Developing a voluntary competency exam that LEAs and teacher and principal preparation programs can use to assess teachers' knowledge of the CCSS; and
- Helping LEAs review their observation rubrics to ensure they are aligned with the CCSS.

The DC OSSE publishes a guide annually about its many professional development offerings. The Office of Standards, Assessments and Accountability also provides professional development sessions that focus on interpreting the CCSS and their inclusion on the new DC CAS. This office also provides professional development on understanding and interpreting the ACCESS assessment for ELLs and on providing appropriate instruction and assessment for ELLs.

The District of Columbia will also provide targeted professional development for ELL educators. Specifically, these sessions will focus on ELD standards, language differentiation during content instruction and assessment, and the effective use of assessment results to increase student achievement. Several professional development sessions are planned this summer for ELL educators. SDAIE, for example, is a hands-on, practical training that focuses on strategies for making content area instruction comprehensible and meaningful for ELLs in grades 2 through 12. Strategies that participants will learn include cooperative learning, adapting text for ELLs, building on prior knowledge, providing multiple ways to engage, providing comprehensible input, and making a home/school connection. This training will also be provided with a focus on early childhood for pre-kindergarten through first grade.

With stakeholder involvement, the DC OSSE will develop and adopt voluntary teacher, principal, and professional development performance standards by December 2012 as a way of providing guidance to LEAs and schools that are developing new and revising existing evaluation systems. The standards will reflect the skills that teachers are expected to have to teach the CCSS. The DC OSSE will develop teacher performance standards based on the Interstate Teacher Assessment and Support Consortium Standards (InTASC), promising models from other states, the CCSS, and existing LEA standards. The DC OSSE will develop school leadership performance standards based on the Interstate School Leaders Licensure Consortium (ISLLC), New Leaders for New Schools, and promising models from other states as well as LEA standards. For the professional development standards, the DC OSSE will draw from Learning Forward's professional development standards, which articulate a vision of professional development that is continuous, job-embedded, and part of the school day.

**ESEA Flexibility Guidance Question** - Does the SEA's plan include sufficient involvement of teachers and principals in the development of these guidelines?

#### Stakeholder Input

The DC OSSE has received input from the RTTT Human Capital Task Force on revisions to the evaluation system guidelines and will also seek feedback from other key stakeholders.

Beginning in SY 2012–13, the Human Capital Task Force will be expanded to include non-RTTT LEA representatives. The DC OSSE will also create two new advisory groups—a group of teachers and a group of principals from both public charter schools and DCPS schools—that will provide input on the development of teacher, principal and professional development standards. These groups will meet to review drafts of these documents and provide feedback. They will reconvene any time major modifications to the documents are proposed. Finally, the DC OSSE will post the final requirements for all teacher and principal evaluation systems as soon as they are approved by the ED and will conduct webinars and meetings to educate LEAs about the new standards and requirements. LEAs will therefore be required to involve teachers and principals in the development of their evaluation systems and will need to demonstrate in their plans how they will do so.

## **Summary**

By proposing a system of teacher and principal evaluation requirements that leverages the work being done through RTTT and provides flexibility to charter schools, the District is raising the bar for the quality of teacher and principal evaluation and support systems. The DC OSSE will support LEAs in developing rigorous evaluation systems by providing professional development and technical assistance, and by identifying high-quality resources and materials that provide teachers and principals with meaningful feedback.

For additional information, see Attachment 14: Principle 3 Documents

- Definition of Teacher Value-Added Model
- Definition of School-Wide Growth Model

## 3.B Ensure LEAs Implement Teacher and Principal Evaluation and Support Systems

3.B Provide the SEA's process for ensuring that each LEA develops, adopts, pilots, and implements, with the involvement of teachers and principals, including mechanisms to review, revise, and improve, high-quality teacher and principal evaluation and support systems consistent with the SEA's adopted guidelines.

**ESEA Flexibility Guidance Question** - Are the SEA's guidelines likely to result in support for all teachers, including teachers who are specialists working with students with disabilities and English Learners and general classroom teachers with these students in their classrooms that will enable them to improve their instructional practice?

The DC OSSE will coordinate with the DCPS and the PCSB to ensure that all schools subject to ESEA meet the new evaluation system requirements; DCPS schools through adherence to state-adopted guidelines, and charter schools through compliance with Principle 3 in the exercise of their flexibility to develop individual evaluation systems. These more rigorous evaluation systems will permit schools to better focus on teacher and principal needs and areas for improvement to maximize student learning and improve student outcomes. The DC OSSE will also require that schools demonstrate how they involve teachers and principals in the development of these systems.

**ESEA Flexibility Guidance Question** - Does the SEA have a process for reviewing and approving an LEA's teacher and principal evaluation and support systems to ensure that they are consistent with the SEA's guidelines and will result in the successful implementation of such systems?

The DCPS will have to ensure that its teacher and principal evaluation system addresses each of the state guidelines (which will meet the ED's ESEA flexibility requirements) and submit them to the DC OSSE by April 30, 2013. The DCPS will only have to provide evidence of meeting the four new criteria required by the ESEA flexibility request that were not already required by RTTT since all DCPS schools participate in RTTT. The DC OSSE staff will review and approve the plans, providing feedback where necessary. The DC OSSE review will focus on ensuring that the evaluation system meets state requirements.

All charter LEAs subject to ESEA will need to create, pilot, and implement teacher and principal evaluation systems that address ED's ESEA flexibility requirements and submit them to PCSB pursuant to the deadline established by the charter authorizer. RTTT charter LEAs will only have to provide evidence that they have addressed the four new criteria required by the ESEA flexibility request that were not already required by RTTT. The PCSB review will focus on ensuring that the evaluation systems meet Principle 3 requirements.

**ESEA Flexibility Guidance Question** - Does the SEA have a process for ensuring that teachers working with special populations of students, such as students with disabilities and English Learners, are included in the LEA's teacher and principal evaluation and support systems?

LEAs will be required to evaluate all teachers, including those working with special

populations of students, such as students with disabilities and ELLs. The DC OSSE will collect data related to teacher evaluations only as sufficient to ensure that evaluation systems are implemented. Collected individually-identifiable information will not be publicly disclosed by the DC OSSE.

As part of this process, the PCSB will review charter LEA plans for including student achievement and growth measures in evaluations. The DCPS will continue to implement the existing DCPS plan for including student achievement and growth in teacher and principal evaluations. All LEAs will be required to pilot new evaluation systems.

**ESEA Flexibility Guidance Question** - Did the SEA describe the process it will use to ensure that all measures used in an LEA's evaluation and support systems are valid, meaning measures that are clearly related to increasing student academic achievement and school performance, and are implemented in a consistent and high-quality manner across schools within an LEA (i.e., process for ensuring inter-rater reliability)?

**ESEA Flexibility Guidance Question** - Is the pilot broad enough to gain sufficient feedback from a variety of types of educators, schools, and classrooms to inform full implementation of the LEA's evaluation and support systems?

During stakeholder engagement, participants expressed concerns about the capacity of LEAs to conduct validity analyses of their schools' evaluation systems. The DC OSSE had already intended to work with an external research organization to conduct these analyses for RTTT charter LEAs by looking at the correlation between teacher and leader evaluation ratings and student achievement and growth in a school. The DCPS already conducts these analyses and PCSB will conduct the analyses for non-RTTT charter LEAs.

The DC OSSE will review the validity analyses conducted for RTTT LEAs and will provide that information to LEAs so they can make modifications to their systems. All LEAs will also be required to conduct training for evaluators on their evaluation systems to ensure inter-rater reliability.

The DC OSSE has put a plan in place identifying specific milestones, responsible parties, and resource allocation to ensure high-quality implementation of teacher and leader evaluation and support systems across all LEAs by school year 2014–15.

First, the DC OSSE has revised the RTTT guidelines to address the ED's ESEA flexibility guidelines in early June 2012 and will adopt these as the statewide guidelines. As mentioned earlier, there are four new aspects of the system that the guidelines will have to address.

**ESEA Flexibility Guidance Question** - Does the SEA have a process for ensuring that an LEA develops, adopts, pilots, and implements its teacher and principal evaluation and support systems with the involvement of teachers and principals?

With regard to the state guidelines, the DC OSSE solicited feedback on the guidelines from the Title I Committee of Practitioners, members of the Human Capital Task Force, and LEA leaders during webinars or conference calls in early June. The DC OSSE then compiled all of the stakeholder feedback and revised the guidelines. The DC OSSE submitted the guidelines to the ED by June 25, 2012. In the District of Columbia, evaluation guidelines are not required

to be part of collective bargaining negotiations and do not need to be formally approved by the State Board of Education. This means that the DC OSSE will be able to finalize and post the guidelines as soon as they are approved by the U.S. Department of Education.

In June 2012, the DC OSSE solicited members for two new advisory groups—a group of teachers and a group of leaders from both public charter schools and the DCPS—that will provide input on the development of educator performance standards, school leader performance standards, and professional development standards. The groups will meet to develop the standards during July and August 2012. The DC OSSE staff will finalize the standards in September 2012.

As mentioned at the beginning of Section 3.B, the DC OSSE will, upon receipt of the DCPS's evaluation system, review and provide recommendations to ensure that the systems were developed with input from teachers and principals. The PCSB will review and provide recommendations on systems developed by charter schools.

**ESEA Flexibility Guidance Question** - Is the SEA plan for providing adequate guidance and other technical assistance to LEAs in developing and implementing teacher and principal evaluation and support systems likely to lead to successful implementation?

The DC OSSE staff will conduct trainings for LEAs and schools on the new evaluation requirements and standards from October 2012 through November 2012. The DC OSSE will then provide technical assistance to LEAs in designing or modifying effective evaluation systems that meet applicable requirements. The DC OSSE will also create a website that includes resources and exemplars related to teacher and leader evaluation during the winter of 2013.

LEAs will develop their evaluation systems based on the new requirements between January 2013 and April 2013. The DC OSSE will review DCPS evaluation documents in May and June 2013 to provide feedback and ensure that systems developed by local authorities meet the state requirements. The DC OSSE plans to provide final notice to the DCPS of approval by August 1, 2013. The PCSB will review and approve the teacher and principal evaluation plans of charter LEAs and provide evidence to OSSE that all of these LEAs have met the requirements of Principle 3 by August 1, 2013.

In SY 2013–14, non-RTTT schools will pilot evaluation systems that meet the requirements of the flexibility waiver, while RTTT schools will fully implement evaluation systems that meet flexibility waiver requirements since RTTT schools will have already had a pilot year of implementing rigorous evaluation systems. By the beginning of SY 2014–15, all schools subject to ESEA will be fully implementing evaluation systems that meet flexibility waiver requirements.

**ESEA Flexibility Guidance Question** - Is the SEA's plan likely to be successful in ensuring that LEAs meet the timeline requirements by either (1) piloting evaluation and support systems no later than the 2013-2014 school year and implementing evaluation and support systems consistent with the requirements described above no later than the 2014-2015 school year; or (2) implementing these systems no later than the 2013-2014 school year?

Do timelines reflect a clear understanding of what steps will be necessary and reflect a logical sequencing and spacing of the key steps necessary to implement evaluation and support systems consistent with the required timelines?

Table 3.B.i presents key milestones for the implementation of the evaluation systems as discussed.

Table 3.B.i. Key Milestones for the Implementation of Evaluation Systems

Key Milestone or Activity	Detailed Timeline	Party(ies) Responsible	Evidence	Resources	Significant Obstacles
DC OSSE revises RTTT evaluation requirements to meet ESEA flexibility waiver requirements	June 2012	DC OSSE Staff	Draft evaluation guidelines	Two staff members	None
DC OSSE seeks feedback on evaluation guidelines from LEAs, Human Capital Task Force, and Title I Committee of Practitioners	June 2012	DC OSSE Staff	Feedback notes from LEAs, Human Capital Task Force, Title I COP and LEA leaders	Two staff members	None
Solicit members for advisory groups to develop voluntary teacher, leader, and professional development standards	June 2012	DC OSSE staff	List of members	One staff member to solicit volunteers	Finding effective educators who have the time to participate
Submit evaluation guidelines to ED for peer review	June 25, 2012	DC OSSE Staff	Proposed evaluation guidelines	Two staff members	None

Receive feedback from ED on the evaluation guidelines	June–July 2012	ED	Feedback from the ED	ED staff and peer reviewers	Need for prompt turnaround
Finalize, distribute, and post evaluation guidelines	As soon as they are approved by the ED	DC OSSE Staff	Final guidelines that have been distributed to all LEAs and posted on the DC OSSE's website	Two staff members	Need for prompt turnaround
Develop voluntary teacher, leader, and professional development standards	July–August 2012	DC OSSE staff, Teacher Task Force, Leader Task Force, Human Capital Task Force	Draft standards	Two staff members to review model standards and draft the DC OSSE standards and then manage the process for getting input and revising the standards	This will be a time-consuming process: the DC OSSE will have to find the staff capacity to do this or contract it out.
Adopt educator performance and professional development standards	September 2012	DC OSSE staff	Performance standards	One staff member to finalize performance standards	None
Conduct trainings on evaluation requirements and voluntary standards	October– November 2012	DC OSSE staff	Training materials and attendance lists	One staff member to conduct trainings	None

Develop make av SLO guid	ailable	December 2012	DC OSSE staff	Distribution to LEAs, access on website	Two staff members to review model guidelines and draft the DC OSSE guidelines and then manage the process for getting input and revising the guidelines	None
Provide technica assistant needed to creating revising evaluation systems	ce as to LEAs or their on	December 2012– March 2013	DC OSSE Staff	Technical assistance log of issues and responses	One staff member	None
Create w with reso on teach leader evaluation	ources ner and	December 2012– March 2013	DC OSSE staff (with contractor)	Website address	One staff member	Awarding a contract quickly or building on an existing contract vehicle
Charter submit evaluation system process for and approximations.	on plans to r review	By April- May, 2013	PCSB	LEA Evaluation System Plans	LEA staff	None

PCSB and DCPS submit evidence that their LEA systems comply with the applicable standards	July 2013	PCSB and DCPS	Evaluation Review Tracking Sheet	Two staff members to conduct the review process	Allocating staff time to this activity
DC OSSE sends approval notices to PCSB and DCPS regarding their evaluation systems/plans	By August 2013	DC OSSE staff	Approval notices to schools	One staff member	None
Non-RTTT LEAs pilot evaluation systems/full implementation for RTTT LEAs	School year 2013–14	Schools	Approved Evaluation Plans, Monitoring visits	Staff members to conduct monitoring visits	None
Full implementation of evaluation systems for all LEAs	School year 2014–15	LEAs	Monitoring visits	Staff members to conduct monitoring visits	None

## **Summary**

By issuing new state guidelines, the DC OSSE will assist LEAs directly and indirectly via the PCSB and the DCPS with the implementation of rigorous teacher and leader evaluation systems. These systems will offer frequent and timely feedback and will be used to inform professional development needs and personnel decisions. With higher quality information about teacher and leader performance, schools will be better able to design strategies that increase teacher and leader effectiveness and ultimately increase student achievement, raise graduation rates, and close achievement gaps.

## TABLE OF CONTENTS, CONTINUED

For each attachment included in the *ESEA Flexibility Request*, label the attachment with the corresponding number from the list of attachments below and indicate the page number where the attachment is located. If an attachment is not applicable to the SEA's request, indicate "N/A" instead of a page number. Reference relevant attachments in the narrative portions of the request.

LABEL	LIST OF ATTACHMENTS	PAGE				
1	Notice to LEAs	1				
2	Comments on request received from LEAs (if applicable)	6				
3	Notice and information provided to the public regarding the request	68				
4	Evidence that the State has formally adopted college- and career-ready	184				
	content standards consistent with the State's standards adoption process					
5	Memorandum of understanding or letter from a State network of institutions	187				
	of higher education (IHEs) certifying that meeting the State's standards					
	corresponds to being college- and career-ready without the need for remedial					
	coursework at the postsecondary level (if applicable)					
6	State's Race to the Top Assessment Memorandum of Understanding (MOU)	188				
	(if applicable)					
7	Evidence that the SEA has submitted high-quality assessments and academic	213				
	achievement standards to the Department for peer review, or a timeline of					
	when the SEA will submit the assessments and academic achievement					
	standards to the Department for peer review (if applicable)					
8	A copy of the average statewide proficiency based on assessments	214				
	administered in the 2010–2011 school year in reading/language arts and					
	mathematics for the "all students" group and all subgroups (if applicable)					
9	Table 2: Reward, Priority, and Focus Schools	216				
10	A copy of the guidelines that the SEA has developed and adopted for local	222				
	teacher and principal evaluation and support systems (if applicable)					
11	Evidence that the SEA has adopted all of the guidelines for local teacher and	222				
	principal evaluation and support systems					
12	Principle 1 Additional Materials	245				
13	Principle 2 Additional Materials	320				
14	Principle 3 Additional Materials	356				

## ATTACHMENT 1

```
Grant-Skinner, Jeremy (OSSE)
OSSE Comments (OSSE)
Irizarry, Kayleen (OSSE)
 "swright@aprepacademv.org"; "rwilliams@appletreeinstitute.org"; "mmcclure@dcata.org";
  "watson@btwschool.org"; "osmith@bridgespcs.org"; "mreamer@ccpcs.org"; "akokkorus@carlosrosario.org";
 "bwheeler@centercitypcs.org"; "tracy.wright@chavezschools.org"; "kentamos@capcs.org";
 "wstoetzer@centronia.org"; "nhallarman@dcprep.org"; "iniles@elhavnes.org"; "rhasty@eagleacademypcs.org"; "pfaulcon@ecapcs.org"; "cmckay@evenstartdc.org"; "franklinw@ewstokes.org"; "
   scornick@friendshipschools.ora"; "chloe.marshall@imagineschools.com"; "rmcbride@hospitalityhigh.org"
  "uiavanthi@howardroadacademv.org"; "allison.artis@universitymiddleschool.org"; "principal@ideapcs.org";
                                                                @aol.com"; "stacy.scott@imagineschools.com";
  'deborah.williams@inspiredteachingschool.org"; "irene.holtzman@kippdc.org"; "diane@lambpcs.org";
                                   @hotmail.com"; "arodriguez@seeforever.org"; "chooks@meridian-dc.org";
 "kscotchmer@mundoverdepcs.org"; "iross@nationalprepdc.org"; "julie@nextsteppcs.org"
"rallen@optionsschool.org"; "idunham@paulcharter.org"; "tscroggins@pspdc.org"; "rrichardson@lighthouse-academies.org"; "sadiga.al-salam@richardwrightpcs.org"; "bthompson@rootspcs.org";
 "kstacks@seedschooldc.org"; "apiche@scpcs.org";
                                                                                                                                                                                                                                       @gmail.com"; "dknight@stcoletta.org";
"apardo@tmapchs.org"; "kholloway@treeoflifepcs.org"; "jwodatch@tworiverspcs.org"; "lpeale@latinpcs.org"; "ndiagne@wmstpchs.net"; "cferraro@washingtonyuving.org"; "jgoldman@wedjschool.us"; "dan@edops.org"; "tpalmer@aprepacademy.org"; "swright@aprepacademy.org"; "swright@aprepacademy.org"; "swright@aprepacademy.org"; "scannon@aprepacademy.org"; "surns@appletreeinstitute.org"; "rwilliams@appletreeinstitute.org"; "scannon@aprepacademy.org"; "surns@appletreeinstitute.org"; "rwilliams@appletreeinstitute.org"; "surns@appletreeinstitute.org"; "
 "Igonzalez@appletreeinstitute.org"; "akuuskraa@appletreeinstitute.org"; "azummo@appletreeinstitute.org";
 "rblickendorfer@dcata.org"; "srichardson@dcata.org"; "sfrancois@dcata.org"; "mmcclure@dcata.org";
   aduncan@dcata.org"; "mmcclure@dcata.org"; "sgibson@dcata.org"; "@ahotmail.com"; @comcast.ng
                                                                                                                                                                                                                                                                                               @yahoo.com";
                                                                                                                                                                                                                     @comcast.net";
                                                                                                                                                                                                                                                                                                                  @hotmail.com":
@verizon.net"; _______@vahoo.com"; "bfaison@btwschool.org"; "imartin@btwschool.org"; "osmith@bridgespcs.org"; "kmcguinn@bridgespcs.org"; "mward@argv.com"; "pshaw@bridgespcs.org"; "yquzman@bridgespcs.org"; "mreamer@ccpcs.org"; "operations@ccpcs.org"; "ibreyer@ccpcs.org"; "ibreyer@ccpcs.org"; "operations@ccpcs.org"; "ibreyer@ccpcs.org"; "operations@ccpcs.org"; "ibreyer@ccpcs.org"; "operations@ccpcs.org"; "ibreyer@ccpcs.org"; "operations@ccpcs.org"; "ibreyer@ccpcs.org"; "ibreyer@ccpcs.org"; "operations@ccpcs.org"; "ibreyer@ccpcs.org"; "operations@ccpcs.org"; "ibreyer@ccpcs.org"; "operations@ccpcs.org"; "ibreyer@ccpcs.org"; "operations@ccpcs.org"; "ibreyer@ccpcs.org"; "operations@ccpcs.org"; "ibreyer@ccpcs.org"; "operations@ccpcs.org"; "operati
 "kdresden@ccpcs.org"; "wgregory@ccpcs.org"; "aherr@ccpcs.org"; "operations@ccpcs.org";
 "mgray@ccpcs.org"; "chernandez@carlosrosario.org"; "sgutierrez@carlosrosario.org";
"akokkoros@carlosrosario.org"; "rmonroe@carlosrosario.org"; "mpleshaw@carlosrosario.org"; 
"psanchez@carlosrosario.org"; "ktrujillo@carlosrosario.org"; "snewtontryer@centercitypcs.org"; 
"bwheeler@centercitypcs.org"; "ilaychak@centercitypcs.org"; "mlloyd@centercitypcs.org"; "croach-
alymph@centercitypcs.org"; "Imadlock@centercitypcs.org"; "wpopham@centercitypcs.org";
 "smontanogreene@centercitypcs.org"; "erosenblum@centercitypcs.org"; "tcollazo@centronia.org";
 "sreddish@centronia.org"; "susan.flora@chavezschools.org"; "sean.songer@chavezschools.org";
   sah.brown@chavezschools.org"; "jeff.cooper@chavezschools.org"; "gerard.jackson@chavezschools.org";
 "daneen.keaton@chavezschools.org"; "bryan.patten@chavezschools.org"; "irasema.salcido@chavezschools.org";
 "terri.smythriding@chavezschools.org"; "joaquin.tamayo@chavezschools.org";
"yvonne.waller@chavezschools.org"; "raymond.weeden@chavezschools.org"; "tracy.wright@chavezschools.org"; "charlotte.spann@chavezschools.org"; "arturo.martinez@chavezschools.org"; "brendabethea@capcs.org"; "kentamos@capcs.org"; "allocom"; "thinhnquyen@capcs.org"; "rachelleroberts@capcs.org"; "thinhnquyen@capcs.org"; "thinhnquyen@c
 "tobyhairston@capcs.org"; "terrybunton@capcs.org"; "tiphanieedwards@capcs.org";
 "marcalgraham@capcs.org"; "jsloane@k12.com"; "gayleupson@capcs.org"; "bihntroung@capcs.org";
"redelin@dcpcsa.org"; "sreddish@centronia.org"; "amalone@centronia.org"; "wperez@centronia.org"; "ewasow@centronia.org"; "wperez@centronia.org"; "rtyler@centronia.org"; "wstoetzer@centronia.org"; "cyalles@centronia.org"; "raquilera@centronia.org"; "barciniega@centronia.org"; "acuny@centronia.org"; "barciniega@centronia.org"; "acuny@centronia.org"; "cyalles@centronia.org"; "acuny@centronia.org"; "barciniega@centronia.org"; "acuny@centronia.org"; "cyalles@centronia.org"; "acuny@centronia.org"; "cyalles@centronia.org"; "acuny@centronia.org"; "cyalles@centronia.org"; "acuny@centronia.org"; "cyalles@centronia.org"; "cyalles@centronia.org"; "acuny@centronia.org"; "cyalles@centronia.org"; "cyal
 Ramon (DCPS-OAS); Johnson. Curtis (DCPS-OFP); Silverthorne, Janet (DCPS-OFP); Cavetano, Valen (DCPS-
ODA); "matt.bachand@dc.gov"; Cavetano, Valen (DCPS-ODA); Ferrell, Linda (DCPS); "greg.hall@dc.gov";
Haws, Brenda (DCPS); Johnson, Julie E. (DCPS); Koch, Brigitte B. (DCPS); Michel-Herf, Nadja (DCPS); Nyankori,
Richard (DCPS-OOC); Pinkard, Eugene (DCPS); Shin, Sujie (DCPS); Chang, Chiaying (DCPS); Smith, Abigall (DCPS-ES); Youngblood, Regina (DCPS); "kflaherty@elhaynes.org"; "lonelio@elhaynes.org";
 "mrush@elhaynes.org"; "mlong@elhaynes.org"; "igreen@elhaynes.org"; "AShorter@acspca.net";
"ismith@eagleacademypcs.org"; "rahasty@eagleacademypcs.org"; "cpinkney@eagleacademypcs.org"; "thawkins@eagleacademypcs.org"; "ashorter@acscpa.net"; "imallory@eagleacademypcs.org"; "tiettjones@eagleacademypcs.org"; "rivttle@eagleacademypcs.org"; "kmckeon@eagleacademypcs.org";
 "dfoster@ecapcs.org"; "ymenjivar@ecapcs.org"; "wedwards@ecapcs.org"; "pfaulcon@ecapcs.org"; 
"tingraham@ecapcs.org"; "rschultz@ecapcs.org"; "rsimon@ecapcs.org"; "slawson@ecapcs.org";
 "pfaulcon@ecapcs.org"; "Igosselin@evenstartdc.org"; "cmckay@evenstartdc.org";
"bbletzinger@evenstartdc.org"; "kbergey@evenstartdc.org"; "mguardado@evenstartdc.org"; 
"khertzler@evenstartdc.org"; "lpreheim@evenstartdc.org"; "kvanslyck@evenstartdc.org";
"amyd@ewstokes.org"; "Jennifera@ewstokes.org"; "lindam@ewstokes.org"; "erikab@ewstokes.org"; "franklinw@ewstokes.org"; "ashorter@acscpa.org"; "DavidB@ewstokes.org"; "PatriciaG@ewstokes.org"; "FranklinW@ewstokes.org"; "kessex@excelpcs.org"; "kesexe@excelpcs.org"; "kesexe@exce
 "Igoldberg@excelpcs.org"; "cpernell@excelpcs.org"; "cpineda@excelpcs.org"; "sball@excelpcs.org"; "ejanifer@excelpcs.org"; "kfilardo@excelpcs.org"; "pbrantley@friendshipschools.org";
 "tmaultsby@friendshipschools.org"; "csanwo@friendshipschools.org"; "edalton@friendshipschools.org";
 "dhense@friendshipschools.org"; "tsimmons@friendshipschools.org"; "scornick@friendshipschools.org"; "areed@friendshipschools.org"; "mcordell@friendshipschools.org"; "scornick@friendshipschools.org"; "scornick@f
 "bforioe@friendshipschools.ora"; "bhorn@friendshipschools.ora"; "sjohnson@friendshipschools.ora"; "ksmith@friendshipschools.ora"; "ryancey@friendshipschools.ora"; "alexis.johnson@imagineschools.com";
"keniq.coney@imagineschools.com"; "inez.johnson@imagineschools.com";
```

From:

To:

Cc:

Bcc:

```
"chloe.marshall@imagineschools.com"; "valery.dragon@imagineschools.com"; "frank.bonanno@imagineschools.com"; "camille.darden@imagineschools.com";
 "aja.bogan@imagineschools.com"; "michael.depass@imagineschools.com";
"michelle.eure@imagineschools.com"; "vanessa.ford@imagineschools.com";
 "melissa.winters@imagineschools.com"; "jymil.thompson@imagineschools.com"; "dknight@hospitalityhigh.org";
 "tgodbout@hospitalityhigh.org"; "ywang@hospitalityhigh.org"; "rmcbride@hospitalityhigh.org";
 "scarter@hospitalityhigh.org"; "mcousineau@hospitalityhigh.org"; "gsabal@hospitalityhigh.org";
  hayden@hospitalityhigh.org"; "kloyd@hospitalityhigh.org"; "rmcbride@hospitalityhigh.org";
"UJayanthi@howardroadacademy.org"; "rgray@mosaicaeducation.com"; "TJohnson@howardroadacademy.org"; "mlong@howardroadacademy.org"; "ssimmons@howardroadacademy.org"; "rmoore@howardroadacademy.org"; "ypowell@howardroadacademy.org"; "trobinson@howardroadacademy.org"; "kowoh@howardroadacademy.org";
 "kwilliams@howardroadacademy.org"; "lhicks@mosaicaeducation.com";
 "yohance.maqubela@universitymiddleschool.org"; "shirley.martin@universitymiddleschool.org";
"sue.white@universitymiddleschool.org", "claudia.hines@universitymiddleschool.org", "allison.artis@universitymiddleschool.org"; "allison.artis@universitymiddleschool.org"; "loflack@universitymiddleschool.org"; "lbflack@universitymiddleschool.org"; "lbflack@universitymiddleschool.org";
 "john.goudeaux@universitymiddleschool.org"; "depdir@ideapcs.org"; "development@ideapcs.org";
 "businessmanager@ideapcs.org"; "principal@ideapcs.org"; "compliance.officer@ideapcs.org";
 "director@ideapcs.org"; "parkerd@ideapcs.org"; "registrar@ideapcs.org"; "techdirector@ideapcs.org";
"johnsona@ideapcws.org"; "Dep_tech@ideapcs.org"; "managem@aol.com"; "clairdean.black@iapcs.org"; "grutherford52085@aol.com"; "g.dobbins@iapcs.com"; "charles.epps@iapcs.com"; "g.nicholson@iapcs.com"; "charles.epps@iapcs.com"; "g.nicholson@iapcs.com"; "g.dobbins@iapcs.com"; "charles.epps@iapcs.com"; "g.nicholson@iapcs.com"; "g.dobbins@iapcs.com"; "charles.epps@iapcs.com"; "g.dobbins@iapcs.com"; "g.do
  'azalee.webster@iapcs.com"; "melissa.winters@imagineschools.com", "stacey.scott@imagineschools.com",
 "frank.bonanno@imagineschools.com"; "chloe.marshall@imagineschools.com";
 "michael.depass@imagineschools.com", "michele.eure@imagineschools.com",
  'iamahr.mcdaniel@imagineschools.com"; "jymil.thompson@imagineschools.com";
 "deborah.williams@inspiredteachingschool.org"; "zoe.duskin@inspiredteachingschool.org";
 <u>"edmund.han@kippdc.org"; "jniles@elhavnes.org"; "allison.fansler@kippdc.org"; DeJesus, Pedro (DCPS-COO);</u>
"iane.hofffman@kippdc.org"; "irene.holtzman@kippdc.org"; "dana.lourie@kippdc.org"; 
"ihenderson@elhaynes.org"; "candice.chung@kippdc.org"; "dana.lourie@kippdc.org";
 "kristen.musallam@kippdc.org"; "sarah.campbell@kippdc.org"; "colby.richardson@kippdc.org";
 "cristina@lambpcs.org"; "susan@lambpcs.org"; "spage@elhavnes.org"; "Diane@lambpcs.org";
 "ertz@lambpcs.org"; "dana@lambpcs.org"; "dana@lambpcs.org"; "laure@lambpcs.org"; "ana@lambpcs.org";
 "rebecca@layc-dc.org"; "arthur@layc-dc.org"; "andrea@layc-dc.org"; "ginak@layc-dc.org"; "iris@layc-dc.org";
 "I.mckay@mmbethune.org"; "s.bryson@mmbethune.org"; "j.wyche@mmbethune.org";
"m.mckay@mmbethune.org", "i.lewis@mmbethune.org"; "p.loftlin@mmbethune.org"; 
"j.nguetta@mmbethune.org", "jaimewyche@msn.com"; "ddomenici@seeforever.org"; 
"Mkennedy@seeforever.org"; Rawles, Maurice (DYRS); "mvavala@seeforever.org";
"arodriquez@seeforever.org"; "lmurphv@seeforever.org"; "mwhood@seeforever.org"; "rbreedlove@meridian-dc.org"; "dreed@meridian-dc.org"; "bryan@ed-ops.com"; "pwinston@meridian-dc.org"; "ecotton@meridian-dc.org"; "chooks@meridian-dc.org"; "ecotton@meridian-dc.org"; "amfelix@meridian-dc.org";
 "chooks@meridian-dc.org"; "brian@edops.org"; "Isegears@meridian-dc.org"; "dan@edops.org";
"bryan@edops.org"; "jewilliams@meridian-dc.org"; "dan@edops.org"; "ajohnson@mundoverdepcs.org";
 "iross@nationalprepdc.org"; "rmoore@nationalprepdc.org"; "dbrown@nationalprepdc.org";
  "mhubbard@nationalprepdc.org"; "lioseph@nationalprepdc.org"; "kcaesar@nationalprepdc.org";
 "yvette@nextsteppcs.org"; "julie@nextsteppcs.org"; "juancarlos@layc-dc.org"; "claire@layc-dc.org"; "su@layc-
dc.org"; "kareng@layc-dc.org"; "martha@layc-dc.org"; "vitasoto@layc-dc.org"; "shook@optionsschool.org"; "dcranford@optionsschool.org"; "dmontgomery@optionsschool.org"; "cvincent@optionsschool.org"; "cvincent@optionsschool.org"; "rallen@optionsschool.org"; "tmarshall@optionsschool.org"; "tpasschool.org"; "toperts@optionsschool.org"; "gswanson@optionsschool.org"; "roberts@optionsschool.org"; "gswanson@optionsschool.org"; "toperts@optionsschool.org"; "gswanson@optionsschool.org"; "toperts@optionsschool.org"; "gswanson@optionsschool.org"; "toperts@optionsschool.org"; "toperts@optionsschool.org"; "gswanson@optionsschool.org"; "toperts@optionsschool.org"; "toperts@optionsschool.or
 "idunham@paulcharter.org"; "kspriggs@paulcharter.org"; "mabeles@paulcharter.org";
 "kfoster@paulcharter.org"; "dsingh@paulcharter.org"; "msutton@paulcharter.org";
  "iventimiglia@paulcharter.org"; "icason@psp.org"; "cchalkley@psp.org"; "cbooker@hydedc.org";
 "kstafford@psp.org"; "tscroggins@pspdc.org"; "gmushaw@psp.org"; "inolan@psp.org"; "tscroggins@psp.org";
 "rrichardson@lighthouse-academies.org"; "rkelly@lighthouse-academies.org"; "ilolax@lighthouse-
 academies.org"; "bstearns@lighthouse-academies.org"; "shamlin@lighthouse-academies.org";
 "dcpublic@dcpubliccharter.com"; "marco.clark@richardwrightpcs.org"; "alisha.charles@richardwrightpcs.org";
"rofoeabu@msn.com"; "bthompson@rootspcs.org"; "rkuykendall@rootspcs.org"; "wwright@rootspcs.org"; "tbarton@sailpcs.org"; "tbunton@sailpcs.org"; "tjames@sailpcs.org"; "ilafferty-furphy@sailpcs.org"; "alecoin@sailpcs.org"; "roffner@ysadc.org"; "dan@edops.org"; "aneal@ysadc.org"; "roffner@ysadc.org"; "dan@edops.org"; "aneal@ysadc.org"; "roffner@ysadc.org"; "dan@edops.org"; "aneal@ysadc.org"; "roffner@ysadc.org"; "dan@edops.org"; "aneal@ysadc.org"; "roffner@ysadc.org"; "
 "cadams@seedschooldc.org"; "maward@seedschooldc.org"; "rbroadusiwuoha@seedschooldc.org";
 "tposey@seedschooldc.org"; "lwilliamson@scpcs.org"; "Jdufresne@scpcs.org"; "umorris@scpcs.org";
 "apiche@scpcs.org"; "mhester@scpcs.org"; "dstewart@scpcs.org"; "dana.ssmapcs@gmail.com",
 "bgerrard@stcoletta.org"; "sraimo@stcoletta.org"; "krowland@stcoletta.org"; "krowland@stcoletta.org"; "icorazza@stcoletta.org"; "cmandeville@stcoletta.org"; "dknight@stcoletta.org"; "nlewis@stcoletta.org"; "pwilliams@stcoletta.org"; "apardo@tmapchs.org"; "aaustin@tmapchs.org"; "kporter@tmapchs.org"; "a
 "soiones@tmapchs.org"; "isher@tmapchs.org"; "umensabonsu@treeoflifepcs.org"; "nwilliams@treeoflifepcs.org"; "nwilliams@treeoflifepcs.org"; "lmonagan@treeoflifepcs.org";
  "kholloway@treeoflifepcs.org"; "lharvey@treeoflifepcs.org"; "jholloman@treeoflifepcs.org";
  'anettles@treeoflifepcs.org", "vrolle@treeoflifepcs.org"; "djohnson@treeoflifepcs.org";
 "srichardson@tworiverspcs.org"; "jwodatch@tworiverspcs.org"; "aroberson@tworiverspcs.org";
"Idohilhower@tworiverspcs.org"; "jshepperson@tworiverspcs.org"; "aroberson@tworiverspcs.org"; "illorenzen@tworiverspcs.org"; "edelaado@tworiverspcs.org"; "ehou@tworiverspcs.org"; "lilorenzen@tworiverspcs.org"; "bshannon@tworiverspcs.org"; "ssherman@tworiverspcs.org"; "wthornton@tworiverspcs.org"; "mbello@tworiverspcs.org"; "mcutts@latinpcs.org"; "malderton@latinpcs.org"; "dsmith@latinpcs.org"; "mthomas@latinpcs.org"; "lpeale@latinpcs.org"; "kcockrell@latinpcs.org";
```

```
"lpeale@latinpcs.org"; "gizurieta@latinpcs.org"; "pcole@latinpcs.org"; "denise@washingtonyuying.org";
"mary@washintonyuying.org"; "cynthia@washingtonyuying.org"; "cferraro@washingtonyuying.org"
 "maquita@washingtonyuving.org"; "carmen@washingtonyuving.org"; "igoldman@wedischool.us";
 "nctorney@wedischool.us"; "idoarsinkfield@wedischool.us"; "rlawson@wedischool.us"; "dan@edops.org";
 "Imoore@wedjschool.us"; "nbelton@wedjschool.us"; "rcouch@wedjschool.us"; "smiles@wedjschool.us";
  'accountability@wedischool.us"; "maddae@wmstpchs.net"; "mholbrook@wmstpchs.net";
 "mstaggs@wmstpchs.net"; "ndiagne@wmstpchs.net"; "ndiagne@wmstpchs.net"; "sbrunet@wmstpchs.net";
 "crobinson@wmstpchs.net"; "kstafford@wmstpchs.net"; "SWRIGHT@APREPACADEMY.ORG"; "dan@edops.org"; "rwilliams@appletreeinstitute.org"; "sfrancois@dcata.org"; "srichardson@dcata.org"; "srichardson@dcata.org"; "blickendorfer@dcata.org"; "mmcclure@dcata.org"; "@comcast.net"; @chotmail.com";
 "chernandez@carlosrosario.org"; "akokkoros@carlosrosario.org"; "info@carlosrosario.org"; "dbarksdale@centercitypcs.org"; "laychak@centerCityPCS.org"; "jeff.cooper@chavezschools.org"; "Jaychak@centerCityPCS.org"; "jeff.cooper@chavezschools.org"; "susan.flora@chavezschools.org"; "IRASEMA.SALCIDO@CHAVEZSCHOOLS.ORG"; "sean.songer@chavezschools.org"; "l@aol.com"; "rachelleroberts@capcs.org"; "brendabethea@capcs.org"; "KENTAMOS@CAPCS.ORG"; "wperez@centronia.org"; "ewasow@centronia.org"; "sreddish@centronia.org"; "wscott@dcorep.org"; "dleahy@DCPREP.ORG"; "iieppson@dcprep.org"; "slawcon@dcprep.org"; "leahy@condcprep.org"; "leahy@condcprep.org"; "leahy@condcprep.org"; "leahy@condcprep.org"; "slawcon@dcprep.org"; "leahy@condcprep.org"; "slawcon@dcprep.org"; "slawcon@dcp
 "elawson@dcprep.org"; "kwang@dcprep.org"; "kflaherty@elhaynes.org"; "spage@elhaynes.org";
  'rameyer@elhaynes.org"; "ihenderson@elhaynes.org"; "iniles@elhaynes.org"; "ismith@eagleacademypcs.org";
 "sbaghel@eagleacademypcs.org"; "cpinkney@eagleacademypcs.org"; "rahasty@eagleacademypcs.org";
 "ymenjivar@ecapcs.org"; "WEDWARDS@ECAPCS.ORG"; "bryan@edops.org"; "Igosselin@evenstartdc.org"; "cmckay@evenstartdc.org"; "amyd@ewstokes.org"; "erikab@ewstokes.org"; "LindaM@ewstokes.org"; "erikab@ewstokes.org"; "erikab@ewstokes.org"; "erikab@ewstokes.org"; "LindaM@ewstokes.org"; "erikab@ewstokes.org"; "erikab@ewstokes.o
 "ismith@excelpcs.org"; "KSAVAGE@EXCELPCS.ORG"; "csanwo@friendshipschools.org";
 \hbox{$\tt "tmaultsby@friendshipschools.org"; $\tt "pbrantley@friendshipschools.org"; $\tt "DHENSE@FRIENDSHIPSCHOOLS.ORG"$; \\
 "alexis.johnson@imagineschools.com"; "daniel.hudspeth@imagineschools.com"; "chloe.marshall@imagineschools.com"; "Camille.Darden@imagineschools.com"; "ywang@hospitalityhigh.org"; "ywang@hospitalityhigh.o
 "tgodbout@hospitalityhigh.org"; "UJayanthi@howardroadacademy.org"; "rgray@mosaicaeducation.com";
 "ssimmons@howardroadacademy.org"; "TJohnson@howardroadacademy.org";
  shirley.martin@universitymiddleschool.org"; "yohance.maqubela@universitymiddleschool.org";
"SUE.WHITE@UNIVERSITYMIDDLESCHOOL.ORG"; "mtutt@hydedc.org"; "ahedman@hydedc.org"; "JCASON@HYDEDC.ORG"; "fevans7826@aol.com"; "clairdean.black@iapcs.com";
 "GRUTHERFORD52085@AQL.COM"; "melissa.winters@imagineschools.com"; 
"stacey.scott@imagineschools.com"; "development@ideapcs.org"; "director@ideapcs.org";
 "candice.chung@kippdc.org"; "irene.holtzman@kippdc.org"; "jane.hoffman@kippdc.org";
  'edmund.han@kippdc.org"; "SUSAN.SCHAEFFLER@KIPPDC.ORG"; "susan@lambpcs.org"
 "cristina@lambpcs.org"; "DIANE@LAMBPCS.ORG"; "ginak@layc-dc.org"; "rebecca@layc-dc.org"; "andrea@layc-
dc.org"; "arthur@layc-dc.org"; "c.hoggard@mmbethune.org"; "l.mckay@mmbethunepcs.org";
"mvavala@seeforever.org"; "pwinston@meridian-dc.org"; "dreed@meridian-dc.org"; 
"RBREEDLOVE@MERIDIAN-DC.ORG"; "dan@edops.org"; "iross@nationalprepdc.org"; "iross@nationalprepdc.org"; "julie@nextsteppcs.org"; "ryvette@nextsteppcs.org"; "julie@nextsteppcs.org"; "julie@next
  "SHook@optionsschool.org"; "DMONTGOMERY@OPTIONSSCHOOL.ORG"; "kspriggs@paulcharter.org";
"JDUNHAM@PAULCHARTER.ORG"; "dcpublic@dcpubliccharter.com"; "bstearns@lighthouse-academies.org"; "rkellv@lighthouse-academies.org"; "rilolax@lighthouse-academies.org"; "rrichardson@lighthouse-academies.org"; "rofoegbu@msn.com"; "wwright@rootspcs.org"; "bthompson@rootspcs.org";
 "traciepowell@verizon.net"; "roffner@vsadc.org"; "tposey@seedschooldc.org"; "rbiwuoha@hotmail.com";
 "maward@seedschooldc.org"; "CADAMS@SEEDSCHOOLDC.ORG"; "umorris@scpcs.org";
 "Iwilliamson@scpcs.org"; "JDUFRESNE@SCPCS.ORG"; "krowland@stcoletta.org"; "bgerrard@stcoletta.org";
 "sraimo@stcoletta.org"; "jsher@tmapchs.org"; "aaustin@tmapchs.org"; "APARDO@TMAPCHS.ORG"; Kern, Josh
(CONTACT); "umensabonsu@treeoflifepcs.org"; "NWILLIAMS@TREEOFLIFEPCS.ORG"; "srichardson@tworiverspcs.org"; "JWODATCH@TWORIVERSPCS.ORG"; "mcutts@latinpcs.org";
  <u>"dsmith@latinpcs.org", "spearcy@latinpcs.org", "sbrunet@wmstpchs.net"; "ndiagne@wmstpchs.net";</u>
  "maddae@wmstpchs.net"; "denise@washingtonyuying.org"; "MARY@WASHINGTONYUYING.ORG";
"igoldman@wedischool.us"; "nctorney@wedischool.us"; "idoarsinkfield@wedischool.us"; "asimpson@wedischool.us"; "rpohlman@elhaynes.ora"; Cave, Jeralyn (OSSE); Frazier, Brandon (OSSE); Weber, Peter (DCPS-OOC); Basley, Jocelyn (DCPS); Thompson, Theodore L. (DCPS); Anderson, Malika (DCPS);
 Johnson, Damian (DCPS-OFP); Vassall, Merlene (DCPS); Boucher, Kelly (DCPS); Bessler, Robin (OSSE); Branch,
  Laura (OSSE); Brown, Jasent (OSSE); Chait, Robin (OSSE); Croft, Michelle (OSSE); Durso, Emily (OSSE);
 Edogun, Kortne (OSSE); Evans, Renee M. (OSSE); Hamilton, Sheryl (OSSE); Lomax, Erika (OSSE); Maisterra,
 Amy (OSSE); Mitchell, Antoinette (OSSE); Reavis, Tamara (OSSE); Schroden, Angela (OSSE); Taylor, Carolyn
 (OSSE); Terrell, China (OSSE); Tutt, Marva (OSSE); Williams, Chandra (OSSE); Cox, Katherine (OSSE);
 Kardash, Ronda (OSSE); Walker, Valida (OSSE); Feres-Merchant, Darienne (OSSE); Fuller, Faida (OSSE);
 Williams, Victor (OSSE-Contractor); DeSabato, Alfred (OSSE); Hutchins, Marie (OSSE); Wright, Matthews
 (OSSE); Beal, Dorothy (OSSE); Brown, Tanisha (OSSE); Duncan-Lawrence, Kadena (OSSE); Feres, Orman
 (OSSE); Gardner, Marcus (OSSE); Graham, Anthony S. (OSSE); Hardman, Stacy (OSSE); Aponte, Ruth (OSSE);
 Blakey-Tuggle, Michelle (OSSE); Mead, Tonya (OSSE); Neral, John (OSSE); Brown, Valrie (OSSE); Cliff, Myles (OSSE); Naughton, Ingrid (OSSE); Thomas, Stephanie (OSSE); Chandler, La-Kiesha (OSSE); Kennedy, Mabel
 (OSSE); Kramer, Allen (OSSE); Rostas, Zita (OSSE); Marva Tutt (mtutt@howardroadacademy.org); Weber,
 Peter (DCPS-QQC) (peter.weber@dc.gov); Basley, Jocelyn (DCPS) (jocelyn.basley@dc.gov); Thompson,
 Theodore L. (DCPS) (theodore.thompson@dc.gov)
 ESEA Flexibility Application Released for LEA/Public Comment
 Thursday, January 19, 2012 8:10:00 AM
```

Subject: Date:

Attachments: OSSE ESEA.Flexibility.Application.Draft 01-18.12.pdf

OSSE ESEA.Flexibility.FAQs 01-18.12.pdf

#### Dear LEA Representatives,

The Office of the State Superintendent of Education intends to submit a request for flexibility from certain requirements of the Elementary and Secondary Education Act (specifically amendments of No Child Left Behind) to the U.S. Department of Education by February 21, 2012. I am writing today to notify you that a draft of the District of Columbia's <u>ESEA Flexibility Request</u> is now posted publicly. At this link, you will see a statement from the State Superintendent regarding this release, inviting comments on the draft over the next four weeks (through February 14, 2012). You will also find the draft application attached here, along with a document with Frequently Asked Questions.

Please share this information with your agency's staff and stakeholders.

#### Comments

Local educational agencies wishing to comment on this proposed request should submit comments in writing either through this link (preferred) or by email at <a href="mailto:OSSE.Comments@dc.gov">OSSE.Comments@dc.gov</a> by <a href="mailto:5:00 PM">5:00 PM</a> on Tuesday, February 14, 2012. Any comments submitted will be included, without identifying information, in OSSE's request to the U.S. Department of Education.

All my best,

Jeremy Grant-Skinner, J.D.

Deputy Assistant Superintendent
Elementary and Secondary Education
Office of the State Superintendent of Education (OSSE)
Government of the District of Columbia
810 First Street NE, #5021A
Washington, DC 20002
202.724.2343 (Desk)
(Mobile)
202.741.6412 (Main OSSE)

202.741.6412 (Main OSSE) Jeremy.Grant-Skinner@dc.gov www.osse.dc.gov

**Bcc: DC LEA Representatives** 

# ATTACHMENT 2



TO: Kayleen Irizarry
FROM: Pete Weber
DATE: January 4, 2012
RE: NCLB Waiver

Thank you for the opportunity to provide feedback on the Office of the State Superintendent of Education's No Child Left Behind waiver application. We appreciate the hard work and thought you put into this application and are grateful for OSSE's leadership in this work.

I believe that the waiver application process provides The District of Columbia with two great opportunities. First, as a city with an improving systems of traditional public schools and a vibrant system of charter schools, DC has a great deal to be proud of. DCPS has seen double digit gains in reading and math at the elementary and secondary level over the past four years. We have implemented a teacher and principal evaluation system which serves as a model for the nation, and we are leading the way in implementation of the Common Core State Standards. The Charter schools in DC have similar successes to their credit. OSSE misses an opportunity to showcase these achievements in this waiver application. Because these successes align directly with priorities of the U.S Department of Education, including them in the application only helps to make our case and shows that we are already on track.

Second, the waiver application offers DC an opportunity to bring the city together to identify a discrete number of schools in need of dramatic improvement and to maintain focus on those schools until we see genuine improvement. DCPS and charter schools have both shown tremendous capacity to make improvements in schools. It should be the goal of this waiver application to identify a group of schools that are clearly in need of change and to support and advance the innovations that are occurring at the LEA level to address the needs of those schools.

Our concerns fall into four broad categories – accountability systems for schools, interventions in schools, human capital issues, and special education subgroups.

## **Accountability Systems**

The NCLB waiver application identifies an array of factors that will go into determining which schools will be priority schools and focus schools. Without knowing which schools will be identified using this data, it is impossible to determine if the metrics are intuitively correct. However, even without this information, there are three general concerns.

First, the system is, on its face, overly complicated. While NCLB could be faulted for measuring all schools based only on progress towards AYP in reading and math, the proposed system leaves schools with a confusing array of factors to consider. The challenge in DC is not in identifying schools that would benefit from additional attention. Looking at a variety of measures may be a thoughtful means for an LEA to determine how to make improvements at a school. However, using this broad variety of measures leaves open the possibility that we will identify schools that may well not be our neediest.

Second, many of the measures used are new to principals, have not been included in previous high stakes decisions, and have not been areas of focus previously. This is true for metrics such as the DC-CAS Biology score and the DC-CAS Composition score. Given that these measures are new from a school-wide accountability perspective, it would be wise to phase in their use. Schools should have at least a full school year after being informed of the metrics used to identify priority and focus schools to implement changes that could change their status. As a result, a phased in approach to school identification could help with the transition from the old system.

Finally, some of the data to be collected is subject to selection bias, challenging definitions, and difficultly in comparability between DCPS and charter schools. For example, we would need to develop a rule for tracking students who repeated 9<sup>th</sup> grade, but then progressed directly to 11<sup>th</sup> grade. Does that student count toward the 9<sup>th</sup> grade completion figure? We would also need to identify a consistent definition of graduation requirements so that all LEAs could track progress toward graduation in the same way. We would also need to determine if we want to incentivize AP test participation as much scoring a 3 or higher on an AP test. Using this metric in a high-stakes decision may change the way schools handle AP enrollment decisions.

Below is a list of additional concerns related to accountability metrics.

- For the 2011-2012 school year, DCPS has set targets for principals based on AYP in math and reading. Establishing a phased implementation would ensure that principals are not subject to several, inconsistent accountability metrics.
- Phasing in the addition of accountability metrics would allow DC to bridge between the current system and the proposed system while building in additional time for feedback and improved data integrity.
- There is no set of metrics for alternative high schools
- The proposed metrics use advancement to the next grade as a proxy for students being on track
  to graduate; however this is not always the case. Additional time and work could help establish
  a more meaningful metric.
- We should evaluate whether we want to look at a 5 or 6 year graduation rate. While the 4 year
  graduation should be the expectation, we do not want to set up an incentive system that gives
  up on students who are not on a four year track.
- Data for graduation rates (related to credits) are inconsistent between charters and DCPS.
- Given the complexity of the data it may be wise to propose a more general system with a commitment to build in adjustments by a date certain.
- It is unclear if OSSE can consistently track data like 9<sup>th</sup> grade completion rates between DCPS and charters.

#### Interventions

DCPS has been very aggressive about pursuing interventions to help low performing schools. DCPS has reconstituted a significant number of schools, has changed school leadership in more than half of our schools, has implemented an instructional coach model, and has initiated partnership schools. While some of these interventions were completed with the authority granted under NCLB, DCPS was the driving force behind pursing and implementing the reforms. Between DCPS and DC Charter Schools, there is a great deal of innovation in our educational interventions. Through the NCLB waiver process,

the OSSE should seek to foster innovation at the LEA level and provide tools LEAs can use to improve schools. The OSSE should not be narrowly focused on process or compliance.

I have two general concerns about the approach proposed for intervening in low performing schools. First, the application proposes a dramatically increased role for the OSSE when compared to the role played under NCLB. Under the proposal within the waiver, the OSSE requires LEAs to conduct Quality School Reviews, to use the OSSE's online turnaround and management tool, to use CapStar, the district improvement planning and monitoring tool, and to participate in district practice reviews. This amounts to a very process heavy intervention strategy and in many cases is duplicative of what the LEA has already done. This adds undue burdens on LEAs and would force us to spend more attention on process over outcomes.

Second, while I was glad to see that Supplemental Education Services and NCLB School Choice are not featured as intervention models, very few of the intervention strategies listed show promise in improving schools. The application also does not account for prior work that an LEA has done to identify the needs of individual schools. DCPS has conducted Quality School Reviews for years. While these intensive check ups served a meaningful purpose at one time, given the rich data we have on student performance through paced interim assessments and DC-CAS scores, on teacher performance through IMPACT ratings, and on instructional practice from our instructional coaches, this model for information collection is no longer helpful. A much more abbreviated "desktop" QSR would be a more efficient means of collecting available data quickly.

Below is a list of additional concerns related to intervention strategies:

- The rewards section is trite and will not have a meaningful impact on school performance.
- The application is, overall, heavy on committees.
- It would be more beneficial to students for the OSSE to provide funding for good high quality PD instead of reviews.
- DCPS has, to date, avoiding participating in the CAPSTAR system because it is not customizable and because we have an existing means of collecting data.
  - Application does not contemplate how proposed interventions will mesh with prior interventions.

#### **Human Capital**

DCPS has made work on human capital issues the cornerstone of our reform. From a model teacher evaluation system to a revolutionary teacher contract to meaningful performance pay, DCPS has been a national leader in addressing human capital in our schools. Much of this work has been supported by DC's Race to the Top grant. As a result, the waiver application draws liberally from the Race to the Top grant application. This is the correct approach. Where there are small differences between the two applications, I would like assurance that the inconsistent systems will not hamper DCPS' ability to continue innovating or create an overly confusing system of requirements.

#### Special Education

Consistent with the notion that NCLB's use of subgroups may have identified schools unfairly for improvement; the OSSE's application eliminates sub groups and instead focuses on the lowest 25% of students at any given school. While this approach is clear, it ignores the historic challenges that DC schools in general, and DCPS in particular, have faced with regard to special education populations.

Instead, the OSSE could consider looking at modified assessments (including read aloud assessments) for some special education students. In addition, given the challenges of special education students transferring from charter schools to DCPS school and from DCPS schools to non-public schools, we could look to measures of retention as a measure of success. Finally, the proposal to modify SEDS to accommodate drop down menus so that Common Core Standards can be incorporated into IEPs is an idea that deserves considerably more review before it is proposed in a waiver application.

We view this waiver application as the next step in our progress in reforming education in Washington DC. Done well, this waiver will give us a great opportunity to further target resources to the schools that are most in need and to implement interventions that will improve student learning. We are excited to work with the OSSE to ensure that we realize these important goals.



January 4, 2012

Kayleen Irizarry
Assistant Superintendent of Elementary and Secondary Education
Office of the State Superintendent of Education
810 1<sup>st</sup> St., NE
Ninth Floor
Washington, DC 20002

Dear Ms. Irizarry,

PCSB staff appreciates the opportunity to comment on the Draft ESEA Waiver document. We appreciate the large amount of work that has evidently been put into this effort. We recognize that our recommendations below will require significant additional work, and are willing to pitch in to help writing new versions of the document.

Overall we believe the document has numerous issues that stem from the attempt to write it as though DC were a typical state comprised of numerous LEAs each of which contains district-run schools, as well as a small minority of students attending charter schools, whether through their own LEA or as part of a district LEA.

As you know, DC is very different. There is only one district LEA, DCPS, which serves 58 percent of the students. The remaining 53 LEAs are ALL charter school LEAs, and serve 42% of public school students, an amount four times higher than any other state.

This unique situation demands a unique approach to the ESEA waiver request. This approach should lead by emphasizing the fact that nearly half of DC students, and over 95% of DC's LEAs, attend charter schools that are a) schools of choice and b) are subject to closure in the case of poor academic performance. This in itself should be viewed highly favorably in any waiver review.

Once this unique situation is established, the waiver request should then lay out a system that explicitly treats charter schools differently. This different treatment in areas such as accountability and teacher evaluation offers two critical advantages. First, it protects and preserves the autonomies and operational flexibility of charter schools. Second, it avoids creating additional structures that could duplicate those already created by the PCSB and DCPS.

PCSB therefore strongly recommends that the waiver request be substantially revised to a) emphasize the unique nature of DC schools; b) explicitly distinguish between the treatment of charter and DCPS schools; and c) rely wherever possible on structures and systems developed or to be developed by PCSB and DCPS, rather than instituting additional, often redundant systems and structures at the OSSE level that could be burdensome and confusing to parents, teachers,

and school leaders.

Below are some specific examples where such a revision is needed to appropriately respect charter autonomy and avoid duplication, redundancy, and needless complexity. This is not meant to be an exhaustive list, but should give a good sense of how a comprehensive revision of the document might look:

- Transition to college and career-ready standards. The document needs to emphasize that charter schools are subject to the CAS, which embodies the standards, but are not required to explicitly adopt a prescribed set of standards, and do not have to follow any specific subject progression, scope and sequence or curriculum. Moreover the document should make clear that the adoption of science in the common core will come in future years and generally should be clearer about the evolution of the DC CAS to reflect common standards. Charter schools have the option, but are not required to participate in any professional development offered by OSSE around the common core.
- 2) State Developed Differentiated Recognition, Accountability and Support. We do not believe that such differentiation needs to apply to charter schools beyond the PCSB's Performance Management Framework. The PMF is a robust system that meaningfully differentiates performance among schools. Its closure provisions are far more rigorous than any state district approach to turning around low-performing schools. Moreover the autonomy principles of charter schools prevent the application of mandatory technical assistance or other supports to be instituted by any body other than the PCSB. Nor should they be required to undergo district practice reviews, or be subjected to guided intervention or SIG. Moreover, we believe it is wholly unnecessary to create an additional accountability, support, reward, or penalty structure beyond the PMF. This includes "Focus" schools, "Reward" schools, a program to focus on the bottom 25 percent of students in each school, the development of AMO's, etc. As to whether it make sense to create a separate system for DCPS schools, in addition to DCPS's own assessment and accountability structures, we leave that to OSSE and DCPS to resolve.

We should note that the PMF will continue to evolve over time – incorporating additional college and career ready metrics, for example, and having more formal structure for alternative schools. Any waiver request should make this clear in a way that the continued evolution of the PMF is not constrained. And any waiver request should include the flexibility to administer alternate assessments to a broader range of special needs students than is currently permitted. To the extent the PMF needs to be modified to meet specific terms of the waiver requirements (e.g. reflection of performance of subgroups, etc.), we are open to considering such changes. In general you will find us flexible in working with OSSE, Charter LEAs, and DCPS in revising the PMF over time.


3) While each school should have in place a teacher evaluation system, the choice of system, its elements, or the HR practices associated with such a system are solely the choice of the charter school (other than those who have signed up for specific commitments under Race to the Top).

This set of comments is obviously just the beginning of a more extensive set of discussions. We look forward to working with OSSE to build the strongest possible ESEA waiver proposal – one that preserves charter autonomy, avoids redundancy and duplication, and offers the best opportunity to deliver quality educational choice to DC students and their families.


Sincerely,



Brian Jones Board Chair



Jeremy Williams Acting Executive Director



Scott Pearson Incoming Executive Director

## Irizarry, Kayleen (OSSE)

From: ndeveaux@dcpubliccharter.com

Sent: Wednesday, February 08, 2012 11:30 PM

To: Irizarry, Kayleen (OSSE); Noel, Jeffrey (OSSE); Reavis, Tamara (OSSE)

Cc: spearson@dcpubliccharter.com; Swinburn, Cate (DCPS); Sutter, Jessica (EOM);

rcane@focusdc.org

Subject: ESEA Flexbility Waiver Application--PCSB's Notes
Attachments: ESEA\_Waiver\_Response\_02\_08\_12 FINAL.docx

Hi Kayleen,

It's still Wednesday according to my clock--and here is PCSB's text for inclusion in the ESEA Waiver Application.

All the additional information was gathered from discussions with public charter school leaders and advocates and from PCSB staff.

Principle 1 we have a few comments and one-liners and questions, which we hope you will answer.

Principle 2 we substantially rewrote the section where it relates to PCS oversight.

Principle 3 we included the necessary text to cover PCSs.

I am glad you offered us this opportunity and appreciate knowing that you and your team will either include the text as is or will work with us to modify. I have included the document in Word format so that you can easily cut and paste into your current version.

When do you plan to have your "final' draft ready for review?

#### Naomi

PS--David and others are working on the AMOs--Accountability Index--tomorrow. We are hopeful that the smart group can come up with a reasonable solution that meets the ESEA requirements.

This email is intended only for the person to whom it is addressed and/or otherwise authorized personnel.

The information contained herein and attached is confidential and the property of The D.C. Public Charter School Board.

If you are not the intended recipient, please be advised that viewing this message and any attachments, as well as copying, forwarding, printing, and disseminating any information related to this email is prohibited, and that you should not take any action based on the content of this email and/or its attachments. If you received this message in error, please contact the sender and destroy all copies of this email and any attachment.

Please note that the views and opinions expressed herein are solely those of the author and do not necessarily reflect those of the company. While antivirus protection tools have been employed, you should check this email and attachments for the presence of viruses. No warranties or assurances are made in relation to the safety and content of this email and attachments. The D.C. Public Charter School

## DC Public Charter School Board's Response to the District of Columbia ESEA Flexibility Waiver Request—Draft 01-18-12

As per OSSE's request, this document contains text that should be included in each section of the waiver application. Please contact Naomi DeVeaux if you have questions.

Before signing off on the Waiver application, PCSB and public charter schools would like to know the state's plan for delivering on "Assurance #5" "It will report annually to the public on college-going and college-credit accumulation...". Charters are especially concerned about how OSSE will collect and report data for students attending schools not in the Clearinghouse database.

## Principle 1:

Add a section about science standards.

"The District of Columbia's science standards are among the best we have seen; they are excellent across the board." – Fordham Study

(http://www.edexcellence.net/publications/the-state-of-state-science-standards-2012.html)

Schools raised questions about the integrity of the science test.

The PCSB still is adamant that the state NOT include more high-stakes testing before the year 2014-2015, when the PARCC will be introduced. Schools would much prefer have a brand-new accountability system put into place that year that includes science than have a changing testing landscape every year between now and 2015. We think it would be much easier for parents and the public to understand as well if we mitigated the changes to our DC CAS between now and 2015.

Regardless, you must add language about the validity and reliability of the DC CAS in Science and composition when you are going to include it in 2015, and how the changes to the DC CAS in reading (2012) and math (2013) will (or will not) effect school performance and growth scores and the reliability and validity of the test to be used for capturing growth and achievement.

The timeline section should include additions for science and composition and the potential impact this will have on schools' ability to show proficiency and growth.

p 17

"OSSE is also providing RTTT funding to DC Public Schools in its school turnaround work, applying one of four turnaround models to the persistently lowest-achieving 5% of schools as well as the broader lowest-achieving 20% of schools. OSSE plans to increase capacity and provide additional support to the lowest-achieving 20% of schools through a newly formed Office of Innovation and Improvement."

What is the "newly formed 'Office of Innovation and Improvement'" and this office only supports the bottom 20% of DCPS schools, not all schools. Please explain, given that PCSB is responsible for the monitoring the PCSs—even those in the lowest 20%.

p 24

Need to add "participating" before any mention of an LEA creating or implementing anything that is part of RTTT.

p 25

mentions a bill introduced to council that will require all students to take either the SAT or ACT and apply to college. This can only apply to DCPS. **Omit mention of this bill.** 

## Principle 2a

Keep page 29-32 of current waiver application.

## Language to ADD:

The Office of the State Superintendent of Education (OSSE) does not currently implement a state-level accountability system in addition to Adequate Yearly Progress Reports. Instead, the Public Charter School Board (PCSB), the chartering authority with oversight over 53 of the 54 Local Education Agencies by law, has created and implemented an accountability system for monitoring its schools. Therefore, OSSE has partnered with the PCSB and will use its Performance Management Framework as a component of its statewide accountability system for differentiated accountability and supports.

p 30-

Please clarify if you are using NAEP TUDA or NAEP state data and, if this is NAEP TUDA data, that only has DCPS schools included in the 2011 release. **Need to clarify.** 

p 30-31 good use of NAEP data in this section.

p 32 Good list of policy changes. Add:

PCSB is nationally recognized for having an aggressive closure rate. In the past four years, PCSB has closed between 2 and 4 schools each year. In all, one-third of all public charter schools have either had their charters revoked or voluntarily

surrendered their charters under pressure from their authorizer. When implementing its new Performance Management Framework in SY2011-2012, PCSB also implemented a transparent policy for closing standard schools for poor academic performance. Note that PCSB's aggressive closure policy was recently featured in the NACSA annual report on "the State of Charter School Authorizing."

p 33 Need to add year in AYP chart

Page 34 bullet 1 – Wrong information about the PMF. Replace:

## **Public Charter School Accountability**

The Public Charter School Board (PCSB) holds public charter schools accountable using its recently-developed and -implemented Performance Management Framework (PMF). The purpose of this framework is to provide a fair and comprehensive picture of a charter school's performance using common indicators and to use thsee results to reward higher achieving schools and support or close the lower achieving ones. The PMF currently divides public charter schools into three tiers based on their performance on statewide assessments and other indicators. The framework is designed to take into account both the autonomy and huge variety of public charter schools and therefore only includes performance outputs. It is also designed to hold schools to higher accountability standards; it uses higher floors and ceilings than is typical in a state system. School reports are publicly released each school year.

Schools currently earn points in four categories: student progress, student achievement, gateway measures, and leading indicators. The PCSB commits to adding the newly developed Accountability Index that OSSE is creating as a 5<sup>th</sup> category of the PMF, as this will incorporate subgroup performance and ensure that all schools are reducing the achievement gaps that exist both within their schools and across the city. This addition to the framework will be phased in over time, beginning in the 2013-2014 school year. Below is a description of each section of the PMF:

## **Student Progress**

This measure is also on the DCPS School Score Card.

Student progress measures how much a student's performance has improved from one year to the next, relative to other students. Progress is measured using the statewide growth model, first adopted in 2011. The Median Growth Percentile (MGP) model assesses student's growth in Reading and Math on the DC CAS in grades 3-8 and 10. The Office of the State Superintendent of Education provides the MGP results for all students in the state and validates the scores before releasing the charter school results to PCSB for inclusion in the PMF. A student's growth percentile is first calculated to measure how much a student's performance has

improved from one year to the next, relative to students statewide with similar DC CAS scores in prior years. The model determines whether a student grew at a faster, slower, or similar rate than the students' peers. The school-level MGP is calculated by taking the median of all student growth rates within the school. For school year 2010-2011, student progress accounts for 40 points in elementary and middle schools and 15 points in high schools, where the emphasis is on achievement and college success measures.

#### Student Achievement

This measure is also on the DCPS School Score Card.

Student achievement is a measure of the percent of students scoring proficient or advanced in Reading and Math on the DC CAS (3<sup>rd</sup> through 8<sup>th</sup> grade for elementary and middle schools, and 10<sup>th</sup> grade for high schools). The Office of the State Superintendent of Education provides the validated DC CAS performance data to PCSB for inclusion in its framework. For high schools, achievement on AP and IB exams are also included in this measure, so as to provide a fuller picture of academic achievement. In school year 2010-2011, student achievement is worth for 25 points for elementary and middle schools and 30 points for high schools.

## **Gateway Measure**

This measure aligns with the Common Core State Standards for Career and College Readiness

Gateway measures reflect outcomes in key subjects that, for elementary and middle schools, predict future educational success. For high schools, gateway measures reflect outcomes aligned to a student's predicted success in college and/or a career. For elementary and middle schools the measure captures students' success in mastering reading, writing and math as measured by the DC CAS in 3<sup>rd</sup> grade reading and 8<sup>th</sup> grade math; for high schools it is a measure of the graduation rate, PSAT performance in 11<sup>th</sup> grade, SAT performance in 12<sup>th</sup> grade, and the college acceptance rate. The Office of the State Superintendent of Education provides the valid DC CAS data and the College Board provides the PSAT and SAT data. In 2010-2011, the Gateway indicator is worth 15 points for elementary and middle schools, and 30 points for high schools.

## **Leading Indicators**

This measure is also on the DCPS Score Card as part of School Climate

Leading indicators are a measure of a school's overall climate as measured by their attendance and re-enrollment rates. High schools are also measured by the percent of 9th graders with credits on track to graduate. These factors are seen as predictors of future student progress and achievement and are directly related to a school's overall performance. In 2010-2011, leading indicators are worth 20 points for elementary and middle schools, and worth 25 points for high schools.

## **Accountability Index**

This measure is also on the DCPS School Score Card.

As part of the ESEA Flexibility Waiver application, OSSE is developing and implementing a new Accountability Index, that takes into account student achievement and growth and weights the performance by subgroup. FILL IN LANGUAGE HERE AFTER INDEX IS CREATED.

## **PMF Performance Tiers**

Using a 100-point scale and based on the scores for the academic scoring screen, standard schools will be identified as Tier I (high-performers), Tier II (midperformers), Tier III (low-performers) or Tier IV (lowest-performers). In School year 2010-2011, Tier I schools earn at least 65% of the possible points. Tier III schools earn less than 35% of the possible points. Tier IV will be added in SY2012-2013 and be reserved for the lowest performing public charter schools. A school must meet the threshold for points for each tier. The threshold points for identifying each tier will be revised every year through a transparent process, with the aim to continue to raise the bar while adjusting to a new state assessment, PARCC in SY 2014-2015, new national science standards, and changes to the state-defined Annual Measurable Objectives.

Under current PCSB policy, Tier IV schools are subject to immediate closure, and tier III schools are subject to closure within one year if their PMF scores decline significantly or within two years if they do not improve to at least Tier II. These actions will occur independent of whether a school is designated priority or focus.

The image below represents the current configuration of a PMF School Performance Report scorecard; AMO would be added to the existing indicators.

Student Progress
Student Growth
Gateway
Leading Indicators
AMO

#### Page 35-36

Remove all language about the statewide accountability framework. Replace with an explanation of how the Accountability Index will rank schools and identify the bottom 5% for priority, and the next 15% for focus, and the top 10% for reward. Remove language calling schools "continuous improvement" and replace with "in good standing".

#### p 35

Remove the long list of data OSSE commits to make publicly available; this looks like a scorecard.

Schools that are "continual improvement" should be renamed as "in good standing" and will not be forced to undergo prescribed interventions.

#### SCHOOLS IN GOOD STANDING

Based on the accountability index, schools not identified as priority or focus schools and who do not earn reward school status will be designated as schools in good standing. This group represents charter schools that are successfully implementing their educational program and will most likely fall in Tier I and II of the Performance Management Framework. Their success comes from their ability to leverage their autonomy and individually pursue improvement strategies. It is the expectation that these schools are independently following the continuous improvement cycle and will need little to no intervention from the OSSE or PCSB. Rather, these LEAs have access to charter support organizations and OSSE-sponsored trainings, as well as PCSB support, if needed. If schools fail to improve on the PMF, they will eventually fall into Tier III, when PCSB will start enforcing stricter monitoring practices, as described in the Performance Management Guidelines. (WE CAN ATTACH THIS TO THE WAIVER AS AN APPENDIX.)

## Principle 2b--AMOs


This section needs to be rewritten after the Accountability Index has been created.

Here is intro language to focus on our biggest need, students with disabilities:

X% of the District's public schools serve at least 25 (the required group size to count as a subgroup for NCLB) economically disadvantaged students and another X% serve at least 25 students with special education students. Very few of these schools are able to make Adequate Yearly Progress. The few that have made AYP in recent years have done so through the Safe Harbor provision in the No Child Left Behind Act in at least one subgroup. Friends of Choice in Urban Schools, a local school choice advocacy organization, explained the limitations of AYP through this tale of two schools below:

## About AYP

## Percentage of Students Scoring Proficient or Adcanced on DC CAS \$Y2006 2000



#### What is Adequate Yearly Progress (AYP)?

AYP is the key measure of public school academic success under the federal law called the No Child Left Behind Act (NCLB). To "make AYP" a school must demonstrate proficiency in all student subgroups: white, Asian/Pacific Islander. African American, Hispanic, limited English proficient, economically disadvantaged, and special education. A school makes AYP when it meets the target for the percentage of students in all subgroups that score "proficient" or "advanced" on the state test or when the number of students who are not proficient in a subgroup decreases by 10% (referred to as "Safe Harbor").

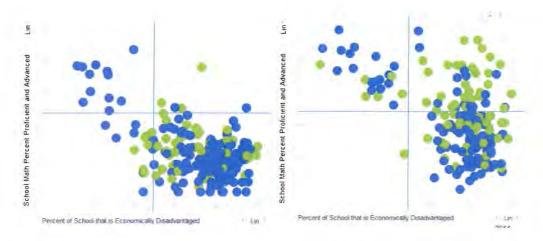
# Why is AYP a poor school performance measure?

This graph shows that 73% of the students at the purple-lined school scored proficient or advanced, vs. 31% at the yellow-line school made AYP through Safe Harbor, the high-performing school "failed" because one student subgroup missed the 2009 AYP target. This is a common occurrence: in any given year schools with fewer than half of their students scoring proficient or advanced "make AYP" through Safe Harbor, while schools that are much closer to getting every child to proficiency do not.

It is no surprise that Safe Harbor is how many schools are showing progress—the progress that is occurring in D.C. is primarily in subgroup populations. The graphs below show that D.C.'s public schools are improving their percent proficient. In 2006, only 15 schools had a percent proficient in math higher than 50%--and all but a few had low percentages of low-income students. By 2011, this number has almost tripled, with 63 schools having higher than 50% proficient in math and 40 of them with poverty rates greater than 50%. These data clearly show that the District's charter and traditional public schools are closing the achievement gap.

INSERT MATH GRAPHS SIDE BY SIDE (INCLUDE LEGEND) - "Performance over time" at focusdc.org/performance-over-time

## PCSB Response to ESEA Waiver (February 8, 2012)



Having the opportunity to reset the AMOs, using 2010-2011 data as baseline data, and promising to reduce by half the percentage of students who are currently scoring basic or below basic on the DC Comprehensive Assessment System in reading and math as measured by achievement and growth seems like a reasonable and achievable way for capturing school progress for most students. However, it will most likely not solve our biggest concern, serving students with disabilities.

While we are seeing movement among many subgroups, the special education subgroup is showing a much slower rate of improvement in math, and no improvement in reading.



In order to help schools focus on this group and at the same time not unnecessarily punish schools with larger percentages of students with disabilities, the Accountability Index weighs growth for special ed student....FILL IN LANGUAGE.

## Principle 2.ci—Priority Schools

Monitoring Charter Schools' Academic Performance
Pursuant to the SRA §38-1802.13 (a), the PCSB has the discretion to revoke the
charter of a school that is failing to meet its goals and student academic
expectations. Based on the Accountability Index, public charter schools will be given
a designation by the Office of the State Superintendent of Education. Because the
PCSB's Performance Management Framework and OSSE's Accountability Index use
the same underlying data—growth and achievement on the DC CAS—and the
Accountability Index will become part of the PMF, we expect to see alignment
between the PMF Tiers and the OSSE's designation. ADD DATA FROM 2010-2011
TO CONFIRM.

The PCSB has two choices when confronted with a OSSE-designated priority school—either have it be a candidate for revocation or intensely monitor its ability to turn itself around and remove itself from priority status. If OSSE finds that PCSB is unable to do its job with fidelity, it has the right, after four years, to take over the monitoring of a priority school and enforce its School Improvement Guidelines on the school.

## Accountability for Public Charter Schools

Using the OSSE-designated Accountability Index, priority schools will be struggling to implement their program with fidelity, evidenced by low growth, low achievement, and/or low graduation/attendance for all students or for specific subgroups of their population. The DC Public Charter School Board knows that priority schools will fall into one of two categories: unsuccessful schools that are candidates for revocation or minimally successful schools that, with mandated supports and more frequent monitoring, have the capacity to remedy their performance gaps. Because of the unique differences among charter schools and the autonomy given to them under the School Reform Act (SRA), support for minimally successful schools requires intensive focus on the particular needs of an individual school and their right to choose the best path forward, given their educational philosophy and mission. As such, the DC Public Charter School Board intends this support to include a four-step process:

## Step One: Assess

The DC Public Charter School Board, using historical and current outcome data embedded in its performance management frameworks for finance, compliance, and academics, coupled with qualitative data gathered through school visits, will make an initial determination on whether the school is a candidate for A. Charter Revocation or B. Intensive Support.

## Step Two: Implementation

#### A. Charter Revocation:

For schools with the most severe underperformance, the DC Public Charter School Board will pursue charter revocation, under its authority in section 38.1802-13 of the School Reform Act. The charter revocation process begins with a mid-year vote on proposed revocation. Should this vote pass, families are notified of the school's status and the school is given the opportunity for a public hearing on the matter. The public hearing provides the school with the chance to state its case and allows all stakeholders to speak on the proposed revocation. Within 30 days of the public hearing, the DC Public Charter School Board votes on the proposed revocation. Should this vote pass, the DC Public Charter School Board staff prepares for an end of school year closure along multiple fronts, including enrollment and finance. PCSB staff work with other government agencies, charter support organizations, and the school to notify parents of the closure and secure placements for all students in public schools. Special consideration is made when working with families who have students with special needs. Enrollment specialists work to ensure that all documentation are updated and that parents understand their rights. The current timeline gives parents the opportunity to apply for enrollment to other charter schools and out-of-boundary DCPS schools for the following school year. PCSB will also help schools with their finances and will require them to submit interim financial statements and plans for terminating bank accounts and lines of credit. DC Public Charter School Board reconciles all billings and payments with the Office of the Chief Financial Officer.

#### B. Intensive Support

Schools that are assessed at having the internal capacity to improve based on multiple indicators will be required to craft an action plan. Charter schools will have the autonomy to develop their own actionable strategies that are aligned with their mission and educational philosophy and fall within the current constructs of their charter agreement. Action plans will be reviewed by PCSB staff prior to implementation and will be approved by the PCSB Board.

Charter schools will be responsible for implementing their action plan designed to address the needs of specific subgroups or their entire

school population. DC Public Charter School Board will require the school to solicit services from a PCSB-endorsed third party to help it address its weaknesses. As dictated by law, charter schools are granted autonomy and this autonomy extends to the rights of charter LEAs to seek partnerships with any of the charter support organizations in the District to aid in the implementation of their plan.

## Step Three: Progress Monitoring

The DC Public Charter School Board will monitor the progress of schools toward their goals outlined in their implementation plan. Because public charter schools are governed by independent boards of trustees, the PCSB will work directly with the school's board when monitoring interventions. Working with the school board, the PCSB will develop strategies for monthly monitoring, which may include onsite visits, review of interim assessment data, and an examination of other relevant data to measure the effectiveness of the intervention strategies. The DC Public Charter School Board will, whenever possible, align its monitoring with the third party consultant so as to disrupt the school as little as possible. Staff may join meetings, attend walk-throughs or coaching sessions, board meetings, and otherwise monitor the implementation of the intervention. Priority schools will be required to engage with the DC Public Charter School Board in regular discussions of progress.

In partnership with the Office of the State Superintendent of Education, the DC Public Charter School Board will also monitor the expenditures of school funds. Priority schools will be required to submit detailed monthly accounting reports of funds spent toward action items. Based on the action plan and data provided by the school on the effectiveness of implemented strategies, the DC Public Charter School Board will offer guidance and/or correction to schools. A thorough review will allow the DC Public Charter School Board to make recommendations to OSSE on the dispersal of 1003(a)/(g) to schools for reimbursement.

## Step Four: Re-Assess

At the end of this cycle, the DC Public Charter School Board, in collaboration with the priority school, will assess the progress made in the whole school and/or subgroup performances and decreases in achievement gaps. As an authorizer, the DC Public Charter School

Board respects the autonomy of charter schools and is committed to measuring the success of outputs not the value of inputs. In this way, the DC Public Charter School Board will the school's new Accountability Index score and its performance on the PMF and make a recommendation for charter revocation, continued intensive support, or reduced monitoring. Schools can become candidates for charter revocation if they are, once again, designated as a priority school or show a decrease in academic performance, as measured by a summative PMF score, or remain in Tier III for three of five years.

OSSE reserves the right to directly monitor priority schools that PCSB does not either close or move out of priority status within five years.

## 2.C.ii—Focus Schools

This section is contingent on re-working the Accountability Index so that only the schools that fall between the lowest 20% and 5% of all schools fall into this category.

## **Accountability for Public Charter Schools**

Using the Accountability Index, which accounts for performance across subgroups, the Office of the State Superintendent of Education will identify focus schools. Those charter schools designated as focus schools will most likely fall in Tier III on the Performance Management Framework. They are therefore subject to closure under current PCSB policies as described above. Scoring within this range indicates that these schools may be struggling to implement their program, evidenced potentially by low growth, low achievement, and/or low graduation/attendance for all students or for specific subgroups of their population. ADD DATA FROM 2010-2011 to verify.

Public charter schools are schools of choice that have exclusive control over their curriculum, instruction, personnel and finance, so, in a true sense of autonomy, these schools will be given choices to improve their performance. The wide variety of supports available to schools gives schools plenty of options. The DC Public Charter School Board views focus schools as those that, with additional support, have the capacity to remedy their performance gaps. Because of the unique differences among charter schools, this support requires intensive focus on the needs of an individual school. Furthermore, as outlined in the School Reform Act, as amended, charters schools have the autonomy to implement an academic program aligned with its mission and operate the school as it sees fit. As such, the DC Public Charter School Board intends this support to include a four-step process:

Step One: Assess

The DC Public Charter School Board, using historical and current outcome data embedded in its performance management frameworks for finance, compliance, and academics, coupled with qualitative data gathered through school visits, will make an initial determination on what type of support the school requires to improve its performance.

## Step Two: Implementation

Charter schools will be responsible for implementing an action plan designed to address the needs of specific subgroups or their entire school population based on an analysis of data. As dictated in law, charter schools are granted autonomy; this autonomy extends to the rights of charter LEAs to seek partnerships with any of the charter support organizations in the District to aid in the implementation of their plan. As cited in a survey conducted by the New Schools Venture Fund in 2011, many organizations, such as The Achievement Network and the DC Special Education Cooperative, were rated high by Tier I schools. The DC Public Charter School Board will facilitate partnerships between these organizations and focus schools, based on needs identified in the action plan. Support garnered from these organizations offers charters designated as focus schools with an additional layer of assistance that exists beyond the influence of the authorizer. Regardless of potential partnerships, it falls within the auspices of charter LEAs to implement action items and assess progress in whole school and/or subgroup performance.

## Step Three: Progress Monitoring

The DC Public Charter School Board will monitor the progress of schools toward their goals. Strategies for quarterly monitoring include onsite visits, review of interim assessment data, and an examination of data on the effectiveness of strategies chosen by the school. Ratings on the success of the implementation will be followed with a review of the action plan, and possible adjustments. Focus schools will be required to track interim assessment data by subgroup performance and engage with the DC Public Charter School Board in discussions of progress made throughout the year. Additionally, focus schools will be required to develop metrics for assessing the efficacy of strategies outlined in the action plan and tracking their success.

In partnership with the Office of the State Superintendent of Education, the DC Public Charter School Board can also monitor the expenditures of school funds. Focus schools will be required to submit detailed quarterly accounting reports of funds spent toward action items. Based on the action plan and data provided by the school on the effectiveness of implemented strategies, the DC Public Charter School Board will offer guidance and/or correction to schools. A thorough review will allow the DC Public Charter School Board to make recommendations to OSSE on the dispersal of 1003(a)/(g) to schools for reimbursement.

## Step Four: Re-Assess

At the end of this cycle, the DC Public Charter School Board, in collaboration with the focus school, will assess the progress made towards improvements in whole school and/or subgroup performance and decreases in achievement gaps. As an authorizer, the DC Public Charter School Board respects the autonomy of charter schools and is committed to measuring the success of outputs not the value of inputs. In this way, the DC Public Charter School Board will the school's new Accountability Index score and its performance on the PMF and make a recommendation for charter revocation, continued support, or reduced monitoring. Schools can become candidates for charter revocation if they are, once again, designated as a focus school, designated as a priority school, show a decrease in academic performance, as measured by a summative PMF score, or remain in Tier III for three of five years.

OSSE reserves the right to directly monitor focus schools that PCSB does not either close or move out of focus status within five years.

## Principle 2.c.iii—Reward Schools

Those schools designated as "reward schools" will most likely earn Tier I status¹ on the Performance Management Framework. Based on the weights enumerated above, schools earn the majority of points towards their score by showing growth and proficiency on state-mandated assessments. Accordingly, schools with high growth and/or high proficiency rates that actualize the original intent of the School Reform Act which is for District of Columbia public schools (inclusive of charter schools) to "become a world-class education system that prepares students for lifetime learning in the 21st century" will be acknowledged by the DC Public Charter School Board.

<sup>&</sup>lt;sup>1</sup> Tier I schools that have not shown high growth/high achievement and/or have shown a decline in subgroup performance will be required to develop an action plan, as outlined in the system of support for "focus schools."

The DC Public Charter School Board, as the sole authorizer of charter schools, will recognize and reward the high performing and high progress schools in multiple ways:

- Efficient pathways to replication: The DC Public Charter School Board will support and encourage the highest performing schools to replicate by developing an alternative, more efficient pathway. This includes amending the request process with a decrease in administrative asks, shortening the timeline, and assisting schools in pursuing charter school start-up funds by providing letters of support to foundations and banks.
- Access to facilities: Based on a 2011 survey by New Schools Venture Fund of charter sector needs, Tier I-rated schools cited "facility support" within their top ten needs. In partnership with the Office of the State Superintendent of Education and the District government, the DC Public Charter School Board will assist schools in acquiring facilities for schools in unstable short-term situations or buildings with inadequate space to meet their programmatic needs.
- Public recognition: The DC Public Charter School Board will acknowledge the success of its reward schools" through multiple mechanisms, including:
  - Charter school awards gala
  - Press releases; postings of status to the DC Public Charter School website/facebook page/twitter feed
- High Profile Opportunities
  - Invitations to special events (e.g. White House Egg Roll)
  - Chosen for site visits when distinguished international and national guests visit
  - Tickets for special events for students, teachers, and leadership
- Financial awards: At the 2011 Josephine Baker Awards for Charter School Excellence and through financial donations, the DC Public Charter School Board was able to grant financial rewards to those schools who demonstrated the highest overall performance and highest overall growth on the Performance Management Framework for the 2010-2011 school year, in two categories: elementary/middle schools and high schools. The DC Public Charter School Board will continue to reward the most successful charter schools financially, in support of their stellar programming. This is in complete alignment with the survey by New Schools Venture Fund in which Tier I schools named philanthropic support as their greatest need, while simultaneously rating current philanthropic support efforts as next to last in terms of quality.

## Principle 3—Teacher Evaluation

Public charter schools are autonomous schools that have exclusive control over their personnel. In D.C., all public charter school employees are at-will employees and can be hired and fired at any time during the school year. The schools know that their success lies almost exclusively on the caliber of their teaching staff, and they go through great pains to attract and hire the absolute best from across the nation. Still, it is not easy to find the right fit, and therefore, teachers must be evaluated regularly and lower performing ones must be either supported or released.

While schools that signed on to RTTT agreed to pilot and implement teacher evaluation systems, some public charter schools chose not to receive the funding because they did not want to give up their exclusive control over their personnel, among other autonomies. In fact, the highest performing, the most innovative, and those that serve alternative populations make up the majority of the non-RTTT LEAs. Of the 29-odd charter campuses that did not sign up for the funding, 15 serve untested populations such as early childhood, adults and disengaged youth working toward GEDs. Of the remaining 14 that do serve tested grades, half of them are considered "tier 1" by the PCSB's Performance Management Framework and all but one are out-performing the state average. These schools include nationally recognized programs such as the Achievement Prep, Two Rivers, Washington Latin, Howard University Math and Science Middle School, Washington Math Science and Technology, Washington Yu Ying and the SEED School.

Because of the rights granted to them under the School Reform Act of 1995, these non-RTTT schools are exempt from the ESEA Flexibility Principle 3 requirements of creating teacher evaluation system as long as they are not designated as priority schools. In addition, all RTTT schools in good standing are exempt from any additional requirements not currently in the RTTT MOU.

If a school does fall into priority status, the school will submit a teacher evaluation plan to the PCSB for approval. The PCSB will ensure that the evaluation system will meet the requirement of the waiver application both on paper and in implementation and will include it when monitoring the school's progress.

Specifically, the PCSB will require the school to produce a teacher and principal evaluation system that will:

- 1. be used for continual improvement of instruction
- 2. have at least three performance levels
- 3. use multiple, valid levels of performance, including student growth as a significant factor
- 4. evaluate teachers and principals on a regular basis
- 5. provide clear, timely and useful feedback
- 6. be used to inform personnel decisions.

PCSB Response to ESEA Waiver (February 8, 2012)

Failure to produce a satisfactory teacher evaluation system may result in charter revocation.

From: Bessler, Robin (OSSE)

Sent: Monday, January 30, 2012 12:08 PM

To: OSSE Comments (OSSE)

Subject: Waiver Feedback sent to Basecamp

Reply ABOVE THIS LINE to add a comment to this message

Project: <u>District of Columbia Title I Committee of Practitioners</u>

Company: <u>District of Columbia Title I Committee of Practitioners</u>



Christina Yuknis commented on the message:

Flexibility Waiver Comments

I read through the waiver application (finally!). Overall, I think it is very clear and well-written. I just have a couple of questions.

- 1. On page 14 How will "partnering with universities" happen? There is not much discussion of that. (Maybe not appropriate for the application, but something to consider for implementation.) I do not expect a huge amount of partnering with Gallaudet, but certainly some as there are deaf children being educated in the DC public schools.
- 2. On pages 20 21 "Special Populations" What about students with disabilities who are not in the 1% but who are still significantly below grade level?

Robin Bessler

Education Policy and Compliance Specialist, Teaching and Learning Elementary and Secondary Education
Office of the State Superintendent of Education
810 First Street NE, #5025C
Washington, DC 20002
202.724.5239 (Desk)

(Mobile)

202.741.6412 (Main OSSE) 202.741.0227 (facsimile)

Robin.Bessler@dc.gov

www.osse.dc.gov

#### Join Mayor Gray at the One City Summit on February 11, 2012

Let Your Voice Be Heard – Help the District become a more livable, vibrant, and inclusive city – for everyone. Open to all DC residents

Sign up at www.onecitysummit.dc.gov



# ARCHDIOCESE OF WASHINGTON

Archdiocesan Pastoral Center: 5001 Eastern Avenue, Hyattsville, MD 20782-3447 Mailing Address: Post Office Box 29260, Washington, DC 20017-0260 301-853-4500 TDD 301-853-5300

January 31, 2012

Ms. Hosanna Mahaley Office of the State Superintendent of Education 810 First Street NE, 9<sup>th</sup> Floor Washington, DC 20002

Dear Ms. Mahaley,

I am writing to you regarding the state's application to the U.S. Department of Education for waivers of provisions of the Elementary and Secondary Education Act (ESEA). By way of this letter, I want to share with you my thoughts concerning the implications of waivers on the equitable participation of private school students. The Archdiocese of Washington serves over 6,000 students in 21 schools in the District of Colombia and all schools receive services under ESEA.

As you are aware, ESEA does not permit the equitable participation of private school students to be waived. However, other actions could affect private school students' participation in Title IA programs.

Private and public school students generate funding for Title IA in the same manner—low-income students residing in Title IA attendance areas generate funds. When, through the waiver authority, funds are freed up that had previously been used for required set asides, it is important that the needs of the private school students be considered in the determination of the new use of those funds.

After reviewing the January 18, 2012 draft application posted on your website, I am concerned that there is no mention of equitable participation for students who attend non-public schools. Additionally in the consultation section there is no mention of consultation with non-public schools.

In the introductory sections of the application, I request that the following language be inserted as a means of protecting the equitable participation of eligible private school students:

Ms. Hosana Mahaley Page Two January 31, 2012

Continued provision of equitable services for eligible Title I students attending nonpublic schools is an important consideration in the implementation of this plan. As a result, we are directing each local educational agency with Title I eligible children attending nonpublic schools to expend an equitable share of any funds the agency designates for priority and focus schools, in addition to the funds already designated for equitable services. If the LEA decides to transfer Title IIA funds, private school students will still benefit from at least the percentage of allocated Title IIA funds that was received under equitable participation in 2011-12.

Prior to the allocation of any freed up funds, the district has the obligation to consult with private school officials and consider the needs of private school students prior to making any decision regarding expenditure of these funds. These topics should be added to the agenda of ongoing consultation or a special consultation meeting should be scheduled.

The waiver authority also calls for review of the state's application from a wide range of stakeholders. Because of the importance of equitable participation in the Title I program, I ask that you include private school officials in this review process. Reviewers representing the interests of private school students in the Title I program should be those with experience in the program participation of private school students. I am happy to serve in this capacity and/or suggest others that are appropriately qualified.

Thank you for your consideration.

Sincerely,

>

Deacon Bert L'Homme, Ph.D. Superintendent for Catholic Schools

Enclosure

c: Dr. Kayleen Irizarry, Assistant Superintendent, Elementary and Secondary Education

nools in the Archdiocese of Washington SY 2011-12
ŏ
70
٠,
3
-
₹
D
>
3
=
2
₽.
ñ
0
8
-
2
-
≥
200
=
=
õ
7
5
-
S
۲,
N
ó
3
1
B.3

								ND							ow Is						EPE	4						Ì							- 3	AR	СН	DIC	oci	ESA	AN	ELE	ME	NŢ	AR	YS	СН	00	LS							Ea	2		idhe	
П	ì	-		_	- 11	-1	-	. 6			4		-	-	-	+	+	-				5	4	w		,										_				,	4 (	<b>3</b>	cn .	4	ω	N	_		4	w	2	-			+	T		410	-	0
Total DC Schools = 21	Total High Schools = 5	Total Independent High Schools = 4					9-12 St. John College High School.				9-12 Georgetown Visitation Preparatory School	DC SECONDARY INDEPENDENT SCHOOLS	Total ADW High Schools = 1	9-12 Archbishop Carroll High School	S	i otal Elementary Schools = 16	Total Florence Selection of Sel	Total Indonomicat Clarenten, Schools				6-8 Washington Middle School for Girls	6-8 Washington Jesuit Academy	5-8 San Miguel Middle School			Lt. Joseph P Kennedy Institute	DC ELEMENTARY INDEPENDENT SCHOOLS	Total ADW Elementary Schools = 11											The of Ferri Stripping School					w		PK-8 Annunciation School	Non-Consortium	PK-8 St Thomas More Catholic School		PK-8 St Anthony School	PK-8 Sacred Heart School	Consortium of Catholic Academies	DC ELEWENTARY ARCHDIOCESAN SCHOOLS	Total Early Childhood Program Schools = 0	Total Facili Childhood December Schools - D				The state of the s
								w						1		t		•			6	cn	4	ω					l	22		2 6	3 6	10	18	17	16															2				1			1	
	2.0	To	9-12	9-12	9-12	9-12	9-12	9-12	21-6	2 0		MC S		8-10	MCS		Lotal		200	0	<u>ي</u> 8	PK-B	₹-8	1-8	8-8	0	5 6	NO.	Tot	P	7-6	7-0	200	K-9	PK-B	PK-8	PK-8	PK-8	4-8	3	200	0 .	DK S	DK.S	X .	PK.	PK-B	-B	PK-8	PK-8	PK-8	PK-8	PK-8	NC EL	otal E				3	P
Total MC Schools = 40	Total High Schools = 0	Total Independent High Schools = 8	The Heights School	The Avaion School	Stone Ridge School of the Sacred Heart	Our Lady of Good Counsel High School	Georgetown Preparatory School	Connelly School of the Holy Child	Brookewood Academy	Academy of the Holy Class	Academy of the Holy Cooks	SECONDARY INDEPENDENT SCHOOLS	Total ADW High Schools = 1	Don Basco Cristo Rey	MC SECONDARY ARCHDIOCESAN SCHOOL	Total Elementary Schools = 31	Independent Elementary Schools = 8	ine woods Academy	The Heights across	The Delete Report	The Avalor School	Stone Ridge School of the Sacred Heart	Mother of God School	Mater Del School, Inc.	Connelly School of the Holy Child	DIOCKBWOOD ACADEMY	Brookeward Anderson SCHOOLS	MC EL EMENTARY INDEPENDENT COLOGIA	Total ADW Elementary Schools = 22	St. Raphael School	St. Peter School	or renox school	Or Michael His Michael Sel	Michael the Archengel	St. Mary School	St. Martin of Tours School	St. Jude Catholic School	St. John the Evangelist School	St John the Baptist School		or clarical literatural description	Of Council International Academy	St Elizabeth School	St Catherine   shoure' School	St Ramadatta School	St. Bartholomew School	St. Andrew Apostle School	Our Lady of Mercy School	Our Lady of Lourdes School	Mary of Nazareth School	Little Flower School	Holy Redeemer School	Holy Cross School	MC ELEMENTARY ARCHDIOCESAN SCHOOLS	otal Early Childhood Program Schools = 1	Children Brown Ochock			Resulteday Church Prescrippi	Basi marting Church Preschool
Ī						Ġ,		w						0												0												15															4	70	1	1			3 -	
Total PGC Schools = 22		Total Independent High Schools = 5				9-12 St. Ann's High School	9-12 St. Vincent Pallotti High School	9-12 Elizabeth Seton High School	9-12 DeMatha Catholic High School			BUC SECONDARY INDEBENDENT SCHOOLS	Total ADW High Schools = 0		PGC SECONDARY ARCHDIOCESAN SCHOOL	Total Elementary Schools = 17	Total Independent Elementary Schools = 0										PGC ELEMENTARY INDEPENDENT SCHOOLS	OCC DI EMENTARY INDERENDENT CONTROL	Total ADW Elementary Schools = 16									PK-8 St. Plus X Regional School	PK-8 St. Philip the Apostle School		St. Mary School			St Many of the Mile	St Many Assumption						ω.	K-8 Holy Redeemer School	PK-8 Holy Family School	PGC ELEMENTARY ARCHDIOCESAN SCHOOLS	otal Early Childhood Program Schools = 2	to the contract of the contrac		St. Jerome Child Center	PK Pailott Early Learning Center (Independent)	
Ī	1									1 5				0	S		To									0												10 F	9							n 1		w			2	-		SOJ	Tot					
Total High Schools = 5		Total Independent High Schools = 1								9-12 St. Mary's Ryken High School		O TO STORY THE PROPERTY OF THE PARTY OF THE	Total ADW High Schools = 0		SOMD SECONDARY ARCHDIOCESAN SCHOOL	Total Elementary Schools = 14	Total Independent Elementary Schools = 0										SOMD ELEMENTARY INDEPENDENT SCHOOLS	and of many control of the control o	Total ADW Elementary Schools = 10									PK-8 St Michael School	K-8 St John's School	PK-8 Mother Catherine Spalding School				St. Marris County	20 1 1 0 0 0 0 0 0 0 0 0 0 0 0 0 0 0 0 0			PK-8 Archbishop Neale School	Charles County			PK-8 Cardinal Hickey Academy	Calvert County	SOUND ELEMENTARY ARCHDIOCESAN SCHOOLS	Total Early Childhood Program Schools = 4	or Mary, star of the sea Preschool				

From:

@gmail.com on behalf of Angela Stepancic <astepancic@wmsgdc.org>

Sent: Thursday, February 02, 2012 2:33 PM

To: Subject: OSSE Comments (OSSE)

Equitable Participation for Private Schools

## Greetings-

My name is Angela Stepancic and I represent Washington Middle School for Girls. Students in my school currently participate in federal education programs under ESEA. As you are aware, ESEA does not permit the equitable participation of private school students to be waived. However, other actions could affect private school students' participation in Title IA programs. Private and public school students generate funding for TitleIA in the same manner—low-income students residing in Title IA attendance areas generate funds.

When, through the waiver authority, funds are freed up that had previously been used for required set asides, it is important that the needs of the private school students be considered in the determination of the new use of those funds. Will you please ensure continued equitable participation for private schools students in Title I and IIA is included in your waiver application?

Angela B. Stepancic, M.Ed.

Always react with grace.

From: Sheila Martinez <pri>sprincipal@olvschooldc.org>
Sent: Saturday, February 04, 2012 6:57 AM

To: OSSE Comments (OSSE)

Subject: ESEA

Students in my school currently participate in federal education programs under ESEA. As you are aware, ESEA does not permit the equitable participation of private school students to be waived. However, other actions could affect private school students' participation in Title IA programs. Private and public school students generate funding for Title IA in the same manner—low-income students residing in Title IA attendance areas generate funds. When, through the waiver authority, funds are freed up that had previously been used for required set asides, it is important that the needs of the private school students be considered in the determination of the new use of those funds. Will you please ensure continued equitable participation for private schools students in Title I and IIA is included in your waiver application?

Sheila Martinez Principal Our Lady of Victory School 4755 Whitehaven Parkway NW, Washington DC 20007

Tel: 202 337 1421 Fax: 202 338 4759

Web: www.olvschooldc.org

This email message is for the sole use of the intended recipient(s) and may contain confidential information. Any unauthorized review, use, disclosure or distribution is prohibited. If you are not the intended recipient, please contact the sender by reply email and destroy all copies of the original message.

From: Megan Reamer <mreamer@ccpcs.org>
Sent: Friday, February 03, 2012 4:07 PM

To: OSSE Comments (OSSE)

Cc: Karen Dresden

Subject: Comments on ESEA Flexibility Request Draft - Capital City PCS

To: Office of the State Superintendent of Education

From: Karen Dresden, Head of School, and Megan Reamer, Data Manager, Capital City PCS

Date: February 3<sup>rd</sup>, 2012

Re: ESEA Flexibility Request

In response to the OSSE's draft ESEA Flexibility Request, Capital City PCS would like to submit the following comments and suggested revisions.

#### Principle 2.A (School Level Reporting)

Concern: Capital City is concerned that the proposed cross-sector report, which includes a number of new indicators that are not currently tracked, will conflict with the PMF and School Scorecards already published by PCSB and DCPS, respectively. The OSSE's stated goal is to provide high quality information to parents and students, but adding an additional list of indicators (some duplicative and others not) seems likely to increase, rather than reduce, confusion. Additionally, several of the proposed indicators would require schools to collect and submit information that is not currently tracked – for example, the percentage of students completing college or graduating from career preparation programs. Finally, two of the indicators strike us as inappropriate and possibly even detrimental to students. The first of these is the 'On-track-to-graduate' measure, which would require schools to report the percentage of students promoted from one high school grade to another each year. This measure will almost certainly have the unintended consequence of encouraging social promotion at some LEAs. Another questionable indicator is the percentage of students demonstrating 'adequate growth' on the ACCESS assessment. It is not clear that tracking this type of growth is an appropriate use of the ACCESS data, and this issue should probably be considered more closely.

Suggestion: The OSSE should allow for a bifurcated accountability structure by which PCSB continues to publish the PMF and DCPS continues to publish the School Scorecards. A third list of indicators is unnecessary at this time, given the significant time and energy that have gone into creating the PMF and School Scorecards in recent years. While not exactly the same, the PMF and the Scorecards have quite a few similarities, and, in conjunction with the information published on the FOCUS website, provide parents and students with a fair amount of easily digestible information about DC schools. Since both of these measures were released for the first time this year, it seems that familiarizing parents with the information that is currently available would be more effective than introducing a new list of indicators.

## Principle 2.B (AMOs)

Concern: Capital City is concerned about the addition of the Growth AMO as well as the Graduation/ Attendance AMO. The over-arching concern is that the introduction of two new AMO categories (Growth and Graduation/Attendance, in addition to Proficiency) would add between 15 and 30 new category/subgroup combinations in which schools have to make continual progress year over year, since each of the new AMOs requires progress for the school overall, as well as for each NCLB subgroup. Statistically speaking, it is unlikely

that a school with 5 or 6 subgroups will be able to consistently demonstrate progress on every AMO in every subgroup and subject area – particularly since the students included in any given subgroup change each year. Regarding the Growth AMO specifically, the concern is that OSSE proposes a new growth measure (in addition to the MGP and TVA). The introduction of three growth measures all in one year is not advisable, particularly since the MGP is a common measure that is already used by all schools. For the Graduation/Attendance measure, a concern is that no ceiling is mentioned in the waiver. For example, a school that has 97% attendance one year should not be penalized for 96% attendance the next year. Under the current terms described in the waiver, this appears to be a possible outcome.

Suggestion: For the Graduation/Attendance AMO, the waiver should set a clear ceiling above which schools would be exempted from the progress requirement, and should target this AMO to schools that have consistently demonstrated problems with attendance and/or graduation rates. This would seem to be an easy fix, and perhaps the OSSE is already planning to do this. However, the Growth AMO is more complicated. In principle, Capital City supports the move to measures focused on the growth of all students rather than proficiency vs. non-proficiency. However, we do not support the rapid adoption of a new growth measure that schools have not had a chance to investigate. Rather, we suggest that OSSE consider making use of the Colorado-style school-wide MGP, which is already calculated for all charter and DC Public schools. It is true that the MGP does not lend itself to a requirement for year-over-year increases. However, it would be possible to calculate the MGP by subgroups within schools, and OSSE could implement a system by which schools receive full credit for the Growth AMO if each of their subgroups has an MGP at or above the 40<sup>th</sup> percentile (for example). An added advantage of this method is that it is similar to the way in which the PMF handles MGP reporting. If OSSE is not amenable to any of these suggestions, Capital City would advocate for the simple adoption of Option A for school accountability AMOs (decreasing the proficiency gaps for all subgroups by half over six years), rather than the creation of an Option C.

Thank you for your consideration of these concerns.

From: Sydney Bergman (ES) <sydney.bergman@dc.gov>

Sent: Sunday, February 12, 2012 3:57 PM

To: Lord, Mary (OSSE); OSSE Comments (OSSE)

Subject: Re: DC's No Child waiver proposal - should science 'count' for school accountability?

Mary,

Thanks for getting in touch about this. I'm of two minds about it: One, I would like to see science get more of an emphasis, and if being tested is the way to get that emphasis, then I see it as a necessary compromise.

Two, and this is a fairly large caveat, testing must be thoughtful and scientifically accurate. I like that the College Board has revised the AP Biology curriculum to focus more on processes of science and inquiry. I like the transparency of the grading process, and the fact that the College Board offers extensive support material and community for AP teachers, and actively recruits science educators to be part of the test development, review, and revision. The AP is held to high standards in terms of accuracy, as well, which is something I've had issues with concerning DC's standardized science tests.

So, if DC is willing to offer materials, support, an open and supportive community, a clear science curriculum, and an emphasis on inquiry, I would be fine with testing. But as of right now, those things aren't offered, so I have major issues with being tested on content that is not actively supported.

Thanks, Sydney

Sydney Bergman
Biology Teacher
School Without Walls SHS
2130 G Street NW
Washington, DC 20037
sydney.bergman@dc.gov
biowithoutwalls.com

On Fri, Feb 10, 2012 at 7:10 PM, Lord, Mary (OSSE) < Mary.Lord@dc.gov> wrote: Lynn and Maya - I'm copying Wilson HS physics teacher Angela Benjamin and School Without Walls science dept. Chair Sydney Bergman as well as OSSE's science and math assessment+standards chief, John Neral.

As you may know, DC and 28 other states are applying this month for a waiver from some of NCLB's most draconian mandates - like the provision that every child be reading and doing math on grade level by 2014.

DC is considering making science part of the new accountability measures. Oklahoma, which just won approval from the US Dept. Of Ed., is going to make science count.

OSSE has held lots of public forums, with science coming up at some. Some science teachers say we should add science, because we value what gets measured and that will put science back into the curriculum,

particularly for elelmentary students. Others say the test will drive or dictate instruction and run counter to inquiry, field work, etc.

I'd like to know what seasoned science educators think of the idea.

Drop me and/or osse.comments@dc.gov a note and tell us what you think we should propose.

Mary
Mary Lord
DC State Board of Education, Ward 2
(and the board's science proponent)

Join Mayor Gray at the One City Summit on February 11, 2012
Let Your Voice Be Heard – Help the District become a more livable, vibrant, and inclusive city – for everyone.
Open to all DC residents
Sign up at www.onecitysummit.dc.gov

Join Mayor Gray's One City • One Hire - 10,000 Jobs Campaign "Putting District Residents Back to Work — One Hire at a Time" Learn more at <a href="http://onecityonehire.org">http://onecityonehire.org</a>



February 13, 2011

Dear Office of the State Superintendent:

I write on behalf of Thurgood Marshall Academy to provide comments regarding the District's ESEA Waiver, dated January 18, 2012. Thurgood Marshall Academy would like to express its concern about several areas in the application.

- Ranking of schools: Thurgood Marshall Academy would like to express concern about the proposed system of identifying reward, good standing, continuous improvement, focus and priority schools. The proposed system does not take into account the academic differences that exist between elementary and secondary schools. Thurgood Marshall Academy would urge OSSE to create a system in which elementary and secondary schools would be ranked separately. Moreover, high schools should be separated from all lower level schools as high schools have additional challenges and must meet graduation criteria absent from lower level schools.
  - Second, the District has various specialty schools (magnet programs, full-time special education programs, adult education programs) which should not be include in the ranking of all open-enrollment schools. The District, because of its size, is not able to capture the existence of the specialty schools within a small set of schools. As such, schools such as magnet schools and full-time special ed schools will consistently be ranked on top whereas the admission criteria do not parallel those of open-enrollment schools.
- Science Testing: Thurgood Marshall Academy is concerned about the inclusion of science testing in its current form as part of the AMO. First, science testing is not currently being assessed towards AYP in the District. This new accountability measure puts undue burden on science teachers and students in the immediate future. Second, the use of the half-weight for science in SY 11-12 creates even more confusion for parents in

- a system that is already unclear. Changing the testing requirements every school year for the next three school years puts undue burden and confusion on schools, students, and parents. Thurgood Marshall would strongly urge OSSE to consider postponing the inclusion of science for two years when the PARCC assessment system is introduced.
- Composition Testing: Thurgood Marshall Academy is concerned about the inclusion of composition testing in its current form as part of the AMO. First, composition testing is not currently being assessed towards AYP in the District. Conversely, new prompts and new formats are being piloted in SY 11-12. Using a pilot format of an assessment as part of an AMO clearly defeats the purpose of a pilot. Thus, the new accountability measure puts undue burden on composition teachers and students in the immediate future.
  Second, the use of the half-weight for composition in SY 11-12 creates even more confusion for parents in a system that is already unclear. Changing the testing requirements every school year for the next three school years puts undue burden and confusion on schools, students, and parents. Thurgood Marshall would strongly urge OSSE to consider postponing the inclusion of composition for two years when the PARCC assessment system is introduced.
- Section 2.A.ii- Thurgood Marshall Academy supports the use of growth measures. However, the schools is gravely concerned about the increases in accountability indicators for LEAs. The current system measures reading, math, graduation and participation at the LEA level, school level and for sub-groups. However, the proposed system increases the number of indicators to over 60. Rather than simplify the confusion around AYP and NCLB, the proposed system creates a tangled web of indicators that become more difficult for parents to understand and schools to decipher. Thurgood Marshall Academy would urge OSSE to consider means to reduce the number of indicators and streamline reporting with other external facets such as the PMF, the current accountability measure for charters schools. Growth measures are currently in use by the District of Columbia Public Schools and all charter schools as part of their own accountability measures. Creating yet another system of growth measure creates vast confusion.
- Section 2.B (page 41). Thurgood Marshall Academy would urge OSSE to consider
   Option A instead of Option C. Option A allows the SEA to reduce by half the number of

students not proficient, an admirable goal. In a city-state where more than half of students are not proficient in math or reading, reducing this total by half would be an audacious task and one LEAs could easily rally behind. Option C, on the other hand, creates confusing and cumbersome systems that increase the number of reporting factors for schools. By selecting Option A, OSSE gains transparency and buy-in from LEAs and parents.

- Lowest performing schools: The waiver currently states, "OSSE is also providing RTTT funding to DC Public Schools in its school turnaround work, applying one of four turnaround models to the persistently lowest-achieving 5% of schools as well as the broader lowest-achieving 20% of schools. OSSE plans to increase capacity and provide additional support to the lowest-achieving 20% of schools through a newly formed Office of Innovation and Improvement." The role of OSSE in response to charter schools requires a much clearer definition. The Public Charter School Board is responsible for oversight of all charter schools. The incorporation of OSSE into school oversight and monitoring changes the role of the agency from compliance monitoring to school quality. The DC School Reform Act explicitly gives school authority over quality to the Public Charter School Board. The inclusion of OSSE as a quality school monitor violates the DC School Reform Act.
- Human Capital: Thurgood Marshall Academy full supports the use of teacher evaluation systems. However, Thurgood Marshall Academy suggests that the 50% of student achievement measure be redefined. Currently, the measure requires a teacher's evaluation to consist of 50% student growth on the state test in tested grades 4-8. However, this only represents about 17% of all teachers in the District. The requirement places undue burden on select teachers while creating barriers to recruitment. Thurgood Marshall Academy is not opposed to using 50% as a marker of student achievement for teacher evaluations; but, we would urge OSSE to consider redefining the 50% to include at minimum 30% for direct student growth from assessments given the changing assessments in the District for the next three years.
- Human Capital: Thurgood Marshall Academy urges OSSE to remove language about mandating professional growth for teachers who are not performing. Charter schools hire teachers at will on one-year contracts. A state level mandate to provide professional

- growth to teachers creates undue legal burdens on schools who may be faced with litigation for non-contract renewal and provisions of professional growth. The use of professional growth for LEAs should be a LEA by LEA decision rather than state policy.
- School Data: On page 35 of the application OSSE outlines key descriptors for data collection from LEA. Thurgood Marshall Academy supports the use of robust data systems, but cautions the use of such data without proper LEA verification. Currently, systems do not exist to collect such data. Thurgood Marshall Academy is concerned about the undue burden on LEAs to collect data such as college alumni rates, college enrollment or retention of effective teachers, among others. First, state-wide operational definitions do not exist creating a hodgepodge of reporting. Second, systems do not exist to currently efficiently collect such data. Placing the burden on LEAs increases the reporting requirements for LEAs conflicting the purpose of the waiver.

Sincerely,
Alexandra Pardo
Executive Director



# Georgia Avenue Campus

Sun Georgia - Colonia Notation (COS) (1997) 20 June 1944 (Grone 1987)

# Kansas Avenue Campus

7.01 Kenner og 7.00 Million – 107.700 707, 707 (1978 Green Francisco) 707, 707 (1988 Green) Annual Court Court

To: Office of the State Superintendent of Education From: Jennifer C. Niles, Founder and Head of School

Date: February 14, 2012

Re: ESEA Flexibility Waiver Application

E.L. Haynes has the following comments and suggestions for the Office of the State Superintendent of Education's (OSSE) ESEA Flexibility Request dated January 18, 2012. While the goals of the waiver may be laudable, the current proposal has a number of areas in which we are concerned. Chief among them is that the waiver does little to recognize local education agencies' (LEA) work towards the goals in the District's Race to the Top grant and, therefore, may be a missed opportunity to capitalize on several initiatives already underway. This is most evident in the District's proposal for setting new Annual Measureable Objectives (AMOs) and the section on evaluating teachers and leaders. The proposal also lacks specifics on plans required to implement the initiatives found in the waiver request and, for this reason, we worry that it may create more challenges than solutions to existing problems.

We also have several specific concerns with the current proposal:

## Parent Based Accountability

The current draft suggests that parents do not have a reliable way to compare school quality across the District of Columbia. While this may have been true in the past, we do not believe that this is the case now. In fact, last year the Race to the Top student growth working group (with representatives from District of Columbia Public Schools (DCPS), the Public Charter School Board (PCSB) and many local charter schools) created a common growth measure to be included in the accountability frameworks for both charters and DCPS. There is other information available for a parents looking to make decisions about schools in the District of Columbia and it is unclear why a different "cross-sector" report is necessary. See FOCUS School Chooser.

The proposal does not at all address any plan to mitigate the risk of potential confusion if the information is presented in different formats or process for ensuring the data does not conflict- a current problem in the existing systems. The proposal also indicates that OSSE will also collect other information from LEAs and schools to include in the reports. See Page 34. Currently, charter school LEAs are asked to submit accountability information to the Public Charter School Board (PCSB) and OSSE on different forms, using different calculations and often times at different points throughout the year. Putting additional reporting burden on charter schools to achieve this goal is antithetical to the stated goals of this waiver – to minimize the reporting burden on LEAs. This waiver application should stress how data collection can be streamlined and not focus on creating commitments to collect new and different pieces of data. Additionally, the proposal should include information about how any cross-sector reporting will minimize the potential for the same data to be shared in different formats, thereby adding to parent or consumer confusion.



Georgia Avenue Compus

Kansas Avenue Campus

ancodbagos og

The proposed reporting elements in the cross-sector report are also disadvantageous to schools with a higher number of English language learners and students identified for special education services under the Individuals with Disabilities Education Act (IDEA). The current proposal calls for using "Growth on ACCESS for ELLs" to report on the number of students that made growth targets. According to the researchers at the WIDA Consortium (developer and vendor for the ACCESS assessment) the growth on ACCESS is dependent on several factors including age and proficiency level. Any model that does not account for these factors will produce biased results. Therefore, we would propose an accountability structure for ELL students that considers a broader range of factors including proficiency, previous access to language instruction in both English and native language, and the student's age.

The proposal would also identify "the quality of the special education programs" as determined by the rating on the quality and compliance metric. This metric is not fully described in the application and we have similar concerns about using any single factor to rate the quality of any educational program. This is especially true for organizations that experience large growth in any a sub-group for any single year or continuously educate large numbers of students in these sub-groups.

## Inclusion of Science and Composition Assessments

The current proposal mentions using District of Columbia Comprehensive Assessment System (DC CAS) Composition and Science assessments for accountability in future years. While we value both of these as important subject areas, we know little about how these assessments align to current standards and because they have not been used previously for high-stakes accountability decisions, schools have not focused on aligning curriculum to these assessments. As such, adoption would require re-alignment of curriculum and the evaluation of the scope and sequence at all LEAs and schools. This is an enormous burden given the fact that our English language arts and math assessments will also be changing significantly over the next three years. It is important to identify where LEAs should spend the limited resources available for re-aligning curriculum and focus on the Common Core instead of new subject areas that will require the re-alignment upon the adoption of new science standards. Until the current English language arts and math assessments are launched by the PARCC consortium, the District should not add any other "high-stakes" assessments.

#### Adjusting Annual Measurable Objectives

The current proposal lacks overall clarity about how the AMOs will be established and does not provide any data to support the decision to include additional measures, such as growth, to the existing accountability structure. The lack of clarity concerns us because a change may result in new onerous requirements. Additionally, given the fact that the District of Columbia Charter Authorizer (PCSB) spent the last two years developing and implementing a new accountability system and a student growth measure was added to this system last fall, adding a different accountability system next year does not make sense.

The current application also proposes the creation of a new growth measure. We are currently using both the individual value-added growth calculation for teacher evaluation and median growth percentile measure for school-level determinations. Therefore, a new measure is not necessary. The



#### Georgia Avenua Campus de la compactación del manda del 2000 del manda del 2000 del

Kansas Avenue Campus

ola collando — p

use of growth for accountability, or AMOs, also deserves additional consideration given what we know from the school-level results provided this year. For instance, according to OSSE's contractor, growth is unreliable from year to year, especially for small "n sizes" and sub-groups. Before any decision is made to use growth for AMOs, data should be provided to support the inclusion of additional factors in the accountability determinations and this data should be provided to LEAs for public comment. In order to facilitate this process, the inclusion of growth in the accountability determination should be, at a minimum, delayed until 2012-13 school year for all LEAs. Alternately, we would suggest selecting "Option A," which bases AMOs solely on proficiency until more is known about the implementation of different "school-level" growth models.

#### Teacher and Leader Evaluation

District of Columbia charter schools have an unprecedented amount of autonomy to handle matters as they relate to personnel. The current proposal infringes on this autonomy granted under the D.C. Charter Act passed by Congress and later codified in the District of Columbia Code. See D.C. Code § 38-1802.04(b)(7) (Charters shall have the power "to be responsible for the public charter school's operation, including preparation of a budget and personnel matters".)

Whatever proposal is created, it must only be made on an "option-in" basis. This is to say that charters should, under District of Columbia and Federal law, be able to retain authority to evaluate personnel in whatever manner they see fit.

As a participating Race to the Top LEA, we have agreed to evaluate our teachers annually, using growth on assessments when available. The flexibility proposal is different in two ways: 1) there is no funding for participation as was the case in Race to the Top; and 2) this proposal mandates the use of student achievement in non-tested grades and subjects.

What we know from implementing Race to the Top requirements this year is that it is difficult, time consuming and labor intensive when you attempt to do it in a thoughtful manner. While we have strived to be exemplary in our performance, we know we have a long way to go in how we think about measuring student achievement in untested grades and subjects. These problems are particularly profound when you have campuses without any tested grades or subjects. With the proper support, we are confident we can get there; however, this support should be thoughtful and deliberate. It should include a larger pilot of assessments and the targeted development of assessments in priority grades and subjects. It should not, as it does currently, simply mandate that this will be added to a list of requirements until we know more about the availability of quality assessments aligned to the common core and the impact of using existing assessments for teacher evaluation.

We hope you will consider these comments as you work to modify the existing proposal. Because we know that this is only the beginning of the waiver process, we also encourage OSSE to consider the development of a task force to address questions or comments received by the peer review panel assigned to OSSE's flexibility request. In this way, OSSE can ensure a continued and ongoing dialog and engagement with the charter community. Charter leaders are uniquely positioned to



## Georgia Avenue Campus

3600 Georgia Avenuri, NW Washington, DC 20010 2021 667-4446 (Grades 3-8)

#### Kansas Avenue Campus

4501 Kansas Avenue, NW Washington, DC 2001 I (202) 706-5828 (Grades PS 2) (202) 706-5838 (Grades 9-12) inta o elhaynes.org

comment on the burden of multiple data requests from OSSE and PCSB, the resources required to implement teacher and leader evaluations and the effects of other policy decisions on our parent communities- we look forward to your continued engagement on these issues.

# KIPP DC RESPONSE TO D.C. ESEA FLEXIBILITY WAIVER REQUEST 2.14.2012

We support the state applying for ESEA flexibility. This document outlines the major concerns that KIPP DC would like addressed before the final waiver is submitted to the U.S. Department of Education by OSSE.

#### Assurances:

 #5 – We have concerns about the collection and reporting of data regarding student college matriculation and attendance. Particularly, we have concerns regarding students who are attending schools that are not in the Clearinghouse database.

#### Principle 1:

- In lieu of converting science and composition tests into high stakes tests, we propose that OSSE provide the following supports prior to considering the tests for inclusion in any accountability system:
  - Delivery of electronic data from the science and composition tests contemporaneously with reading and math data
  - Publishing of science and composition data contemporaneously with reading and math data
  - Delivery of technical assistance in the areas of assessment interpretation, and standards attainment
  - Formation of a state-wide taskforce to critically examine the science test and determine what improvements are necessary prior to becoming a high stakes assessment

#### Principle 2:

- The current description of the PMF is inaccurate. Substitute language from the PCSB.
- Add language stressing the commonalities between the DCPS scorecard and the PCSB PMF report cards
- We support the concept of an accountability index that gives credit for both proficiency AND growth. This index should be designed such that it never identifies more than 20% of schools (between Focus schools and Priority schools)
- Additionally, we support the creation of an attendance AMO that does not require schools to improve attendance, but sets a bar for acceptable performance.
- We support the creation of a cohort graduation index as an AMO that gives credit for not only 4 year graduates, but also partial credit for 5 and 6 year graduates, as well as students who receive GEDs.
- Remove the category of "continual improvement" schools as schools that are not
  priority nor focus should not be subject to state prescribed interventions
- We support the intervention model and strategies submitted by PCSB in their comments (for both Priority and Focus schools)

#### Principle 3:

- Acknowledge, in writing, than non-RTT schools in good standing are exempt from Principle 3
- Acknowledge, in writing that RTT schools are exempt from any requirements not specifically enumerated in their RTT MOUs

From: N'Deye Diagne <ndiagne@wmstpchs.net>
Sent: Tuesday, February 14, 2012 9:30 AM

To: Bessler, Robin (OSSE)
Subject: ESEA Flexibilty - WMST

Attachments: Comment and Question Sheet for the ESEA Flexibility Request Application.docx; ESEA

Flexibility.docx; flex application response - English dept.docx

Hi Robin,

These are the faculty's comments and questions for the Flexibility Application. I hope that it is not too late.

Thanks

Diagne

From: Bessler, Robin (OSSE) [mailto:robin.bessler@dc.gov]

Sent: Wednesday, February 08, 2012 9:07 AM

To: N'Deye Diagne

Subject:

I came into work today and I was handed a New Year's card from WMST that you sent before Christmas. Apparently someone felt the need to hold onto it for a while....LOL

Anyway, thanks for the card!

Robin Bessler
Education Policy and Compliance Specialist, Teaching and Learning
Elementary and Secondary Education
Office of the State Superintendent of Education
810 First Street NE, #5025C
Washington, DC 20002
202.724.5239 (Desk)

(Mobile) 202.741.6412 (Main OSSE) 202.741.0227 (facsimile) Robin.Bessler@dc.gov

www.osse.dc.gov

## Join Mayor Gray at the One City Summit on February 11, 2012

Let Your Voice Be Heard – Help the District become a more livable, vibrant, and inclusive city – for everyone. Open to all DC residents

Sign up at www.onecitysummit.dc.gov

# Comment and Question Sheet for the ESEA Flexibility Request Application

Departments: Interdisciplinary (Humanities)/Foreign Language

Principle Number: 2

Section: D

#### Comments:

Although there is a six year program, there are no criteria for passing in the 5<sup>th</sup> year if the other years are failures. The process could be endless!

#### Questions:

- 1. What type of curriculum is acceptable? Who will approve it for standards and content? Osse?
- 2. If a low performing school gets most or all of the help and high performing schools get nothing, what is the incentive to maintain a high level of performance?
- 3. What type of curriculum is acceptable and who will approve it for its standards and content?
- 4. How does this new initiative affect the implementation of the new standards?

#### Section E

- 1. Where is this going?
- 2. Does the school have any real input in this plan, or is this just an exercise?

## Comment and Question Sheet for the ESEA Flexibility Request Application

Department: Science/Health Department

Principle Nuber: 2

Section 2B, 2C

Comment 1: The growth achievable annual measurable objective seems to be the most reasonable AMO as a basis of measuring achievement because it takes into account the fact that every student does not matriculate at the same academic level. With the current system, a student can make great strides in learning without being recognized for the progress. If growth becomes a more scrutinized factor, then we feel that schools will be seen in a better light by a more just assessment system than under the current criteria set forth by NCLB.

Comment 2: Because there is a disparity between schools with respect to the levels of proficiency of students, there seems to be a need to have a point of delineation between those schools that have significantly different percentages of proficient students. In other words, in a school where students have more room for growth (i.e. schools with higher percentages of students performing below grade level), growth would seem a more achievable goal than for a school where a high percentage of students are achieving at or above grade level.

Question 1: If the above statement is true, then should there be different weights applied to the same AMO for schools that differ in percentages of proficient and advanced students?

Question 2: With the proficiency AMO, if a disparity among the subgroups is found, then what will be the course of action for/against that school and how will that disparity affect the school's performance rating?

From: Irizarry, Kayleen (OSSE)

Sent: Wednesday, February 15, 2012 9:06 AM

To: Evans, Renee M. (OSSE); Noel, Jeffrey (OSSE); Lomax, Erika (OSSE); Hamilton, Sheryl

(OSSE); Chait, Robin (OSSE); Reavis, Tamara (OSSE); Randolph, Khalid (OSSE)

Subject: FW: DCPS WaiverFeedback2.13.12.docx

Attachments: WaiverFeedback2.13.12.docx

Kayleen Irizarry, PhD
Assistant Superintendent
Elementary and Secondary Education
Office of the State Superintendent of Education (OSSE)
Government of the District of Columbia
810 First St., NE
Washington, DC 20002
Phone: (202) 741-0258

Cellular:

Email: <u>kayleen.irizarry@dc.gov</u> Website: <u>www.osse.dc.gov</u>

From: Swinburn, Cate (DCPS) [mailto:cate.swinburn@dc.gov]

Sent: Monday, February 13, 2012 9:23 PM

To: Irizarry, Kayleen (OSSE)

Cc: Lesak, Kasel (DCPS); Watson, Naomi M. (DCPS-OOC)

Subject: DCPS WaiverFeedback2.13.12.docx

Hi Kayleen,

Attached please find DCPS' written feedback to the 1/18/12 version of the OSSE ESEA Waiver application. Looking forward to nailing down the Accountability Index and AMOs so as to polish this and other sections! Phew!

Please let me know if you have questions.

Thanks, Cate

Join Mayor Gray's One City • One Hire - 10,000 Jobs Campaign "Putting District Residents Back to Work – One Hire at a Time" Learn more at <a href="http://onecityonehire.org">http://onecityonehire.org</a>

http://osse.dc.gov/sites/default/files/dc/sites/osse/page\_content/attachments/OSSE\_ESEA%20Flexibility%20Application%20Draft\_01-18%2012\_0.pdf

Pg #(s)	Area of Concern	Rationale	Proposed Change
20,	Phased in Math approach	DCPS has already messaged, planned for, and believes in a full K-12 transition to CCSS in math for SY 12-13.	Full transition to CCSS mathematics for SY12-13. This requires a newly aligned 2013 math CAS.  * Per previous conversations with the OSSE, DCPS believes this has already been removed.
21	Although the waiver addresses ELLs and the WIDA Consortia, it does not address how difficult it might be for Level 1 and 2 ELLs at the secondary level to move at a yearly rate with their peers that are non- English language learners. This will create a cohort of students on a 5 year graduation track as they are not ready to take English 1 or their first year.	DCPS has a number of students that are newly arrived with limited or interrupted schooling in their own country attending our HS. This creates a cohort of HS students that by default are on a 5 year graduation track regardless of age as they are not ready to take English 1.	Policy about these students needs to be developed by OSSE and special considerations should be made for the inclusion of this population in school reports.  To be considered as part of the Accountability Index
22,	Modification of SEDS to include drop down menus so that Common Core Standards can be incorporated into IEPs	IEP goals should be tailored to individual students. Alignment with the Common Core will be initiated by LEAs and through training. The preference is that SEDS is not the driver of that effort.	Remove from waiver application
30	Table display should include relevant year.	N/A	Include 2011 as part of title or in the footnote.

	Need a more detailed description of DCPS Scorecard.	Provide more information about how DCPS will be holding our schools accountable	See appendix to this document. If OSSE wishes to keep the abbreviated version, please change "Across the District" to "across DCPS" in the context of this document.
33-36	Many of the data elements described in this section already exist on the DCPS Scorecard and PCSB PMF.	The SEA should stay focused on the metrics that wrap into the AMOs.	Remove Parent-based accountability from waiver based on current conversations around the state-wide accountability model being created for the AMOs.
43	Inclusion of science results in 2013	Informative data has never been provided to schools related to the science assessment and the science assessment itself may not be aligned to common core standards by 2013.	Remove or delay until one year after the first year of implementing a redesigned science assessment (2014 if first administration is 2013)
39, 43	Inclusion of composition results in 2012	Typo (confirmed on page 43)	Change to 2013 (since 2012 is first administration of newly aligned assessment)
43	School readiness	Statement in text that "school readiness assessments for lower grade students" could be added is too vague and not something we should sign off on without more specifics-which students? Who develops? across the range of domains or simply cognitive measures?	Remove from waiver application
44	AMOs will include race/ethnicity groups that are outdated	The 5 original categories do not align to current ED requirements for data collection	Change to seven categories

el and anchor changes to	mining the Accountabilit		hanges are K-12	tion	tion
Can we use the existing model and anchor changes to the prior year's distribution?	To be considered when determining the Accountability Index	See appendix	Suggest waiver specify that changes are K-12 throughout.	Remove from waiver application	Remove from waiver application
Unclear when this will be implemented and how much time will be required to develop it considering it would require a vertically scaled assessment	adopt a new rargets are based odel?	Ensuring that the LEA is held accountable to implementing interventions	It is unclear whether OSSE school review teams would also monitor ECE. Given that ECE is not included, it is suggested that it be clarified that this is relevant for K-12.	Where possible the Waiver should allow flexibility to all LEAs given that the waiver will last longer than the RTTT requirements.	DCPS does not believe we need to explicitly assess the Common Core State Standards through our evaluation system. Clearly, we want to support the use of
A new growth model will be developed that is not zero-sum and implemented with the rest of the AMOs, but there is not a vertically scaled assessment	The growth AMO will be based on reducing by half the percent of students not growing in 2010-11, but the 2010-11 estimates are not reliable at the student level	School related interventions	Ambiguity about role, training, oversight role of school review teams for early childhood programming.	"To allow maximum LEA flexibility for non Race to the Top participating LEAs"	"and to ensure alignment between teacher and leader evaluation systems and common core standards"
44	44	46-57	Varie d, e.g.	99	99

		but I would not want requirements around assessing use of CCSS explicitly.	
99	Ensuring validity of measures	Although DCPS agrees with ensuring that our measures are valid, we believe it is overly burdensome to ask each LEA to analyze whether their student achievement measures are positively related to other components of the evaluation system. Most LEA's will not have the capacity to do this on their own.	Remove from waiver application
29-99	"Student growth for all teachers.  OSSE will require that LEAs include a measure of student growth as a significant component of all teacher and principal evaluations. OSSE will require that LEAs use standardized measures where they are available, but will otherwise grant LEAs flexibility to propose their own assessments"	The words "all" in the phrase student growth for teachers is too strong as there are some teachers who will not have a student growth measure. In addition, "significant" is arbitrary and the requirement to use standardized measures where they are available is a too restrictive given that sometimes more than one year of a pilot of an assessment may be required prior to adding it into a student growth model.	"Student growth for teachers. OSSE will require that LEAs include a measure of student growth as a component of all teacher and principal evaluations. OSSE will require that LEAs use standardized measures where they are available, but will otherwise grant LEAs flexibility to propose their own assessments"
29	"Alignment with common core. OSSE will encourage LEAs to consider how their evaluation systems ensure	DCPS does not believe we need to explicitly assess the Common Core State Standards through	Remove from waiver application

our evaluation system. Clearly, we want to support the use of CCSS through all that we do, but I would not want requirements around assessing use of CCSS explicitly.	Given that LEAs are required to collect feedback from teachers and school leaders (p.67), it will be confusing to have this function also exist at the SEA level and the LEA level. DCPS suggests that the process exist at the LEA level so that the feedback is more explicit and direct.	In this section, OSSE reiterates Remove from waiver application that LEAs will need to turn over data, including individual teacher and principal data. Given that each LEA has a different evaluation system, the data is not comparable and should not be reported in an aggregate form.
that the skills and content that are being taught meets or exceeds common core standards."	"OSSE will also create two new advisory groups — a group of teachers and a group of leaders from both public charter and DC public schools — that will provide input on the evaluation requirements and development of Teacher, Leader, and Professional Development standards. These groups will meet to review drafts of these documents and provide feedback. They will reconvene any time major modifications to the documents are proposed."	"Finally, OSSE will require the submission of individual teacher and leader ratings from all LEAs through the Employed Educator Report. Individual ratings will not be published in any way, but will be used to track progress in improving teacher effectiveness and to respond to federal reporting requirements, Ratings will only be published in
	89	89

	The waiver should make the requirements more broad, not limit us to the RTTT agreement.  We want the freedom to change this metric and the weights in the future.  We waiver should only keep this in the places where we are requirement says. We should make clear that the waiver requirement is:  A significant portion of a teacher's evaluation will be student achievement. LEA's will identify appropriate assessments and goals for this portion.	Reads as if there is a teacher value added measure that is different from the student growth measure previously
disseminate a data policy this spring that indicates that OSSE will not report individual teacher data"	Student growth is defined as being The was 50% value-added for teachers who require teach in the tested grades.  We wanted grades change that weight the tested grades change change the tested grades.	"The component must include the Reads common teacher value added value a differe measure" growth
	Thro ugho ut	69

## Appendix to DCPS Feedback

Overall DCPS is concerned that with the transition to PARCC that we are establishing targets on the DC CAS and will then be shifting to a new assessment. It is extremely important that OSSE commit to creating a transparent crosswalk of how DC CAS translates to the PARCC that can be understood across the district given the importance of the growth AMOs.

p 17

Principle 2a:

Language to ADD:

1200 First St, NE | Washington, DC 20002 | T 202,442.5885 | F 202,442,5026 | www.k12.dc.us

Turnaround (formerly the Office of School Performance and Restructuring). Therefore, OSSE will continue to partner with the PCSB oversight over 53 of the 54 Local Education Agencies by law, has created and implemented an accountability system for monitoring its schools. DC Public Schools has created a parallel accountability system for monitoring schools developed by the Office of School and DCPS and will use the PCSB Performance Management Framework and the DCPS Scorecard as a component of its statewide The Office of the State Superintendent of Education (OSSE) does not currently implement a state-level accountability system in addition to Adequate Yearly Progress Reports. Instead, the Public Charter School Board (PCSB), the chartering authority with accountability system for differentiated accountability and supports.

\*Italics indicates that the original language came from the PCSB feedback.

0.34

## DC Public Schools Accountability

Effective Schools, Community Engagement and Satisfaction and Unique School Indicators. With a few exceptions, data are displayed for two prior school years so school performance can be tracked over time. District averages for similar schools are displayed when DC Public Schools plans to hold its' schools accountable using the newly released DCPS Scorecard. The purpose of the Scorecard is to give parents, students and community members in the District of Columbia a clear, objective picture of school performance. By incorporating multiple measures of school quality into one tool, the Scorecard presents a unique opportunity to compare schools' strengths and weaknesses across DC Public Schools. If DC receives the ESEA waiver, the Scorecards will also include the state level Accountability Index described in the waiver application. The metrics within the Scorecard are aligned to the DC Public Schools Effective Schools Framework and address five areas of school effectiveness: Student Performance, Student Progress, Safe and available. Below is a brief description of the key components of the DCPS Scorecard.

## Student Performance

# This measure is also on the PCSB PMF (Student Achievement)

well as cultivate students and faculty focused on improving performance through outstanding teaching and learning. The following Results of annual, standardized assessments don't describe the full school experience, but they do provide the most accurate and reliable signal of student performance. Every DCPS school should demonstrate progress in the core areas of math and reading, as measures are included as part of the DCPS Student Performance Measure:

- Meeting or exceeding math/reading standards: The percentage of students meeting or exceeding state standards by earning scores of Proficient or Advanced on the District of Columbia's Comprehensive Assessment System (DC CAS or
- Exceeding math/reading standards: The percentage of students performing at the highest level, Advanced, on the District of Columbia's Comprehensive Assessment System (DC CAS or DC CAS Alt).
- example, the school is closer to having all students meeting standards (Proficient) than if the median is at the low end Proficient, Basic and Below Basic performance levels on the District of Columbia's Comprehensive Assessment System students in the school, half score above and half score below this point. If the median is at the high end of Basic, for (DC CAS or DC CAS Alt). This performance level is for the median (or middle) student, meaning that among other Median math/reading performance level: The median student's performance on the continuum of Advanced,
  - Student engagement: A score that signals students' level of effort and interest in their classes, as well as students' confidence in their own educational success. The scale is from 0 to 100, and the score is based on the results of a student survey given every two years.
- Retention of Effective and Highly Effective Teachers: The percentage of teachers rated Effective or Highly Effective by DC Public Schools' previous year IMPACT evaluation system who are returning to this school from the previous

### Student Progress

This measure is also on the PCSB PMF.

Compared to student performance, which signals the share of students achieving at various levels, student progress is a measure of how much students grow from year to year. While some schools may have relatively few students meeting or exceeding state standards, it is important to gauge the extent to which those schools help students catch up.

outperforms who started with a similar level of prior achievement. For example, a score of 70 means that this school's Student growth in math/reading: The median student's growth on the District of Columbia's Comprehensive Assessment System (DC CAS). This score describes the percentage of students the median (middle) student median student outperformed more than 70 percent of students in the District with the same level of prior achievement.

## Safe and Effective Schools

This measure is also on the PMF (Leading Indicators).

DCPS believes that all schools must provide caring and supportive environments. School environments that are safe and welcoming better enable students and staff to learn and teach.

- Student Attendance: The average percentage of students a 2011 attending school daily.
- School Safety: A score that represents student, parent and staff perceptions of safety and order at this school. The scale is from 0 to 100, and the score is based on the results of a stakeholder survey given every two years.
- Expulsions and Suspensions: The percentage of students who were expelled or suspended for 11 days or more.
- Student Re-enrollment: The percentage of students who returned to school the following year. This does not include students in the school's highest grade level.

## Family and Community Engagement and Satisfaction

members feel respected and informed about their student's life at school, they are more likely to be involved in helping their child Families and community members play key roles in helping students and schools thrive. When parents, guardians and family

- Community Satisfaction: A score that represents overall student, parent and staff satisfaction with this school. The scale is from 0 to 100, and the score is based on the results of a stakeholder survey given every two years.
- communicated with them. The scale is from 0 to 100, and the score is based on the results of a parent survey given Parent Engagement: A score that represents how well and how often parents felt this school engaged and every two years.

## Principle 2b—AMOs

[To Come]

Principle 2.ci-Priority Schools

## Monitoring DC Public Schools

IMPLEMENTATION: For schools identified as Priority under the state-level Accountability Index, DCPS will implement one of the following interventions for each of these schools:

approach to improving the schools performance. School must identify reasons for failing to meet AMOs and research intervention is to review and evaluate the intervention plan established in the previous phase. The plan should be updated to learn from the strategies that were not successful in the prior plan in order to create a more strategic Revise and Continue to Implement Cohort II Plans. For schools previously in Focus status, the first phase of the based improvement.

OR

School Develops and Implements Turnaround-specific Action Plan. School is required to develop a turnaround specific action plan. (May be one of the schools selected for Race to the Top Turnaround Leadership Model)

### AND

following governance structures: charter school partnership, limited contract with an outside provider, hybrid structure of teacher, administrator, community and central office staff (MOU), replace all or most school staff Office of School Turnaround determines alternative governance structure. DCPS would consider one of the relevant to AMO failure, state takeover or other major restructuring.

### OR

Consider school closure. DC Public Schools would consider school closure for a school that remains in priority status for an extended period of time without showing any growth

### AND

Professional Development. Mandatory professional development around best practices in school turnaround for all staff.

Note: Any intervention being required for Focus or Continuous Improvement Schools may also be applied to Priority Schools.

Schools in priority status will have the least amount of flexibility in spending of any federal funds that the school is eligible to receive. and the principal to support the development of a plan, determine the appropriate mid year and end of year targets. Schools would status, the specialist assigned to the school from the Office of School Turnaround would work with the Instructional Superintendent For schools in priority be able to use the data on the School Performance Dashboard Initiative (SPDI) - online web tool to track their on going progress. PROGRESS MONITORING: The Office of School Turnaround would monitor the progress of Priority schools.

## 2.C.ii—Focus Schools

For schools in Focus status, DC Public Schools believes that it is important to tier these schools into two different categories: Cohort I

and Cohort II. The schools in Cohort II will be the schools that are in danger of entering priority status whereas the schools in Cohort I will have more flexibility.

IMPLEMENTATION: For schools identified as Focus the following interventions will be applied:

### Cohort

- school's success in their Comprehensive School Plan. School must identify reasons for failing to meet AMOs and Maintain and Enhance Continuous Improvement School Activities Develop and implement a plan to improve research based improvement.
- Maximize Instructional Time. Examine and reorganize school schedule to provide options for increased learning time during the school day.
- Professional Development. Mandatory professional development around best practices in school turnaround for all staff.

### Cohort II

- Cohort I Plan. Revise and re-evaluate Cohort I plan (Comprehensive School Plan) to learn from successes and failures of prior implementation. Develop and implement a more strategic and aggressive implementation plan. School must identify reasons for failing to meet AMOs and research based improvement.
- Funding, Allocate local school funding for the implementation of extended day learning opportunities.
- Staffing. Consider replacing relevant school staff.
- Autonomy. Decrease school autonomy and increase district oversight, DCPS selects a turnaround model.
- Professional Development. Mandatory professional development around best practices in school turnaround for all staff.

Note: Any intervention being required for Continuous Improvement Schools may also be applied to Focus schools.

specialist assigned to the school from the Office of School Turnaround would work with the Instructional Superintendent and the principal to support the development of the plan, determine the appropriate mid year and end of year targets. Schools would be MONITORING: The Office of School Turnaround would monitor the progress of Focus schools. For schools in focus status, the able to use the data on the School Performance Dashboard Initiative (SPDI) to track their on going progress.

# Continuous Improvement School (Good Standing Schools – PCSB)

\*Note that as LEA, DCPS still requires prescriptive interventions for schools that have not yet reached Rewards Status.

IMPLEMENTATION: For schools identified as Continuous Improvement under the Accountability Index, DCPS will implement one of the following interventions for each of these schools:

- Develop and Implement an Improvement Plan. School must develop a two year improvement plan. School must identify reasons for failing to meet AMOs and research based improvement practices.
- Professional Development and Collaboration. School will be required to create more time for teacher collaboration and professional development.
- School Leadership Requirements. School leadership is required to attend mandatory professional development around data interpretation analysis, root cause analysis, and implications for instruction.

Superintendent and the principal to support the development of a plan, determine the appropriate mid year and end of year targets. improvement status, the specialist assigned to the school from the Office of School Turnaround would work with the Instructional Schools would be able to use the data on the School Performance Dashboard Initiative (SPDI) online dashboard to track their on PROGRESS MONITORING: The Office of School Turnaround would monitor the progress of plans. For schools in continuous

Principle 2.c.iii—Reward Schools

### ATTACHMENT 3

### RETHINKING AND REDEFINING THE ELEMENTARY AND SECONDARY EDUCATION ACT (No Child Left Behind)

for District of Columbia Public and Public Charter Schools

Focus Group and Community Meeting Feedback

OVERVIEW: The Office of the State Superintendent of Education (OSSE) conducted extensive outreach in order to meaningfully engage and solicit input on its ESEA Flexibility Waiver application. OSSE sought to gather early input from critical and diverse education stakeholders in the District of Columbia by providing opportunities for stakeholders to readily access information on the ESEA flexibility option and by soliciting public input via a variety of media. The outreach plan centered on a commitment to keeping the District's education community informed of and involved in the consideration and development of the ESEA Flexibility waiver application in order to ensure that the needs and concerns of District's public education stakeholders were addressed. A parallel goal of outreach and consultation efforts was to create or fortify partnerships with individuals and groups that will implement, support, develop or be impacted by the educational strategies identified in the application.

STRATEGIES: In addition to inviting public comment via the agency's website and at town hall meetings, OSSE ensured that select stakeholders impacted by the District's education program had opportunities to participate in smaller focus groups where unique needs and perspectives were discussed. To meet these objectives, the SEA worked to identify and leverage existing opportunities for seeking input. Accordingly, OSSE consulted with existing advisory groups, such as the DC Council, the State Board of Education, the State Committee of Practitioners, the Youth Advisory Council, Advisory Neighborhood Commissions (ANC), DC Teachers Union, the Human Capitol Task Force, the Student Growth Measure Task Force, the Common Core Task Force and the District's accountability peer review team. Participants included experts or advocates representing specific wards (geographical regions) and unique groups inclusive of homeless families, charter schools, delinquent students, faith based organizations, parents, students, teachers, LEA administrators, community based organizations, institutes of higher learning, special education experts, local businesses, community liaisons, and English language learners.

While initial efforts to seek input for the waiver application from the larger community focused on town hall meetings, the SEA strategy was subsequently revised to ensure that appropriate forums and media were utilized for each critical stakeholder group. As a result, focus groups were scheduled in various settings across the District in order to eliminate geographical, economical or temporal barriers. OSSE worked collaboratively with elected bodies including the State Board of Education, the DC City Council, and neighborhood associations to solicit public input through stakeholder roundtables, online video

informational interviews, in-person meetings, and through our online public comment space.

Communications regarding the ESEA Flexibility Waiver application were disseminated to the public via a number of media including press releases, social media (i.e. Facebook, Twitter (600+ tweets)), email blasts, and extended Open House/Office Hours. Participants were able to participate by phone, written or electronic mail, webinar, teleconference, or inperson meetings. The following electronic materials were used to communicate information to the general public:

- Web OSSE's website provides up-to-date information on the application including a PowerPoint presentation, the draft application, and information regarding scheduled community and focus group meetings (accessed by 700+),.
- E-newsletters OSSE distributed newsletters via email to a growing list of more than 2200 contacts.
- Dedicated Email Account OSSE established an email account to collect feedback from the public. More than 50 constituents or stakeholder groups have submitted comments by email. Respondents include community based organizations, the Archdiocese, the Public Charter School Board, Alternative Education Programs, LEA administrators, community based organizations and others.
- Print media OSSE developed, published and distributed a FAQ document that was distributed to group participants and is published on the website.
- Video/Public Service Announcements- Informational videos have been posted on YouTube video and an informational English and Spanish message "ESEA: An Introduction" ran on Cable Access Channel 16. on the public access channel

In summary, more than 50 meetings, town halls or focus groups were held with stakeholders to discuss reforms related to the Flexibility request. Once a draft application was prepared, a 28 day open comment period began and comments were accepted until February 14, 2012.

The strategy of holding focus groups representing unique stakeholder communities produced critical feedback. Participants received an overview of the ESEA flexibility waiver option and were advised that focus group results would be used to inform the application process. To facilitate and guide discussion, open-ended questions that became increasing specific were asked by SEA facilitators. Participants were encouraged to share opinions, concerns, priorities and perspectives relevant to the group and to the four principles of the ESEA waiver. Discussions addressed how proposed reforms might change the future of DC public education. Finally, information was given regarding additional opportunities for participants to provide further input. In addition to the critical input shared below, focus group outcomes include a shared understanding of ESEA flexibility options, timeline and process and of how the reform-like changes described in our application will change the future of DC public education.

Additional Outreach: OSSE efforts to engage and garner robust discussion regarding the proposed plan will continue in the coming week. Specifically, OSSE will seek added input at Advisory Neighborhood Commissions in various wards, provide regular Tweets© to update the public, and will continue to make ESEA waiver information readily available through press releases, media alerts, and OSSE web updates. OSSE has and will continue to provide ESEA Waiver resources to the public, including a Waiver Overview, Frequently Asked Questions, Focus Group Schedules, and the draft application. Outreach efforts will culminate with an open comment period which will close on February 7, 2012. Members of the Mayor's Transitions team suggested that the SEA partner with local universities to develop training programs that provided both subject area expertise and the skills needed to meet the needs of a high poverty urban student population

The following summary is not exhaustive but captures some of the most common input received across focus groups.

### PRINCIPLE 1: COLLEGE- AND CAREER-READY EXPECTATIONS FOR ALL STUDENTS

There was support for this requirement across groups. Community advocates, Youth Advisory Council (YAC), the Committee of Practitioners (COP) and LEA participants emphasized the importance of including these expectations at the elementary level. Several participants requested reporting, resources and supports to address dropout, attendance, and college preparation from preschool through graduation. The importance of early identification and intervention for various learning disorders (i.e. undetected vision related learning disorders) was articulated.

Parents wanted information on the implementation of common core standards, particularly in early elementary programs and the state role will be in ensuring that schools are able to unpack and implement these new standards. Participants suggested that the SEA partner with local universities to develop training programs that provided both subject area expertise and the skills needed to meet the needs of a high poverty urban student population. Stakeholders expressed a desire for information that demonstrates the extent to which students will be nationally and internationally competitive. Special education advocates stressed the importance of building a coordinated outcome-based transition program to promote the successful transitions of special needs students to the community. Parents encouraged the SEA to empower parents by providing teaching and training from pre-kindergarten through graduation.

Several stakeholders stressed the importance of a well rounded education that includes universal music education, before and after school services in high need schools, equitable opportunities (i.e. gifted and talented programs) in all wards, and emphasis on physical education and health.

### PRINCIPLE 2: STATE-DEVELOPED DIFFERENTIATED RECOGNITION, ACCOUNTABILITY, AND SUPPORT

Resetting AMOs- Focus groups generally agreed that current AYP targets had become unreachable and were no longer meaningful for the majority of District schools given that more than 90% of tested schools are projected to be in improvement or restructuring by FY13 under the current accountability model. Informal polls showed a preference for setting annual targets to reduce achievement gaps by 50% in six years. Several groups indicated that provisions would need to be developed for unique groups such as students with special needs or who are English language learners.

Differentiated Recognition and Accountability: Groups generally agreed that that 1) an index rating system with multiple indicators would provide more meaningful data, 2) the present accountability model does not accurately document school effectiveness and 3) that growth measures need to be incorporated into the accountability system. Although there was general consensus that multiple indicators would more accurately assess school effectiveness, many stakeholders expressed concern that identifying data sets that were common across LEAs would be very challenging and overly burdensome for the District. Several charter school advocates expressly opposed State imposed measures that would create added burdens to for LEAs and encouraged the working groups to leverage work completed during the development of the Public Charter Schools Board' Performance Management Framework (PMF) and the DC Public Schools' Scorecard.

Stakeholders advocated the development of unique measures for special education and English Language Learners (ELLs) and asked that OSSE work towards developing growth models for these unique student groups.

Growth Measures: Some participants felt growth measures were appropriate but that LEAs should be provided with flexibility in defining student growth, given that LEAs have unique assessments and suggested that where possible, OSSE could define and require LEAs to use "standardized assessments." Conversely, several parents and community advocates asked that the plan address the need to provide stakeholders with transparent, meaningful and comparable data for all LEAs. Stakeholders discussed the need to consider if a single model would meet the needs of schools with specialized purposes (i.e. special education, alternative education, adult education etc.)

Other Measures: Although some charter school advocates preferred an accountability system that did not extend beyond federally mandated elements, other stakeholders felt that items that reflect the capacity of District students to be nationally and internationally competitive (i.e. composition, science, technology etc) should be included in the

accountability plan. Most groups agreed on the importance of setting reasonable, attainable goals but expressed strong concern about the implied message of setting differentiated goals for schools or subgroups of students. The Youth Advisory Council expressed concern that differentiated targets would be interpreted as an indication of inferiority and that students, teachers and administrators would not feel compelled to strive for achievement beyond that articulated in the accountability model.

Stakeholders also sought recognition of non-academic factors known to impact student achievement and advancement. Related discussions centered on phasing in indicators deemed critical but for which clear measurements are not available. The importance of parental and community involvement was discussed in several groups. YAC, community advocates and parent members of the Parental Information Resource Center (PIRC) training program requested school climate indicators that address issues of safety, truancy and appropriate student/staff behavior. YAC, community activists and teacher groups indicated that teacher retention should be incorporated as an important measure. There were concerns about developing these and other measures of non-academic indicators (i.e. suspensions, expulsions, re-enrollment) and the potential burden on LEAs to develop new data collection and reporting strategies.

COP members suggested that the accountability model include available measures such as SAT©, PSAT © tests, ACT©; Advanced Placement © results, International Baccalaureate outcomes, etc. LEA and charter school participants strongly advocated leveraging work done by DCPS and the Public Charter School Board in developing LEA level scorecards and (???). There was general agreement that science should be included in the accountability model at some point but strong concern about the District's present current capacity to do so.

Parental Engagement: Parents and community advocates asked that the plan address the need to provide stakeholders with transparent, meaningful and comparable data for all LEAs. Several participants noted that the currently accountability model did not assess effectiveness of Prekindergarten through second grade and included only one high school grade. Concerns were expressed about implementing accountability measures that did not reflect inequities related to unique challenges, school level funding, school supports, and other resources at each public school.

Ward liaisons asked for increased transparency regarding the amount of local funding directly provided to each school. YAC members cited differences in resources such as mentoring and internship opportunities that were not currently reported in state level reports. In general, there was a call for high quality reporting that provides comparable and meaningful data to parents. Across the District, stakeholders asked that OSSE set high expectations for LEAs to actively engage parents and community members in the education process.



Support and Interventions: Parent and community representatives advocated the inclusion of information regarding the distribution and availability of support and resources for schools that would not be identified as priority or focus schools. Community advocates strongly expressed concern about how the District could ensure that resources reached needlest school once federal funds were disbursed to LEAs. Private school representatives expressed concern about the implication of continuing services for eligible students attending private schools.

Committee of Practitioners (COP) members expressed the importance of establishing a common understanding that all schools strive to meet common core standards. LEA administrators, COP members and Youth Advisory Council members (YAC) expressed concern regarding the absence of curricula aligned to common core standards. Charter school advocates stressed the importance of adhering to autonomy guidelines established by the DC Charter School Act as it relates to curricula.

YAC members and Ward community wanted performances measures that recognize inequities aligned to the unique challenges, funding levels, and school supports at the school level. Several groups identified the need for supports for professional development, classroom management and social challenges relevant to urban high poverty communities. COP members sought endorsement from the SEA for LEA to LEA mentorship, increased opportunities to share best practices, and support in preparing for assessment based on common core standards.

Wards 7 and 8 parents called for greater clarity regarding the role of OSSE in monitoring and enforcing the implementation of federal requirements at local schools. Parents called for clear statements about objectives, outcomes and timelines. This information was seen as a catalyst for the empowerment of parents and as a critical component of partnerships between the SEA and the community.

### PRINCIPLE 3: SUPPORTING EFFECTIVE INSTRUCTION AND LEADERSHIP

There were multiple concerns about the development of this portion of the application. Teachers expressed concern about evaluations based on assessments that are not aligned to schools' curricula and that do not incorporate critical barriers such as chronic truancy. Some teachers suggested phasing in assessments as PARCC objectives are achieved. Advocacy groups felt that while there has been tremendous focus on hiring teachers with subject area expertise, there has been little attention given the unique needs of a high poverty urban district and the skills that effective teachers need to succeed.

Teachers expressed concerns that growth measures may not capture growth for students whose performance falls several grades below actual grade level. Teachers also expressed concern about including growth measures for all grades and subjects in teacher evaluations when there are no valid or objective means of assessing performance in these subjects and grades. Options such as end-of-year tests, a portfolio of several assessments and external assessments (ex: ACT/SAT for high school) were discussed as options. It was suggested that growth measures be very lightly weighted in teacher evaluations given that given that assessments for non-tested grades will be of questionable quality and validity. Teacher union representatives suggest that assistant principals and possibly lead teachers be included in the teacher and leader evaluation requirements as crucial members of the leadership team. New Leaders, Inc. emphasized the importance of leadership developed aligned to District education goals.

### PRINCIPLE 4: REDUCING DUPLICATION AND UNNECESSARY BURDEN

In considering differentiated measures of accountability, members asked for diligence in ensuring that duplicative and burdensome reporting requirements that have little or no impact on student outcomes be avoided. Some did not want to see additional measures added to the system for the purpose of having additional indicators. There were concerns about developing measures of non-academic indicators (i.e. suspensions, expulsions, reenrollment) and the potential burden on LEAs to develop new data collection and reporting strategies. Stakeholders asked that the OSSE data system be used to reduce the administrative burden on LEAs in capturing information for students who did not complete the formal transfer process but have transferred to District, Maryland or Virginia schools.

As previously noted, although there was general consensus that multiple indicators would more accurately assess school effectiveness, many stakeholders expressed concern that identifying data sets that were common across LEAs would be very challenging and overly burdensome for the District. Several charter school advocates expressly opposed State imposed measures that would create added burdens to for LEAs and violate the autonomy granted to charter schools under local law.

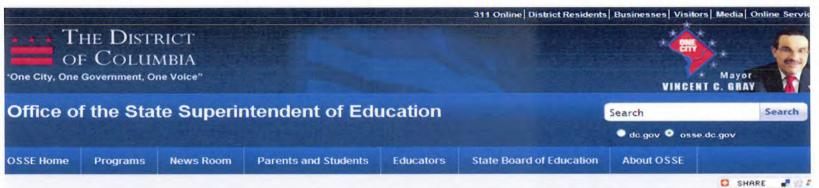
General Comments: Parents and others expressed support for many of the proposed elements of the waiver application. Increased and regular communication coming directly from OSSE was identified as a critical step in building partnerships and in establishing trust with the community. Wards 7 and 8 parents called for greater clarity regarding the role of OSSE in monitoring and enforcing the implementation of federal requirements at local schools.

### Schedule of Focus Group and Community Meetings:

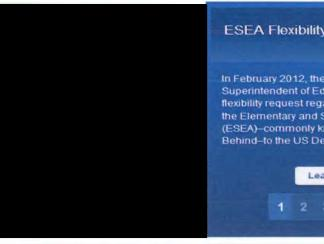
Focus Group/Community Meeting	Date
Public Charter School Board	11/4/2011
DC Public Charter School Board	11/7/2011
DC Council Chairman Kwame Brown	11/8/2011
DC Public Schools	11/8/2011
Race to the Top Student Growth Task Force	11/8/2011
DC CAS Technical Advisory Committee	11/15/2011
DC State Title I Committee of Practitioners	11/17/2011
Friends of Choice in Urban Schools (FOCUS)	11/21/2011
Workforce Investment Council (WIC)	12/5/2011
Race to the Top Student Growth Task Force	12/6/2011
DC State Board of Education	12/7/2011
DC State Title I Committee of Practitioners	12/8/2011
Mayor's Office of Community Relations and Services- Outreach Specialist (8 Wards)	12/8/2011
Parent Information Resource Center	12/8/2011
DC Public Charter School Board	12/9/2011
DC Association of Chartered Public Schools	12/13/2011
Youth Advisory Council	12/13/2011
Teacher Focus Group	12/13/2011
State Board of Education Public Meeting	12/14/2011
DC Council	12/15/2011
Race to the Top Human Capital Task Force	12/15/2011
Members of the Mayor's Transition Team - Education Committee	12/19/2011
Friends of Choice in Urban Schools (FOCUS)	12/20/2011
Public Charter School Board	1/4/2012
Washington Teachers Union and Council of School Officers (WTU/CSO) Meeting	1/5/2012
LEA Leaders	1/5/2012
Organizations for English Learners	1/6/2012
LEA Leaders	1/9/2012
Race to the Top Student Growth Task Force	1/10/2012
Miner PTA Meeting (Ward 6)	1/11/2012

Institutes of Higher Learning	1/12/2012
Ward 8 Community Meeting	1/13/2012
Special Education Target Group (webinar)	1/17/2012
Ward 5 Council on Education	1/17/2012
CHPSPO	1/17/2012
Institutes of Higher Learning	1/18/2012
LEA Leaders	1/18/2012
ANC Leadership	1/18/2012
Ward 3 Democratic Committee	1/19/2012
21st Century Community Leanings Centers Sub-Recipients (Community Based Organizations and LEAs)	1/23/2012
Community Based Organizations (non subrecipients)	1/23/2012
Community meeting at Hendley Elementary School in Ward 8 with State Board of Education Member (and Hendley alum) Trayon White	1/31/2012
2F ANC	2/1/2012
Hearst PTA Meeting	2/1/2012
Palisades Citizen Association	2/7/2012
John Eaton Home & School Association (Ward 3)	2/7/2012
ANC 1A	2/8/2012
4C ANC	2/8/2012
Science Education Specialists	2/8/2012
Special Education Practitioners and Specialists	2/9/2012
Civil Rights Organizations	2/10/2012
Ward 7 Parent/Community Meeting	2/13/2012
School Administrators	2/13/2013
State Board of Education - Application Update	2/15/2012
Private Schools Serving Eligible Students	2/22/2012
4B ANC	2/27/2012
Wards 7 and 8 Parent/Community Meeting	2/21/2012





Elementary & Secondary **Education Act** Flexibility Waiver (Draft) Application



### **ESEA Flexibility Waiver** In February 2012, the Office of the State Superintendent of Education (OSSE) will submit a flexibility request regarding the implementation of the Elementary and Secondary Education Act (ESEA)-commonly known as No Child Left Behind-to the US Department of Education Learn More

### Follow Us on Twitter: @OSSEDC

### OSSE OSSE OSSEDO

bturque Tommy Wells: "the vitality and possibility of all DC neighborhoods linked to having quality elementary schools within walking distance. 10 minutes ago redii retiveet favorite

DCPren Social Studies Teachers (7th and 8th

Join the conversation

### Popular Links

- CSP V-B Dissemination Grant & Program Planning Grant RFAs Now Available
- · Adequate Yearly Progress
- · Educator Licensure and Accreditation
- · Assessment and Accountability
- · Higher Education Financial Services
- Notice of Non-Discrimination
- · Early Learning Challenge Application
- OSSE 2012 College Expo

Page 78

### **Upcoming Events**

Ward 7 & 8 ESEA Waiver Application Meeting

21

Community Presentation at 4B ANC Meeting:

Elementary and Secondary Education Act

Mar 2012 Smart College Choice Expo

10

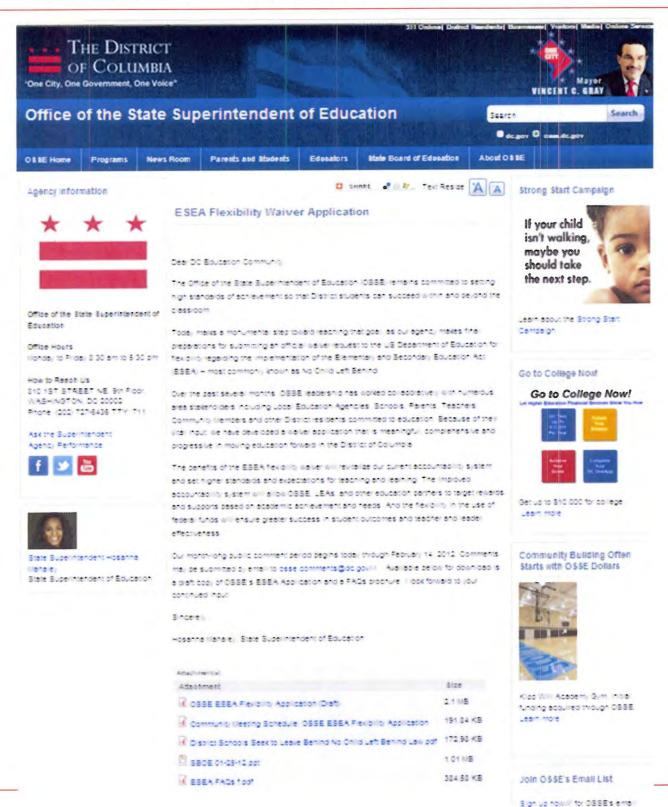


### OSSE ESEA Flexibility Waiver Application: An Introduction



http://www.youtube.com/watch?v=N3uJbBnE8xk





Locates.



### OSSE Review/January 2012

A Monthly Update from the Desk of State Superintendent Hosanna Mahaley

### **ESEA FLEXIBILITY WAIVER**

Since January 2012, the Office of the State Superintendent of Education has made 8 community presentations regarding the Elementary and Secondary Education Act (ESEA), disseminating information to almost 300 District Residents and engaging thousands more online. Additional presentations are scheduled in the month of February, during which OSSE staff will provide information on the Elementary and Secondary Education Act and present information on flexibility requirements.

February meetings are listed below.

MEETING	LOCATION
February 7 <sup>6</sup> , 2012 – 6:30PM John Eaton Home & School Association Meeting	John Eaton Elementary School - Library 3301 Lowell St, NW
February 7 <sup>4</sup> , 2012 – 7:30PM	Palisades Recreation Center
Palisades Citizen Association	5200 Sherrier Place, NW
February 8th, 2012 - 7:00PM	Harriet Tubman Elementary School
1.A.A.N.C. Meeting	3101 13 <sup>6</sup> St, NW
February 8th, 2012 - 7:00PM	Petworth Library
4C ANC Meeting	4200 Kansas Ave, NW
February 13 <sup>h</sup> , 2012 – 6:00PM	IDEA Public Charter School
Presentation at IDEA PCS	1027 45 <sup>6</sup> St, NE
February 13th, 2012 - 7:30PM	Chevy Chase Community Center
3-4G ANC Meeting	5601 Connecticut Ave, NW

### SPECIAL MESSAGE FROM STATE SUPERINTENDENT MAHALEY ON THE ESEA FLEXIBILITY WAIVER

The Office of the State Superintendent of Education (OSSE) remains committed to setting high standards of achievement so that District students can succeed within and beyond the classroom.

Over the past several months, OSSE leadership has worked collaboratively with numerous area stakeholders including Local Education Agencies, Schools, Parents, Teachers, Community Members and other District residents committed to education. Because of their vital input, we have developed an ESEA waiver application that is meaningful, comprehensive and progressive in moving education forward in the District of Columbia.

The benefits of the ESEA flexibility waiver will revitalize our current accountability system and set higher standards and expectations for teaching and learning. The improved accountability system will allow OSSE, LEAS,

Continued on page 2

### DIVISION OF SPECIAL EDUCATION (DSE)

- DSE is pleased to amounce
  the launch of its special education quality review project
  with American Institutes for
  Research (AIR). The project
  will include a review of local,
  national, and international
  best practices in special education and the development
  of quality program indicators that can be used in the
  Destrict Stakeholder focus
  groups will begin in February
  and DSE will be hasting an
  OSSE stakeholder "brown bag
  lunch" session on February?
  from 1-3 pm.
- OSSE submitted its FFV 2010 IDEA Part 8 and Part C Annual Performance Reports (AFRs) as required by the US Department of Education's Office of Special Education Programs by February 1, 2012. These reports will be reviewed by OSEP and final-land by April 2012.
- On January 25, 2012, DSE conducted a well-attended well-attended well-attended that will be posted for reference on its web site. OSSE will be developing a 504 FAQ and 504 tradkit with LEA stakeholders to support effective implementation of 504 requirements.

### OSSE Review/January 2012

### THE MEANING OF ESEA FLEXIBILITY

Flexibility under the Elementary and Secondary Education Act (ESEA) is provided by the U.S. Department of Education in exchange for DC leading efforts to raise standards so they focus on college and careers, help teachers and principals focus on teaching and learning and improve all schools.

For Students – flexibility means a system that measures student growth and critical thinking to inspire better teaching and greater student engagement across a well-rounded curriculum

For Parents – flexibility means accurate descriptive information about their child's progress and honest accountability that recognizes and rewards success and – where schools fall short – targeted and focused strategies for the students most at risk

For Teachers – flexibility means a collaborative learning culture where teachers can target instruction toward the needs of students and offer a well-rounded curriculum. It also means fair and responsible evaluations that are based on peer review, principal observations, and classroom work.

For Principals – the request means greater flexibility to tailor solutions to the unique educational challenges of their students and recognition for progress and performance.

### ESEA Public Comment Period

As a reminder, the public comment period for feedback on OSSE's ESEA Flexibility Waiver will close on February 14, 2012. Comments can be submitted at OSSE.comments@dc.gov or submitted in person at 810 1st St, NE. For more information on the District's ESEA Flexibility Waiver Application, please contact: Dr. Kayleen Irizarry, Kayleen irizarry@dc.gov, 202.741.0258

### **OSSE Announcements:**

February 21st, 2012 – 9 AM. The OSSE Division of Wellness and Nutrition Services will attend a "Breakfast at Council" hosted by the D.C. City Council and served by the Kimball Elementary School Breakfast Team. During the event the D.C. Council will issue a resolution recognizing the D.C. Healthy Schools Act, which allowed the District of Columbia to lead the nation in school breakfast participation during the 2010-2011 school year.

### One City Summit

Mayor Vincent C. Gray invites District Residents to join him on Saturday, February 11th for a crucial community conversation about improving the future of the District of Columbia. Residents who attend the "One City Summit" will have an opportunity to provide their input on important decisions that will impact the city for years to come. The Once City Summit will be held on Saturday, February 11th, 2012 from 9:30AM-4:00PM at the Walter E. Washington Convention Center. Mayor Gray will be present all day to listen to resident's concerns and hear their ideas. Register for the summit at: http://org2.democracyinaction.org/o/5874/p/salsa/event/common/public/?event\_KEY=46349 or call (202) 709-5132.

### Continued from Page 1

and other education partners to target rewards and supports based on academic achievement and needs. The flexibility in the use of federal funds will ensure greater success in student outcomes and teacher and leader effectiveness. And the proposed changes will redefine how educational success is evaluated in D.C. Public and Charter Schools.

A list of Frequently Asked Questions is available online at osse.dc.gov and our month-long public comment period begins today through February 14, 2012. Comments may be submitted by email to osse.comments@dc.gov

With your support, no child in the District will be left behind again. Instead, our flexibility application will pull District students forward.

Sincerely,

Hosanna Mahaley,


State Superintendent of Education

For more information on the District's ESEA For obliny Winner application, please compic!


Or, Caylern Industry Seylern Industry Edicums 202 7AS 075A

Questions? Please contact Onna Terrel, Creater of Interpresenmental Affairs, et china terre (© 00 gov or 202 et 5.7916









31ate 5	perintendent of Eduloption
	child who is reading at four levels below grade that shows improvement should not be considered a failure. There should be exhausted that the fact that the child is still reading below grade level. Special education teachers feel discouraged and children feel bad about an accountability system that will not report growth an accomplishments for students who are significantly below grade level and for their teachers.
	The lack of appropriate assessments for special education students in the accountability system has made them unwelcome in the local schools although research shows inclusion is the best model for many special education students, inclusion is but there is a disincentive to be inclusive because of unattainable agagis, and a lack of resources and training. The funding generated by SPED kilds does not always get used for SPED purposes. Multiple assessment are critical. There is the need to show that students who do not do well on standardized test do show growth in other areas.
	OSSE should find a way to measure growth on the alternate assessment and address this is the application. Addition of the growth measure is an opportunity to use other measure such as the Dipagiscores for Connors Scale) or that show growth but normally will not be captured installation and the DCCAS or ait CAS. Failure to do so means no reported growth and this pulls down results for schools that might actually being doing well, alternative assessment is not included, kids who do not test well will continue to be excluded and are asked to stay home during testing isome are SPED students and some are not in this upset some parents. Participants wondered if converting results to normal scores would allow growth to be more easily documented.  How will the system account for the mobility/transiency of this population and for dramptic changes in enrolled students lin one subgroup in a short period of time? This should devoluted?
Supporting Effective Instruction and Leadership	OSSE should provide PD to general education teachers to equip them for inclusive environments. Evaluation systems should include the entire special education team i.e. the rapists, counselors etc.
Reducing Duplication and Unnecessary     Burden	None
	OTHER DISCUSSION
included inca other growth • How will site	id growth be weighted more neavily for special education students;; Why are zero score louations? Will the growth percentage be based on target (subgroups) oppulations? Wha measures is OSSE looking at for those kids who do not test well? rhative assessments be incorporated in the application? idence that there is any plan in place to help kids who are not doing well to get out of failin

Phone: 202.727.6436 • Fax: 202.727.2019 • www.osse.dc.gov





Search

Seatth

OSSE Home

Programs

News Room

Parents and Students

Educators

State Board of Education

C dc.gov 6 osse.cc.gov

SHARE Text Resize

Monday, October 24, 2011

### OSSE Plans to Request a Waiver Related to FFY09 Annual and ARRA Funds

Invites Comments from Sub-recipients by October 28th

The Office of the State Superintendent of Education (OSSE) is proposing to request a waiver from the U.S. Department of Education to extend the state and local-level period of availability of Federal Fiscal Year (FFY) 2009 funds, including ARRA funds, for one additional year. This waiver will affect sub-recipients that received one or more FFY 2009 grants but did not obligate all funds by the normal September 30, 2011 obligation deadline, along with the schools/campuses the sub-recipients serve with those funds. OSSE plans to apply for these waivers on behalf of all such sub-recipients in the District. If this waiver is granted, sub-recipients may then obligate funds that otherwise would have lapsed and, in exchange, will need to estimate the number of jobs created or retained with all FFY 2009 funds obligated after September 30, 2011, in a manner and format consistent with the quarterly reports required under Section 1512 of the American Recovery and Reinvestment Act of 2009.

See the full text of the proposed request below.

### Conference Call

OSSE will host a 30-minute conference call on Tuesday, October 25, 2011, at 2:00 P.M. to discuss this waiver request. You may join the meeting by calling 202-724-2000. You will be asked to enter a conference number and conference PIN. The conference number is 2039 and the Conference PIN is 58693.

### Comments

Sub-recipients wishing to comment on this proposed waiver request should submit comments in writing to osse comments@dc.gov by 5:00 PM on Friday, October 28, 2011. Any comments submitted will be included, without identifying information, in OSSE's waiver request to the U.S. Department of Education. Comments submitted at or after 5:01 P.M. on Friday, October 28, 2011 will not be considered or included.

For additional information on this planned waiver request, please contact one of OSSE's Elementary and Secondary Education staff.

### Full Text of Proposed Waiver

Dear Acting Assistant Secretary Yudin:

I am writing to request a waiver of section 421(b) of the General Education Provisions Act (GEPA) (the "Tydings Amendment") as it affects the authority of the District of Columbia Office of the State Superintendant of Education and its sub-recipients to obligate fiscal year (FY) 2009 regular and ARRA funds after September 30, 2011. Specifically, I am requesting that the authority to obligate funds for the State-administered Elementary and Secondary Education Act (ESEA) programs listed in the chart included below be extended to September 30, 2012.

The extended authority to obligate these funds would enable the Office of the State Superintendant of Education and its sub-recipients to increase the quality of instruction for students, improve their academic achievement, and continue to assist the same populations served by the programs for which this waiver is being requested in accordance with applicable program requirements.

The Office of the State Superintendant of Education assures that it has:

- Provided all sub-recipients of the programs affected by the waiver with notice and a reasonable opportunity to comment on this request. The Office of the State Superintendant of Education provided such notice by sending an email to all LEAs on Monday, October 24th, 2011. (See copy of notice of attached).
- Attached copies of comments the Office of the State Superintendant of Education received.
- Provided notice and information regarding this waiver request to the public in the manner that the District of Columbia customarily provides such notice and information to the public by posting information regarding the waiver request on its website (see osse dc.gov/newsroom/advisories).

The Office of the State Superintendant of Education further assures that, if it receives the requested waiver, it will:

- Ensure that sub-recipients within the State will use FY 2009 funds carried over as a result of the waiver to carry out activities in accordance with program
  requirements;
- · Hold local educational agencies and schools accountable based on the State's annual measurable objectives; and
- Estimate the number of jobs created or retained with regular Federal FY 2009 funds after September 30, 2011, in a manner and format consistent with the quarterly
  reports required under Section 1512 of the American Recovery and Reinvestment Act of 2009 and make such estimates available to the U.S. Department of
  Education upon request.

### District of Columbia

CFDA Number	Name of Program	Grant Award Number	Estimate of the Amount of FY 2009 Funds that Remain Unobligated
84.010A	Title I, Part A Grants to Local Educational Agencies	S010A090051A	\$650,000
84.389A	Title I, Part A Grants to Local Educational Agencies (Recovery Act)	S389A090051A	\$500,000
84.013A	Title I, Part D State Agency Neglected and Delinquent Program	S013A090051	\$350,000
84.367A	Title II, Part A Improving Teacher Quality State Grants	S367B090009A	\$350,000
84.366B	Math Science Partnerships	S366B090009	\$600,000
84.318X	Title II, Part D Enhancing Education Through Technology (Ed-Tech) State Program	S318X090051	\$500,000
84.386A	Title II, Part D Enhancing Education Through Technology (Ed-Tech) State Program (Recovery Act)	S386A090051	\$2,700,000
84,365A	Title III, Part A English Language State Grants	S365A090051A	\$50,000
84.186A	Title IV, Part A Safe and Drug Free Schools and Community Grants	Q186A090009	\$500,000
84.287C	Title IV, Parl B 21st Century Community Learning Centers	S287C090008A	\$650,000
84.369A	State Assessment Grants	S369A09009	\$6,000





Search Search

C dc.gov @ osse.dc.gov

OSSE Home Programs News Room Parents and Students Educators State Board of Education About OSSE

- 1

SHARE JURE Text Resize

Tuesday, November 29, 2011

### OSSE Community Outreach Plan for ESEA Flexibility

Input Requested for ESEA Flexibility Request and Alternatives to No Child Left Behind

In February 2012, the Office of the State Superintendent of Education (OSSE) will submit an application to the US Department of Education requesting flexibility in the implementation of the Elementary and Secondary Education Act (ESEA) – commonly known as No Child Left Behind.

COMMUNITY

We consider the community to be an integral partner in this mission, and while the agency possesses a legal requirement to nominally solicit public comment, since October OSSE has initiated a comprehensive outreach strategy exceeding legal engagement requirements to solicit opinions, ideas, and insights from key constituents including parents, students, teachers, elected officials, and all DC residents concerned or involved in the provision of quality education.

Attached is an early engagement plan providing a chronology of our outreach in the effort to maximize public input and submit the strongest possible ESEA flexibility application. The requested modifications will allow the District to adjust and redefine its Annual Yearly Progress (AYP) goals to better serve and measure student success.

OSSE seeks to proactively involve key stakeholders in the application process and facilitate an early and robust community dialogue. Be assured that we value your input, encourage your feedback and are committed to providing a platform to address your concerns.

With the goal of engaging as many DC residents as possible, OSSE remains hard at work to ensure that all community members have the opportunity to make their voice heard on this important policy change.

Attachment(s):

Active Early Engagement pdf

355.13 KB





Search

C dc.gov © osse.dc.gov

State Board of Education

About OSSE

SHARE # // Text Resize

Wednesday, January 18, 2012

### OSSE Releases ESEA Draft Application for Public Comment

News Room

No Child Left Behind Flexibility Waiver available for download, review on OSSE website

Washington, DC -- To solicit public comment, opinion and insights from key constituents including Local Education Agencies, Schools, Parents, Teachers, Community Members, Elected officials and District stakeholders committed to education, today the Office of the State Superintendent of Education released its initial draft of The District's federal waiver request to the US Department of Education for flexibility regarding the implementation of the Elementary and Secondary Education Act (ESEA) - most commonly known as No Child Left Behind.

Educators

"No child Left Behind was conceived with the best intentions, but systemic change is needed in order to best serve District students, teachers and parents," said State Superintendent Hosanna Mahaley. "We need an accountability system that recognizes more than test scores, and the flexibility offered under this federal waiver will allow us to take into account a student's growth among other factors that better represent the actual progress happening in schools throughout our city."

"OSSE aims to set broader standards of assessment for D.C. schools; our flexibility application will allow us to do just that."

Parents and Students

OSSE worked collaboratively with several groups including the State Board of Education, D.C. Public Schools, neighborhood associations and the Public Charter School Board to conduct focus groups, research the advantages of ESEA flexibility and build a consensus of the best practices needed to submit the strongest possible ESEA flexibility application. "It was important that all perspectives of education were reflected, and having such a diverse set of industry partners and education stakeholders at the table was crucial in developing and drafting an application reflecting the needs of all District schools,' added Mahaley, noting that under current NCLB accountability requirements, only 25 schools out of 187 in the District of Columbia met Adequate Yearly Progress (AYP) in both reading and math in 2011. "Ten years of ineffective results clearly show that NCLB in its current incarnation is not working, and we believe this waiver is an important next step toward improving education strategy and presenting an inclusive view of what successful student growth in the District can look like."

### ####

Editor Note: The full District of Columbia ESEA Waiver application and Frequently Asked Questions document are available online at www osse de gov. OSSE is also allowing comments to be submitted at osse.comments@dc.gov, and during public meetings where OSSE staff will presenting the waiver application and take questions from the public.

Attachment(s):	
SSE ESEA Flexibility Application Draft_01-18 12 pdf	2.1 MB
SEA FAOs Fpdi	384.58 KB
ESEA Community Meeting Schedule .pdf	191.84 KB





Search Search Cdc.gov © osse.dc.gov

OSSE Home

Programs

News Room

Parents and Students

Educators

State Board of Education

About OSSE

□ SHARE # # Text Resize

Monday, February 13, 2012

### OSSE. District of Columbia Poised to Submit NCLB Waiver Application

OSSE hosts ward final meetings before closing public comments, will submit flexibility request by month's end

### FOR IMMEDIATE RELEASE

OSSE Contact: Marc Caposino, 202-727-7207

Washington, DC -- The Office of the State Superintendent of Education (OSSE) will hold two separate public meetings today as part of final preparations to submit the District of Columbia's federal waiver request to the US Department of Education for flexibility regarding the implementation of No Child Left Behind (NCLB).

"As a whole, No Child Left Behind has not worked for District students, teachers and parents," said State Superintendent Hosanna Mahaley, who was part of a select group of State Superintendents invited to attend a news conference at the White House last Thursday as the Obama administration announced the first 10 states awarded NCLB flexibility. "We look forward to submitting a waiver application that rewards factors beyond test scores, flexibly measures student growth and supports District schools based on academic achievement and needs."

Since January, a series of ten presentations were conducted among all 8 District Wards to solicit feedback and answer questions about the city's application from residents and area stakeholders. Today's final two meetings will be held at the Chevy Chase Community Center (5601 Connecticut Ave, NW, 7:30 PM) and IDEA Public Charter School (1027 45<sup>th</sup> St, NE, 6PM)

The open public comment period ends Tuesday, February 14th

"The benefits of a waiver allow us to set broader standards of assessment for D.C. schools and higher expectations for teaching and learning," Added Mahaley, noting that only 25 schools out of 187 in the District of Columbia met Adequate Yearly Progress in both reading and math in 2011 when measured under current NCLB accountability requirements. "The time has arrived for multiple means of evaluation, and the flexibility in our application will ensure accountability decisions are measured comprehensively and not by a single-day test score assessed against an arbitrary proficiency level."

"Our agency remains committed to preparing District students for success within and beyond the classroom, and we have developed a waiver application that is meaningful, comprehensive and progressive in moving education forward in the District of Columbia."

### \*\*\*\*\*\*

Editor Note: A full draft of the District of Columbia NCLB Waiver application and list of Frequently Asked Questions are available online at www.osssedc.gov. OSSE is also allowing comments to be submitted at osse comments@dc.gov before closing the public comment period on Tuesday, February 14<sup>th</sup>.

Attachment(s):

FINAL ESEA Submission Release pdf

268.96 KB





Search
C dc.gov © osse.dc.gov

OSSE Home

Programs

News Room

Parents and Students

Educators

State Board of Education

About OSSE

SHARE # Text Resize

Thursday, February 16, 2012

### NCLB Waiver Application Deadline Extended to February 28th

OSSE, District of Columbia preparing to submit flexibility request by month's end

Washington, DC -- To leverage public engagement, feedback and lessons learned from key stakeholders during its public comment period, the Office of the State Superintendent of Education (OSSE) today launched its extended outreach plan in preparation for submitting the District's federal waiver request to the U.S. Department of Education for flexibility regarding the implementation of the Elementary and Secondary Education Act – also known as No Child Left Behind (NCLB).

The announcement comes on the heels of the Obama Administration's recent selection of 11 states receiving NCLB flexibility and this week's U.S. Department of Education announcement that the national application deadline has been extended one week, to February 28<sup>th</sup>, presenting OSSE the opportunity to schedule additional public and electronic meetings to present the scope of the District's application and examine potential changes based on public recommendations.

Since announcing its intention to apply for NCLB flexibility, OSSE has held 55 public events and communicated with over 600 D.C. residents around the waiver, including focus groups, community meetings and panels with Advisory Neighborhood Commissions across all 8 Wards and with several groups including the State Board of Education, D.C. Public Schools, neighborhood associations and the Public Charter School Board. OSSE also established a dedicated email account to collect public feedback, published and distributed an FAQ document and produced video presentations in both English and Spanish for broadcast on the District's DKN Television station and online.

### ####

Editor Note: A full draft of the District of Columbia NCLB Waiver application and list of Frequently Asked Questions are available online at www.osse.dc.gov, and OSSE Video Presentations on NCLB Flexibility can be viewed at http://youtu.be/N3uJbBnE8xk and http://youtu.be/XYPKFfxOG3k.





# Office of the State Superintendent of Education

Search Search

Cdc.gov © osse.dc.gov

OSSE Home

Programs

News Room

Parents and Students

Educators

State Board of Education

About OSSE

SHREE # Text Resize

#### **ESEA Flexibility Waiver Application**

Dear DC Education Community,

The Office of the State Superintendent of Education (OSSE) remains committed to setting high standards of achievement so that District students can succeed within and beyond the classroom.

Today marks a monumental step toward reaching that goal, as our agency makes final preparations for submitting an official waiver request to the US Department of Education for flexibility regarding the implementation of the Elementary and Secondary Education Act (ESEA) – most commonly known as No Child Left Behind.

Over the past several months, OSSE leadership has worked collaboratively with numerous area stakeholders including Local Education Agencies, Schools, Parents, Teachers, Community Members and other District residents committed to education. Because of their vital input, we have developed a waiver application that is meaningful, comprehensive and progressive in moving education forward in the District of Columbia.

The benefits of the ESEA flexibility waiver will revitalize our current accountability system and set higher standards and expectations for teaching and learning. The improved accountability system will allow OSSE, LEAs, and other education partners to target rewards and supports based on academic achievement and needs. And the flexibility in the use of federal funds will ensure greater success in student outcomes and teacher and leader effectiveness.

Available below for download is a final version of OSSE's ESEA Application, informational presentation and a FAQs brochure. I look forward to your continued input.

#### Sincerely,

Hosanna Mahaley, State Superintendent of Education

Attachment(s):	
OSSE ESEA Flexibility Application (Final)	2.46 MB
ESEA FAQs f.pdf	384.58 KB
ESEA PowerPoint Presentation for Fab. 27th-Webinar	579,95 KB
Community Meeting Schedule: OSSE ESEA Flexibility Application	191.84 KB
District Schools Seek to Leave Behind No Child Left Behind Law pdf	172.98 KB
SBOE 01-25-12.ppt	1.01 MB

#### Related Content:

- · OSSE ESEA Flexibility Waiver VIDEO : A Introduction
- NCLB Waiver Application Deadline Extended to February 28th
- OSSE, District of Columbia Poised to Submit NCLB Waiver Application





# Office of the State Superintendent of Education

Search Search

C dc.gov @ osse.dc.gov

OSSE Home

Programs

News Room

Parents and Students

Educators

State Board of Education

About OSSE

autes Bullet

SHARE I Text Resize

Friday, February 24, 2012

#### Final ESEA Flexibility Waiver Now Available

Final ESEA Flexibility Waiver Application

After months of public meetings and extensive work with education stakeholders, OSSE has posted the District's final ESEA Flexibility Waiver application.

#### Attachment(s):

DC ESEA Flexibility Waiver Final v2.pdf

2.46 MB

ESEA\_Waiver\_Presentation\_for\_Public\_Webinar\_Feb\_27 pptx

542.99 KB

#### Related Content:

- ESEA Flexibility Waiver Application
- · NCLB Waiver Application Deadline Extended to February 28th
- OSSE ESEA Flexibility Waiver VIDEO ; A Introduction
- · Online Webinar, District of Columbia Federal ESEA Application
- District of Columbia, OSSE to Host Webinar, Submit Final ESEA Application February 28th
- · OSSE, District of Columbia Poised to Submit NCLB Waiver Application

From: Trivarry, Xavleen (055E)

To: Noel, Jeffrey (OSSE); Grant-Skinner, Jeremy (OSSE)

Subject; Fw: FOCUS Comments on ESEA Waiver Draft

Date: Wednesday, January 04, 2012 5:53:34 PM

Attachments: OSSE ESEA Flexibility Request Draft 1 4 12 FOCUS Comments doc.

FYI

#### Join Mayor Gray's One City . One Hire - 10,000 Jobs Campaign

"Putting District Residents Back to Work - One Hire at a Time"

Learn more at http://onecityonehire.org

From: Robert Cane <rcane@focusdc.org>

To: Irizarry, Kayleen (OSSE) Cc: Mahaley, Hosanna (OSSE) Sent: Wed Jan 04 17:23:17 2012

Subject: FOCUS Comments on ESEA Waiver Draft

Kayleen --

Thank you for giving us an opportunity to review the draft waiver request, which we have carefully done. Although it's evident that you and your staff have put a tremendous amount of work into the various elements of the request, as we explain below what you propose is fundamentally flawed and can be corrected only by a major rethinking and complete reworking of the draft.

The flaw to which I refer is the failure to acknowledge--and to craft the waiver accordingly-that the structure of public education in D.C. is entirely different than in the 50 states. Unlike anywhere else in the country that I'm aware of, here we have only one school-district LEA, controlled and overseen by the government, and 53 charter school LEAs, each an individual corporate entity separate from the government and overseen by the D.C. Public Charter School Board. As you know, the D.C. School Reform Act of 1995 ("SRA") gave the PCSB, not the government, full responsibility for charter school accountability, including charter school compliance with applicable laws, among which is the No Child Left Behind Act ("NCLB"). As you also know, NCLB explicitly states that "the accountability provisions under this Act shall be overseen for charter schools in accordance with State charter school law"--in D.C. the SRA [NCLB Part A, Subpart I, Sec. 1111(b)(2)(K)]. Department of Education NCLB guidance [July 2004] confirms that "the charter authorizer is primarily responsible for holding charter schools accountable under [NCLB] unless State law specifically gives the State educational agency (SEA) direct responsibility for charter school accountability."

It is impossible to read the waiver draft as consistent with the SRA grant of authority to the PCSB or with NCLB and the DOE guidance. For example, the draft would have OSSE taking over the PCSB's authority to: set accountability standards and measures for the public charter schools (and add to them in the future); evaluate whether the public charter schools meet the standards and measures; and implement plans of improvement for the charters and include in those plans curriculum and teacher evaluation requirements. The draft also would have OSSE, not the PCSB, distributing funds to public charter schools based on a reward system that does not reflect the PCSB's way of determining school success or failure. OSSE also would have the authority to require the charters to spend these funds in certain ways, even though the SRA gives the charter schools "exclusive control" over their expenditures—authority that not even the PCSB has.

The draft must be rewritten to specifically acknowledge (up front) the charter school autonomy and PCSB authority granted by the SRA and the NCLB requirement that the PCSB have primary authority to ensure charter school compliance with NCLB. It goes without saying that the remainder of the draft must be consistent with these acknowledgements.

We'd be happy to meet with you to discuss these comments and others we make in the attachment to this email.

# Thanks, Robert


Robert Cane
Executive Director
Friends of Choice in Urban Schools (FOCUS)
1436 U St. N.W. #204, Washington DC 20009
202/387-0405
www.focusdc.org

# **PROPOSED**

A PROPOSAL TO: Office of the State Superintendent of Education, OSSE

NCLB FLEXIBILITY WAIVER

APPLICATION (2012)



CONCERNED PARENTS FOR ACTION COALITION COMMITTEE, CP4AC


# 2012 NCLB FLEXIBILITY WAIVER APP

# PROPOSED RECOMMENDATIONS FROM CITYWIDE PARENT GROUPS

PURSUANT TO THE RECENT REQUEST FOR OSSE TO INCLUDE PARENTS, EDUCATION STAKEHOLDERS/ADVOCATES AND COMMUNITY MEMBERS IN SUGGESTING, SUBMITTING AND DEVELOPING PLANS FOR THE 2012 NCLB FLEXIBILITY WAIVER APPLICATION, A GROUP OF SELECT PARENTS STRONGLY BELIEVE THAT THE INITIAL APPLICATION SHOULD INCLUDE CLEAR STATEMENTS, OBJECTIVES AND EXPECTED OUTCOMES THAT MUST FALL WITHIN A SPECIFIC TIMELINE; AN ACCOMODATING PLAN/BUDGET FOR TECHNICAL ASSISTANCE (FROM OSSE), PROFESSIONAL DEVELOPMENT TO PARENTS/TEACHERS, GOVERNMENT CONSORTIUM AGENCY AGREEMENTS AND COMMUNITY/NEIGHBORHOOD SUPPORTS/ADVISORY GROUPS **ESPECIALLY** WHEN CONSIDERING. IMPLEMENTING, CONTRACTING AND/OR MONITORING DIRECT ADMINISTRATIVE OVERSIGHT, SERVICES, PROGRAMS AND ACCOUNTABILITY MEASURES THAT DERIVE FROM THE OFFICE OF THE STATE SUPERINTENDENT OF EDUCATION AGENCY, OSSE, DC PUBLIC SCHOOL/CHARTER LEA'S, OTHER NON-PROFIT/PRIVATE ORGANIZATIONS THAT PROVIDE CONTRACTUAL/GRANT FUNDED PROGRAMS/SERVICES FOR STUDENT AND ADULT LEARNERS IN THE DISTRICT OF COLUMBIA. RIGHT NOW THERE IS NO OVERSIGHT.

IN 2011, WE WOULD LIKE TO HAVE THE FOLLOWING IMPLEMENTED BY JULY/AUGUST 1, 2011:

- i. PARENT DRIVEN/COMMUNITY (ELECTED) BOARD/COUNCIL THAT IS COMPRISED OF LOCAL RESIDENTS FROM EACH WARD WHICH MUST HAVE A MAJORITY OF THE REPRESENTATIVES CONSISTING OF PARENTS/COMMUNITY LEADERS THAT HAVE THE MOST SCHOOL-AGED STUDENTS LIVING IN THEIR WARDS. THIS CRITERIA SHALL INCLUDE PARENTS/COMMUNITY LEADERS HOLDING AT LEAST TWO SEATS SPECIFICALLY FROM WARDS SEVEN/EIGHT THAT HAVE THE HIGHEST POPULATION OF STUDENTS ATTENDING DC PUBLIC SCHOOLS/CHARTERS. THIS IS AN IMPORTANT STEP TOWARDS TRANSPARENCY AND FOR ACCOUNTABILITY OVER ALL EDUCATION AGENCIES.
- AN OMBUDSMAN OFFICE THAT IS ESTABLISHED AS A QUASI-INDEPENDENT ii. AGENCY THAT HAS A PARENT COUNCIL AND A COMMUNITY BOARD WITH REPRESENTATIVES FROM EACH WARD, MATCHING THE SAME CRITERIA AS LISTED IN THE ABOVE SECTION (i.). THIS AGENCY WOULD TRACK THE PROGRESS AND ASSESS THE PROBLEMS WITH THE 1) MASTER EDUCATION, **FACILITIES PLANS** AND 2) RELATED TEACHING/LEARNING MANDATES/INITIATIVES OF AND/OR RELATED TO COMMON CORE STANDARDS. RACE TO THE TOP, NCLB FLEXIBILITY WAIVERS AND NCLB/STATE EDUCATION AND CITY COUNCIL LAWS AND LEA POLICIES SCHOOL IMPROVEMENT PLANS IMPLEMENTED TO IMPROVE LOW PERFORMING AND TURNAROUND SCHOOLS IN THE DISTRICT OF COLUMBIA IN ADDITION TO OTHER LEA MONITORING THAT CURRENTLY IS NOT HAPPENING WITH ANY AGENCY AS PROMISED / MANDATED IN 2007 WHEN THE MAYOR (THEN FENTY) TOOK CONTROL OF SCHOOLS IN WASHINGTON, D.C. .



**FEBRUARY 21, 2012** 

# REFLECTIVE ASSESSMENT AND ANALYSIS ON NCLB AND EDUCATION REFORMS IN WASHINGTON, D.C.


PROPOSED RECOMMENDATIONS FROM CITYWIDE PARENT GROUPS Cont.

iii. PARENT/COMMUNITY OFFICES MANAGED BY D.C. PARENTS/RESIDENTS SHOULD BE ESTABLISHED/LOCATED AT D.C. PUBLIC SCHOOLS CENTRAL OFFICES/CHARTER LEA'S, OSSE AND THE D.C. DEPARTMENT OF EDUCATION.

SEVERAL DISTRICT OF COLUMBIA PARENTS AND FAMILIES RECOMMEND THAT OSSE AND THE DEPUTY MAYOR OF EDUCATION, (DME) SHOULD PROVIDE FUNDS FOR THE OMBUDSMAN OFFICE THAT IS A QUASI-INDEPENDENT AGENCY THAT HAS AN OVERSIGHT ARM CONSISTING OF A PARENT/COMMUNITY COUNCIL THAT DOES NOT FALL UNDER MAYORAL/GOVERNMENT CONTROL AND WHERE THE DME/OSSE ALSO GIVES PARENTS/COMMUNITY LEADERS TECHNICAL ASSISTANCE OFFERED IN CONJUNCTION WITH A FEDERALLY CONSTRUCTED CONSORTIUM OF AGENCIES AND LOCAL COMMUNITY-BASED SERVICE ORGANIZATIONS LIKE THE FAR SE AND EAST OF THE RIVER FAMILY STRENGTHENING COLLABORATIVES AND/OR UNITED PLANNING ORGANIZATION.

2011-12 PARENT ADVOCACY TRAINING AND COMMON CORE STANDARD TRAINING SESSIONS NEED TO BE OFFERED TO BOARD/COUNCIL MEMBERS AS WELL AS PARENT TEACHER ASSOCIATIONS/ORGANIZATIONS AND COMMUNITY LEADERS.








# NCLB FLEXIBILITY WAIVER QUESTIONS/CONCERNS:

# CONCERNS ABOUT ACCOUNTABILITY AND EQUITABLE RESOURCES FOR STUDENTS (LOW-INCOME/HOMELESS, ETC.)

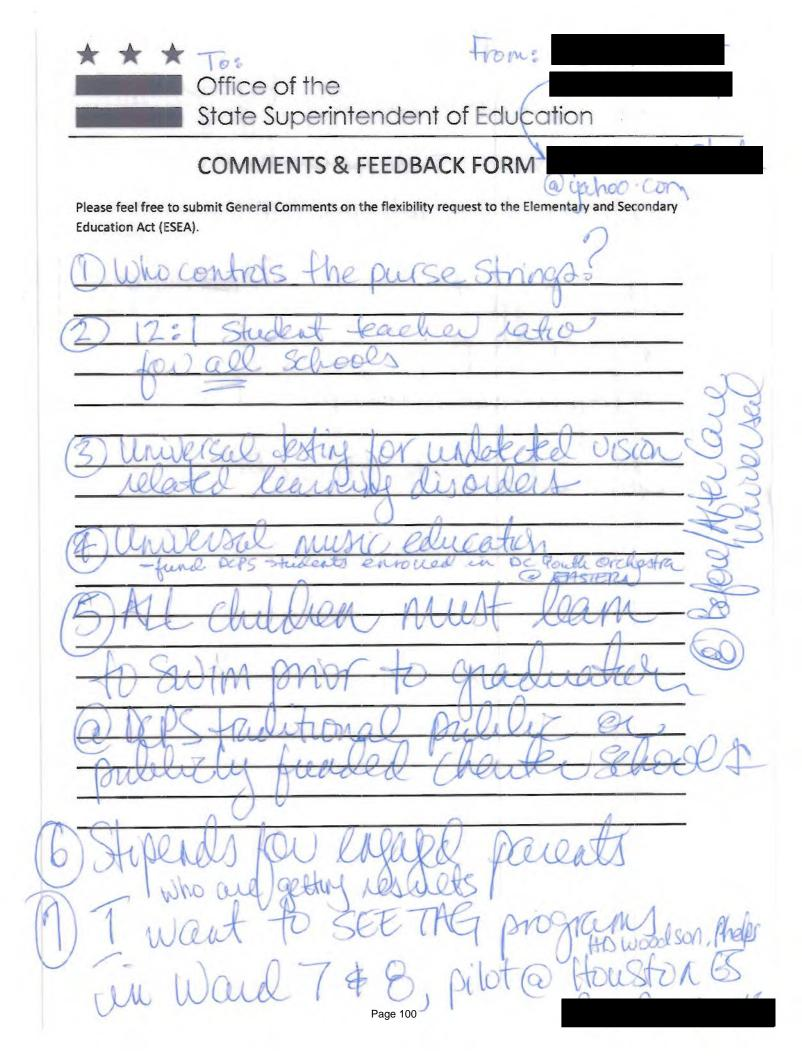
- 2. The requirements in ESEA section 1116(b) for an LEA to identify for improvemen corrective action, or restructuring, as appropriate, a Title I school that fails, for two consecutiv years or more, to make AYP, and for a school so identified and its LEA to take certai improvement actions. The SEA requests this waiver so that an LEA and its Title I schools nee not comply with these requirements.
- 3. The requirements in ESEA section 1116(c) for an SEA to identify for improvement or corrective action, as appropriate, an LEA that, for two consecutive years or more, fails to make AYP, and for an LEA so identified and its SEA to take certain improvement actions. The SEA requests this waiver so that it need not comply with these requirements with respect to its LEA



- 5. The requirement in ESEA section 1114(a)(1) that a school have a poverty percentage of 40 percent or more in order to operate a schoolwide program. The SEA requests this waiver so that an LEA may implement interventions consistent with the turnaround principles or interventions that are based on the needs of the students in the school and designed to enhance the entire educational program in a school in any of its priority and focus schools, as appropriate, even if those schools do not have a poverty percentage of 40 percent or more.
- 6. The requirement in ESEA section 1003(a) for an SEA to distribute funds reserved under that section only to LEAs with schools identified for improvement, corrective action, or restructuring. The SEA requests this waiver so that it may allocate section 1003(a) funds to its LEAs in order to serve any of the State's priority and focus schools.

(NOTE: THIS REMAINING SECTION WILL BE SUBMITTED TO OSSE AFTER 2/21/12 NCLB FLEXIBILITY WAIVER 6:30P.M. MEETING AT IDEA PUBLIC CHARTER SCHOOL.)

Course or career ready by graduation? Accountability > Differentic \* Professional developme





# **COMMENTS & FEEDBACK FORM**

Please feel free to submit General Comments on the flexibility request to the Elementary and Secondary Education Act (ESEA).

1 How many schools have initiated Common Core
State State Standards? What mechanism does USSE
have in place?
@ How many schools and four much (To) of the
prefessional development & were used in
5/9-10, 10-11? Perschool (DCP5)
3) How many schools and what percent of
sperent involvement & were used by the
Schoolin 5 / 9-10 10-11 (DCP5)
(4) What is the To of administrative (45th) are
to in each DC 85 school?
Auggestion:
Concentrate on elementary schools
Engage, empower parents from Pret.
and linkergatten



February 22, 2012

Hosanna Mahaley, Superintendent
Office of the State Superintendent of Education
District of Columbia
810 1st Street NE, 9th Floor,
Washington, DC 20002

Dear Superintendent Mahaley,

On behalf of the Multicultural Community Service (MCS), please accept this letter in support of the District of Columbia's request for flexibility in implementing the Elementary and Secondary Education Act (ESEA). The MCS supports the Office of the State Superintendent of Education's thoughtful approach to implementing college-and career-ready expectations for all students; expanding current Race to the Top initiatives to support effective instruction and school leadership; building on current school performance matrices to construct a single differentiated recognition, accountability, and support system; and committing to the reduction of reporting duplication and unnecessary burden.

MCS operates the D.C. Parent Information Resource Center (DC PIRC) and provides direct and indirect services to parents, schools and other entities to support parental engagement as a tool to improve student academic achievement. Since 2006, MCS has provided direct services relating to parental engagement for Pre-K and K-12 parents in more than 50 public and public charter schools. These efforts have positively impacted more than 3,000 D.C. parents. Additionally, for more than ten years, MCS has provided language services in community, academic and other settings to reduce language barriers for D.C. parents and other residents with Limited English Proficency (LEP). With its extensive experience serving D.C. parents, MCS believes that the flexibility OSSE seeks will benefit D.C. students. We are pleased to support this request for flexibility in implementing ESEA.

We believe that the District of Columbia's waiver request builds upon the most positive elements of the No Child Left Behind Act while minimizing barriers and providing the necessary support to maximize student learning. The request will allow higher standards, diversify accountability measures, target interventions and OSSE supports based on needs, and provide greater flexibility in the use of federal funds. We appreciate that this waiver is the result of significant public, stakeholder, expert and official input and feedback, and that our organization had the opportunity to provide feedback during a session with other stakeholders on January 23, 2012. In conclusion, the Multicultural Community Service fully supports the Office of the State Superintendent of Education in its waiver request to the U.S. Department of Education.

Sincerely,

Jared D. Cohen, MBA Executive Director

2437 15TH STREET, NW, WASHINGTON, DC 20009

PHONE: 202.238.9355

WWW.MCSDC.ORG INFO@MCSDC.ORG

January 30, 2012

Re: The Budget Cut for KID POWER, INC

Washington, D.C. 20001

To Who It May Concern,

I am a grandparent at the School.

I am writing this letter expressing my concerns in reference to the upcoming budget cuts for the "KID POWER" program. On Thursday, January 26, 2012, it was bought to my attention that the KID POWER program may be cut for the Children with Special Needs that attend the Prospect Learning Center School.

When I pick up my grandson from school he is so delighted with the KID POWER program. He has been learning how to cook, gardening, self-respect, and self-behavior and given more exposure to become self-sufficient and this program is helping to enhance his life skills. My grandson has Attention Deficit Hyperactivity Disorder (ADHA) and other health situations. When he is happy, so am I.

This is why I am disappointed to learn that Office of the State Superintendent of Education (OSSE) is trying to pass a flexibility waiver that would allow schools to take the money used for after-school programs and use it for other purposes.

This isn't fair to our Special and precious children for they are mentally and physically challenged by the day. Please continue to help our children to benefit from the KID POWER after-school programs.

(wk)
(hm)
(cell)

# Alternatives for Equitable Accountability Systems for Special Education Centers/Students in the District of Columbia Public Schools

Submitted By:

Prospect Learning Center

Keesha Blythe, Principal

Larry M. Norman, Instructional Leader

January 30, 2012

#### SUMMARY

The Prospect Learning Center is a learning community solely dedicated to servicing the needs of special education students. Of the school's 109 students, approximately 75% are classified, as learning disabled and the remaining 25% are students who are emotionally disabled. The school vehemently supports rigorous instruction models while simultaneously facilitating the related services necessary for students' holistic development; however, the school continues to fall below AYP expectations. In comparison to other special education students throughout the DC Public Schools, Prospect students consistently fall in the top performance group. The growth that Prospect students continue to achieve is remarkable; nevertheless, this growth is currently not reflected in the District's determination of the school's effectiveness via AYP standards.

In an effort to present a more equitable platform to increase opportunities for success at Prospect and amongst DCPS special education students in general, it is recommended that a modified version of the Comprehensive Assessment System (Mod-CAS) be utilized. It is also suggested that a value table growth model be incorporated in order to formally recognize the growth achieved by these students — even if they continue to perform below grade-level proficiency.

## Modified CAS (Mod-CAS)

Maryland is currently developing the Modified Maryland School Assessment (Mod-MSA), an alternate assessment to the Maryland School Assessment Program (MSA) for students with disabilities having academic difficulties. These are students who are unable to participate in the MSA with accommodations as indicated in their IEP and whose access to the general education curriculum will be based on participation in modified academic content and achievement standards. Beginning not earlier than the 2007-2008 school year, the Mod-MSA will assess and report student attainment of modified indicators and objectives from the reading and/or mathematics content standards. The test will be administered concurrently with the MSA, and students will participate in the Mod-MSA in grades 3 through 8.

The modified Comprehensive Assessment System would be an alternate assessment (different from the Alt-CAS) based on grade-level content and modified achievement standards designed for students receiving special education services and who also meet specific participation requirements. These are students who are unable to participate in the DC-CAS with accommodations as indicated in their IEP and whose access to the general education curriculum would be based on participation in modified academic content and achievement standards. Students taking the Mod-CAS would be assessed in reading and mathematics and students' eligibility would be determined based on his/her individual evaluation information and instructional and service information contained on the student's IEP.

This model is a most recent strategy utilized by several state education entities (including Maryland and Pennsylvania) to facilitate intensified school improvement efforts. Implementation of this program will allow the District to continue in its position as a leader in education reform initiatives as it further attempts to mitigate the issues associated with special education students and rigid AYP requirements.

# **Modified Academic Standards**

Standards are measures of performance against which yearly results are compared and provide assistance in the following areas: 1) help to examine critical aspects of instructional programs; 2) help to ensure that all students receive quality instruction; 3) hold educators accountable for quality instruction; and 4) help to guide efforts toward school improvement. Modified academic standards would be based on the same Common Core content standards as described in the District's curriculum and assessment limits on the Comprehensive Assessment System. The Mod-CAS would differ in format to provide students access to the grade level content standards that incorporates variation in test delivery to meet the specific learning characteristics of the students. Examples include test items with fewer and shorter reading passages, shorter or less complex questions, and test items with fewer answer choices. The Mod-CAS would cover the same content as the CAS. In addition, the modified version would be based on grade-level academic content standards to ensure that students who participate in the Mod-CAS receive instruction in grade-level content so they can make progress towards meeting grade-level proficiency.

# Mod-CAS Reading and Mathematics Performance Level Descriptors

Concurrent with the DC-CAS, the Mod-CAS would be a standards-based assessment. Students' performance would continue to be classified as performing at one of four performance levels: advanced, proficient, basic, or below basic. The links below provide detailed specifics of typical performance for each level. The skills identified in each descriptor represent, but are not all-inclusive of, the skills a student is able to demonstrate at each performance level.

Grade 3

Grade 4

Grade 5

Grade 6

Grade 7

Grade 8

It is suggested, however, that the following considerations be included in the classification of Mod-CAS participants' performance:

#### **Mod-CAS** Reading

Advanced Students at this level can regularly read above grade-level text and demonstrate the ability to comprehend complex literature and informational passages. Students were provided supports, which included test items having fewer answer choices, test items with language (other than required Reading terminology), which was simplified, stimulus material, which was shorter, and test items which had information not essential to the content removed.

Proficient Students at this level can read grade appropriate text and demonstrate the ability to comprehend literature and informational passages. The goal for all students is to reach the proficient or advanced level. Students were provided supports, which included test items having fewer answer choices, test items with language (other than required Reading terminology), which was simplified, stimulus material, which was shorter, and test items which had information not essential to the content removed.

Basic Students at this level are unable to adequately read and comprehend grade appropriate literature and informational passages. Students were provided supports, which included test

items having fewer answer choices, test items with language (other than required Reading terminology), which was simplified, stimulus material, which was shorter, and test items which had information not essential to the content removed.

Below Basic Students at this level demonstrate no mastery of the skills and concepts defined in the DCPS Reading Content Standards. Students were provided supports, which included test items having fewer answer choices, test items with language (other than required Mathematics terminology), which was simplified, stimulus material, which was shorter, and test items which had information not essential to the content removed.

#### **Mod-CAS Mathematics**

Advanced. Students at this level can regularly solve complex problems in mathematics and demonstrate superior ability to reason mathematically. Students were provided supports, which included test items having fewer answer choices, test items with language (other than required Mathematics terminology), which was simplified, stimulus material, which was shorter, and test items which had information not essential to the content removed.

Proficient. Students at this level demonstrate an understanding of fundamental grade level skills and concepts and can generally solve entry-level problems in mathematics. Students were provided supports, which included test items having fewer answer choices, test items with language (other than required Mathematics terminology), which was simplified, stimulus material, which was shorter, and test items which had information not essential to the content removed.

Basic Students at this level demonstrate only partial mastery of the skills and concepts defined in the DCPS Mathematics Content Standards. Students were provided supports, which included test items having fewer answer choices, test items with language (other than required Mathematics terminology), which was simplified, stimulus material, which was shorter, and test items which had information not essential to the content removed.

Below Basic Students at this level demonstrate no mastery of the skills and concepts defined in the DCPS Mathematics Content Standards. Students were provided supports, which included test items having fewer answer choices, test items with language (other than required Mathematics terminology), which was simplified, stimulus material, which was shorter, and test items which had information not essential to the content removed.

A student who is deemed eligible for the Mod-CAS would be identified based on his/her individual evaluation information and the instructional and service information on his/her IEP. The student would be identified as appropriate for instruction and assessment using modified academic achievement standards aligned with the student's grade-level academic content standards. Students pursuing the Mod-CAS are not precluded from completing the requirements for the regular high school diploma. The student would have been identified as meeting each of the following criteria:

 The student is learning based on the District's approved grade-level academic content standards for a grade for which the student is enrolled. There must be sufficient objective evidence demonstrating that the student is not likely to achieve grade-level proficiency within the school year covered by his/her IEP.

- The student requires and receives modified academic achievement standards aligned with the Common Core Standards for the student's grade- level during assessments and instruction. In addition, specific accommodations implemented in these instructional and assessment settings may include: test items are less complex, fewer and shorter reading passages, shorter or less difficult questions, and test items with fewer answer choices.
- The student has had consecutive years of individualized intensive academic instruction intervention in Reading and/or Mathematics and/or Science consistent with his/her IEP, and although progress toward grade level standards was made, he/she is not yet making progress at grade level.
- The student must demonstrate that he/she cannot attain proficiency on the actual grade level DC CAS, even with the provision of accommodations based on documented multiple valid and objective measures of student's progress (or lack of progress). Examples include district wide assessments, data gathered from classroom assessments, and other formative assessments that can validate documented academic achievement in response to appropriate instruction. There must be enough time to document the progress (or lack of progress) in response to appropriate instruction.

#### Growth Modeling

In 2005, the U.S. Secretary of Education announced a pilot program allowing states to implement a growth model in addition to the required status model to make accountability decisions. Since that time, growth models have been implemented in 14 states. With the promise of increased support for data-driven decision-making, growth modeling is a statistical technique that analyzes the amount of change in a student's performance over time.

It is proposed that a growth model be used for the District's school accreditation program and adaptation of this model for use in determining whether schools are making adequate yearly progress under No Child Left Behind. If adopted, the growth model would add to the current status and safe harbor system that is used under Section 1111 of the Elementary and Secondary Education Act, as amended by NCLB.

Many DC Public School educators (particularly those serving learning disabled students) have expressed frustration with the assessment information that forms the foundation of the AYP decision because the current AYP decision is based on assessment data that classifies a student as proficient or not proficient at a single point in time (i.e. classification based on status). Teachers, especially special educators, often work with low-functioning students and make improvements in the achievement of individual students, but despite considerable gains, those students may not make it all the way to proficient. Unfortunately, status models alone do not allow student improvement, which may be attributable to teacher intervention, to be tracked in the current system. Implementation of a growth model would give credit in the AYP decision for growth from year-to-year by demonstrating that improvement in the student's achievement is on a trajectory such that the student is expected to attain proficiency within the next three years.

#### Value Table Growth Model

It is prescribed that a value-table approach to measuring student growth within DCPS be implemented. This model awards a series of points to individuals based on their growth from a low performance category to a higher performance category based on how much that change is valued. Larger growth is valued more than smaller growth; hence, larger growth would receive more points. At present, the following states use this type of model:

- Delaware
- Michigan
- Minnesota

Delaware tests students in reading and mathematics in grades 2 – 10, writing in grade 2, and science and social studies in four grades each (grades 4, 6, 8, and 11). In Delaware, levels below proficiency (Basic and Below Basic) are further subdivided into multiple performance levels to make more granular growth estimates. The Basic category is subdivided into Level 2A and Level 2B. The Below Basic category is subdivided into Level 1A and 1B. This allows for a student to move from the lower end of Basic (Level 2A) to the higher end of Basic (Level 2B) and still allow the school to receive some credit for that growth even though the growth occurs within the same performance category and the student is not yet Proficient.

In the Delaware value-table (see below), points are only awarded to schools when students move across a performance category (or performance category subdivision) that moves them closer to proficiency than they were in year 1. For instance, 175 points are awarded to students that move from Level 1B in year 1 to Level 2A in year 2. However, 0 points are awarded to students that move from Level 2B in year 1 to Level 2A in year 2.

Year 1 Level	Year 2 Level				
	Level 1A	Level 1B	Level 2A	Level 2B	Proficient
Level 1A	0	150	225	250	300
Level 1B	0	0	175	225	300
Level 2A	0	0	0	200	300
Level 28	0	0	0	0	300
Proficient	0	0	0	0	300

A school or subgroup meets AYP if that school or subgroup meets three conditions:

- 1. Proficiency targets in ELA and mathematics or meets growth targets
- 2. Meets participation rates
- Meets other academic indicator requirements.

The growth target for a school or subgroup in any one year is calculated as the proficiency target times 300. For example, if the proficiency target for ELA is 68%, the growth target is then calculated as 68% of 300 or 204. A school or subgroup would need to have an average growth value of at least 204 to meet growth expectations.

For this model, all that is required are performance categories for each grade and a set of value points for each cell in the value table. The table, however, does assume some articulation of the standards from one grade to the next. In other words, it is assumed that students with scores in higher

performance categories in year 2 have improved in their knowledge and skills when compared to the prior year performance.

#### Technical Considerations for Value-Table Model

There are at least three technical issues for consideration with the value-table approach. The first is how to derive the points assigned for student transitions. Test scores or current test development procedures do not carry any information that can be used to derive these scores empirically. As such, states have used human judgment to determine the value scores. This is considered as a favorable practice since a public discussion of the implications for moving students from Below Basic to Basic or from Basic to Proficient can be an important matter with resource implications. One possible outcome is that a school could be rewarded for moving students from Proficient to Advanced.

Second, if performance categories are to be subdivided into multiple categories, how can these subdivisions be made in a reasonable and defensible manner? It has been proposed that subdivisions can be made on the basis of the standard error of measurement on the test scale such that changes from one level to the next level must be larger than what would be observed from measurement error alone. Judgment may also be used.

Lastly, using these scores to make AYP decisions can be somewhat of a challenge. In Delaware, the average number of points earned by a school is compared to an annual measurable objective (AMO). A school makes AYP if their average points earned from the value-table are equal to or greater than the AMO.

#### Conclusion

As the District of Columbia continues to progress towards being one of the nation's top urban school districts, implementation of the aforementioned initiatives could prove invaluable. The objective of moving all students towards proficiency is not compromised as well as the challenges that prevent special needs students from performing well are lessened. The modified CAS would prove highly effective, as the majority of our special needs students require read-aloud accommodations per their IEP; however, read-aloud accommodations are not permitted for these students during the ELA portion of the exam. Implementation of the modified CAS initiative would not compromise the integrity of the District's accountability system, but instead, it strengthens the argument for equitable opportunities for success amongst all students. Conjoined with the value-table growth model, students and schools will be able to receive credit for all growth experienced from year-to-year. This practice is only fair as many students' baseline levels are significantly below their respective grade levels. In this regard, to expect a student who is four levels below their grade level to attain grade-level proficiency in one year is highly unrealistic. Implementation of these initiatives would facilitate a more attainable (while still maintaining rigorous instruction) assessment and accountability system for the District of Columbia Public Schools.



January 31, 2012

Hosanna Mahaley State Superintendent of Education 810 1st Street NE, 9th Floor Washington, DC 20002

Dear Superintendent Mahaley:

On behalf of Workforce Investment Council (WIC), please accept this letter in support of the District of Columbia's request for flexibility in implementing the Elementary and Secondary Education Act (ESEA). The WIC, which is responsible for advising the Mayor, Council, and District government on the development, implementation, and continuous improvement of an integrated and effective workforce investment system, supports the Office of the State Superintendent of Education's thoughtful approach to ensuring that all students in the District are college-and career-ready; expanding current Race to the Top initiatives to support effective instruction and school leadership; building on current school performance metrics to construct a single differentiated recognition, accountability, and support system; and committing to the reduction of duplication in reporting.

The WIC commends the Office of the State Superintendent for Education for making strides in setting higher standards and expectations for teaching and learning for all students. Adding flexibility to No Child Left Behind (NCLB) enables students to meet the proficiency standards and allows educators to more adequately prepare students for college and careers. The WIC sees the desire of the District to have the flexibility to help students meet the proficiency standards as an advantage to the business community as it has the potential to help strengthen the existing education network and, in turn, help the future workforce meet the employer's needs more successfully.

We believe that the District of Columbia's waiver request builds upon the most positive elements of the No Child Left Behind Act, while minimizing barriers and providing the necessary support to maximize student learning. The request will allow higher standards, diversify accountability measures, target interventions and OSSE supports based on needs, and provide greater flexibility in the use of federal funds. We appreciate that this waiver is the result of significant public, stakeholder, expert and official input and feedback.

Sincerely,

Allison Gerber Executive Director, Workforce Investment Council

From:

Kristin Walega <kwalega@CityYear.org> Friday, February 03, 2012 4:07 PM

Sent: To:

OSSE Comments (OSSE)

Subject:

City Year DC's thoughts on DC's ESEA Flexibility Waiver

Attachments:

City Year Washington DC\_Comments on OSSE Draft\_1.30.2012.docx

Hi,

Please find attached City Year DC's thoughts on the ESEA Flexibility Waiver Application. I have also shared this in person and via email with Kayleen Irizarry, however I wanted to submit it through the formal system as well just to ensure that we are following the process in place.

We appreciate all the hard work and time that has gone into the waiver application. We have a few thoughts on the application which are attached. I believe some of our thoughts have already made it into the draft application but there are still a few areas we would like to highlight. One is adding behavior as one of the required elements in the accountability report. The second is that it still is not entirely clear how you plan to use the freed funds – SES, etc. We think adding more specificity would make the application stronger and would help non-profits better understand OSSE's plan.

Thanks again for all your help and for the ability for local non-profits to share their thoughts, please let me know if you have any questions. I am happy to further discuss via phone or email the attached thoughts.

Thanks, Kristin

kristin walega

deputy director, city year washington, do

city year washington, dc

1875 connecticut avenue nw, 11<sup>th</sup> floor, suite 1130 | washington, dc 20009 t: 202.742,7398| c: 202.631.8844 | f: 202.776.7788

kwalega@cityyear.org | www.cityyear.org

give a year, change the world

follow us on twitter @cityyeardc read our blog



# City Year's Comments on OSSE's ESEA Flexibility Draft

# Principle 2: State-Developed Differentiated Recognition, Accountability, and Support

#### Performance Index Overview

#### Questions:

- For academic growth, did you consider on time promotion from grade to grade?
- 2. For school climate, did you consider including the percentage of students with two or more minor or more serious behavior infractions as a required element of the reports as opposed to an optional one?

Reason for Question: The 2011 "On Track for Success: The Use of Early Warning Indicator and Intervention Systems to Build a GradNation" and the 2010 "Building a GradNation" Report by Johns Hopkins University and Civic Enterprises demonstrate that on time grade promotion and minor or more serious behavior infractions are key indicators of whether or not a student is on track or off track to timely secondary school graduation. Our work in DC Public Schools supports this research. At Browne Education Campus, a decrease in behavioral infractions was associated with improved academic outcomes for students. This may be attributed to the additional learning time students enjoy as a result of not being out of class for behavioral challenges or to the fact that teachers can better differentiate instruction when they are not struggling to address behavioral issues.

## Implementation of Interventions in Focus and Priority Schools

Research from the American Association of School Administrators, the Center for American Progress, and Mass Insight indicates that schools and districts require additional capacity, which nonprofits can provide, to effectively implement proven school reform strategies. Prior to ESEA Flexibility, states and districts struggled to find funds to support these essential partnerships. However, ESEA Flexibility provides freedom around SES funds, which could be re-directed to support these strategic partnerships. Researchers attribute the minimal effectiveness of the current SES program to its structure. One way to ensure that supplemental instruction is effective is to have the school select partner organizations that can be strategically integrated into the school community and provide students with additional learning opportunities that are aligned with classroom learning.

Below are suggested changes that we believe will enhance DC's ESEA Flexibility Request by showing reviewers that DC has thought about how strategic partnerships can be leveraged to ensure the effective implementation of school reforms.

### 2.D.iii: Intensive Intervention

<u>Suggested Change:</u> One way to do this would be to alter the text (new text is highlighted) in the fourth bullet on page 21 so that the text reads:

"Use the reports from the quality school reviews to select the most appropriate intervention
model, plan for its implementation, develop strategic partnerships with nonprofit organizations
equipped to help with implementation, and make adjustments during the course of
implementation, subject to OSSE approval;"

# 2.D.v: Detailed Criteria for Determinations of Sufficient Progress Suggested Change highlighted:

School-level progress of intervention implementation

"Each LEA with one or more priority schools will submit a report at the end of each school year it has one or more priority schools for each school on the progress of the school improvement intervention implementation, including how the school is using its strategic partnerships with nonprofit organizations to help with implementation."

#### 2.E.iii: Targeted Intervention

#### Suggested Change Highlighted:

- Use the reports from the quality school reviews to inform continuous school improvement, including
  - (1) the assessment of indicators of effective practice,
  - (2) the selection of priority objectives aligned to those indicators,
  - (3) the planning of action steps to address deficiencies related to those objectives,
  - (4) the development of strategic partnerships to ensure the implementation of the aforementioned action steps,
  - o (5) the implementation of those action steps, and
  - o (6) the evaluation of progress;

## Suggested Change Highlighted:

- Specifically implement activities, documented through the action steps referred to above, to address deficiencies in school-based practices, which may include:
  - o supplemental, research-based, job-embedded professional development,
  - supplemental instruction to school-selected students through school-selected providers, which may include "SES" providers, nonprofit organizations, schools, or local educational agencies, that have a demonstrated record of providing supplemental education that is aligned with and shown to enhance classroom leaning,
  - any activity that is required within one of the SIG intervention models for priority schools, and/or
  - any other activity that is specifically required by an action step included in the CapStar plan in support of an objective included by the leadership team;

### 2.F: Guided Intervention

#### Suggested Change Highlighted:

- Specifically implement activities, documented through the action steps referred to above, to address deficiencies in school-based practices, which may include:
  - o supplemental, research-based, job-embedded professional development,
  - supplemental instruction to school-selected students through school-selected providers, which may include "SES" providers, nonprofit organizations, schools, or local educational agencies, that have a demonstrated record of providing supplemental education that is aligned with and shown to enhance classroom leaning,
  - any activity that is required within one of the SIG intervention models for priority schools, and/or
  - any other activity that is specifically required by an action step included in the CapStar plan in support of an objective included by the leadership team.

American Association of School Administrators. 2010. —Response to Intervention Adoption Survey. Web. http://rti.pearsoned.com/docs/RTIsite/2010RTIAdoptionSurveyReport.pdf.

Mass Insight. (2007). "The Turnaround Challenge: Why America's best opportunity to dramatically improve student achievement lies in our worst-performing schools."

Quillin, J. (2011). "Snapshot of SIG: A Look at Four States' Approaches to School Turnaround." Center for American Progress.

Heinrich, Meyer, and Whitten 2009; Rickles and Barnhart 2007

Burch, P. 2007. "Supplemental Educational Services under NCLB: Emerging Evidence and Policy Issues." Boulder: Educational Policy Research Unit, University of Colorado.

Jacobson, Joan. (2011). "Sending Out An S.O.S. For SES (Supplemental Educational Services): No Child Left Behind's "free" tutoring program for poor children costs the public millions, but is it working in Baltimore City and Maryland schools?" The Abell Report.

From:

patrick@kidpowerdc.org

Sent:

Thursday, February 09, 2012 11:52 AM

To: Subject: OSSE Comments (OSSE)
OSSE Flexibility Waiver

Hello, my name is Patrick DiSalvo. I'm a site director for Kid Power, Inc - a non-profit that runs afterschool programs for under-served youth in the District of Columbia. Kid Power is a subgrantee of DCPS, which is a subgrantee for the 21st Century funds.

The site I run is Prospect Learning Center, which is a special needs school in Northeast DC. I'm extremely disheartened to hear that the there is a possibility that the funds that support our program could be used by the school to do whatever they decide.

My students, of which I have 40 enrolled and an average daily attendance of 25, love staying for the after-school program. This is four hours of safe, engaging and academically stimulating time that they are getting after their school day. As an outside program, we can provide these students, many of whom learn in different ways, with differentiated instruction that utilizes a variety of approaches.

We have hands on science and math lessons through gardening and cooking. We have physical learning activities through timing our splits during track and measuring things such as our pulses while learning about our bodies. Youth learn life skills such as baking, shopping, ironing and washing clothes. Students have been learning how to make smart decisions through a Kid Power partner - Metro Teen Aids.

Students learn self confidence and also how to improve their communities through service learning activities. Kid Power brings a different energy and approach to the school, which enables the kids to get a fresh experience of learning after-school.

I was a special education classroom teacher in East Harlem in New York for 2 years before I moved into this position. I know that during the school day, there are ways to modify your instruction to engage your students. But the possibilities are much broader in after-school hours. As a former teacher, I also know that by the end of the day, you are extremely taxed from pouring all of your energy into pushing your students to achieve.

Utilizing an after-school program's new energy to modify instruction and give students the ability to review yet also learn new skills is an integral asset to a child's education. In addition, Kid Power employs college students to help tutor the children. This is less of an age gap, and allows not only for instant connections, but also gives the students a valuable frame of reference for becoming a college student.

Kid Power allows serves as an asset to supplement the school day, yet also allows for a holistic approach in helping the youth of DC. It allows students to connect with their communities, explore new activities and learn in an experiential way.

If funds were simply pushed towards the school day, it would be more of the same approach to learning that students are getting during the school day. Who knows where the money would be placed? This is not to say their school day time is valuable. It is just that for additional hours after the final bell, it is important for students to get out of the classroom and experience a different energy and environment. This is why CBOs like Kid Power are so integral to the education of our youth. To see funds pushed towards just the schools would be limiting the education of the whole child in DC.

Thank you very much for your time and consideration.

Best, Patrick

Patrick DiSalvo Site Director - Prospect LC Kid Power, Inc.



Reading Partners DC 600 New Hampshire Ave. Washington, DC 20037

February 10, 2012

Dear Superintendent Mahaley,

Reading Partners (RP) is a national literacy nonprofit in its second academic year in Washington, DC. We currently serve as a partner to eight elementary schools in the city and provide one-on-one tutoring to serve 350 low-income students with plans to grow our impact in the coming years.

Reading Partners' mission is to help children become lifelong readers by empowering communities to provide individualized instruction with measurable results. A 501(c)(3) not-for-profit corporation founded in 2001, Reading Partners recruits and trains volunteers to provide weekly one-on-one literacy tutoring to struggling readers in Title I elementary schools. Full-time AmeriCorps members staff each school site on a full-time basis, working closely with principals and overseeing the tutoring process to ensure quality. Fueled by a Social Innovation Fund investment through the Edna McConnell Clark Foundation, RP will continue to reach more students and communities, and will serve 8,000 students a year by 2015.

RP is supportive of the DC Office of the State Superintendent of Education (OSSE)'s application to the U.S. Department of Education for the ESEA waiver package. We believe that the turnaround principles laid out by the Secretary are strong and well aligned with the RP program model. We welcome the opportunity to continue working with you to provide critical language and literacy skills to struggling students.

Our comments are focused on the *Interventions for Focus Schools and Continuous Improvement Schools*. Reading Partners strongly supports the requirement that designated schools undertake activities to support deficiencies in school-based practices, as described in Section 2.E.iii and Section 2.F. We further support the facilitation of supplemental instruction through providers, including SES providers.

The sound review required in identifying these objectives will ensure that areas are a priority for students.

With respect to identifying providers to support schools in these efforts, we further encourage that the SEA and LEA require or encourage:

- · Direct and school-based partnership with external partners that:
  - Are high quality, results oriented partners and have track records of reaching demonstrable academic outcomes for students.
  - Maintain a high level of accountability to the school and LEA.
  - Engage community members and organizations in solutions for students.
- Robust and transparent processes for selecting outside providers, whether or not the providers of services are associated with the current SES system.

Thank you for the opportunity to comment and we look forward to collaborating to increase educational opportunities for DC youth.

Sincerely,

Jason Lody Regional Executive Director, Reading Partners DC

#### Contacts

Laura Grossman, Director of Policy

• Igrossman@readingpartners.org. Local Company Jason Lody, Regional Executive Director (DC and Baltimore)

From: student.american.edu>

Friday, February 10, 2012 1:28 PM

To: OSSE Comments (OSSE)

Subject: OSSE flexibility waiver-CBO support

Follow Up Flag: Follow up Completed

I am a staff member for Kid Power Inc. writing on behalf of Elizabeth Serrano.

Sincerely,

Sent:

## "To Whom It May Concern:

I am writing to inform you what a tremendous difference Kid Power Inc. makes in the life of my son and the other children whom attend the Afterschool Program at Prospect Learning Center. This is my son's first year attending Prospect Learning Center, a school solely dedicated to children with variety of learning disabilities and with special needs. I can honestly say that this school year has been a good transition for my son and also having a great supportive afterschool program like Kid Power Inc. has made a world of difference in both our lives.

Kid Power Inc. has provided sense of normality for my son. He is not focused on his multiple disabilities, but more concerned on being just a regular kid going to aftercare and knowing that he feels accepted for just being himself. Has a single working parent rising a child with disabilities is much more difficult and can be very challenging; because it requires taking extra time off from work to be more present at the school. Kid Power Inc. afterschool program has given men peace of mind knowing that my son enjoys going to aftercare everyday and gives me no hassle about going to aftercare. My son is learning life skills, improving his social skills and self-esteem.

Children with disabilities thrive on consistency in their schedules and to take the funding away from Kid Power Inc. afterschool program would devastate these children which help to improve the children's grades, keeping them safe, helping working families like myself and positive effect on the entire community. The children should not be held responsible and penalized for the actions of these adults whom are unfairly impacting the lives and future of these children. Please support much need funding for Kid Power Inc. afterschool program at Prospect Learning CEnter and other aftercare programs provided by Kid Power Inc.

I look forward to hearing from you soon and confident a resolution will be made to support afterschool progra	am
and I can be contacted at	

Sincerely,

Walker, Valida (OSSE)			
From: Sent: To: Subject:	Friday, February 10, 2012 1:40 PM OSSE Comments (OSSE) OSSE flexibility waiver-CBO support		
Follow Up Flag: Flag Status:	Follow up Completed		
I am a staff member	at Kid Power Inc. writing on behalf of		
Thank you,			
"To whom it may C	oncern:		
attends Kid Power I	and my daughter attend attend attend and she also no. Kid Power Inc. after school and summer program is very valuable for my daughter kills as well as the other student that's in the program, my daughter learns how to study & work, she has been taught how to behavior away from home and has a great attitude towards tes.		
Kid Power taught m & cleaner environm through Kid Power	by daughter how to wash her clothes, bake cookies and plant tree so we can have a safer tent. She loves to show her work of Art and to brag on the wonderful things she's learning Inc.		
The Community Ba	sking no I'm begging that the funding provide by 21st Century Grant not be re-allocated. used Organizations are able to provide a different energy to youth during after school than st teachers who have already worked a tiring day; also CBOs provide engaging hands on . Finally last but not least my daughter enjoys Kid Power Inc. and so do I.		
Thanks you,			

From:

<mail@actudent.american.edu>

Sent:

Friday, February 10, 2012 1:33 PM

To:

OSSE Comments (OSSE)

Subject:

OSSE flexibility waiver-CBO support

Follow Up Flag:

Follow up

Flag Status:

Completed

I am a staff member at Kid Power Inc. writing on behalf of

Sincerely,

"To whom it may concern,

I am a concerned parent of one of the students in the after school program, 'Kid Power' and I just learned that the program is under threat of being eliminated indefinitely. That is devastating! This program is what the students look forward to, it gives them a lot to do, it stands in the gap and intercedes in them staying out of trouble, it gives them a lot of strength towards their academics and helps them strive in their own personal development. This is a very valuable after-school and summer program! Unfortunately, we have a lot of missing children in the system that could have benefited from a program such as this one. These kids are exposed to all kinds of different fun events and experiences that they really enjoy. I urge 21st Century to REINVEST in our city's youth and that the Grant not be re-allocated. This is very imperative to our kids because they are our future.

Very Sincerely yours,

From:

Michael Leon < leon@layc-dc.org>

Sent:

Monday, February 13, 2012 2:00 PM

To:

OSSE Comments (OSSE); Mahaley, Hosanna (OSSE) Lori Kaplan; Nicole Hanrahan; Sandy Gutierrez

Cc: Subject:

LAYC's Request for ACTION on ESEA Optional 11th waiver

To Whom it May Concern,

The Latin American Youth Center recognizes the intent behind the decision to apply for the ESEA Optional 11th Waiver. However we remain significantly concerned that lack of specificity or clarity inherent to the 11th Waiver will result in the divestment of systems and services provided via the 21st CCLC model (which are critical to closing the achievement gap and meeting the holistic needs of District youth) and instead be used as a loosely monitored 'slush fund' to meet non-academic needs in individual LEAs. DCAYA and member organizations first asks that OSSE NOT apply for the Optional 11th Waiver.

The Latin American Youth Center's runs a very successful 21<sup>st</sup> CCLC program at Powell ES and MacFarland MS. These programs have been critical in maintaining engagement by youth and families in these schools. These schools experienced several leadership changes each within the last 4 years. The 21<sup>st</sup> CCLC program by LAYC was the only program which stayed constant. The families were able to rely on the after school program when it came to feeling part of the school. The new faculty was also able to rely on the program as a liaison to working with existing families.

If however, OSSE should check the box for the 11th Waiver, we would advocate for the inclusion of the following language to provide clarity, guidance and oversight on the use of these funds.

#### LANGUAGE FOR WAIVER:

A Priority School that is currently receiving or is awarded a 21st CCLC grant may submit an amendment to their original grant application to use a limited percentage of their 21st CCLC funds (10%) during the school day. The remaining 90% of 21st CCLC funds must be applied to extended learning time in accordance with the guidance provided by the SEA and based on a comprehensive needs assessment. This amendment must be approved by the SEA. The extended learning time model must include a competitive granting process that priorities school-community partnerships, engaged/hands on learning strategies, family engagement, prepared staff, intentional programming, student participation and access, and ongoing assessment and improvement.

Sincerely,

Mike R. Leon Deputy Director, Education Department Latin American Youth Center 1419 Columbia Rd., NW Washington, DC 20009 202-319-2246 (direct line) (cellular) 202-462-5696 (fax)

leon@layc-dc.org

Latin American Youth Center (LAYC) is an award winning, nationally recognized multi-service agency serving all low-income youth in the District of Columbia and Maryland's Prince George's and Montgomery Counties.

LAYC programs support academic achievement, promote healthy behaviors, and guide youth toward successful adulthood. LAYC also conducts advocacy and public policy work to broaden opportunities for youth.

LAYC Career Academy, a public charter school offering GED preparation and career training to youth who have not succeeded in traditional high schools, will open in September 2012

www.layc-dc.org. United Way #8489; CFC #55027









From: (SHS) < @dc.gov>

Sent: Monday, February 13, 2012 6:57 PM

To: OSSE Comments (OSSE); Lord, Mary (OSSE)

Subject: Science DCCAS

Schools are having difficulty meeting the standards for math and English already. Why add another impossible hurdle. If No Child Left Behind changes from the expectation of 100% pass rate with no financial support I would re-evaluate the situation. Thank you for asking for my opinion.

Sent from my iPad

Join Mayor Gray's One City \* One Hire - 10,000 Jobs Campaign "Putting District Residents Back to Work - One Hire at a Time"

Learn more at http://onecityonehire.org

From:

@comcast.net

Sent:

Monday, February 13, 2012 9:14 PM OSSE Comments (OSSE)

To: Subject:

ESEA

#### OSSE

I support improved education for the children of District of Columbia school system. An strongly recommend tutorial services continue to be offer as a link towards higher educational gains for the students.

Sincerely,

Club Z! In HomeTutoring Services

#### Walker, Valida (OSSE)

From:

Erich Martel <ehmartel@starpower.net>-

Sent:

Monday, February 13, 2012 10:43 PM

To:

OSSE Comments (OSSE)

Cc:

hosana.mahaley@dc.gov; Warren-Jones, Monica (OSSE); White, Trayon (OSSE); ATD OSSE; Trabue, Ted (OSSE); Imcgslover@aol.com; Mary Lord W2; Douglas, Dorothy (OSSE); Slover, Laura (OSSE); Briscoe-Kendrick, Jamikka (OSSE); Anderson, Kamili

(OSSE); Jones, Mark A. (OSSE); Mara, Patrick (OSSE)

Subject: Attachments: Comments on the ESEA Waiver Request 090230\_WOODROW WILSON SENIOR HS.pdf

DC OSSE NCLB WAIVER APPLICATION Testimony Submitted on February 13, 2012 DC OSSE Hearing, Chevy Chase Community Center

Testimony by Erich Martel ehmartel@starpower.net

Ward 3

Retired DCPS Social Studies Teacher

(1969-2011: Cardozo HS, Wilson HS, Phelps ACE HS)

State Superintendent Mahaley State Board of Education Members DC OSSE Staff

Good Evening,

I am making several recommendations to the draft ESEA Waiver Application, which I will identify by section subtitle and page number(s).

#### MORE ROBUST SCHOOL LEVEL REPORTING FOR ALL SCHOOLS, pp. 35-37

1. Please add the following under "Academic Growth":

DC OSSE will require each DCPS and each DCPCB high school whose students take the PSAT, the SAT and Advanced Placement examinations to post on their websites and submit to DC OSSE for posting on its website the performance results that are provided annually by the College Board in a format called the "School Integrated Summary." This 37 page document is available in late August or early September. It provides detailed information that shows school scores, ethnic/racial disaggregations and comparisons to the state, i.e. DCPS, and national performance. Since this report contains no student or teacher names, there is no issue of confidentiality. (see attachment, "Wilson HS School Integrated Summary, 2007-08")

In contrast to the DC CAS, which does not align to any other state's tests, this document provides real comparative information that shows student performance relative to their city-wide, public school peers and to their national, public school peers.

Please add the following under "Student Achievement Total" (p. 35):
 DC OSSE will require all DC Public Charter Schools to take the same DC CAS or other examinations that the DC Public Schools are required to administer.

DC OSSE will align itself with all other states that are under ESEA testing guidelines by ending the practice of posting early in the school year the DC CAS Technical Blueprints, which announce which standards will be selected for testing in each subject area and grade level.

Explanation: The practice of announcing the standards that will be tested and, therefore, which ones do not have to be taught, is a form of curriculum narrowing, that artificially inflates student performance results. No other state engages in this practice.

3. Please add the following under "College and Career Readiness" (pp. 35-36)

DC OSSE will require each DCPS and each DCPCB high school to post the official list of June graduates on the school or LEA website and will submit this list to DC OSSE for posting on its website. Graduates means students who have met all mandatory requirements for graduation and who will be eligible to receive the high school diploma during the graduation ceremony.

4. Please add the following under "College and Career Readiness" (pp. 35-36)

DC OSSE will require each DCPS and each DCPCB high school to issue separately identified diplomas to each student whose eligibility for graduation was satisfied by taking one or more summer school or "Credit Recovery" courses or other course completion arrangements that were based on courses that met for too short a time to satisfactorily complete course standards.

Explanation:

DC Summer School and after-school Credit Recovery Courses meet for only 82 to 92 hours, compared to 125-135 hours for classes meeting during the school day.

(see Martel

5. Please add the following under "College and Career Readiness" (pp. 35-36)

DC OSSE will draft separate graduation requirements for students who wish to pursue a traditional trade in a certified program that leads to an apprenticeship or equivalent career or trade certificate.

Explanation:

The current, single-path requirement for a high school diploma requires students wishing to learn a trade or non-college career to take the same college-prep graduation requirements, in addition to the courses in the trade or career area. This causes students to drop out from lack of interest.

Opinion: "A" for effort shouldn't count

By Erich Martel for the Fordham Institute's "Education Gadfly" newsletter www.edexcellence.net/gadfly/index.cfm?issue=599&edition=N#a6419

In the District of Columbia Public Schools, where I teach social studies, "credit recovery" (CR) is a program of after-school courses for high school students who have failed the same classes during the regular school day. CR enables these pupils to receive credit towards graduation; but the "recovery" courses have distinctly lower standards than the standard kind. As a result, any increase in graduation numbers achieved through this means may well yield a false impression of improved student learning.

The ideas behind credit recovery are nothing new; for decades school systems have offered summer and night programs where students can pass courses while—often—doing less work. Credit recovery is simply the latest incarnation of this approach. And it's not just taking hold in the nation's capital; CR programs are being launched all around the country and enrollment is booming. But these efforts haven't been scrutinized for evidence that students are actually meeting the same standards that "regular" courses would demand of them.

In many public school systems, including DCPS, students who fail key high-school courses such as Algebra I or English 2 are scheduled into double periods to give them additional time to master challenging subject matter. Credit recovery does the opposite; it creates separate credit bearing courses, but with 25 to 40 percent fewer scheduled classroom hours. A typical two-semester course (1.0 Carnegie unit) offered during the regular school day in most DCPS high schools is scheduled for 120 to 135 seat hours. In credit recovery, meanwhile, the total number of teacher-student contact hours is eighty-two to ninety-two hours. (Contact hours are important, especially given that most of the students enrolled in CR courses had deficiencies in prerequisite knowledge from the get-go. For these students, expanded—not constricted—classroom time is critical for success.) Plus, CR courses come with the additional restriction that "there will be no traditional 'homework' assigned in Credit Recovery. All assignments will be completed during class time." (Emphasis mine.)

In her October 28, 2008 "Chancellors' Notes," DCPS Chancellor Michelle Rhee described the expansion of CR from the previous year's trial run of 200 students in seven high schools to "over 1,400 students...[in] all 16 high schools." Enrollment was open to all students, grades 9 through 12, including many with no lost credits requiring "recovery." By the end of that school year, easily more than twice the chancellor's original estimate of 1,400 students had enrolled in CR. (The actual number of students who received credits under these conditions has not been reported and is difficult to estimate, since many CR teachers reported drop-out rates of more than 50 percent.)

Moreover, many CR class teachers were assigned courses they were not certified to teach. During the past two school years, students enrolled in different subjects were assigned to one teacher and grouped in a single classroom. In some cases, non-instructional staff members, such as counselors, were assigned to "teach" CR classes. The clear expectation of school officials responsible for these assignments was that students would spend most of their time completing work sheets with little active teacher instruction.

Many students were simultaneously enrolled in two courses, even though one is the pre-requisite for the other, as in math, Spanish, and French. Some students, mainly ELL/ESOL, were enrolled in as many as three English courses at the same time. CR teachers reported a range of direct and indirect pressure by administrators to pass students enrolled in these courses despite failing grades, extensive absences, and late enrollment.

In my experience, CR as practiced in DCPS leads to a decline in actual student learning, teacher morale, and institutional integrity. It certainly mitigates against high standards. When some of our most academically challenged students are offered shortcuts that allow them to receive course credits for only partial content mastery, knowledge and the work ethic on which it is founded are devalued. Like ancient gilded lead coins, each recipient of CR credits is deceived with an inflated sense of achievement, which will burst the moment he or she learns that full college acceptance is conditional upon completion of remedial, non-credit courses. This is, of course, completely consistent with the lamentable pattern of giving kids diplomas that purport to attest to achievement and readiness but actually do nothing of the sort—which is arguably the origin of standards-based reform and external accountability in U.S. education going back to the flurry of high school graduation tests that started in the 1970s.

Simply put, credit recovery, in Washington, D.C. and elsewhere, makes a mockery of local and national efforts to improve our country's knowledge base.

Erich Martel is a social studies teacher in the District of Columbia Public Schools and activist in the Washington Teachers' Union. He can be reached at <a href="mailto:ehemortel@starpower.net">ehemortel@starpower.net</a>

#### Walker, Valida (OSSE)

From: Rene Wallis <rene@peopleanimalslove.org>

Sent: Tuesday, February 14, 2012 1:16 PM

To: OSSE Comments (OSSE)

Cc: Maggie Riden; Moss-Lurry, Agnes (OSSE); Andrew Stein; Ed Davies; Grigioni, Daniela (DCPS-OOC); Hosanna Mahaley; Noel, Jeffrey (OSSE); Grant-Skinner, Jeremy (OSSE);

'Kamil. Anderson@dc. gov'; Irizarry, Kayleen (OSSE); Slover, Laura (OSSE); Lora King; Lord, Mary (OSSE); Warren-Jones, Monica (OSSE); Mara, Patrick (OSSE); Soumya Bhat; Trabue,

Ted (OSSE); White, Trayon (OSSE)

Subject: Waiver: Don't check the box, Redirect SES

Attachments: PAL Waiver Request Comments.docx; PAL Club Mid Year Progress Report 2011.2012.pdf

#### To the OSSE ESEA Waiver Team:

Please find PAL's thoughtful comments on the ESEA waiver attached, as well as our Mid-Year Progress Report. You will see that we take our work at Stanton Elementary very seriously, and we know that our colleagues in the afterschool community are equally dedicated to results for children in the District.

#### I urge OSSE to take the following actions:

- Don't check the box on redirecting 21<sup>st</sup> CCLC funding because it is an effective use of funds.
  - CCLC programs result in academic and social gains.
  - CCLC solve problems for children, school principals and their staff and families.
  - CCLC programs maximize the use of other DC funds being invested in schools
- 2. Redirect SES money to more effective uses. It's funding structure is flawed.
  - Constraints make this funding require rapid staffing and funds only short term programming.
  - Children need sustained programs to make gains.

Thank you for this opportunity to contribute to the discussion.

Sincerely,

Rene Wallis Executive Director People Animals Love 731 8<sup>th</sup> Street SE # 301 Washington DC 20003

www.peopleanimalslove.org



#### Comments on the ESEA Waiver Request

State Board Members

Office of the State Superintendent of Schools

441 4th St, NW - Old Council Chambers

By Rene Wallis Executive Director People Animals Love Thank you for this opportunity to provide community insight into how the waiver could be used to improve what is happening for children in DC.

People Animals Love has an afterschool program at Stanton Elementary School, one of DC Public Schools lowest performing elementary schools. There a tremendous amount of work to be done at Stanton. In the spring of 2011, 70% of Stanton's students tested below basic, 20% tested at basic and 10% were proficient. PAL combines academics, structure and an animal studies program to help the children of Stanton achieve and to help DCPS create a thriving community institu6tion, a high performing school.

The work at Stanton is funded by a 21<sup>st</sup> Community Learning Center grant, which is administered by OSSE. Afterschool and summer programming can and should be a key tool for the District as it works to improve education for our children. Out of school time can help children make academic gains both by direct remedial and supportive instruction and through exposure to amazing experiences that motivate children to learn. High quality afterschool can take a burden from overworked principals and teachers, it can give families comfort to know their children are busy and productive, it can support working families, and it can create important part time jobs for our older youth and community members who want to support children.

The District has too few high quality providers.

PAL has been working at Stanton for three years. We are the only nonprofit afterschool program in the school, and we work with more than 150 children annually. PAL works in partnership with DCPS Out-of School-Time Programs, City Year, which is funded by DCPS, and Scholar Academies, a nonprofit turnaround management team.

#### Measuring progress:

- Keep reading and math as the measures. While it would be good to add additional subjects in the long term, we aren't able to help the children learn to read and do basic math. Those are core skills.
- 2. The waiver should include a way to measure gains based on a student's baseline. Students who make reading and math improvements will test out at basic or below and they know they are "failing" even though they may have made significant progress. This is a brutal for children to experience. Every year, they will take a test that documents their deficiencies.

#### Extended learning time:

- Redirect the approximately \$6 million in Supplemental Education Services into comprehensive afterschool and summer programming.
  - A. SES funding by its nature, short bursts of large sums of money, limits the effectiveness of the program.
    - a. Short term programs make hiring high quality staff extremely difficult
    - b. Due to the short tenure of the program and the annual staff turnover, there is a lack of relationship with the students, parents and schools reducing impact.
  - B. SES diminishes the ability of DC funded afterschool programs to <u>maximize attendance</u>, a core principal of afterschool.
    - a. Afterschool begins three to four months prior to SES. Children are attending programs. SES is forced to recruit children from afterschool programs funded by the District, for example, 21<sup>st</sup> Century and/or the Children's Youth Investment Trust. Then, when SES ends, and the children are sent back to the afterschool program to complete the year.
  - C. Use the Children's Youth Investment Trust fund to distribute funding through a competitive process, as they are competent to distribute money quickly.
  - D. Ensure these funds support effective programs in high need areas that add value to the principal, teachers and parents.
    - Fund programs at schools in high need areas to support DCPS and charter schools working with high percentages of educationally at-risk students.
    - b. Fund programs that serve 100 or more children at each location so the program can impact the school culture and be worthwhile for the principal and teachers. Smaller programs could subcontract with the lead to provide specialized services.
    - c. Use the federal best practice outlined on the Department of Educations' Doing What Works website for school turnaround to guide funding. Programs should have five elements: 1.) Align instruction with the school day; 2.) Maximize attendance; 3.) Organize instruction (small group instruction based on student need relying heavily on games 4.) Structured time and 5.) Process and Outcome Evaluation
  - E. Build capacity within the community to offer high quality program
    - a. Fund the Trust to provide trainings
    - b. Create program guidelines that are realistic to guide program growth; high quality services are complex
    - c. Renew funding based on outcome success

- F. Ensure funding is used in alignment with citywide goals for education;
  - a. Have DCPS Office of School Turnaround and Out of School Time Programs work with CYTF board to assure alignment
  - Align with 21<sup>st</sup> Century and CYTF so afterschool and summer programs are funded enough to result in quality
  - c. Consult with charter school board for charters.
- G. Fund the trust to create a youth development training course with DC high schools to provide trained staff for afterschool and the Summer Youth Employment Program
- 2. Adjust 21<sup>st</sup> CCLC guidelines so they fund comprehensive programs that meet the five federal best practice standards proven to help turnaround schools
  - A. Identify schools with supportive principals because successful afterschool requires alignment with the school day. Principals who do not engage with afterschool dramatically decrease its effectiveness.
  - B. Currently there is a financial disincentive to meet guidelines for maximized attendance. Grantees receive the same funding whether a student comes 30 days for 1 hour per day or 200 days for 495 hours (150 days afterschool/2.5 hours a day + 20 summer days, 6 hours per day). Change from counting a child who attends 30 days or more as "one attendee" to a child who comes a set number of hour, for example, 200 hours) as one attendee.
  - C. Provide free training, through the Trust, so staff so organizations can organized instruction which means meet the needs of children where they are now in small groups, and use games to promote academics
  - D. Provide funding to the Trust to increase community capacity for process and outcome evaluations to build on their current work for tracking attendance and outcomes. Programs common data gathering and evaluation capacity for outcomes and support to ensure process evaluation is occurring.

#### Walker, Valida (OSSE)

From: <a href="mailto:quade: one-width: 2012 2:36 PM">
<a href="mailto:quade: one-width: one-width: one-width: 2012 2:36 PM">
<a href="mailto:quade: one-width: one-w

To: OSSE Comments (OSSE)

Cc: @hotmail.com; Mara, Patrick (OSSE); Evans, Jack (COUNCIL); Kimbel, Sherri

COUNCIL); and a gradicom; and a gradicom; Cave, Jeralyn (OSSE); Grant-

Skinner, Jeremy (OSSE)

Subject: ESEA Waiver Request -- Comments

State Superintendent Hosanna Mahaley,

Thank you for this opportunity to submit comments on the OSSE ESEA Waiver Request. I am a parent of a 5 year old kindergartner at Elementary and a 3 year old pre-schooler at my in-boundary school Elementary. The following comments are respectfully submitted for your consideration. I am copying my Ward 2 representative Mary Lord and Ward 1 Representative Patrick Mara because Garrison straddles wards 1 and 2 and we are in touch regarding school-related issues. I am also copying my ANC2F Chair Mike Bernardo, Councilman Jack Evan and Sherri Kimbel, his education staffer. It was my pleasure to work with Mary Lord and Mike Benardo to assist OSSE in receiving public comments on the waiver request by getting time scheduled at an ANC2F monthly meeting and by helping to arrange for a Ward 2 meeting at Garrison Elementary School.

#### Parents Want High Standards

While I can appreciate that NCLB is not perfect and that the goal of 100% proficiency by 2014 will not be met, parents want high standards maintained. For all its flaws, the beauty of NCLB is that it sets the right goal of high achievement for everyone. Parents with whom I have spoken are not so much fazed by their school being labeled "failing" and they are more concerned that the definition of "failing" will be adjusted to allow schools to wriggle out from under accountability. Parents want schools to continue to be judged by how children in each of the sub-categories are doing. Continuing to collect the data is a start but schools should continue to be judged by how well they are meeting the needs of all subgroups. If the current thinking is to step away from a narrow focus on testing and scores, an equal amount of rigor should be devoted to demonstrating HOW non-academic school assets and programs contribute to preparing our children for college and life. There needs to be an affirmative definition and objective measures of a "Good School" — perhaps one with well-running administrative systems, an excellent leader, a great team of teachers, engaged parents and community, organized tutors, wrap around services that really work, etc. OSSE should set up accountability around specifics in lieu of an exclusive focus on testing. None of it matters, however, if our children are still unable to read and write at a level that keeps them on track for success.

#### Mine, Share and Implement Successful School Strategies Across Charter and DCPS

I understand the need for flexibility from the overly prescriptive and narrow interventions. However, I would like to see more work done around what interventions DO work and a system in place for sharing those. Various interventions should be researched and customized for each school that is experiencing challenges. Information on innovations, systems, programs, etc. should be systematically gleaned from high performing charters AND DCPS schools. What works should be shared across central office staff, principals, teachers, parents, students and communities, resulting in a wide range of options for addressing specific school challenges. Those few schools that did make AYP must know something. There should be a system in place that allows that knowledge to be disseminated and utilized.

#### Make Parent Choice a Reality

Parent Choice is an absolute non-starter in DCPS as, it is my understanding, there are no post-lottery seats available at schools that make AYP by the Parent Choice deadline. Expanding the Parent Choice offerings to schools that are higher performing might help — provided the school parents want to leave has not been re-defined out of qualifying to be left. The situation for families with more than one child becomes an order of magnitude more complicated when trying to get siblings into the same high performing school. With seats at high performing schools in short supply whether through the lottery or Parent Choice and with transformation stymied at many neighborhood schools, parents are left very little choice but to leave the district. Stronger DCPS schools has to be the answer.

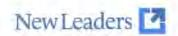
#### OSSE Should Manage It's Own Data on Schools

As a taxpayer and as a parent, I strongly urge OSSE to take back control of its charter school and DCPS data from FOCUS.org. We are financing multiple school systems and no one would deny that DCPS and charters are in a direct, head-to-head competition for students and, therefore, dollars. Any motivated parent who wants a certain breadth of data on DCPS schools not available on the DCPS profile pages goes to the FOCUS.org website to get customized reports. That means traffic is driven to FOCUS.org which artificially elevates its number of "hits" and most importantly, everyone who is simply seeking information is subjected to what amounts to advertising for charter schools.

I am not against charters in principle, per se. However, I am absolutely FOR strong neighborhood schools where ever they can possibly be achieved. These key comparative data should be held and offered by OSSE and OSSE only. They should be made available in a neutral internet environment — not on the website of the advocacy organization for the competitor to DCPS.

Thanks again for this opportunity to comment. Please feel free to contact me with any questions.

Member, Headstart Parent Policy Council Chair, ANC2F Education Committee VP, Garrison PTA



#### NEW LEADERS PUBLIC COMMENTS OSSE ESEA FLEXIBILITY APPLICATION DRAFT February 14, 2012

New Leaders would like to thank the District of Columbia Office of the State Superintendent (OSSE) for the opportunity to provide comments on OSSE's ESEA Flexibility application to the U.S. Department of Education (ED).

ED's offer of flexibility under the Elementary and Secondary Education Act (ESEA) provides the chance to align critical systems – standards, assessments, school accountability, and educator evaluation – with raised expectations for all students. And, by implementing good processes of engagement in the design of new systems, you can bring in critical expertise and build confidence in a new way of measuring and supporting student growth.

New Leaders' goal is to provide recommendations that will strengthen your request, focused primarily on Principle 3.Please note that these recommendations are not intended to be comprehensive. Instead, they focus on the principalship as part of a broader coherent and aligned system of accountability and support that improves teacher and principal effectiveness and increases student success.

Recommendations always come from a particular set of beliefs. We have three:

- 1. Principals matter. A large body of research backs up the idea that improving principal effectiveness is central to improving student achievement. The principal's impact is significant because of the leadership actions principals take to create the school-wide conditions that support student learning especially those that directly influence teacher effectiveness, including hiring, professional development, evaluation, and retention or dismissal. As you develop a theory of action and a set of strategies that flow from it, we believe it is critical to include principal effectiveness policy in your thinking. This will necessarily include actions to change expectations for principals and the standards and expected outcomes of principal preparation programs.
- 2. Alignment matters. Academic standards, school accountability, teacher effectiveness policy, and principal effectiveness policy can work in tandem or at cross-purposes. As you develop your plan, we encourage you to look at these systems together. Having a sound theory of action connecting strategies to expected outcomes is essential to ensuring that they are mutually reinforcing. The flexibility application should be written through a collaboration across offices.
- 3. Implementation matters. As you pay close attention to the design of your systems for educator effectiveness, make sure to focus on creating guidelines and state investments that will support high-quality implementation across districts. Given the amount of time available, make sure to include sufficient time for implementation and build in mechanisms for continuous improvement as you learn from implementation.

#### PRINCIPLE 1: COLLEGE- AND CAREER-READY EXPECTATIONS FOR ALL STUDENTS

New Leaders applauds OSSE's proposed work to support teachers. We would recommend that similar support systems be provided to principals. For example, among other things, we suggest that you communicate (1) how you will prepare and support principals to provide strong, supportive instructional leadership focused on career and college readiness; and (2) how you will work with principal preparation

programs to ensure that they prepare principals to provide strong, supportive instructional leadership based on rigorous academic standards.

Strong instructional leadership is essential to helping schools transition to new standards. With respect to #1 above, make clear and consistent connections between "strong, supportive instructional leadership" as described here and the "instructional leadership" standard that is part of your principal evaluation system. Specifically, we suggest including the following:

- A description of instructional leadership that includes principals' being effective at conducting
  rigorous teacher evaluations, giving frequent and high-quality feedback, using data to inform
  instruction, creating robust professional learning structures at the school level, and supporting
  backwards planning of units and lessons based on rigorous academic standards.
- A description of the high-quality training you will provide for principal managers<sup>1</sup> to ensure their deep knowledge of the state's adopted academic standards and to ensure that they have a shared understanding of its connection to the instructional leadership practices expected in principal performance standards.
- A description of how new standards for teacher effectiveness will incorporate the rigor and expectations of high academic standards, and how principals will receive training on observing for and providing feedback around this new level of rigor.
- Any progress the state has made or is planning to make on actions that will support instructional leadership such as: new interventions to support the lowest performing students, data systems that can support data-driven instruction, professional development to help school leaders and principal managers understand the implications of new standards for classroom practice, trainings on new assessments, support for curriculum realignment, development of instructional modules, opportunities for vertical alignment of curriculum, and professional learning opportunities for school leaders and their managers focused on understanding what college and career readiness means.

#### PRINCIPLE 2: STATE-DEVELOPED DIFFERENTIATED RECOGNITION, ACCOUNTABILITY, AND SUPPORT

New Leaders supports OSSE's proposal of an AMO that includes attainment and growth and would recommend including another assessment measure – gap closing – as part of the AMO in addition to the non-assessment measures already specified in the application. To achieve the ultimate goal of raising achievement for all students and specifically accelerating the learning growth of historically high-need subgroups, AMOs need three kinds of student outcome measures (none of which is solely sufficient):

- 1. Attainment, or reaching a designated goal: As part of a broader set of measures, attainment is critical to setting a high expectation of what is possible for students. But, as with the current federal accountability system, attainment can create perverse incentives for principals (e.g., encouraging them to focus on students closest to the target at the expense of lower-performing students; or encouraging them to leave very low-performing schools for fear of sanctions).
- 2. Growth for individual students, or making progress toward a goal: Value-added growth models in particular put the focus on improving the performance of all students in a school from their starting point toward an ambitious goal. This includes students who have already reached proficiency and should be challenged to attain even higher standards of excellence.
- 3. Gap closing, or making faster progress toward a goal for lower-performing students: Gap closing is at the core of our work and, we believe, reflects the core mission of public education to provide opportunity for all students. A system could address this by, as one example,

<sup>&</sup>lt;sup>1</sup> Throughout this document we use the term "principal managers" to refer to the individuals who supervise principals. They are traditionally Superintendents and Assistant Superintendents, but their titles vary from place to place.

awarding points to schools for moving low-performing subgroups by certain percentages and subtracting points if the scores of all students decrease.

Given that among the nation's major urban school systems, D.C. has the largest achievement gap between black and white students as well as the largest achievement gap between white and Hispanic students, we view the inclusion of gap closing as a particularly critical component of AMO for OSSE.

#### PRINCIPLE 3: SUPPORTING EFFECTIVE INSTRUCTION AND LEADERSHIP

We applaud OSSE for using the full flexibility timeline to ensure proper implementation of its evaluation systems. Well-designed evaluation systems will require changes in other systems of support for principals, including but not limited to the job description and caseload for principal managers, professional development and coaching systems, and placement and compensation systems; and it provides for an adequate amount of time for system learning and improvements based on that learning.

OSSE's flexibility application shows its clear desire to ensure effective implementation of teacher and principal evaluation systems by dedicating staff and discretionary grant funding to providing necessary guidance and technical assistance to LEAs. Given the importance of investing in implementation, we urge OSSE to review the capacity needed both at the state and local levels to implement the evaluation systems effectively and recommend OSSE propose dedicating more resources—both staff and funding—to providing the technical assistance necessary for successful evaluation system implementation.

Similarly, we would recommend OSSE show even deeper investment in specific areas of implementation such as training for evaluators. There are substantial training needs associated with developing a strong principal evaluation system. These should include norming activities, designing robust examples of evidence, and providing guidance and skills on student outcomes goal setting. We also recommend that OSSE identify funding for professional development as well.

Finally, we recommend that OSSE put in place a monitoring and learning plan for its evaluation systems as a basis for continuous improvement. Two of our recommendations for the design of the principal evaluation system are to require a long-range evaluation of the system and to include stakeholders in the process of learning from implementation. We specifically recommend that the monitoring and learning plan include the following:

- Requiring LEAs to report on principal evaluation ratings (overall and broken down by components), so that you can compare ratings to other available data.
- Auditing LEAs whose systems produce principal evaluation results that do not match student outcome results. Audit teams should include current practitioners in order to maintain a focus on results rather than compliance.
- Creating opportunities (e.g., conferences, webinars) for all LEAs to share promising practices and implementation challenges, particularly while they are in the pilot phase.

New Leaders appreciates the opportunity to provide comments on OSSE's ESEA Flexibility Request. Should you have any questions or want more information, please feel free to contact Jackie Gran, Chief Policy and Partnerships Officer, by email at <a href="mailto:jgran@newleaders.org">jgran@newleaders.org</a> or by phone at 646-792-1070. For all of New Leaders' recommendations for preparing ESEA Flexibility requests, please see our paper, Driving Alignment and Implementation: The Role of the Principalship in ESEA Flexibility (Version 1.0) (<a href="http://www.newleaders.org/wp-content/uploads/2011/12/2011.12.21.ESEA-Guidance.v2.pdf">http://www.newleaders.org/wp-content/uploads/2011/12/2011.12.21.ESEA-Guidance.v2.pdf</a>).



February 15, 2012

Dear Superintendent Mahaley and the Office of the State Superintendent of Education:

On behalf of New Community for Children (NCFC), a non-profit organization located in Ward 6 (previously Ward 2) that receives 21<sup>st</sup> Century Learning Center funding, we urge you to not apply for the ESEA Optional 11<sup>th</sup> Waiver.

Founded in 1988, New Community for Children provides children and youth with learning experiences that build up their academic, social, and creative skills. We believe that excellent educational opportunities are the key to helping families break out of the poverty cycle. We offer creative hands-on learning in our after school and summer programs, and advocate for healthy families and challenging schools to support that goal. NCFC's parents, staff, and board members are grateful for all the 21<sup>st</sup> Century Learning Center funding has enabled us to accomplish.

Our organization is in agreement with DCAYA's position against OSSE's decision to apply for ESEA Optional 11<sup>th</sup> Waiver:

DCAYA recognizes the intent behind the decision to apply for the ESEA Optional 11th Waiver. However we remain significantly concerned that lack of specificity or clarity inherent to the 11th Waiver will result in the divestment of systems and services provided via the 21st CCLC model (which are critical to closing the achievement gap and meeting the holistic needs of District youth) and instead be used as a loosely monitored 'slush fund' to meet non-academic needs in individual LEAs. DCAYA and member organizations first asks that OSSE NOT apply for the Optional 11th Waiver. If however, OSSE should check the box for the 11th Waiver, we would advocate for the inclusion of the following language to provide clarity, guidance and oversight on the use of these funds.

LANGUAGE FOR WAIVER: A Priority School that is currently receiving or is awarded a 21st CCLC grant may submit an amendment to their original grant application to use a limited percentage of their 21st CCLC funds (10%) during the school day. The remaining 90% of 21st CCLC funds must be applied to extended learning time in accordance with the guidance provided by the SEA and based on a comprehensive needs assessment. This amendment must be approved by the SEA. The extended learning time model must include a competitive granting process that priorities school-community partnerships, engaged/hands on learning strategies, family engagement, prepared staff, intentional programming, student participation and access, and ongoing assessment and improvement.

The 21st Century Learning Center funding is vital as it serves as a resource for after school funding and provides a lifeline to our NCFC community in the Shaw/Howard area.

Sincerely,

Board of Directors

THE THEE MY COMMISSION OF THE

Advocacy Committee: Reverend Jim Dickerson (Ward 1), Nadine Duplessy Kearns –NCFC Executive Director (Ward 4), Shiv Newaldass (Ward 6), Margarita Ortiz – Committee Chair (Ward 6), and Nicole Pierre (Ward 4)


Parent Committee: Chair Arayna Randall (Parent of child attending NCFC)

#### **PROPOSED**

A PROPOSAL TO: Office of the State Superintendent of Education, OSSE

NCLB FLEXIBILITY WAIVER

APPLICATION (2012)





## **ESEA Flexibility Request**

#### Office of the State Superintendent of Education



Page 143

### D.C. Progress in Education



### Progress is being made...

- National leader in education
  - Pre-K enrollment of 3 and 4 year olds
  - School breakfast participation
  - Alignment of DC CAS with common core state standards
- Moving toward release from High Risk status
  - Addressed 349 findings, "0" open items
- Improvements in compliance with IDEA
  - Released from Blackman of Blackman-Jones consent decree
  - Improved timeliness on key compliance indicators
  - Met 100% of the 34 court ordered transportation metrics

#### **D.C. Education Context**



### ... There is still room for improvement

- 78,469 students in 54 LEAs
  - 41% attend Public Charter Schools
  - 77% African American, 15% Hispanic
  - 72% low-income
- Proficiency based on 2011 DC CAS
  - 45% in English/Language Arts
  - 47% in Math
- NAEP Science results
  - 8% of students proficient
- Graduation Rate
  - 58% of students graduate in 4 years

### Challenges with the Status Quo



# Under NCLB the District faces the following challenges:

- In 2012, state level targets increase to 83% proficient and will increase the number of schools identified as "failing"
- By 2014, almost all schools taking DC CAS will be identified as "failing"
- Science and composition are not included in accountability, thus stifling college-and-career readiness
- Continuation of "one size fits all" interventions
- Limited support for "failing" schools
- Schools not rewarded for growth
- Lack of flexibility in the use of Title I funds

### **ED Expectations for States**



### 3 Principles

- Transition students, teachers, and schools to a system aligned to college and career ready standards for all students
- 2. Develop differentiated accountability systems
- 3. Undertake reforms to support effective classroom instruction and school leadership

### D.C. ESEA Flexibility Waiver



### Principle 1

## Transitioning to College-and Career-Ready Standards and Assessment

- In June 2010, DC SBOE adopted Common Core State Standards (CCSS)
- By 2013, DC CAS will be fully aligned to CCSS
- Expand PD for educators to support transition
- Race to the Top (RTTT) participation adds resources for schools
  - Example: Professional learning communities and exemplar teaching lessons

### D.C. ESEA Flexibility Waiver



### Principle 2

## Developing Systems of Differentiated Recognition, Accountability and Support

- New State and school targets
- School effectiveness based on performance, student growth, and other indicators
- 5 school classifications
- Differentiated interventions and supports by school
- DC OSSE cross-functional team to coordinate state level services

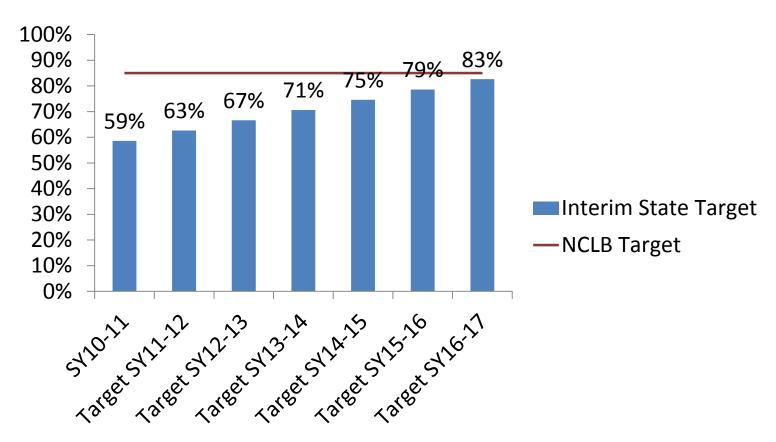


### **New State and School Targets**

- State targets increase each year 4.5%
- By 2017, students proficient statewide
  - 73% proficient in English/Language Arts
  - 74% proficient in Mathematics
- School level targets are individualized with each school expected to reduce by half the number of non-proficient students by 2017



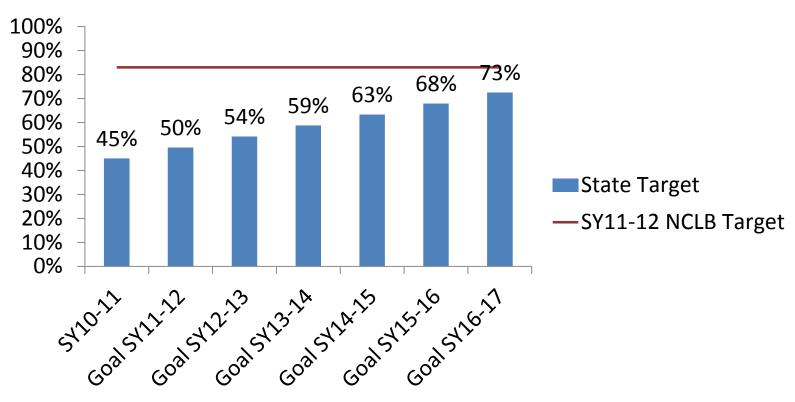
### **Graduation State Target**



4% Annual Growth
At least 202 additional students statewide graduates a year
At least 8 additional students graduating per year pershigh school



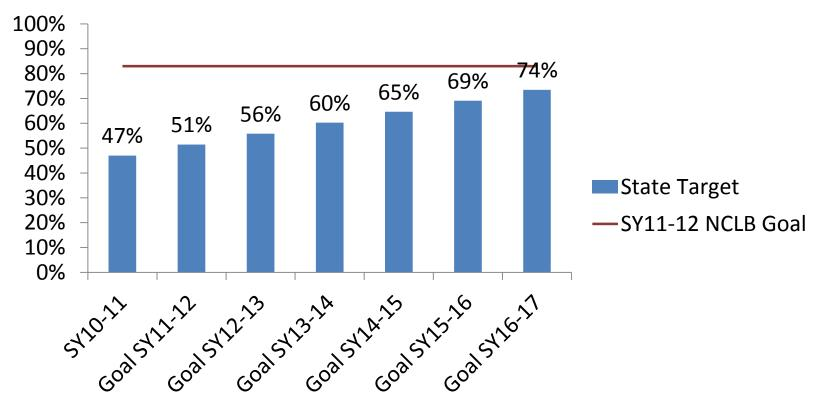
### **English/Language Arts State Target**



4.5% Annual Growth
At least 1450 additional students proficient statewide per year
At least 8 additional students proficient per year per \$200 before the statewide per year \$200 before the year \$200 before



### **Mathematics State Target**



4.5% Annual Growth
At least 1450 additional students proficient statewide per year
At least 8 additional students proficient per year per 5chool



### Sample School Target

Goal: Reduce by half the number of non-proficient students

	2010-11	2016-17	Expected Change (Annual Change)
Asian/Pacific Islanders	72%	86%	14 % (3%)
Black/Non-Hispanic	41%	71%	29 % (6%)
Hispanic	47%	73%	29% (5%)
White	88%	94%	6% (1%)
Special Education	16%	58%	42% (8%)
Lep/Nep	25%	62%	37% (7%)
Econ. Disadvantaged	38%	69%	31% (6%)
All Students	45%	73%	28% (5%)



### **Accountability Index**

- Use of multiple measures to determine school effectiveness
  - Proficiency
  - Growth
  - Graduation Rates
  - DC CAS Participation



#### **School Classifications: 5 Distinct Categories**

- Index Score on 100 point scale
- Incentivize performance based on proficiency, growth, and subgroups

Category	From	То
Reward (federal requirement – high performing, high progress)	80	100+
Rising	45	79
Developing	26	44
Priority (federal requirement – lowest performing)	0	25
Focus (federal requirement - schools with substantial achievement gaps)	0	100+



#### **Snapshot of School Classifications**

Category	From	То	# of Schools	# of Title I Schools	% of All Schools	% of Title I Schools
Reward	80	100+	17	7	9%	4%
Rising	45	79	67	56	36%	35%
Developing	26	44	49	48	26%	30%
Priority	0	25	25	23	13%	14%
Focus	0	100+				
			30	26	16%	16%
Total			188	170	100%	100%



#### **Reward School Identification**

#### Highest-performing schools

Schools will be ranked based on their overall school index.

#### High-progress schools

 Schools will be ranked based on improvement in overall school index from year to year, beginning in June 2012 when DC CAS results are available. These will be based on individual school target index scores.

#### Incentives

- Red Ribbon School of Excellence
- Financial Rewards if a Title I school



#### **Meet At Least 1 = Focus School**

- Statewide Achievement Gaps: Has a subgroup that performs substantially lower than the state average on any subject <u>or</u>
- Within-School Achievement Gaps: Has a subgroup that performs substantially lower than the highest-performing subgroup within the school on any subject <u>or</u>
- Participation Rate for subgroup is lower than 95 percent for two consecutive years



#### All 3 for 2 consecutive years = Exit Focus School

- State-wide Achievement Gap Reduces the achievement gap for all subgroups to below 20 for one or more years <u>and</u>
- Within-school Achievement Gap Reduces the within-school achievement gap for all subgroups to below 1.5 for two or more years <u>and</u>
- Participation Rate Exceeds 95 percent participation for the subgroup leading to the initial identification



#### **Meet At Least 1 = Priority School**

- Graduation Rate of 60 percent or less for two consecutive years or more <u>or</u>
- Index Score is 25 or less for the all students subgroup or
- Participation Rate lower than 95 percent in the "all students" group for two consecutive years <u>or</u>
- Receiving Federal SIG funds for school turnaround



#### All 3 for 3 out of 5 Years = Exit Priority School

- Index Score is greater than 25 for the all students subgroup <u>and</u>
- Graduation Rate is greater than 60 percent and
- Participation Rate exceeds 95 percent for the "all students" subgroup

# **Principle 2: Accountability**



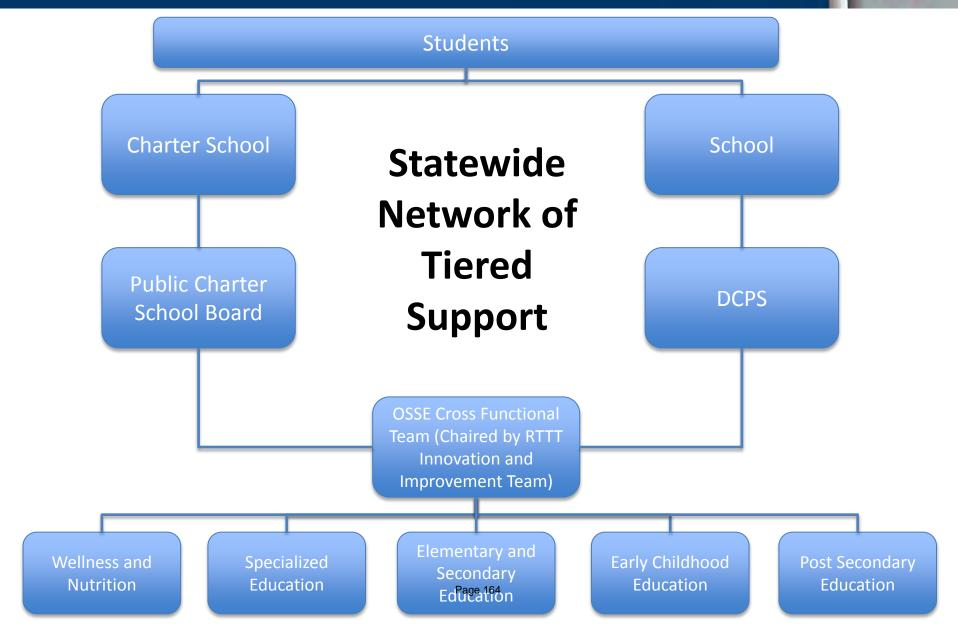
# **Statewide Network of Tiered Support**

OSSE, DCPS, PCSB will work in partnership to reward and support schools

- ✓ Maximize resources
- ✓ Minimize burden

# Principle 2: Accountability





# **Principle 2: Accountability**



## Meaningful Consequences for Focus and Priority Schools

Year	DCPS and PCSB Role	DC OSSE Role
1	Develop and implement plan	Review and make recommendations
2	Adjust plan as needed	Review and make recommendations
3	Implement plan approved by OSSE	Approve and proscribe use of funds
4	Consider school closure or alternative governance	Recommend for closure or alternative governance

# D.C. ESEA Flexibility Waiver



# Principle 3

#### **Evaluating and Supporting Teacher and Leader Effectiveness**

- Development of statewide guidelines
- Input from teachers and principals
- Performance based on multiple measures
- Results used to provide feedback to improve instruction

# **Principle 3: Teacher and Leader Effectiveness**



# Much of the work is already underway...

 Race to the Top (RTTT) alignment with ESEA Flexibility Waiver

 30 out of 54 LEAs serving 90% of students are implementing evaluation systems this year

# **Principle 3: Teacher and Leader Effectiveness**



## ...Still work to be done

 Title I LEAs will be required to implement teacher and leader evaluation systems

 Must include student growth for tested and untested grades and subjects

# D.C. ESEA Flexibility Waiver



# **Benefits of ESEA Waiver**

- Relief from 2013-2014 timeline for achieving 100%
  - Reset goals that are ambitious and achievable
- LEA and school improvement and accountability requirements
  - Rewards schools for significant student growth
  - Move away from over-identifying schools as "failing" and prescribing "one size fits all" interventions
- Tailored use of federal funds to meet LEA, school, and student needs

# **ESEA Waiver Benefits**



# What Does This Mean For Parents & Community?

 One stop shop to obtain information on school effectiveness based on uniform system for all schools

 Needs of students and schools are individualized based on performance

# **Next Steps**



# **Waiver Application Timeline**

- Submit revised waiver application to ED by June 1, 2012
- If approved:
  - apply new accountability system beginning with 2012
     DC CAS data
  - Work closely with DCPS and PCSB to implement new structure
  - Continue community and parent outreach to inform change in accountability structure

# **Thank You**



# On behalf of D.C., OSSE welcomes the opportunity offered by ED to

"show growth with every child, every year, toward the 2020 goal that the U.S. once again leads the world in the proportion of college graduates."

# **Contact Information:**



# Dr. Kayleen Irizarry

Assistant Superintendent
Division of Elementary and Secondary Education

Office of the State Superintendent of Education (OSSE)
Government of the District of Columbia
810 First Street, NE, 5<sup>th</sup> Floor
Washington, DC 20002

Contact Email: <u>kayleen.irizarry@dc.gov</u>

Contact Phone: (202) 741-0258

# Listening Session on ESEA Flexibility Waiver Application

May 29, 2012

OSSE- 9th floor

	on and an analysis of the state													Name
	60	State Court	1907 JSS1	Dir. of Datay Acct.	Asst Supt KIZ	Deputy Symetrated	9	63	no het	63	004	pir.Acct	dit Shabist	Title/Position
1	FOCUS	8x8		Capital City RES	3880	OSSE	two Rives	Fores	Caplity	AppleTree	DCPS	KIPP	2023	Organization
		versem.evans@dc.gor	consume, day rede gow	rureamer & apes. ora			imath @ hunivarpa of				colin-taylor @ de so	irene. holtzmane kippdcog	PERRIVIERDE DELON	Email/Phone

# ESEA Waiver Update: An Invitation to Discuss Flexibility and its Impact on Education in the District of Columbia

May 29, 2012

OSSE- 3rd floor

111	P	po		Maria	0	20	DC SIBC	Dic +	40	Data	Title/Position
DC Yuilly Thist	Prinipl	Had of School	(	Marraging Dip.	Director	1000 DIRECTOR	DC SIBOE/Ward 2/	Dir Acadumthor/listy	UP Development	Inti Director	ition
May(EO	Arts & Tech	ATA	08F	Ciscy Charez	3550	0555	State Board of Ed	Capital City RCS	Eagle Occademy PCS	Sectoreren/ Maya Angelon Schools	Organization
manter 1967 Eyahar Com	Charston 2 dcata - 08g / 202 398, 681	(	mmclured death org	C	robin. And to To gar	+anara · YCavis POC. OUV Page	Mary, Lord @ ds. gov	myeamer cossis	mmarnine 2 ( cogleacadury pcs. org	a rodrigue 20 sectorerer ing	Email/Phone

From: Robert Cane [rcane@focusdc.org]
Sent: Tuesday, May 29, 2012 2:07 PM

**To:** Mahaley, Hosanna (OSSE) **Cc:** Irizarry, Kayleen (OSSE)

**Subject:** FOCUS Comments on Latest ESEA Waiver Draft

Hosanna --

Thanks for the chance to comment on this. I set out below our main objections and, given more time, can give you page by page comments. Some of the schools and the PCSB likely have additional objections.

You'll see that we think there's a lot very seriously wrong with the draft and cannot support it as is. In fact, if these problems aren't eliminated before submission to DOE we'll have to actively oppose the waiver application.

Happy to discuss at your convenience.

#### Robert

- OSSE should not turn in its waiver application until it has had time to absorb all of the written and oral comments it's getting today and change the draft accordingly (I don't believe that DOE required its submission this week). Presumably OSSE is not asking for comments and holding today's meetings for show.
- · OSSE is correct to acknowledge that it is PCSB, not OSSE, that has primary authority to ensure charter school accountability with ESEA. However, OSSE should limit its monitoring to the PCSB and not monitor the charter schools, either alone or in conjunction with PCSB, at least during the first two years of Priority/Focus status. If PCSB chooses to delegate to OSSE its compliance oversight authority beginning in the third year OSSE may take over this function. OSSE should eliminate from the draft any reference to OSSE compliance authority over charters in years one and two, including control over 20% of Title I funds.
- · OSSE may not designate the PCSB as the charter school LEA (read: school system) for purposes of ESEA. This would require an amendment to the D.C. School Reform Act of 1995, which we would not support.
- · OSSE should not seek to impose its will on schools that fail to make all of their AMO's. As we know from long experience with AYP, all schools will sooner or later fail with at least one subgroup. As currently written the draft sets out a scheme that is likely to be just as irrational and onerous as what it seeks to replace. What's more, this is a completely new addition to the draft and effectively extends OSSE oversight and control to a large percentage of charter schools. PCSB is responsible for charter school accountability for all schools that are not Priority or Focus schools, not OSSE.

- As OSSE recognizes in the draft, PCSB has an excellent system for determining which schools are doing well and which aren't and has the tools and the will to deal with the latter. OSSE should therefore not include any standards or interventions in the draft that go beyond the minimum required by DOE, instead leaving it up to PCSB to take action against low-performing schools. OSSE should remember that, in per capita terms, PCSB has an excellent record on school closure. It also would be well to remember that D.C. has closed 30% of all charters that have been opened since 1996, and all of these were performing in the bottom quartile academically.
- · OSSE mentions charter school autonomy over personnel practices and decisions but then completely tramples on their autonomy in the draft. DOE requires that student growth be a "significant" factor in teacher evaluation but does not require that "significant" be defined as 50% overall or 30% on the DC CAS. OSSE should revise this standard to take into account the flexibility given to charter schools by our charter school law. OSSE also should revise the draft to take into account that the DOE has recognized PCSB as a high-quality authorizer and under DOE guidelines it should be given significant flexibility from state rules with regard to evaluation policies, which need only meet federal guidelines.
- · PCSB, not OSSE, should monitor the schools for compliance with the requirement to implement staff evaluation systems.
- OSSE has no authority to require schools to submit individual teacher and leader ratings and we would advise schools not to do so.

Robert Cane
Executive Director
Friends of Choice in Urban Schools (FOCUS)
1436 U St. N.W. #204, Washington DC 20009

202/387-0405 www.focusdc.org

#### PCSB Comments to ESEA Draft Waiver Proposal of May 24.

#### Draft – in process – May 29, 2012

**Summary:** PCSB has some significant concerns with the draft waiver submission dated May 24, 2012. We appreciate the opportunity to express these concerns, and respectfully ask that we have the opportunity to work collaboratively to address them. We note that this version contains many significant changes to the original, and therefore believe that sufficient time needs to be made to allow key stakeholders to work with OSSE to have their issues addressed. The June 1, 2012 target submission date is likely too early to allow for such a collaborative process and as such we request that the deadline be extended to allow for sufficient time for our, and others' concerns, to be meaningfully addressed.

#### 1. Significant Concerns

- a. Expansion of OSSE oversight to any school that does not meet an AMO (non "Priority" and non- "Focus" schools). We strongly object to the new language inserted at pages 96 and 97 and request that this revert back to the original submission. Similar language changes to comport with this on pages 99 and 101 and 102. There should be no consequences other than those developed by PCSB for schools that fail to meet a specific AMO. Specified consequences, reservation of Title I funds, enhanced OSSE oversight and monitoring, and other measures should be reserved exclusively for priority and Focus schools
- b. The entire section 3 around teacher-leader evaluation is fundamentally flawed. It lays out a structure of State standards along with the need to secure a waiver from such standards should schools desire. It fails to mention that PCSB has been identified by the Department of Education as a high quality authorizer that meets the CSP assurances from 2010. Given this, Title I charter schools in DC are not required to seek waivers from the state, nor are they required to adhere to state guidelines. They are only required to have evaluation systems that comply with the ESEA Waiver standards, the determination of which must be made by PCSB. We recommend that this section be rewritten to reflect this.
- c. **PCSB** as the LEA. PCSB does not act as an LEA and is in no way an LEA. We recommend that In all places remove "acting as the LEA for charter schools for accountability purposes" and substitute "which, as the charter school authorizer, is primarily responsible for ESEA accountability"
- d. **AMO** and **Priority / Focus Calculation.** The process for determining AMOs is still unclear (Pages 63-65). We need to understand it better, and we suggest that it needs to be better explained in the waiver. We also need to understand which schools, as things stand now, would be designated Priority and Focus schools each year as the AMOs become more strict

- e. All turnaround principles simultaneously. We do not consider it to always be best practice that <u>all</u> interventions along the seven categories be implemented in all cases. Nor do we believe that in all cases it is most effective that every intervention be implemented simultaneously. Therefore please remove any language implying that schools will be required to implement interventions along **all** seven turnaround principals. (For example, page 75, "To ensure effective implementation of strategies addressing all seven turnaround principles..." and "...that includes the concurrent implementation of all interventions.", and "although all interventions will be implemented concurrently in priority schools...".)
- f. Language that contradicts the idea that PCSB has sole responsibility for developing and overseeing interventions in the first two years. We appreciate that the document makes this clear. However, there are many areas in the document where this principle is contradicted and that need to be re-worded so that the document does not contradict itself. What follows is an incomplete list.
  - i. Page 79: "Priority schools that are identified as not meeting the needs of students with disabilities will be required to implement a plan that addresses, at a minimum, the following:"
    - Recommend changing this to "Consistent with our description of improvement plans and interventions for priority schools, priority schools that are identified as not meeting the needs of students with disabilities will be required to implement an improvement plan that addresses these deficiencies."
  - ii. Page 81: "Schools identified by the DC OSSE as priority schools will have no less than half a year and no more than one year to plan for implementation of selected models"
    - Recommend changing to, "A school that has selected one of these four models will work with PCSB to plan for and implement the model in the timeframes required by the SIG program"
  - iii. Page 81: "To assist that school and LEA in development of the plan, a school-level needs assessment or quality school review will be doncuted in each priority scool by a visiting review team that includes staff from the DC OSSE ... or the PCSB... Improvement plans for priority schools must incorporate a turnaround plan that includes strategies and interventions addressing all seven turnaround principles."
    - 1. Recommend removing this entire passage.
  - iv. Page 81: "Upon submission of the LEA turnaround plan and performance targets for each priority school, the DC OSSE will review and make recommendations as needed, and approve the use of the LEA's and/or school's Title I funds based on the ... ... ..."

- OSSE cannot deny the use of Title I funds during the first two years as
  this would effectively take control of the accountability process from
  PCSB. Recommend eliminating the entire paragraph beginning after
  "and make recommendations as needed."
- v. Page 81: "To ensure that the DC OSSE can provide effective guidance and support to LEAs and schools, each turnaround plan will include mid-year and annual performance targets set by ...PCSB ... across four areas: academic achievement, school climate, community, and parent involvement, and resource management"
  - 1. This is overly intrusive and dictates the measures to be used by PCSB.

    OSSE's concern during the first two years should be academic
    achievement, not the means by which to achieve it. Suggest re-writing
    to read "To ensure that the DC OSSE can provide effective guidance and
    support to LEAs and schools, OSSE will monitor academic results as well
    as periodic reports from PCSB as to the progress of the schools." Also,
    remove all references to "mid-year" reports.
- vi. Page 84: "...DC OSSE will require all newlay identified priority schools to psend at least half of one school year planning for the implementation of meaningful interventions that meet the turnaround principles"
  - 1. Remove this sentence as it conflicts with PCSB's oversight over the planning and implementation.
- vii. Page 90: Similar to comments above for "priority schools" the entire first three paragraphs of page 90 should be re-written to reflect PCSB's primary role in developing and overseeing improvement plans.
- viii. Page 95. The table indicates low autonomy and very high SEA engagement.
- g. Clarify the language at page 82 stating that DCPS and PCSB have the primary responsibility of developing and implementing a turnaround plan during the first two years. Specifically, OSSE's approval role only kicks in after two years of a school not meeting its target. If a school is meeting its target for the first two years, there is no reason OSSE should suddenly get approval rights in year 3 (the final year of the plan before the school exits). We believe that this is OSSE's intention but would appreciate it being made clearer.
- h. Percentage of Priority and Focus schools. We believe that the number of schools labeled as Priority and Focus should be capped at 5% and 10% of schools, respectively.
- i. Focus Schools have a safety valve for a time when there are few schools with subgroups that are performing well below state averages. Rather than change the standard, if there is a point where there are few schools that have a subgroup performing more than 20 points below the state average for that subgroup, then instead draw from the lowest-performing schools for "all students" to fill out the 10%

"focus" school list.

- j. Focus Schools. We need to consider whether school closure is the right option after four years. A high-performing school with low-performing subgroups in many a cases may need intervention, not closure. We do not think we should box ourselves into a single solution for these schools.
- k. Alternative Schools. We are concerned that schools serving demonstrably alternative populations (high percentages of SPED, ELL, adjudicated, chronically truant, expelled, homeless, foster) will be consistently designated as Priority and be recommended for closure. This is a result nobody wants. Recommend that at the bottom of page 64, rewrite:
  - "... Since it is critically important to recognize growth in special needs students, the District of Columbia will investigate the process of creating a growth measure to use with alternative assessments."

To

"... Since it is critically important to recognize growth in special needs students, as well as students in alternative schools with very high percentages of special education, ELL, homeless, foster, and adjudicated youth, as well as youth with history of expulsion and chronic truancy, the District of Columbia will investigate the process of creating an appropriate AMO methodology for use with such schools, as well as a growth measure to use with alternative assessments."

#### 2. Other Issues

- Page 53: remove reference to OSSE developing and implementing teacher-leader evaluation systems.
- b. Page 53 on the organization chart we would appreciate if OSSE would use a dotted rather than a solid line connecting PCSB and OSSE to reflect PCSB's status as an autonomous governmental body.
- c. Top of page 59 one of the dates is out of sequence.
- d. Last line of page 66 "two **consecutive** years"; top of 67 add **"for two consecutive years"** after "95 percent for subgroups"
- e. Bottom of page 75 remove "oversee" before the word "monitor"
- f. Page 75, second paragraph. The description of the web-based tool should be softened to provide more latitude to PCSB and references to the CFT "continuous planning, implementation, monitoring, and course adjustment" is incompatible with PCSB's principal role in developing and overseeing the intervention
- g. Page 76. The paragraph just under **"Effective use of time"** should be rewritten to be the same as the paragraphs under the other 6 strategies. E.g. "The CFT will monitor the

- effective implementation of strategies by the DCPS and PCSB to improve the effective use of time, which may include:". We include this as an "other issue" as we assume this was a typographical error.
- h. Page 77, middle, change "is necessary to" to "would". So "Where the CFT... determines that implementation of extended learning opportunities would help in improving student achievement..."
- i. Page 80, remove the word "turnaround" from "may also select one of the four SIG turnaround models" (only one of the SIG models are turnaround)
- j. Where "proscribe" is used, instead use "prescribe"
- k. **State Takeover.** Remove the various places where the waiver states "This aligns with an SEAs authority for state takeover in ESEA Section 1116(b)(8)(B)(iv)".
- I. Page 89: remove the last clause on the page indicating that schools have requested that DC OSSE have a stronger oversight role.

# ATTACHMENT 4





#### District of Columbia State Board of Education DCSBOE

#### District of Columbia State Board of Education DCSBOE

#### SR10-05 Resolution

The Members of the D.C. State Board of Education Present the Following Resolution

To Approve the English Language Arts and Mathematics Common Core State Standards in the District of Columbia

WHEREAS, DC Code § 38-2652(a)(2) requires the State Board of Education to approve state academic standards, following a recommendation by the State Superintendent of Education, ensuring that the standards recommended by the State Superintendent of Education:

- (A) Specify what children are expected to know and be able to do;
- (B) Contain coherent and rigorous content;
- (C) Encourage the teaching of advanced skills; and
- (D) Are updated on a regular basis;

WHEREAS, the State Superintendent has recommended that the State Board of Education take approval action on the Common Core State Standards; and

WHEREAS, the Common Core standards were designed by national content experts in consultation with teachers, professors, and other experts to create an aligned system from kindergarten through grade 12 to better ensure students have the knowledge and skills for college and career readiness; and

WHEREAS, the Common Core standards will lead to the development of a new assessment system, aligned with the standards, that accurately measure higher-order thinking skills; and

WHEREAS, the State Board of Education received public comment on the Common Core Standards through public hearings and the Office State Superintendent of Education (OSSE) posted the proposed standards on its website; and

WHEREAS, the State Board of Education recognizes that the Common Core Standards are rigorous, internationally benchmarked, evidence based, college and career ready standards; the State Board of Education and OSSE will also engage in conversations and consider whether to add additional English language arts and mathematics standards, provided they do not exceed fifteen (15) percent of the total number of standards; and

WHEREAS, OSSE and the State Board of Education will convene a stakeholders to engage them in implementing the English language arts and mathematics Common Core State Standards and related tools, including aligned new assessments; and

> 441 4th Street, Suite 723N Washington, DC 20001 202.741.0888

www.sboe.dc.gov

WHEREAS, OSSE, in conjunction with local education agencies in the District, will develop an implementation plan in the 2010-2011 school year, with full implementation of the Common Core Standards no later than 2014-2015.

**BE IT RESOLVED**, that the State Board of Education approves the Common Core State Standards in English language arts and mathematics per the recommendation of the State Superintendent of Education.

Attest

Date adopted

Page 186

# ATTACHMENT 5-N/A

# ATTACHMENT 6

#### MEMORANDUM OF UNDERSTANDING

For

Race To The Top - Comprehensive Assessment Systems Grant

## PARTNERSHIP FOR ASSESSMENT OF READINESS FOR COLLEGE AND CAREERS MEMBERS

#### JUNE 3. 2010

#### I. Parties

This Memorandum of Understanding ("MOU") is made and effective as of this day of June 2010, (the "Effective Date") by and between the District of Columbia and all other member states of the Partnership For Assessment of Readiness for College and Careers ("Consortium" or "PARCC") who have also executed this MOU.

#### II. Scope of MOU

This MOU constitutes an understanding between the Consortium member states to participate in the Consortium. This document describes the purpose and goals of the Consortium, presents its background, explains its organizational and governance structure, and defines the terms, responsibilities and benefits of participation in the Consortium.

#### III. Background - Comprehensive Assessment Systems Grant

On April 9, 2010, the Department of Education ("ED") announced its intent to provide grant funding to consortia of States for two grant categories under the Race to the Top Fund Assessment Program: (a) Comprehensive Assessment Systems grants, and (b) High School Course Assessment grants. 75 Fed. Reg. 18171 (April 9, 2010) ("Notice").

The Comprehensive Assessment Systems grant will support the development of new assessment systems that measure student knowledge and skills against a common set of college- and career-ready standards in mathematics and English language arts in a way that covers the full range of those standards, elicits complex student demonstrations or applications of knowledge and skills as appropriate, and provides an accurate measure of student achievement across the full performance continuum and an accurate measure of student growth over a full academic year or course.

#### IV. Purpose and Goals

The states that are signatories to this MOU are members of a consortium (Partnership For Assessment of Readiness for College and Careers) that have organized themselves to apply for and carry out the objectives of the Comprehensive Assessment Systems grant program.

Consortium states have identified the following major purposes and uses for the assessment system results:

- To measure and document students' college and career readiness by the end of high school and progress toward this target. Students meeting the college and career readiness standards will be eligible for placement into entry-level credit-bearing, rather than remedial, courses in public 2- and 4-year postsecondary institutions in all participating states.
- · To provide assessments and results that:
  - o Are comparable across states at the student level;
  - o Meet internationally rigorous benchmarks;
  - o Allow valid measures of student longitudinal growth; and
  - o Serve as a signal for good instructional practices.
- To support multiple levels and forms of accountability including:
  - o Decisions about promotion and graduation for individual students;
  - o Teacher and leader evaluations;
  - School accountability determinations;
  - Determinations of principal and teacher professional development and support needs; and
  - o Teaching, learning, and program improvement.
- Assesses all students, including English learners and students with disabilities.

To further these goals, States that join the Consortium by signing this MOU mutually agree to support the work of the Consortium as described in the PARCC application for funding under the Race to the Top Assessment Program.

#### V. Definitions

This MOU incorporates and adopts the terms defined in the Department of Education's Notice, which is appended hereto as Addendum 1.

#### VI. Key Deadlines

The Consortium has established key deadlines and action items for all Consortium states, as specified in Table (A)(1)(b)(v) and Section (A)(1) of its proposal. The following milestones represent major junctures during the grant period when the direction of the Consortium's work will be clarified, when the Consortium must make key decisions, and when member states must make additional commitments to the Consortium and its work.

- A. The Consortium shall develop procedures for the administration of its duties, set forth in By-Laws, which will be adopted at the first meeting of the Governing Board.
- B. The Consortium shall adopt common assessment administration procedures no later than the spring of 2011.

- C. The Consortium shall adopt a common set of item release policies no later than the spring of 2011.
- D. The Consortium shall adopt a test security policy no later than the spring of 2011.
- E. The Consortium shall adopt a common definition of "English learner" and common policies and procedures for student participation and accommodations for English learners no later than the spring of 2011.
- F. The Consortium shall adopt common policies and procedures for student participation and accommodations for students with disabilities no later than the spring of 2011.
- G. Each Consortium state shall adopt a common set of college- and career-ready standards no later than December 31, 2011.
- H. The Consortium shall adopt a common set of common performance level descriptors no later than the summer of 2014.
- The Consortium shall adopt a common set of achievement standards no later than the summer of 2015.

#### VII. Consortium Membership

- A. Membership Types and Responsibilities
  - Governing State: A State becomes a Governing State if it meets the eligibility criteria in this section.
    - a. The eligibility criteria for a Governing State are as follows:
      - (i) A Governing State may not be a member of any other consortium that has applied for or receives grant funding from the Department of Education under the Race to the Top Fund Assessment Program for the Comprehensive Course Assessment Systems grant category;
      - (ii) A Governing State must be committed to statewide implementation and administration of the assessment system developed by the Consortium no later than the 2014-2015 school year, subject to availability of funds;
      - (iii) A Governing State must be committed to using the assessment results in its accountability system, including for school accountability determinations;

teacher and leader evaluations; and teaching, learning and program improvement;

- (iv) A Governing State must provide staff to the Consortium to support the activities of the Consortium as follows:
  - Coordinate the state's overall participation in all aspects of the project, including:
    - ongoing communication within the state education agency, with local school systems, teachers and school leaders, higher education leaders;
    - communication to keep the state board of education, governor's office and appropriate legislative leaders and committees informed of the consortium's activities and progress on a regular basis;
    - participation by local schools and education agencies in pilot tests and field test of system components; and
    - · identification of barriers to implementation.
  - Participate in the management of the assessment development process on behalf of the Consortium;
  - Represent the chief state school officer when necessary in Governing Board meetings and calls;
  - Participate on Design Committees that will:
    - Develop the overall assessment design for the Consortium;
    - Develop content and test specifications;
    - Develop and review Requests for Proposals (RFPs);
    - Manage contract(s) for assessment system development;
    - Recommend common achievement levels;
    - Recommend common assessment policies; and
    - Other tasks as needed.
- (v) A Governing State must identify and address the legal, statutory, regulatory and policy barriers it must change in order for the State to adopt and implement

the Consortium's assessment system components by the 2014-15 school year.

- A Governing State has the following additional rights and responsibilities:
  - (i) A Governing State has authority to participate with other Governing States to determine and/or to modify the major policies and operational procedures of the Consortium, including the Consortium's work plan and theory of action;
  - (ii) A Governing State has authority to participate with other Governing States to provide direction to the Project Management Partner, the Fiscal Agent, and to any other contractors or advisors retained by or on behalf of the Consortium that are compensated with Grant funds;
  - (iii) A Governing State has authority to participate with other Governing States to approve the design of the assessment system that will be developed by the Consortium;
  - (iv) A Governing State must participate in the work of the Consortium's design and assessment committees;
  - (v) A Governing State must participate in pilot and field testing of the assessment systems and tools developed by the Consortium, in accordance with the Consortium's work plan;
  - (vi) A Governing State must develop a plan for the statewide implementation of the Consortium's assessment system by 2014-2015, including removing or resolving statutory, regulatory and policy barriers to implementation, and securing funding for implementation;
  - (vii) A Governing State may receive funding from the Consortium to defray the costs associated with staff time devoted to governance of the Consortium, if such funding is included in the Consortium budget;
  - (viii) A Governing State may receive funding from the Consortium to defray the costs associated with intra-State communications and engagements, if such funding is included in the Consortium budget.

- (ix) A Governing State has authority to vote upon significant grant fund expenditures and disbursements (including awards of contracts and subgrants) made to and/or executed by the Fiscal Agent, Governing States, the Project Management Partner, and other contractors or subgrantees.
- Fiscal Agent: The Fiscal Agent will be one of the Governing States in the Consortium.
  - (i) The Fiscal Agent will serve as the "Applicant" state for purposes of the grant application, applying as the member of the Consortium on behalf of the Consortium, pursuant to the Application Requirements of the Notice (Addendum 1) and 34 C.F.R. 75.128.
  - (ii) The Fiscal Agent shall have a fiduciary responsibility to the Consortium to manage and account for the grant funds provided by the Federal Government under the Race to the Top Fund Assessment Program Comprehensive Assessment Systems grants, including related administrative functions, subject to the direction and approval of the Governing Board regarding the expenditure and disbursement of all grant funds, and shall have no greater decision-making authority regarding the expenditure and disbursement of grant funds than any other Governing State;
  - (iii) The Fiscal Agent shall issue RFPs in order to procure goods and services on behalf of the Consortium;
  - (iv) The Fiscal Agent has the authority, with the Governing Board's approval, to designate another Governing State as the issuing entity of RFPs for procurements on behalf of the Consortium;
  - (v) The Fiscal Agent shall enter into a contract or subgrant with the organization selected to serve as the Consortium's Project Management Partner;
  - (vi) The Fiscal Agent may receive funding from the Consortium in the form of disbursements from Grant funding, as authorized by the Governing Board, to cover the costs associated with carrying out its

- responsibilities as a Fiscal Agent, if such funding is included in the Consortium budget;
- (vii) The Fiscal Agent may enter into significant contracts for services to assist the grantee to fulfill its obligation to the Federal Government to manage and account for grant funds;
- (viii) Consortium member states will identify and report to the Fiscal Agent, and the Fiscal Agent will report to the Department of Education, pursuant to program requirement 11 identified in the Notice for Comprehensive Assessment System grantees, any current assessment requirements in Title I of the ESEA that would need to be waived in order for member States to fully implement the assessment system developed by the Consortium.

#### 3. Participating State

- a. The eligibility criteria for a Participating State are as follows:
  - (i) A Participating State commits to support and assist with the Consortium's execution of the program described in the PARCC application for a Race to the Top Fund Assessment Program grant, consistent with the rights and responsibilities detailed below, but does not at this time make the commitments of a Governing State;
  - (ii) A Participating State may be a member of more than one consortium that applies for or receives grant funds from ED for the Race to the Top Fund Assessment Program for the Comprehensive Assessment Systems grant category.
- b. The rights and responsibilities of a Participating State are as follows:
  - (i) A Participating State is encouraged to provide staff to participate on the Design Committees, Advisory Committees, Working Groups or other similar groups established by the Governing Board;
  - (ii) A Participating State shall review and provide feedback to the Design Committees and to the Governing Board regarding the design plans,

- strategies and policies of the Consortium as they are being developed;
- (iii) A Participating State must participate in pilot and field testing of the assessment systems and tools developed by the Consortium, in accordance with the Consortium's work plan; and
- (iv) A Participating State is not eligible to receive reimbursement for the costs it may incur to participate in certain activities of the Consortium.

#### Proposed Project Management Partner:

Consistent with the requirements of ED's Notice, the PARCC Governing States are conducting a competitive procurement to select the consortium Project Management Partner. The PARCC Governing Board will direct and oversee the work of the organization selected to be the Project Management Partner.

#### B. Recommitment to the Consortium

In the event that that the governor or chief state school officer is replaced in a Consortium state, the successor in that office shall affirm in writing to the Governing Board Chair the State's continued commitment to participation in the Consortium and to the binding commitments made by that official's predecessor within five (5) months of taking office.

#### C. Application Process For New Members

- 1. A State that wishes to join the Consortium after submission of the grant application may apply for membership in the Consortium at any time, provided that the State meets the prevailing eligibility requirements associated with its desired membership classification in the Consortium. The state's Governor, Chief State School Officer, and President of the State Board of Education (if applicable) must sign a MOU with all of the commitments contained herein, and the appropriate state higher education leaders must sign a letter making the same commitments as those made by higher education leaders in the states that have signed this MOU.
- A State that joins the Consortium after the grant application is submitted
  to the Department of Education is not authorized to re-open settled issues,
  nor may it participate in the review of proposals for Requests for
  Proposals that have already been issued.

#### D. Membership Opt-Out Process

At any time, a State may withdraw from the Consortium by providing written notice to the chair of the Governing Board, signed by the individuals holding the same positions that signed the MOU, at least ten (10) days prior to the effective date of the withdrawal, including an explanation of reasons for the withdrawal.

#### VIII. Consortium Governance

This section of the MOU details the process by which the Consortium shall conduct its business.

#### A. Governing Board

- The Governing Board shall be comprised of the chief state school officer
  or designee from each Governing State;
- The Governing Board shall make decisions regarding major policy, design, operational and organizational aspects of the Consortium's work, including:
  - a. Overall design of the assessment system;
  - b. Common achievement levels;
  - c. Consortium procurement strategy;
  - Modifications to governance structure and decision-making process;
  - e. Policies and decisions regarding control and ownership of intellectual property developed or acquired by the Consortium (including without limitation, test specifications and blue prints, test forms, item banks, psychometric information, and other measurement theories/practices), provided that such policies and decisions:
    - will provide equivalent rights to such intellectual property to all states participating in the Consortium, regardless of membership type;
    - (ii) will preserve the Consortium's flexibility to acquire intellectual property to the assessment systems as the Consortium may deem necessary and consistent with "best value" procurement principles, and with due regard for the Notice requirements regarding broad availability of such intellectual property except as

# otherwise protected by law or agreement as proprietary information.

- The Governing Board shall form Design, Advisory and other committees, groups and teams ("committees") as it deems necessary and appropriate to carry out the Consortium's work, including those identified in the PARCC grant application.
  - a. The Governing Board will define the charter for each committee, to include objectives, timeline, and anticipated work product, and will specify which design and policy decisions (if any) may be made by the committee and which must be elevated to the Governing Board for decision;
  - When a committee is being formed, the Governing Board shall seek nominations for members from all states in the Consortium;
  - Design Committees that were formed during the proposal development stage shall continue with their initial membership, though additional members may be added at the discretion of the Governing Board;
  - d. In forming committees, the Governing Board will seek to maximize involvement across the Consortium, while keeping groups to manageable sizes in light of time and budget constraints;
  - e. Committees shall share drafts of their work products, when appropriate, with all PARCC states for review and feedback; and
  - f. Committees shall make decisions by consensus; but where consensus does not exist the committee shall provide the options developed to the Governing Board for decision (except as the charter for a committee may otherwise provide).
- The Governing Board shall be chaired by a chief state school officer from one Governing State.
  - The Governing Board Chair shall serve a one-year term, which may be renewed.
  - b. The Governing States shall nominate candidates to serve as the Governing Board Chair, and the Governing Board Chair shall be selected by majority vote.
  - The Governing Board Chair shall have the following responsibilities:

- (i) To provide leadership to the Governing Board to ensure that it operates in an efficient, effective, and orderly manner. The tasks related to these responsibilities include:
  - Ensure that the appropriate policies and procedures are in place for the effective management of the Governing Board and the Consortium;
  - (b) Assist in managing the affairs of the Governing Board, including chairing meetings of the Governing Board and ensure that each meeting has a set agenda, is planned effectively and is conducted according to the Consortium's policies and procedures and addresses the matters identified on the meeting agenda;
  - (c) Represent the Governing Board, and act as a spokesperson for the Governing Board if and when necessary;
  - (d) Ensure that the Governing Board is managed effectively by, among other actions, supervising the Project Management Partner; and
  - (e) Serve as in a leadership capacity by encouraging the work of the Consortium, and assist in resolving any conflicts.
- The Consortium shall adhere to the timeline provided in the grant application for making major decisions regarding the Consortium's work plan.
  - The timeline shall be updated and distributed by the Project Management Partner to all Consortium states on a quarterly basis.
- Participating States may provide input for Governing Board decisions, as described below.
- 7. Governing Board decisions shall be made by consensus; where consensus is not achieved among Governing States, decisions shall be made by a vote of the Governing States. Each State has one vote. Votes of a supermajority of the Governing States are necessary for a decision to be reached.
  - The supermajority of the Governing States is currently defined as a majority of Governing States plus one additional State;

- b. The Governing Board shall, from time to time as necessary, including as milestones are reached and additional States become Governing States, evaluate the need to revise the votes that are required to reach a decision, and may revise the definition of supermajority, as appropriate. The Governing Board shall make the decision to revise the definition of supermajority by consensus, or if consensus is not achieved, by a vote of the supermajority as currently defined at the time of the vote.
- The Governing Board shall meet quarterly to consider issues identified by the Board Chair, including but not limited to major policy decisions of the Consortium.

#### B. Design Committees

- One or more Design Committees will be formed by the Governing Board to develop plans for key areas of Consortium work, such as recommending the assessment system design and development process, to oversee the assessment development work performed by one or more vendors, to recommend achievement levels and other assessment policies, and address other issues as needed. These committees will be comprised of state assessment directors and other key representatives from Governing States and Participating States.
- Design Committees shall provide recommendations to the Governing Board regarding major decisions on issues such as those identified above, or as otherwise established in their charters.
  - Recommendations are made on a consensus basis, with input from the Participating States.
  - b. Where consensus is not achieved by a Design Committee, the Committee shall provide alternative recommendations to the Governing Board, and describe the strengths and weaknesses of each recommendation.
  - c. Design Committees, with support from the Project Management Partner, shall make and keep records of decisions on behalf of the Consortium regarding assessment policies, operational matters and other aspects of the Consortium's work if a Design Committee's charter authorizes it to make decisions without input from or involvement of the Governing Board.
  - d. Decisions reserved to Design Committees by their charters shall be made by consensus; but where consensus is not achieved decisions shall be made by a vote of Governing States on each Design Committee. Each Governing State on the committee has one vote.

Votes of a majority of the Governing States on a Design Committee, plus one, are necessary for a decision to be reached.

- 3. The selection of successful bidders in response to RFPs issued on behalf of the Consortium shall be made in accordance with the procurement laws and regulations of the State that issues the RFP, as described more fully in Addendum 3 of this MOU.
  - a. To the extent permitted by the procurement laws and regulations of the issuing State, appropriate staff of the Design Committees who were involved in the development of the RFP shall review the proposals, shall provide feedback to the issuing State on the strengths and weaknesses of each proposal, and shall identify the proposal believed to represent the best value for the Consortium members, including the rationale for this conclusion.

#### C. General Assembly of All Consortium States

- There shall be two convenings of all Consortium states per year, for the
  purpose of reviewing the progress of the Consortium's work, discussing
  and providing input into upcoming decisions of the Governing Board and
  Design Committees, and addressing other issues of concern to the
  Consortium states.
  - a. A leadership team (comprised of chief state school officers, and other officials from the state education agency, state board of education, governor's office, higher education leaders and others as appropriate) from each state shall be invited to participate in one annual meeting.
  - Chief state school officers or their designees only shall be invited to the second annual convening.
- In addition to the two annual convenings, Participating States shall also
  have the opportunity to provide input and advice to the Governing Board
  and to the Design Committees through a variety of means, including:
  - Participation in conference calls and/or webinars;
  - b. Written responses to draft documents; and
  - Participation in Google groups that allow for quick response to documents under development.

#### IX. Benefits of Participation

Participation in the Consortium offers a number of benefits. For example, member States will have opportunities for:

- Possible coordinated cooperative purchase discounts;
- B. Possible discount software license agreements;
- Access to a cooperative environment and knowledge-base to facilitate information-sharing for educational, administrative, planning, policy and decision-making purposes;
- Shared expertise that can stimulate the development of higher quality assessments in an efficient and cost-effective manner;
- Cooperation in the development of improved instructional materials, professional development and teacher preparation programs aligned to the States' standards and assessments; and
- F. Obtaining comparable data that will enable policymakers and teachers to compare educational outcomes and to identify effective instructional practices and strategies.

#### X. Binding Commitments and Assurances

A. Binding Assurances Common To All States - Participating and Governing

Each State that joins the Consortium, whether as a Participating State or a Governing State, hereby certifies and represents that it:

- Has all requisite power and authority necessary to execute this MOU;
- Is familiar with the Consortium's Comprehensive Assessment Systems grant application under the ED's Race to the Top Fund Assessment Program and is supportive of and will work to implement the Consortium's plan, as defined by the Consortium and consistent with Addendum 1 (Notice);
- Will cooperate fully with the Consortium and will carry out all of the responsibilities associated with its selected membership classification;
- Will, as a condition of continued membership in the Consortium, adopt a common set of college- and career-ready standards no later than December 31, 2011, and common achievement standards no later than the 2014-2015 school year;
- Will, as a condition of continued membership in the Consortium, ensure that the summative components of the assessment system (in both mathematics and English language arts) will be fully implemented statewide no later than the 2014-2015 school year, subject to the availability of funds;

- 6. Will conduct periodic reviews of its State laws, regulations and policies to identify any barriers to implementing the proposed assessment system and address any such barriers prior to full implementation of the summative assessment components of the system:
  - The State will take the necessary steps to accomplish implementation as described in Addendum 2 of this MOU.
- Will use the Consortium-developed assessment systems to meet the assessment requirements in Title I of the ESEA;
- 8. Will actively promote collaboration and alignment between the State and its public elementary and secondary education systems and their public Institutions of Higher Education ("IHE") or systems of IHEs. The State will endeavor to:
  - Maintain the commitments from participating public IHEs or IHE systems to participate in the design and development of the Consortium's high school summative assessments;
  - Obtain commitments from additional public IHEs or IHE systems to participate in the design and development of the Consortium's high school summative assessments;
  - c. Involve participating public IHEs or IHE systems in the Consortium's research-based process to establish common achievement standards on the new assessments that signal students' preparation for entry level, credit-bearing coursework; and
  - d. Obtain commitments from public IHEs or IHE systems to use the assessment in all partnership states' postsecondary institutions, along with any other placement requirement established by the IHE or IHE system, as an indicator of students' readiness for placement in non-remedial, credit-bearing college-level coursework.
- Will provide the required assurances regarding accountability, transparency, reporting, procurement and other assurances and certifications; and
- Consents to be bound by every statement and assurance in the grant application.
- B. Additional Binding Assurances By Governing States

In addition to the assurances and commitments required of all States in the Consortium, a Governing State is bound by the following additional assurances and commitments:

 Provide personnel to the Consortium in sufficient number and qualifications and for sufficient time to support the activities of the Consortium as described in Section VII (A)(1)(a)(iv) of this MOU.

#### XI. Financial Arrangements

This MOU does not constitute a financial commitment on the part of the Parties. Any financial arrangements associated with the Consortium will be covered by separate project agreements between the Consortium members and other entities, and subject to ordinary budgetary and administrative procedures. It is understood that the ability of the Parties to carry out their obligations is subject to the availability of funds and personnel through their respective funding procedures.

#### XII. Personal Property

Title to any personal property, such as computers, computer equipment, office supplies, and office equipment furnished by a State to the Consortium under this MOU shall remain with the State furnishing the same. All parties agree to exercise due care in handling such property. However, each party agrees to be responsible for any damage to its property which occurs in the performance of its duties under this MOU, and to waive any claim against the other party for such damage, whether arising through negligence or otherwise.

#### XIII. Liability and Risk of Loss

- A. To the extent permitted by law, with regard to activities undertaken pursuant to this MOU, none of the parties to this MOU shall make any claim against one another or their respective instrumentalities, agents or employees for any injury to or death of its own employees, or for damage to or loss of its own property, whether such injury, death, damage or loss arises through negligence or otherwise.
- B. To the extent permitted by law, and subject to availability of appropriations, if a risk of damage or loss is not dealt with expressly in this MOU, such party's liability to another party, whether or not arising as the result of alleged breach of the MOU, shall be limited to direct damages only and shall not include loss of revenue or profits or other indirect or consequential damages.

#### XIV. Resolution of Conflicts

Conflicts which may arise regarding the interpretation of the clauses of this MOU will be resolved by the Governing Board, and that decision will be considered final and not subject to further appeal or to review by any outside court or other tribunal.

#### XV. Modifications

The content of this MOU may be reviewed periodically or amended at any time as agreed upon by vote of the Governing Board.

#### XVI. Duration, Renewal, Termination

- A. This MOU will take effect upon execution of this MOU by at least five States as "Governing States" and will have a duration through calendar year 2015, unless otherwise extended by agreement of the Governing Board.
- B. This MOU may be terminated by decision of the Governing Board, or by withdrawal or termination of a sufficient number of Governing States so that there are fewer than five Governing States.
- C. Any member State of the Consortium may be involuntarily terminated by the Governing Board as a member for breach of any term of this MOU, or for breach of any term or condition that may be imposed by the Department of Education, the Consortium Governing Board, or of any applicable bylaws or regulations.

#### XVII. Points of Contact

Communications with the State regarding this MOU should be directed to:

Name: Patrick Rooney

Mailing Address: 810 First St, NE, 9th Floor, Washington DC 20002

Telephone: 202-654-6108

Fax: 202-299-2130

E-mail: Patrick.Rooney@dc.gov

Or hereafter to such other individual as may be designated by the State in writing transmitted to the Chair of the Governing Board and/or to the PARCC Project Management Partner.

#### XVIII. Signatures and Intent To Join in the Consortium

The District of Columbia hereby joins the Consortium as a Governing State, and agrees to be bound by all of the assurances and commitments associated with the Governing State membership classification. Further, the District of Columbia agrees to perform the duties and carry out the responsibilities associated with the Governing State membership classification.

#### Signatures required:

- Each State's Governor;
- · Each State's chief school officer; and

If applicable, the president of the State board of education.

#### Addenda:

- Addendum 1: Department of Education Notice Inviting Applications for New Awards for Fiscal Year (FY) 2010.
- Addendum 2: Each State describes the process it plans to follow to ensure that it will be
  able to implement the assessment systems developed by the Consortium by the 20142015 school year, pursuant to Assurance 6 in Section X of this MOU.
- Addendum 3: Signature of each State's chief procurement official confirming that the State is able to participate in the Consortium's procurement process.

#### STATE SIGNATURE BLOCK

Signature of the Governor:	
	3
Printed Name Adrian Jent Mayor	2nd) Date: Tune 10, 2010
Signature of the Chief State School	Officer:
Printed Name:	Date: .
Kerri L. Briggs, Ph.D.	8 June 2010
State Superintendent	
State Superintendent Signature of the State Board of Educ	cation President (if applicable):
	cation President (if applicable):

#### ADDENDUM 2:

DISTRICT OF COLUMBIA ASSURANCE REGARDING PROCESS AND PLANS FOR IMPLEMENTING PROPOSED ASSESSMENT SYSTEM

#### MEMORANDUM OF UNDERSTANDING

For

Race To The Top -- Comprehensive Assessment Systems Grant Partnership For Assessment of Readiness for College and Careers Members

## ADDENDUM 2: ASSURANCE REGARDING PROCESS AND PLANS FOR IMPLEMENTING PROPOSED ASSESSMENT SYSTEM

June 3, 2010

#### Plan of District of Columbia

In order to implement the assessments described in this memorandum of understanding in 2014-2015, the District of Columbia will have to contract with a vendor to develop and disseminate test materials. The District intends to follow the procurement process indicated in addendum three (which Mr. David Gragan, the Chief Procurement Officer for the District of Columbia has assured is consistent with local procurement laws and regulations). As such, the District of Columbia will use cooperative purchasing authority to place orders or make purchases, as necessary, to administer the assessments in 2014-2015.

While it is not possible to anticipate the total cost or revenue projections for 2014-2015, the District anticipates that the funding for these assessments will use the same mix of local and federal funds that the District currently employs for its statewide assessment system.

The District of Columbia will follow all local rules and regulations regarding securing these services. This entails review by the Office of the State Superintendent of Education (OSSE), working in close contact with the Office of Contracts and Procurement. Local regulations in the District of Columbia require that any contract of more than \$1 million be submitted to the DC City Council for review and approval prior the contract being enacted. OSSE will ensure that these steps are followed in sufficient time to permit the District to administer the assessments in 2014-2015.

#### ADDENDUM 3:

### DISTRICT OF COLUMBIA ASSURANCE REGARDING PARTICIPATION IN CONSORTIUM PROCUREMENT PROCESS

### MEMORANDUM OF UNDERSTANDING For

Race To The Top - Comprehensive Assessment Systems Grant Partnership For Assessment of Readiness for College and Careers Members

### ADDENDUM 3: ASSURANCE REGARDING PARTICIPATION IN CONSORTIUM PROCUREMENT PROCESS

#### June 3, 2010

The signature of the chief procurement official of the District of Columbia on Addendum 3 to the Memorandum of Understanding for the Race to the Top Comprehensive Assessment Systems Grant Partnership For Assessment of Readiness for College and Careers ("Consortium") Members constitutes an assurance that the chief procurement official has determined that the District of Columbia may, consistent with its applicable procurement laws and regulations, participate in and make procurements using the Consortium's procurement processes described herein.

#### I. Consortium Procurement Process

This section describes the procurement process that will be used by the Consortium. The Governing Board of the Consortium reserves the right to revise this procurement process as necessary and appropriate, consistent with its prevailing governance and operational policies and procedures. In the event of any such revision, the Consortium shall furnish a revised Addendum Three to each State in the Consortium for the signature by its chief procurement official.

- Competitive Procurement Process; Best Value Source Selection. The Consortium will
  procure supplies and services that are necessary to carry out its objectives as defined by
  the Governing Board of the Consortium and as described in the grant application by a
  competitive process and will make source selection determinations on a "best value"
  basis.
- Compliance with federal procurement requirements. The Consortium procurement
  process shall comply with all applicable federal procurement requirements, including the
  requirements of the Department of Education's grant regulation at 34 CFR § 80.36,
  "Procurement," and the requirements applicable to projects funded under the American
  Recovery and Reinvestment Act of 2009 ("ARRA").
- 3. Lead State for Procurement. The Fiscal Agent of the Consortium shall act as the Lead State for Procurement on behalf of the Consortium, or shall designate another Governing State to serve the Consortium in this capacity. The Lead State for Procurement shall conduct procurements in a manner consistent with its own procurement statutes and regulations.

#### ADDENDUM 3:

### DISTRICT OF COLUMBIA ASSURANCE REGARDING PARTICIPATION IN CONSORTIUM PROCUREMENT PROCESS

- 4. Types of Procurements to be Conducted. The Lead State for Procurement shall conduct two types of procurements: (a) procurements with the grant funds provided by the Department of Education to the Fiscal Agent, and (b) procurements funded by a Consortium member State's non-grant funds.
- 5. Manner of Conducting Procurements with Grant Funds. Procurements with grant funds shall be for the acquisition of supplies and/or services relating only to the design, development, and evaluation of the Consortium's assessment system, and a vendor awarded a contract in this category shall be paid by grant funds disbursed by the Fiscal Agent at the direction of the Governing Board of the Consortium. The Lead State for Procurement shall conduct the procurement and perform the following tasks, and such other tasks as may be required or necessary to conduct the procurement effectively, in a manner consistent with its own State procurement laws and regulations, provided however that such procurements involve a competitive process and best value source selection:
  - a. Issue the Request for Proposal;
  - b. Receive and evaluate responsive proposals;
  - c. Make source selection determinations on a best value basis;
  - d. Execute a contract with the awardee(s);
  - e. Administer awarded contracts.
- Manner of Conducting Procurements with State Funds. The Consortium shall conduct
  procurements related to the implementation of operational assessments using the
  cooperative purchasing model described in this section.
  - a. The Lead State for Procurement shall conduct such procurements and perform the following tasks, and such other tasks as may be required or necessary to conduct the procurement effectively, in a manner consistent with its own State procurement laws and regulations, provided however that such procurements involve a competitive process and best value source selection:
    - Issue the RFP, and include a provision that identifies the States in the Consortium and provides that each such State may make purchases or place orders under the contract resulting from the competition at the prices established during negotiations with offerors and at the quantities dictated by each ordering State;
    - ii. Receive and evaluate responsive proposals;
    - iii. Make source selection determinations on a best value basis;
    - iv. Execute a contract with the awardee(s);
    - v. Administer awarded contracts.
  - b. A Consortium State other than the Lead State for Procurement shall place orders or make purchases under a contract awarded by the Lead State for Procurement pursuant to the cooperative purchasing authority provided for under its state

# ADDENDUM 3: DISTRICT OF COLUMBIA ASSURANCE REGARDING PARTICIPATION IN CONSORTIUM PROCUREMENT PROCESS

procurement code and regulations, or other similar authority as may exist or be created or permitted under the applicable laws and regulations of that State.

i. An ordering State shall execute an agreement ("Participating Addendum") with the contractor, which shall be incorporated into the contract. The Participating Addendum will address, as necessary, the scope of the relationship between the contractor and the State; any modifications to contract terms and conditions; the price agreement between the contractor and the State; the use of any servicing subcontractors and lease agreements; and shall provide the contact information for key personnel in the State, and any other specific information as may be relevant and/or necessary.

#### II. Assurance Regarding Participation in Consortium Procurement Process

I, David Gragan, in my capacity as the chief procurement official for the District of Columbia, confirm by my signature below that the District of Columbia may, consistent with the procurement laws and regulations of the District of Columbia, participate in the Consortium procurement processes described in this Addendum 3 to the Memorandum of Understanding For Race To The Top — Comprehensive Assessment Systems Grant Consortium Members.

David P. Gragan Chief Procurement Officer District of Columbia

0/8/10 DATE

### Signature Block for Recommitment to Participation as a Governing State in PARCC as outlined in the

#### MEMORANDUM OF UNDERSTANDING for PARTNERSHIP FOR ASSESSMENT OF READINESS FOR COLLEGE AND CAREERS MEMBERS (June 2010)

State of:
DISTRICT OF COLUMBIA
Signature of the Governor: Character C. Char
Printed Name:  Date:  UNCENT C. GRAY  Signature of the Chief State School Officer:
Signature of the Chief State School Officer:  Land Mahaley
Printed Name: Hosanna Mahaley Date: 2-23-12

# ATTACHMENT 7-N/A

# ATTACHMENT 8



REPORT CARDS

2 Print

Click have to view the Report Card by Grades. Click have to view the Biology Report Card. Click have to view the Science Report Card.

STATE REPORTS													Year : 1011 Group : STAT	
					Don	ding				_	Ma	44		
Group	Year	Number in Group	# Tested	% Tested		% Basic	% Prof.	% Adv.	# Tested	% Tested	_		% Prof.	% Adv
Ethnicity														
* (X)	2011 2010	0		1	*	3	-	3	1		-	1	-	4
Asian/Pacific Islanders (x)	2011 2010	590 485	509 450	92.55% 92.59%	6.68% 3.33%	21.81% 20.67%	48,33% 51.56%	23,18% 24,44%	545 483	99.09% 99.38%	4.22% 3.52%	13.76% 14.29%	42.20% 45.34%	39.829 36.859
Slack/Non-Nispanic (1)	2011 2010	26,430 26,520	25,902 25,953	97.62% 97.86%	17.84% 16.82%	40.88%	35.02% 35.69%	5.74%	25,799 25,931	97.61% 97.78%	19.81% 20,62%	38.13% 38.27%	34.29% 34.18%	7.75% 6.93%
Hispanic (s)	2011 2010	3,894 3,470	3,740 3,332	95.05% 96.02%	14.47% 14.92%	38.45% 40.40%	38.74% 37.33%	8.34% 7.35%	3,846 3,407	98.77% 98.18%	13.83% 15.94%	33,10% 35,28%	40,51% 39,45%	9.33%
Amer. Indien/Aleskan Native*	2011 2010	24 4	23	95.83%	17.39%	26.09%	34.78%	21.74%	23	95.83%	8,70%	30.43%	43,48%	17,399
White/Non-hispanic (s)	2011 2010	2,107 1,907	2,061 1,877	97.82% 98.43%	2.43% 2.56%	9.32% 7.88%	47.45% 47.52%	40.81% 42.04%	2,076 1,885	98.53% 98.85%	2.70% 3.24%	9,01% 8,49%	37.33% 40.16%	50,969 48,129
Gender														
* (x)	2011 2010	0	:	- 5	-	-	*	-	1	-	:	1	1	+
Fermele (3)	2011 2010	16,364 16,149	15,998 15,840	97.76% 98.09%	11.73%	37.81% 39.08%	39.78% 40.11%	10,68% 9.52%	15,074 15,877	98.23% 98.32%	15.42% 16.56%	35.08% 36.54%	37.79% 36.93%	9.97%
Male (s)	2011	15,541 16,238	16,137 15,776	96.97% 97.15%	20.79% 19.89%	38.71% 39.52%	33.18% 33.46%	7.32%	15,215 15,833	97.44% 97.51%	20.02%	35.41% 35.09%	32,97% 33,61%	10.219
Special Education														
Disabled (s) (4)	2011 2010	6,074 5,804	5,679 5,441	93.50% 93.75%	48.14% 47.44%	35.92% 37.00%	10.99%	4.95%	5,671 5,419	93.37% 93.37%	44.60% 47.37%	36.54% 34.82%	13.72% 12.99%	5.15% 4.82%
Non-disabled (x)	2011 2010	26,931 26,583	26,456 26,175	98.24% 98.47%	9.44% 8.96%	38,76% 39,77%	41.93% 42.15%	9.87% 9.12%	25,518 25,291	98.90%	12.01%	34.97% 36.02%	39.98% 39.86%	13.049
English Proficiency														
Lep/Nep (s)	2011	2,422 2,213	2,221 2,054	91.70% 92.82%	25.35% 25.02%	49.89% 50.97%	20.85%	3.92% 2.00%	2,403 2,189	99.22% 98.92%	21.72% 23.89%	42.32% 44.59%	25.65% 25.66%	7.32% 5.65%
Non-Lep/Nep (s)	2011 2010	30,583 30,174	29,914 29,562	97.81% 97.97%	15.60% 14.92%	37.40% 38.49%	37.52% 37.82%	9.37% 8.77%	29,886 29,521	97.72% 97.84%	17.41% 18.45%	34.68% 35.16%	35.91% 35.97%	12.019
Economic Status	_												-	-
Scon. Disadvantaged (t)	2011 2010	22,690 22,549	22,272 22,128	98.16% 98.13%	19.01% 18.04%	43.60%	33.19% 33.62%	5.15% 4.75%	22,305 22,179	98.30% 98.36%	20.30% 21.13%	38.74% 39.36%	32.99%	7.45% 6.52%
Nan-Econ. Disedventeged (s)	2011 2010	10,315 9,838	9,863 9,488	95.62% 96.44%	10.12% 9.85%	28.35% 29.26%	43.85% 44.20%	17.68% 16.68%	9,984 9,531	95.79% 95.88%	11.99%	27.43% 27.56%	39.55% 40.57%	21.029 18.409
Migrant Status														
Migrant* (x)	2011 2010	0	76	90.48%	14.47%	42,11%	-	2.63%	81	96.43%	11.11%	32.10%		9.88%
Non-Migrant (x)	2011	32,921 32,387	32,059 31,616	97.38% 97.52%	16.28% 15.58%	38.25% 39.30%	36.45% 36.79%	9.01%	32.208 31,710	97.83% 97.91%	17.75% 18.82%	35.25% 35.82%	35.34% 35.27%	10.099
STATE Total: (2)	2011	33,005 32,387	32,135 31,616	97.36% 97.62%	16.28% 15,58%	38.25% 39.30%	36.46% 36.79%	9.00% B.33%	32,289 31,710	97.83% 97.91%	17.73% 18.82%	35.24% 35.82%	35.37% 35.27%	10.099

No data are displayed for groups with less than 10 students.
(1) 88 = Below Sesic
(2) Group membership is not known.

This Website is best viewed using Microsoft Internet Explorer 6.0 and up. This site requires a Java enabled internet browser to display properly.

<sup>(3)</sup> This group includes at least one LEPNEP student who has been in a U. S. school for less then one year. These students are counted in percent tested but not in percent proficient. Click here for a more detailed explenation.

<sup>(4)</sup> This group includes at least one student who took the alternate assessment.

# ATTACHMENT 9

2010-11 Performance-Progress Index Scores and Classification

			les	All Students Index
9		Final Category	Dept of Ed Codes	s In
School Name		ıteg	Ed	ent
100	_	<u>"</u>	t of	tud
cho Cho	Title I	ina	)e bi	S
Deal MS	N	Reward	A	91
Eaton ES	N	Reward	Α	80
Hyde-Addison ES	N	Reward	Α	82
Janney ES	N	Reward	Α	95
Key ES	N	Reward	Α	93
Lafayette ES	N	Reward	Α	92
Mann ES	N	Reward	Α	95
Murch ES	N	Reward	Α	90
Oyster-Adams Bilingual School (Oyster)	N	Reward	Α	87
School Without Walls SHS	N	Reward	Α	104
Stoddert ES	N	Reward	Α	85
Washington Latin - Middle School	N	Reward	Α	85
Benjamin Banneker SHS	Υ	Reward	Α	100
D.C. Preparatory Academy Pcs - Edgewood Middle Campus	Υ	Reward	Α	88
Ellington School of the Arts	Υ	Reward	Α	84
Howard University Math And Science Pcs	Υ	Reward	Α	82
Kipp Dc: College Preparatory Pcs	Υ	Reward	Α	87
McKinley Technology HS	Υ	Reward	Α	90
St. Coletta Special Education Pcs	Υ	Reward	Α	87
Brent ES	N	Rising	J	72
Hearst ES	N	Rising	J	68
Latin American Montessori Bilingual Pcs	N	Rising	J	70
Shepherd ES	N	Rising	J	71
Two Rivers - Elementary	N	Rising	J	76
Two Rivers - Middle	N	Rising	J	62
Washington Latin - High School	N	Rising	J	69
Washington Yu Ying PCS	N	Rising	J	61
Watkins ES (Capitol Hill Cluster)	N	Rising	J	67
Achievement Preparatory Academy Pcs	Υ	Rising	J	77
Bancroft ES	Υ	Rising	J	51
Barnard ES (Lincoln Hill Cluster)	Υ	Rising	J	62
Burrville ES	Υ	Rising	J	49
Capital City Pcs - Lower School	Υ	Rising	J	74
Capital City Pcs - Upper School	Υ	Rising	J	62
Center City Pcs - Capitol Hill Campus	Υ	Rising	J	45
Center City Pcs - Petworth Campus	Y	Rising	J	52
Center City Pcs - Trinidad Campus	Υ	Rising	J	54
Cesar Chavez Pcs - Bruce Prep Campus	Y	Rising	J	70
Cesar Chavez Pcs - Capitol Hill Campus	Y	Rising	J	55 <b>5</b> 5
Cesar Chavez Pcs - Parkside Campus	Y	Rising	J	56
Cleveland ES	Y	Rising	J	68
Columbia Heights Education Campus	Y	Rising	J	52 50
Community Academy Pcs - Amos I	Y	Rising	J	58 73
Community Academy Pcs - Butler Campus	Y	Rising	J	73 65
Community Academy Pcs - Online Program	Y	Rising	J	65 47
D.C. Bilingual Pcs D.C. Preparatory Academy Pcs - Edgewood Elementary Camp	Υ	Rising	J	47 66
D.C. Freparatory Academy PCS - Edgewood Elementary Camp	υī	Rising	J	00

#### 2010-11 Performance-Progress Index Scores and Classification

			10	×
d)		≥	Dept of Ed Codes	All Students Index
School Name		Final Category	Ö	ints
<u>z</u> 5	_	Cat	of	nde
o cho	Title	inal	ept	= St
	Ϋ́		J	<b>∢</b> 69
E.L. Haynes Pcs Early Childhood Academy Pcs - Johenning Campus	Y	Rising Rising	J	52
Eliot-Hine MS	Y	Rising	J	46
Elsie Whitlow Stokes Community Freedom Pcs	Y	Rising	J	65
Emery EC	Y	Rising	J	48
Francis-Stevens EC	Y	Rising	J	58
Friendship Pcs - Collegiate	Y	Rising	J	50
Friendship Pcs - Tech Prep	Y	Rising	J	57
Friendship Pcs - Woodridge	Y	Rising	J	53
Hardy MS	Ϋ́	Rising	J	70
Hope Community Pcs - Tolson Campus	Y	Rising	J	52
Hospitality Public Charter High School	Υ	Rising	J	55
Howard Road Academy Pcs - Mlk Campus	Υ	Rising	j	47
Hyde Leadership Pcs	Υ	Rising	J	45
Kipp Dc: Aim Academy Pcs	Υ	Rising	J	77
Kipp Dc: Key Academy Pcs	Υ	Rising	J	76
Kipp Dc: Will Academy Pcs	Υ	Rising	J	71
Langdon EC	Υ	Rising	J	73
Ludlow-Taylor ES	Υ	Rising	J	50
Marie Reed ES	Υ	Rising	J	46
Maury ES	Υ	Rising	J	47
Meridian Pcs	Υ	Rising	J	55
National Collegiate Academy Pcs	Υ	Rising	J	50
Paul Junior High Pcs	Υ	Rising	J	73
Phelps Architecture, Construction, and Engineering HS	Υ	Rising	J	60
Potomac Lighthouse Pcs	Υ	Rising	J	67
Powell ES (Lincoln Hill Cluster)	Υ	Rising	J	50
Raymond EC	Υ	Rising	J	50
Roots Pcs - Kennedy Street Campus	Υ	Rising	J	53
Ross ES	Υ	Rising	J	75
School For Educational Evolution And Development Pcs	Υ	Rising	J	73
Sousa MS	Υ	Rising	J	51
Stuart-Hobson MS (Capitol Hill Cluster)	Υ	Rising	J	71
Thurgood Marshall Academy Pcs	Υ	Rising	J	73
Tree Of Life Community Pcs	Υ	Rising	J	46
Tubman ES	Υ	Rising	J	58
Washington Math, Science And Technology (Wmst) Pcs	Υ	Rising	J	64
West EC	Υ	Rising	J	48
William E. Doar, Jr. Pcs - North East Campus	Υ	Rising	J	55
Wilson, J.O. ES	Υ	Rising	J	55
Wilson, W. SHS	Υ	Rising	J	62
Arts And Technology Academy Pcs	Υ	Developing	J	43
Beers ES	Υ	Developing	J	37
Brookland EC @ Bunker Hill	Υ	Developing	J	42
Bruce-Monroe ES @ Park View	Υ	Developing	J	43
Burroughs EC	Y	Developing	J	43
Center City Pcs - Shaw Campus	Υ	Developing	J	37

2010-11 Performance-Progress Index Scores and Classification

Community Academy Amos III Campus - Armstrong Community Academy Pcs - Rand Campus Coolidge SHS Y Developing Y
Community Academy Amos III Campus - Armstrong Y Developing J 35 Coolidge SHS Y Developing J 35 Friendship Pcs - Blow-Pierce Y Developing J 43 Friendship Pcs - Camberlain Y Developing J 44 Friendship Pcs - Southeast Academy Y Developing J 44 Friendship Pcs - Southeast Academy Y Developing J 42 Hart MS Y Developing J 37 Hendley ES Y Developing J 37 Hope Community Pcs - Lamond Campus Y Developing J 37 Hope Community Pcs - Lamond Campus Y Developing J 32 Idea Pcs Y Developing J 32 Idea Pcs Y Developing J 32 Ideal Academy Pcs - Main Campus Y Developing J 43 Ideal Academy Pcs - North Capitol Street Campus Y Developing J 43 Ideal Academy Pcs - Peabody Street Campus Y Developing J 43 Imagine Southeast Pcs Y Developing J 36 Imagine Southeast Pcs Y Developing J 35 Ketcham ES Y Developing J 35 Ketcham ES Y Developing J 35 Ketcham ES Y Developing J 36 King ES Y Developing J 36 King ES Y Developing J 38 Marshall ES Y Developing J 38 Maya Angelou Pcs - Middle School Campus Y Developing J 38 Maya Angelou Pcs - Middle School Campus Y Developing J 38 Maya Angelou Pcs - Middle School Campus Y Developing J 38 Maya Angelou Pcs - Middle School Campus Y Developing J 38 Maya Angelou Pcs - Middle School Campus Y Developing J 39 Nalle ES Y Developing J 335 Nia Community Pcs
Community Academy Amos III Campus - Armstrong Y Developing J 35 Coolidge SHS Y Developing J 35 Friendship Pcs - Blow-Pierce Y Developing J 43 Friendship Pcs - Camberlain Y Developing J 44 Friendship Pcs - Southeast Academy Y Developing J 44 Friendship Pcs - Southeast Academy Y Developing J 42 Hart MS Y Developing J 37 Hendley ES Y Developing J 37 Hope Community Pcs - Lamond Campus Y Developing J 37 Hope Community Pcs - Lamond Campus Y Developing J 32 Idea Pcs Y Developing J 32 Idea Pcs Y Developing J 32 Ideal Academy Pcs - Main Campus Y Developing J 43 Ideal Academy Pcs - North Capitol Street Campus Y Developing J 43 Ideal Academy Pcs - Peabody Street Campus Y Developing J 43 Imagine Southeast Pcs Y Developing J 36 Imagine Southeast Pcs Y Developing J 35 Ketcham ES Y Developing J 35 Ketcham ES Y Developing J 35 Ketcham ES Y Developing J 36 King ES Y Developing J 36 King ES Y Developing J 38 Marshall ES Y Developing J 38 Maya Angelou Pcs - Middle School Campus Y Developing J 38 Maya Angelou Pcs - Middle School Campus Y Developing J 38 Maya Angelou Pcs - Middle School Campus Y Developing J 38 Maya Angelou Pcs - Middle School Campus Y Developing J 38 Maya Angelou Pcs - Middle School Campus Y Developing J 39 Nalle ES Y Developing J 335 Nia Community Pcs
Community Academy Amos III Campus - Armstrong Y Developing J 35 Coolidge SHS Y Developing J 35 Friendship Pcs - Blow-Pierce Y Developing J 43 Friendship Pcs - Camberlain Y Developing J 44 Friendship Pcs - Southeast Academy Y Developing J 44 Friendship Pcs - Southeast Academy Y Developing J 42 Hart MS Y Developing J 37 Hendley ES Y Developing J 37 Hope Community Pcs - Lamond Campus Y Developing J 37 Hope Community Pcs - Lamond Campus Y Developing J 32 Idea Pcs Y Developing J 32 Idea Pcs Y Developing J 32 Ideal Academy Pcs - Main Campus Y Developing J 43 Ideal Academy Pcs - North Capitol Street Campus Y Developing J 43 Ideal Academy Pcs - Peabody Street Campus Y Developing J 43 Imagine Southeast Pcs Y Developing J 36 Imagine Southeast Pcs Y Developing J 35 Ketcham ES Y Developing J 35 Ketcham ES Y Developing J 35 Ketcham ES Y Developing J 36 King ES Y Developing J 36 King ES Y Developing J 38 Marshall ES Y Developing J 38 Maya Angelou Pcs - Middle School Campus Y Developing J 38 Maya Angelou Pcs - Middle School Campus Y Developing J 38 Maya Angelou Pcs - Middle School Campus Y Developing J 38 Maya Angelou Pcs - Middle School Campus Y Developing J 38 Maya Angelou Pcs - Middle School Campus Y Developing J 39 Nalle ES Y Developing J 335 Nia Community Pcs
Community Academy Amos III Campus - Armstrong Y Developing J 35 Coolidge SHS Y Developing J 35 Friendship Pcs - Blow-Pierce Y Developing J 43 Friendship Pcs - Camberlain Y Developing J 44 Friendship Pcs - Southeast Academy Y Developing J 44 Friendship Pcs - Southeast Academy Y Developing J 42 Hart MS Y Developing J 37 Hendley ES Y Developing J 37 Hope Community Pcs - Lamond Campus Y Developing J 37 Hope Community Pcs - Lamond Campus Y Developing J 32 Idea Pcs Y Developing J 32 Idea Pcs Y Developing J 32 Ideal Academy Pcs - Main Campus Y Developing J 43 Ideal Academy Pcs - North Capitol Street Campus Y Developing J 43 Ideal Academy Pcs - Peabody Street Campus Y Developing J 43 Imagine Southeast Pcs Y Developing J 36 Imagine Southeast Pcs Y Developing J 35 Ketcham ES Y Developing J 35 Ketcham ES Y Developing J 35 Ketcham ES Y Developing J 36 King ES Y Developing J 36 King ES Y Developing J 38 Marshall ES Y Developing J 38 Maya Angelou Pcs - Middle School Campus Y Developing J 38 Maya Angelou Pcs - Middle School Campus Y Developing J 38 Maya Angelou Pcs - Middle School Campus Y Developing J 38 Maya Angelou Pcs - Middle School Campus Y Developing J 38 Maya Angelou Pcs - Middle School Campus Y Developing J 39 Nalle ES Y Developing J 335 Nia Community Pcs
Community Academy Amos III Campus - Armstrong Y Developing J 35 Coolidge SHS Y Developing J 35 Friendship Pcs - Blow-Pierce Y Developing J 43 Friendship Pcs - Camberlain Y Developing J 44 Friendship Pcs - Southeast Academy Y Developing J 44 Friendship Pcs - Southeast Academy Y Developing J 42 Hart MS Y Developing J 37 Hendley ES Y Developing J 37 Hope Community Pcs - Lamond Campus Y Developing J 37 Hope Community Pcs - Lamond Campus Y Developing J 32 Idea Pcs Y Developing J 32 Idea Pcs Y Developing J 32 Ideal Academy Pcs - Main Campus Y Developing J 43 Ideal Academy Pcs - North Capitol Street Campus Y Developing J 43 Ideal Academy Pcs - Peabody Street Campus Y Developing J 43 Imagine Southeast Pcs Y Developing J 36 Imagine Southeast Pcs Y Developing J 35 Ketcham ES Y Developing J 35 Ketcham ES Y Developing J 35 Ketcham ES Y Developing J 36 King ES Y Developing J 36 King ES Y Developing J 38 Marshall ES Y Developing J 38 Maya Angelou Pcs - Middle School Campus Y Developing J 38 Maya Angelou Pcs - Middle School Campus Y Developing J 38 Maya Angelou Pcs - Middle School Campus Y Developing J 38 Maya Angelou Pcs - Middle School Campus Y Developing J 38 Maya Angelou Pcs - Middle School Campus Y Developing J 39 Nalle ES Y Developing J 335 Nia Community Pcs
Coolidge SHS Y Developing J 43 Friendship Pcs - Blow-Pierce Y Developing J 43 Friendship Pcs - Chamberlain Y Developing J 44 Friendship Pcs - Chamberlain Y Developing J 42 Hart MS Hendley ES Hope Community Pcs - Lamond Campus Hope Community Pcs - Lamond Campus Y Developing J 37 Hope Community Pcs - Lamond Campus Y Developing J 32 Idea Pcs Y Developing J 32 Idea Pcs Y Developing J 43 Ideal Academy Pcs - Main Campus Y Developing J 43 Ideal Academy Pcs - North Capitol Street Campus Y Developing J 43 Ideal Academy Pcs - Peabody Street Campus Y Developing J 43 Imagine Southeast Pcs Y Developing J 36 Jefferson MS Y Developing J 36 Kenilworth ES Y Developing J 35 Ketcham ES Y Developing J 35 Ketcham ES Y Developing J 36 King ES Y Developing J 33 LaSalle-Backus EC Y Developing J 33 LaSalle-Backus EC Y Developing J 33 Marshall ES Y Developing J 33 Marshall ES Y Developing J 38 Marshall ES Nary Mcleod Bethune Day Academy Pcs - Slowe-Brookland C Y Developing J 38 Maya Angelou Pcs - Middle School Campus Y Developing J 39 Nalle ES Y Developing J 39
Coolidge SHS Y Developing J 43 Friendship Pcs - Blow-Pierce Y Developing J 43 Friendship Pcs - Chamberlain Y Developing J 44 Friendship Pcs - Chamberlain Y Developing J 42 Hart MS Hendley ES Hope Community Pcs - Lamond Campus Hope Community Pcs - Lamond Campus Y Developing J 37 Hope Community Pcs - Lamond Campus Y Developing J 32 Idea Pcs Y Developing J 32 Idea Pcs Y Developing J 43 Ideal Academy Pcs - Main Campus Y Developing J 43 Ideal Academy Pcs - North Capitol Street Campus Y Developing J 43 Ideal Academy Pcs - Peabody Street Campus Y Developing J 43 Imagine Southeast Pcs Y Developing J 36 Jefferson MS Y Developing J 36 Kenilworth ES Y Developing J 35 Ketcham ES Y Developing J 35 Ketcham ES Y Developing J 36 King ES Y Developing J 33 LaSalle-Backus EC Y Developing J 33 LaSalle-Backus EC Y Developing J 33 Marshall ES Y Developing J 33 Marshall ES Y Developing J 38 Marshall ES Nary Mcleod Bethune Day Academy Pcs - Slowe-Brookland C Y Developing J 38 Maya Angelou Pcs - Middle School Campus Y Developing J 39 Nalle ES Y Developing J 39
Friendship Pcs - Blow-Pierce Y Developing J 44 Friendship Pcs - Chamberlain Y Developing J 44 Friendship Pcs - Southeast Academy Y Developing J 42 Hart MS Y Developing J 37 Hendley ES Y Developing J 37 Hope Community Pcs - Lamond Campus Y Developing J 37 Howard Road Academy Pcs - Main Campus Y Developing J 32 Idea Pcs Y Developing J 32 Idea Pcs Y Developing J 33 Ideal Academy Pcs - North Capitol Street Campus Y Developing J 43 Ideal Academy Pcs - Peabody Street Campus Y Developing J 43 Ideal Academy Pcs - Peabody Street Campus Y Developing J 36 Imagine Southeast Pcs Y Developing J 36 Jefferson MS Y Developing J 36 Kenilworth ES Y Developing J 35 Ketcham ES Y Developing J 35 Ketcham ES Y Developing J 36 King ES Y Developing J 36 Marshall ES Y Developing J 33 Marshall ES Y Developing J 33 Marshall ES Y Developing J 33 Marshall ES Y Developing J 38 Marshall ES Y Developing J 39 Nalle ES Y Developing J 39
Friendship Pcs - Southeast Academy Y Developing J 37 Hendley ES Y Developing J 37 Hope Community Pcs - Lamond Campus Y Developing J 44 Howard Road Academy Pcs - Main Campus Y Developing J 32 Idea Pcs Y Developing J 32 Idea Pcs Idea Pcs - North Capitol Street Campus Y Developing J 43 Ideal Academy Pcs - Peabody Street Campus Y Developing J 43 Imagine Southeast Pcs Y Developing J 43 Imagine Southeast Pcs Y Developing J 43 Kenilworth ES Y Developing J 43 Ketcham ES Y Developing J 43 Kimball ES Y Developing J 36 King ES Y Developing J 35 Leckie ES Y Developing J 35 Marshall ES Y Developing J 35 Marshall ES Y Developing J 38 Marshall ES Y Developing J 38 Marshall ES Y Developing J 38 Marya Angelou Pcs - Middle School Campus Nalle ES Y Developing J 39 Nalle ES
Friendship Pcs - Southeast Academy Priendship Pcs - Southeast Academy Priendship Pcs - Southeast Academy Pcs - Mars MS Perveloping Pcs - Lamond Campus Pcs - Lamond Campus Pcs - Lamond Campus Pcs - Main Campus Pcs - North Capitol Street Campus Pcs - North Capitol Street Campus Pcs - Peabody Pcs - Peabody Street Campus Pcs - Peabody Pcs - Peabody Pcs - Peabody Pcs - Peabody Pcs -
Hendley ES Hope Community Pcs - Lamond Campus Y Developing J 44 Howard Road Academy Pcs - Main Campus Y Developing J 32 Idea Pcs Y Developing J 43 Ideal Academy Pcs - North Capitol Street Campus Y Developing J 43 Ideal Academy Pcs - Peabody Street Campus Y Developing J 43 Imagine Southeast Pcs Y Developing J 43 Imagine Southeast Pcs Y Developing J 43 Kenilworth ES Y Developing J 43 Kenilworth ES Y Developing J 43 Kimball ES Y Developing J 43 Kimball ES Y Developing J 43 Kanilworth ES Y Developing J 41 Kimball ES Y Developing J 43 Kimg ES Y Developing J 43 King ES Y Developing J 43 Kanilworth ES Y Developing J 43 King ES Y Developing J 43 King ES Y Developing J 43 Kanilworth ES Y Developing J 43 King ES Nary Mcleod Bethune Day Academy Pcs - Slowe-Brookland C Y Developing J 40 Miner ES Y Developing J 40 Miner ES Y Developing J 33 Nalle ES Nia Community Pcs
Hope Community Pcs - Lamond Campus  Howard Road Academy Pcs - Main Campus  Y Developing  J 32  Idea Pcs  Y Developing  J 43  Ideal Academy Pcs - North Capitol Street Campus  Y Developing  J 43  Ideal Academy Pcs - Peabody Street Campus  Y Developing  J 43  Imagine Southeast Pcs  Y Developing  J 36  Jefferson MS  Kenilworth ES  Y Developing  J 43  Kenilworth ES  Y Developing  J 43  Ketcham ES  Y Developing  J 43  Kimball ES  Y Developing  J 45  Kimball ES  Y Developing  J 46  King ES  Y Developing  J 43  LaSalle-Backus EC  Y Developing  J 43  LaSalle-Backus EC  Y Developing  J 43  MacFarland MS (Lincoln Hill Cluster)  Y Developing  J 41  MacFarland MS (Lincoln Hill Cluster)  Y Developing  J 38  Marshall ES  Y Developing  J 38  Mary Mcleod Bethune Day Academy Pcs - Slowe-Brookland C Y Developing  J 38  Maya Angelou Pcs - Middle School Campus  Y Developing  J 39  Nalle ES  Y Developing  J 39  Nalle ES  Y Developing  J 35  Na Developing  J 35  Na Developing  J 36  Na Developing  J 38  Na J 38  Na Developing  J 39  Nalle ES  Y Developing  J 39  Nalle ES  Y Developing  J 39  Nalle ES
Howard Road Academy Pcs - Main Campus Idea Pcs Idea Pcs Y Developing J 43 Ideal Academy Pcs - North Capitol Street Campus Y Developing J 43 Ideal Academy Pcs - Peabody Street Campus Y Developing J 43 Imagine Southeast Pcs Y Developing J 36 Jefferson MS Y Developing J 43 Kenilworth ES Y Developing J 43 Ketcham ES Y Developing J 43 Ketcham ES Y Developing J 43 Kimball ES Y Developing J 41 Kimball ES Y Developing J 43 LaSalle-Backus EC Y Developing J 43 LaSalle-Backus EC Y Developing J 43 MacFarland MS (Lincoln Hill Cluster) Y Developing J 41 MacFarland MS (Lincoln Hill Cluster) Y Developing J 38 Marshall ES Y Developing J 38 Mary Mcleod Bethune Day Academy Pcs - Slowe-Brookland C Y Developing J 38 Maya Angelou Pcs - Middle School Campus Y Developing J 39 Nalle ES Y Developing J 39 Nalle ES Y Developing J 35 Nia Community Pcs
Idea PcsYDevelopingJ43Ideal Academy Pcs - North Capitol Street CampusYDevelopingJ43Ideal Academy Pcs - Peabody Street CampusYDevelopingJ43Imagine Southeast PcsYDevelopingJ36Jefferson MSYDevelopingJ43Kenilworth ESYDevelopingJ35Ketcham ESYDevelopingJ41Kimball ESYDevelopingJ36King ESYDevelopingJ36LaSalle-Backus ECYDevelopingJ35Leckie ESYDevelopingJ35MacFarland MS (Lincoln Hill Cluster)YDevelopingJ38Marshall ESYDevelopingJ35Mary Mcleod Bethune Day Academy Pcs - Slowe-Brookland C YDevelopingJ38Maya Angelou Pcs - Middle School CampusYDevelopingJ39Malle ESYDevelopingJ39Nalle ESYDevelopingJ35Nia Community PcsYDevelopingJ35
Ideal Academy Pcs - North Capitol Street Campus Ideal Academy Pcs - Peabody Street Campus Imagine Southeast Pcs Imagine Southeast Pcs Ideal Academy Pcs - Peabody Street Campus Imagine Southeast Pcs Ideal Academy Pcs - Peabody Street Campus Imagine Southeast Pcs Ideal Academy Pcs - Peabody Street Campus Imagine Southeast Pcs Ideal Academy Pcs - Peabody Street Campus Imagine Southeast Pcs Ideal Academy Pcs - Peabody Street Campus Imagine Southeast Pcs Ideal Academy Pcs - Slowe-Brookland Cypeveloping Ideal Academy Pcs - Slowe-Brookland Cypeveloping Ideal Academy Pcs - Middle School Campus Imagine Southeast Pcs Ideal Academy Pcs - Slowe-Brookland Cypeveloping Ideal Academy Pcs - Slowe-Brookland Cypeveloping Ideal Academy Pcs - Middle School Campus Ideal Academy Pcs - Slowe-Brookland Cypeveloping Ideal Academy Pcs - Middle School Campus Ideal Academy
Ideal Academy Pcs - Peabody Street CampusYDevelopingJ43Imagine Southeast PcsYDevelopingJ36Jefferson MSYDevelopingJ43Kenilworth ESYDevelopingJ35Ketcham ESYDevelopingJ41Kimball ESYDevelopingJ36King ESYDevelopingJ43LaSalle-Backus ECYDevelopingJ35Leckie ESYDevelopingJ41MacFarland MS (Lincoln Hill Cluster)YDevelopingJ38Mary Mcleod Bethune Day Academy Pcs - Slowe-Brookland C YDevelopingJ38Maya Angelou Pcs - Middle School CampusYDevelopingJ39Miner ESYDevelopingJ39Nalle ESYDevelopingJ35Nia Community PcsYDevelopingJ35
Imagine Southeast Pcs  Jefferson MS  Kenilworth ES  Ketcham ES  Ketcham ES  Y Developing  J 35  Ketcham ES  Y Developing  J 35  Ketcham ES  Y Developing  J 41  Kimball ES  Y Developing  J 36  King ES  Y Developing  J 35  Leckie ES  Y Developing  J 35  Leckie ES  Y Developing  J 35  MacFarland MS (Lincoln Hill Cluster)  Y Developing  J 38  Marshall ES  Y Developing  J 38  Mary Mcleod Bethune Day Academy Pcs - Slowe-Brookland C Y  Miner ES  Y Developing  J 38  Maya Angelou Pcs - Middle School Campus  Y Developing  J 39  Nalle ES  Y Developing  J 39  Nalle ES  Y Developing  J 35  Nia Community Pcs
Jefferson MSYDevelopingJ43Kenilworth ESYDevelopingJ35Ketcham ESYDevelopingJ41Kimball ESYDevelopingJ36King ESYDevelopingJ43LaSalle-Backus ECYDevelopingJ35Leckie ESYDevelopingJ41MacFarland MS (Lincoln Hill Cluster)YDevelopingJ38Marshall ESYDevelopingJ35Mary Mcleod Bethune Day Academy Pcs - Slowe-Brookland C YDevelopingJ38Maya Angelou Pcs - Middle School CampusYDevelopingJ39Miner ESYDevelopingJ39Nalle ESYDevelopingJ35Nia Community PcsYDevelopingJ35
Kenilworth ES  Ketcham ES  Y  Developing  J  41  Kimball ES  Y  Developing  J  36  King ES  Y  Developing  J  43  LaSalle-Backus EC  Y  Developing  J  35  Leckie ES  Y  Developing  J  43  LaSalle-Backus EC  Y  Developing  J  41  MacFarland MS (Lincoln Hill Cluster)  MacFarland MS (Lincoln Hill Cluster)  Y  Developing  J  38  Marshall ES  Y  Developing  J  38  Mary Mcleod Bethune Day Academy Pcs - Slowe-Brookland C Y  Developing  J  38  Maya Angelou Pcs - Middle School Campus  Y  Developing  J  39  Nalle ES  Y  Developing  J  39  Nalle ES  Y  Developing  J  39  Nalle Community Pcs
Ketcham ESYDevelopingJ41Kimball ESYDevelopingJ36King ESYDevelopingJ43LaSalle-Backus ECYDevelopingJ35Leckie ESYDevelopingJ41MacFarland MS (Lincoln Hill Cluster)YDevelopingJ38Marshall ESYDevelopingJ35Mary Mcleod Bethune Day Academy Pcs - Slowe-Brookland C YDevelopingJ38Maya Angelou Pcs - Middle School CampusYDevelopingJ39Miner ESYDevelopingJ39Nalle ESYDevelopingJ35Nia Community PcsYDevelopingJ32
Kimball ES  King ES  Y Developing  J 43  LaSalle-Backus EC  Y Developing  J 35  Leckie ES  Y Developing  J 41  MacFarland MS (Lincoln Hill Cluster)  Y Developing  J 38  Marshall ES  Y Developing  J 38  Mary Mcleod Bethune Day Academy Pcs - Slowe-Brookland C Y Developing  Maya Angelou Pcs - Middle School Campus  Y Developing  J 38  Maya Angelou Pcs - Middle School Campus  Y Developing  J 39  Nalle ES  Y Developing  J 39  Nalle ES  Y Developing  J 39  Nalle Community Pcs
King ES  LaSalle-Backus EC  Y Developing  J 35  Leckie ES  Y Developing  J 41  MacFarland MS (Lincoln Hill Cluster)  Marshall ES  Mary Mcleod Bethune Day Academy Pcs - Slowe-Brookland C Y Developing  Miner ES  Nalle ES  Y Developing  J 38  Maya Angelou Pcs - Middle School Campus  Y Developing  J 39  Nalle ES  Y Developing  J 39  Nalle Community Pcs
LaSalle-Backus EC Y Developing J 35 Leckie ES Y Developing J 41 MacFarland MS (Lincoln Hill Cluster) Y Developing J 38 Marshall ES Y Developing J 35 Mary Mcleod Bethune Day Academy Pcs - Slowe-Brookland C Y Developing J 38 Maya Angelou Pcs - Middle School Campus Y Developing J 40 Miner ES Y Developing J 39 Nalle ES Y Developing J 39 Nia Community Pcs
Leckie ES Y Developing J 41  MacFarland MS (Lincoln Hill Cluster) Y Developing J 38  Marshall ES Y Developing J 35  Mary Mcleod Bethune Day Academy Pcs - Slowe-Brookland C Y Developing J 38  Maya Angelou Pcs - Middle School Campus Y Developing J 40  Miner ES Y Developing J 39  Nalle ES Y Developing J 35  Nia Community Pcs Y Developing J 35
MacFarland MS (Lincoln Hill Cluster)YDevelopingJ38Marshall ESYDevelopingJ35Mary Mcleod Bethune Day Academy Pcs - Slowe-Brookland C YDevelopingJ38Maya Angelou Pcs - Middle School CampusYDevelopingJ40Miner ESYDevelopingJ39Nalle ESYDevelopingJ35Nia Community PcsYDevelopingJ32
Marshall ESYDevelopingJ35Mary Mcleod Bethune Day Academy Pcs - Slowe-Brookland C YDevelopingJ38Maya Angelou Pcs - Middle School CampusYDevelopingJ40Miner ESYDevelopingJ39Nalle ESYDevelopingJ35Nia Community PcsYDevelopingJ32
Mary Mcleod Bethune Day Academy Pcs - Slowe-Brookland C Y Developing J 38  Maya Angelou Pcs - Middle School Campus Y Developing J 40  Miner ES Y Developing J 39  Nalle ES Y Developing J 35  Nia Community Pcs Y Developing J 35
Maya Angelou Pcs - Middle School CampusYDevelopingJ40Miner ESYDevelopingJ39Nalle ESYDevelopingJ35Nia Community PcsYDevelopingJ32
Miner ESYDevelopingJ39Nalle ESYDevelopingJ35Nia Community PcsYDevelopingJ32
Nalle ESYDevelopingJ35Nia Community PcsYDevelopingJ32
Nia Community Pcs Y Developing J 32
Neves FC
Noyes EC Y Developing J 34
Orr ES Y Developing J 34
Payne ES Y Developing J 36
Plummer ES Y Developing J 39
Randle Highlands ES Y Developing J 41
River Terrace ES Y Developing J 38
Ronald Brown MS Y Developing J 40
Shaed EC Y Developing J 41
Shaw MS @ Garnet-Patterson Y Developing J 40
Simon ES Y Developing J 36
Smothers ES Y Developing J 35
Terrell, M.C./McGogney ES Y Developing J 28
Thomas ES Y Developing J 29
Truesdell EC Y Developing J 42
Turner ES @ Green Y Developing J 44
Walker-Jones EC Y Developing J 32
Whittier EC Y Developing J 42
William E. Doar, Jr. Pcs - Middle And High Schools Campus Y Developing J 43
Winston EC Y Developing J 38

#### 2010-11 Performance-Progress Index Scores and Classification

				×
		>	Dept of Ed Codes	All Students Index
School Name		Final Category	υ υ	ıts I
		Cate	of E	ıder
00	Title I	al C	td.	Stu
Cardozo SHS	Υ	Focus	G	29
Thomson ES	Υ	Focus	G	42
Booker T. Washington Public Charter High School	Y	Focus	G	35
Brightwood EC	Y	Focus	G	38
Center City Pcs - Brightwood Campus	Y	Focus	G	43
Center City Pcs - Congress Heights Campus	Y	Focus	G	33
Cooke, H.D. ES	Y	Focus	G	32
Garrison ES	Y	Focus	G	37
Houston ES	Y	Focus	G G	36 25
Maya Angelou Pcs - Shaw Campus Patterson ES	Y Y	Focus Focus	G	25 30
School For The Arts In Learning Pcs	Ϋ́		G	30 29
Seaton ES	Ϋ́	Focus Focus	G	29 39
Takoma EC	Ϋ́	Focus	G	51
Thea Bowman Preparatory Academy Pcs	Ϋ́	Focus	G	28
Tyler ES	Y	Focus	G	30
William E. Doar, Jr. Pcs - North West Campus	Y	Focus	G	32
Tuition Grant-DCPS Non Public	N	Priority	C	16
Youth Engagement Academy	N	Priority	C	17
Aiton ES	Y	Priority	C	24
Amidon-Bowen ES	Y	Priority	C	23
Ballou SHS	Y	Priority	C	23
Davis ES	Y	Priority	C	22
Drew ES	Υ	Priority	C	22
Ferebee-Hope ES	Υ	Priority	C	15
Hamilton Center	Υ	Priority	С	21
Harris, C.W. ES	Υ	Priority	С	19
Malcolm X ES	Υ	Priority	С	22
Maya Angelou Pcs - Evans Campus	Υ	Priority	С	24
Moten ES @ Wilkinson	Υ	Priority	С	22
Septima Clark Pcs	Υ	Priority	С	20
Wheatley EC	Υ	Priority	С	24
Woodson, H.D. SHS	Υ	Priority	С	16
Roosevelt SHS	Υ	Priority	D	27
Anacostia SHS	Υ	Priority	Е	13
Browne EC	Υ	Priority	Ε	35
Dunbar SHS	Υ	Priority	Е	25
Eastern SHS	Υ	Priority	Е	N
Garfield ES	Υ	Priority	Е	11
Johnson MS	Υ	Priority	Е	22
Kelly Miller MS	Υ	Priority	Е	32
Kramer MS	Υ	Priority	E	31
Luke C. Moore Academy SHS	Υ	Priority	E	33
Options Pcs	Y	Priority	E	18
Prospect LC	Y	Priority	E	28
Savoy ES	Y	Priority	E	23
Spingarn SHS	Υ	Priority	E	15

#### 2010-11 Performance-Progress Index Scores and Classification

School Name	Title I	Final Category	Dept of Ed Codes	All Students Index
Stanton ES	Υ	Priority	Ε	17
Ballou STAY	N	N	K	N
Child and Family Services	N	N	K	N
CHOICE Academy MS/SHS	N	N	K	N
Incarcerated Youth Program, Correctional Detention Facility	N	N	K	N
LaShawn-DCPS Non-Public	N	N	K	N
Residential - DCPS Non-Public	N	N	K	N
Spingarn STAY	N	N	K	N
Youth Services Center	N	N	K	N
Lee, Mamie D. School	Υ	N	K	N
Sharpe Health School	Υ	N	K	N
The Next Step, PCS	Υ	N	K	N
Transition Academy @ Shadd	Υ	N	K	N

# ATTACHMENT 10, 11



# Race to the Top Teacher and Principal Evaluation System Requirements June 16, 2011

**Purpose**: The Race to the Top application, Memorandum of Understanding, and Year 1 Scopes of Work commit participating LEAs to ensuring that their teacher and principal evaluation systems meet specific criteria. While the primary criteria are outlined in the RTTT application and MOU, OSSE staff members worked with Human Capital Task Force participants to further define these criteria and to develop rubrics for evaluating LEAs' teacher and principal evaluation plans. The requirements and rubrics are included in this document and will be used to assess participating LEAs' teacher and principal evaluation plans.

Process: LEAs will submit a Teacher and Principal Evaluation Plan to <a href="mailto:osse.rttt@dc.gov">osse.rttt@dc.gov</a> that responds to each of the requirements in this document. OSSE staff will then work with Human Capital Task Force members to conduct a blind review of the evaluation plans using the rubrics included in this document. The plans should address all criteria outlined in the rubrics and ensure that the appropriate documents will be available when OSSE begins the monitoring process. LEAs will also complete the Teacher Evaluation Template and Principal Evaluation Template included in this document to provide evidence for several of the criteria. Some of the components of the Templates will be completed and submitted with the evaluation plans, while other components will be completed after one year of implementation and will be reviewed during the monitoring process.

**Due Date**: Plans will be reviewed on a rolling basis beginning June 1, but must be submitted by July 29, 2011. OSSE will return plans within three weeks of submission.

Please review the following requirements and submit your Teacher and Principal Evaluation Plans to

osse.rttt@dc.gov by July 29, 2011. When drafting your plan, please refrain from using any identifying markers (i.e., LEA names and logos) so OSSE may conduct a blind review. For approval, the plan must meet the required elements of each section, achieving a label of "sufficient" or "meets criteria" for all. If not approved, the LEA must submit revisions based on the feedback provided.

LEA ID:	
Reviewer ID:	
Plan Approved:	
Plan Not Approved:	

#### Teacher Evaluation System Requirements

- Student growth counts for at least 50% of a teacher's evaluation. LEAs will report on the
  components of their evaluation systems and the percentages assigned to each component using
  the Teacher Evaluation Template. LEAs should indicate that the common, value added measure
  adopted by RTTT participating LEAs will account for 50% of the evaluation rating for English/
  Language Arts and mathematics teachers in grades 4-8.
- The LEA has an annual evaluation process. The LEA will reference its unique evaluation
  documents that indicate that the LEA has an annual evaluation process for every teacher and
  will make available evidence that evaluations have occurred during the monitoring process.
- 3. Use evaluations to support individualized professional development. LEAs will provide a narrative explanation that demonstrates that evaluation information informs professional development. LEAs may reference an evaluation document that includes an area for next steps or action items to address teachers' areas of weakness, documentation of verbal feedback and next steps or action items, an individual professional development plan template, or an aggregate professional development plan for the school that is informed by the individual needs of teachers. An LEA may offer other evidence that demonstrates that evaluations are informing professional development.
- Use evaluations to inform compensation, promotion, retention, tenure and/or full
  certification, and removal. LEAs will explain how evaluation information will inform decisions
  about compensation, promotion, retention, and/or removal.
  - a. The annual evaluation must include the common student value added measure as 50% of the evaluation rating for English/Language Arts and mathematics teachers in grades 4-8. Because the value added results will likely be available in the summer, LEAs have flexibility in demonstrating how they are using the complete evaluation to inform compensation, promotion, retention, etc. For example, an LEA may indicate that it is providing both preliminary decisions about hiring in the spring and final evaluation reports in the summer. Or an LEA may demonstrate that it is using both current and prior year evaluations (including prior evaluations that include student growth) to inform human capital decisions. However, all LEAs will have to demonstrate that the annual evaluation is used to inform all of these human capital decisions.
  - b. LEAs will also indicate on the Teacher Evaluation Template how individual teachers are rated (using unique teacher identifiers) and the decisions made about that teacher with respect to compensation, promotion, retention, and/or removal. During the monitoring process, OSSE will question a significant disconnect between teacher ratings over time and these decisions, for example, if many teachers rated "1" are retained.
- 5. Includes multiple measures for performance besides the growth measure. LEAs will report on the components of their evaluation systems and the percentages assigned to each component using the Teacher Evaluation Template. The components must include the common teacher value added measure as 50% of the rating for English/Language Arts and mathematics teachers in grades 4-8 and an observation rubric that measures more than one area of performance. Other measures of performance may be included as well. Evaluation systems may address the following areas of performance:

- a. Commitment to school community, mission and values. Includes professional norms and expectations, collaboration with other school staff, character, commitment to the school community, parent engagement.
- Effective lesson planning and instructional delivery. Includes planning, instructional practices, assessment, and use of data.
- Fostering a positive environment for student learning. Includes classroom management, student/teacher interactions, and student engagement.
- 6. Divides effectiveness into four tiers. LEAs will provide narrative descriptions for each tier that describe the full spectrum of performance. The narrative will describe the competencies and skills a teacher at each level is expected to master. LEAs will also describe how a teacher's evaluation score translates into a tier using their evaluation rubric. Finally, after a year of implementation, LEAs will complete the Teacher Evaluation Template, indicating how individual teachers are rated. LEAs should consider the following general guidance in their ratings:
  - highly effective teachers consistently achieve high scores on all elements of an LEA's evaluation system;
  - effective teachers are proficient on almost all elements of a school's evaluation system;
  - minimally effective teachers are those who need additional support in several of the elements of a school's evaluation system; and
  - ineffective teachers are those who are struggling in most of the elements of a school's evaluation system.
- 7. Is used to provide teachers with timely and constructive feedback. LEAs will provide evidence of an evaluation process that includes multiple observations and regular feedback. The feedback will reference the language of the LEA's observation rubric. Evidence of timely and constructive feedback may reference evaluation documents that describe multiple formal and/or informal observations and a post-observation feedback process or another process for providing written or verbal feedback. Other evidence of timely and constructive feedback may be included, as long as it demonstrates that teachers are receiving specific feedback throughout the school year.

Instructions: Please complete the template below indicating the components of your evaluation system. Columns B-E should be completed with the submission of the teacher evaluation plan and should indicate the component of the evaluation system and the weight it represents (for example, observation rubric, 30%). One year after implementation, LEAs should indicate the score for each component of a teacher's rating and the total score each teacher received. The Final Evaluation Rating column should indicate the rating each teacher received.

						Teacher E	valuation	Template						
					Tea			es and Subjects						
Teacher	Raw		Evalu	ation Comp	onents		Final	Final	Date of Final	School's Action				
ID	Value-	50%	%	%	%	%	Score	Evaluation	Evaluation	(retained, not				
	Added Growth Score	A Student Growth	В	С	D	E		Rating (e.g. highly effective, effective)		rehired, fired, promoted, etc.)				
1234														
1235														
1236														
1237					1									
1238														
					Teac	hers in Unto	ested Grad	des and Subject	S					
Teacher			Evalu	ation Comp			Final	Final	Date of Final	School's Action				
ID		%	%	%	%	%	Score	Score	Score	Score	Score	Evaluation	Evaluation	(retained, not
		A Student Growth	В	С	D	E		Rating(e.g. highly effective, effective)		rehired, fired, promoted, etc.)				
1239														
1240														
1241														
						Dana 200								
						Page 226								

#### Teacher Evaluation Plan Rubric

#### Section 1 - Student growth counts for at least 50% of a teacher's evaluation.

LEAs will report on the components of their evaluation systems and the percentages assigned to each component using the Teacher Evaluation Template. LEAs should indicate that the common, value added measure adopted by RTTT participating LEAs will account for 50% of the evaluation rating for English/Language Arts and mathematics teachers in grades 4-8.

MEETS CRITERIA	DOES NOT MEET CRITERIA
The evaluation template indicates that the value added measure adopted by RTTT participating LEAs accounts for 50% of the rating for English/Language Arts and mathematics teachers in grades 4-8.	The evaluation template is not complete or does not indicate that the value added measure adopted by RTTT participating LEAs accounts for 50% of the rating for English/Language Arts and mathematics teachers in grades 4-8.

	Label:
Section 1 Comments/Feedback:	

#### Section 2 - The LEA has an annual evaluation process.

The LEA will reference its unique evaluation documents that indicate that the LEA has an annual evaluation process for every teacher and will make available evidence that evaluations have occurred during the monitoring process.

MEETS CRITERIA	DOES NOT MEET CRITERIA
Narrative description indicates the LEA conducts an annual evaluation process for every teacher.	Narrative description does not indicate that the LEA conducts an annual evaluation process for every teacher.

	Label:
Section 2 Comments/Feedback:	

#### Section 3 - Use evaluations to support individualized professional development.

LEAs will provide a narrative explanation that demonstrates that evaluation information informs professional development. LEAs may reference an evaluation document that includes an area for next steps or action items to address teachers' areas of weakness, documentation of verbal feedback and next steps or action items, an individual professional development plan template, or an aggregate professional development plan for the school that is informed by the individual needs of teachers. An LEA may offer other evidence that demonstrates that evaluations are informing professional development.

SUFFICIENT	LIMITED <sup>1</sup>	NOT PROVIDED
A narrative explanation references an evaluation document, individual professional development plan, schoolwide professional development plan, or other document that offers clear evidence that individual teachers' evaluation results are informing future professional development plans.	A narrative explanation references an evaluation document, individual professional development plan, schoolwide professional development plan, or other document that demonstrates a tentative connection between individual teachers' evaluation results and future professional development plans.	No explanation is provided or the explanation does not demonstrate a connection between evaluation results and professional development plans.

	Label:
Section 3 Comments/Feedback:	

<sup>&</sup>lt;sup>1</sup> If an LEA achieves a rating of Limited or Not Provided, the plan will not be approved and LEA staff will need to address the comments and revise the response.

Section 4 – Use evaluations to inform compensation, promotion, retention, tenure and/or full certification, and removal.

LEAs will explain how evaluation information will inform decisions about compensation, promotion, retention, and/or removal. The annual evaluation must include the common student value added measure as 50% of the evaluation rating for English/Language Arts and mathematics teachers in grades 4-8. Because the value added results will likely be available in the summer, LEAs have flexibility in demonstrating how they are using the complete evaluation to inform compensation, promotion, retention, etc. For example, an LEA may indicate that it is providing both preliminary decisions about hiring in the spring and final evaluation reports in the summer. Or an LEA may demonstrate that it is using both current and prior year evaluations (including prior evaluations that include student growth) to inform human capital decisions. However, all LEAs will have to demonstrate that the annual evaluation is used to inform all of these human capital decisions.

LEAs will also indicate on the Teacher Evaluation Template how individual teachers are rated (using unique teacher identifiers) after one year of implementation and the decisions made about that teacher with respect to compensation, promotion, retention, and/or removal. During the monitoring process, OSSE will question a significant disconnect between teacher ratings over time and these decisions, for example, if many teachers rated "1" are retained.

SUFFICIENT	LIMITED <sup>2</sup>	NOT PROVIDED
There is clear evidence that teacher evaluation results inform compensation, promotion, retention, tenure and/or full certification, and removal.	There is very little evidence that teacher evaluation results inform compensation, promotion, retention, tenure and/or full certification, and removal.	There is no evidence that teacher evaluation results inform compensation, promotion, retention, tenure and/or full certification, and removal.

Label:		
Label.		

<sup>&</sup>lt;sup>2</sup> If an LEA achieves a rating of Limited or Does Not Meet Criteria, the plan will not be approved and LEA staff will need to address the comments and revise the response.

Section 4 Comments/Feedback:	

#### Section 5 - Includes multiple measures for performance besides the growth measure.

LEAs will report on the components of their evaluation systems and the percentages assigned to each component using the Teacher Evaluation Template. The components must include the common teacher value added measure as 50% of the rating for English/Language Arts and Mathematics teachers in grades 4-8 and an observation rubric that measures more than one area of performance. Other measures of performance may be included as well. Evaluation systems may address the following areas of performance:

- a. Commitment to school community, mission and values. Includes professional norms and expectations, collaboration with other school staff, character, commitment to the school community, parent engagement.
- Effective lesson planning and instructional delivery. Includes planning, instructional practices, assessment, and use of data.
- c. Fostering a positive environment for student learning. Includes classroom management, student/teacher interactions, and student engagement.

MEETS CRITERIA	DOES NOT MEET CRITERIA
The evaluation system includes an observation rubric that addresses more than one area of practice.	The evaluation system does not include an observation rubric that addresses more than one area of practice.

	Label:
Section 5 Comments/Feedback:	

#### Section 6 - Divides effectiveness into four tiers.

LEAs will provide narrative descriptions for each tier that describe the full spectrum of performance. The narrative will describe the competencies and skills a teacher at each level is expected to master. LEAs will also describe how a teacher's evaluation score translates into a tier using their evaluation rubric. Finally, after a year of implementation, LEAs will complete the Teacher Evaluation Template, indicating how individual teachers are rated. LEAs should consider the following general guidance in their ratings:

- highly effective teachers consistently achieve high scores on all elements of an LEA's evaluation system;
- effective teachers are proficient on almost all elements of a school's evaluation system;
- minimally effective teachers are those who need additional support in several of the elements of a school's evaluation system; and
- ineffective teachers are those who are struggling in most of the elements of a school's evaluation system.

SUFFICIENT	LIMITED <sup>3</sup>	NOT PROVIDED
Four tiers of performance that describe the full spectrum of performance are very clearly defined and the cut off points for each are indicated.	The definitions of the four tiers of performance are vague, do not describe a full spectrum of performance, do not describe cut off points for each tier, or are incomplete.	The LEA does not have definitions for each tier.

	Label:
Section 6 Comments/Feedback:	

<sup>&</sup>lt;sup>3</sup> If an LEA achieves a rating of Limited or Does Not Meet Criteria, the plan will not be approved and LEA staff will need to address the comments and revise the response.

#### Section 7 – Is used to provide teachers with timely and constructive feedback.

LEAs will provide evidence of an evaluation process that includes multiple observations and regular feedback. The feedback will reference the language of the LEA's observation rubric. Evidence of timely and constructive feedback may reference evaluation documents that describe multiple formal and/or informal observations and a post-observation feedback process or another process for providing written or verbal feedback. Other evidence of timely and constructive feedback may be included, as long as it demonstrates that teachers are receiving specific feedback throughout the school year.

SUFFICIENT	LIMITED <sup>4</sup>	NOT PROVIDED
The LEA demonstrates it is giving teachers timely and constructive feedback at several points throughout the school year.	The LEA demonstrates it is giving teachers timely and constructive feedback once during the school year.	The LEA did not provide evidence that it is giving teachers timely and constructive feedback.

	Label:
Section 7 Comments/Feedback:	

<sup>&</sup>lt;sup>4</sup> If an LEA achieves a rating of Limited or Does Not Meet Criteria, the plan will not be approved and LEA staff will need to address the comments and revise the response.

# Principal Evaluation System Requirements

- Student outcome metrics account for a significant proportion of a principal's evaluation. LEAs
  will report on the components of their evaluation systems and the percentages assigned to each
  component using the Principal Evaluation Template. LEAs will demonstrate that student
  outcome metrics (e.g. student growth, student performance, student attendance) account for a
  significant proportion of a principal's rating. LEAs will explain how their student outcome
  metrics and the weights assigned to them are consistent with their school mission, values, and
  goals.
- The LEA has an annual evaluation process. The LEA will reference its unique evaluation documents that indicate that the LEA has an annual evaluation process for every principal and will make available evidence that evaluations have occurred during the monitoring process.
- 3. Use evaluations to inform human capital decisions. LEAs will explain how evaluation information will inform human capital decisions such as decisions about principals' professional development, compensation, promotion, retention, and/or removal. For example, an LEA might indicate that principals who are highly effective will be considered for a bonus and those who are rated ineffective will be coached by a mentor. During the monitoring process, OSSE will question a significant disconnect between principal ratings over time and these decisions, for example, if many principals rated "1" are retained.
- 4. Includes multiple, qualitative measures of performance. LEAs will report on the components of their evaluation systems and the percentages assigned to each component using the Principal Evaluation Template. The components must include more than one qualitative measure. Evaluation systems may include the following qualitative measures of performance:
  - Parent, staff, and/or student surveys
  - b. Compliance with state or federal regulations
  - c. Compliance with special education requirements
  - d. Principal leadership and competencies
  - e. Measures of teacher practice
- 5. Includes school-specific goals. LEAs will include more than one, measurable, school-specific goal. These goals may also be the system's student outcome metrics. For example, if an LEA includes DC CAS scores as its student outcome metric and gives principals a score of 1-4 based on growth, they may also have a DC CAS school-specific goal to increase student growth by 10%. Following are examples of school-specific goals:
  - Student performance will increase by 5% on the DC CAS.
  - b. Parent participation in the school survey will increase by 20%.
  - c. The achievement gap will close by at least 3 points.
  - d. Graduation rates will increase by 10%.
  - e. Attendance rates will average 95%.
  - f. Detentions will decrease by 10%.
- Divides effectiveness into four tiers. LEAs will provide narrative descriptions for each tier that
  describe the full spectrum of performance and outline the competencies and skills a principal at
  each level is expected to master. LEAs will also describe how each tier is translated into a score

using their evaluation rubric. Finally, after a year of implementation, LEAs will complete the Principal Evaluation Template, indicating how individual principals are rated. LEAs should consider the following general guidance in their ratings:

- highly effective principals consistently achieve high scores on all elements of an LEA's evaluation system;
- · effective principals are proficient on almost all elements of a school's evaluation system;
- minimally effective principals are those who need additional support in several of the elements of a school's evaluation system; and
- ineffective principals are those who are struggling in most of the elements of a school's evaluation system.

example template below for further guidance. the total score each principal received. The Final Evaluation Rating column should indicate the rating each principal received. Please see the principal evaluation plan. LEAs should indicate the score for each component of a principal's rating and the Final Score column should indicate be completed with the submission of the principal evaluation plan. The actual scores should be completed one year after implementation of the component of the evaluation system and the weight it represents (for example, leadership rubric, student achievement). These columns should Instructions: Please complete the template below indicating the components of your evaluation system. Columns A-E should indicate the

	PrincipalID			1234	1235	1236	1237	1238
		%	Α					
	Evalua	%	В					
	Evaluation Components	%	C					
P	onents	%	D					
rincipal Ev		%	П					
<b>Principal Evaluation Template</b>	Final Score							
mplate	Final Evaluation	Rating	(e.g. Highly effective,					
	Date of Final	on	Rating					
	School's Action (retained, not	rehired, promoted	etc.)					

1234			PrincipalID	
ω	Schoolwide School Growth Specific Goals	40%	Evalua	
ω	School Specific Goals	20%	ation Comp	
3	Leadership Framework	30%	onents (score	ø
4	Leadership Family Framework Engagement	5%	Evaluation Components (score for each component)	Example Principal Evaluation Template
2	Special Education Compliance	5%	onent)	oal Evaluation
3.0		Score	Final	Template
Effective	(e.g. Highly effective, effective)	Evaluation	Final	
August 15, 2011	Rating			
Retained		(retained, not	School's Action	

# **Principal Evaluation Plan Rubric**

# Section 1 - Student outcome metrics account for a significant proportion of a principal's evaluation.

LEAs will report on the components of their evaluation systems and the percentages assigned to each component using the Principal Evaluation Template. LEAs will demonstrate that student outcome metrics (e.g. student growth, student performance, student attendance) account for a significant proportion of a principal's rating. LEAs will explain how their student outcome metrics and the weights assigned to them are consistent with their school mission, values, and goals.

SUFFICIENT	LIMITEDS	DOES NOT MEET CRITERIA
The LEA provides a clear and robust explanation of how student outcome metrics are incorporated into the evaluation system and why the proportion represented is significant.	The LEA provides an incomplete or vague explanation of how student outcome metrics are incorporated into the evaluation system and why the proportion represented is significant.	The LEA does not provide an explanation of how student outcome metrics are incorporated into the evaluation system.

	Label:
Section 1 Comments/Feedback:	

<sup>&</sup>lt;sup>5</sup> If an LEA achieves a rating of Limited or Does Not Meet Criteria, the plan will not be approved and LEA staff will need to address the comments and revise the response.

# Section 2 - The LEA has an annual evaluation process.

LEAs will reference their unique evaluation documents that indicate that the LEA has an annual evaluation process for every principal and during the monitoring process will make available evidence that evaluations have occurred.

MEETS CRITERIA	DOES NOT MEET CRITERIA
Narrative description indicates the LEA conducts an annual evaluation process for every principal.	Narrative description indicates the LEA conducts an annual evaluation process for every principal.

	Label:
ection 2 Comments/Feedback:	

# Section 3 - Use evaluations to inform human capital decisions.

LEAs will explain how evaluation information will inform human capital decisions about principals such as decisions about professional development, compensation, promotion, retention, and/or removal. For example, an LEA might indicate that principals who are highly effective will be considered for a bonus and those who are rated ineffective will be coached by a mentor. During the monitoring process, OSSE will question a significant disconnect between principal ratings over time and these decisions, for example, if many principals rated "1" are retained.

SUFFICIENT	LIMITED <sup>6</sup>	NOT PROVIDED
There is clear evidence that principal evaluation results inform human capital decisions.	There is very little evidence that principal evaluation results inform human capital decisions.	There is no evidence that principal evaluation results inform human capital decisions.

	Label:
Section 3 Comments/Feedback:	

<sup>&</sup>lt;sup>6</sup> If an LEA achieves a rating of Limited or Does Not Meet Criteria, the plan will not be approved and LEA staff will need to address the comments and revise the response.

# Section 4 - Includes multiple, qualitative measures of performance.

LEAs will report on the components of their evaluation systems and the percentages assigned to each component using the Principal Evaluation Template. The components must include more than one qualitative measure. Evaluation systems may include the following qualitative measures of performance:

- a. Parent, staff, and/or student surveys
- b. Compliance with state or federal regulations
- c. Compliance with special education requirements
- d. Principal leadership and competencies
- e. Measures of teacher practice

MEETS CRITERIA	DOES NOT MEET CRITERIA
The evaluation system includes more than one qualitative measure.	The evaluation system includes one or no qualitative measures.

	Label:
Section 4 Comments/Feedback:	

# Section 5 - Includes school-specific goals.

LEAs will include more than one, measurable, school-specific goal. These goals may also be the system's student outcome metrics. For example, if an LEA includes DC CAS scores as its student outcome metric and gives principals a score of 1-4 based on growth, they may also have a DC CAS school-specific goal to increase student growth by 10%. Following are examples of school-specific goals:

- a. Student performance will increase by 5% on the DC CAS.
- b. Parent participation in the school survey will increase by 20%.
- c. The achievement gap will close by at least 3 points.
- d. Graduation rates will increase by 10%.
  - e. Attendance rates will average 95%.
- f. Detentions will decrease by 10%.

MEETS CRITERIA	DOES NOT MEET CRITERIA
The evaluation system includes more than one measureable, school- specific goal.	The evaluation system includes one or no measureable, school-specific goals.

	Label:
ection 5 Comments/Feedback:	

# Section 6 - Divides effectiveness into four tiers.

LEAs will provide narrative descriptions for each tier that describe the full spectrum of performance and outline the competencies and skills a principal at each level is expected to master. LEAs will also describe how each tier is translated into a score using their evaluation rubric. Finally, after a year of implementation, LEAs will complete the Principal Evaluation Template, indicating how individual principals are rated. LEAs should consider the following general guidance in their ratings:

- highly effective principals consistently achieve high scores on all elements of an LEA's evaluation system;
- · effective principals are proficient on almost all elements of a school's evaluation system;
- minimally effective principals are those who need additional support in several of the elements of a school's evaluation system; and
- ineffective principals are those who are struggling in most of the elements of a school's evaluation system.

SUFFICIENT	LIMITED <sup>7</sup>	NOT PROVIDED
Four tiers of performance are very clearly defined and the cut off points for each are indicated.	The definitions of the four tiers of performance are vague or incomplete.	The LEA does not have definitions for each tier.

	Label:
Section 6 Comments/Feedback:	

<sup>&</sup>lt;sup>7</sup> If an LEA achieves a rating of Limited or Does Not Meet Criteria, LEA staff will need to address the comments and revise the response.

# **ATTACHMENT 12**

			Principle 1			
Principle 1	State Wide CCSS Professional Development	Beginning June 2011 (ongoing)	OSSE staff, Contractor(s)	Professional development calendar, Summer Leadership Institute agendas, feedback surveys	Staff capacity, alignment of federal and local resources*	Pre-Activity, Space, Capacity, Low-Turnout, Participant Core Knowledge
Principle 1	Community Outreach	Beginning June 2011 (ongoing)	OSSE staff, other stakeholders	Presentation, agendas	Staff capacity	Capacity, Participation
Principle 1	DC CAS Aligned to Common Core - Blueprint Released	June 2011	OSSE staff, Test vendor	Blueprint document	Staff capacity, alignment of federal and local resources*	Completed
Principle 1	Crosswalk Reading Standards to SPED Entry Points	July 2011	OSSE staff	Crosswalk document	Staff capacity	Completed
Principle 1	Conduct Professional Development Needs Survey	August 2011	OSSE staff	Results of survey	Staff capacity	Completed
Principle 1	Distribute Printed CCSS in Math and ELA	August 2011	OSSE staff, School personnel	Distribution list	Staff capacity, alignment of federal and local resources*	Completed
Principle 1	Develop New Composition Prompts Aligned to CCSS and Offer Professional Development on the Transition	November 2011 (ongoing)	OSSE staff, Test Vendor	Sample prompt released, agendas	Alignment of federal and local resources*	Completed

Principle 1	Review Graduation Requirements for Math	February 2012 (ongoing)	OSSE staff, State Board of Education	Final approved policy	Staff capacity	High School / Secondary Math Courses - whether they follow a traditional or integrated pathway
Principle 1	Publish Historical Writing Data	February 2012 (ongoing)	OSSE staff	Data charts	Staff capacity	Gathering all data. Creating an easily defined base line.
Principle 1	Conduct Gap Analysis	February 2012 (in process)	OSSE staff, contractor	Result report	Staff capacity, alignment of federal and local resources*	Capacity, Contracting
Principle 1	Create Transition Units in Math	May 2012 (in process)	OSSE staff, contractor	Sample unit	Staff capacity, alignment of federal and local resources*	Capacity, Providing supportive guidance and information
Principle 1	Distribute PARCC/SBAC Technology Survey	Spring 2012 (in process)	OSSE staff, PARCC	Survey results	Delay in creation of survey	Getting information in a timely fashion, questions from LEAs
Principle 1	Review Draft of Next Generation of Science Standards	Spring 2012 (in process)	OSSE staff, STEM committee, stakeholders	Crosswalk of current to new standards	Delay of release, capacity	Gaps found between current and new standards
Principle 1	Transition SEDS to Align to the CCSS	July 2012	OSSE staff, Vendor	Screen shot of new system	Alignment of federal and local resources*	LEA capacity, Accessing information, Compliance, Capacity, Contracting
Principle 1	Analyze Composition Data and Provide Additional Professional Development	July 2012	OSSE staff	Results	Staff capacity	LEA buy-in
Principle 1	Analyze Science Data	July 2012	OSSE staff, vendor	Results	Staff capacity, additional funding	Data collection and reporting

Principle 1	Engage Stakeholders on Science Blueprint Decisions	July 2012	OSSE staff	Science Blueprint	Staff capacity	LEA buy in
Principle 1	Professional Development for Science	July 2012 (ongoing)	OSSE staff	Materials, agendas, feedback	Staff capacity, alignment of federal and local resources*	LEA buy in, space availability
Principle 1	CCSS Interactive Website	July/Aug 2012 (ongoing)	OSSE staff, Contractor	Web Address	Staff capacity	OCTO, Contract and Procurement, capacity, Meaningful contributions, e.g. videos, resources, etc.
Principle 1	CCSS Assessment Item Development	July/Aug 2012 (ongoing)	DC Educators, OSSE Staff, Vendor	DC developed and owned CCSS assessment items	Alignment of federal and local resources*	Core knowledge, participation
Principle 1	Common Core Parent Institute	July, Aug, Sept 2012	OSSE staff, vendor	Presentation, agendas, feedback survey	Alignment of federal and local resources*	Participation
Principle 1	Summer Workshop for 21 <sup>st</sup> Century Parents and Afterschool Providers	July, Aug, Sept 2012	OSSE staff, vendor	Presentation, agendas, feedback survey	Alignment of federal and local resources*	Participation
Principle 1	Include DC CAS Composition in Accountability Plan	June 2013	OSSE staff	Accountability plan	Staff capacity	Poor test scores
Principle 1	DC CAS Science included in accountability plan	July 2014	OSSE staff	Accountability plan	Staff capacity	Data availability, timeline
			Principle 2			
Principle 2	Data analysis of 2012 DC CAS performance as well as roster confirmation and appeals for 2012 accountability data	June 2012	Office of Innovation and Improvement			
Principle 2	Communication of updated accountability system and changes in the reporting, intervention, accountability, and recognition system	June 2012	Office of Innovation and Improvement			
Principle 2	Reporting school level targets for the 2012-13 school year	June 2012	Office of Innovation and Improvement			

Principle 2	Reporting of 2012 DC CAS results for AMOs, proficiency, and growth	July 2012	Office of Innovation and Improvement		
Principle 2	Develop guidelines with PCSB and DCPS to support for improvement in priority and focus schools	July 2012	Office of Innovation and Improvement		
Principle 2	Revision of Title I grant guidelines and application required for schools that do not meet school level targets	July 2012	Office of Innovation and Improvement		
Principle 2	Guidelines on revision of Title I plans required for schools that do not meet school level targets	July 2012	Office of Innovation and Improvement		
Principle 2	Identification and distribution of school classifications to the public	August 2012	Office of Innovation and Improvement		
Principle 2	Inventory and distribution of list of effective external partners and vendors currently serving	August 2012	Office of Innovation and Improvement		
Principle 2	Technical assistance and monitoring as appropriate	August 2012 and beyond	Office of Innovation and Improvement		
Principle 2	Improvement plans for focus schools due to OSSE for review and recommendations	October 2012	Office of Innovation and Improvement		

			T	1	1	r
Principle 2	Revision of school level Title I plans and use of Title I funds to be completed	October 2012	Office of Innovation and Improvement			
Principle 2	Mid-year progress reports due from DCPS and PCSB for focus and priority schools	January 2013	Office of Innovation and Improvement			
Principle 2	Year-end progress reports due from DCPS and PCSB for focus and priority schools	June 2013	Office of Innovation and Improvement			
			Principle 3			
Principle 3	DC OSSE revision of RTTT evaluation requirements to meet flexibility waiver requirements	June 2012	OSSE staff	Draft Evaluation Guidelines	Two staff members	None
Principle 3	DC OSSE seeks feedback on Evaluation Guidelines from LEAs and Title I Committee of Practitioners	June 2012	DC OSSE Staff	Feedback notes from Title I COP, and LEA Leaders	Two staff members	None
Principle 3	Solicit members for advisory groups to develop Voluntary Teacher, Leader, and Professional Development standards	June 2012	DC OSSE staff	List of members	One staff member to solicit volunteers	Finding effective educators who have the time to participate
Principle 3	Submit evaluation guidelines to USDE for peer review	June 25, 2012	DC OSSE Staff	Proposed Evaluation Guidelines	Two Staff Members	None

Principle 3	Receive feedback from USDE on the evaluation guidelines	June-July 2012	USDE	Feedback from the Department	USDE Staff and Peer Reviewers	Need for prompt turnaround
Principle 3	Finalize, distribute and post evaluation guidelines	As soon as they are approved by the U.S. Department of Education	DC OSSE Staff	Final guidelines that have been distributed to all Title I LEAs and posted on DC OSSE's website	Two Staff Members	Need for prompt turnaround
Principle 3	Develop Voluntary Teacher, Leader, and Professional Development Standards	July – August 2012	DC OSSE Staff, Teacher Task Force, Leader Task Force, Human Capital Task Force	Draft Standards	Two staff members to review model standards and draft DC OSSE standards and then manage the process for getting input and revising the standards	This will be a time-consuming process. We will have to find the staff capacity to do this or contract it out.
Principle 3	Adopt Educator Performance and Professional Development Standards	September 2012	DC OSSE staff	Performance Standards	One staff member to finalize performance standards	None
Principle 3	Provide technical assistance as needed to LEAs creating or revising their evaluation systems	December 2012 – March 2013	DC OSSE Staff	Technical Assistance Log of Issues and Responses	One staff member	None
Principle 3	Create web site with resources on teacher and leader evaluation	December 2012-March 2013	DC OSSE Staff (with contractor)	Web site address	One staff member	Awarding a contract quickly or building on an existing contract vehicle
Principle 3	LEAs submit evaluation system plans to DC OSSE for review and approval	by April 30, 2013	Designated Title I LEA staff	LEA Evaluation System Plans	LEA Staff	None
Principle 3	DC OSSE conducts review process of teacher and leader evaluation systems	May-June 2013	DC OSSE staff	Evaluation Review Tracking Sheet	Two staff members to conduct the review process	Allocating staff time to this activity

Principle 3	DC OSSE sends approval notices to LEAs regarding their evaluation systems/plans	by August 1, 2013	DC OSSE Staff	Approval notices to LEAs	One staff member	None
Principle 3	Non-RTTT LEAs pilot evaluation systems/Full implementation for RTTT LEAs	School year 2013-2014	LEAs/DC OSSE staff	Approved Evaluation Plans, Title I monitoring visits	Staff members to conduct monitoring visits	None
Principle 3	Full implementation of evaluation systems for all Title I LEAs	School year 2014-2015	LEAs/DC OSSE staff	Title I monitoring visits	Staff members to conduct monitoring visits	None

# 2012 DC CAS and DCPS Reading Target Blueprints

# Common Core Transition Blueprint for 2012

# CCSS Grade 2

SR CR # teans # Points 2012 (Target) (Actual) 13 1 14 16 16 41% 41% 13 1 14 16 16 41% 41% 13 7 7 7 1864 1864
--

# CCSS Grade 3

Reporting Category	SR	CR	Total # Items (Target)	Total # Points (Target)	Points 2012 (Actual)	% Points (Target)	% Points 2012 (Actual)
Reading Informational Text	20		21	23	21	43%	39%
-1	18	2	20	24	25	44%	46%
Vocabulary Acquisiton & Use	7	0	7	7	œ	13%	15%
SIATOT	45	3	48	54	54	100%	100%

Informational Text Literary Text

Reporting Category

SR

CR

# Items (Target)

Total # Points (Target)

> % Points (Target)

Vocabulary Development

0

10

TOTALS

**45** 10 20 15

48 10 22 48

54

33% 48% 19%

DC CAS Grade 4

Reporting Category

SR

CR

Total
# Items
(Target)
16

Total # Points (Target) 18 26

33%

% Points (Target)

ocabulary Development

10 20 15

0

1

10

19%

54

100%

TOTALS

2011 Target Blueprint DC CAS Grade 3

Reporting Category	SR	CR	Total # Items (Target)	Total # Points (Target)	Points 2012	% Points (Target)	% Points 2012 (Actual)
Reading Informational Text	20	_	21	23	20	43%	37%
Reading Literary Text	18	2	20	24	26	44%	48%
Vocabulary Acquisiton & Use	7	0	7	7	co	13%	15%
TOTALS	45	3	48	54	54	100%	100%

# 2012 DC CAS and DCPS Reading Target Blueprints

# DC CAS Grade 5

# Informational Text Literary Text Vocabulary Development Reporting Category TOTALS 45 SR 20 10 CR 0 Total # Items (Target) 48 10 # Points (Target) 54 0 % Points (Target) 100% 33% 48% 19%

DC	1
CAS	
0	
rade	١
8	٧

Reporting Category	SR	CR	Total # Items (Target)	Total # Points (Target)	% Points (Target)
nformational Text	15	-	16	18	33%
Literary Text	20	2	22	26	48%
Vocabulary Development	10	0	10	10	19%
SIATOT	45	3	48	54	100

Vocabulary Development	Literary Text	Informational Text	Reporting Category	DC CAS Grade 7	TOTALS	Vocabulary Development	Literary Text	Informational Text	Reporting Category
10	20	15	SR		45	10	20	15	SR
0	2	_	CR		u	0	2	-	CR
10	22	16	Total # Items (Target)		48	10	22	16	Total # Items (Target)
10	26	18	Total # Points (Target)		54	10	26	18	Total # Points (Target)
19%	48%	33%	% Points (Target)		100%	19%	48%	33%	% Points (Target)

Common Core Transition Blueprint for 2012 CCSS Grade 5	ueprint fo	2012
Reporting Category	SR	CR
Reading Informational Text	20	-
Reading Literary Text	18	2
		İ

Total # Items (Target)

Total #
Points
2012
(Actual)
22
24

% Points 2012 (Actual) 41% 44%

% Points (Target)

œ

13%

15%

100% 100%

# CCSS Grade 6

TOTALS

100%	100%	54	54	48	3	45	TOTALS
17%	13%	9	7	7	0	7	Vocabulary Acquisiton & Use
44%	44%	24	24	20	2	18	Reading Literary Text
39%	43%	21	23	21	1	20	Reading Informational Text
% Points 2012 (Actual)	% Points (Target)	Total # Points 2012 (Actual)	Total # Points (Target)	Total # Items (Target)	CR	SR	Reporting Category

# CCSS Grade 7

Reporting Category	SR	CR	Total # Items (Target)	Total # Points (Target)	Points 2012 (Actual)	% Points (Target)	% Points 2012 (Actual)
Reading Informational Text	21	2	23	27	24	50%	44%
Reading Literary Text	17	1	18	20	22	37%	41%
Vocabulary Acquisiton & Use	7	0	7	7	8	13%	15%
TOTALS	45	w	48	54	64	100%	100%

# 2012 DC CAS and DCPS Reading Target Blueprints

20
CAS
Gra
de 8
•

Reporting Category	550	CR	# Items (Target)	# Points (Target)	% Points (Target)
nformational Text	17		18	20	37%
Literary Text	18	2	20	24	44%
Vocabulary Development	10	0	10	10	19%
SIATOT	45	3	48	54	100

# Common Core Transition Blueprint for 2012 CCSS Grade 8

TOTALS	Vocabulary Acquisiton & Use	Reading Literary Text	Reading Informational Text	Reporting Category
46	7	17	21	SR
3	0	1	2	CR
48	7	18	23	Total # Items (Target)
54	7	20	27	Total # Points (Target)
54	7	21	26	Points 2012 (Actual)
100%	13%	37%	50%	% Points (Target)
100%	13%	39%	48%	% Points 2012 (Actual)

# DCPS Grade 9

Vocabulary Development	Literary Text	Informational Text	Reporting Category	DC CAS Grade 10	TOTALS	Vocabulary Acquisiton & Use	Reading Literary	Reading Informational	Reporting Category
ment			Klobi			on & Use		al	gory
10	18	17	SR		45	10	18	17	SR
0	2	-	CR		အ	0	2	1	CR
10	20	18	Total # Items (Target)		48	10	20	18	Total # Items (Target)
10	24	20	Total # Points (Target)		54	10	24	20	Total # Points (Target)
19%	44%	37%	% Points (Target)		100%	19%	44%	37%	% Points (Target)

# CCSS Grade 9

100%	100%	53	54	48	3	45	TOTALS
15%	13%	60	7	7	0	7	Vocabulary Acquisition & Use
36%	37%	19	20	18	1	17	Reading Literary Text
49%	50%	26	27	23	2	21	Reading Informational Text
% Point 2012 (Actual)	% Points (Target)	Total # Points 2012 (Actual)	Total # Points (Target)	Total # Items (Target)	CR	SR	Reporting Category

# CCSS Grade 10

Reporting Category	SR	CR	Total # Items (Target)	Total # Points (Target)	Foints 2012 (Actual)	% Points (Target)	% Points 2012 (Actual)
Reading Informational Text	22	2	24	28	24	52%	44%
Literary Text	16	1	17	19	21	35%	39%
lary Acc	7	0	7	7	9	13%	17%
SIATOT	45	3	48	54	54	100%	100%

# 2012 DC CAS and DCPS - Mathematics Target Blueprint

2011 Target Blueprint

# DC CAS Grade 3

100%	60	64	3	51	TOTALS
23%	14	12	1	11	Data Analysis, Statistics, and Probability
13%	œ	00	0	œ	Measurement
13%	œ	6	-	ch	Geometry
18%	11	11	0	11	Patterns, Relations, and Algebra
32%	19	17	u i	16	Number Sense and Operations
% Points (Target)	Total # Points (Target)	Total # Items (Target)	CR	SR	DCCAS Reporting Category

	Data Ana		100	Patte	Num	DCC	
TOTALS	Data Analysis, Statistics, and Probability	Measurement	Geometry	Patterns, Relations, and Algebra	Number Sense and Operations	DCCAS Reporting Category	DC CAS Grade 4
51	11	5 or 8	5	8 or 11	19	SR	
ω	_	0-1	1	0-1	0	CR	
54	12	6 or 8	o	9 or 11	19	Total # Items (Target)	
60	14	8	8	11	19	Total # Points (Target)	
100%	23%	13%	13%	18%	32%	% Points (Target)	

DCPS Common Core Blueprint for 2012
Grade 2 - operational Items will be selected to align to the Common Core Standards listed in the "DCPS Grade 2 Standards" blueprint

100%	100%	42	44	40	2	38	TOTALS
33%	34%	14	15	13	1	12	Measurement and Data
17%	11%	7	Ç	51	0	5	Geometry
26%	32%	11	14	14	0	14	Numbers and Operations in Base Ten
24%	23%	10	10	8	1	7	Operations and Algebraic Thinking
% Points 2012 (Actual)	% Points (Target)	Points 2012 (Actual)	Total #Points (Target)	Total # Items (Target)	CR	SR	Common Core Reporting Category

Grades 3-8 and 10 are based on David Coleman's "Priority Standards" which emphasize DC math Standards that are foundational to Common Core; strand weightings are within 10% of the 2011 blueprint

DCCAS Reporting Category	SR	CR	Total # Items (Target)	Total # Points (Target)	Points 2012 (Actual)	% Points (Target)	% Points 2012 (Actual)
Number Sense and Operations	7	0	7	7	11	12%	18%
Number Sense and Operations (Priority Standards)*	8	4	9	11	7	18%	12%
Patterns, Relations, and Algebra	10	0	10	10	10	17%	17%
Geometry	4	1	Ot .	7	7	12%	12%
Measurement	2	0	2	2	အ	3%	5%
Measurement (Priority Standards)*	10	0	10	10	9	17%	15%
Data Analysis, Statistics, and Probability	10	1	1	13	13	22%	22%
TOTALS	51	ω	54	60	60	100%	100%

The NSO Priority Standards are: 3.NSO-C.15, 3.NSO-C.15, 3.NSO-C.17, 3.NSO-C.20 and 3.NSO-C.21 The Measurement Priority Standards are: 3.M.1 and 3.M.4

100%	100%	60	60	54	w	7.7	SIATOT
22%	22%	13	13	11	_	10	Data Analysis, Statistics, and Probability
12%	12%	7	7	5 or 7	0-1	4 or 7	Measurement
12%	12%	7	7	ch		4	Geometry
1/%	17%	10	10	8 or 10	0-1	7 or 10	Patterns, Relations, and Algebra
27%	32%	16	19	19	0	19	Number Sense and Operations (Priority Standards)*
12%	7%	7	4	4	0	4	Number Sense and Operations
% Points 2012 (Actual)	% Points (Target)	Points 2012 (Actual)	Total # Points (Target)	Total # Items (Target)	CR	SR	DCCAS Reporting Category

The NSO Priority Standards are: 4.NSO-F.9, 4.NSO-F.10, 4.NSO-F.12, 4.NSO-C.16, 4.NSO-C.19, 4.NSO-C.20, 4.NSO-C.27, 4.NSO-C.22, 4.NSO-C.25 and 4.NSO-C.26

# 2012 DC CAS and DCPS - Mathematics Target Blueprint

# 2011 Target Blueprint

# DC CAS Grade 5

TOTALS   51   3   54	Data Analysis, Statistics, and Probability 6 or 9 0-1 7 or 9	Measurement 6 or 9 0-1 7 or 9	Geometry 6 or 9 0-1 7 or 9	Patterns, Relations, and Algebra 12 1 13	Number Sense and Operations 18 0 18	DCCAS Reporting Category SR CR #frems #
60	g	9	9	15	18	# Points (Target)
100%	15%	15%	15%	25%	30%	% Points (Target)

# DC CAS Grade 6

100%	60	54	w	51	TOTALS
17%	10	8 or 10	0-1	7 or 10	Data Analysis, Statistics, and Probability
13%	80	6 or 8	0-1	5 or 8	Measurement
13%	89	80	0	8	Geometry
27%	16	14 or 16	0-7	13 or 16	Patterns, Relations, and Algebra
30%	60	16	÷	ō	Number Sense and Operations
% Points (Target)	Total # Points (Target)	Total # Items (Target)	CR	SR	DCCAS Reporting Category

TOTALS	Data Analysis, Statistics, and Probability	Measurement	Geometry	Patterns, Relations, and Algebra	Number Sense and Operations	DCCAS Reporting Category	DC CAS Grade 7
51	7 or 10	51	6 or 9	13	14 or 17	SR	
3	0-1	4	0-1	-3	0-1	CR	
54	8 or 10	o	7 or 9	14	15 or 17	Total # Items (Target)	
60	10	00	9	16	17	Total # Points (Target)	
100%	17%	13%	15%	27%	28%	% Points (Target)	

Grades 3-8 and 10 are based on David Coleman's "Priority Standards" which emphasize DC math Standards that are foundational to Common Core; strand weightings are within 10% of the 2011 blueprint

-	Data A			Pa	Z.	Z	D	Grade 5
	Data Analysis, Statistics, and Probability	Measurement	Geometry	Patterns, Relations, and Algebra	Number Sense and Operations (Priority Standards)*	Number Sense and Operations	DCCAS Reporting Category	
	6 or 9	6 or 9	6 or 9	10	12	co	SR	
	0-1	0-1	0-1	-	0	0	CR	
	7 or 9	7 or 9	7 or 9	13	12	8	Total # Items (Target)	
200	9	9	9	13	12	8	Total # Points (Target)	
60	9	9	9	13	12	80	Points 2012 (Actual)	
1000	15%	15%	15%	22%	20%	13%	% Points (Target)	
100%	15%	15%	15%	22%	20%	13%	% Points 2012 (Actual)	

'The NSO Priority Standards are: 5.NSO-F.8, 5.NSO-C.13, 5.NSO-C.18, 5.NSO-C.18, 5.NSO-C.18 and 5.NSO-C.20

Geometry 8 0 8 8 8 Measurement 5 or 8 0-1 6 or 8 8 8	Number Sense and Operations (Priority Standards)         12         1         13         15         15           Patterns, Relations, and Algebra         13 or 16         0-1         14 or 16         16         16	DCCAS Reporting Category         SR         CR         # terms         # Points         2012           Number Sense and Operations         3         0         3         3         3         3	Total Total Total Point
8 13% 8 13%	15 25% 16 27%	5 "	Total#

\*The NSO Priority Standards are: 6.NSO-N.3, 6.NSO-N.5, 6.NSO-C.8, 6.NSO-C.10, 6.NSO-C.11, 6.NSO-C.12, 6.NSO-C.16 and 6.NSO-C.17

<sup>&#</sup>x27;The NSO Priority Standards are: 7.NSO-N.B, 7.NSO-C;13 and 7.NSO-C;14
The PRA Priority standard is 7.PRA.8
The Measurement Priority Standards are 7.M.3 and 7.M.4

# 2012 DC CAS and DCPS -Mathematics Target Blueprint

# 2011 Target Blueprint

# Patterns, Relations, and Algebra Number Sense and Operations **DCCAS Reporting Category** DC CAS Grade 8 14 or 17 6 or 9 SR 13 2 CR 15 or 1/ Total # Items (Target) 7 or 9 14 Total # Points (Target) 6 % Points (Target) 27% 15%

DC CAS Grade 10					
DCCAS Reporting Category	SR	CR	Total # Items (Target)	Total # Points (Target)	% Points (Target)
Number Sense and Operations	9 or 12	0-1	10 or 12	12	20%
Patterns, Relations, and Algebra	4		15	17	28%
Geometry	7	4	8	10	17%
Measurement	8	0	8	8	13%
Data Analysis, Statistics, and Probability	10 or 13	0-1	11 or 13	13	22%
TOTALS	51	3	54	60	100%

Grades 3-8 and 10 are based on David Coleman's "Priority Standards" which emphasize DC math Standards that are foundational to Common Core; strand weightings are within 10% of the 2011 blueprint

100%	100%	60	60	54	w	61	TOTALS
15%	15%	9	9	7 or 9	0-1	6 or 9	Data Analysis, Statistics, and Probability
10%	10%	o,	6	4	1	3	Measurement
13%	13%	8	8	6 or 8	0-1	5 or 8	Geometry
35%	35%	21	21	19	4	18	Patterns, Relations, and Algebra (Priority Standards)*
27%	27%	16	16	14 or 16	0-1	13 or 16	Number Sense and Operations
% Points 2012 (Actual)	% Points (Target)	Points 2012 (Actual)	Total # Points (Target)	Total # Items (Target)	CR	SR	DCCAS Reporting Category

\*The PRA Priority Standards are: 8.PRA.1, 8.PRA.2, 8.PRA.3, 8.PRA.4, 8.PRA.5, 8.PRA.6 and 8.PRA.9

Grade 10							
DCCAS Reporting Category	SR	CR	Total # Items (Target)	Total # Points (Target)	Total # Points 2012 (Actual)	% Points (Target)	% Points 2012 (Actual)
Number Sense and Operations	8 or 11	0-1	9 or 11	11	11	18%	18%
Patterns, Relations, and Algebra (Priority Standards)*	18	1	19	21	21	35%	35%
Geometry	6	_	7	9	9	15%	15%
Measurement	7	0	7	7	7	12%	12%
Data Analysis, Statistics, and Probability	9 or 12	0-1	10 or 12	12	12	20%	20%
TOTALS	61	3	54	60	60	100%	100%

"The PRA Priority Standards are: Al.P.1, Al.P.3, Al.P.5, Al.P.13, Al.P.14, Al.P.15, Al.P.8 and Al.P.9

# Grade 4 Common Core Aligned Prompt

# **Fishing Secrets**

One morning, a man named Hawk peered through the trees at the sparkling lake near his village. He spotted Chief Bear wading in the water with his spear.

Chief Bear has found a new way to catch fish without his canoe, thought Hawk. Chief Bear often caught the most fish, so Hawk followed the chief's example. Grabbing his spear, Hawk eagerly stepped into the water. However, the round stones on the lake bottom were like slippery turtle shells. With a splash, Hawk tumbled into the gentle waves. The cold water made him shiver, but he kept trying.

Soon, a woman named Willow noticed the men. She didn't want to ask why they were fishing without canoes. I won't seem very smart if I ask a silly question, thought Willow.

Timidly, she grabbed her spear and joined them.

Before long, more villagers waded into the lake, following Chief Bear's example. Like a flock of herons, they stabbed at the water with their pointed spears. Unfortunately, instead of catching a prized fish, each villager tumbled into the lily pads.

Giggling, a young girl named Bee stared at the funny scene. "Chief Bear, what are you and the villagers doing?" Bee asked. She liked to find the answer to every puzzle.

"/ am turning over stones with my spear to look for crabs," explained Chief Bear with twinkling eyes. "My canoe has a hole, so I patched it with some pitch. After it dries, I'll go fishing."

"Would you like to fish with me in my canoe?" Bee offered.

"That's a fine idea," agreed Chief Bear as he waded out of the water. "It is much easier to fish with a canoe." A few moments later, Chief Bear and Bee smoothly paddled across the lake. Behind them, the villagers splashed through the waves, still trying to catch their spears!

Item:

Characters do things for different reasons. Authors show these reasons through the thoughts, words, and actions of characters.

Three of the characters in "Fishing Secrets," Hawk, Willow, and Bee, have different reasons for their actions. What are these reasons? How are they shown to the reader by each character's thoughts, words, and actions?

In your response, be sure to:

- Describe the reasons behind each character's actions and how these reasons are shown in the story.
- Use specific details, such as thoughts, words, or actions, from the story to support your description.
- Include a beginning, a middle, and an end in your writing.

Be sure to check your writing for correct spelling, capitalization, and punctuation.

Item ID: G04_Fishing Secrets	Grade: 04
Content Area: Composition	
DOK: 4	
reflection, and research: Reading Liter	literary or informational texts to support analysis, rary 3: Describe in depth a character, setting, or event in a ails in the text (e.g., a character's thoughts, words, or

# Key Details:

# Hawk

- · wanted to be like Chief Bear
- copied what Chief Bear did so that he could be like him

# Willow

- · wanted to appear smart
- wondered what Hawk and Chief Bear were doing, but thought they would think she wasn't smart if she asked
- fished like the others even though what they were doing didn't make sense to her

# Bee

- · wanted to know the answers and wasn't afraid to ask
- asked Chief Bear what he was doing and learned the best way to fish
- 4 The response demonstrates an understanding of the complexities of the text.
  - · Fully addresses the demands of the question or prompt
  - Effectively uses explicitly stated text as well as inferences drawn from the text to support an answer or claim
- 3 The response demonstrates an understanding of the text.
  - Addresses the demands of the question
  - Uses some explicitly stated text and/or some inferences drawn from the text to support the answer
- 2 The response is incomplete or oversimplified and demonstrates a partial or literal understanding of the text.
  - Attempts to answer the question
  - Uses explicitly stated text that demonstrates some understanding
- 1 The response shows evidence of a minimal understanding of the text.
  - Shows evidence that some meaning has been derived from the text to answer the question
  - · Has minimal textual evidence

# **Exemplary Response:**

In the story "Fishing Secrets," three characters act in different ways when they see the chief of their tribe walking in the water with his fishing spear. The reasons that each character acts differently are shown in each character's thoughts, words, and actions.

Hawk wanted to be like the chief. He knew that Chief Bear was better than him at catching fish and so he copied what Chief Bear was doing. Even though he didn't catch any fish while copying Chief Bear, Hawk still thought Chief Bear knew what he was doing. Hawk fell on the slippery stones into the cold water but continued to fish in the same way.

Willow wanted to appear smart. She wondered what Chief Bear and Hawk were doing, but she didn't say anything. She thought she wouldn't "seem very smart" if she asked "a silly question." So, she fished like the men even though it didn't make sense to her.

Bee didn't question herself and wanted to solve problems. She didn't worry about asking silly questions or copying what others were doing. She wanted to figure out what was happening and that is why she asked Chief Bear what he was doing.

Each character acted differently for a different reason. Hawk wanted to keep up with his fellow tribesman, Chief Bear. Willow wanted to not look silly. These two reasons made Hawk and Willow act in a foolish way. Bee's reason behind her actions was to solve problems instead of guessing at what was happening. She did not act in a foolish way. These are three different reactions to Chief Bear's actions in "Fishing Secrets."

# **Grade 7 Common Core Aligned Prompt**

# Do You Or Do You Not Choose the New "Choose MyPlate"?

# Dear Editor in Chief:

I just read the article in yesterday's newspaper titled "Michelle Obama Helps Launch MyPlate, the Newest Nutrition Education Tool From the United States Department of Agriculture (USDA)." In the article, your reporter describes how the USDA's prior tool, MyPyramid, has been replaced by a picture of a plate. On the plate are five sections, one for each of the five food groups. Each section is supposedly in correct portion size to teach us how to eat healthily. All of the quotes included in the article are from supporters of this new model. I, however, disagree with the model and want to make sure your paper voices both sides of the story.

As a child, I was taught to eat based upon the "Basic 4," or the four food groups. It was the USDA that came up with the Basic 4 model in 1956. Then, in the 1990s, the USDA decided there were five food groups and it needed a new tool. It created the Food Guide Pyramid, a pyramid that was broken into five sections, one for each of the food groups. Food groups that we should eat more of were at the larger bottom of the pyramid, and foods we should eat less of were at the smaller top of the pyramid. Then ,in 2000, the USDA created another version of the pyramid called MyPyramid. This time all of the food group sections were vertically aligned, and there was a person climbing up the side of the pyramid to show that exercise is important. And now, the USDA has changed the model again! This time, it is a completely new picture to learn.

Eating healthily is getting confusing! Commercials on television and in magazines tell us to eat a certain food. Food packages are covered with labels and claims that try to convince us to buy them. We

can find lots of nutrition information on the Internet or from friends, but how do we know if it is good advice? With no formal education in nutrition, consumers like me look to experts like the USDA to know what to do. And that is more difficult when the USDA keeps changing the model. MyPyramid, MyPlate—all I know is that the only thing the USDA's changes lead to is MyConfusion.

# To the Editor:

Bravo to the USDA! And bravo to the *Panton Post* for seeing it newsworthy to report on the landmark shift in nutrition education from the Food Guide Pyramid to the Choose My Plate model. As a nutritionist, I have spent years trying to use the Food Guide Pyramid with my clients to help them make healthier choices in their diets. Time after time, my clients have been confused and I couldn't blame them. The Food Guide Pyramid was confusing. I applaud the choice by the USDA to scrap the pyramid and start with a fresh, new image.

It was time for a change. Studies show that Americans are becoming more and more overweight and continue to make unhealthy food choices despite nutrition education efforts. Even if the Food Guide Pyramid was not to blame for the poor food choices being made, something had to be done to spark some changes in the American diet.

MyPlate, the new model, is much easier to understand. There is no need to measure the amount of food you eat—you just need to compare the way your plate looks to the model. Do your vegetables fill up a quarter of the plate? Do your grains take up more than a quarter of the plate?

In my opinion, the USDA made the right decision with this change. The Food Guide Pyramid was too confusing to be effective. The MyPlate model is very simple and user-friendly. Americans were not getting the message about healthy eating, so it was time for a change in nutrition education.

When writing letters to the editor to provide a personal response to news articles, authors must present their views in a logical and persuasive way. Authors may offer factual details to support their arguments or try to appeal to readers' emotions. Newspapers often publish letters from people on different sides of an issue, such as one letter in favor of a specific point of view and one letter opposing that point of view.

The two letters in response to an article about the USDA's new image, the MyPlate graphic, present differing viewpoints. Explain the viewpoints of the two authors, and then analyze the effectiveness of each author's argument. How does each author support his or her position? Is each argument successful?

As you plan, write, and edit your analysis, be sure that you:

- · Describe each author's viewpoint.
- Describe how each author supports his or her position.
- Explain whether or not the supporting evidence provided by each author is effective or not.
- Support your response with specific evidence from each letter.
- Provide an appropriate introduction and a conclusion.

Be sure to check your writing for correct grammar, spelling, and mechanics.

Item ID: G07_ChooseMyPlate	Grade: 7
Content Area: Composition	
DOK: 4	
and research: Reading Informational 8: 7	erary or informational texts to support analysis, reflection, Frace and evaluate the argument and specific claims in a text, and the evidence is relevant and sufficient to support the

# Key Details:

# Viewpoints

- The author of the 1<sup>st</sup> letter thinks that the new graphic is too confusing.
- The author of the 2<sup>nd</sup> letter thinks that the new graphic is vastly improved over the previous version; user-friendly

# Supporting Details

- 1<sup>st</sup> letter:
  - 1. The many changes cause confusion.
  - 2. Many people are too confused to be able to apply the guideline correctly.
  - 3. The USDA goal of healthy eating is not being met.
  - The USDA must counter the confusing messages of packaging and commercials.
- 2<sup>nd</sup> letter:
  - The author of the second letter is a nutritionist, which lends credibility to the letter.
  - The original design of the Food Guide Pyramid was too confusing; the new MyPlate image works better.
  - 3. Since the image is clearer, people will eat better.
- 4 The response demonstrates an understanding of the complexities of the text.
  - Fully addresses the demands of the question or prompt
  - Effectively uses explicitly stated text as well as inferences drawn from the text to support an answer or claim
- 3 The response demonstrates an understanding of the text.
  - Addresses the demands of the question
  - Uses some explicitly stated text and/or some inferences drawn from the text to support the answer
- 2 The response is incomplete or oversimplified and demonstrates a partial or literal understanding of the text.
  - · Attempts to answer the question
  - Uses explicitly stated text that demonstrates some understanding
- 1 The response shows evidence of a minimal understanding of the text.
  - Shows evidence that some meaning has been derived from the text to answer the question
  - Has minimal textual evidence

Exemplary Response (add more space as needed to fully answer the prompt):

The two authors have different points of view about the USDA and the different graphics they have used to try to teach people about good nutrition. The author of the first letter is confused by the USDA because it changed the pictures too many times. The author of the second letter explains that the newest graphic is simple and easy to understand. Both authors think that people's lives and nutritional choices are affected by the image the USDA chooses to use.

The main argument of the author of the first letter is that by changing the guidelines so often, the USDA is confusing people. Instead of people eating healthily as a result of the USDA guidelines, the author maintains that people are simply confused. Therefore, the goal of the USDA in creating this dietary guideline—that of having people eat healthier—is not being met. The author of this letter thinks that people get too many different messages from food packaging and commercials. The author thinks the USDA should be the clear, easy guide to follow so that people will not be confused by all of the other information out there. However, this cannot happen if the USDA keeps changing its message.

The author of the second article has a somewhat different point of view. The fact that this author is a nutritionist really means that he or she knows what they are talking about. This author believes that the USDA has greatly improved the pyramid by switching to the new MyPlate image. Like the author of the first letter, the author of the second letter believes that the pyramid was confusing. The author explains how clear the new image is and says it will be much easier for people to understand and follow.

The authors of both of the letters make good arguments. The author of the first letter supports the claim with facts about the history of the USDA food guides. The author of the second letter supports the claim by talking about his personal experience as a nutritionist as well as referring to some research about obesity. These types of evidence make the authors' arguments convincing. Both letters clearly state their points of view and end with effective conclusions that stress their main arguments to the reader.

# Grade 10 Common Core Aligned Prompt

# The Shawl

Elizabeth Wilson stared at the stranger's exquisite shawl; shimmering gold threads adorned the silky turquoise like a glittering sunburst. At that moment, amid the crowded island marketplace, Elizabeth resolved to purchase one for her daughter, Maureen, who was admiring the seashells for sale in a nearby booth. Yes, Elizabeth envisioned, a shawl like that would transform Maureen into a princess when she wore it to the summer festival; she'd be the envy of every young woman.

After calling out to Maureen and taking hold of her hand, Elizabeth lunged into the crowds streaming around the vendors, focused only on the dazzling garment bobbing ahead of her. Fortunately, when she finally captured the stranger's attention, Elizabeth found that the woman spoke English. With an obliging smile, she directed Elizabeth toward a shop where she'd purchased the woven shawl.

The tropical sun beat down mercilessly on Elizabeth and Maureen as they pushed headlong toward their next destination. Stepping inside the shop, Elizabeth blinked her eyes and adjusted to the dimly lit interior. Ignoring the temptations of the abundant racks, she described the shawl to the shopkeeper.

"That's Ermelinda's pattern," the shopkeeper responded, recognizing the popular design. "Regrettably, I have none left."

"Then could you tell me how to contact Ermelinda," Elizabeth inquired, her voice sharp with frustration, "so I can speak with her about making one?"

"She lives on a nearby island," the shopkeeper explained courteously with a practiced smile. "You could catch a ride with a local if you're willing to pay."

Elizabeth brusquely thanked him, scribbling down Ermelinda's information before they rushed outside again. Wistfully, her daughter glanced at a charming café they passed, but the enticing aromas didn't deter Elizabeth.

On the beach, the worn-down and unstable appearance of the dugout canoes sent a wave of trepidation shivering through Elizabeth. Thankfully, the nearby island was visible, its verdant green turtleback a scant quarter mile away.

It's a short ride, Elizabeth rationalized, dismissing her fears as they clambered aboard. Despite some playful waves, they reached the neighboring shore without incident, but a steep, twisting path still loomed like a barricade between them and Ermelinda's home. By the time they finally knocked on Ermelinda's door, Elizabeth had scraped both knees from stumbling along the treacherous trail.

Promptly introducing herself, Elizabeth expressed her admiration for Ermelinda's stunning turquoise shawl with its sunburst pattern. Elizabeth promised Ermelinda a generous amount if she'd make one for her that afternoon. Peering at the hut's mud walls and palm-thatched crown, Elizabeth felt confident the woman would gratefully appreciate the considerable offer.

"I cannot weave today; I've promised to take my grandson to hunt for seashells at the shore," Ermelinda responded. "No amount of silver can buy back a beautiful afternoon once it has passed," she concluded, smiling softly. Then she signaled to her grandson to fetch his bucket and left the hut.

"How can you be so foolish?" Elizabeth cried, throwing the words at Ermelinda's retreating back. Spinning around to leave, Elizabeth turned to Maureen, but the expression on her daughter's face froze Elizabeth's feet in place. Maureen was gazing at Ermelinda and her grandson with a depth of yearning that staggered her mother.

# Item:

Often, authors of literary texts use characters to advance the plot or to convey a message in a narrative. They might do this by describing what a character does, says, or thinks. In the narrative "The Shawl," the author is attempting to convey the message that concern over material things and status can interfere with one's enjoyment of life.

Write an essay explaining how the author uses the character of Elizabeth to convey a message that being concerned with material possessions and status can negatively impact one's life. Be sure to analyze how Elizabeth changes or stays the same over the course of the narrative. Also examine the actions or reactions of the other characters.

As you plan, write, and edit, be sure that you:

- Examine how the author conveys this message through the character of Elizabeth.
- Consider the author's descriptions of Elizabeth's thoughts, words, and actions.
- Analyze Elizabeth's interactions with other characters.
- Include an introduction, a logical arrangement of ideas, and a conclusion.

Be sure to check your writing for correct grammar, spelling, and mechanics.

Item ID: G10_The Shawl	Grade: 10
Content Area: Composition	
DOK: 4	
	The second secon

CCSS: Writing 9: Draw evidence from literary or informational texts to support analysis, reflection, and research; Reading Literary 3: Analyze how complex characters (e.g., those with multiple or conflicting motivations) develop over the course of a text, interact with other characters, and advance the plot or develop the theme.

#### Key Details:

- The author uses the character of Elizabeth to convey a message that material possessions are not the most important part of life.
- The character is shown as being very interested in having the most elaborate shawl so that her daughter will be "the envy of every young woman" at a festival.
- Elizabeth does not care that securing this shawl will require a great deal of time.
- The author describes Elizabeth's actions in ways that show her as being greedy and myopic, e.g., "lunged into the crowds streaming around the vendors, focused only on the dazzling garment bobbing ahead of her."
- After a long and dangerous journey to get the shawl, Elizabeth learns that not everyone
  is as focused on material things as she is.
- 4 The response demonstrates an understanding of the complexities of the text.
  - Fully addresses the demands of the question or prompt
  - Effectively uses explicitly stated text as well as inferences drawn from the text to support an answer or claim
  - Specifically analyzes Elizabeth's actions and words
  - Considers Elizabeth's relationships with/to more than one minor character in the text
  - Considers the end of the text and its clear message that Elizabeth's obsession with possessions hinders enjoyment of life
- 3 The response demonstrates an understanding of the text.
  - · Addresses the demands of the question
  - Uses some explicitly stated text and/or some inferences drawn from the text to support the answer
- 2 The response is incomplete or oversimplified and demonstrates a partial or literal understanding of the text.
  - Attempts to answer the question or address the prompt
  - Uses explicitly stated text that demonstrates some understanding
- 1 The response shows evidence of a minimal understanding of the text.
  - Shows evidence that some meaning has been derived from the text to answer the question
  - Has minimal textual evidence

**Exemplary Response** 

In the narrative "The Shawl," the author uses the character of Elizabeth to convey a message that material possessions are not the most important things in life. Elizabeth is very concerned with purchasing one particular shawl for her daughter, one that will make her "the envy of every young woman" at a festival. Even after she learns that it will not be easy to purchase the shawl and that it will require a lengthy and difficult trip, she still wants to purchase the shawl. Her daughter, Maureen, seems very uninterested in the shawl and would rather browse seashells. But Elizabeth will not be deterred.

The way the author describes Elizabeth's focus on the shawl, saying that she "lunged into the crowds streaming around the vendors, focused only on the dazzling garment bobbing ahead of her" implies that the mother's attention is misplaced. The author has already implied that the mother and daughter are at a bustling market in an exotic setting, yet instead of taking in her surroundings and enjoying the atmosphere, Elizabeth focuses her attention only on the shawl she wants her daughter to have. In this way, the author implies the message that preoccupation with material things hinders enjoyment of life.

Later in the narrative, however, the author goes beyond this subtle implication and describes a much more obvious occurrence. After a dangerous journey in a "dugout canoe" and up a "steep, twisting path," Elizabeth and Maureen finally reach the weaver's horne, where Elizabeth assumes she will be able to get the shawl. However, the weaver expresses that her promise to take her grandson to the beach is her priority, and that "no amount of silver can buy back a beautiful afternoon once it has passed." Elizabeth cannot understand such an attitude and asks, "How can you be so foolish?" Through this description of Elizabeth's interaction with the weaver, the author further conveys the message that Elizabeth is suffering ill consequences through her focus on material goods.


When the weaver refuses Elizabeth's request and leaves the hut with her grandson, Maureen stares after the two with longing. Elizabeth is staggered by this. The author implies through the description of Elizabeth's reaction to the look that Elizabeth may have learned a lesson, but the reader cannot be sure.



# **CORE** Professional Development







# Message from the Assistant Superintendent of Special Education

Greetings LEA Leaders and Special Education Practitioners,

Professional Development Calendar, "Accelerating Student Success: Professional Development To am pleased to present you with the Division of Special Education's 2011-2012 School Year Core Improve Student Achievement".

We are thrilled to share the engaging learning experiences that we have put together for you this of Special Education to continue to support your efforts by offering rich and engaging interactive and classrooms. It is the intent of the Office of the State Superintendent of Education's Division year. Each year, you provide wonderful learning experiences for your students in your schools professional development opportunities. Based on decades of research, we now know that great practitioners form the foundation for great commitment is one of the most important investments of time and money that we can make as a schools. We are therefore committed to strengthening practitioner skills and knowledge, as this State education agency. Further, as you are aware, The District has begun to transition from the District of Columbia State Core State Standards will be an important tool to ensure that District learners are in the forefront and supporting teachers with transitioning to the new Common Core State Standards in English to practice. To that end, this year's professional development trainings are focused on preparing However, we also know that practitioners needs support translating these changes from theory of the nation's effort to provide our students with a globally competitive educational experience. Standards to the Common Core State Standards. I believe that the adoption of the Common Language Arts (ELA) and math.


Frequently Asked Questions page for important information regarding registration, admittance, and community's adult learning needs. Prior to registering candidates for sessions, please read the We encourage LEA and school leaders to carefully review the core professional development training calendar and identify professional development opportunities that best meet your other policies related to participation.

ensure that our District's students are well prepared for a fulfilling, productive life beyond high school. Thank you for all you do on a daily basis—we know that the work can be hard, but we also believe, as do you, that it is critically important work. We look forward to continuing to partner with you to

Sincerely,

Amy Maisterra, Ed.D., MSW

Assistant Superintendent - Division of Special Education





## Training and Technical Assistance (TTA)

#### TTA Vision

All District of Columbia residents receive an excellent education.

#### TTA Mission

The Training and Technical Assistance Unit is committed to increasing instructional capacity within the District of Columbia educational system by equipping school personnel, support service providers, and families with research-based best practices, knowledge, and resources to ensure that all children can access the general education curriculum in the least restrictive environment.

In order to fulfill our mission, the Training and Technical Assistance Unit provides training and support ensuring:

 Compliance with federal and local requirements for special education and related services;

Page 276

- Effective pedagogy and rigorous curriculum;
- Implementation of differentiated instruction and behavioral support; and
- Appropriate use of accommodations, modifications and assistive technologies.

### **Overview of Training Calendar**

	S	\ <sub>∞</sub>	15	22	29		
	ь.	7 1	14 1	21 2	28 2		
011	F	9	13	20	27		
October 2011	M	5	12	19	26		
Octo	۲	4	11	18	25		
	Σ	3	10	17	24	31	
	တ	2	6	16	23	30	

		November 2011	mber	707		
S	Σ	F	8	۲	ш	S
		1	2	3	4	2
9	7	8	6	10	11	12
13	14	15	16	17	18	19
20	21	22	23	24	25	26
27	28	29	30			

 $\infty$ 

December 2011

	S	4	11	18
	ш	3	10	17
2012	٦	2	6	16
uary	W	1	8	15
February 2012	+		7	14
	Σ		9	13
	s		2	12

			Mai	March 2012	012		
S	S	Σ	۲	>	F	ш	တ
4					-	2	3
-	4	2	9	7	8	6	10
8	11	12	13	14	15	16	17
25	18	19	20	21	22	23	24
	25	26	27	28	29	30	31

4 5 6 7 11 12 13 14 18 19 20 21 25 26 27 28					Jul	June 2012	12		
5       12       19       10       11       12       13       14       26       17       18       24       25       26       27       28	ú.	တ	တ	Σ	۲	>	۲	ட	တ
12     3     4     5     6     7       19     10     11     12     13     14       26     17     18     19     20     21       24     25     26     27     28	4	2						1	2
19     10     11     12     13     14       26     17     18     19     20     21       24     25     26     27     28	11	12	က	4	5	9	7	8	6
26 17 18 19 20 21	18	19	10	-	12	13	14	15	16
25 26 27 28	25	26	17	18	19	20	21	22	23
			24	25	26	27	28	29	30

 $\infty$ 

Σ

May 2012  

		Jan	January 2012	2012		
s	Σ	F	*	H	ш	တ
	2	3	4	5	9	7
8	6	10	11	12	13	14
15	16	17	18	19	20	21
22	23	24	25	26	27	28
29	30	31				

		Ap	<b>April</b> 2012	12		
S	Σ	F	8	F	ш	တ
	2	3	4	5	9	7
80	6	10	11	12	13	14
15	16	17	13	19	20	21
22	23	24	25	26	27	28
29	30					

	တ		9	13	20	27
	တ	7	14	21	28	
	ш	9	13	20	27	
12	۲	5	12	19	26	
<b>April 2012</b>	8	4	11	50	25	
Ap	۲	3	10	17	24	
	Σ	2	6	16	23	30
	တ	-	8	15	22	29

### Training Calendar at a Glance

Title			Number Core for Grades 1-5 (Cohort 1)					Number Core for Grades 1-5 (Cohort 2)				The Common Core State Standards and a	Balanced Math Approach to Instruction (6-12)	Data Teams and Data Driven Decision Making for	Results Seminar		Teaching Mathematics in Pre-Kindergarten and	Kinderasten	ואומפולמו יפו		CHAMPS: A Proactive and Positive Approach to	Classroom Management		Authentic Performance Tasks Seminal	Running Records: Guiding Students to Reading	Independence (K-5)	Reciprocal Teaching: Strategies to Increase Comprehension in A.I. Readers
Course			M-2					C-M	7-14			N N N	101-4	2	2			M-1			0	7-Q	C HO	ASI-3	7-0		R-2
Date	10/24/11	11/29/11	2/23/12	3/8/12	5/10/12	10/25/11	11/30/11	1/27/12	2/24/12	3/9/12	5/11/12	11/1/11	11/30/11	11/3/11	11/4/11	11/3/11	1/13/12	2/10/12	3/2/12	5/18/12	11/7/11	11/8/11	11/15/11	11/29/11	11/18/11	5	11/18/11

12/1/11		
	R-3	Building Vocabulary in a Systematic, Explicitand ENGAGING way!
12/1/11 12/2/11 1/20/12 1/27/12 2/2/12 2/3/12 5/3/12 5/3/12 5/4/12	SC-1	Secondary Transition: Planning for Successful Post School Outcomes!
12/6/11 2/9/12	SP-1	Child Find Identification Process
12/8/11	R-5	Disciplinary Literacy Seminar for Grades 6-12
12/12/11	R-4	Common Core State Standards (CCSS): Step 1- Overview
1/5/12	AAS-2	Woodcock Johnson (WJ III) - Test of Cognitive Abilities
1/10/12	AST-1	Power Strategies for Effective Teaching
1/10/12	R-6	Targeting Reading Behaviors and Instructional Routines for Effective Small Group Instruction & Intervention
1/10/12	M-3	The Common Core State Standards and a Balanced Math Approach to Instruction (K-5)


### Training Calendar at a Glance

Course	Title
R-12	Instructional Coaching With the End in Mind
B-3	Advanced Classroom Management - Problem Solving and Addressing Chronic Classroom Problems
IL-4	The Administrator's Roles and Responsibilities in Inclusive Schools
SP-2	Instructional Strategies for Teaching Students with Disabilities in General Education Classrooms
R-7	Common Core State Standards and Highly Effective Instructional Strategies
SP-3	Individualized Education Program (IEP) Process: Connecting All Of The Pieces To The Puzzle For Educational Success!
AST-2	Art and Science of Teaching
AAS-5	Emotional and Behavioral Assessment: The Behavior Assessment System for Children (BASC-2)
R-8	Response to Intervention: Using a Tiered Reading Model to Build a Rich Framework (K-6)
F-1	A Principal's Guide to Special Education—A Look at the Readiness of School Principals to Preside Over Effective Special Education Programs
9-G	Behavioral Response to Intervention
EC-1	Establishing Orderly Classroom Management

### Training Calendar at a Glance

Date	Course	Title
2/28/12	B-1	Functional Behavioral Assessment and Behavior Intervention Plans (FBA/BIP)
3/5/12 3/19/12 5/7/12	R-14	Common Core State Standards (CCSS): Step 2 - Text Complexity and Performance Tasks
3/6/12	B-5	Interventions: Evidence-based Behavioral Strategies for Individual Students - Highly Structured Interventions
3/8/12	EC-3	Developing Vocabularies, Oral Language and Print Concepts
3/13/12	SP-5	Effective IEP Goal Writing and Common Core State Standards Aligned Goals in Reading and Math: Designing The IEP To Address The Students Academic and Behavioral Needs!
3/16/12 5/3/12	IL-2	The BIG Rocks: Priority Management for Principals - Establishing a Professional Learning Community (PLC)
5/10/12	EC-4	Teaching Early Numeracy and Science Concepts
5/14/12	2P-7	ADHD and Highly Effective Classroom Environments: Successfully Supporting All Students In An Inclusive Environment!
5/17/12	AST-5	The Highly Engaged Classroom
5/18/12	SP-6	Least Restrictive Environment and Inclusionary Practices: Planning for Student Success!
5/21/12	D-3	Reading Assessments Data Driven Decision Making for Results and Rtl (K-8): Reaching & Teaching All Students!

Date	Course	Title
5/24/12	1	opposition Definition International actions
5/25/12	J-Q	Positive beriavior linerverition Supports
3	0	Student Learning Disabilities and Classroom Success: Creating Classroom Environments That
5/24/12	N N	Support The Instructional And Behavioral Needs Of All Students – Achieving Success!
6/6/12	EC-5	Integrating Instruction Across the Content Areas
6/8/12	SP-9	Universal Design for Learning: Designing Classroom Environments That Work For All Students!



### Art and Science of Teaching (AST)

## AST-1: Power Strategies for Effective Teaching

Presenter(s): Laura Benson; The Leadership and Learning Center

Date(s): January 10 and January 31, 2012

Time: 8:30 am to 3:30 pm

Location: Kellogg Conference Center, 800 Florida Avene, NE

Washington, DC 20002

Register: http://www.cvent.com/d/scqm6y/4W

\*Note: Participants must attend both days to gain the most benefit from course content.

Teachers, instructional leaders, and administrators will discover, practice, and model as many as 15 of the most up-to-date, effective instructional methods. They will be able to replicate and use these methods in classrooms the next day.


student work and data, including the successful use of non-fiction writing This two-day seminar focuses entirely on best instructional practices and how (and when) to select practices based on information gleaned from

structures to better inform the selection of the best instructional strategies so they are implemented on a larger scale. This will make a dramatic Participants will learn how to refine their collaborative processes and difference in teaching and learning.

Educators can use the highlighted practices across the curriculum and with all grade and performance levels of students. The seminar will be customized with examples and plans for implementation that meet the specific needs of the participants.

#### Learning Objectives:

- When to utilize which instructional strategy, based on specific student needs;
- How to differentiate instruction with a large class of diverse learners;
- learning goals, advance organizers, comparisons, and anticipation guides; How to initially activate knowledge within the learner using personal



through effective concept attainment, concept mapping, Cornell notes, How to strengthen literacy and critical thinking across the curriculum Socratic seminars, interacting with text, and argumentative writing.

### AST-2: Art & Science of Teaching

Presenter(s): OSSE Division of Special Education

Date(s): January 25, February 24, and May 4, 2012

8:30 am to 3:30 pm Time: Location: Kellogg Conference Center, 800 Florida Avenue, NE Washington, DC 20002

810 First Street, NE, 3rd Floor Grand Hall,

Washington, DC 20002 (May 4, 2012 session only)

Register: http://www.cvent.com/d/fcqm6y/4W

Note: Participants must attend all three days to gain the most benefit from course content.

achievement. Participants will learn which teaching strategies make the most on incorporating quality classroom practices from the perspectives of teacher difference in the classroom and how and when to use them. Gain insights This three-day foundational seminar focuses on Dr. Marzano's book, The Art and Science of Teaching, which highlights well-researched practices educators can use to be truly effective and realize gains in student

## AST-3; Authentic Performance Tasks Seminar

Presenter(s): Dr. Cathy Lasiter, The Leadership and Learning

Center

Date(s): November 15 and November 29, 2011

Time: 8:30 am to 3:30 pm

Location: 810 First Street, NE, 3rd Floor Grand Hall,

Register: http://www.cvent.com/d/kcqm6h/4W

Washington, DC 20002

\*Note: Participants must attend both days to gain the most benefit from course content.

effective design, creation, and use of performance assessments that are the It also focuses educators on identifying what skills and knowledge are of the foundation of powerful standards-based instructional and assessment tools. Standards and "Unwrapping" the Standards, focuses on each participant's The two-day Authentic Performance Tasks seminar, which includes Power utmost importance to ensure high achievement levels for students across content areas and across grade levels.


content areas is a key strategy to differentiate instruction. Using these tools talented, below grade-level readers, and English-language learners. Having a collection of motivating performance assessments with corresponding Performance assessments are powerful teaching and learning tools that make differentiated instruction and assessment possible. Performance assessments reach all learners including: special education, gifted and effectively will also motivate students, increase achievement, and save tasks and rubrics aligned to priority standards across grade levels and teachers time.

group teaching, collaborative, and/or independent practice. These practical suggestions will provide ways to differentiate what you do with students in differentiated instruction happen in your classroom. You will learn how to small groups to improve instructional effectiveness and increase student establish routines and procedures for managing whole class and small The seminar provides step-by-step procedures that will help you make

achievement. The content and methodology taught in this seminar will apply to any grade level or content area.

#### Learning Objectives:

- Discover the rationale for narrowing the academic content standards to the Power Standards;
- "Unwrap" these standards and determine the Big Ideas or enduring understandings from them;
- Write these Big Ideas as Essential Questions to guide instruction and assessment;
- Design performance tasks to enhance student understanding based on the standards;
- Develop components of the assessment model, including interdisciplinary standards, engaging scenarios, performance tasks, and task-specific rubrics or scoring guides; and
- Create a standards-based performance assessment that includes all components of the model.



# AST-4: Building Background Knowledge for Academic Vocabulary

Presenter(s): OSSE Division of Special Education

Date(s): February 14 and 15, 2012

Time: 8:30 am to 3:30 pm

Location: 810 First Street, NE, 3rd Floor Grand Hall, Washington, DC 20002

Register: http://www.cvent.com/d/2cqm6h/4W

'Note: Participants must attend both days to gain the most benefit from course content.

vocabulary - can rescue low achievers and boost the academic performance achievement, and discover how a carefully structured combination of two approaches - sustained silent reading and instruction in subject-specific Learn why insufficient background knowledge is a chronic cause of low of all students.

Marzano Research Laboratory Associates will use detailed vignettes to provide you with the tools you need to close achievement gaps:

- Characteristics that determine the success of a sustained silent reading (SSR) program;
- A five-step SSR program that extends through grade 10;
- Eight characteristics of effective vocabulary instruction that enhance academic background knowledge;
- A six-step process for vocabulary instruction in 11 subject areas; and
- The vocabulary terms that are critical to students' success.

### 2011-2012 Core Professional Development Calendar Office of the State Superintendent of Education

### AST-5: The Highly Engaged Classroom

Presenter(s): OSSE Division of Special Education

Date(s): May 17 and May 18, 2012

Time: 8:30 am to 3:30 pm

810 First Street, NE, 3rd Floor Grand Hall,

Location: Washington, DC 20002

Register: http://www.cvent.com/d/ccqm6h/4W

Note: Participants must attend both days to gain the most benefit from course content.

and execution of specific strategies. With this in mind, Marzano Research engagement and discusses strategies designed to increase engagement student engagement happens as a result of a teacher's careful planning The Highly Engaged Classroom operates on the basic premise that Laboratory Associates translates research into a practical model of in every student.



### Assessments and Standards (AAS)

## AAS-1: Common Formative Assessments

Presenter(s); Steve Ventura, The Leadership and Learning Center

Date(s): February 1 and 29, 2012

Time: 8:30 am to 3:30 pm

Location: 810 First Street, NE, 3rd Floor Grand Hall,

Washington, DC 20002

Register: http://www.cvent.com/d/9cqm25/4W

\*Note: Participants must attend both days to gain the most benefit from course content.

An educator's goal is to teach students what they need to learn. Common Formative Assessments are the most effective way to identify those needs and use them to inform instruction.

In this two-day seminar, teachers and administrators will learn how to collaboratively develop, test, and refine Common Formative Assessments in order to gain timely and reliable feedback on student progress. They will discuss how to use assessments to adjust instructional practices appropriately.

# Common Formative Assessments Learning Objectives:

- Regular and timely feedback regarding student attainment of most critical standards in order to better meet the diverse learning needs of all students;
- Multiple-measure assessments that allow students to demonstrate their understanding in a variety of formats;
- Ongoing collaboration opportunities for grade-level, course, and department teachers;

· Consistent expectations within a grade level, course, and department

regarding standards, instruction, and assessment priorities;

 Agreed-upon criteria in for students to reach proficiency within each individual classroom, grade level, school, and district;





- Deliberate alignment of classroom, school, district, and state assessments to better prepare students for success on state assessments; and
- Results that provide predictive value on how students are likely to do on each succeeding assessment in time to make instructional modifications.

Common Formative Assessments are periodic or interim assessments, collaboratively designed by grade-level or course teams of teachers, and administered to all students in a grade level or course several times during the quarter, semester, trimester, or entire school year. Designed as matching pre- and post-assessments to ensure same-assessment to same-assessment comparisons, the format and design is similar to district and state assessments. Common formative assessment items are intentionally aligned to essential (power or priority) standards only and reflect a blend of item types, including selected-response (multiple choice, true/false, matching) and constructed-response (short or extended).

Participating teachers analyze student assessment results in Data Teams to plan and differentiate instruction. Such results provide *predictive value* as to how students are likely to do on each succeeding assessment (school, district, and state) in time for teachers to make instructional modifications.

In addition, collaboratively creating and analyzing common formative assessments helps teachers and administrators identify the antecedents of excellence.

### AAS-2-; Woodcock Johnson III (WJ III) - Test of Cognitive Abilities - Tests of Achievement

Presenter(s): OSSE Division of Special Education

Date(s): January 5, 2012

8:30 am to 3:30 pm Time: 810 First Street, NE, 3rd Floor Grand Hall,

Washington, DC 20002 Location:

Register: http://www.cvent.com/d/mcqm6q/4W

training is only open to school psychologists. Participants are encouraged, but assessment of general ability than most other measures of intelligence. This the WJ III NU Tests of Cognitive Abilities. The WJ III NU Tests of Cognitive This seminar will focus on the administration and interpretation options of available for understanding the structure of human cognitive abilities. The abilities. The CHC theory provides the most comprehensive framework Abilities is based on the Cattell Horn-Carroll (CHC) theory of cognitive WJ III NU Tests of Cognitive Abilities provides a more comprehensive not required, to bring their test kit with them.

Page 285

## Participants will gain an understanding of the following:

- The theoretical basis of the assessment (CHC Theory);
- Administration procedures including fine points of administration;
- Utilizing the assessment as a selective testing battery;
- All scoring options available;
- Interpretation and uses of the information (processing strengths and weaknesses, etc);
- W and RPI scores as measures of progress;
- Technology options; and
- Linking assessment results to intervention.



2011-2012 Core Professional Development Calendar \* \* \* Office of the State Superintendent of Education 2011-2012 Core Professional Development

### AAS-3: Administration and Interpretation of the Woodcock Johnson III (NU) Tests of Achievement Training

OSSE Division of Special Education Presenter(s):

February 10, 2012 Date(s): 8:30 am to 3:30 pm Time: 810 First Street, NE, 3rd Floor Grand Hall, Location:

Washington, DC 20002

Register: http://www.cvent.com/d/scqm6z/4W

provides sound procedures for linking assessment to intervention at all levels used as a progress monitoring tool during the Response To Intervention (RTI) those outlined by the Individuals with Disabilities Education Act (IDEA) and it process. This achievement test provides relevant, functional, and academic of Achievement to assess students for specific learning disabilities. It is also information about the student from 2 years of age to adulthood. The WJ III This seminar will focus on the administration and interpretation options of the WJ III NU Tests of Achievement. Practitioners use the WJ III NU Tests NU Tests of Achievement include tests and clusters that directly parallel of support. This workshop is designed for special and general education teachers, school academic achievement data in reading, writing, math, and language to inform their instructional decisions. Participants are encouraged, but not required, to psychologists, intervention specialists, and others who utilize measures of bring their test kit with them.

## Participants will gain an understanding of the following:

- All the achievement information available from the assessment;
- Administration procedures, including fine points of administration;
- Utilizing the assessment as a selective testing battery based on the purpose of this assessment;
- All scoring options available;

AAS-3 confinued on next page.

### Assessments and Standards (AAS)

#### AAS-3 Continued

- Interpretation and linking the achievement information to processing strengths and weaknesses;
- Available measures of progress;
- Technology options; and
- Linking assessment results to intervention.

# AAS-4: Adaptive Behavioral Assessment: Vineland II

Presenter(s): OSSE Division of Special Education

Date(s): February 17, 2012

8:30 am to 3:30 pm Time: 810 First Street, NE, 3rd Floor Grand Hall, Washington, DC 20002

Location:

Register: http://www.cvent.com/d/4cqm6z/4W

measure the personal and social skills needed for everyday living. Participants will learn how to use the Vineland II Adaptive Behavior assessment tool to aid in diagnosing and classifying learning difficulties and other disorders, such as Understanding a student's personal, functional, and social skills is extremely important information for educators to know about a student with a disability. Conducting functional assessments is one of the most common ways to autism, Asperger Syndrome and developmental delays.

#### Participants will:

- Learn how to review student records and other related information;
- Learn how to interview various people, including parents and teachers;
- Learn how to systematically observe students across settings; and
- Learn the content and scales of the Vineland -II within three domain structures: Communication, Daily Living, and Socialization.

### 2011-2012 Core Professional Development Calendar \* \* \* Office of the State Superintendent of Education 2011-2012 Core Professional Development

### AAS-5: Emotional and Behavioral Assessment: The Behavior Assessment System for Children- (BASC-2)

OSSE Division of Special Education Presenter(s):

January 26, 2012 Date(s): 8:30 am to 3:30 pm Time: 810 First Street, NE, 3rd Floor Grand Hall, Washington, DC 20002 Location:

http://www.cvent.com/d/gcqm6z/4W Register:

most common ways to measure behavior patterns for children with behavioral including rating scales and checklists to measure a student's behavioral and challenges. Participants will learn how to use the BASC-2 assessment tool, successful interventions. Conducting behavioral assessments is one of the Assessing behavioral and emotional issues is important for developing emotional skills to interpret the evaluation results.

#### Participants will:

- Learn how to review student records and other related information;
- Learn how to interview various people, including parents and teachers; and
- Learn how to systematically observe students across settings.

### Assessments and Standards (AAS)

# AAS-6: Woodcock Reading Mastery Tests: Diagnostic Reading Assessment Tool

Presenter(s): OSSE Division of Special Education

Date(s): February 3, 2011

Time: 8:30 am to 3:30 pm

810 First Street, NE, 3rd Floor Grand Hall,

Location: Washington, DC 20002

Register: http://www.cvent.com/d/hcqm6z/4W

Assessing and accurately diagnosing students reading skills is a critical component of providing high quality reading instruction aligned to the Common Core State Standards (CCSS) in reading. The Woodcock Reading Mastery Tests-Revised-Normative Update (WRMT-R/NU) gives you a test battery with a proven record of accuracy with target grade levels. Based on scientific research and tested with years of actual classroom use, the WRMT-R/NU will help participants:

- Identify children's specific strengths;
- Ascertain students' difficulties and their root causes so that you can plan targeted remediation;
- Determine the reading strategies so that students with special needs can get needed help learning to read; and
- Provide thorough coverage of reading readiness, basic skills, and comprehension.





# B-1: Functional Behavioral Assessment and Behavior Intervention Plans (FBA/BIP)

Presenter(s): OSSE Division of Special Education

Date(s): February 28 and March 16, 2012

Time: 8:30 am to 3:30 pm

Location: 810 First Street, NE, 3rd Floor Grand Hall,

Washington, DC 20002

Register: http://www.cvent.com/d/ccqm25/4W

Note: Participants must attend both days to gain the most benefit from course content.

Why is your student running out of the classroom or starting fights? Functional Behavioral Assessment (FBA) is an evidence-based process for determining the reason behind the behavior.

Once an FBA has been completed, then Behavioral Intervention Planning (BIP) begins. A BIP is an action plan for addressing each finding to positively impact both the student and the classroom environment. The bottom line: FBA and BIP improve student behavior.

### Benefits of FBA/BIP Training

- Learn to complete an FBA that:
- Defines the behavior in specific, objective and measurable terms;
- Identifies aspects of the environment elicit the behavior; and
- Identifies the positive or negative pay-off of that behavior for the student. (e.g. attention, being removed from difficult situation).
- Learn to develop a behavioral intervention plan (BIP) that
- Changes aspects of the environment or situation that trigger the behavior;
- Teaches alternative behaviors to meet the same needs (attention, removal from situation); and

\* \* \* Office of the State Superintendent of Education 2011-2012 Core Professional Development Calendar

 Modifies responses of other adults at school and home so the behavior does not bring a "payoff" for the child anymore.

## B-2: A Proactive and Positive Approach to Classroom Management

Presenter(s): Pat Somers, Safe and Civil Schools

Date(s): November 7-8, 2011

Time: 8:30 am to 3:30 pm

Location: 810 First Street, NE, 3rd Floor Grand Hall,

Washington, DC 20002

Register: http://www.cvent.com/d/vcqm25/4W

\*Note: Participants must attend both days to gain the most benefit from course content.

This two-day seminar is designed for K-8 teachers, specialists, coaches, and interventionists. Participants will be provided with the foundational content on managing student behavior as well as effective strategies for preventing behavior problems in the classroom. Participants will learn techniques and essential classroom management competencies, including teaching expectations, designing schedules, using positive interactions, and establishing consequences for misbehavior. Participants will leave the workshop with practical and effective strategies for integrating research on classroom management into their daily routines.



### Behavior Intervention (B)

# B-3: Advanced Classroom Management - Problem solving and addressing more chronic classroom problems

Presenter(s): Andrea Hanford, Safe and Civil Schools

Date(s): January 12-13, 2012

Time: 8:30 am to 3:30 pm

Location: Kellogg Conference Center, 800 Florida Avenue, NE

Washington, DC 20002

810 First Street, NE, 3rd Floor Grand Hall,

Washington, DC 20002

Register: http://www.cvent.com/d/bcqm25/4W

Note: Participants must attend both days to gain the most benefit from course content.

This two-day seminar focuses on a problem-solving approach to address the students with chronic classroom behavior problems. Participants will learn how to implement three to seven detailed behavior intervention plans to address their specific student's classroom behavioral problems.

# B-4: Interventions: Evidence-Based Behavioral Strategies for Individual Students - Early Stages

Presenter(s): Elizabeth Winford, Safe and Civil Schools

Date(s): February 6-7, 2012

Time: 8:30 am to 3:30 pm

Location: 810 First Street, NE, 3rd Floor Grand Hall,

Washington, DC 20002

Register: http://www.cvent.com/d/0cqm6n/4W

Note: Participants must attend both days to gain the most benefit from course content.

This two-day seminar focuses on designing interventions for students with mild to moderate social, emotional, and behavior problems using the intensive procedures detailed in *Interventions: Evidence-Based Behavioral Strategies* 



# B-5: Interventions: Evidence-Based Behavioral Strategies for Individual Students - Highly Structured Interventions

Presenter(s): Elizabeth Winford, Safe and Civil Schools

Date(s): March 6-7, 2012

Time: 8:30 am to 3:30 pm

Location: 810 First Street, NE, 3rd Floor Grand Hall,

Washington, DC 20002

Register: http://www.cvent.com/d/vcqm6n/4W

\*Note: Participants must attend both days to gain the most benefit from course content.

This two-day seminar will focus on designing interventions for students with severe social, emotional, and behavior problems using the intensive procedures detailed in *Interventions: Evidence-Based Behavioral Strategies for Individual Students.* Participants will learn how to implement, in collaboration with an interventionist (psychologist, counselor, or behavior specialist) or intervention team, 14 highly structured, research-based interventions for students with the most intensive needs. Participants will also learn problem-solving processes that teams can use to ensure effective design of individualized behavior interventions.

## B-6: Behavioral Response to Intervention

Presenter(s): Safe and Civil Schools

Date(s): January 31, 2012

Time: 8:30 am to 3:30 pm

Location: 810 First Street, NE, 3rd Floor Grand Hall,

Washington, DC 20002

Register: http://www.cvent.com/d/lcqm67/4W

This seminar is an informative introduction to a comprehensive and positive approach to school-wide discipline and individual student intervention. This approach uses the acronym STOIC as a guide to the principles of effective behavior management: Structure, Teach expectations, Observe/monitor, Interact positively, and Correct fluently. This workshop will discuss ways to implement all of these principles at the school, classroom, and individual student levels. When they are implemented well, a full Response-to-Intervention continuum is created, ensuring that the needs of all students are addressed. Participants will learn how to evaluate their current continuum of services, identifying both strengths and areas needing improvement.

## B-7: Positive Behavior Intervention Supports

Presenter(s): OSSE Division of Special Education

Date(s): May 24-25, 2012

Time: 8:30 am to 3:30 pm

... 810 First Street, NE, 3rd Floor Grand Hall,

Location: Washington, DC 20002

Register: http://www.cvent.com/d/scqm24/4W

\*Note: Participants must attend both days to gain the most benefit from course content.

Positive Behavior Intervention Supports (PBIS) is a systems approach that has been proven to be effective in preventing and responding to school and classroom discipline problems. PBIS develops school-wide systems that

support staff to promote social and emotional well-being for all students. PBIS schools implement systems that are proactive, not reactive. The systems are based on prevention rather than intervention, and they are positive not punitive. This evidence-based, data-driven framework reduces referrals and suspensions, increases safety of schools, and supports improved academic outcomes. The bottom line: improving the social emotional climate of a school improves academic performance.

Learn how PBIS can work in your school. Through this two-day training, you will develop an understanding of the PBIS system, including:

- Forming a team of school staff and parents to begin assessing school needs:
- Implementing a three-tiered (school-wide, targeted and individualized) datadriven approach to prevention;
- Identifying 3 to 5 school-wide behavioral expectations;
- Development of a behavioral teaching matrix and lesson plans;
- Defining and consistently enforcing expectations;
- Use of data to inform decision-making and progress; and
- Selecting and implementing best-practice programs.

# Data-Driven Instruction: Using Data to Get Results (D)

# D-1: Data Teams and Data Driven Decision Making for Results Seminar

Presenter(s): Nicole Law, The Leadership and Learning Center

Date(s): November 3-4, 2011

Time: 8:30 am to 3:30 pm

Location: Kellogg Conference Center, 800 Florida Avenue, NE

Washington, DC 20002

Register: http://www.cvent.com/d/jcqm25/4W

Note: Participants must attend both days to gain the most benefit from course content.

The processes learned in this seminar will ensure that D.C. educators will have the most effective data analysis framework and strategies to impact student achievement. The Center will customize this two-day seminar to meet the specific circumstances and challenges that D.C. faces today.

Participants will spend the first day examining data and making leadership and instructional decisions within the framework of a proven and effective process. The Decision Making for results process includes the following steps:

- Inquiry;
- · Treasure Hunt;
- · Analyzing to Prioritize;
- SMART Goals;
- Strategies;
- Determining Results Indicators; and
- Monitoring and Review.

Each step will take participants deeper into new systems of thinking and applications of data. During the seminar, participants must examine their own real students so that they understand the process in context.

By the conclusion of the day, participants will have learned the process and made concrete improvement decisions.

## Decision Making for Results Learning Objectives:

- Understand the definition and components of data-driven decisions;
- Discover how this process will improve student achievement in the district;
- Find out what data addresses your most pressing issues and questions related to student achievement in reading, writing, and mathematics;
- Weed out data that does not inform the urgent issues related to student achievement;
- Witness how the data process helps inform, not only what students in the system are doing, but what the adults in the system are doing;
- Learn what is required of administrators in order to make the data process effective in your district;
- Understand the limitations of data; and
- Study the purpose of Data Teams and how to form them.

During the second day of this interactive seminar, The Center will give participants the tools to implement and sustain successful Data Teams, the key building block of a data-driven decision making process that impacts student achievement.

Participants will understand the effectiveness of the Data Team structure (including the specific roles and responsibilities of each educator) and a 5-step process that clearly focuses participants on analyzing data to make the best instructional decisions. They will see the tremendous power and value of this supportive, organized, and accountable method, with sincere focus on continuous improvement and adult actions to impact student performance.

In addition, this process is a vehicle to help educators monitor the success of accountability and school improvement plans.

-1 confinued on next pag

# Data-Driven Instruction: Using Data to Get Results (D)

#### D-1 Continued

### Data Teams Learning Objectives:

- Use Data Teams to enhance data-driven decision making at the school and classroom level
- Understand how this process relates to district and school student achievement goals;
- Create assessments that Data Teams will use to gather immediate student achievement information related to areas of urgency;
- and questions related to student achievement in reading, writing, and Utilize the Data Team process to address your most pressing issues mathematics; and
- Learn about the tools necessary for Data Team leaders to facilitate and sustain successful data meetings.

# D-2: Advanced Data-Driven Decision Making Seminar

Presenter(s): Steve Ventura, The Leadership and Learning Center

February 2 and March 1, 2012 Date(s):

8:30 am to 3:30 pm Time:

Washington, DC 20002 (February 2, 2012 session only) Kellogg Conference Center, 800 Florida Avenue, NE, Location:

810 First Street, NE, 3rd Floor Grand Hall

Washington, DC 20002

http://www.cvent.com/d/1cqmts/4W Register:

Additionally, the seminar is designed for leaders who have completed and applied the lessons and strategies of at least one of the Leadership and Learning Center Seminars: Data-Driven Decision Making, Data-Driven Decision Making for Leaders, Data Teams, or Data-Driven Note: Participants must attend both days to gain the most benefit from course content. Decision Making Certification Courses.

achievement. The seminar is designed to improve each participant's ability to This two-day interactive seminar in Advanced Data-Driven Decision Making builds on prerequisite learning in DDDM by providing participants with tools understand the story behind the numbers (Reeves, 2000) and make visible offers in-depth analysis tools that build upon the principles of Data-Driven he invisible (Schmoker, 1999). Advanced Data-Driven Decision Making. Decision Making (DDDM) and efforts of data teams to improve student and strategies that add value to every step in the DDDM process.

Build data analysis expertise in every school. Go beyond what assessment information says to what assessment information really means.

### D-3: Reading Assessments Data Driven Decision Making for Results and Rtl (K-8): Reaching & Teaching All Students!

Presenter(s): OSSE/Division of Special Education

Date(s): May 21-22, 2012

Time: 8:30 am to 3:30 pm

810 First Street, NE, 3rd Floor Grand Hall, Location:

Washington, DC 20002

http://www.cvent.com/d/qcqm2t/4W Register:

Note: Participants must attend both days to gain the most benefit from course content.

assessments provide the most essential information. Participants will leave Assessments are necessary for professional decision-making in Response this seminar with a comprehensive understanding about how to effectively to Intervention (RTI) models. Educators today need to know what reading and efficiently collect and use assessment data for improving student achievement in reading.

### Early Childhood Instruction (EC)

# EC-1: Establishing Orderly Classroom Management

Presenter(s): Dr. Vicki Gibson, Gibson, Hasbrouck & Associates

Date(s): January 31, 2012

Time: 8:30 am to 3:30 pm

Location: 810 First Street, NE, 3rd Floor Grand Hall,

Washington, DC 20002

Register: http://www.cvent.com/d/mcqmtl/4W

effective for all ages. Come and learn how to establish safe boundaries using routines and procedures for managing whole-class activities and small-group methods for classroom management that have been field-tested and proven Establishing order in classrooms is essential for teaching, learning, safety, instruction. Learn how to create predictable learning environments that and socialization. This session provides research and evidence-based ensure children know what to do and how to perform successfully.

# EC-2: Managing Behaviors Using Respectful Communication

Presenter(s): Dr. Vicki Gibson, Gibson, Hasbrouck & Associates

Date(s): February 16-17, 2012

Time: 8:30 am to 3:30 pm

810 First Street, NE, 3rd Floor Grand Hall,

Location: Washington, DC 20002


Register: http://www.cvent.com/d/xcqm2g/4W

\*Note: Participants must attend both days to gain the most benefit from course content.

This two-day seminar provides effective teacher-child and child-child communication models for teachers to use with their students. DAY 1: This session presents Part ONE of two presentations that helps you teach and model respectful communication using appropriate word choices, voice tones and levels. You will learn to speak proactively and

2011-2012 Core Professional Development Calendar \* \* \* Office of the State Superintendent of Education 2011-2012 Core Professional Development (

conversations, where they listening attentively and express their ideas about positively. Participants will also learn how to engage children in collaborative system that helps teach responsible decision-making. Come and learn how to assist children with simple decision-making and become accountable for a topic. You will also learn about Two Choice Discipline, a communication outcomes related to their choices. DAY 2: This session continues with Part TWO of two presentations that helps teachers set reasonable expectations and teach children how to self-regulate. consequences that you can enforce consistently. We will discuss appropriate the Two Choice Discipline system develops children's personal responsibility expectations and fair consequences and ways to reward positive behaviors. You will learn how to help children determine appropriate choices and think and accountability. Participants will also learn how to create opportunities for self-regulation using proactive, clear communications, and reasonable Participants will learn how using classroom routines and procedures and about potential consequences before they respond.



# EC-3: Developing Vocabularies, Oral Language and Print Concepts

Presenter(s): Dr. Vicki Gibson, Dr. Christie Cavanaugh, Gibson,

Hasbrouck & Associates

Date(s): March 8-9, 2012

Time: 8:30 am to 3:30 pm

Location: Kellogg Conference Center, 800 Florida Avenue, NE

Washington, DC 20002 (March 8, 2012 session only) 810 First Street, NE, 3rd Floor Grand Hall,

Washington, DC 20002

Register: http://www.cvent.com/d/gcqm2g/4W

Note: Participants must attend both days to gain the most benefit from course content.

This two-day seminar provides a research overview as well as concrete examples of the best practices for developing vocabularies, oral language and print concepts in young children.

**DAY 1:** This session presents Part ONE of two presentations that provides an overview of research and age-appropriate best practices for teaching and developing vocabulary word knowledge, oral language and pre-literacy skills in young children. We will begin by discussing informal assessment to gather data to inform teaching and use data to pace instruction and practice. We will explore ways to develop word knowledge and oral language to enhance early reading skills and print concepts. Come and learn how to use word sorts, concept sorts and literature to enhance language and early literacy development.

**DAY 2:** This session presents Part TWO of two presentations that includes teaching and practice activities that develop phonological and phonemic awareness and print concepts. You will learn methods of reading stories to and with children that develop their listening comprehension skills. We will model story retelling activities that use graphic organizers to guide small group discussions where children take turns speaking using correct articulation and grammar. You will also learn how to teach pre-writing skills

that extend language and pre-reading instruction that helps children express feelings and thoughts in art activities and in print.

# EC-4: Teaching Early Numeracy and Science Concepts

Presenter(s): Dr. Vicki Gibson, Gibson, Hasbrouck & Associates

Date(s): May 10-11, 2012

Time: 8:30 am to 3:30 pm

Location: 810 First Street, NE, 3rd Floor Grand Hall,

Washington, DC 20002

Register: http://www.cvent.com/d/7cqm2g/4W

\*Note: Participants must attend both days to gain the most benefit from course content.

This two-day seminar provides concrete examples of the best practices for developing number sense and science concepts in young children.

**DAY 1:** This session presents Part ONE of two presentations about developing number sense for early numeracy. Participants will learn how to teach, model and practice skills for one-to-one correspondence, counting on, creating and comparing sets of equality, more/less and same/equal. You will learn how to include activities using concrete objects to develop math skills for recognizing shapes, numerals and their values, and sorting using 1-3 characteristics for problem solving.

**DAY 2:** This session presents Part TWO of two presentations that integrates learning using math and science concepts together to engage children's interest in their environment. You will learn how to use primary colors to create secondary and tertiary colors and how to introduce measurement concepts and graphing to strength skills for comparing and contrasting objects. We will build on prior knowledge for pre-reading, literacy and language to include concepts for math and science using 10 shapes and 10 colors and rich vocabulary words to complete simple addition and subtraction problems, then create graphs to represent information and discuss what was learned.

### Early Childhood Instruction (EC)

# EC-5: Integrating Instruction Across the Content Areas

Presenter(s): Dr. Vicki Gibson, Gibson, Hasbrouck & Associates

Date(s): June 6, 2012

Time: 8:30 am to 3:30 pm

Location: 810 First Street, NE, 3rd Floor Grand Hall,

Washington, DC 20002

Register: http://www.cvent.com/d/lcqmwb/4W

This one-day session provides successful methods for teachers to create productive, cross-curricular learning experiences. It is all about excellent teaching and how to use science and social studies content to develop language and literacy skills. You will learn how to select age-appropriate materials and integrate skills from all content areas. We will examine units of study and discuss how to incorporate skills and practice activities that deepen understandings and provide repeated practices to enhance comprehension. We will also discuss ways to monitor children's performance to inform and continue good instruction. Come and learn how to put it all together so teaching and practice make sense for young children and create a foundation for learning.

# IL-1: A Principal's Guide to Special Education—A Look at the Readiness of School Principals to Preside Over Effective Special Education Programs

Presenter(s): Chandra Williams, Director of Training and Technical

Assistance/OSSE

Date(s): January 30, 2012 or March 5, 2012

Time: 8:30 am to 3:30 pm

Location: 810 First Street, NE, 3rd Floor Grand Hall,

Washington, DC 20002

Register: http://www.cvent.com/d/4cqmwh/4W

"Note: This is a one-day seminar. Participants choose one day to attend

School principals at all levels play an important role in the effectiveness of the planning and implementation of educational programs for children with disabilities. A principal's knowledge of, and involvement in, the process makes all the difference in the world for a program's success. "A Principal's Guide to Special Education" speaks directly to individual principals. The presenters will discuss what principals must know in general about educational programs for children with disabilities and what to do, specifically in the building, to provide the proper leadership.

### Participants will be able to:

- Explain the legal basis for educating children with disabilities, by demonstrating knowledge of the key points of IDEA, Section 504, and ADA.
- Identify and explain the role of the principal in daily special education concerns such as individualized education programs, discipline, and inclusion.
- Explain the details of a due process hearing as a remedy for parents in special education matters, how a hearing is conducted, how principals can reduce chances of a hearing, and how principals can prepare for a hearing.

### IL-2: The BIG Rocks: Priority Management for Principals— Establishing a Professional Learning Community (PLC)

Presenter(s): Chandra Williams, Director of Training and Technical

Assistance/OSSE

Date(s): March 16 and May 3, 2012

Time: 8:30 am to 3:30 pm

Location: 810 First Street, NE, 3rd Floor Grand Hall,

Washington, DC 20002

Register: http://www.cvent.com/d/qcqmwn/4VV

\*Note: Participants must attend both days to gain the most benefit from course content.

How can a dedicated principal work really, really hard but fail to get significant gains in student achievement? The answer is obvious: spending too much time on the wrong things and not enough time on the right things. The principal's number-one priority is zeroing in on the highest-priority activities for bringing all students to high levels of achievement. If you don't put the two or three top priorities into your calendar first, all of the other "stuff" will clutter your days. For the principal, the big rocks are the actions that drive high achievement for all students. Without a clear sense of these research-based activities, a school leader will accomplish very little.

Participants will map out the two or three highest priorities in their schools, set measurable goals, and learn how to pursue them with laser-like determination. Once you've put your lean, mean strategic plan in place, it is much easier to say "no" to off-mission activities, to be present for students and staff members, and to roll with the punches...because there will still be those crazy days.

### Instructional Leadership (IL)

### IL-3: Effective Supervision: Supporting the Art and Science of Teaching

OSSE Division of Special Education Presenter(s): February 13, 2012 and February 14, 2012 Date(s):

8:30 am to 3:30 pm Time: Kellogg Conference Center, 800 Florida Avenue, NE Location:

Washington, DC 20002

http://www.cvent.com/d/2cqm6j/4W Register: Note: Participants must attend both days to gain the most benefit from course content.

Participants will learn research-based instructional and supervision strategies guiding reference for these two days will be Effective Supervision: Supporting the Art and Science of Teaching, by Robert J. Marzano, Tony Frontier, and that have a high probability of enhancing K-12 student achievement. The David Livingston, published by ASCD, May 2011.

Page 297

The presenter will guide District of Columbia administrators and teacher leaders as they increase their understanding of, and ability to use:

- A common language of instruction;
- A variety of approaches to teacher reflection and feedback;
- including: observational protocols, instructional rounds, and informal and Structures and tools for observing and discussing effective teaching formal observations;
- Effective supervision approaches as the District of Columbia's classrooms transition to the ELA Common Core State Standards;
- Professional and collegial environments that foster student learning; and
- Strategies for leading change.

### 2011-2012 Core Professional Development Calendar Office of the State Superintendent of Education

### IL-4: The Administrator's Roles and Responsibilities in Inclusive Schools

Dr. Marilyn Friend, President for the Council for Presenter(s):

Exceptional Children

January 18, 2102 Date(s):

8:30 am to 3:30 pm Time: Location: Kellogg Conference Center, 800 Florida Avenue, NE

Washington, DC 20002

http://www.cvent.com/d/jcqmwm/4W Register:

many educators. However, principals often have valid questions about the administrators: a fact supported in dozens of studies and in the stories of complexities of leading an inclusive school, and they often are faced with nclusive schooling relies on the leadership of principals and other site complex issues they are unsure how to resolve.

conceptual and practical issues related to creating and sustaining inclusive schools, including the development of co-teaching programs. In particular, administrators to discuss the concerns and roadblocks to refining inclusive emphasize identifying constructive strategies for gaining the most benefit The purpose of this session is to explore, through an administrative lens, his session is designed to provide opportunities for school and district services for students with disabilities and other special needs. We will possible from the personnel and programs available in schools.

#### Objectives

At the conclusion of this workshop you will be able to:

- for students with disabilities and other special needs (e.g., collaboration, . Review core concepts that define and characterize inclusive schooling inclusion, co-teaching);
- responsibility for setting an expectation for inclusiveness, including placing 2. Affirm your own beliefs about inclusive practices and clarify your role and


IL-4 continued on next page

### Instructional Leadership (IL)

#### IL-4 Continued

inclusion in the context of broad school reform efforts including NCLB and

- co-teaching, that are grounded in research, consonant with current federal 3. Outline strategies for building and sustaining inclusive programs, including legislative mandates, and responsive to a variety of situations;
- 4. Discuss persistent dilemmas related to inclusive practices and co-teaching instruction) and options for resolving them using, as a basis, existing and (e.g., time for shared planning, scheduling, staffing patterns, resistance, related research;
- having on student outcomes, staff perceptions, and other stakeholders' 5. Evaluate the quality of the co-teaching occurring and the impact it is perceptions; and
- 6. Discuss your concerns and issues related to specific inclusive practices and co-teaching and outline ways to address them.



### M-1: Teaching Mathematics in Pre-Kindergarten and Kindergarten

Brenda Mercado, Math Solutions Presenter(s):

November 3, 2011 (Session 1) January 13, 2012 (Session 2) Date(s):

February 10, 2012 (Session 3) March 2, 2012 (Session 4)

May 18, 2012 (Session 5)

8:30 am to 3:30 pm Time: Kellogg Conference Center, 800 Florida Avenue, NE Location:

Washington, DC 20002

Washington, DC 20002 (session 2 and session 3 only) 810 First Street, NE, 3rd Floor Grand Hall,

http://www.cvent.com/d/scqmwn/4W Register:

Note: This is a five-day seminar. Participants should attend all sessions.

that builds on children's prior experiences, encourages children's language by helping teachers understand a problem-solving mathematics program from the other primary grades. This seminar addresses these challenges Teaching mathematics in kindergarten has challenges that are different development, and helps children make mathematical connections.

communication about mathematics among students. Samples of student work solving environment that promotes children's autonomy and decision making, curiosities and prior experiences to build their understanding of mathematical ideas. Teachers examine the ingredients necessary for setting up a problementering school. This session shows teachers how to use students' natural Young children have many real-world mathematical experiences before selecting appropriate mathematical learning activities, and promoting connect the session experiences to classroom instruction.

Content: The five-session series respond to the Common Core State Standards for Mathematics and helps teachers learn how to:

- Set up a problem-solving classroom culture that helps children develop mathematical understandings and make connections
- Include activities from the strands of number, pattern, geometry, statistics, and probability;
- Encourage communication, both oral and written;
- Integrate assessment and instruction; and
- Communicate with parents about their child's math instruction.

Session 1: The focus of this session is on counting, counting assessments, and counting routines. Participants will:

- Engage in mathematical investigations to build understanding of important ideas from the area of counting;
- Dialog about current assessment practices, record keeping, and building on the assessment information;
- Review the Common Core State Standards for Mathematics;
- Examine critical components of how children learn mathematics to consider the implications for instructional decision making; and
- Extend the learning from the session by using and analyzing classroom practices

work with counting from Session 1 and participants' observations from the environment, counting collections, and number relationships. Building on Session 2: The focus of this session is on creating a mathematical classroom, participants:

- Broaden their conceptual understanding of the complexities of counting;
- Consider the ideas of conservation in comparing quantities;
- Use their classroom observations to continue the discussion of cardinality as it relates to counting collections; and

M-1 continued on next page

### Mathematics Instruction (M)

#### M-1 Continued

Recognize that mathematically rich environments promote mathematical thinking.

**Session 3:** The focus of this session is tools for mathematical thinking. Participants examine current practices with calendar routines, ten frames, number lines, bead boards, and 100's charts. Building on work with counting from sessions 1 and 2, participants broaden their understanding of number sense by:


- Examining current practices;
- Considering the use of ten frames, number lines, and hundreds charts as tools for mathematical thinking; and
- Examining how the mathematical understanding of the teacher influences the choice of instructional experiences and questions used to guide and deepen student learning.

**Session 4:** The focus of this session is on number relationships as they relate to basic facts. Building on work from previous sessions, participants:

- Engage in and identify characteristics of tasks that build number relationships; and
- Examine how the mathematical understanding of the teacher influences the choice of instructional experiences and questions used to guide and deepen student learning.

Session 5: The focus of this session is on problem solving, examining rich mathematical problems, and supporting students with communicating their mathematical understanding. Building on our work with number sense from the four previous sessions, participants:

- Solve mathematical problems;
- Examine the criteria for evaluating rich mathematical problems; and
- Discuss the notion of "math talk" as a way of building vocabulary and as it relates to The Common Core Mathematical Practices.



### Mathematics Instruction (M)

### M-2: Number Core for Grades 1-5

(Cohort 1) Nancy Low, Math Solutions Presenter(s):

November 29, 2011 (Session 2) October 24, 2011 (Session 1) Date(s):

February 23, 2012 (Session 4) January 26, 2012 (Session 3)

March 8, 2012 (Session 5) May 10, 2012 (Session 6)

8:30 am to 3:30 pm Time:

Location: 810 First Street, NE, 3rd Floor Grand Hall,

Washington, DC 20002

http://www.cvent.com/d/ncqm2p/4W Register: Nancy Low, Math Solutions Presenter(s):

(Cohort 2)

October 25, 2011 (Session 1) Date(s):

November 30, 2011 (Session 2) February 24, 2012 (Session 4) January 27, 2012 (Session 3)

March 9, 2012 (Session 5)

May 11, 2012 (Session 6)

8:30 am to 3:30 pm Time: Kellogg Conference Center, 800 Florida Avenue, NE Washington, DC 20002 (session 1, session 3, and Location:

session 6 only)

810 First Street, NE, 3rd Floor Grand Hall, Washington, DC 20002

http://www.cvent.com/d/qcqm77/4W Register: \*Note: This is a six-day seminar. Participants should attend all sessions.



mathematics. To teach the high-stakes area of arithmetic effectively, teachers number sense, and to know how to support these areas in their instructional need to understand the complexities of computation, problem solving, and 1-5 teachers deepen their understanding of arithmetic, the cornerstone of This six-session series addresses an important need-to help grades program.

Each session will include connections to the content and practice standards from the Common Core State Standards for Mathematics. All sessions will also offer an opportunity to extend the learning from the day by using and analyzing classroom activities and student work related to that session's

Goals: This course helps participants:

- Strengthen math content knowledge;
- Use content knowledge to make math more accessible for students;
- Understand how students learn mathematics; and
- Implement instructional strategies that promote thinking, reasoning, and making sense of mathematics.

Overall Important Mathematical and Pedagogical Ideas to focus work throughout the series:

- Teachers teach well only what they deeply understand;
- mathematics proposed for pre-kindergarten through grade 12 is strongly Historically number has been a cornerstone of the entire mathematics curriculum internationally as well as in the United States. All the grounded in number;
- pencil figuring, the development of students' number sense, and application estimation, mental computation, appropriate use of calculators, paper-and-The major emphasis of the elementary mathematics curriculum is building children's number understanding and computation skills and includes of skills in problem-solving situations;

M-2 continued on next page.

#### M-2 Continued

- The operations of addition, subtraction, multiplication, division and their corresponding properties are the foundation of arithmetic;
- Teachers' understanding of mathematics influences their choice of instructional tasks and contributes to their ability to ask students questions that are mathematically significant;
- Being numerically powerful includes the ability to compute accurately and efficiently but goes far beyond that. It also involves understanding and using various meanings, relationships, properties, and procedures associated with number concepts and operations;
- In order to communicate ideas related to numbers, we must have a way of representing numbers symbolically. Two specific characteristics of our number system have important implications for instruction: It is a positional system: there are place values. It is based on repeated groupings of ten.
   Students must interpret digits in numbers on two levels: place value and face value; and
- Whether written as fractions, decimals, or percentages, numbers less than
  one have a complexity of meanings. In order to make sense of and use
  fractions, students must consider relationships—either between parts and
  wholes or between different quantities.

### Participant Requirements

Successful completion of the course includes:

- Attending and fully participating in all sessions;
- Reading and discussing all assigned articles and readings;
- Making daily entries in a journal to process the course experiences, identify issues, and formulate questions; and
- Completing problem-solving homework assignments.

## Office of the State Superintendent of Education 2011-2012 Core Professional Development Calendar

### M-3: The Common Core State Standards and a Balanced Math Approach to Instruction (K-5)

Presenter(s): Nicole Law, The Leadership and Learning Center

Date(s): January 10-11, 2012

Time: 8:30 am to 3:30 pm

Location: Kellogg Conference Center, 800 Florida Avenue, NE

Washington, DC 20002

Register: http://www.cvent.com/d/xcqm6m/4VV

'Note: Participants must attend both days to gain the most benefit from course content.

The Common Core State Standards and a Balanced Math Approach seminar is perfect for teachers and instructional specialists looking to further develop and align their curriculum and instruction to the common core state standards in math.

How can teachers build mathematically powerful students? How can teachers build students who can solve problems and also communicate their understanding to others? When students are engaged in a "balance" of mathematics activities, they can succeed where it counts: in applying their math skills and reasoning ability to solve real-life problems requiring mathematical solutions. In this seminar, participants will learn how to deliberately design a balance of instruction and assessment aligned to the common core state standards that helps students:

- · Build computational skills;
- Develop mathematical reasoning and problem-solving abilities;
- Deepen conceptual understanding;
- Demonstrate understanding in a variety of assessment formats;
- Based on the National Council of Teachers of Mathematics (NCTM) recommendations, the seminar provides math educators in elementary with a practical framework for implementing each of these components

# M-4: The Common Core State Standards and a Balanced Math Approach to Instruction (6-12)

recommendations, this seminar provides math educators in middle and high school with a practical framework for implementing each of these components

Based on the National Council of Teachers of Mathematics (NCTM)

Presenter(s): Tremain Nelson, The Leadership and Learning Center

Date(s): November 1, 2011 and November 30, 2011

Time: 8:30 am to 3:30 pm

Location: Kellogg Conference Center, 800 Florida Avenue, NE

Washington, DC 20002

810 First Street, NE, 3rd Floor Grand Hall,

Washington, DC 20002

Register: http://www.cvent.com/d/8cqm6j/4W

Note: Participants must attend both days to gain the most benefit from course content.

The Common Core State Standards and a Balanced Math Approach seminar is perfect for teachers and instructional specialists looking to further develop and align their curriculum and instruction to the Common Core State Standards in math.

How can teachers help students be mathematically powerful? How can teachers help students be problem solvers and communicate their understanding to others? When students are engaged in a "balance" of mathematics activities, they can succeed where it counts. They apply their math skills and reasoning abilities to solve real-life, mathematical problems. In this seminar, participants will learn how to deliberately design a balance of instruction and assessment aligned to the Common Core State Standards that helps students:

- Build computational skills;
- Develop mathematical reasoning and problem-solving abilities;
- Deepen conceptual understanding; and
- Demonstrate understanding in a variety of assessment formats.



\* \* Office of the State Superintendent of Education 2011-2012 Core Professional Development Calendar

"Ou City, One forement, One \$00,000,000"

# R-1: Running Records: Guiding Students to Reading Independence (K-5)

Presenter(s): Dr. Angela Schroden, Reading Specialist/OSSE

Date(s): November 16, 2011

Time: 8:30 am to 3:30 pm

Location: 810 First Street, NE, 3rd Floor Grand Hall,

Washington, DC 20002

Register: http://www.cvent.com/d/rcqmwn/4W

ALL proficient readers use strategies to access or decode text. What are those strategies and how do you know if your students are using them? More importantly...how do you teach the strategies your students aren't using? Running Records is a POWERFUL yet simple tool for understanding what strategies the readers in your classroom are or are not using to access text.

The Common Core State Standards (2010) provide little guidance in regard to literacy intervention but ask teachers to pinpoint areas of literacy needing intervention- "The point is to teach students what they need to learn and not what they already know—to discern when particular children or activities warrant more or less attention," (p. 15). Running Records will support teachers in identifying what students are or are not doing in relation to print concepts, phonological awareness, phonics, word recognition, and fluency. This session will teach you how to take, score, and interpret reliable running records in order to increase student learning. Participants will also learn language or "strategy talk" to facilitate rapid acquisition of these strategies. This is an interactive and collaborative training where participants will have time to learn how to take, score and interpret a running record, and collaborate with colleagues while learning.

## R-2: Reciprocal Teaching: Strategies to Increase Comprehension in ALL Readers

Presenter(s): Dr. Angela Schroden, Reading Specialist/OSSE

Date(s): November 18, 2011

Time: 8:30 am to 3:30 pm

Location: 810 First Street, NE, 3rd Floor Grand Hall,

Washington, DC 20002

Register: http://www.cvent.com/d/jcqmwn/4W

They can read...they just can't understand! Comprehension is the entire purpose for reading, yet it is arguably the most difficult for students to do and for teachers to instruct. This seminar will introduce four strategies for improving the teaching and learning of comprehension. Reciprocal Teaching is an evidence-based teaching model to help your students construct meaning from text by integrating four reading comprehension strategies—predicting, questioning, clarifying, and summarizing. Participants will learn how to include Reciprocal Teaching into whole-class sessions, small group sessions, and/or literature circles. This is an interactive and collaborative training where participants will have time to learn the four strategies, observe the strategies in action, and collaborate with colleagues while learning.

"Whatever they are reading, students must also show a steadily growing ability to discern more from and make fuller use of text...(p. 8); Anchor Standard 10: Read and comprehend complex literary and informational texts independently and proficiently." Students are being asked to access, process, interpret, discuss, evaluate, and critique challenging text in multiple genres at all grade levels. In order to be proficient at interpreting, discussing, evaluating, and critiquing challenging text, students must have strategies to help them process and discuss the text.

Reciprocal Teaching is a model designed to support children in reading challenging texts in order to move to higher levels of comprehension of those texts.

# R-3: Building Vocabulary in a Systematic, Explicit...and ENGAGING way!

Presenter(s): Dr. Angela Schroden, Reading Specialist/OSSE

Date(s): December 1, 2011

Time: 8:30 am to 3:30 pm

Location: 810 First Street, NE, 3rd Floor Grand Hall,

Washington, DC 20002

Register: http://www.cvent.com/d/1cqmw7/4W

Increasing students' vocabulary has the potential to increase both comprehension and writing. But how do children learn new words? What words are worth knowing? This seminar will teach participants about Tier 1, 2, and 3 words and how these tiers contribute to vocabulary acquisition. Participants will also learn about grade-level and content-specific academic vocabulary that enable students to think, write, and speak with precision in school. Finally, participants will learn the steps to a five-day vocabulary plan designed to increase students' vocabulary. This is an interactive and collaborative training where participants will have time to learn about and practice identifying tier 1, 2, and 3 words; experience a 5-day vocabulary plan; and collaborate with colleagues while learning.

"Without prompting, students demonstrate command of standard English and acquire and use a wide-ranging vocabulary." (p. 7) "The vocabulary standards focus on understanding words and phrases, their relationships, and their nuances and on acquiring new vocabulary, particularly general academic and domain-specific words and phrases. (p. 8) "Acquire and use accurately a range of general academic and domain-specific words and phrases sufficient for reading, writing, speaking, and listening at the college and career readiness level; demonstrate independence in gathering vocabulary knowledge when encountering an unknown term important to comprehension or expression." (p. 25)

# Office of the State Superintendent of Education 2011-2012 Core Professional Development Calendar

# R-4: Common Core State Standards (CCSS): Step 1—Overview

Presenter(s): Dr. Angela Schroden, Reading Specialist/OSSE

Date(s): December 12, 2011

Time: 8:30 am to 3:30 pm

Location: 810 First Street, NE, 3rd Floor Grand Hall,

Washington, DC 20002

Register: http://www.cvent.com/d/dcqmw7/4W

The first step in implementing the Common Core State Standards is figuring out what they are, how they are organized and what they are asking students to do. This interactive seminar will provide time for participants to practice "close reading" of the standards, discuss how and why they are organized as they are, examine the increase in rigor from grade to grade, and discuss what IS NOT covered in the Common Core State Standards. Implications for students' learning and teaching will also be explained. This is an interactive and collaborative training where participants will have time and be expected to participate in rich, professional discussion.



## R-5: Disciplinary Literacy Seminar for Grades 6-12

Presenter(s): Dr. Thommie Piercy, The Leadership and Learning

Center

Date(s): December 8-9, 2011

Time: 8:30 am to 3:30 pm

Location: 810 First Street, NE, 3rd Floor Grand Hall,

Washington, DC 20002

Register: http://www.cvent.com/d/wcqmwj/4W

\*Note: Participants must attend both days to gain the most benefit from course content.

Literacy in our global, connected, media-rich world is different from literacy in the past. The Common Core State Standards (ELA and Literacy) lay out a vision of what it means to be a literate person in the 21st century, and it is more complex than it used to be. This seminar will help teachers better understand the rigor, complexity, structure, and spirally nature of the Common Core for grades 6-12 to more efficiently meet the needs of their students.

Disciplinary Literacy: Redefining Deep Understanding for 21st-Century Demands, by Thommie D. Piercy and William Piercy, takes a comprehensive look at the challenges of literacy in the 21st century, and the Disciplinary Literacy Seminar builds on the insights of the book. The seminar provides districts, individual schools, grade-level teams, and content area teams with an explicit and teacher-friendly literacy instructional framework that guides students to read and think like experts while at the same time increasing deep understanding of material. The content of this seminar is directly aligned with the Common Core State Standards for literacy, including the Anchor Standards.

Disciplinary Literacy utilizes a four-stage model that encourages students to become investigators. Through the Disciplinary Literacy process, students learn to read like historians, scientists, mathematicians, literary critics, and musicians. Discipline-specific investigation questions about primary texts motivate dynamic student dialogue. The process is clear, fun, and engaging; and students will learn vital skills for communicating responsibly.

The Disciplinary Literacy process described and modeled in this interactive seminar is content-specific and provides aligned instruction using dynamic tools to ramp up adolescent achievement. Educators will find that Disciplinary Literacy constantly challenges their students to read texts deeply, fill in gaps in their understanding, and expand their critical thinking. It is not a generic "reading across the curriculum" model for instruction.

#### Learning Objectives:

- Identify explicit instructional connections with the Common Core State Standards;
- Learn the Disciplinary Literacy Four-Stage Text Investigation Model for reading like a historian, scientist, mathematician, literary critic, and musician;
- Apply adolescent citizen journalist thinking and communication skills; and
- Apply Literacy Action Frameworks with all students, including at-risk and advanced students.

## R-6: Instructional Routines for Effective Small Group Instruction & Intervention

Dr. Angela Schroden, Reading Specialist/OSSE Presenter(s):

Date(s): January 10 and February 2, 2012

Time: 8:30 am to 3:30 pm

Location: 810 First Street, NE, 3rd Floor Grand Hall,

Washington, DC 20002

Register: http://www.cvent.com/d/lcqmrq/4W

'Note: Participants must attend both days to gain the most benefit from course content.

This two-day seminar explores of targeted reading assessments and learns nstructional routines for effective small-group instruction and intervention.

sessions will introduce a variety of easy and targeted assessments to support assessments, though, we can take a closer look and find... Johnny struggles instances are children wholly incapable of reading. More often, children have with decoding, which is negatively influencing his fluency, which is negatively learn the assessments, discuss what students need which assessment, and telling us what we already know, "Johnny can't read." When we use the right teachers in pinpointing the needs of the readers in their classrooms. This is an interactive and collaborative training where participants will have time to multiple reading challenges that prevent them from reading like their peers. impacting his comprehension...so he chooses not to read. This first of two that really mean? More importantly, what can we do about it? Only in rare can't read," or "these students are two grade levels behind." But what does Unfortunately many reading assessments are broad in nature and end up Session 1: As teachers we often hear the statement, "these students collaborate with colleagues while learning.

1983) model and targeted to address specific reading needs (comprehension, reading, I just don't know what to do about it..." this second of two sessions if for you. Based on the gradual release of responsibility (Pearson & Gallagher, Session 2: If you've ever said, "I know why my students are struggling in fluency, phonics), participants will learn four explicit and systematic

discuss which students would benefit from each routine, and collaborate with order to accelerate students' learning. This is an interactive and collaborative training where participants will have time to learn the instructional routines, instructional routines. These routines provide precise teaching moves in colleagues while learning.

## R-7: Common Core State Standards and Highly Effective Instructional Strategies

Presenter(s): Dr. Timothy Shanahan, Past President of the International Reading Association

Date(s): January 20, 2012

Time: 8:30 am to 3:30 pm

Location: 810 First Street, NE, 3rd Floor Grand Hall,

Washington, DC 20002

Register: http://www.cvent.com/d/xcqmrq/4W

new educational standards in the English Language Arts called the Common Core State Standards. These standards are quite different than the learning Recently, the District of Columbia, along with more than 40 states, adopted outcomes that have been the focus of instructional efforts in the past. This help you to understand what is so special about them and the changes to presentation will provide an insightful tour of the new standards that will instructional practice that will be required to accomplish them.

accepted approaches, requiring that students be taught with challenging texts textbooks, and approaches such as guided reading with leveled books have presentation will provide an overview of some of the instructional responses flourished. The new Common Core State Standards challenge those widely that, in the past, would have been labeled as frustration level. That means from "instructional level" texts, content teachers have used high readability teachers can no longer just move struggling learners to easier texts. This For decades, reading educators encouraged teachers to teach students hat can help teachers to make this approach a success for students.

# R-8: Response to Intervention: Using a Tiered Reading Model to Build a Rich Framework (K-6)

Presenter(s): Dr. Mary Howard, Reading Connections

Date(s): January 27, 2012

Time: 8:30 am to 3:30 pm

Location: 810 First Street, NE, 3rd Floor Grand Hall,

Washington, DC 20002

Register: http://www.cvent.com/d/kcqmr2/4W

Response to Intervention is a rich literacy framework using a tiered system. RTI begins with a high-quality general education program with support options in place at higher levels. The framework builds a culture of instructional responsiveness and differentiation from the ground up with increasing levels of instructional intensity for students who need more than we can offer in the general classroom setting. Each tier in an RTI model is carefully coordinated so that students can receive the more they need within and across tiers. Mary will illustrate the success factors of RTI with a detailed description of each tier and the tools and steps that are essential for this school-wide view of literacy excellence within an RTI model.

In this seminar, you will learn how to:

- Design and utilize a "tiered" intervention model for long-term success;
- Implement the most effective instructional interventions and strategies; and
- Integrate literacy instruction across the curriculum within and across tiers.

# R-9: Instructional Strategies to Maximize Achievement for Struggling Readers (K-6)

Presenter(s): Dr. Mary Howard, Reading Connections

Date(s): February 13, 2012

Time: 8:30 am to 3:30 pm

Location: 810 First Street, NE, 3rd Floor Grand Hall,

Washington, DC 20002

Register: http://www.cvent.com/d/gcqmr2/4W

An effective literacy program must be grounded in a responsive, differentiated view that is inclusive of all students. Meeting the needs of struggling readers is not about doing something 'else'—often a diluted form of instruction based on isolated skill and drill. Our struggling readers must be immersed in the very instructional approaches that are afforded our most proficient readers. Mary will share powerful instructional strategies that give struggling readers the "more" they need—more intensity, more depth, more support and more acceleration. Learn how to build strategic knowledge in ways that ensure transfer of learning with powerful approaches that can be integrated across the curriculum tomorrow morning. You will leave this session with a new sense and a filled instructional toolbox in this strategy-rich session.

In this seminar, you will learn how to:

- Identify the critical features of an inclusive literacy program;
- Learn simple adaptation that will maximize learning for struggling readers;
- · Implement flexible grouping strategies for an accelerated view; and
- · Build literacy instruction into the day for maximum gain.

# R-10: Fluency—Integrating Literacy across the Curriculum

Presenter(s): Dr. Mary Howard, Reading Connections

Date(s): February 23, 2012

Time: 8:30 am to 3:30 pm

Location: Kellogg Conference Center, 800 Florida Avenue, NE

Washington, DC 20002

Register: http://www.cvent.com/d/dcqmrw/4W

This new seminar is designed to clearly demonstrate that fluency is not a separate component of effective reading instruction, but a critical aspect of a larger scope. Current research has resulted in a renewed interest in fluency, but this seems to have resulted in what Rasinski describes as a shift from the "forgotten" to a "misunderstood" reading goal. Fluency is often reduced to speed or pronunciation at the expense of meaning as the same unproductive oral reading practices continue to be the driving force of the scurry to incorporate fluency into every classroom.

In this seminar, you will learn how to:

- Discover the critical principles of effective fluency instruction;
- Integrate fluency into every topic throughout the school day;
- Embed vocabulary into fluency across the curriculum; and
- Maximize instructional decision-making so every moment counts.

# R-11: Building a Rich Reading and Writing Vocabulary

Presenter(s): Dr. Mary Howard, Reading Connections

Date(s): February 24, 2012

Time: 8:30 am to 3:30 pm

Location: Kellogg Conference Center, 800 Florida Avenue, NE

Washington, DC 20002

Register: http://www.cvent.com/d/bcqmrx/4W

Interactions with language and print offer priceless opportunities to expand vocabulary on a daily basis. Learn how to implement proven techniques that promote long-term memory using collaboration, movement, color and mnemonic devices.

In this energizing session, you will discover strategies that lead students to lifelong word learning:

- Building a strong sight vocabulary for reading and writing;
- Enhancing spelling by accessing multiple memory pathways; and
- Building vocabulary with highly engaging strategies.



# R-12: Instructional Coaching With the End in Mind

Steve Barkley, Performance Learning Systems Presenter(s):

January 11, 2012 (Session 1) Date(s):

January 30, 2012 (Session 2)

March 8, 2012 (Session 3) May 16, 2012 (Session 4)

8:30 am to 3:30 pm Time:

Kellogg Conference Center, 800 Florida Avenue, NE Location:

Washington, DC 20002

810 First Street, NE, 3rd Floor Grand Hall,

Washington, DC 20002 (May 16, 2012 session only)

Register: http://www.cvent.com/d/lcqmr3/4W

encouraged, but not required to use this resources: Instructional Coaching with the End in Mind. Note: This is a four-day seminar. Participants should attend all sessions. Participants are also

participate in instructional coaching. The seminar will define and explore This 4-day seminar is designed for those who desire to implement or instructional coaching.

supervision, and peer coaching. Establishing the backwards planning process student achievement. Learning Questioning and Paraphrasing skills for prefor designing coaching conversations with teachers focused on increasing Session 1: Defining instructional coaching as it compares to evaluation, conferencing.

Session 2: Establishing the coaches' role with staff and defining the coach/ principal partnership. Learn and practice post-conferencing skills of positive phrased suggestions and approval. Observe models and practice postconferencing.

coaching and professional learning communities to advance teacher growth. Session 3: Questions for Life strategies for facilitating teacher groups and coaching conferencing. Designing professional development aligned with school improvement plans and for individual teacher needs. Using peer

videos practice planning and conducting coaching conferences. Strategize Session 4: Verbal skills for responding to resistance. Observing teacher plans for coaches to respond to personal scenarios collected from their experiences.

## R-13: Teach Them All to Read (K-5)

Dr. Elaine McEwan, McEwan Group Presenter(s): February 27-28, 2011 (Sessions 1-2) March 12-13, 2012 (Sessions 3-4) Date(s):

8:30 am to 3:30 pm Time:

Location: 810 First Street, NE, 3rd Floor Grand Hall,

Washington, DC 20002

Register: http://www.cvent.com/d/ccqm68/4W

Note: This is a four-day seminar. Participants should attend all sessions.

comprehension skills, such as, making inferences, summarizing, questioning, This 4-day seminar is designed for teachers who desire to support struggling the curricular components of literacy. Participants will learn to teach more seminar with the ability to adapt Elaine's intervention lessons to their own eaders more effectively in their classrooms with interventions for each of student practice of key reading skills and learn how to teach and scaffold for English Language Learners and students with overall low vocabulary vocabulary in less time, resulting in greater understanding and retention and monitoring with authentic text examples. Participants will leave the and language skills. Participants will also acquire routines to facilitate reading program and increase their ability to teach for mastery.

### Reading Instruction (R)

# R-14: Common Core State Standards (CCSS): Step 2-Text Complexity and Performance Tasks Seminar

Presenter(s): Dr. Angela Schroden, Reading Specialist/OSSE

Date(s): March 5, March 19, and May 7, 2012

Time: 8:30 am to 3:30 pm

Location: 810 First Street, NE, 3rd Floor Grand Hall,

Washington, DC 20002

Register: http://www.cvent.com/d/8cqmr3/4W

\*Note: Participants must attend all three days to gain the most benefit from course content.

The CCSS Reading standards place equal emphasis on the sophistication of what students read and the skill with which they read. Standard 10 defines a grade-by-grade "staircase" of increasing text complexity that rises from beginning reading to the college and career readiness level. Whatever they are reading, students must also show a steadily growing ability to discern more from and make fuller use of text. This three day seminar will teach participants the dimensions of text complexity, examine text exemplars of varying degrees of difficulty, and review grade level performance tasks. This is an interactive and collaborative training where participants will have time and be expected to participate in rich, professional discussion.





### SC-1: Secondary Transition: Planning for Post School Outcomes Success!

Dr. Juliana Taymans and Dr. Carol Kochhar, George Washington University (Sessions 1, 4) Presenter(s):

indsey Anderson and Karen Morgan, George Washington University (Session 2)

Emily Lehman and Karen Morgan, George Washington University (Sessions 3, 7)

Dr. Lynda West, Lindsey Anderson and Emily Lehman, Dr. Pam LeConte, Dr. Lynda West Carol Kochhar and Dr. Juliana Taymans, George Washington University George Washington University (Sessions 5, 6)

Dr. Juliana Taymans (Session 9) (Session 8)

December 1-2, 2011 (Session 1) Date(s):

January 20, 2012 (Session 2) January 27, 2012 (Session 3) February 2, 2012 (Session 4)

February 3, 2012 (Session 5)

March 23, 2012 (Session 6) May 3, 2012 (Session 7)

May 11, 2012 (Session 9) May 4 (Session 8)

8:30 am to 3:30 pm Time: 810 First Street, NE, 3rd Floor Grand Hall, Location:

Washington, DC 20002

The Charles Sumner School 1201 17th Street, NW, Nashington, DC 20036 (Session 1)

http://www.cvent.com/d/xcqm61/4W Register: 'Note: This is a ten-day seminar. Participants should attend all sessions.

Secondary Transition is a eight session, ten day series that provides a wealth of information on secondary transition: planning, compliance, collaboration,

pathways to employment and post secondary education, communication, independent living, and assessment.

## Session 1: Overview of Transition

eceive an overview of transition and best practices on the first day of training. teach participants the skills that they will need in order to effectively present practices. The day will end with the first in a series of modules designed to process. Participants will also take part in interactive presentations on the This two-day session provides an overview of the series. Participants will egal perspective in transition and as well as transition domains and best To provide a framework for the series, facilitators will begin by leading a discussion about the importance of self-determination in the transition he information they learn during the series to their colleagues.

interactive "teach backs" of the previous day's modules. At the end of the day, participants will leave with a plan to apply and share what was learned during delivery of the transition training modules. Participants will take part in The second day of training will focus on preparing and practicing the the first two days of training.

### Session 2: Transition Planning

process. Information on compliance will be included in these sessions. The Facilitators will then lead interactive sessions on the practice of long-term participants will receive an overview of the transition planning process. planning in transition as well as annual goals in the transition planning After reporting back on their application and sharing assignments, day will end with part two of the training skills modules.

## Session 3: Student Centered Planning

The session will begin with interactive "teach backs" of the transition planning sessions on student centered planning and student participation in the IEP. modules from the previous session. Facilitators will then lead interactive

SC-1 continued on next page.



### SC-1 Continued

### Session 4: Collaboration

After reporting on their application assignments from the previous sessions and participating in a "teach back" session on student centered planning, participants and facilitators will turn their attention to collaboration. Facilitators will lead an interactive training session and discussion on best practices for interagency collaboration. The session will include a panel discussion with representatives from a variety of agencies.

## Session 5: Pathways to Employment

Participants will begin the day with a module on career clusters and the consideration of labor market information in employment planning. Facilitators will then lead a session on secondary programs for employment preparation that will provide information on what local schools and school systems are doing to prepare their students for employment. We will also discuss how to bring similar programs and activities into the participants' schools. During the afternoon, training and discussion will focus on postsecondary employment programs. The discussion will include a panel of representatives from local postsecondary employment.

# Session 6: Pathways to Post Secondary Education

This session will begin with the last in the series of training skills modules and "teach back" sessions on pathways to employment. Facilitators will then lead an interactive session on post secondary education options. The session will include a presentation on the variety of options for postsecondary education and training, a panel of representatives from postsecondary education programs, and the opportunity to further research post secondary education options and resources.

# Session 7: Independent Living and Parent Communication

After reporting back on application assignments and participating in "teach backs" of the previous session's topics, participants will receive training on options and preparation for independent living. The day will also include a

\* \* \* Office of the State Superintendent of Education
2011-2012 Core Professional Development Calendar


discussion on the role of families in the transition process and best practices in communicating and collaborating with them. This discussion will include a panel of parents and representatives from community living agencies.

# Session 8: Assessment and Instruction and Putting It All Together

This last session is a two-day session. On the first day, participants and facilitators will bring all the information gained throughout the series together as they discuss how to put the information into practice at the school level. The interactive sessions will include modules on transition assessment and transition curriculum. There will also be a session on how transition can fit into standards-based instruction. The day will end with "teach backs" of the previous days' sessions.

### Session 9:

On the last day, after preparing and participating in a final "teach back" session, facilitators will lead participants through an exercise to review the information that was gained throughout the professional development series. Participants will then develop an action plan to apply what they have learned throughout the series and to share the information with their colleagues.



# SP-1: Child Find Identification Process

Presenter(s): Annette Thacker, Child Find Identification Specialist

December 6, 2011 and February 9, 2012 Date(s):

8:30 am to 3:30 pm Time: Location: 810 First Street, NE, 3rd Floor Grand Hall,

Washington, DC 20002

Register: http://www.cvent.com/d/rcqmwm/4W

Note: This is a one-day seminar. Participants choose the day to attend.

Agencies (LEAs) to identify, locate, and evaluate all children with disabilities Child Find is a continuous process of public awareness activities, screening residing in the State, regardless of the severity of their disabilities, and who are in need of special education and related services (34 CFR§ 300.111). mprovement Act (IDEA) 2004 that requires States and Local Education disabilities who are in need of Special Education and Related Services Child Find is a component of the Individuals with Disabilities Education and evaluation designed to locate, identify, and evaluate children with

Page 314

### Participants will ask:

- What does "child with a disability" mean?
- What to do if they know of a child, or adolescent who does not learn easily?
- What happens if a student continues to struggle even with general education supports?
- Who can begin the Child Find process?
- What services may be available through special education?

### 2011-2012 Core Professional Development Calendar Office of the State Superintendent of Education

## SP-2: Instructional Strategies for Teaching Students with Disabilities in General Education Classrooms

Dr. Marilyn Friend, President for the Council for Presenter(s):

Exceptional Children

January 19, 2012 Date(s):

8:30 am to 3:30 pm Time: Location: Kellogg Conference Center, 800 Florida Avenue, NE

Washington, DC 20002

http://www.cvent.com/d/dcqmw8/4W Register:

general education setting. It is imperative that teachers know and implement significantly below grade level, others seem unmotivated, and still others are inclusive schooling is not just about students with disabilities returning to a effective instructional strategies that will help these students succeed. And let, sometimes the task is daunting: some of these students are reading dependent on intense teacher support.

The purpose of this workshop is to share ideas and strategies for increasing the instructional intensity of solo-taught and co-taught classrooms. The goal is to build on participants' basic understanding of inclusive practices and coteaching in order to take their instruction to the next level, one that is certain to improve the educational outcomes for students with disabilities as well as typical learners.

### Objectives:

At the conclusion of this workshop you will be able to:

- 1. Review foundational information about co-teaching and related concepts in order to ensure a common vocabulary among implementers and other stakeholders.
- 2. Explain the vocabulary of instruction in co-taught classes and inclusive schools (e.g., accommodate, modify, supplementary aids and services, universal design for learning, differentiation).

SC-2 continued on next page

## Special Education Support (SP)

### SC-2 Continued

- 3. Differentiate instruction in solo-taught and co-taught classes by addressing:
- a. Assessment and planning;
- b. Content, materials, and technology;
- c. Instructional environment;
- d. Teaching practices;
- e. Student participation and involvement;
- f. Evaluation of student learning;
- g. Partnerships among the teachers and other staff members; and
- A. Strategies for differentiating to your own solo-teaching or co-teaching situation.

### SP-3: Individualized Education Program (IEP) Process: Connecting All Of The Pieces To The Puzzle For Educational Success!

Presenter(s): OSSE Division of Special Education

Date(s): January 24, 2012 and February 14, 2012

Time: 8:30 am to 3:30 pm

Location: 810 First Street, NE, 3rd Floor Grand Hall,

Washington, DC 20002

Register: http://www.cvent.com/d/kcqmwk/4W

Note: Participants must attend both days to gain the most benefit from course content.

Participants will be provided with the knowledge and skills needed to: guide an IDEA-compliant IEP meeting, broker communication, build agreement, and resolve conflict as IEP teams plan for a child's academic success. IEP teams

\* \* \* Office of the State Superintendent of Education
2011-2012 Core Professional Development Calendar

will be provided with a roadmap for successfully facilitating the participation, process management, information management, and decision-making skills that are necessary for a productive IEP meeting that focuses on the needs of the child.

### Participants will learn:

- IEP Team Process;
- How to develop the IEP;
- What Every Teacher Should Know About IDEA;

Evaluation and Reevaluation Process, Data Collection and Analysis;

- Extended School Year; and
- Accommodations and Modifications.



### SP-4: Writing IEP Goals That Improve Student Outcomes: Successfully Writing and Implementing An Effective IEP!

OSSE Division of Special Education Presenter(s):

February 15, 2012 Date(s): 8:30 am to 3:30 pm Time: Location: 810 First Street, NE, 3rd Floor Grand Hall,

Washington, DC 20002

http://www.cvent.com/d/8cqm6x/4W Register:

sense when writing your IEP goals. Well-written goals describe what the child will do, when and how he or she will do it, and what the time frame will be for Soals are an essential part of writing an effective Individualized Education Measurable, Achievable, Relevant and Time Limited) goals makes a lot of Program (IEP). More importantly, writing goals that address the specific needs of the child are critical to the process. Using SMART (Specific, achieving the goals.

### Participants will:

- Learn how to develop measurable goals and objectives;
- Design accurate PLOPs (Present Levels of Performance) based on data sources;
- Create SMART goals for students; and
- Have an opportunity to use data to develop an IEP.

EP To Address The Students Academic and Behavioral Needs! Standards Aligned Goals in Reading and Math: Designing The SP-5: Effective IEP Goal Writing and Common Core State

Presenter(s): OSSE Division of Special Education

March 13 and March 14, 2012 Date(s):

8:30 am to 3:30 pm Time: Location: 810 First Street, NE, 3rd Floor Grand Hall, Washington, DC 20002

http://www.cvent.com/d/4cqmw8/4W Register: Note-This is a one-day session. Participants must attend both days to gain the most benefit from course content.

child's educational needs are critical to the process. Using SMART (Specific, More importantly, writing specific academic instructional goals that meet the Standards based, aligned IEP goals makes a lot of sense when writing your essential part of writing an effective Individualized Education Program (IEP) EP goals. Well-written goals describe what the child will do, when and how Measurable, Achievable, Relevant and Time Limited) Common Core State ne or she will do it, and what the time frame will be for achieving the goals. EP content specific common core state standards based goals are an

- Participants will learn how to develop common core state standards based accurate PLOPs (Present Levels of Performance) based on reading and aligned measurable goals and objectives in reading and math, design data sources, and create SMART goals for students.
- Participants will have an opportunity to use data to develop an IEP.

## SP-6: Least Restrictive Environment and Inclusionary Practices: Planning for Student Success!

OSSE Division of Special Education Presenter(s):

Date(s): May 18, 2012

Time: 8:30 am to 3:30 pm

Location: 810 First Street, NE, 3rd Floor Grand Hall,

Washington, DC 20002

Register: http://www.cvent.com/d/2cqmwk/4W

children with disabilities must be educated in the least restrictive environment LRE) that is appropriate for them. The spirit of this requirement is to ensure DEA also requires that schools provide a full continuum of services ranging from regular classrooms with support to special classes and special school are made based on children's learning needs and vary from child to child. that children are not unnecessarily removed from the regular classroom or isolated from other non-disabled children of their age. LRE decisions The Individuals with Disabilities Education Act (IDEA) requires that all placements as needed.

### Participants will learn:

- The historical basis of LRE and inclusion and why inclusive education is critical for learners with disabilities;
- The legal mandates regarding LRE and how those relate to inclusionary practices;
- researched teaching strategies that have positive effects on student learning Specific techniques for including students with IEP's in their least restrictive (Marzano, et al.), Universal Design for Learning, and Co-teaching; and environments. (This section will cover effective classroom practices,
- Specific techniques for active, positive engagement of parents and families in the education of their students with disabilities.

### SP-7; ADHD and Highly Effective Classroom Environments: Successfully Supporting All Students In An Inclusive **Environment!**

Presenter(s): OSSE Division of Special Education

Date(s): May 14, 2012

Time: 8:30 am to 3:30 pm

Location: 810 First Street, NE, 3rd Floor Grand Hall,

Washington, DC 20002

Register: http://www.cvent.com/d/2cqmrc/4W

average marks, more failed grades, more expulsions, increased dropout rates, associated with the disorder may make students with ADHD more susceptible Studies found that students with ADHD, compared to students without ADHD, and a lower rate of college undergraduate completion (Weiss & Hechtman as cited in Johnston, 2002; Ingersoll, 1988). The disruptive behavior sometimes This seminar focuses on the school experience for students with ADHD. had persistent academic difficulties that resulted in the following: lower to suspensions and expulsions.

### Participants will learn:

- The core symptoms of ADHD;
- How to design highly structured and effective lessons to engage students with ADHD;
- Techniques to address classroom behavior disruptions through the use of positive and proactive behavior strategies; and
- Strategies to engage parents in the behavior intervention plan process to ensure behavior support intervention consistency in school and at home.

# SP-8: Student Learning Disabilities and Classroom Success: Creating Classroom Environments That Support The Instructional And Behavioral Needs Of All Students—Achieving Success!

Presenter(s): OSSE Division of Special Education

Date(s): May 24, 2012

Time: 8:30 am to 3:30 pm

Location: 810 First Street, NE, 3rd Floor Grand Hall,

Washington, DC 20002

Register: http://www.cvent.com/d/pcqm7x/4W

This seminar provides research-based instructional strategies and support for students classified as having a learning disability. A learning disability can cause a student to struggle with learning and mastering certain grade level skills. The skills most often affected are: reading, writing, listening, speaking, reasoning, and doing math.

Page 318

### Participants will learn to:

- Define and identify specific student learning disabilities;
- Describe characteristics of a student with a learning disability;
- Summarize types, prevalence and causes of learning disabilities;
- Describe assessment and diagnosis of learning disabilities;
- Describe educational placement alternatives and accommodations; and
- Understand highly effective research-based instructional strategies for students with learning disabilities.

# Office of the State Superintendent of Education 2011-2012 Core Professional Development Calendar

## SP-9: Universal Design for Learning: Designing Classroom Environments That Work For All Students!

Presenter(s): OSSE Division of Special Education

Date(s): June 8, 2012

Time: 8:30 am to 3:30 pm

Location: 810 First Street, NE, 3rd Floor Grand Hall,

Washington, DC 20002

Register: http://www.cvent.com/d/qcqm63/4W

Universal Design for Learning (UDL) is a framework for designing educational environments that enable all learners to gain knowledge, skills, and enthusiasm for learning. This is accomplished by simultaneously reducing barriers to the curriculum and providing rich supports for learning. As any educator knows, students come to the classroom with a variety of needs, skills, talents, and interests. For many learners, the typical curriculum—which includes goals, instructional methods, classroom materials, and assessments is littered with barriers and roadblocks, while supports are relatively few. Faced with an inflexible curriculum, students and teachers are expected to make extraordinary adjustments. UDL turns this scenario around, placing the burden to adapt on the curriculum itself. Educators, including curriculum and assessment designers, can improve educational outcomes for diverse learners by applying the following principles to the development of goals, instructional methods, classroom materials and assessments.

### UDL Principles:

- Provide multiple and flexible methods of presentation to give students with diverse learning styles various ways of acquiring information and knowledge;
- Provide multiple and flexible means of expression to provide diverse students with alternatives for demonstrating what they have learned; and
- Provide multiple and flexible means of engagement to tap into diverse learners' interests, challenge them appropriately, and motivate them to learn.

### 1. How do I register?

You must submit a registration application online by selecting the registration link of the training you wish to attend. If you have trouble accessing the link, please copy and paste the link or type it directly into the URL on your web browser. Only online registration applications completed via the links will be accepted. Please make sure you register using the correct link. After submitting an application, you will receive a confirmation that submission was received. Please do not re-register. You will receive the admission decision via e-mail. Substitutions are not allowed. Please note the registration timelines.

# .. What is involved in the application review process? How do I know if I was admitted?

Acceptance to the sessions and seminars is not on a first-come-first serve basis. Each application is reviewed by the Division of Special Education. Priority is given to local education agencies in the District of Columbia. Applicants will be notified of acceptance to the session/seminar via e-mail.

## Who do I contact if I have a question about a session, or need to cancel my registration?

E-mail osse.tta@dc.gov. You will receive an automatic response frequently asked questions and any current updates. Issues that are not resolved by the auto-reply will receive a response within 24 hours or the next business day.

## 4. Who may attend the trainings?

The trainings are open to administrators, teachers, paraprofessionals, coordinators, program managers, and school personnel.

## 5. Where is the training located?

All trainings take place at Office of the State Superintendent of Education, 810 First Street NE, 3rd Floor Grand Hall, Washington, DC 20002, unless otherwise stated. OSSE is Metro accessible via the Union Station Metro Station. For Metro directions, visit www.wmata.com. Several paid parking lots in addition to 2-hour metered spots are located near the building.

# 6. Will I receive a certificate showing the number of Professional Learning Units earned?

Participants who complete DSE training will earn Professional Learning Units (PLUs) that may be applied to a District of Columbia educator's license. Participants will receive a certificate of training as proof of the PLUs earned. Completing a DSE training means timely arrival to the training, attendance at the entire session, and completion of the online survey(s) within 5 business days of it being mailed. Participants will be required to sign in and out of each session.

### IMPORTANT NOTES:

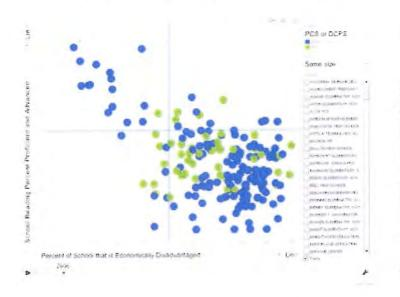
- Participants must arrive within 15 minutes of the start time to receive a certificate. If you are more than 15 minutes late to the training, you will not be allowed to attend. There are no exceptions to this policy.
- Registration will close 3 business days prior to the date of the training. For example, registration for a training that takes place on October 14, 2011 will close on October 11, 2011 at 12:00 am.
- For closings or delays due to inclement weather, OSSE will follow the DC Government schedule which is posted on www.dc.gov and on the local news stations. OSSE does not follow DC Public Schools' (DCPS) inclement weather policy for closings or delays.
   For 1 or 2 hour delays, please check your email prior to attending the training for information regarding the schedule.
- We will open the registration link for each scheduled training engagement 45 business days prior to the start of the event.

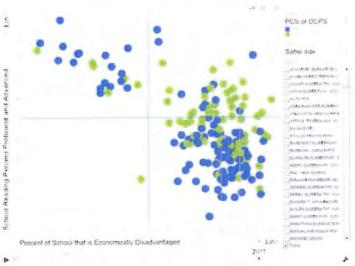
### **ATTACHMENT 13**

### **DCCAS Performance Over Time**

### Percent Proficient Reading 2006

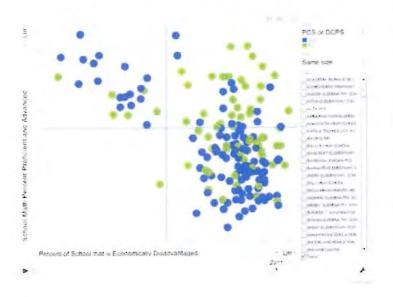
### Percent Proficient Reading 2011

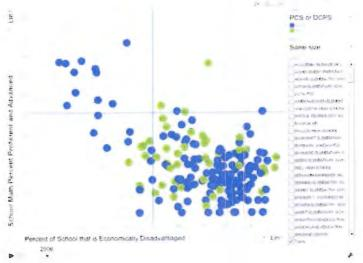




### Percent Proficient Math 2006

### Percent Proficient Math 2011



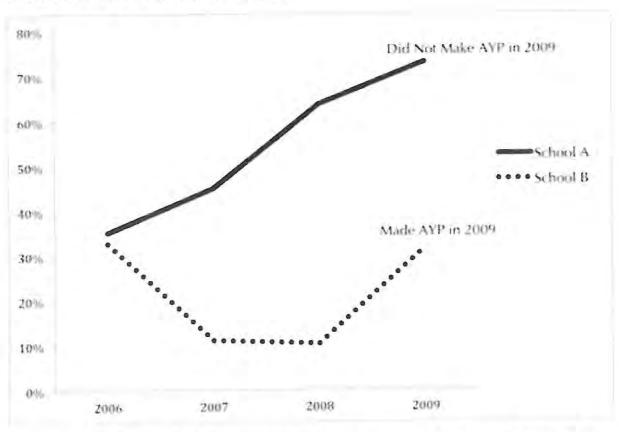




### What is Adequate Yearly Progress (AYP)?

AYP is the key measure of public school academic success under the federal law called the No Child Left Behind Act (NCLB). To "make AYP" a school must demonstrate proficiency in all student subgroups: white, Asian/Pacific Islander, African American, Hispanic, limited English proficient, economically disadvantaged, and special education. A school makes AYP when it meets the target for the percentage of students in all subgroups that score "proficient" or "advanced" on the state test or when the number of students who are not proficient in a subgroup decreases by 10% (referred to as "Safe Harbor").

### Why is AYP a poor school performance measure?



This graph shows that 73% of the students at the solid-lined school scored proficient or advanced, vs. 31% at the dotted-lined school. But while the low-performing school made AYP through Safe Harbor, the high-performing school "failed" because one student subgroup missed the 2009 AYP target. This is a common occurrence; in any given year, schools with fewer than half of their students scoring proficient or advanced "make AYP" through Safe Harbor, while schools that are much closer to getting every child to proficiency do not.





No. 12 • December 2010

### Choice without Options: Why School Choice Is Less Than It Seems in Washington, D.C.

By Mark Schneider and Naomi Rubin DeVeaux

Every summer, an increasingly common event occurs across the country—parents open a letter explaining that their child's school is failing to meet benchmarks set under the federal No Child Left Behind Act (NCLB)¹ and that, as a result, they have a right to send the child to another public school, if space is available. In the summer of 2009, letters went out to parents of children in more than one hundred District of Columbia public schools (DCPS) and D.C. public charter schools that did not make adequate yearly progress (AYP). This Outlook examines the choices available to those families and shows that while around twelve thousand students transferred schools that year, almost three-fourths made a school choice that can be described as choosing the bad over the worse or the unknown over the known.

Vashington, D.C., has an environment that, on the surface, is ripe with school choice. Last year, 70 percent of all public school students attended a school other than their zoned neighborhood school; nearly 40 percent attended public charter schools and another 30 percent attended selective magnet schools or traditional public schools using the out-of-boundary application process. Residents of D.C. can apply to more than ninety public charter schools and more than one hundred DCPS. All public charter schools must accept applications from any D.C. resident, and DCPS must accept applications from out-ofboundary students for excess seats not filled by neighborhood children. If the number of students applying in either case exceeds the number of available seats, a lottery is held to determine which students may enroll.

Despite this environment of school choice, parents in D.C. face fierce competition to enroll

Mark Schneider (mark.schneider@aei.org) is a vice president at American Institutes for Research and a visiting scholar at AEI. Naomi Rubin DeVeaux (ndeveaux@focusdc.org) is the director of school quality for Friends of Choice in Urban Schools (FOCUS).

their children in one of the city's few "higher proficiency" public schools:<sup>2</sup> only 29 percent of students in D.C. who chose a new school for the 2009–2010 school year enrolled in a higher-proficiency school. The vast majority ended up in schools that were low performers or were of unproven quality.<sup>3</sup>

### Key points in this Outlook:

- In choosing schools for their children, D.C. parents confront fierce competition and poor information on their options.
- Fewer than one-third of all students who chose a new school in 2009–2010 enrolled in a "higher proficiency" school.
- Changes to the Elementary and Secondary Education Act can help remedy this situation by encouraging innovative charter schools and requiring schools to publish relevant performance data.

### What Is a Desirable School?

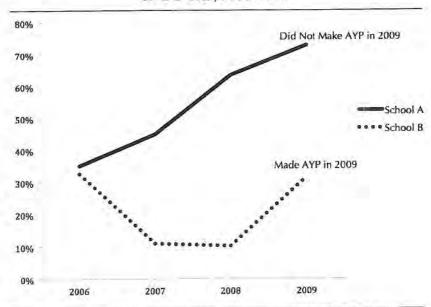
The Limitations of AYP. Like every city throughout the United States, D.C. has some excellent schools, some dismal schools, and many mediocre schools. D.C. administers the District of Columbia Comprehensive Assessment System (DC CAS) to students in grades three through eight and ten in both math and reading and uses the results to determine AYP. The AYP system was designed to hold schools accountable to high standards for all students, and it helps expose achievement gaps within a school. But AYP is an imperfect measure of school quality. Because of quirks in the law, some lower-proficiency schools can make AYP, while highperforming schools are denied AYP based on sluggish growth in a single student-population subgroup.

To make AYP, a school must demonstrate proficiency across all student subgroups: African American, Asian, white, Hispanic, English language learners, disabled, and low socioeconomic status. However, a school can also make AYP through a provision in NCLB called "Safe Harbor" if it reduces the number of students who do not score proficient or advanced by 10 percent or more. These two ways of making AYP can lead to "apples to oranges" comparisons of school achievement, as demonstrated in figure 1.

Public charter schools are providing higherproficiency options, but access is limited.

Figure 1, based on data from two different D.C. schools, shows that in 2009 73 percent of the students at school A scored proficient or advanced versus 31 percent at school B. But while the lower-proficiency school made AYP through Safe Harbor, the higher-proficiency school "failed" because one student subgroup missed the 2009 AYP target. This is a common occurrence; in any given year, schools with fewer than half of their students scoring proficient or advanced make AYP through Safe Harbor, while schools that are much closer to getting every child to proficiency do not.

FIGURE 1
PERCENTAGE OF STUDENTS SCORING PROFICIENT OR ADVANCED
ON DC CAS, 2006–2009



Source: FOCUS, "School Quality Dashboard," available at www.focusdc.org/index.php? option=com\_content&view=article&id=436&Itemid=2000 (accessed November 30, 2010).

AYP is clearly not the best indicator of school quality. Therefore, to analyze parents' choices, we looked at schools using two diagnostic questions: "Is the school performing better than the average school?" and "Is the school improving its performance over time?" We developed a metric that takes into account both recent performance and improvement across four years.4

Using these two criteria, we labeled schools as "higher proficiency" or "lower proficiency" based on DC CAS student-proficiency data. Schools are measured both by status (the percent proficient in 2009) and growth (the change in percent proficient from 2006, the first year the DC CAS was administered, to 2009). To be considered higher proficiency, a school needed to exceed both the combined charter/district average status (45 percent) and the charter/district average sum of status and growth (60 percent). 5 See table 1 for examples.

Figure 2 is a graphic representation of how we identified higher-proficiency schools. The schools in the upper right quadrant outperformed the charter/district average both in 2009 DC CAS percent proficient and in growth in percent proficient since 2006; all of these schools are labeled "higher proficiency." The schools in the upper left quadrant had higher-than-average performance on the 2009 DC CAS, but lower-than-average growth; only

TABLE 1

DC CAS STUDENT PROFICIENCY DATA, 2006–2009

School	2006 DC CAS Percent Proficient	2009 DC CAS Percent Proficient	Status	Growth (Percent)	Sum of Status and Growth (Percent)	Is Status Above 45 Percent?	Is Sum Greater Than 60 Percent?	Designation
A	46	72	72	(72 - 46) = 26	(72 + 26) = 98	Y	Y	Higher
В	35	44	44	(44-35) = 9	(44 + 9)= 53	N	N	Proficiency Lower Proficiency
C	15	44	44	(44-15) = 29	(44 + 29) = 73	N	Y	Lower Proficiency
D	56	51	51	(51–56) = <b>-5</b>	(51 + -5)= <b>46</b>	Y	N	Lower Proficiency

Source: Office of the State Superintendent, "Assessment and Accountability in the District of Columbia," available at www.nclb.osse.dc.gov (accessed November 30, 2010).

schools above the dotted line (representing 60 percent combined 2009 proficiency and 2006–2009 growth) were designated as "higher proficiency." Other schools below the dotted line were labeled "lower proficiency."

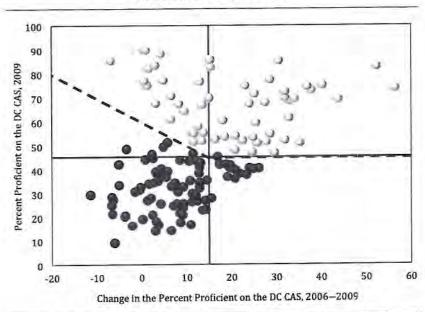
In addition to these two categories, schools with less than four years of testing data were labeled "undetermined proficiency." We excluded schools that only have non-diplomatrack GED programs, serve only special populations of students, or are selective high schools requiring an admissions exam. Table 2 summarizes the distribution of schools across these categories.

Defining Choice. To track what choices students made, we used three D.C. data sets:

 Audited enrollment for DCPS and public charter schools, October 5, 2009;

- Audited DCPS out-of-boundary lottery initial results, 2009–2010; and
- Unaudited re-enrollment numbers from the Public Charter School Board, 2009–2010

FIGURE 2
PROFICIENCY DESIGNATIONS



Source: FOCUS, "School Quality Dashboard," available at www.focusdc.org/index.php? option=com\_content&view=article&id=436&Itemid=2000 (accessed November 30, 2010).

For DCPS, any out-of-boundary student granted admission to a school in the February 2009 lottery was counted as a newly admitted student. For public charter schools, lotteries are not audited, and there is no central database of lottery results. To determine the number of newly enrolled public charter school students, we subtracted the number of re-enrolled students from the number of enrolled students. Any student who was

Table 2

Number of D.C. Public Charter and Traditional Schools, by Proficiency Designation, 2006–2009

Proficiency Designation	Proficiency Characteristics	Number of D.C. Public Charter Schools	Number of Traditional DCPS	Number of Students	
Higher	More than 45 percent proficient (state average) on 2009 DC CAS AND Change in percent proficient from 2006 to 2009 plus percent proficient in 2009 is greater than 60 percent.	19	39	23,416	
Proficiency		(20 percent)	(29 percent)	(32 percent)	
Lower	Less than 45 percent proficient (state average) on 2009 DC CAS OR Change in percent proficient from 2006 to 2009 plus percent proficient in 2009 is less than 60 percent.	21	64	29,226	
Proficiency		(22 percent)	(47 percent)	(40 percent)	
Undetermined	School does not have testing grades OR School did not report all four years of DC CAS data (recently opened or temporarily closed).	50	4	10,056	
Proficiency		(52 percent)	(3 percent)	(14 percent)	
Excluded	Non-diploma-track GED programs OR Schools exclusively serving special populations of students OR Selective schools requiring an admissions exam OR High school completion/GED programs	6	29	10,013*	
Schools		(6 percent)	(21 percent)	(14 percent)	

<sup>\*</sup> Includes adult students and special-education students who are not assigned to a grade from all four categories.

SOURCE: Authors' calculations based on audited enrollment for DCPS and public charter schools, October 5, 2009; audited DCPS out-of-boundary lottery initial results, 2009–2010; and unaudited re-enrollment numbers from the Public Charter School Board, 2009–2010.

enrolled in the same public charter school local education agency was counted as re-enrolled.

The Results. Fewer than one-third of all students who chose a new school for the 2009–2010 school year enrolled in a higher-proficiency school. When students do not get into a higher-proficiency school, they are forced to choose schools with no track record of success or with lower proficiency results. As is evident in figure 3, the most common choice was to attend a public charter school of unknown proficiency. The second most common choice was a lower-proficiency public charter school. Together, these represent half of all choices made last

year and show that parents are betting that public charter schools will provide a better education than their neighborhood school.

### "Hunting Season"

Grade by grade, public charter schools offer roughly twice as many higher-proficiency choices for students across the city than the out-of-boundary slots available to the same kids at traditional schools. Without charter schools, hundreds of economically disadvantaged and minority students would not have any chance at a slot in a higher-proficiency school.

However, slots at higherproficiency schools fill up quicklyand early. D.C. has a "hunting season" when savvy parents apply to schools for their children by completing DCPS out-of-boundary applications and public charter school applications. In 2009, the hunting season occurred long before tens of thousands of D.C. parents received AYP failure letters in August; DCPS held its out-of-boundary lottery six months earlier, in February 2009, and thirteen out of nineteen higherproficiency public charter schools had an explicit application deadline before August. Almost every parent spurred by the AYP failure letter to look for a new school in August had to settle for a lower-proficiency school or one without a track record of success.

Not surprisingly, there are more seats available in preschool, sixth grade, and ninth grade—the entry grades to elementary, middle, and high school—than in other years. Since not many students choose to leave a higher-proficiency school before graduation, other grades have significantly fewer seats filled by new students transferring to the school.

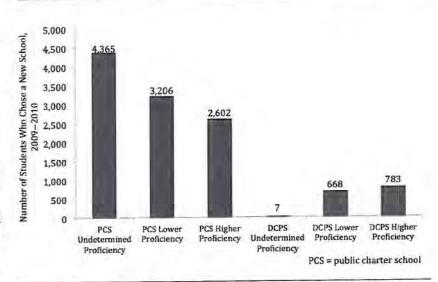
As shown in figure 4, the peak entry point for higher-proficiency public charter schools and DCPS is the preschool level—nine of the nineteen higher-proficiency public charter schools and thirty-five out of thirty-nine DCPS have preschool grades. By kindergarten, the number of students admitted dropped by 60 percent. Only 15 percent of higher-proficiency kindergarten seats (287 out of 1,926) were awarded to

new students. When students reach age five, the doors to higher-proficiency schools are already slamming shut.

In the middle school years—grades five through eight—public charter schools provided more options for students to transfer into a higher-proficiency school than DCPS did: 79 percent of students in these grades who

Figure 3

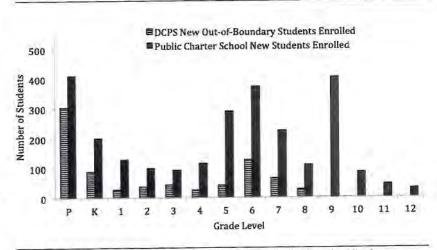
Number of Students Choosing a New School, by Proficiency



SOURCE: Authors' calculations based on audited enrollment for DCPS and public charter schools, October 5, 2009; audited DCPS out-of-boundary lottery initial results, 2009–2010; and unaudited re-enrollment numbers from the Public Charter School Board, 2009–2010.

FIGURE 4

NUMBER OF NEW STUDENTS ATTENDING A HIGHER-PROFICIENCY SCHOOL OF THEIR CHOICE, 2009–2010



SOURCE: Authors' calculations based on audited enrollment for DCPS and public charter schools, October 5, 2009; audited DCPS out-of-boundary lottery initial results, 2009–2010; and unaudited re-enrollment numbers from the Public Charter School Board, 2009–2010.

chose a new higher-proficiency school chose a public charter school.

Importantly, the only openings in higher-proficiency high schools are at public charter schools. There is only one higher-proficiency nonselective DCPS high school (Wilson), and there were no open seats in any grade in the February 2009 lottery. By contrast, the four higher-proficiency public charter high schools provided 564 available seats for students, mostly in the ninth grade (404). A total of only forty-five eleventh graders and thirty twelfth graders were admitted to a higher-proficiency public charter high school, and 84 percent of them were admitted to one school—Friendship Collegiate Academy—which accepts students regardless of grade level.

Clearly, public charter schools are providing higherproficiency options, but access is limited in nonentry grades. This problem has wide-ranging consequences and is likely to get worse; there is a trend of higher-proficiency charter schools creating their own pipeline, drawing students from their own elementary school to middle school to high school. To the extent this happens, there will be a further reduction in access to higher-proficiency seats for nonpreschool students.

As D.C. tries to attract more families back to the city with improving schools, parents with children older than four years of age will have to think twice, given the limited options to enroll their children in a quality school.

### Conclusion

D.C. offers considerable school choice, but without many options. As a result, parents are forced to bet on their child's education in lotteries and untested schools. As witnessed in the popular movie Waiting for Superman and studies in other cities such as Denver, St. Louis, and Milwaukee, this is a problem found across the country. For school choice to work as it should, the United States needs to radically expand its supply of high-quality schools. The federal government has the opportunity to help states do this when it reauthorizes the Elementary and Secondary Education Act (ESEA).

First, the federal government should redesign the federal charter school program to better support changes in state policies that encourage the creation of high-quality charter schools. For example, incentives should be included in the federal charter school programs to reward states that provide equitable funding to all public schools—at present, charter schools receive considerably less than traditional public schools.<sup>6</sup>

Second, ESEA could help break the longstanding roadblocks that charter schools now face when seeking high-quality facilities. For example, the government could reward states that have laws ensuring charter school access to surplus public school buildings or underused space in operating school buildings. ESEA could also encourage

states to experiment with more aggressive ways of helping charter schools find and finance facilities. The federal government might support states in creating charter school facility authorities modeled after state dormitory authorities. Just as these dormitory authorities use the bonding authority of the state to help their public universities build dormitories, a charter school facilities authority could help charters pay the costs of buildings. This could ease one of the most common and persistent problems that charter schools face at startup and as they seek to grow.

D.C. offers considerable school choice, but without many options. Parents are forced to bet on their child's education in lotteries and untested schools.

Third, the data clearly show that parents are willing to send their children to new and even low-performing public charter schools over their designated neighborhood schools—often because of the charter schools' innovative approach to education. To ensure that schools are encouraged to try new educational approaches, federal programs requiring state or local education agency standardization (including a potential reauthorized Race to the Top) need to respect charter school autonomy. The government should, therefore, refrain from demanding that existing charter schools adopt current "best practices," and a significant focus should remain on creating new charter models.

Finally, the federal government should encourage states not just to publish school performance data, as is the case with the current school report card required by NCLB, but to make the data "actionable": the reports should allow parents to make apples-to-apples comparisons among all types of schools, charter and traditional. These reports should be easy to read but still take into account the complexities that make schools different, such as student demographics, size, and educational focus. This actionable school-performance information should be released at a time when decisions can still be made—not after school choice application processes have ended—and updated when new information is released.

The authors would like to thank Steven Taylor, a Carnegie Mellon apprentice at FOCUS, for his help in preparing this Outlook.

### Notes

- 1. A school fails to make adequate yearly progress (AYP) by not meeting state-defined benchmarks on attendance, graduation, or proficiency in reading and math for the whole school or one or more subgroups of test takers. Schools that have failed to make AYP for two consecutive years are assigned a "school improvement status" until they make AYP for two consecutive years.
  - 2. We define "higher proficiency" below.
- 3. This percentage is in line with studies in Denver, St. Louis, and Milwaukee. See IFF, Locating Quality and Access: The Keys to Denver's Plan for Educational Excellence (Chicago, IL, 2010), available at www.iff.org/resources/content/3/4/documents/Denver%20Locating%20Quality%20and%20Access%202010.pdf (accessed November 30, 2010); IFF, Public School in St. Louis: Place, Performance, and Promise (Chicago, IL, July 2009), available at www.iff.org/resources/content/3/4/documents/STL-Place-Performance-Promise.pdf (accessed November 30, 2010); and IFF, Choosing Performance: An Analysis of School Location

- and Performance in Milwaukee (Chicago, IL, 2010), available at www.iff.org/resources/content/3/0/documents/MRR.pdf (accessed November 30, 2010).
- 4. The data for this analysis can be found on the School Quality Dashboard, an interactive database created by FOCUS to compare schools' performance on the DC CAS from 2006 through 2010. See FOCUS, "School Quality Dashboard," available at www.focusdc.org/index.php?option=com\_content&view=article&id=436&Itemid=2000 (accessed November 30, 2010).
- 5. We did a sensitivity analysis changing the 60 percent threshold to 55 percent and 65 percent and found that only three out of 143 schools changed their category.
- 6. See Center for Education Reform, "Charter School Funding," available at http://edreform.com/charter\_schools/funding (accessed December 13, 2010); and Chester E. Finn Jr., Bryan C. Hassel, and Sheree Speakman, "Charter School Funding: Inequity's Next Frontier," Thomas B. Fordham Institute, August 24, 2005, available at www.edexcellence .net/discards/charter-school-funding.html (accessed December 13, 2010).



### Georgia Avenue Campus

Port (3) (4) 6 (3) (0) (1) (3) (4) (4) (4) (4) (4) (4) (4) (4) (4) (4) (4) (4)

### Kansas Avenue Campus

Spain, "not morely." E.O. Tomas protein on W Windows in DC (D011 202 / Qu S828 de rythayner og

To: Capital One Colleagues

From: Jennie Niles, Founder and Head of School

Date: February 21, 2011

Re: AYP Status and Consequences

"What does it mean to say a school or LEA does not meet AYP this year? A school or LEA that does not meet AYP should not be labeled as failing. The designation of not meeting AYP signals that, based on a number of indicators, the school or LEA is not on track for all students meeting the state standards for student achievement by the target year of 2014. The school or LEA as a whole may have strong academic performance, but the designation may be based on a single factor or a single subgroup."

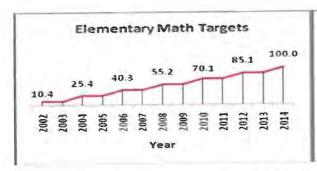
 An excerpt from page 3 of the Assessment and Accountability Manual of District of Columbia Office of the State Superintendent of Education and posted on the OSSE website about AYP

While E.L. Haynes has seen dramatic academic gains of 39 percentage points in math and 26 percentage points in reading over the past four years — outstripping the DC's gain of 16 percentage points and 7 percentage points handily — we have only intermittently made AYP in each subject with every subgroup.

This memo hopes to highlight two key factors in considering the importance of AYP when determining whether to lend funds to a public charter school in DC. The first factor is the limitations in how AYP is determined in DC which suggests that other measures must be used to evaluate a school's performance. The second factor is that only the DC Public Charter School Board can close a public charter school in DC; the Office of the State Superintendent does not have the power to revoke a charter agreement, but only monitor the consequences in NCLB.

### Factor 1: The limitations of how AYP is determined in DC

In accordance with No Child Left Behind, each state was mandated to set up an assessment system to measure students' reading and math proficiency. The law stipulated that 100% of students must be proficient in both subjects by 2013-14. NCLB directed states to define each school's Adequate Yearly Progress (AYP) toward reaching the goal of 100% proficiency; DC did this by taking the difference between the starting level of proficiency and the goal of 100%; dividing the difference by the number of years to get there; and making that amount the increase in adequate yearly progress. Thus, the AYP target for DC schools increases every two years by approximately 13 to 15 percentage points in reading and math. (See below.)





In order to make AYP, a school needs to have every subgroup meet the target or make "safe harbor" which is the reduction of students in that subgroup not making AYP by 10 percentage points. This enables schools which are making progress towards AYP with subgroups to be credited with the improvement in the subgroup's score. A school must also meet the exam participation threshold and attendance targets for each subgroup as well.

In DC for 2009-10, only 12 elementary schools out of 130 DCPS and public charter schools made AYP, only 7 of which met the targets in every subgroup without safe harbor.

While the intent behind holding schools accountable for all students is extremely important, NCLB did not take some key considerations in determining how states would need to calculate AYP. First and foremost, since AYP does not look at the growth of individual students, schools that take in new students, especially significant numbers of new students, who are below or severely below grade level, have a much harder task to meet AYP then their counterparts who take in few new students from year to year. Because E.L. Haynes is expanding, we have admitted approximately 150 new students every year since we've opened. The majority of these students have come to us academically behind. And while we know we will catch these students up, six to eight months is not enough time to get enough of them on grade level. Looking at our remarkable growth in percentage proficient and our three-time win of a silver EPIC award for student growth demonstrate the excellence of our educational model.

Second, making AYP can rest on the scores of just one or a few students in a school which serves hundreds of students. We made AYP in 2008 which meant that if we made AYP in 2009, we would no longer be in any NCLB category. In 2009, however, we reached AYP or safe harbor for every subgroup except for students with special needs in reading. But missing AYP in this subgroup wasn't just frustrating because we couldn't reset the NCLB clock, but it was particularly frustrating because the guidelines for giving students with special needs the reading exam changed in February, less than 2 months before the test. Over half of our students taking the reading test were affected negatively by this change. While the change is a good one over the long-term, not having time to prepare the



### Georgia Avenue Campus Gradio 7 de majoris CANO Georgia (Mandana) (M Mandana) (Mandana) (M Mandana) (Mandana) (M

Kansas Avenue Campus

Tama Firm the Light 2

ASST Form Avenue BMV

TOTAL ASST VC 7000 1

2017 700 5878

identification

students sufficiently to do without this accommodation meant we missed AYP in 2009 because of the performance of fewer than ten students which in turn sent us into corrective action for reading rather than having made AYP.

### Factor 2: DC PCSB is the only entity that can shut a charter school down

The governance of DC public charter schools is unique. DC Public Charter School Board is the authorizer of all public charter schools in DC, and thus is the only entity that can open or close a DC public charter school. Because public charter schools receive federal funds and because they serve DC students, the Office of the State Superintendent of Education monitors public charter school's use of federal monies, administers the state-wide assessment, and sets the academic standards in so far as the education reform act allows. Thus, OSSE functions as the State Education Agency (SEA) for NCLB in DC which includes all aspects of determining and monitoring AYP and any remedial measures required by NCLB.

The most severe remedial measure that OSSE can require of a public charter school is that it implements a restructuring plan in alignment with NCLB. "In addition to the school improvement and corrective action steps, the LEA must create a plan for restructuring that will take at least one of the following restructuring actions: 1) reopen school as public charter school, 2) replace all, or most of, the relevant staff, 3) contract with another agency to run the school, 4) have the State take over the school, or 5) make other major restructuring reforms." (Page 27 of the Assessment and Accountability Manual of District of Columbia Office of the State Superintendent of Education) Given that only DCPCSB can open or close a public charter school, the first and fourth option are not possible in DC. And the fifth option was designed to give OSSE and other SEA's the flexibility to address individual situations with specific schools. For instance, if E.L. Haynes continued to be one of the highest performing schools in DC, it seems most likely that if E.L. Haynes went into restructuring OSSE would use its discretion in 5) above so that we would not be forced to change the program that has been so successful, especially when the measure that labeled us needing restructuring is so flawed given our continuous growth.

### Next Steps

There are many DC officials from OSSE, DCPCSB, and other organizations ready and willing to speak with anyone at Capital One about the impact of sanctions related to NCLB on a public charter schools because they do not see it as a major factor in determining whether to lend to a school or not. They see this as an important issue not just for E.L. Haynes, but for all public charter schools seeking facilities financing in DC. Please let Dwight or me know if and when you'd like to speak with any of them further.

### A Closer Look at DC NAEP Scores



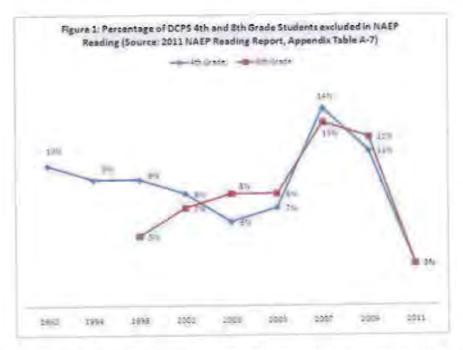
(Guest Post by Matthew Ladner)

A few months ago, <u>I provided a quick analysis of DCPS NAEP scores under Michelle Rhee</u>. Having looked into the fine details, I believe that I underestimated the positive trend in DCPS reading scores during the 2007-2011 period.

NAEP has long dealt with a tricky issue with varying inclusion rates for special education and English language learners between jurisdictions. <u>In 2011, the NAEP adopted inclusion rate standards for ELL and SD students</u>, and notified readers of jurisdictions that violated those standards in an appendix.

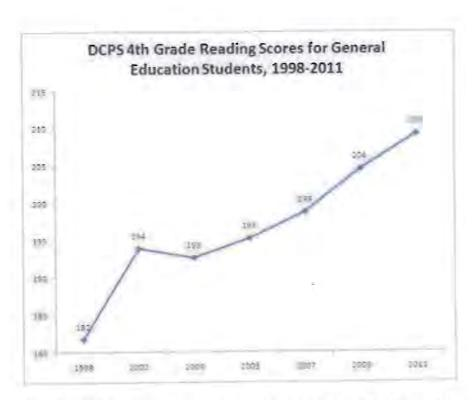
Some states and jurisdictions had far more successful efforts to comply with these efforts than others. As you can see from the figure below, DC would have been far out of compliance with these standards (had they been in place) during the 1990s and (especially) in 2007. In 2007,

DCPS had excluded nearly three times as many students as permissible under the 2011 standards.



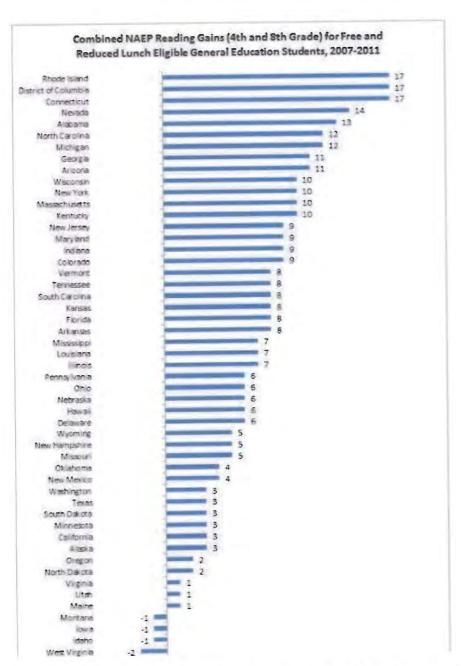
So in 2007, DCPS officials excluded 14% of students from 4th Grade NAEP testing, and in 2011 that figure fell to 3% (the inclusion for all students standard in 2011 was 95%). In 2007, DCPS stood far out of compliance, but came well within compliance in 2011. This is all well and fine, other than the fact that it complicates our ability to assess the recent history of DC NAEP gains.

In order to get a clearer picture on this, I decided to run 4th Grade NAEP scores for students *outside* of ELL or special education programs. This should minimize the impact of inclusion policy changes. Examined in this fashion, you get the following results:



Recall that the unadjusted total scores for 4th grade reading jumped from 197 in 2007 to 202 in 2009 but dropped back a point to 201 in 2011. That is a four point gain in four years, which ranks in *meh* territory. Given Figure 1 above, I am not exactly inclined to trust those scores, and in fact out second table tells quite a different story: general education students in DC made a 10 point gain between 2007 and 2011 on 4th grade reading. Ten points approximately equals a grade level worth of progress, so it is fair to say that DCPS general education 4th graders were reading approximately as well as 2007 general education 5th graders. Ten points ranks as the largest reading gain in the nation during this period for these students. Mind you, a 209 score for non-Ell and non-special ed students is still terribly low. Only gains will get DC out of the cellar, however, and DC banked solid gains during this period.

If you combine 4th and 8th grade reading gains for general education students, and only look at Free and Reduced lunch eligible students for a bit of socio-economic apples to apples, here is what you find:



DC students had the largest general education 4th grade reading gains in the country, and tie for first in the combined 4th and 8th grade reading gains. The District of Columbia, in short, made very substantial reading gains during the 2007-2011 period.

### MORE ROBUST LEA AND SCHOOL LEVEL REPORTING FOR ALL SCHOOLS

OSSE will develop cross sector reports – in collaboration with PCSB, DCPS, charter LEAs, and Greatschools.net where possible that can empower all parents to make good educational decisions for their student. Below is a chart that provides examples of the types of data elements we hope to provide in the near future. It focuses on providing information related to academic achievement as it relates to proficiency, academic growth, school climate, college and career readiness, and special populations. This data will be available for all schools within the District of Columbia and can be likely be generated without any new data collections.

Student Achievement					
DC CAS Reading Proficiency	The percentage of students that scored proficient on the DC CAS				
DC CAS Reading Advanced	The percentage of students that scored advanced on the DC CAS				
DC CAS Math Proficiency	The percentage of students that scored proficient on the DC CAS				
DC CAS Math Advanced	The percentage of students that scored advanced on the DC CAS				
DC CAS Biology	The percentage of students that scored proficient and/or advanced on the biology or science DC CAS				
DC CAS Composition	The percentage of students that scored proficient or advanced on the composition DC CAS				
Academic Growth					
Academic Growth in Reading	The school growth results in reading				
Academic Growth in Math	The school growth results in reading				
School Climate					
Re-enrollment Attendance	What share of students return on an annual basis The average percent of enrolled students who attended school on a daily basis (ADA)				
Truancy	The percent of students truant				
Discipline 9th Grade Completion	The percent of students suspended or expelled during the year.  The percentage of students who successfully complete 9 <sup>th</sup> grade.				
Retention of most effective teachers	How many of the teachers that the school believes are most effective return				
College and Career Rea	7.5.700.07				
Graduation	The percent of students who graduate from high school				
On -track to graduate	The percentage of students that advance to the next grade				
SAT/ACT	The percentage of students enrolled in 11th grade or higher that have				
participation	participated in the SAT or ACT				
SAT or ACT achievement	The performance of students on the SAT or ACT				
AP/IB/college course enrollment participation	The share of students at appropriate grades that participate in AP, IP, or college courses while in high school				

What share of students are successfully completing AP, IB, or college AP/IB/college course courses success What share of students need developmental courses after entering a two Developmental courses or four year college What share of students complete rigorous career and technical education Career preparation or programs with career certifications What share of students graduate from 2 and 4 year colleges College graduation Special Populations (ELL/Special Ed) How are students performing on the ACCESS exam **ACCESS Results** How does the quality of the special education programs rate on the Special education quality and compliance metrics quality metrics

School Choice
Number of newly
The number of newly enrolled students in the previous fall enrolled students this

year

Mobility The number of students moving to new schools prior to the final grade in the school

### **OSSE and PCSB Authority**

The authority of the Superintendent of Education for the District of Columbia was created by Public Education Reform Amendment Act of 2007 (PERAA). All state-level authority (unless given to the State Board) is vested with the Office of the State Superintendent of Education (OSSE) under the Superintendent's supervision. The Superintendent, as the chief state school officer, represents the District of Columbia before the U.S. Department of Education. In other words, OSSE serves as the SEA for the District of Columbia.

The District of Columbia's charter system was created by DC School Reform Act of 1995 (SRA), which was an Act of Congress that directly amended District of Columbia law. Under this law, charter schools are exempted from laws and policies that are established for District of Columbia Public Schools (DCPS) unless the SRA otherwise requires charters to comply.

However, PERAA applies to charters because it has statewide applicability and was not established for DCPS. Congress did not move to disapprove PERAA, signifying that it did not believe PERRA encroached on SRA.

SRA also created the Public Charter School Board (PCSB). The functions of PCSB arise from the section of SRA that discusses eligible chartering authorities. Eligible chartering authorities are required to ensure that each school they charter complies with applicable laws, and to monitor progress in meeting student achievement.

The Elementary & Secondary Education Act (ESEA) says that oversight of charter compliance with ESEA shall be pursuant to State law. SRA states that charter schools will be considered their own LEAs for the purposes ESEA.

However, SRA also exempted charters from specific parts of ESEA, including the LEA accountability functions to identify schools for improvement and enact corrective actions and interventions. Since these ESEA provisions do not apply to charters as per SRA, then charters do not possess those LEA authorities under ESEA.

State law, through the SRA, says that the eligible chartering authority should oversee a charter school's compliance with applicable laws, including ESEA, which puts PCSB in the position of a limited, non-traditional LEA because some LEA functions under ESEA still reside with the school itself. Neither SRA nor ESEA contain language that empowers PCSB to act as the SEA.

### **District of Columbia Public Schools Accountability**

District of Columbia Public Schools plans to hold its schools accountable using the newly-released DCPS Scorecard. The purpose of the Scorecard is to give parents, students, and community members in the District of Columbia a clear, objective picture of school performance. By incorporating multiple measures of school quality into one tool, the Scorecard presents a unique opportunity to compare schools' strengths and weaknesses across District of Columbia Public Schools. If DC receives approval of its ESEA Flexibility Request, the Scorecards will also include the state level Accountability Index described herein.

The metrics within the Scorecard are aligned to the District of Columbia Public Schools Effective Schools Framework and address five areas of school effectiveness – Student Performance, Student Progress, Safe and Effective Schools, Community Engagement and Satisfaction, and Unique School Indicators. With a few exceptions, data are displayed for two prior school years so school performance can be tracked over time. LEA averages for similar schools are displayed when available. Below is a brief description of the key components of the DCPS Scorecard.

Student Performance: Results of annual, standardized assessments do not describe the full school experience, but they do provide the most accurate and reliable signal of student performance. Every DCPS school should demonstrate progress in the core areas of math and reading, as well as cultivate an environment focused on improving performance through outstanding teaching and learning. This measure is also on the PCSB Performance Management Framework (PCSB PMF) in the Student Achievement section.

The following measures are included as part of the DCPS Student Performance Measure:

- Meeting or exceeding math/reading standards: The percentage of students meeting or exceeding state standards by earning scores of Proficient or Advanced on the District of Columbia's Comprehensive Assessment System (DC CAS or DC CAS Alt).
- Exceeding math/reading standards: The percentage of students performing at the highest level, Advanced, on the District of Columbia's Comprehensive Assessment System (DC CAS or DC CAS Alt).
- Median math/reading performance level: The median student's performance on the continuum of Advanced, Proficient, Basic and Below Basic performance levels on the District of Columbia's Comprehensive Assessment System (DC CAS or DC CAS Alt). This performance level is for the median (or middle) student, meaning that among other students in the school, half score above and half score below this point. If the median is at the high end of Basic, for example, the school is closer to having all students meeting standards (Proficient) than if the median is at the low end of Basic.

- Student Engagement: A score that signals students' level of effort and interest in their classes, as well as students' confidence in their own educational success. The scale is from 0 to 100, and the score is based on the results of a student survey given every two years.
- Retention of Effective and Highly Effective Teachers: The percentage of teachers who
  are returning to a particular school from the previous year rated Effective or Highly
  Effective by District of Columbia Public Schools' previous year IMPACT evaluation
  system.

<u>Student Progress:</u> Compared to student performance, which signals the share of students achieving at various levels, student progress is a measure of how much students grow from year to year. While some schools may have relatively few students meeting or exceeding state standards, it is important to gauge the extent to which those schools help students catch up. This measure is also on the PCSB PMF.

 Student growth in math/reading: The median student's growth on the District of Columbia's Comprehensive Assessment System (DC CAS). This score describes the percentage of students the median (middle) student outperforms who started with a similar level of prior achievement. For example, a score of 70 means that this school's median student outperformed more than 70 percent of students in DCPS with the same level of prior achievement.

<u>Safe and Effective Schools:</u> DCPS believes that all schools must provide caring and supportive environments. School environments that are safe and welcoming better enable students and staff to learn and teach. This measure is also on the PCSB PMF in the Leading Indicators section.

- Student Attendance: The average percentage of students attending school daily.
- School Safety: A score that represents student, parent, and staff perceptions of safety and order at this school. The scale is from 0 to 100, and the score is based on the results of a stakeholder survey given every two years.
- Expulsions and Suspensions: The percentage of students who were expelled or suspended for 11 days or more.
- Student Re-enrollment: The percentage of students who returned to school the following year. This does not include students in the school's highest grade level.

<u>Family and Community Engagement and Satisfaction:</u> Families and community members play key roles in helping students and schools thrive. When parents, guardians, and family members feel respected and informed about their student's life at school, they are more likely to be involved in helping their child learn.

• Community Satisfaction: A score that represents overall student, parent, and staff satisfaction with this school. The scale is from 0 to 100, and the score is based on the results of a stakeholder survey given every two years.

 Parent Engagement: A score that represents how well and how often parents felt this school engaged and communicated with them. The scale is from 0 to 100, and the score is based on the results of a parent survey given every two years.

### **Public Charter School Accountability**

The Public Charter School Board (PCSB) holds public charter schools accountable using its recently-developed and -implemented Performance Management Framework (PMF). The purpose of this framework is to provide a fair and comprehensive picture of a charter school's performance using common indicators and to use these results to reward higher achieving schools and support or close the lower achieving ones. The PMF currently divides public charter schools into three tiers based on their performance on statewide assessments and other indicators. The framework is designed to take into account both the autonomy and huge variety of public charter schools and therefore only includes performance outputs. It is also designed to hold schools to higher accountability standards; it uses higher floors and ceilings than is typical in a state system. School reports are publicly released each school year.

Schools currently earn points in four categories: student progress, student achievement, gateway measures, and leading indicators. The PCSB commits to adding the newly developed Accountability Index that OSSE is creating as a 5<sup>th</sup> category of the PMF, as this will incorporate subgroup performance and ensure that all schools are reducing the achievement gaps that exist both within their schools and across the city. This addition to the framework will be phased in over time, beginning in the 2013-2014 school year. Below is a description of each section of the PMF:

Student Progress: Student progress measures how much a student's performance has improved from one year to the next, relative to other students. Progress is measured using the statewide growth model, first adopted in 2011. The Median Growth Percentile (MGP) model assesses student's growth in Reading and Math on the DC CAS in grades 3-8 and 10. The Office of the State Superintendent of Education provides the MGP results for all students in the state and validates the scores before releasing the charter school results to PCSB for inclusion in the PMF. A student's growth percentile is first calculated to measure how much a student's performance has improved from one year to the next, relative to students statewide with similar DC CAS scores in prior years. The model determines whether a student grew at a faster, slower, or similar rate than the students' peers. The school-level MGP is calculated by taking the median of all student growth rates within the school. For school year 2010-2011, student progress accounts for 40 points in elementary and middle schools and 15 points in high schools, where the emphasis is on achievement and college success measures. This measure is also on the DCPS School Score Card.

Student Achievement: Student achievement is a measure of the percent of students scoring proficient or advanced in Reading and Math on the DC CAS (3<sup>rd</sup> through 8<sup>th</sup> grade for elementary and middle schools, and 10<sup>th</sup> grade for high schools). The Office of the State Superintendent of Education provides the validated DC CAS performance data to PCSB for inclusion in its framework. For high schools, achievement on AP and IB exams are also included in this measure, so as to provide a fuller picture of academic achievement. In school year 2010-2011, student achievement is worth 25 points for elementary and middle schools and 30 points for high schools. This measure is also on the DCPS School Score Card.

<u>Gateway Measure:</u> Gateway measures reflect outcomes in key subjects that, for elementary and middle schools, predict future educational success. For high schools, gateway measures reflect outcomes aligned to a student's predicted success in college and/or a career. For elementary and middle schools, the measure captures students' success in mastering reading, writing, and math as measured by the DC CAS in 3<sup>rd</sup> grade reading and 8<sup>th</sup> grade math; for high schools it is a measure of the PSAT performance in 11<sup>th</sup> grade, SAT performance in 12<sup>th</sup> grade, graduation rate, and the college acceptance rate. The Office of the State Superintendent of Education provides the valid DC CAS data and the College Board provides the PSAT and SAT data. In 2010-2011, the Gateway indicator is worth 15 points for elementary and middle schools, and 30 points for high schools. This measure aligns with the Common Core State Standards for Career and College Readiness.

<u>Leading Indicators:</u> Leading indicators are a measure of a school's overall climate as measured by their attendance and re-enrollment rates. High schools are also measured by the percent of 9<sup>th</sup> graders with credits on track to graduate. These factors are seen as predictors of future student progress and achievement and are directly related to a school's overall performance. In 2010-2011, leading indicators are worth 20 points for elementary and middle schools, and worth 25 points for high schools. This measure is also on the DCPS Score Card as part of School Climate.

<u>Accountability Index:</u> As part of the request application, OSSE is developing and implementing a new Accountability Index that takes into account student achievement and growth and weights the performance by subgroup. This measure will also be on the DCPS School Score Card.

<u>PMF Performance Tiers:</u> Using a 100-point scale and based on the scores for the academic scoring screen, standard schools will be identified as Tier I (high-performers), Tier II (midperformers), Tier III (low-performers) or Tier IV (lowest-performers). In School year 2010-2011, Tier I schools earn at least 65% of the possible points. Tier II schools earn between 35% and 64% of the possible points. Tier III schools earn less than 35% of the possible points. Tier IV will be added in SY2012-2013 and be reserved for the lowest performing public charter schools. A school must meet the thresholds for points for each tier. The threshold points for identifying

each tier will be revised every year through a transparent process, with the aim to continue to raise the bar while adjusting to a new state assessment, PARCC in SY 2014-2015, new national science standards, and changes to the state-defined Annual Measurable Objectives.

Under current PCSB policy, Tier IV schools are subject to immediate closure, and Tier III schools are subject to closure within one year if their PMF scores decline significantly or within two years if they do not improve to at least Tier II. These actions will take place independent of whether a school is designated priority or focus.

#### **LEA and School Level Incentives and Supports**

As part of their Title I grant application, rising and developing schools will be required to identify and respond to the needs of their students and do so with more flexibility and less-directed SEA support.

## **District of Columbia Public Schools Incentives and Supports**

For schools identified as developing schools under the SEA Level Accountability Index, DCPS will implement one of the following interventions for each of these schools:

- <u>Develop and Implement an Improvement Plan</u>: School must develop a two-year improvement plan. School must identify reasons for failing to meet AMOs and research based improvement practices.
- <u>Professional Development and Collaboration:</u> School will be required to create more time for teacher collaboration and professional development.
- <u>School Leadership Requirements</u>: School leadership is required to attend mandatory professional development around data interpretation analysis, root cause analysis, and implications for instruction.

The Office of School Turnaround would monitor the progress of plans. For schools in developing status, the specialist assigned to the school from the Office of School Turnaround would work with the Instructional Superintendent and the principal to support the development of a plan, determine the appropriate mid-year and end-of-year targets. Schools would be able to use the data on the School Performance Dashboard Initiative (SPDI) online dashboard to track their on-going progress.

### **Public Charter Schools Incentives and Supports**

Based on the SEA Level Accountability Index, schools not identified as priority or focus schools and who do not earn reward school status will be designated as schools in good standing. This group represents charter schools that are successfully implementing their educational program

and will most likely fall in Tier I and II of the Performance Management Framework. Their success comes from their ability to leverage their autonomy and individually pursue improvement strategies. These LEAs have access to charter support organizations and OSSE-sponsored trainings, as well as PCSB support, if needed. If schools fail to improve on the PMF, they will eventually fall into Tier III, when PCSB will start enforcing stricter monitoring practices, as described in the Performance Management Guidelines.

#### **LEA and School-Level Recognition and Rewards**

The District operates in an education landscape that includes one large LEA, the DCPS, and multiple public charter school LEAs responsible for the oversight of teachers and school administrators. For purposes of this section as it relates to ESEA Title I Accountability, the PCSB as the authorizer of charter schools will be viewed to act in the capacity of an LEA for charter schools identified as reward schools.

#### District of Columbia Public Schools Recognition and Rewards

Schools designated as reward schools will be granted the most autonomy. The DCPS plans to ensure that the DCPS Scorecards and Quality School Review process that grants schools autonomy is aligned to the schools identified as reward schools.

Schools identified as Reward schools will have the following flexibility:

- **Funding**: Schools will have maximum flexibility in spending grant funds.
- **Professional Development**: Schools may develop their own professional development calendar.
- Model: Schools will serve as a model for best practices across the district.

## **Public Charter School Recognition and Rewards**

Schools designated as reward schools will most likely earn Tier I status on the PMF. Based on weighted data previously described, schools earn the majority of points toward their score by showing growth and proficiency on state-mandated assessments. Accordingly, schools with high growth and/or high proficiency rates that actualize the original intent of the School Reform Act, which is for the DCPS (inclusive of charter schools) to "become a world-class education system that prepares students for lifetime learning in the 21<sup>st</sup> century," will be acknowledged by the PCSB.

The PCSB, as the sole authorizer of charter schools, will recognize and reward high-performing and high-progress schools in multiple ways:

- **Efficient pathways to replication**: The PCSB will support and encourage the highest-performing schools to replicate by developing an alternative, more efficient pathway.
- Access to facilities: Based on a 2011 survey by New Schools Venture Fund of charter sector needs, Tier I-rated schools cited "facility support" within their top ten needs.
- Public recognition: The PCSB will acknowledge the success of its r through multiple mechanisms, including charter school awards galas, press releases, and postings of status to the DC Public Charter School website/ Facebook page and Twitter feeds.
- **High Profile Opportunities** to include invitation to special events (White House Egg Roll) and selection for site visits for distinguished international and national guests.
- **Financial awards**: At the 2011 Josephine Baker Awards for Charter Schools Excellence and through financial donations, the PCSB was able to grant financial rewards to schools

that demonstrated the highest overall performance and highest overall growth on the Performance Management Framework.

### Priority and Focus Schools - LEA and School-Level Accountability

#### **PRIORITY SCHOOLS**

The success of this ESEA Flexibility Request and its upcoming implementation is founded on the belief that OSSE plays a supportive role to LEAs and schools. For this reason, we believe in LEA autonomy and with that flexibility, within the boundaries set by statute and regulations therein, in how they implement Title I programs and use Title I funds. For this to be successful, a strong belief in accountability is necessary to improve academic achievement and move students towards college and career readiness. Using the OSSE designated Accountability Index, priority schools will require support to implement their program with fidelity, evidenced by low growth, low achievement, and/or low graduation for all students or for specific subgroups of their population.

The District operates in an education landscape that includes one large Local Education Agency (LEA), District of Columbia Public Schools (DCPS), and multiple public charter school LEAs that are responsible for the oversight of teachers and school administrators. For purposes of this section as it relates to ESEA Title I Accountability, the Public Charter School Board as the authorizer of Charter Schools will be viewed to act in the capacity of an LEA for charter schools identified as priority schools.

To build upon the work already begun by DCPS with their school level scorecard and PCSB with their performance management framework, we have included in this appendix how each party, acting in the role of LEA for purposes of ESEA Title I accountability and school improvement will support schools identified as priority schools.

## **District of Columbia Public Schools Accountability**

For schools identified as Priority under the state-level Accountability Index, DCPS will implement one of the following interventions for each of these schools:

Revise and Continue to Implement Cohort II Plans: For schools previously in Focus status, the first phase of the intervention is to review and evaluate the intervention plan established in the previous phase. The plan should be updated to learn from the strategies that were not successful in the prior plan in order to create a more strategic approach to improving the schools performance. School must identify reasons for failing to meet AMOs and research based improvement.

OR

<u>School Develops and Implements Turnaround-specific Action Plan</u>: School is required to develop a turnaround specific action plan (may be one of the schools selected for Race to the Top Turnaround Leadership Model).

#### AND

Office of School Turnaround determines alternative governance structure: DCPS would consider one of the following governance structures: charter school partnership, limited contract with an outside provider, hybrid structure of teacher, administrator, community and central office staff (MOU), replace all or most school staff relevant to AMO failure, state takeover or other major restructuring.

#### OR

<u>Consider school closure</u>: District of Columbia Public Schools would consider school closure for a school that remains in priority status for an extended period of time without showing any growth.

#### **AND**

<u>Professional Development</u>: Mandatory professional development around best practices in school turnaround will be required for all staff.

**Note:** Any intervention required for Focus, Developing, or Rising Schools may also be applied to Priority Schools.

The Office of School Turnaround would monitor the progress of Priority schools. For schools in priority status, the specialist assigned to the school from the Office of School Turnaround would work with the Instructional Superintendent and the principal to support the development of a plan and determine the appropriate mid-year and end of year targets. Schools would be able to use the data on the School Performance Dashboard Initiative (SPDI) — online web tool to track their on-going progress. Schools in priority status will have the least amount of flexibility in spending of any federal funds that the school is eligible to receive.

### **Public Charter School Accountability**

PCSB knows that priority schools will fall into one of two categories: unsuccessful schools that are candidates for revocation or minimally successful schools that, with mandated supports and more frequent monitoring, have the capacity to remedy their performance gaps. Because of the unique differences among charter schools and the

autonomy given to them under the School Reform Act (SRA), support for minimally successful schools requires intensive focus on the particular needs of an individual school and their right to choose the best path forward, given their educational philosophy and mission. As such, the PCSB intends this support to include a four-stop process:

<u>Step One – Assess</u>: The DC Public Charter School Board, using historical and current data embedded in its performance management frameworks for finance, compliance and academics, coupled with qualitative data gathered through school visits, will make an initial determination on whether the school is a candidate for A. Charter Revocation or B. Intensive Support.

## <u>Step Two – Implementation</u>:

- a. Charter Revocation: For schools with the most severe underperformance, the DC Public Charter School Board will pursue charter revocation, under its authority in section 38.1802-12 of the School Reform Act. The charter revocation process begins with a mid-year vote on proposed revocation. Should this vote pass, families are notified of the school's status and the school is given the opportunity for a public hearing on the matter. The public hearing provides the school with the chance to state its case and allows all stakeholders to speak on the proposed revocation. Within 30 days of the public hearing, the DC Public Charter School Board votes on the proposed revocation. Should this vote pass, the DC Public Charter School Board staff prepares for an end of school year closure along multiple fronts, including enrollment and finance.
- b. Intensive Support: Schools that are assessed as having the internal capacity to improve based on multiple indicators will be required to craft an action plan. Charter schools will have the autonomy to develop their own actionable strategies that are aligned with their mission and educational philosophy and fall within the current constructs of their charter agreement. Action plans will be reviewed by PCSB staff prior to implementation and will be approved by the PCSB Board. Charter schools will be responsible for implementing their action plan designed to address the needs of specific subgroups or their entire school population. PCSB will require the school to solicit services from a PCSB endorsed third party to help it address its weaknesses.

<u>Step Three - Progress Monitoring</u>: The DC Public Charter School Board will monitor the progress of schools toward their goals outlined in their implementation plan. Because

public charter schools are governed by independent boards of trustees, the PCSB will work directly with the school's board when monitoring interventions. Working with the school board, the PCSB will develop strategies for monthly monitoring, which may include an onsite visit, review of interim assessment data, and an examination of other relevant data to measure the effectiveness of the intervention strategies. The DC Public Charter School Board will, whenever possible, align its monitoring with the third party consultant so as to disrupt the school as little as possible. Staff may join meetings, attend walk-throughs or coaching sessions, board meetings, and otherwise monitor the implementation of the intervention. Priority schools will be required to engage with the DC Public Charter School Board in regular discussions of progress.

<u>Step Four - Re-Assess</u>: At the end of this cycle, the DC Public Charter School Board, in collaboration with the priority school, will assess the progress made in the whole school and/or subgroup performances and decreases in achievement gaps. As an authorizer, the DC Public Charter School Board respects the autonomy of charter schools and is committed to measuring the success of outputs not the value of inputs. In this way, the DC Public Charter School Board will review the school's new Accountability Index score and its performance on the PMF and make a recommendation for charter revocation, continued intensive support, or reduced monitoring. Schools can become candidates for charter revocation if they are once again designated as a priority school, show a decrease in academic performance as measured by a summative PMF score, or remain in Tier III for three of five years.

#### **FOCUS SCHOOLS**

To build upon the work already begun by DCPS with their school level scorecard and PCSB with their performance management framework, we have included in this section how each party, acting in the role of LEA for purposes of ESEA Title I accountability and school improvement will support schools identified as focus schools.

### **District of Columbia Public Schools Accountability**

For schools in Focus status, District of Columbia Public Schools believes that it is important to tier these schools into two different categories: Cohort I and Cohort II. The schools in Cohort II will be the schools that are in danger of entering priority status whereas the schools in Cohort I will have more flexibility. The following interventions will be applied Schools identified as Focus:

#### Cohort I:

- Maintain and Enhance Continuous Improvement School Activities Develop and implement a plan to improve school's success in their Comprehensive School Plan. School must identify reasons for failing to meet AMOs and research based improvement.
- Maximize Instructional Time. Examine and reorganize school schedule to provide options for increased learning time during the school day.
- **Professional Development**. Mandatory professional development around best practices in school turnaround for all staff.

## Cohort II:

- **Cohort I Plan.** Revise and re-evaluate Cohort I plan (Comprehensive School Plan) to learn from successes and failures of prior implementation. Develop and implement a more strategic and aggressive implementation plan. School must identify reasons for failing to meet AMOs and research based improvement.
- Funding. Allocate local school funding for the implementation of extended day learning opportunities.
- Staffing. Consider replacing relevant school staff.
- Autonomy. Decrease school autonomy and increase district oversight, DCPS selects a turnaround model.
- Professional Development. Mandatory professional development around best practices in school turnaround for all staff.

**Note:** Any intervention being required for Continuous Improvement Schools may also be applied to Focus schools.

The Office of School Turnaround would monitor the progress of Focus schools. For schools in focus status, the specialist assigned to the school from the Office of School Turnaround would work with the Instructional Superintendent and the principal to support the development of the plan, determine the appropriate mid-year and end of year targets. Schools would be able to use the data on the School Performance Dashboard Initiative (SPDI) to track their on-going progress.

#### **Public Charter Schools Accountability**

Using the Accountability Index, which accounts for performance across subgroups, the Office of the State Superintendent of Education will identify focus schools. Those charter schools designated as focus schools will most likely fall in Tier III on the Performance Management Framework. Therefore, they are subject to closure under current PCSB policies as described above. Scoring within this range indicates that these

schools may be struggling to implement their program, evidenced potentially by low growth, low achievement, and/or low graduation/attendance for all students or for specific subgroups of their population.

Public charter schools are schools of choice that have exclusive control over their curriculum, instruction, personnel and finance; therefore, these schools will be given choices to improve their performance. The wide variety of supports available to schools gives schools plenty of options. The DC Public Charter School Board views focus schools as those that, with additional support, have the capacity to remedy their performance gaps. Because of the unique differences among charter schools, this support requires intensive focus on the needs of an individual school. Furthermore, as outlined in the School Reform Act, as amended, charters schools have the autonomy to implement an academic program aligned with its mission and operate the school as it sees fit. As such, the DC Public Charter School Board intends this support to include a four-step process:

<u>Step One: Assess</u>: The DC Public Charter School Board, using historical and current outcome data embedded in its performance management frameworks for finance, compliance, and academics, coupled with qualitative data gathered through school visits, will make an initial determination on what type of support the school requires to improve its performance.

Step Two: Implementation: Charter schools will be responsible for implementing an action plan designed to address the needs of specific subgroups or their entire school population based on an analysis of data. As dictated by law, charter schools are granted autonomy; this autonomy extends to the rights of charter LEAs to seek partnerships with any of the charter support organizations in the District to aid in the implementation of their plan. As cited in a survey conducted by the New Schools Venture Fund in 2011, many organizations, such as The Achievement Network and the DC Special Education Cooperative, were rated high by Tier I schools. The DC Public Charter School Board will facilitate partnerships between these organizations and focus schools, based on needs identified in the action plan. Support garnered from these organizations offers charters designated as focus schools with an additional layer of assistance that exists beyond the influence of the authorizer. Regardless of potential partnerships, it falls within the auspices of charter LEAs to implement action items and assess progress in whole school and/or subgroup performance.

<u>Step Three: Progress Monitoring</u>: The DC Public Charter School Board will monitor the progress of schools toward their goals. Strategies for quarterly monitoring include onsite visits, review of interim assessment data, and an examination of data on the effectiveness of strategies chosen by the school. Ratings on the success of the

implementation will be followed with a review of the action plan, and possible adjustments. Focus schools will be required to track interim assessment data by subgroup performance and engage with the DC Public Charter School Board in discussions of progress made throughout the year. Additionally, focus schools will be required to develop metrics for assessing the efficacy of strategies outlined in the action plan and tracking their success.

In partnership with the OSSE, the DC Public Charter School Board can also monitor the expenditures of school funds. Focus schools will be required to submit detailed quarterly accounting reports of funds spent toward action items. Based on the action plan and data provided by the school on the effectiveness of implemented strategies, the DC Public Charter School Board will offer guidance and/or correction to schools. PCSB will share this information with OSSE to assist in the review of the school's implementation of the school improvement plan and targeted interventions.

Step Four: Re-Assess: At the end of this cycle, the DC Public Charter School Board, in collaboration with the focus school, will assess the progress made towards improvements in whole school and/or subgroup performance and decreases in achievement gaps. As an authorizer, the DC Public Charter School Board respects the autonomy of charter schools and is committed to measuring the success of outputs not the value of inputs. In this way, the DC Public Charter School Board will the school's new Accountability Index score and its performance on the PMF and make a recommendation for charter revocation, continued support, or reduced monitoring. Schools can become candidates for charter revocation if they are, once again, designated as a focus school, designated as a priority school, shows a decrease in academic performance, as measured by a summative PMF score, or remain in Tier III for three of five years.

## Special Education – Trainings and Toolkits

In an effort to address the needs of special education students who are placed in general education settings, we have provided professional development trainings and toolkits in several areas:

- The IEP Process and Standards Base Effective Goal Writing
- Universal Design for Learning
- Least Restrictive Environment and Inclusionary Practices
- Effective Teaching and Learning in Inclusive Classrooms
- The Administrator's Roles and Responsibilities in Inclusive Schools
- Proactive and Positive Approaches to Classroom Management
- Authentic Performance Tasks
- Common Formative Assessments
- Common Core State Standards and a Balanced Approach to Mathematics Instruction
- Response to Intervention: Using a Tiered Reading Model to Support Struggling Readers
- Behavioral Response to Intervention
- Interventions: Evidence Based Behavioral Strategies for Individual Students
- Reading Instruction for students with disabilities
- Instructional Coaching to Support Teaching and Learning

# **ATTACHMENT 14**

## Principle 3, Appendix A: DC Teacher Value-Added Model Summary

### Teacher Value-Added Model

For the 2011-12 school year, Race to the Top LEAs are participating in the teacher value-added model that DC Public Schools developed with Mathematica Policy Research and uses in their IMPACT evaluation system. Teachers in grades four-eight in English/language arts and mathematics in Race to the Top LEAs will receive value-added scores in the summer of 2012. There is a Technical Support Committee, consisting of LEA representatives, that is advising OSSE on the implementation of the teacher value-added model for the 2011-12 school year and is making recommendations to OSSE about adjustments to the model for the 2012-13 school year. The teacher value-added model calculates how a teacher's students are likely to perform, on average, on the DC CAS at the end of the year given their previous year's scores and information on students' background characteristics. Mathematica then compares that likely score with the students' actual average score. Teachers with high value-added scores are those whose students' actual performance exceeds their likely performance. For more information about the technical aspects of the model, please see the technical report located here: <a href="http://10.201.5.28/DCPS/Files/downloads/In-the-Classroom/Design%20of%20Value-Added%20Models%20for%20DCPS%202010-2011.pdf">http://10.201.5.28/DCPS/Files/downloads/In-the-Classroom/Design%20of%20Value-Added%20Models%20for%20DCPS%202010-2011.pdf</a>

# Principle 3, Appendix B: DC School-wide Growth Model

#### Definitions

# What is the DC school-wide growth model?

The DC school-wide growth model is used to compute each student's progress on the DC Comprehensive Assessment System (CAS) from one grade to the next compared to students with similar prior test scores. It is based on a statistical method called quantile regression and is sometimes called a "student growth percentile" (SGP) or "median growth percentile" (MGP) model.

The DC Public Charter School Board (PCSB) voted to adopt this model and a Race to the Top advisory group, including educators, district-level staff, and representatives from OSSE and PCSB also selected the same model for use across the district. A Student Growth Advisory Committee consisting of representatives from local education agencies (LEAs) and a charter advocacy group provided input on the specifics of the model design and implementation.

## What is growth?

Generally speaking, growth refers to a change in performance on the DC CAS over time. Using a measure of growth allows schools whose students enter at different levels of performance to be compared fairly.

## What is a student growth percentile?

A student growth percentile (SGP) describes a student's growth compared to other students with similar prior test scores. Comparing a student's growth to the growth of similar students helps provide some understanding of his or her progress.

A SGP describes a student's growth as a number from 1to 99, with higher numbers indicating greater growth compared to similar students. For example, a student whose SGP is 80 showed more growth than 80 percent of the students with similar prior test scores.

Students with similar current test scores can have very different SGPs if they have different prior test scores. Students who have very low current test scores can have very high growth percentiles; conversely, students who have very high current test scores can have very low growth percentiles. So, two different students with an SGP of 90 may have very different growth rates.

What are median growth percentiles?

The median growth percentile (MGP) summarizes student growth for a school. It tells us how much the students in a

#### Calculating Median Growth Percentiles

The DC schoolwide growth model is a statistical model that computes each student's progress on the DC CAS from one grade to the next compared to students with similar prior test scores. Individual SGP scores are then summarized for a school to create an MGP. The MGP indicates how much the students in a school are growing academically compared to similar students in other schools. The following table provides an example of how SGPs and MGPs are generated (note, however, that the DC model uses two prior test scores when available).

#### Computing Student Growth Percentiles

Student Year 1 Score	Student Year 2 Score	SGP
330	440	50
330	450	60
330	460	70
330	470	80
330	480	90

Finding the median of the student SGPs produces the school's MGP score—in this case, 70.

school are growing academically compared to similar students in other schools. For example, an MGP score of 75 means that, overall, the students in that school grew faster than 75 percent of similar students in other schools.

#### Calculations

## How are student growth percentiles calculated?

SGPs are computed using a statistical model that describes the relationship between each student's current test score (the outcome variable) and one or two years of his or her prior scores (called predictors). Two years of data are used if available. For example, a student in Grade 4 will only have one prior year of scores available (for Grade 3), and students new to DC may not have two years of prior DC CAS scores.

The model does not include any student or school characteristic other than test scores and an indicator for missing test scores—this indicator ensures that students who have only one year of prior scores are not excluded from the analysis.

Data are analyzed separately for each grade and subject. For example, one model uses Grade eight mathematics scores as the outcome variable and Grades six and seven mathematics scores as predictors; another model uses grade ten reading scores as the outcome variable and Grades eigh tand seven reading scores as predictors.

## How are median growth percentiles calculated?

Because averages cannot be computed using percentiles, the median is used as an aggregate measure of school growth. Medians also provide a measure that is less influenced by outliers than an average. Taking the median of all student SGPs in a school gives the median growth percentile score for the school.

### Are all students included in median growth percentile calculations?

To be included in the MGP calculations, students must have at least two test scores (one outcome score, and one or two prior year scores—two if available, including scores from up to four years prior). Students without any past score, such as those in Grade three, are excluded. In addition, students who are excluded from reporting in DC's adequate yearly progress (AYP) reports are not included in MGPs. These may include, for instance, DC students who have been placed in alternative or private programs. For more information about AYP, please visit <a href="http://seo.dc.gov/service/adequate-yearly-progress">http://seo.dc.gov/service/adequate-yearly-progress</a>.

#### Interpreting Results

What is a low median growth percentile score? What is a high median growth percentile score? MGP scores indicate where a school stands in terms of student growth in relation to other schools. A MGP of 60 means that a school's students, on average, outperformed 60 percent of similar students in DC.

What if a school has a bad year because of a sudden influx of low-performing students? A school's MGP is affected by the academic growth that its students achieve, not by students' single-year performance. Schools receive credit for all students whose academic growth is positively affected.

### Using Results

How are education agencies in DC using median growth percentiles and why?

As part of its Race to the Top grant, OSSE is providing student- and school-level growth data to all LEAs. These data can be used at the LEA level to analyze school-wide performance, program performance, performance within grades, or the performance of subgroups of students. They are intended to inform instructional practices and program design. However, it is important to note that student-level SGPs should not be used on their own to make decisions about individual students.

The DC Public Charter School Board (PCSB) will incorporate the MGP data into its Performance Management Framework, which also includes data on student achievement, and indicators like attendance, re-enrollment, graduation rate, and college acceptance rate.

DC Public Schools will report MGPs on its School Scorecard. The purpose of the DCPS School Scorecard is to give parents, students, and community members a clear, objective picture of school performance. By incorporating multiple measures of school quality into one tool, the Scorecard presents a unique opportunity to compare schools' strengths and weaknesses across the District. The DC median growth percentile metric is included in the 2011–12 Scorecard for informational purposes but is not used to rate or rank individual schools.

Do all schools get a score? Why or why not?

Very small schools (those with 10 or fewer full academic year students) will not receive an MGP.

For the purposes of the PCSB Performance Management Framework, charter schools without two tested grades with DC CAS results will not receive an MGP. This includes early childhood programs, adult education GED programs, schools that administer the DC CAS Alternative Assessment, and new schools.

DCPS will display median growth percentiles for elementary and high schools on the School Scorecard, but the metric will not appear for alternative high schools, special education centers, placement programs (such as Youth Services Center), or STAY schools with evening programs.

Can I directly compare median growth percentile scores across schools? Yes, the metric is comparable across schools.

Can scores be disaggregated by grade, subject, and/or subgroup of students?

Each LEA will receive MGPs for each of its schools as well as the individual SGPs for the students in its schools. These SGPs can be aggregated in different ways to report on the median growth for

relevant subgroups if desired. For example, a LEA could choose to examine academic growth of boys compared to girls.

Are median growth percentiles used to determine adequate yearly progress? What is the relationship between median growth percentile and school proficiency?

No, MGPs are not used to determine adequate yearly progress (AYP). AYP and school proficiency are different measures than the school-wide growth MGP measure. The MGP measures the *growth* of students in each school. AYP and proficiency pertain to the *level* at which students achieve.

How can I help raise my school's median growth percentile score?

Educators can contribute by helping all students improve on the DC CAS, whether they are lowor high-achieving students. When student growth from year to year in a school improves more quickly than in other schools, that school's MGP goes up.

When will scores be made public and how?

School-level MGPs will be made available to the public through the OSSE, PCSB, and DCPS websites in the coming months.

Where can I get more information?

Please visit:

OSSE website: http://osse.dc.gov/

PCSB website: http://www.dcpubliccharter.com/

DCPS website: http://profiles.dcps.dc.gov/