#### 2012 Post-Election Voting Survey of Local Election Officials—DRAFT 1/25/12 VOTER REGISTRATION

1. Enter the total number of persons in your jurisdiction who were <u>registered and eligible</u> to vote in the November 2012 general election. *Include active and inactive voters, special categories of voters with extended deadlines (e.g., such as returning military), and any persons who may have registered to vote on Election Day. Do not include any persons under the age of 18 who may be registered under a "pre-registration" program. To indicate none, enter "0".* 



\*\*\*\*\*\*\* Page Break \*\*\*\*\*\*\*\*

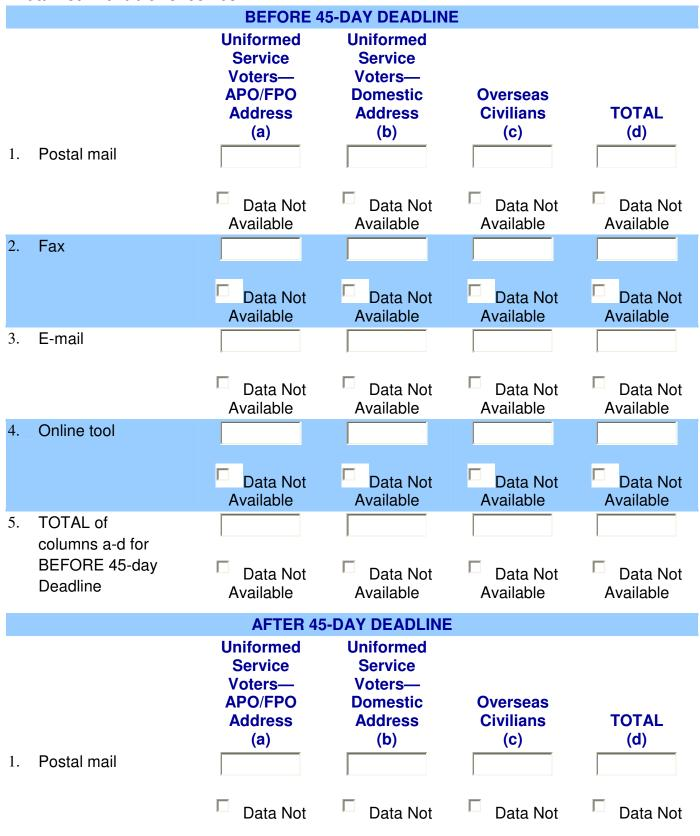
## **VOTER REGISTRATION**

2. Enter the total number of <u>registered and eligible</u> voters in your jurisdiction who were covered by the Uniformed and Overseas Civilians Absentee Voting Act (UOCAVA) in the November 2012 general election for the following groups. *Include both active and inactive UOCAVA voters. Provide the appropriate data in the numeric box(es) below. To indicate none, enter "0". If you cannot provide data for a specific group, select the corresponding "Data Not Available" check box.* 

a.	Uniformed Service Voters—APO/FPO Address	Data Not Available
b.	Uniformed Service Voters—Domestic Address	Data Not Available
C.	Overseas Civilians	Data Not Available
d.	Total	Data Not Available

## FEDERAL POST CARD APPLICATIONS (FPCAS)

3. Enter the total number of Federal Post Card Applications (FPCAs) that your jurisdiction <u>received before and after the 45-day deadline</u> by the following modes of transmission. *Provide the appropriate data in the numeric box(es) below. To indicate none, enter "0". If you cannot provide data for a specific group, select the corresponding "Data Not Available" check box.* 



		Available	Available	Available	Available
2.	Fax				
		Data Not Available	Data Not Available	Data Not Available	Data Not Available
3.	E-mail				
		Data Not Available	Data Not Available	Data Not Available	Data Not Available
4.	Online tool				
		Data Not Available	Data Not Available	Data Not Available	Data Not Available
5.	TOTAL of columns a-d for				
	AFTER 45-day Deadline	Data Not Available	Data Not Available	Data Not Available	Data Not Available

\*\*\*\*\*\* Page Break \*\*\*\*\*\*\*\*\*

4. Of the total number of Federal Post Card Applications (FPCAs) that your jurisdiction received (as reported in Question 3), how many were <u>rejected</u> for the following groups? *Provide the appropriate data in the numeric box(es) below. To indicate none, enter "0". If you cannot provide data for a specific group, select the corresponding "Data Not Available" check box.* 

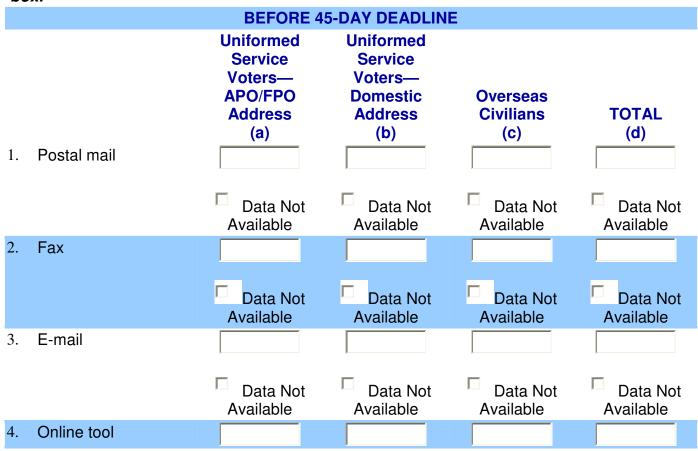
a.	Uniformed Service Voters—APO/FPO Address	Data Not Available
b.	Uniformed Service Voters—Domestic Address	Data Not Available
C.	Overseas Civilians	Data Not Available
d.	Total	Data Not Available

5. Of the total number of Federal Post Card Applications (FPCAs) that your jurisdiction rejected (as reported in Question 4), how many were rejected because they were received after your jurisdiction's voter registration or absentee ballot deadline for the following groups? Provide the appropriate data in the numeric box(es) below. To indicate none, enter "0". If you cannot provide data for a specific group, select the corresponding "Data Not Available" check box.

a.	Uniformed Service Voters—APO/FPO Address	Data Not Available
b.	Uniformed Service Voters—Domestic Address	Data Not Available
C.	Overseas Civilians	Data Not Available
d.	Total	Data Not Available

# NON-FEDERAL POST CARD APPLICATION (non-FPCA) UOCAVA REQUESTS

6. Enter the total number of non-FPCA registrations or absentee ballot requests from UOCAVA voters that your jurisdiction rejected because they were <u>received before and</u> <u>after the 45-day deadline</u> by the following modes of transmission. *Provide the appropriate data in the numeric box(es) below.* To indicate none, enter "0". If you cannot provide data for a specific group, select the corresponding "Data Not Available" check box.



5.	TOTAL of columns a-d for BEFORE 45-day Deadline	Data Not Available Data Not Available	Data Not Available Data Not Available	Data Not Available Data Not Available	Data Not Available Data Not Available
		AFTER 45	-DAY DEADLINE		
1.	Postal mail	Uniformed Service Voters— APO/FPO Address (a)	Uniformed Service Voters— Domestic Address (b)	Overseas Civilians (c)	TOTAL (d)
		Data Not Available	Data Not Available	Data Not Available	Data Not Available
2.	Fax	Data Not Available	Data Not Available	Data Not Available	Data Not Available
3.	E-mail	Data Not Available	Data Not Available	Data Not Available	Data Not Available
4.	Online tool	Data Not Available	Data Not Available	Data Not Available	Data Not Available
5.	TOTAL of columns a-d for AFTER 45-day Deadline	Data Not Available	Data Not Available	Data Not Available	Data Not Available

7. Of the total number of non-FPCA registrations or absentee ballot requests from UOCAVA voters that your jurisdiction received (as reported in Question 6), how many were <u>rejected</u> for the following groups? *Provide the appropriate data in the numeric box(es) below. To indicate none, enter "0". If you cannot provide data for a specific group, select the corresponding "Data Not Available" check box.* 

a.	Uniformed Service Voters—APO/FPO Address	Data Not Available
b.	Uniformed Service Voters—Domestic Address	Data Not Available
C.	Overseas Civilians	Data Not Available
d.	Total	Data Not Available

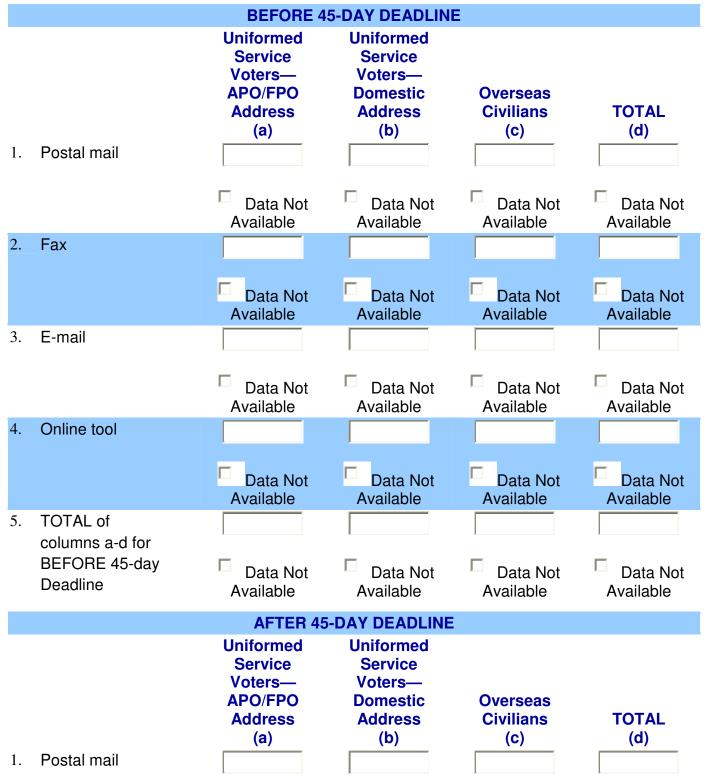



8. Of the total number of non-FPCA registrations or absentee ballot requests from UOCAVA voters that your jurisdiction rejected (as reported in Question 7), how many were <u>rejected</u> <u>because they were received after your jurisdiction's voter registration or ballot request</u> <u>deadline</u> for the following groups? *Provide the appropriate data in the numeric box(es) below. To indicate none, enter "0". If you cannot provide data for a specific group, select the corresponding "Data Not Available" check box.* 

a.	Uniformed Service Voters—APO/FPO Address	Data Not Available
b.	Uniformed Service Voters—Domestic Address	Data Not Available
C.	Overseas Civilians	Data Not Available
d.	Total	Data Not Available

## **UOCAVA ABSENTEE BALLOT TRANSMISSION**

9. How many UOCAVA absentee ballots did your jurisdiction <u>transmit</u> to UOCAVA voters <u>before and after the 45-day deadline</u> using the following modes of transmission? *Exclude Federal Write-In Absentee Ballots (FWABs) and State Write-In Absentee Ballots (SWABs)* from your totals. Provide the appropriate data in the numeric box(es) below. To indicate none, enter "0". If you cannot provide data for a specific group, select the corresponding "Data Not Available" check box.





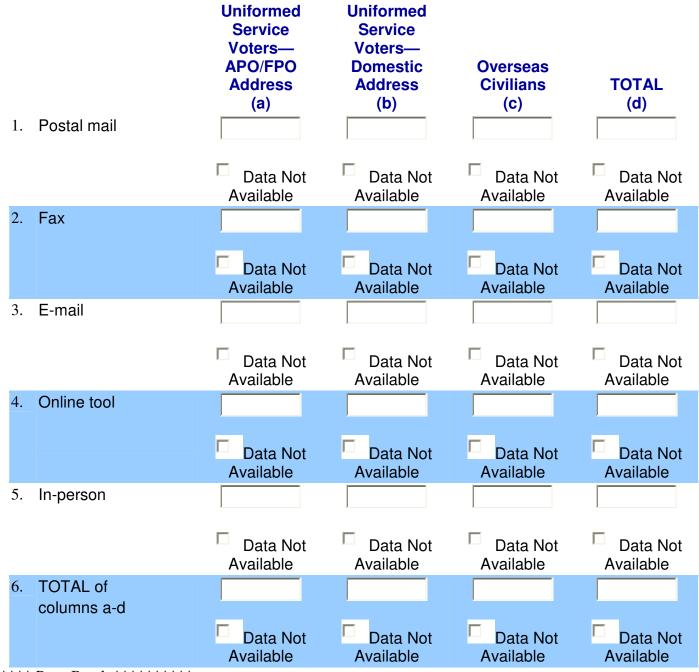
\*\*\*\*\*\* Page Break \*\*\*\*\*\*\*\*\*

10. Of the total number of UOCAVA absentee ballots that your jurisdiction transmitted (as reported in Question 9), how many were <u>returned as undeliverable</u> for the following groups? *Exclude Federal Write-In Absentee Ballots (FWABs) and State Write-In Absentee Ballots (SWABs) from your totals. Provide the appropriate data in the numeric box(es) below. To indicate none, enter "0". If you cannot provide data for a specific group, select the corresponding "Data Not Available" check box.* 

a.	Uniformed Service Voters—APO/FPO Address	Data Not Available
b.	Uniformed Service Voters—Domestic Address	Data Not Available
C.	Overseas Civilians	Data Not Available
d.	Total	Data Not Available

## **UOCAVA ABSENTEE BALLOTS CAST**

11. How many UOCAVA absentee ballots were <u>cast</u> using the following modes of transmission? *Exclude Federal Write-In Absentee Ballots (FWABs) and State Write-In Absentee Ballots (SWABs) from your totals. Provide the appropriate data in the numeric box(es) below. To indicate none, enter "0". If you cannot provide data for a specific group, select the corresponding "Data Not Available" check box.* 



## **UOCAVA ABSENTEE BALLOTS REJECTED**

12. Enter the total number of UOCAVA absentee ballots returned by UOCAVA voters that were <u>rejected</u> in your jurisdiction for the following groups. *Exclude Federal Write-In Absentee Ballots (FWABs) and State Write-In Absentee Ballots (SWABs) from your totals. Provide the appropriate data in the numeric box(es) below. To indicate none, enter "0". If you cannot provide data for a specific group, select the corresponding "Data Not Available" check box.* 

a.	Uniformed Service Voters—APO/FPO Address	Data Not Available
b.	Uniformed Service Voters—Domestic Address	Data Not Available
C.	Overseas Civilians	Data Not Available
d.	Total	Data Not Available

13. Of the total number of UOCAVA absentee ballots returned by UOCAVA voters that were rejected in your jurisdiction (as reported in Question 12), how many were <u>rejected because</u> they were received after the statutory deadline for the following groups? *Exclude Federal* Write-In Absentee Ballots (FWABs) and State Write-In Absentee Ballots (SWABs) from your totals. Provide the appropriate data in the numeric box(es) below. To indicate none, enter "0". If you cannot provide data for a specific group, select the corresponding "Data Not Available" check box.

a.	Uniformed Service Voters—APO/FPO Address	Data Not Available
b.	Uniformed Service Voters—Domestic Address	Data Not Available
C.	Overseas Civilians	Data Not Available
d.	Total	Data Not Available

<sup>\*\*\*\*\*\*</sup> Page Break \*\*\*\*\*\*\*\*

## **UOCAVA ABSENTEE BALLOTS COUNTED**

14. How many UOCAVA absentee ballots were <u>counted</u> in your jurisdiction for the following groups? Exclude Federal Write-In Absentee Ballots (FWABs) and State Write-In Absentee Ballots (SWABs) from your totals. Provide the appropriate data in the numeric box(es) below. To indicate none, enter "0". If you cannot provide data for a specific group, select the corresponding "Data Not Available" check box.

a.	Uniformed Service Voters—APO/FPO Address	Data Not Available
b.	Uniformed Service Voters—Domestic Address	Data Not Available
C.	Overseas Civilians	Data Not Available
d.	Total	Data Not Available

******	Page	Break	****	*****	*
--------	------	-------	------	-------	---

#### FEDERAL WRITE-IN ABSENTEE BALLOTS (FWABs)

15. Enter the total number of Federal Write-In Absentee Ballots (FWABs) <u>cast</u> by UOCAVA voters in your jurisdiction for the following groups. *Provide the appropriate data in the numeric box(es) below. To indicate none, enter "0". If you cannot provide data for a specific group, select the corresponding "Data Not Available" check box.* 

a.	Uniformed Service Voters—APO/FPO Address	Data Not Available
b.	Uniformed Service Voters—Domestic Address	Data Not Available
C.	Overseas Civilians	Data Not Available
d.	Total	Data Not Available

16. Of the total number of Federal Write-In Absentee Ballots (FWABs) returned by UOCAVA voters in your jurisdiction (as reported in Question 14), how many were <u>rejected</u> for the following groups? *Provide the appropriate data in the numeric box(es) below. To indicate none, enter "0". If you cannot provide data for a specific group, select the corresponding "Data Not Available" check box.* 

a.	Uniformed Service Voters—APO/FPO Address	Data Not Available
b.	Uniformed Service Voters—Domestic Address	Data Not Available
C.	Overseas Civilians	Data Not Available
d.	Total	Data Not Available



17. Of the total number of Federal Write-In Absentee Ballots (FWABs) returned by UOCAVA voters in your jurisdiction that were rejected (as reported in Question 15), how many were rejected because they were received after the ballot receipt deadline for the following groups? Provide the appropriate data in the numeric box(es) below. To indicate none, enter "0". If you cannot provide data for a specific group, select the corresponding "Data Not Available" check box.

a.	Uniformed Service Voters—APO/FPO Address	Data Not Available
b.	Uniformed Service Voters—Domestic Address	Data Not Available
C.	Overseas Civilians	Data Not Available
d.	Total	Data Not Available

18. Enter the total number of Federal Write-In Absentee Ballots (FWABs) returned by UOCAVA voters that were <u>counted</u> in your jurisdiction for the November 2012 general election for the following groups. *Provide the appropriate data in the numeric box(es) below. To indicate none, enter "0". If you cannot provide data for a specific group, select the corresponding "Data Not Available" check box.* 

a.	Uniformed Service Voters—APO/FPO Address	Data Not Available
b.	Uniformed Service Voters—Domestic Address	Data Not Available
C.	Overseas Civilians	Data Not Available
d.	Total	Data Not Available