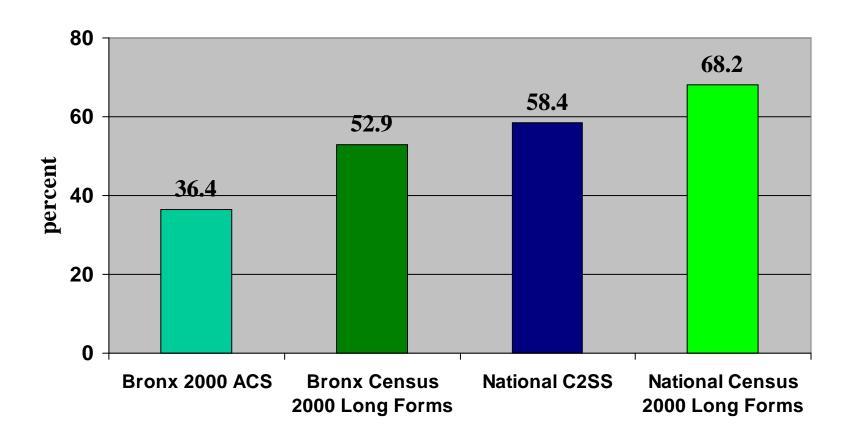
Making it in the Bronx: A Supplement

ACS Research Group Session March 11, 2003

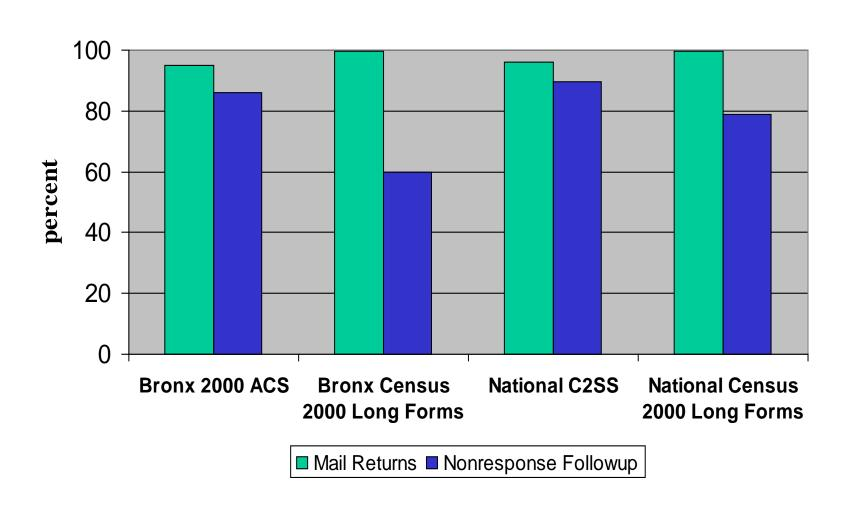
Mail Return Rates

Percent of Households Self-responding in Mailback Areas

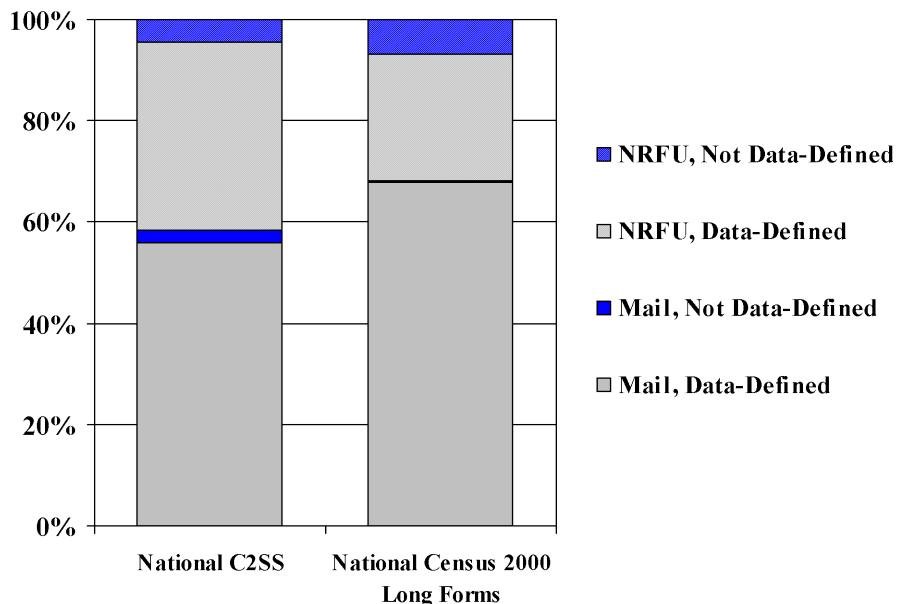


Minimally Complete Questionnaires by Data Collection Mode

Percent of Households Sample Data Defined in Mailback Areas



Minimally Complete Questionnaires by Data Collection Mode as a Proportion of Households in Mailback Areas



Percent Allocated for Selected Variables by Mode of Data Collection National C2SS and Census 2000 Sample in Mailback Areas

	C2SS	Census 2000	C2SS-Census
Place of Birth			
Total	6.4	9.2	-2.8
Mail Returns	8.1	7.8	0.3
Nonresponse Follow-up	4.1	12.6	-8.5
Mobility			
Total	4.0	5.8	-1.8
Mail Returns	5.6	4.3	1.3
Nonresponse Follow-up	1.8	9.7	-7.9
Occupation			
Total	9.5	14.9	-5.4
Mail Returns	11.1	13.2	-2.1
Nonresponse Follow-up	7.1	19.5	-12.4
Wages			
Total	16.4	20.0	-3.6
Mail Returns	13.0	15.0	-2.0
Nonresponse Follow-up	21.4	33.0	-11.6

Comparison of Bronx Allocation Rates with National Rates ACS/C2SS and Census 2000 Sample in Mailback Areas

	ACS/C2SS	Census 2000
Place of Birth	Bronx-Nation	Bronx-Nation
Total	0.7	5.1
Mail Returns	3.4	5.2
Nonresponse Follow-up	0.5	4.1
Mobility		
Total	1.7	4.8
Mail Returns	5.9	5.4
Nonresponse Follow-up	0.4	2.6
Occupation		
Total	4.7	9.8
Mail Returns	10.1	11.6
Nonresponse Follow-up	2.3	5.4
Wages		
Total	1.5	5.5
Mail Returns	6.9	7.2
Nonresponse Follow-up	-4.9	-1.3