Table 51.1 Illicit Drug Use in Past Month and Illicit Drug Use Other Than Marijuana in Past Month in Wyoming among Persons Aged 12 or Older, by Substate Region: Percentages, Annual Averages Based on 2004, 2005, and 2006 NSDUHs

	Illicit Drug Use in Past Month			e Other Than Marijuana Past Month
State/Substate Region	Estimate	95% Prediction Interval	Estimate	95% Prediction Interval
Wyoming	8.40	(7.33 - 9.60)	3.90	(3.27 - 4.63)
Judicial District 1 (Laramie)	7.92	(6.01 - 10.38)	3.68	(2.59 - 5.21)
Judicial District 2	11.01	(8.58 - 14.02)	4.40	(3.17 - 6.08)
Judicial District 3	8.17	(6.37 - 10.42)	4.20	(3.10 - 5.66)
Judicial District 4	8.07	(5.98 - 10.80)	3.77	(2.56 - 5.52)
Judicial District 5	6.17	(4.62 - 8.19)	3.44	(2.38 - 4.95)
Judicial District 6	7.51	(5.65 - 9.92)	3.58	(2.50 - 5.12)
Judicial District 7 (Natrona)	8.86	(6.89 - 11.33)	3.92	(2.86 - 5.33)
Judicial District 8	6.37	(4.68 - 8.61)	3.54	(2.44 - 5.11)
Judicial District 9	10.49	(7.80 - 13.97)	4.31	(2.98 - 6.19)

NOTE: For Substate Region definitions, see Section D of the report on *Substate Estimates from the 2004-2006 National Surveys on Drug Use and Health.*

NOTE: Estimates are based on a survey-weighted hierarchical Bayes estimation approach, and the 95 percent prediction (credible) intervals are generated by Markov Chain Monte Carlo techniques.

NOTE: Illicit Drugs include marijuana/hashish, cocaine (including crack), heroin, hallucinogens, inhalants, or prescription-type psychotherapeutics used nonmedically. Illicit Drugs Other Than Marijuana include cocaine (including crack), heroin, hallucinogens, inhalants, or prescription-type psychotherapeutics used nonmedically.

Table 51.2 Marijuana Use in Past Month, Average Annual Rate of First Use of Marijuana, and Perceptions of Great Risk of Smoking Marijuana Once a Month in Wyoming among Persons Aged 12 or Older, by Substate Region: Percentages, Annual Averages Based on 2004, 2005, and 2006 NSDUHs

	Marijuana Use in Past Month		Average Annual Rate of First Use of Marijuana ¹		Perceptions of Great Risk of Smoking Marijuana Once a Month	
State/Substate Region	Estimate	95% Prediction Interval	Estimate	95% Prediction Interval	Estimate	95% Prediction Interval
Wyoming	6.31	(5.42 - 7.34)	2.13	(1.88 - 2.42)	36.08	(33.57 - 38.67)
Judicial District 1 (Laramie)	5.47	(4.02 - 7.39)	2.05	(1.56 - 2.69)	37.09	(32.30 - 42.14)
Judicial District 2	8.91	(6.83 - 11.55)	3.34	(2.49 - 4.46)	31.25	(26.51 - 36.42)
Judicial District 3	5.98	(4.50 - 7.90)	2.31	(1.76 - 3.02)	37.04	(32.38 - 41.97)
Judicial District 4	5.86	(4.20 - 8.12)	1.78	(1.28 - 2.48)	35.67	(29.97 - 41.81)
Judicial District 5	4.74	(3.39 - 6.57)	1.54	(1.13 - 2.10)	41.30	(35.44 - 47.42)
Judicial District 6	5.90	(4.35 - 7.96)	1.91	(1.40 - 2.62)	39.12	(33.77 - 44.74)
Judicial District 7 (Natrona)	7.13	(5.41 - 9.34)	2.31	(1.77 - 3.02)	32.21	(27.48 - 37.34)
Judicial District 8	4.19	(2.95 - 5.92)	1.69	(1.22 - 2.33)	37.76	(32.07 - 43.82)
Judicial District 9	7.90	(5.71 - 10.82)	2.10	(1.53 - 2.86)	34.40	(29.46 - 39.72)

NOTE: For Substate Region definitions, see Section D of the report on Substate Estimates from the 2004-2006 National Surveys on Drug Use and Health.

NOTE: Estimates are based on a survey-weighted hierarchical Bayes estimation approach, and the 95 percent prediction (credible) intervals are generated by Markov Chain Monte Carlo techniques.

¹ Average annual rate = $100*\{[X_1 \div (0.5 * X_1 + X_2)] \div 2\}$, where X_1 is the number of marijuana initiates in the past 24 months and X_2 is the number of persons who never used marijuana. Both of the computation components, X_1 and X_2 , are based on a survey-weighted hierarchical Bayes estimation approach. Note that the age group is based on a respondent's age at the time of the interview, not his or her age at first use. The prediction intervals for Average Annual Rate of First Use of Marijuana use a simultaneous solution for First Use of Marijuana and Never Used Marijuana outcomes, which had age group-specific random effects that were allowed to be correlated across the two outcomes. The associated Markov Chain Monte Carlo chains were used to calculate the posterior variance.

Table 51.3 Marijuana Use in Past Year, Cocaine Use in Past Year, and Nonmedical Use of Pain Relievers in Past Year in Wyoming among Persons Aged 12 or Older, by Substate Region: Percentages, Annual Averages Based on 2004, 2005, and 2006 NSDUHs

	Marijuana Use in Past Year		Cocaine Use in Past Year		Nonmedical Use of Pain Relievers in Past Year	
State/Substate Region	Estimate	95% Prediction Interval	Estimate	95% Prediction Interval	Estimate	95% Prediction Interval
Wyoming	11.04	(9.83 - 12.37)	2.29	(1.86 - 2.83)	5.29	(4.55 - 6.15)
Judicial District 1 (Laramie)	10.46	(8.19 - 13.27)	2.31	(1.61 - 3.31)	5.38	(4.02 - 7.16)
Judicial District 2	16.86	(13.58 - 20.74)	2.97	(2.10 - 4.18)	5.68	(4.31 - 7.46)
Judicial District 3	9.30	(7.30 - 11.78)	1.91	(1.33 - 2.73)	5.25	(4.01 - 6.85)
Judicial District 4	11.06	(8.46 - 14.35)	2.11	(1.42 - 3.11)	5.44	(3.97 - 7.42)
Judicial District 5	8.45	(6.32 - 11.19)	1.78	(1.20 - 2.65)	4.72	(3.49 - 6.37)
Judicial District 6	9.96	(7.67 - 12.83)	2.33	(1.62 - 3.33)	5.13	(3.81 - 6.89)
Judicial District 7 (Natrona)	11.27	(9.08 - 13.91)	2.55	(1.82 - 3.55)	5.73	(4.44 - 7.36)
Judicial District 8	8.17	(6.15 - 10.78)	1.72	(1.16 - 2.55)	4.50	(3.23 - 6.25)
Judicial District 9	13.37	(10.10 - 17.48)	2.70	(1.76 - 4.11)	5.38	(3.87 - 7.42)

NOTE: For Substate Region definitions, see Section D of the report on Substate Estimates from the 2004-2006 National Surveys on Drug Use and Health.

NOTE: Estimates are based on a survey-weighted hierarchical Bayes estimation approach, and the 95 percent prediction (credible) intervals are generated by Markov Chain Monte Carlo techniques.

Table 51.4 Alcohol Use in Past Month, Binge Alcohol Use in Past Month, and Perceptions of Great Risk of Having Five or More Drinks of an Alcoholic Beverage Once or Twice a Week in Wyoming among Persons Aged 12 or Older, by Substate Region: Percentages, Annual Averages Based on 2004, 2005, and 2006 NSDUHs

	Alcohol Use in Past Month				Perceptions of Great Risk of Having Five or More Drinks of an Alcoholic Beverage Once or Twice a Week	
State/Substate Region	Estimate	95% Prediction Interval	Estimate	95% Prediction Interval	Estimate	95% Prediction Interval
Wyoming	55.18	(52.49 - 57.84)	25.34	(23.27 - 27.53)	36.72	(34.24 - 39.27)
Judicial District 1 (Laramie)	58.44	(52.69 - 63.97)	24.89	(21.23 - 28.96)	39.32	(35.06 - 43.75)
Judicial District 2	55.87	(49.91 - 61.66)	28.40	(24.48 - 32.67)	36.81	(32.61 - 41.23)
Judicial District 3	51.74	(46.26 - 57.18)	26.53	(22.74 - 30.70)	36.20	(31.94 - 40.68)
Judicial District 4	54.65	(47.28 - 61.83)	23.95	(19.67 - 28.83)	36.83	(31.69 - 42.30)
Judicial District 5	53.53	(47.23 - 59.72)	23.60	(19.49 - 28.27)	37.62	(32.73 - 42.78)
Judicial District 6	55.53	(49.07 - 61.81)	27.42	(22.95 - 32.39)	34.45	(29.88 - 39.32)
Judicial District 7 (Natrona)	54.30	(48.67 - 59.82)	24.42	(20.82 - 28.42)	34.93	(30.69 - 39.42)
Judicial District 8	55.31	(48.21 - 62.21)	23.44	(19.41 - 28.03)	37.05	(32.03 - 42.37)
Judicial District 9	56.28	(50.27 - 62.11)	24.92	(20.89 - 29.43)	36.34	(31.87 - 41.07)

NOTE: For Substate Region definitions, see Section D of the report on Substate Estimates from the 2004-2006 National Surveys on Drug Use and Health.

NOTE: Estimates are based on a survey-weighted hierarchical Bayes estimation approach, and the 95 percent prediction (credible) intervals are generated by Markov Chain Monte Carlo techniques.

¹ Binge Alcohol Use is defined as drinking five or more drinks on the same occasion (i.e., at the same time or within a couple of hours of each other) on at least 1 day in the past 30 days.

Table 51.5 Alcohol Use in Past Month and Binge Alcohol Use in Past Month among Persons Aged 12 to 20 in Wyoming, by Substate Region: Percentages, Annual Averages Based on 2004, 2005, and 2006 NSDUHs

		in Past Month among ns Aged 12 to 20	Binge Alcohol Use in Past Month among Persons Aged 12 to 20 ¹		
State/Substate Region	Estimate	95% Prediction Interval	Estimate	95% Prediction Interval	
Wyoming	33.95	(31.44 - 36.54)	24.09	(21.83 - 26.50)	
Judicial District 1 (Laramie)	34.24	(29.61 - 39.20)	22.59	(18.60 - 27.16)	
Judicial District 2	39.16	(34.21 - 44.34)	28.02	(23.25 - 33.36)	
Judicial District 3	32.92	(28.43 - 37.74)	24.13	(20.01 - 28.80)	
Judicial District 4	31.47	(25.96 - 37.56)	23.61	(18.74 - 29.27)	
Judicial District 5	33.99	(29.11 - 39.23)	23.50	(18.94 - 28.77)	
Judicial District 6	32.94	(27.94 - 38.36)	24.55	(19.96 - 29.81)	
Judicial District 7 (Natrona)	34.24	(29.53 - 39.29)	23.67	(19.39 - 28.57)	
Judicial District 8	33.61	(28.63 - 38.98)	23.55	(19.24 - 28.49)	
Judicial District 9	32.01	(27.01 - 37.47)	23.34	(18.83 - 28.56)	

NOTE: For Substate Region definitions, see Section D of the report on Substate Estimates from the 2004-2006 National Surveys on Drug Use and Health.

NOTE: Estimates are based on a survey-weighted hierarchical Bayes estimation approach, and the 95 percent prediction (credible) intervals are generated by Markov Chain Monte Carlo techniques.

¹ Binge Alcohol Use is defined as drinking five or more drinks on the same occasion (i.e., at the same time or within a couple of hours of each other) on at least 1 day in the past 30 days.

Table 51.6 Cigarette Use in Past Month, Tobacco Product Use in Past Month, and Perceptions of Great Risk of Smoking One or More Packs of Cigarettes Per Day in Wyoming among Persons Aged 12 or Older, by Substate Region: Percentages, Annual Averages Based on 2004, 2005, and 2006 NSDUHs

	Cigarette Use in Past Month		Tobacco Product Use in Past Month ¹		Perceptions of Great Risk of Smoking One or More Packs of Cigarettes Per Day	
State/Substate Region	Estimate	95% Prediction Interval	Estimate	95% Prediction Interval	Estimate	95% Prediction Interval
Wyoming	27.27	(25.09 - 29.57)	33.81	(31.62 - 36.07)	71.75	(69.43 - 73.97)
Judicial District 1 (Laramie)	28.20	(24.58 - 32.13)	34.16	(30.24 - 38.32)	73.25	(69.59 - 76.62)
Judicial District 2	25.94	(22.41 - 29.81)	31.41	(27.56 - 35.54)	74.21	(70.70 - 77.43)
Judicial District 3	25.97	(22.49 - 29.79)	33.25	(29.22 - 37.55)	70.79	(66.92 - 74.38)
Judicial District 4	26.28	(22.00 - 31.05)	32.60	(28.07 - 37.49)	72.51	(68.05 - 76.57)
Judicial District 5	28.00	(23.84 - 32.58)	34.51	(30.01 - 39.31)	73.03	(68.80 - 76.89)
Judicial District 6	26.86	(23.02 - 31.07)	34.13	(29.82 - 38.71)	68.67	(64.23 - 72.79)
Judicial District 7 (Natrona)	29.67	(25.86 - 33.79)	37.42	(33.29 - 41.74)	68.84	(64.69 - 72.71)
Judicial District 8	26.19	(22.05 - 30.79)	33.60	(29.10 - 38.41)	71.71	(67.24 - 75.79)
Judicial District 9	26.84	(22.77 - 31.35)	32.00	(27.71 - 36.61)	72.83	(68.77 - 76.54)

NOTE: For Substate Region definitions, see Section D of the report on Substate Estimates from the 2004-2006 National Surveys on Drug Use and Health.

NOTE: Estimates are based on a survey-weighted hierarchical Bayes estimation approach, and the 95 percent prediction (credible) intervals are generated by Markov Chain Monte Carlo techniques.

¹ Tobacco Products include cigarettes, smokeless tobacco (i.e., chewing tobacco or snuff), cigars, or pipe tobacco.

Table 51.7 Alcohol Dependence in Past Year and Illicit Drug Dependence in Past Year in Wyoming among Persons Aged 12 or Older, by Substate Region: Percentages, Annual Averages Based on 2004, 2005, and 2006 NSDUHs

	Alcohol Dependence in Past Year		Illicit I	Drug Dependence 1 Past Year ¹
State/Substate Region	Estimate	95% Prediction Interval	Estimate	95% Prediction Interval
Wyoming	3.64	(3.01 - 4.39)	2.02	(1.65 - 2.46)
Judicial District 1 (Laramie)	3.66	(2.61 - 5.10)	2.15	(1.46 - 3.15)
Judicial District 2	4.42	(3.21 - 6.05)	2.30	(1.60 - 3.30)
Judicial District 3	3.41	(2.44 - 4.74)	1.81	(1.27 - 2.58)
Judicial District 4	3.52	(2.44 - 5.06)	1.97	(1.32 - 2.94)
Judicial District 5	3.33	(2.37 - 4.66)	1.77	(1.20 - 2.60)
Judicial District 6	3.75	(2.69 - 5.19)	2.04	(1.41 - 2.94)
Judicial District 7 (Natrona)	3.72	(2.67 - 5.17)	2.14	(1.51 - 3.02)
Judicial District 8	3.00	(2.08 - 4.32)	1.68	(1.12 - 2.50)
Judicial District 9	3.77	(2.59 - 5.44)	2.11	(1.41 - 3.15)

NOTE: For Substate Region definitions, see Section D of the report on Substate Estimates from the 2004-2006 National Surveys on Drug Use and Health.

NOTE: Estimates are based on a survey-weighted hierarchical Bayes estimation approach, and the 95 percent prediction (credible) intervals are generated by Markov Chain Monte Carlo techniques.

NOTE: Dependence is based on the definition found in the 4th edition of the *Diagnostic and Statistical Manual of Mental Disorders* (DSM-IV).

¹ Illicit Drugs include marijuana/hashish, cocaine (including crack), heroin, hallucinogens, inhalants, or prescription-type psychotherapeutics used nonmedically.

Table 51.8 Alcohol Dependence or Abuse in Past Year, Illicit Drug Dependence or Abuse in Past Year, and Dependence on or Abuse of Illicit Drugs or Alcohol in Past Year in Wyoming among Persons Aged 12 or Older, by Substate Region: Percentages, Annual Averages Based on 2004, 2005, and 2006 NSDUHs

	Alcohol Dependence or Abuse in Past Year			g Dependence or in Past Year ¹	Dependence on or Abuse of Illicit Drugs or Alcohol in Past Year ¹	
State/Substate Region	Estimate	95% Prediction Interval	Estimate	95% Prediction Interval	Estimate	95% Prediction Interval
Wyoming	9.70	(8.53 - 11.01)	3.00	(2.52 - 3.57)	11.43	(10.13 - 12.87)
Judicial District 1 (Laramie)	9.34	(7.36 - 11.78)	3.07	(2.20 - 4.26)	11.43	(9.28 - 14.00)
Judicial District 2	12.47	(10.16 - 15.23)	3.64	(2.66 - 4.95)	14.55	(11.98 - 17.55)
Judicial District 3	9.32	(7.43 - 11.62)	2.87	(2.08 - 3.95)	10.84	(8.80 - 13.28)
Judicial District 4	9.28	(7.04 - 12.13)	2.86	(1.97 - 4.15)	11.04	(8.55 - 14.14)
Judicial District 5	8.69	(6.69 - 11.21)	2.52	(1.76 - 3.61)	9.94	(7.73 - 12.69)
Judicial District 6	9.56	(7.48 - 12.14)	3.31	(2.37 - 4.60)	11.46	(9.20 - 14.19)
Judicial District 7 (Natrona)	9.87	(7.98 - 12.15)	3.17	(2.32 - 4.32)	11.76	(9.54 - 14.42)
Judicial District 8	8.38	(6.44 - 10.85)	2.41	(1.64 - 3.52)	9.62	(7.44 - 12.36)
Judicial District 9	10.14	(7.78 - 13.10)	2.94	(2.08 - 4.14)	11.66	(9.14 - 14.75)

NOTE: For Substate Region definitions, see Section D of the report on Substate Estimates from the 2004-2006 National Surveys on Drug Use and Health.

NOTE: Estimates are based on a survey-weighted hierarchical Bayes estimation approach, and the 95 percent prediction (credible) intervals are generated by Markov Chain Monte Carlo techniques.

NOTE: Dependence or abuse is based on definitions found in the 4th edition of the *Diagnostic and Statistical Manual of Mental Disorders* (DSM-IV).

¹ Illicit Drugs include marijuana/hashish, cocaine (including crack), heroin, hallucinogens, inhalants, or prescription-type psychotherapeutics used nonmedically.

Table 51.9 Needing But Not Receiving Treatment for Alcohol Use in Past Year and Needing But Not Receiving Treatment for Illicit Drug Use in Past Year in Wyoming among Persons Aged 12 or Older, by Substate Region: Percentages, Annual Averages Based on 2004, 2005, and 2006 NSDUHs

		Not Receiving Treatment ol Use in Past Year ¹	Needing But Not Receiving Treatment for Illicit Drug Use in Past Year ²		
State/Substate Region	Estimate	95% Prediction Interval	Estimate	95% Prediction Interval	
Wyoming	9.26	(8.07 - 10.61)	2.60	(2.19 - 3.09)	
Judicial District 1 (Laramie)	9.16	(7.23 - 11.54)	2.68	(1.91 - 3.76)	
Judicial District 2	12.19	(9.95 - 14.87)	3.25	(2.36 - 4.47)	
Judicial District 3	8.81	(6.99 - 11.06)	2.39	(1.70 - 3.34)	
Judicial District 4	8.53	(6.48 - 11.16)	2.25	(1.57 - 3.23)	
Judicial District 5	8.18	(6.29 - 10.58)	2.14	(1.51 - 3.02)	
Judicial District 6	8.99	(6.92 - 11.60)	2.78	(1.95 - 3.96)	
Judicial District 7 (Natrona)	9.48	(7.60 - 11.77)	2.91	(2.11 - 4.00)	
Judicial District 8	7.86	(5.95 - 10.32)	2.01	(1.36 - 2.96)	
Judicial District 9	9.62	(7.39 - 12.43)	2.65	(1.84 - 3.80)	

NOTE: For Substate Region definitions, see Section D of the report on Substate Estimates from the 2004-2006 National Surveys on Drug Use and Health.

NOTE: Estimates are based on a survey-weighted hierarchical Bayes estimation approach, and the 95 percent prediction (credible) intervals are generated by Markov Chain Monte Carlo techniques.

¹ Needing But Not Receiving Treatment refers to respondents classified as needing treatment for alcohol, but not receiving treatment for an alcohol problem at a specialty facility (i.e., drug and alcohol rehabilitation facilities [inpatient or outpatient], hospitals [inpatient only], and mental health centers).

Needing But Not Receiving Treatment refers to respondents classified as needing treatment for illicit drugs, but not receiving treatment for an illicit drug problem at a specialty facility (i.e., drug and alcohol rehabilitation facilities [inpatient or outpatient], hospitals [inpatient only], and mental health centers). Illicit Drugs include marijuana/hashish, cocaine (including crack), heroin, hallucinogens, inhalants, or prescription-type psychotherapeutics used nonmedically.

Table 51.10 Serious Psychological Distress in Past Year and Having at Least One Major Depressive Episode in Past Year in Wyoming among Persons Aged 18 or Older, by Substate Region: Percentages, Annual Averages Based on 2004, 2005, and 2006 NSDUHs

		sychological Distress n Past Year ¹	Having at Lea Episo	Having at Least One Major Depressive Episode in Past Year ²		
State/Substate Region	Estimate	95% Prediction Interval	Estimate	95% Prediction Interval		
Wyoming	13.32	(11.84 - 14.95)	9.39	(7.90 - 11.11)		
Judicial District 1 (Laramie)	13.91	(11.42 - 16.84)	10.12	(7.73 - 13.15)		
Judicial District 2	15.25	(12.64 - 18.29)	10.36	(8.03 - 13.26)		
Judicial District 3	12.85	(10.51 - 15.62)	9.16	(7.07 - 11.80)		
Judicial District 4	12.12	(9.71 - 15.04)	8.82	(6.41 - 12.02)		
Judicial District 5	11.13	(8.93 - 13.79)	7.90	(5.81 - 10.64)		
Judicial District 6	13.92	(11.33 - 16.99)	8.73	(6.60 - 11.47)		
Judicial District 7 (Natrona)	14.14	(11.62 - 17.10)	9.63	(7.36 - 12.53)		
Judicial District 8	12.68	(10.04 - 15.89)	8.29	(6.11 - 11.15)		
Judicial District 9	12.97	(10.49 - 15.93)	10.21	(7.60 - 13.60)		

NOTE: For Substate Region definitions, see Section D of the report on Substate Estimates from the 2004-2006 National Surveys on Drug Use and Health.

NOTE: Estimates are based on a survey-weighted hierarchical Bayes estimation approach, and the 95 percent prediction (credible) intervals are generated by Markov Chain Monte Carlo techniques.

¹ Serious Psychological Distress (SPD) is defined as having a score of 13 or higher on the K6 scale. Because of questionnaire changes, these estimates are not comparable with estimates from the 2002-2004 substate report. For details, see Section B.7 of the report on *Substate Estimates from the 2004-2006 National Surveys on Drug Use and Health*. Data for SPD are not defined for 12 to 17 year olds; therefore, the estimates reflect only those aged 18 or older.

² Major Depressive Episode (MDE) is defined as in the 4th edition of the *Diagnostic and Statistical Manual of Mental Disorders* (DSM-IV), which specifies a period of at least 2 weeks when a person experienced a depressed mood or loss of interest or pleasure in daily activities and had a majority of specified depression symptoms. There are minor wording differences in the questions in the adult and adolescent MDE modules. Therefore, data from youths aged 12 to 17 were not combined with data from persons aged 18 or older to get an overall estimate (12 or older).

Figure 51.1.1 *Illicit Drug Use in Past Month* among Persons Aged 12 or Older in Wyoming, by Substate Region: Percentages, Annual Averages Based on 2004, 2005, and 2006 NSDUHs

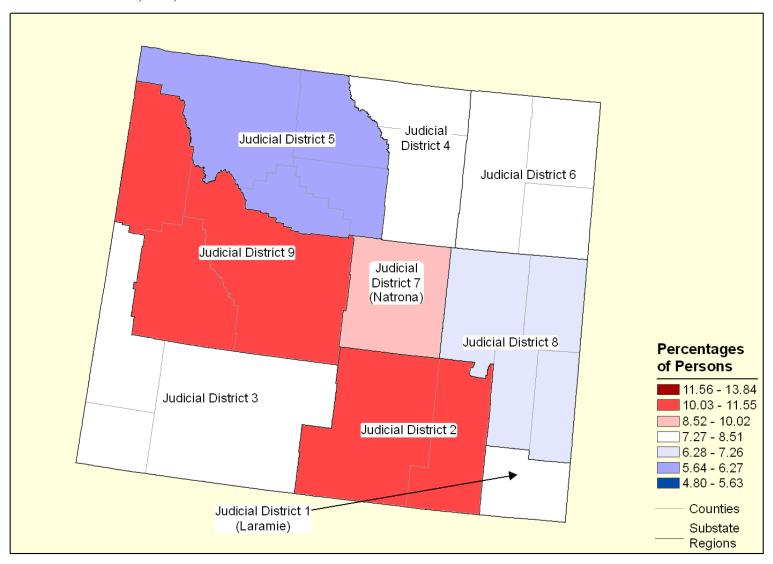


Figure 51.1.2 *Illicit Drug Use Other Than Marijuana in Past Month* among Persons Aged 12 or Older in Wyoming, by Substate Region: Percentages, Annual Averages Based on 2004, 2005, and 2006 NSDUHs

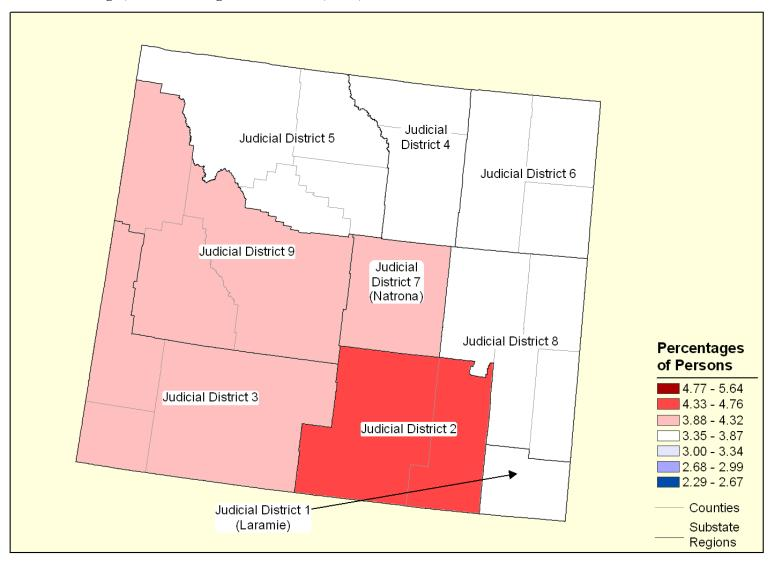


Figure 51.2.1 *Marijuana Use in Past Month* among Persons Aged 12 or Older in Wyoming, by Substate Region: Percentages, Annual Averages Based on 2004, 2005, and 2006 NSDUHs

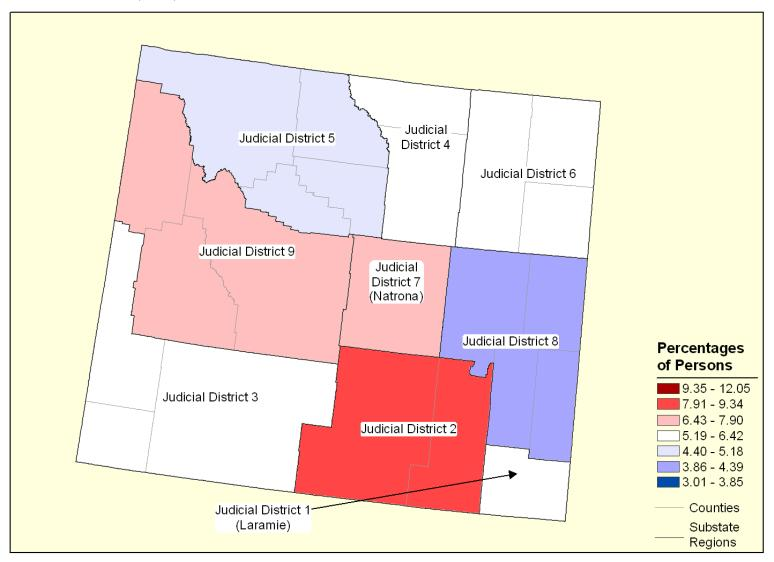


Figure 51.2.2 *First Use of Marijuana* among Persons Aged 12 or Older in Wyoming, by Substate Region: Average Annual Rates Based on 2004, 2005, and 2006 NSDUHs

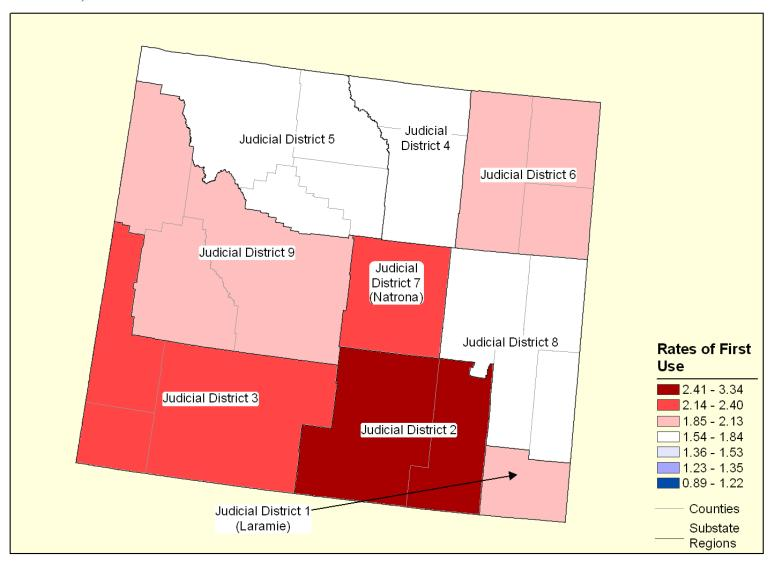


Figure 51.2.3 *Perceptions of Great Risk of Smoking Marijuana Once a Month* among Persons Aged 12 or Older in Wyoming, by Substate Region: Percentages, Annual Averages Based on 2004, 2005, and 2006 NSDUHs

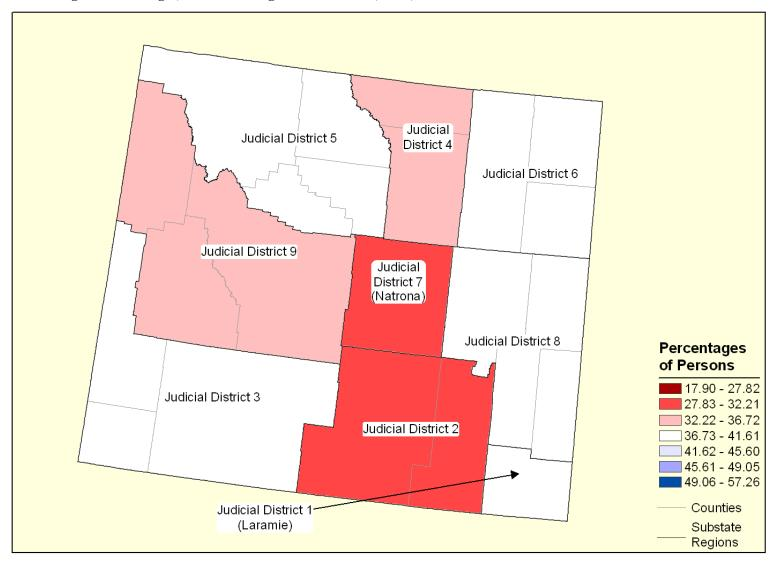


Figure 51.3.1 *Marijuana Use in Past Year* among Persons Aged 12 or Older in Wyoming, by Substate Region: Percentages, Annual Averages Based on 2004, 2005, and 2006 NSDUHs

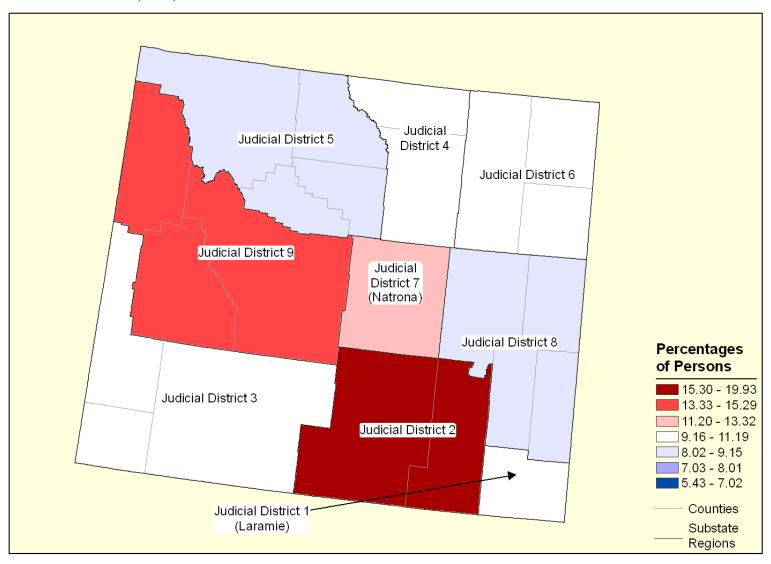


Figure 51.3.2 *Cocaine Use in Past Year* among Persons Aged 12 or Older in Wyoming, by Substate Region: Percentages, Annual Averages Based on 2004, 2005, and 2006 NSDUHs

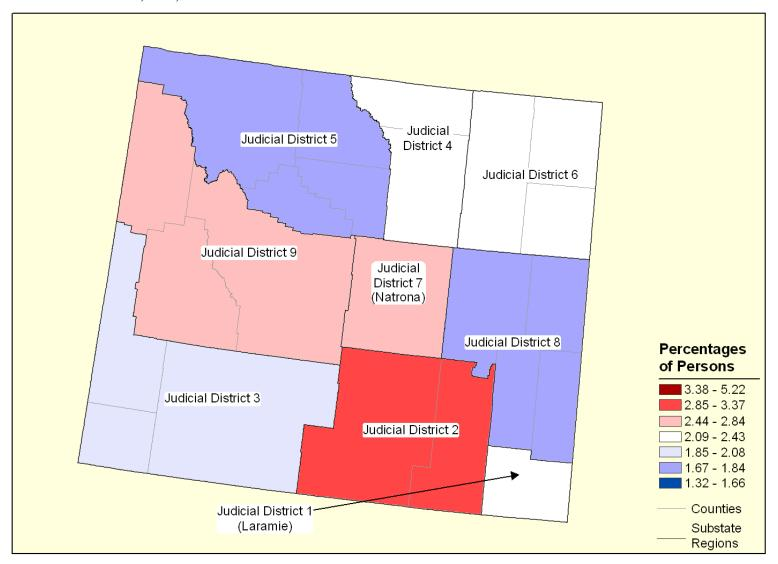


Figure 51.3.3 *Nonmedical Use of Pain Relievers in Past Year* among Persons Aged 12 or Older in Wyoming, by Substate Region: Percentages, Annual Averages Based on 2004, 2005, and 2006 NSDUHs

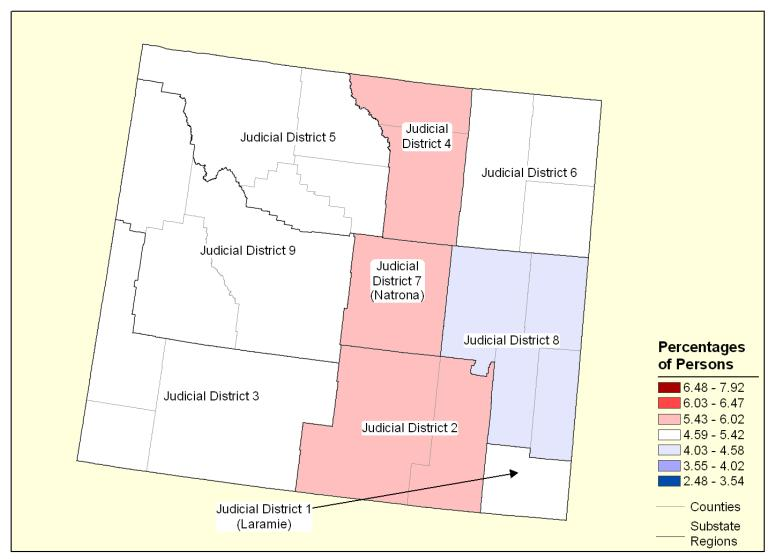


Figure 51.4.1 *Alcohol Use in Past Month* among Persons Aged 12 or Older in Wyoming, by Substate Region: Percentages, Annual Averages Based on 2004, 2005, and 2006 NSDUHs

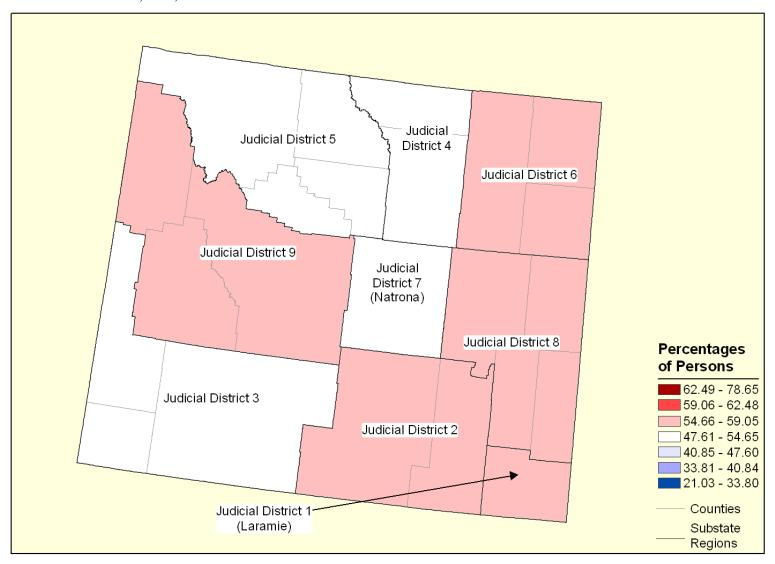


Figure 51.4.2 *Binge Alcohol Use in Past Month* among Persons Aged 12 or Older in Wyoming, by Substate Region: Percentages, Annual Averages Based on 2004, 2005, and 2006 NSDUHs

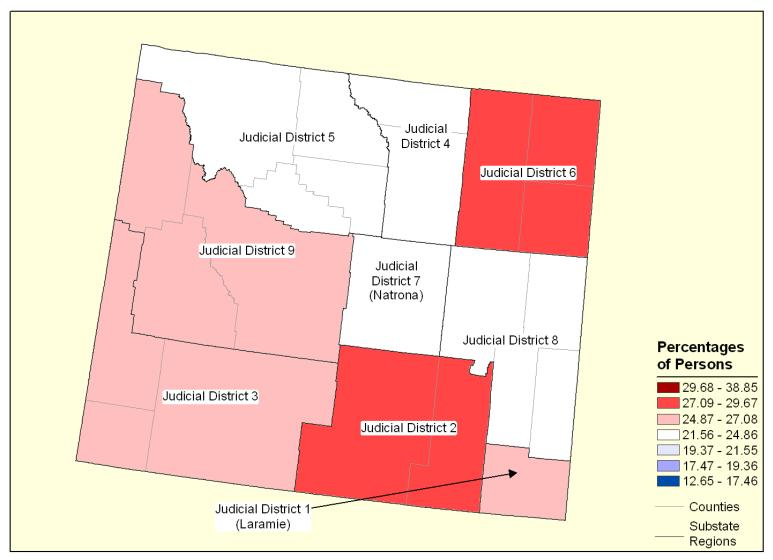


Figure 51.4.3 *Perceptions of Great Risk of Having Five or More Drinks of an Alcoholic Beverage Once or Twice a Week* among Persons Aged 12 or Older in Wyoming, by Substate Region: Percentages, Annual Averages Based on 2004, 2005, and 2006 NSDUHs

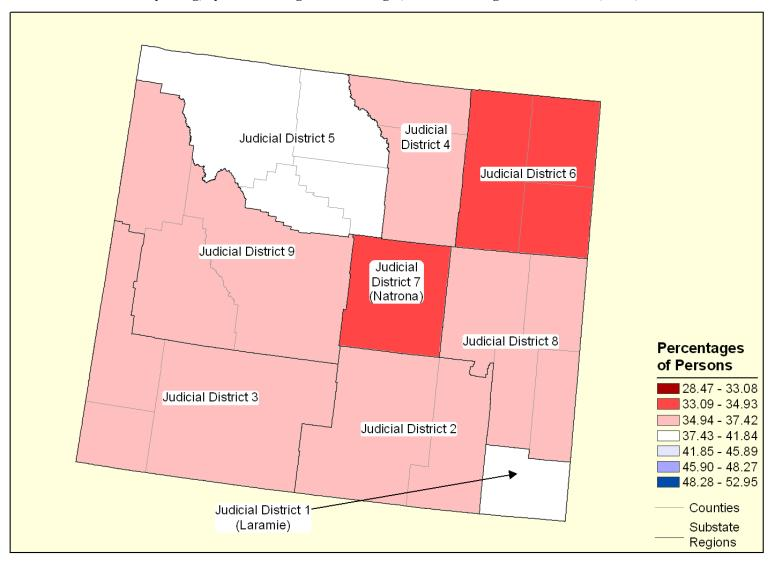


Figure 51.5.1 Alcohol Use in Past Month among Persons Aged 12 to 20 in Wyoming, by Substate Region: Percentages, Annual Averages Based on 2004, 2005, and 2006 NSDUHs

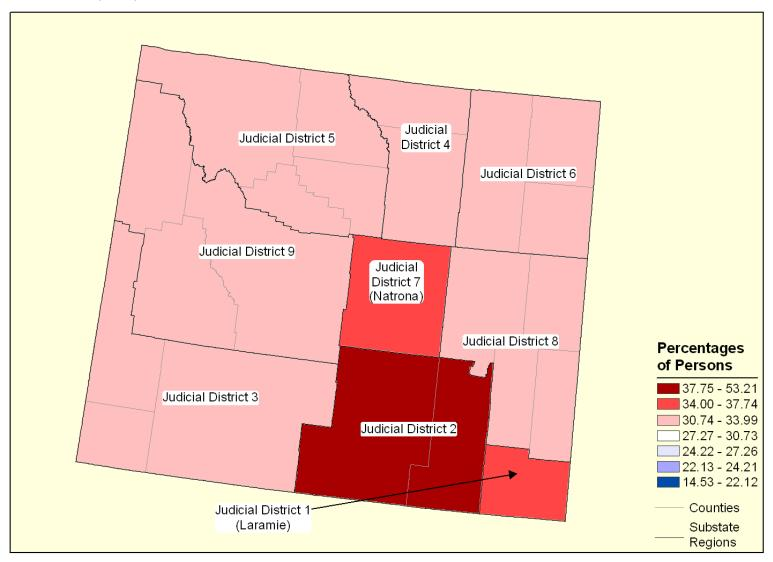


Figure 51.5.2 *Binge Alcohol Use in Past Month among Persons Aged 12 to 20* in Wyoming, by Substate Region: Percentages, Annual Averages Based on 2004, 2005, and 2006 NSDUHs

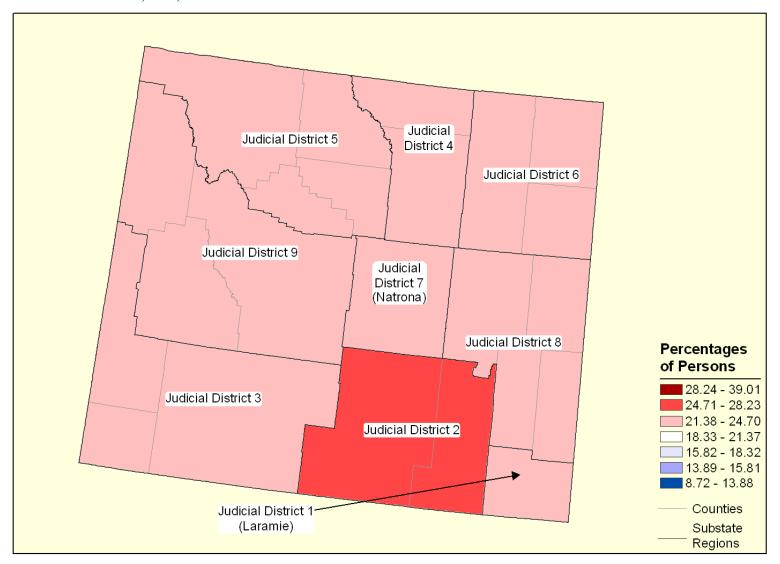


Figure 51.6.1 *Cigarette Use in Past Month* among Persons Aged 12 or Older in Wyoming, by Substate Region: Percentages, Annual Averages Based on 2004, 2005, and 2006 NSDUHs

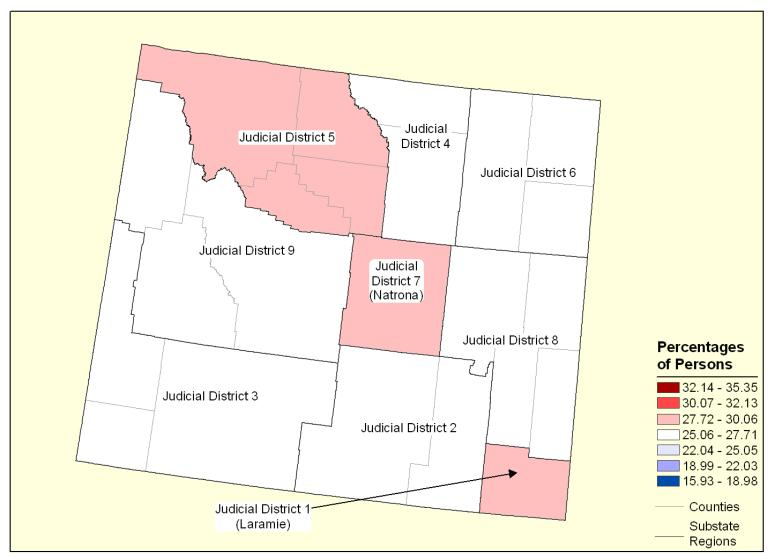


Figure 51.6.2 *Tobacco Product Use in Past Month* among Persons Aged 12 or Older in Wyoming, by Substate Region: Percentages, Annual Averages Based on 2004, 2005, and 2006 NSDUHs

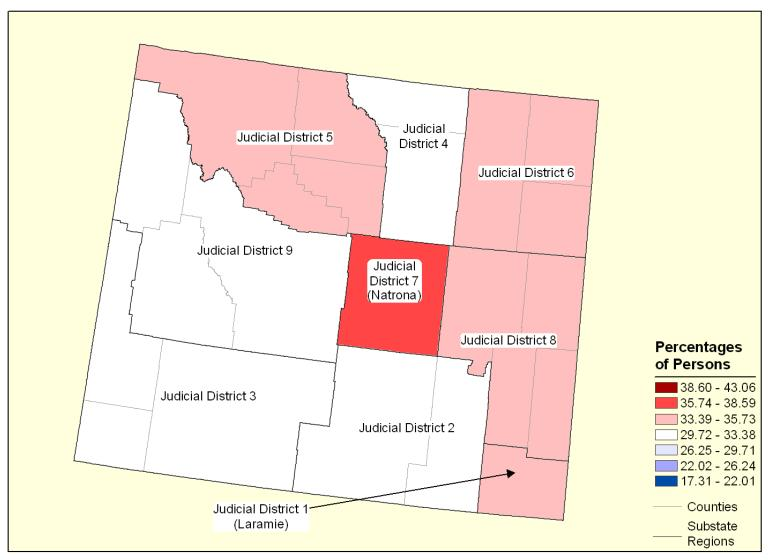


Figure 51.6.3 *Perceptions of Great Risk of Smoking One or More Packs of Cigarettes Per Day* among Persons Aged 12 or Older in Wyoming, by Substate Region: Percentages, Annual Averages Based on 2004, 2005, and 2006 NSDUHs

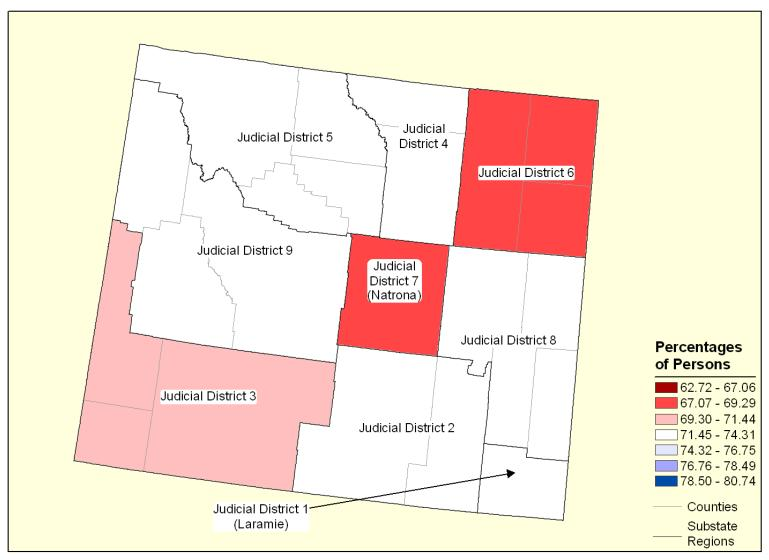


Figure 51.7.1 *Alcohol Dependence in Past Year* among Persons Aged 12 or Older in Wyoming, by Substate Region: Percentages, Annual Averages Based on 2004, 2005, and 2006 NSDUHs

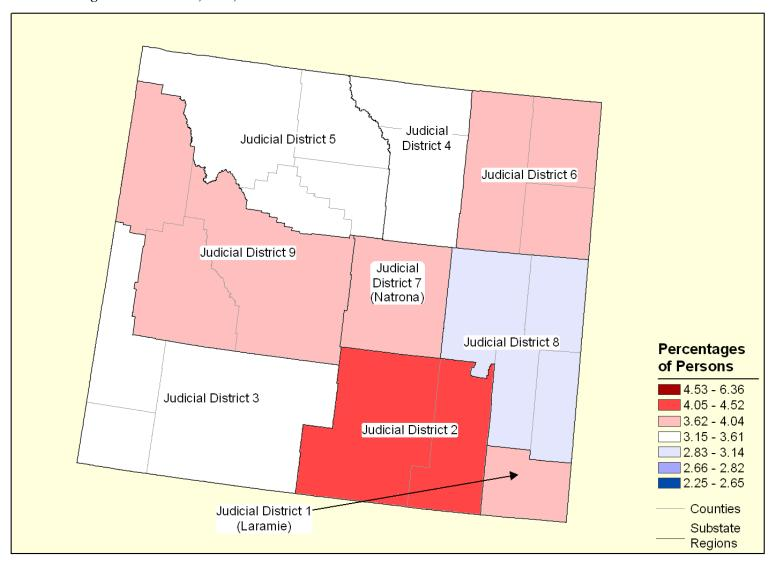


Figure 51.7.2 *Illicit Drug Dependence in Past Year* among Persons Aged 12 or Older in Wyoming, by Substate Region: Percentages, Annual Averages Based on 2004, 2005, and 2006 NSDUHs

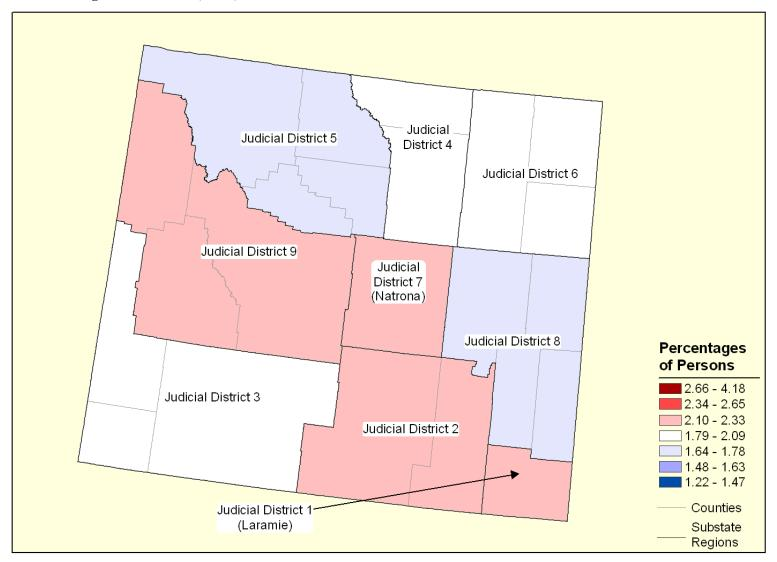


Figure 51.8.1 *Alcohol Dependence or Abuse in Past Year* among Persons Aged 12 or Older in Wyoming, by Substate Region: Percentages, Annual Averages Based on 2004, 2005, and 2006 NSDUHs

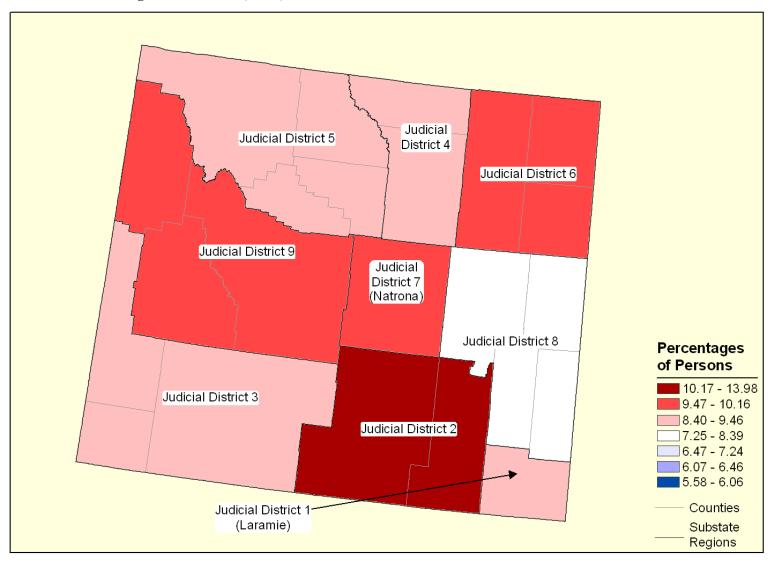


Figure 51.8.2 *Illicit Drug Dependence or Abuse in Past Year* among Persons Aged 12 or Older in Wyoming, by Substate Region: Percentages, Annual Averages Based on 2004, 2005, and 2006 NSDUHs

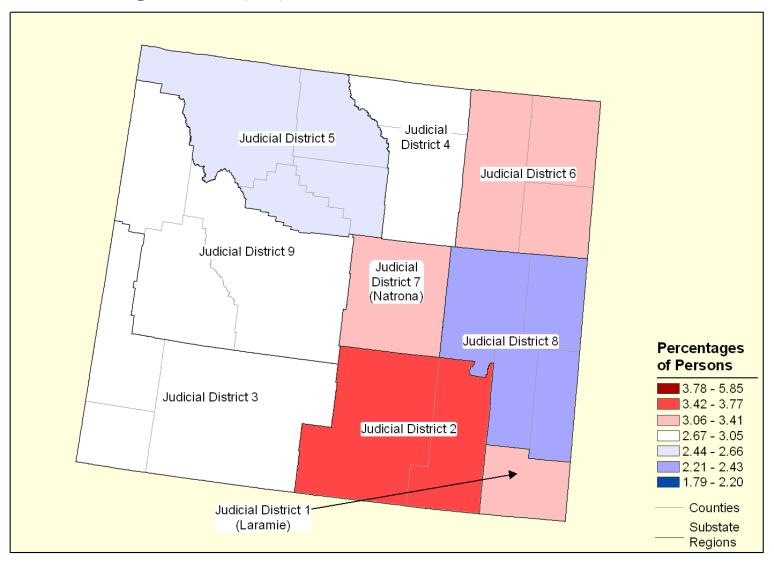


Figure 51.8.3 Dependence on or Abuse of Illicit Drugs or Alcohol in Past Year among Persons Aged 12 or Older in Wyoming, by Substate Region: Percentages, Annual Averages Based on 2004, 2005, and 2006 NSDUHs

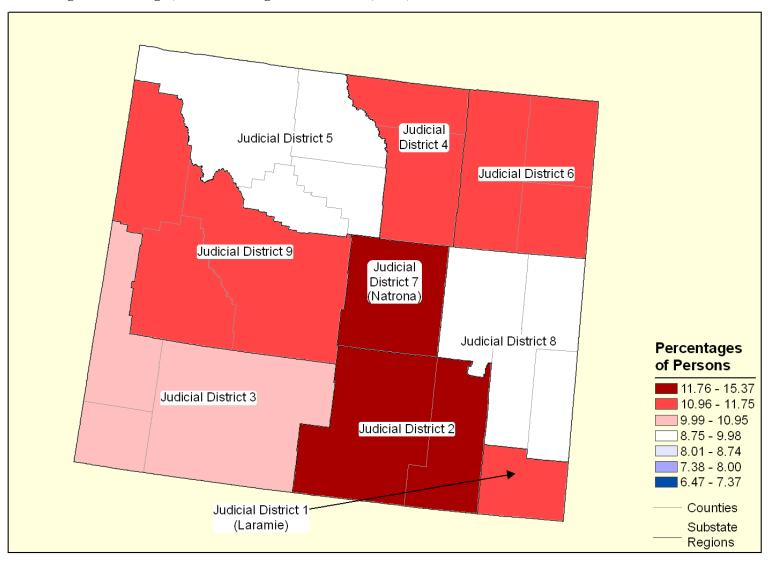


Figure 51.9.1 Needing But Not Receiving Treatment for Alcohol Use in Past Year among Persons Aged 12 or Older in Wyoming, by Substate Region: Percentages, Annual Averages Based on 2004, 2005, and 2006 NSDUHs

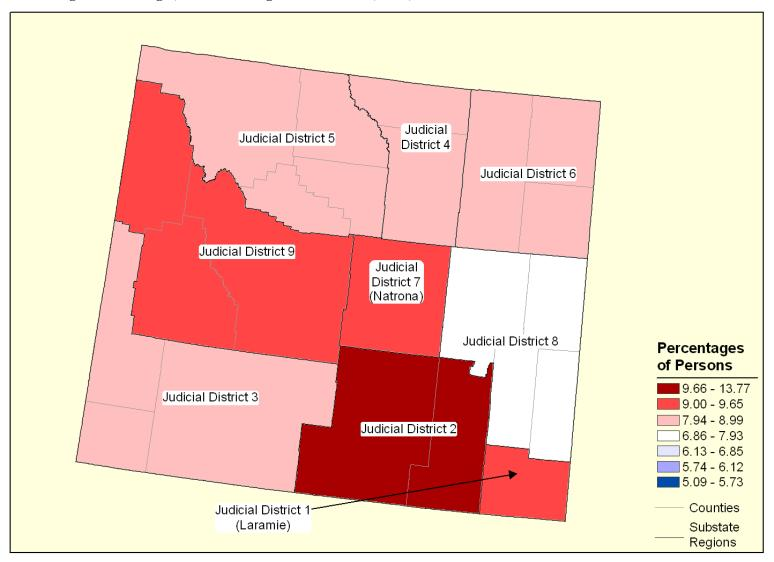


Figure 51.9.2 *Needing But Not Receiving Treatment for Illicit Drug Use in Past Year* among Persons Aged 12 or Older in Wyoming, by Substate Region: Percentages, Annual Averages Based on 2004, 2005, and 2006 NSDUHs

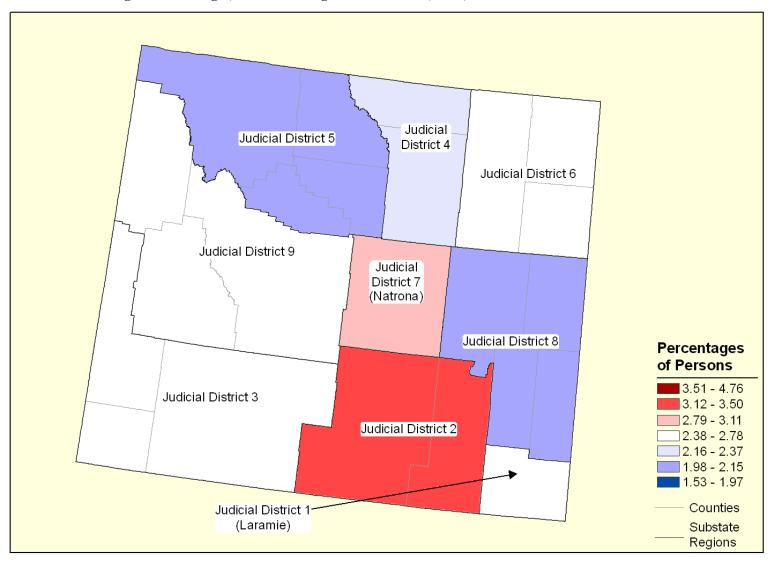


Figure 51.10.1 Serious Psychological Distress in Past Year among Persons Aged 18 or Older in Wyoming, by Substate Region: Percentages, Annual Averages Based on 2004, 2005, and 2006 NSDUHs

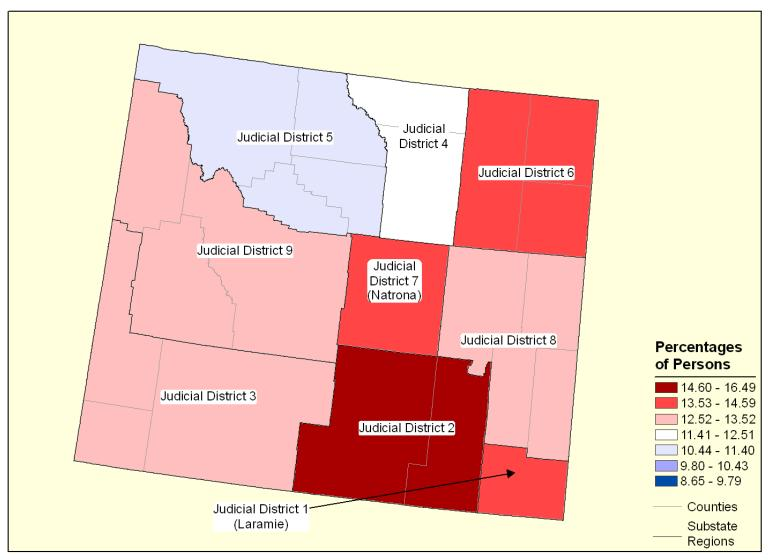


Figure 51.10.2 *Having at Least One Major Depressive Episode in Past Year* among Persons Aged 18 or Older in Wyoming, by Substate Region: Percentages, Annual Averages Based on 2004, 2005, and 2006 NSDUHs

