<u>TESTIMONY</u> <u>OF</u> <u>SENATOR BOB GRAHAM</u> <u>AND</u> <u>THE HONORABLE WILLIAM REILLY</u>

BEFORE THE COMMITTEE ON NATURAL RESOURCES UNITED STATES HOUSE OF REPRESENTATIVES

JANUARY 26, 2011

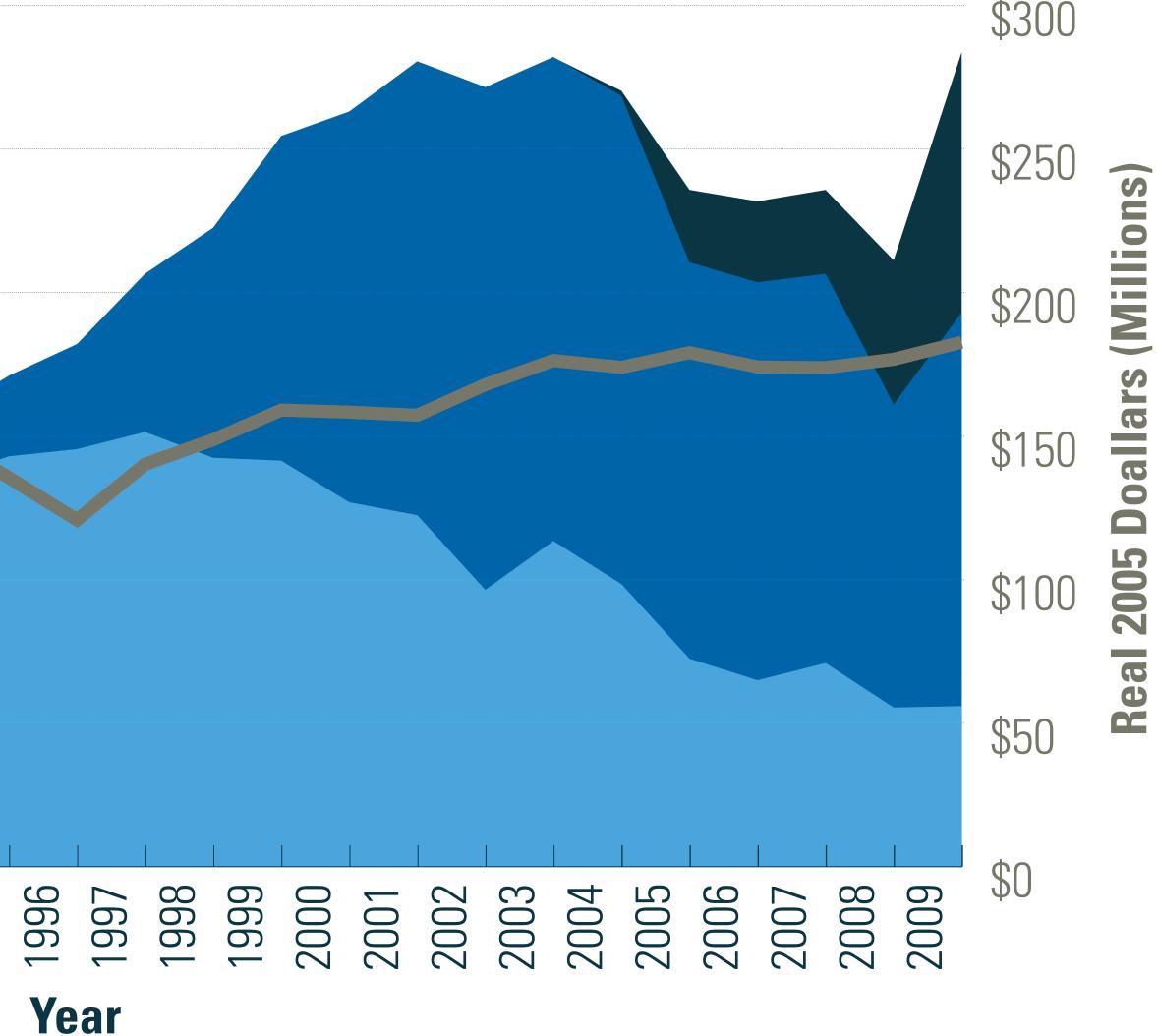
ATTACHMENTS

Examples of Decisions That Increased Risk At Macondo While Potentially Saving Time

Decision	Was There A Less Risky Alternative Available?	Less Time Than Alternative?	Decision-maker
Not waiting for more centralizers of preferred design	Yes	Saved Time	BP on shore
Not waiting for foam stability test results and/or redesigning slurry	Yes	Saved Time	Halliburton (and perhaps BP) on shore
Not running cement evaluation log	Yes	Saved Time	BP on shore
Using spacer made from combined lost circulation materials to avoid disposal issues	Yes	Saved Time	BP on shore
Displacing mud from riser before setting surface cement plug	Yes	Unclear	BP on shore
Setting surface cement plug 3000 feet below mud line in seawater	Yes	Unclear	BP on shore (approved by MMS)
Not installing additional physical barriers during temporary abandonment procedure	Yes	Saved Time	BP on shore
Not performing further well integrity diagnostics in light of troubling and unexplained negative pressure test results	Yes	Saved Time	BP (and perhaps Transocean) on rig
Bypassing pits and conducting other simultaneous operations during displacement	Yes	Saved Time	Transocean (and perhaps BP) on rig

MMS Budget and Gulf of Mexico Crude Oil Production, 1984-2009 600 \$300 250 \$250 (Millions) rrels of Oil (Millions) Mexico boomed. 200 \$200 allars 150 \$150 \$100 100 Ba 200 administration. σ B 50 \$50 Regulation, and Enforcement, \$0 1999 1999 1995 1995 1998 1998 1998 1998 985 986 988 984 987

- Ultra-Deep (5,000+ ft)
- Deep (1,000–4,999 ft)
- Shallow (0–999 ft)
- OEMM Enacted Budget

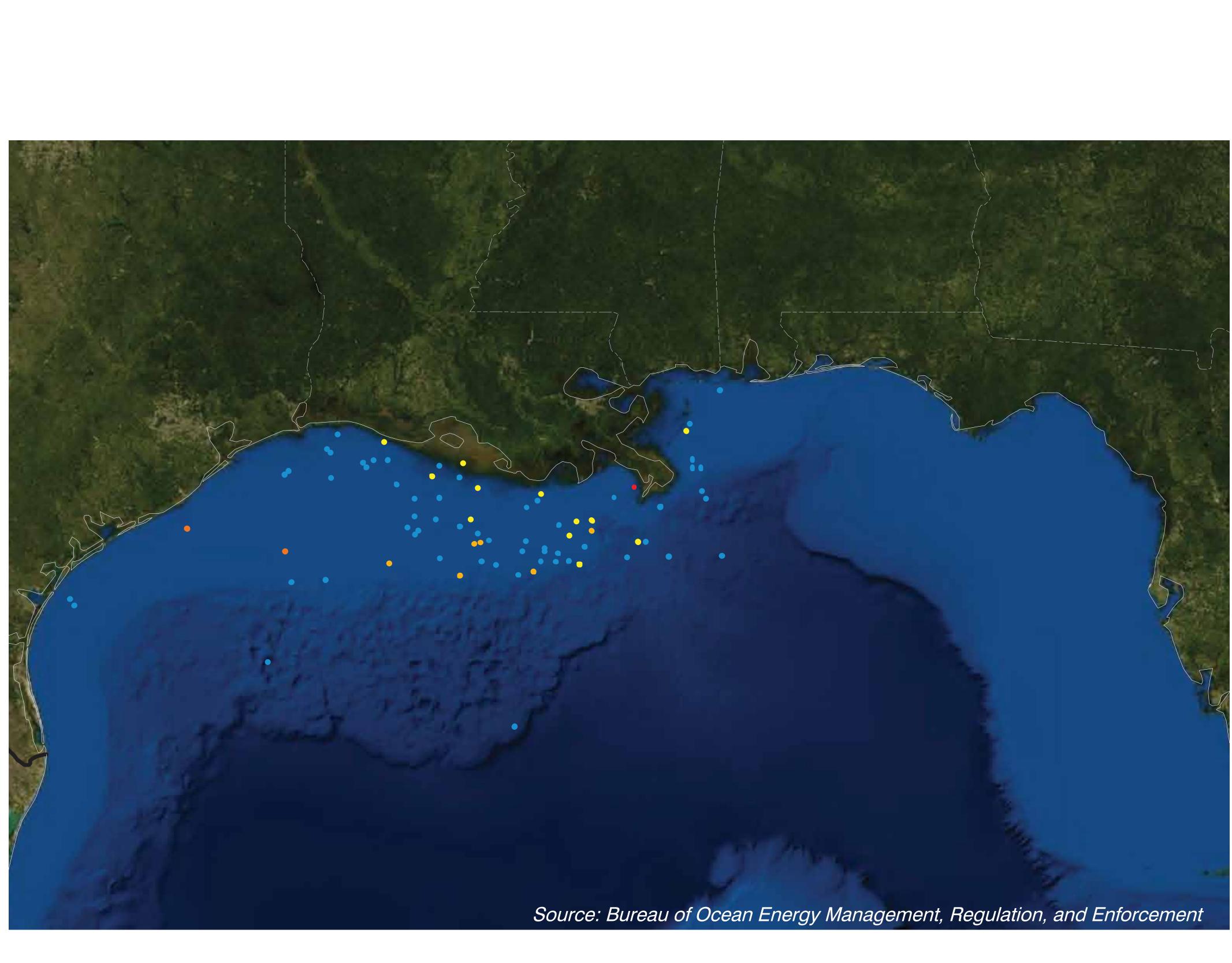


In the last twenty years, MMS's leasing, environmental, and regulatory budget decreased or remained static while deepwater oil production in the Gulf of

Note: OEMM (Office of Energy and Minerals Management) has responsibility for renewable energy, leasing and environmental, resource evaluation, regulatory, and information management programs. It does not include revenue management or general

Sources: "Budget Division: Congressional Budget Justifications," Bureau of Ocean Energy Management,

http://www.boemre.gov/adm/budget.html; Minerals Management Service, Deepwater Gulf of Mexico 2009: Interim Report of 2008 Highlights, (May 2009), 71-72, http://www.gomr.boemre.gov/PDFs/2009/2009-016.pd f; U.S. Energy Information Administration, This Week in Petroleum: Production, Proved Reserves and Drilling in the Ultra-Deepwater Gulf of Mexico, (May 26, 2010), http://www.eia.gov/oog/info/twip/twiparch/100526/t wipprint.html.



Loss of Well Control Accidents

Loss of Well Control Accidents and Resulting Consequences

- Loss of Well Control
- Panel Investigation
- Fire or Explosion
- Fatalities
- Fire or Explosion with Fatalities or Injuries

Between 1996 and 2009, in the U.S. Gulf of Mexico, there were 79 reported loss of well control accidents—when hydrocarbons flowed uncontrolled either underground or at the surface.

The regulator considers the following three factors when determining whether or not an accident will undergo a panel investigation: the actual and potential severity of the incident; the complexity of the incident; and, the probability of similar incidents occurring.

Loss of Well Control Accidents & Consequences		Date	Company	Consequence Code	
Date	Company	Consequence Code	09/07/02	El Paso Production Oil & Gas Company	
01/24/96	Oryx Energy Company		10/03/02	Murphy Exploration & Production Co.	
11/10/96	Norcen Explorer, Inc.		11/14/02	BP Exploration & Production Inc.	
11/27/96	Tana Oil and Gas Corporation		12/06/02	Kerr McGee Corporation	
12/03/96	Amoco Production Company		03/08/03	Anadarko E&P Company	
01/10/97	BHP Petroleum, Inc.		04/12/03	Helis Oil & Gas Corporation	
03/04/97	Shell Offshore, Inc.		04/22/03	ChevronTexaco Corporation	
04/01/97	American Exploration Company		09/02/03	Manti Operating Company	
05/31/97	Houston Exploration Company		12/04/03	Walter Oil & Gas Corporation	
10/20/97	Freeport–McMoRan Resource Partners		02/09/04	Energy Partners, Ltd.	
01/06/98	Hall-Houston Oil Company		02/17/04	Orca Energy (Dunhill), L.P.	
01/16/98	Chevron U.S.A., Inc.		02/22/04	ATP Oil & Gas Corporation	
04/30/98	Vastar Resources Inc.		10/21/04	Amerada Hess Corporation	
07/08/98	Newfield Exploration Company		03/08/05	Hunt Oil Company	
11/22/98	Ocean Energy Inc.		05/28/05	W & T Offshore, Inc.	
12/09/98	Petrobras America Inc.		11/30/05	W & T Offshore, Inc.	
02/10/99	Union Pacific Resources Company		12/01/05	Chevron USA.	
08/11/99	Freeport McMoran Sulphur Inc.		02/20/06	Forest Oil Corporation	
09/09/99	Newfield Exploration Company		11/18/06	Dominion Exploration & Production, Inc.	
12/02/99	Apache Corporation		01/23/07	Fairways Offshore Exploration, Inc.	
12/05/99	Freeport McMoran Sulphur LLC		03/16/07	East Cameron Partners, LP	
01/02/00	Callon Petroleum Operating Company		06/24/07	Stone Energy Corporation	
01/05/00	Apache Corporation		08/22/07	Apache Corporation	
01/12/00	Murphy Exploration & Production Company		09/07/07	Eni US Operating Co. Inc.	
02/28/00	Murphy Exploration and Production Company		11/20/07	BP Corporation North America Inc.	
03/22/00	Forcenergy Inc.		12/03/07	Rooster Petroleum, LLC	
04/07/00	Union Oil Company of California		02/14/08	Apache Corporation	
08/15/00	Houston Exploration Company		04/23/08	Apache Corporation	
11/18/00	Houston Exploration Company		04/26/08	LLOG Exploration Offshore, Inc.	
03/01/01	Forest Oil Corporation		05/06/08	Mariner Energy, Inc.	
04/02/01	Newfield Exploration Company		08/19/08	Energy Resource Technology GOM, Inc.	
04/04/01	Matrix Oil & Gas, Inc.		10/31/08	Chevron U.S.A. Inc.	
05/10/01	Devon Energy Production Company		11/01/08	Union Oil Company of California	
05/24/01	BHP Petroleum (Americas) Inc.		12/20/08	El Paso E&P Company, L.P.	
07/06/01	Tri-Union Development Corporation		04/19/09	LLOG Exploration Offshore, Inc.	
07/13/01	William G. Helis Company		04/23/09	Stone Energy Corporation	
10/24/01	Argo, L.L.C.		05/27/09	Stone Energy Corporation	
11/21/01	BP Amoco Corporation		08/26/09	Stone Energy Corporation	
01/12/02	BP Amoco Corporation BP Amoco Corporation		12/22/09	Not Listed	
08/08/02	BP Exploration & Oil Inc		12/29/09	Murphy Exploration & Production Company	

KEY:

Loss of Well Control

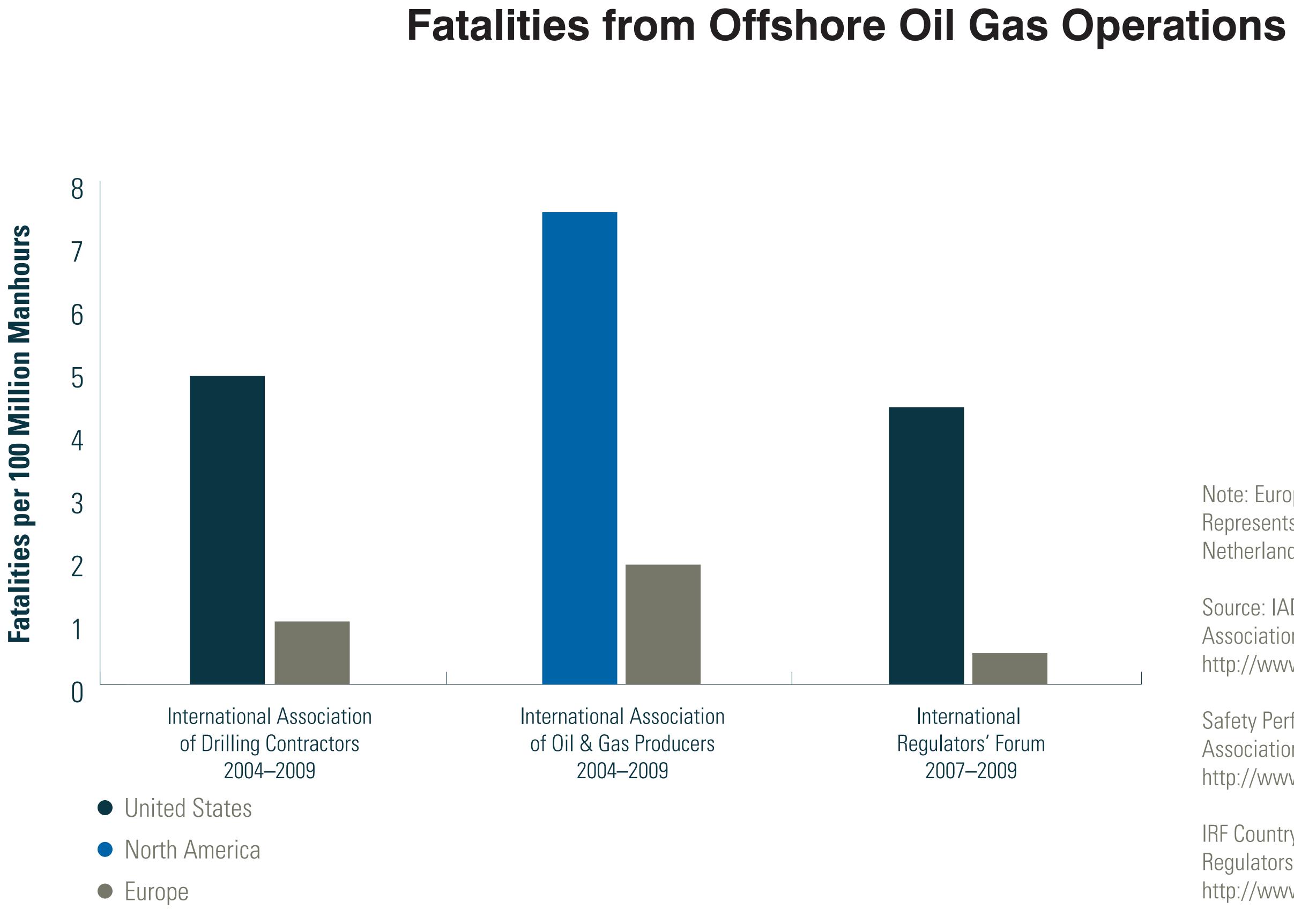
Loss of Well Control Accidents

Panel Investigation

Fire or Explosion

Fatalities

Fire or Explosion with Fatalities or Injuries



Note: Europe for the International Regulators' Forum Data Represents the United Kingdom, Norway, and the Netherlands

Source: IADC Incident Statistics Program, International Association of Drilling Contractors, http://www.iadc.org/asp.htm;

Safety Performance Indicators, International Association of Oil & Gas Producers, http://www.ogp.org.uk/;

IRF Country Performance Measures, International Regulators' Forum, http://www.irfoffshoresafety.com/country/performance/.