1999 Adult Program Findings



Albuquerque, New Mexico

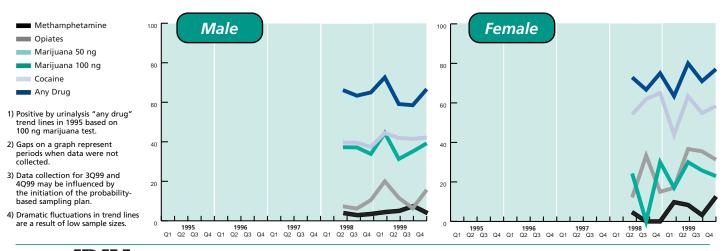
*	CATCHMENT ARE BERNALILLO	ALILLO COUNTY		Age of Booked Arrestees (%)					of Booke	d Arrestee	s (%)
		Sample Size	15-20	21-25	26-30	31-35	36+	Black	White	Hispanic	Other
	Males	529	13.2	19.5	17.4	18.8	31.1	8.1	22.7	58.6	10.6
	Females	180	5.6	18.0	20.2	18.5	37.6	10.8	25.6	55.1	8.5

Percent Positive for Drugs, by Sex, Age, and Race

MALE FEMALE		Percent Positive					Percent I	Positive by	y Age		Percent Positive by Race			
	0	20	40	60	1 80 100	15-20	21-25	26-30	31-35	36+	Black	White	Hispanic	Other
ANY DRUG					63.9 73.9	69.1 80.0	65.3 71.9	64.4 72.2	61.9 84.8	60.9 71.6	83.3 89.5	61.9 66.7	67.1 80.4	34.5 46.7
COCAINE					42.5 56.1	48.5 60.0	36.6 43.8	42.2 61.1	45.4 78.8	41.0 49.3	61.9 78.9	33.9 51.1	47.0 60.8	18.2 26.7
MARIJUANA					36.9 24.4	47.1 30.0	46.5 21.9	42.2 27.8	30.9 24.2	27.3 23.9	61.9 36.8	31.4 13.3	38.8 25.8	16.4 33.3
OPIATES					13.6 30.6	0.0 40.0	6.9 31.3	10.0 16.7	18.6 27.3	21.1 38.8	14.3 21.1	10.2 20.0	16.1 42.3	1.8 6.7
METHAM- PHETAMINE					5.1 8.9	2.9 10.0	1.0 15.6	11.1 8.3	5.2 6.1	5.0 7.5	0.0 0.0	9.3 11.1	4.9 11.3	1.8 0.0
РСР	1				0.0 0.0	0.0 0.0	0.0 0.0	0.0 0.0	0.0 0.0	0.0 0.0	0.0 0.0	0.0 0.0	0.0 0.0	0.0 0.0
MULTIPLE DRUGS					28.5 38.9	29.4 50.0	22.8 37.5	35.6 30.6	32.0 45.5	24.8 40.3	50.0 42.1	17.8 24.4	33.2 50.5	3.6 13.3
				al Males al Females	(N) (N)	68 10	101 32	90 36	97 33	161 67	42 19	118 45	304 97	55 15

Percent Positive for Drugs, by Offense Category

	N b	y Sex	Сос	aine	Mari	juana	Metham	phetamine	Р	СР	Any	Drug
Offense	М	F	М	F	М	F	М	F	М	F	М	F
VIOLENT OFFENSE	109	22	40.4	22.7	36.7	27.3	4.6	0.0	0.0	0.0	58.7	50.0
Robbery	4	4	50.0	50.0	50.0	0.0	0.0	0.0	0.0	0.0	50.0	75.0
Assault	94	17	40.4	17.6	37.2	29.4	3.2	0.0	0.0	0.0	58.5	47.1
Weapons	3	2	33.3	0.0	33.3	0.0	66.7	0.0	0.0	0.0	66.7	0.0
Other Violent	20	1	25.0	100.0	20.0	100.0	0.0	0.0	0.0	0.0	40.0	100.0
PROPERTY OFFENSE	133	41	53.4	75.6	42.9	29.3	2.3	12.2	0.0	0.0	72.2	85.4
Larceny/Theft	56	23	55.4	73.9	42.9	34.8	1.8	13.0	0.0	0.0	75.0	82.6
Burglary	21	1	57.1	0.0	33.3	0.0	0.0	0.0	0.0	0.0	81.0	0.0
Stolen Vehicle	24	5	62.5	100.0	66.7	60.0	12.5	0.0	0.0	0.0	83.3	100.0
Other Property	49	14	51.0	78.6	32.7	7.1	0.0	14.3	0.0	0.0	65.3	92.9
DRUG OFFENSE	72	43	54.2	88.4	38.9	34.9	5.6	7.0	0.0	0.0	77.8	93.0
Drug Sales	12	18	58.3	83.3	25.0	27.8	0.0	11.1	0.0	0.0	75.0	88.9
Drug Possession	61	26	54.1	92.3	41.0	38.5	6.6	3.8	0.0	0.0	78.7	96.2
PROSTITUTION	2	7	0.0	100.0	100.0	0.0	0.0	0.0	0.0	0.0	100.0	100.0
OTHER OFFENSE	404	136	41.1	52.9	35.1	22.8	5.9	10.3	0.0	0.0	62.6	73.5





Educa of Booked A		,	Current Housing of Booked Ar			Current Primary Source of Income of Booked Arrestees (%)				
Highest Grade Completed	Males	Females	Type of Place in Prior 30 Days	Males	Females	Primary Source in Prior 30 Days	Males	Females		
6th Grade or Less	4.0	3.9	Public Housing	3.8	2.8	Welfare, Social Security	4.4	19.7		
7th to 9th Grade	14.3	15.0	House or Apartment	82.4	82.8	Full / Part-Time Employment	71.2	33.7		
10th to 12th Grade	65.0	61.7	Shelter	1.1	2.8	Other Legal	9.2	14.6		
Above 12th Grade	16.7	19.4	Incarceration Facility	3.0	1.7	Illegal or None	15.3	32.0		
			Treatment Facility	1.1	0.0					
			No Fixed Residence	6.8	7.2					
			Other	1.7	2.8					

Self-Reported Drug Information

Age at First U	se (for	those admi	tting u	ise)	Received Prior T	(%)	Ever Injected Drugs Illegally (%)				
	N N	Males Mean Age	Fe N	males Mean Age		Males	Females		Males	Females	
Alcohol	520	13.3	172	14.4	Alcohol	29.0	22.1	Cocaine	38.5	55.6	
Crack	277	25.3	122	26.6	Crack	20.2	18.9	Heroin	82.8	88.6	
Cocaine	330	19.8	108	21.0	Cocaine	14.5	8.3	Methamphetamine	39.9	45.6	
Marijuana	447	13.7	145	14.3	Marijuana	9.8	3.4				
Opiates	186	22.2	88	21.9	Opiates	26.3	38.6				
Methamphetamine	178	20.7	68	21.0	Methamphetamine	10.7	10.3				
PCP	91	19.3	22	16.6							

MALE FEMALE	Percent Reporting L	Jse	Percent Reporting Use by Age					Notes			
	0	20	I 40	60	All Ages	15-20	21-25	26-30	31-35	36+	
CRACK					27.9 51.1	26.9 60.0	20.8 43.8	27.8 58.3	32.0 63.6	29.4 44.8	Site Director: Paul Guerin Phone: 505-277-6894
COCAINE					18.9 19.1	17.6 20.0	20.8 15.6	18.0 11.1	11.5 37.5	22.0 16.7	Male Arrestee Target Sample per Quarter: 168
CRACK & COCAINE					10.8 16.2	10.3 10.0	6.9 15.6	12.4 8.3	7.3 34.4	14.3 13.4	1999 County Census: 523,472
MARIJUANA & COCAINE					11.9 11.1	13.2 20.0	16.8 9.4	12.2 11.1	7.2 21.2	10.6 6.0	
OPIATES & COCAINE					7.2 11.8	8.8 10.0	3.0 15.6	6.7 8.3	3.1 18.8	11.2 9.1	Census Source: Population Estimates Program, Population
ANY 2 OR MORE DRUGS					36.5 50.3	36.4 60.0	31.7 46.9	36.7 50.0	37.5 63.6	37.2 45.5	Division, U.S. Bureau of the Censu Washington, D.C. March 9, 2000

	Number the Past	of Days L 30 Days	Ised		Mean Num ii	ber of Times n the Past 1.		l Arreste	ed
	-	y Sex Females		# Days Females			/ Sex Females		# Arrests Females
CRACK	147	92	15.0	15.3	COCAINE	223	99	1.7	1.3
COCAINE	99	34	5.5	8.8	MARIJUANA	193	44	1.6	0.8
MARIJUANA	252	71	14.0	10.3	OPIATES	70	53	1.1	1.5
OPIATES	82	59	17.9	21.9					
METHAMPHETAMINE	39	17	8.5	12.1					

Anchorage, Alaska

	catchment a ANCHORAC	rea: Ge borough		Age of Bo	ooked Arr	estees (%)	Race of Booked Arrestees (%)					
1 tom		Sample Size	15-20	21-25	26-30	31-35	36+	Black	White	Hispanic	Other		
y s	Males	563	9.1	16.9	15.5	17.2	41.4	16.4	51.2	4.1	28.3		
۵,	Females	155	12.3	18.2	14.3	18.2	37.0	11.0	45.2	0.6	43.2		

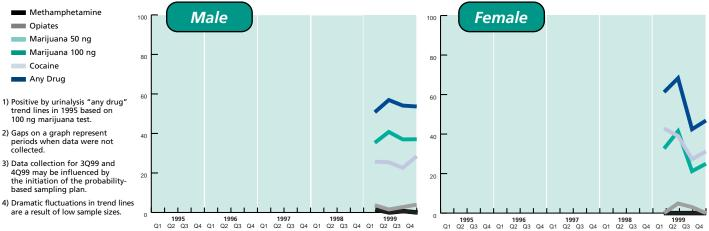
Percent Positive for Drugs, by Sex, Age, and Race

MALE FEMALE		Percent Positive					Percent F	Positive by	y Age		Per	cent Posi	tive by Rad	:e
	0	1 20	4 0	I 60	80 100	15-20	21-25	26-30	31-35	36+	Black	White	Hispanic	Other
ANY DRUG				-	53.8 56.1	66.7 52.6	57.9 60.7	55.2 40.9	56.7 71.4	47.6 52.6	67.4 82.4	57.3 58.6	52.2 100.0	39.6 46.3
COCAINE			-		25.6 36.1	13.7 21.1	18.9 21.4	27.6 31.8	35.1 53.6	26.2 40.4	45.7 64.7	27.1 47.1	13.0 0.0	13.2 17.9
MARIJUANA					37.5 31.0	60.8 36.8	55.8 50.0	42.5 13.6	27.8 39.3	27.0 21.1	35.9 29.4	39.6 27.1	47.8 100.0	32.7 34.3
OPIATES					3.0 1.9	0.0 5.3	3.2 0.0	0.0 0.0	5.2 0.0	3.9 3.5	1.1 0.0	4.2 1.4	8.7 0.0	1.3 3.0
METHAM- PHETAMINE	1				0.5 0.0	0.0 0.0	1.1 0.0	0.0 0.0	1.0 0.0	0.4 0.0	0.0 0.0	1.0 0.0	0.0 0.0	0.0 0.0
РСР	1				0.0 0.0	0.0 0.0								
MULTIPLE DRUGS					12.1 12.9	7.8 10.5	18.9 10.7	14.9 4.5	10.3 21.4	9.9 12.3	15.2 11.8	13.5 17.1	13.0 0.0	7.5 9.0
				l Males I Females	(N) ; (N)	51 19	95 28	87 22	97 28	233 57	92 17	288 70	23 1	159 67

Percent Positive for Drugs, by Offense Category

	N b	y Sex	Сос	aine	Marij	uana	Methamp	ohetamine	P	СР	Any	Drug
Offense	М	F	М	F	М	F	М	F	М	F	М	F
VIOLENT OFFENSE	152	35	20.4	28.6	31.6	17.1	0.7	0.0	0.0	0.0	46.1	37.1
Robbery	7	3	14.3	100.0	28.6	0.0	0.0	0.0	0.0	0.0	42.9	100.0
Assault	126	29	20.6	24.1	34.1	20.7	0.0	0.0	0.0	0.0	46.8	34.5
Weapons	12	1	25.0	100.0	58.3	0.0	8.3	0.0	0.0	0.0	66.7	100.0
Other Violent	17	4	23.5	25.0	5.9	0.0	0.0	0.0	0.0	0.0	29.4	25.0
PROPERTY OFFENSE	106	31	30.2	45.2	38.7	25.8	0.0	0.0	0.0	0.0	57.5	61.3
Larceny/Theft	46	23	43.5	47.8	41.3	30.4	0.0	0.0	0.0	0.0	67.4	65.2
Burglary	11	0	36.4	-	45.5	-	0.0	-	0.0	-	54.5	-
Stolen Vehicle	10	2	20.0	100.0	60.0	0.0	0.0	0.0	0.0	0.0	80.0	100.0
Other Property	53	10	22.6	40.0	32.1	10.0	0.0	0.0	0.0	0.0	47.2	50.0
DRUG OFFENSE	16	6	50.0	33.3	62.5	50.0	6.3	0.0	0.0	0.0	87.5	50.0
Drug Sales	1	0	0.0	-	100.0	-	0.0	-	0.0	-	100.0	-
Drug Possession	15	6	53.3	33.3	60.0	50.0	6.7	0.0	0.0	0.0	86.7	50.0
PROSTITUTION	0	7	-	71.4	-	28.6	-	0.0	-	0.0	-	71.4
OTHER OFFENSE	369	97	27.4	35.1	39.8	35.1	0.5	0.0	0.0	0.0	57.5	60.8

Historic Trends in Percent Positive, by Drug



22

Educa of Booked A)	Current Housing of Booked Ar			Current Primary Source of Income of Booked Arrestees (%)				
Highest Grade Completed	Males	Females	Type of Place in Prior 30 Days	Males	Females	Primary Source in Prior 30 Days	Males	Females		
6th Grade or Less	1.7	2.6	Public Housing	3.2	6.5	Welfare, Social Security	6.2	16.2		
7th to 9th Grade	10.3	12.9	House or Apartment	80.8	80.0	Full / Part-Time Employment	61.3	30.5		
10th to 12th Grade	64.7	60.6	Shelter	3.4	1.3	Other Legal	20.1	31.8		
Above 12th Grade	23.3	23.9	Incarceration Facility	4.1	2.6	Illegal or None	12.3	21.4		
			Treatment Facility	0.5	1.9					
			No Fixed Residence	3.6	3.9					
			Other	4.4	3.9					

Self-Reported Drug Information

Age at First U	se (for	those admi	tting u	se)	Received Prior Treatment (%)			Ever Injected Drugs Illegally (%)			
	N N	Males Mean Age	Fe N	males Mean Age		Males	Females		Males	Females	
Alcohol	554	13.7	151	14.7	Alcohol	40.4	42.4	Cocaine	22.4	34.9	
Crack	243	26.0	79	24.5	Crack	14.0	34.2	Heroin	57.0	50.0	
Cocaine	323	19.8	86	19.1	Cocaine	9.6	20.9	Methamphetamine	25.2	16.7	
Marijuana	504	14.6	138	14.7	Marijuana	9.7	11.6				
Opiates	108	21.8	24	23.3	Opiates	16.7	12.5				
Methamphetamine	147	20.8	36	21.9	Methamphetamine	4.1	5.6				
РСР	85	17.9	18	15.1							

MALE FEMALE	\bigcap	Percent Reporting Use					ercent Rep	oorting Us		Notes	
	0	20	1 40	60	All Ages	15-20	21-25	26-30	31-35	36+	
CRACK					19.2 29.7	0.0 15.8	10.5 25.0	23.0 18.2	27.8 35.7	21.9 36.8	Site Director: Bob Langworthy Phone: 907-786-1812
COCAINE					12.1 14.8	13.7 5.3	11.6 21.4	11.5 22.7	16.7 10.7	10.4 14.0	Male Arrestee Target Sample per Quarter: 126
CRACK & COCAINE					5.5 11.6	0.0 5.3	5.3 17.9	4.6 18.2	11.3 7.1	4.7 10.5	1999 Census: 257,808
MARIJUANA & COCAINE					9.4 11.6	9.8 5.3	11.6 17.9	9.2 18.2	6.3 10.7	9.9 8.8	
OPIATES & COCAINE	1				1.2 2.6	2.0 0.0	3.2 3.6	1.1 9.1	0.0 3.6	0.9 0.0	Census Source: Population Estimates Program, Population
ANY 2 OR MORE DRUGS					26.0 26.6	27.5 21.1	28.7 21.4	26.7 27.3	31.3 18.5	22.1 33.3	Division, U.S. Bureau of the Censu Washington, D.C. March 9, 2000

	Number the Past	of Days L 30 Days	Ised		Mean Num ii	ber of Times n the Past 1			ed
	-	y Sex Females		# Days Females			/ Sex Females		# Arrests Females
CRACK	108	46	8.8	12.7	COCAINE	144	55	1.3	1.0
COCAINE	68	23	6.5	8.6	MARIJUANA	210	47	1.0	0.8
MARIJUANA	269	69	11.2	11.0	OPIATES	17	3	1.1	0.3
OPIATES	15	5	5.9	11.0					
METHAMPHETAMINE	13	4	6.5	8.3					

Atlanta, Georgia

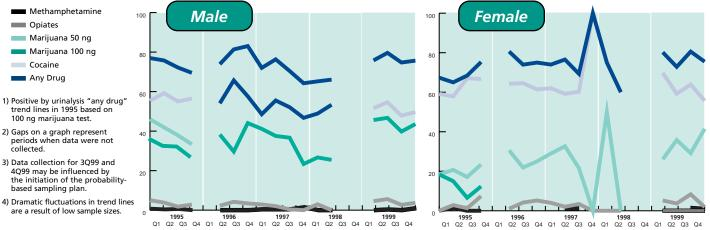
CATCHMENT AREA: Race of Booked Arrestees (%) FULTON COUNTY AND DEKALB COUNTY Age of Booked Arrestees (%) Sample Size 15-20 21-25 26-30 31-35 36+ Black White Hispanic Other 1071 14.5 18.1 13.0 86.5 12.4 Males 13.0 41.4 1.0 0.2 355 16.6 13.8 17.5 80.3 17.2 2.5 0.0 Females 13.8 38.3

Percent Positive for Drugs, by Sex, Age, and Race

MALE FEMALE	Percent Positive					Percent Positive by Age					Percent Positive by Race			
	0	1 20	40	60	80 100	15-20	21-25	26-30	31-35	36+	Black	White	Hispanic	Other
ANY DRUG					76.7 77.2	81.0 61.2	81.7 64.4	77.4 77.6	69.3 80.6	75.0 86.8	78.7 77.5	61.2 78.7	60.0 55.6	100.0 -
COCAINE					51.3 62.0	20.9 14.3	36.6 37.3	52.6 67.3	54.0 79.0	66.3 80.1	53.2 62.5	35.7 63.9	50.0 33.3	0.0 -
MARIJUANA					44.4 33.5	77.8 53.1	70.7 37.3	46.0 32.7	33.6 25.8	24.1 28.7	45.9 34.4	35.7 29.5	20.0 33.3	50.0 -
OPIATES					4.3 4.5	2.6 2.0	2.1 5.1	2.9 6.1	3.6 4.8	6.7 4.4	3.6 3.2	7.0 11.5	10.0 0.0	50.0 -
METHAM- PHETAMINE	1				0.4 0.8	0.7 0.0	0.0 0.0	1.5 4.1	0.0 1.6	0.2 0.0	0.0 0.0	3.1 4.9	0.0 0.0	0.0 -
РСР	1				0.1 0.0	0.0 0.0	0.0 0.0	0.0 0.0	0.7 0.0	0.0 0.0	0.1 0.0	0.0 0.0	0.0 0.0	0.0 -
MULTIPLE DRUGS					22.7 22.3	20.3 8.2	26.7 13.6	23.4 30.6	22.6 27.4	21.1 25.7	23.3 22.1	17.8 24.6	10.0 11.1	0.0 -
				al Males al Females	(N) (N)	153 49	191 59	137 49	137 62	436 136	901 285	129 61	10 9	2 0

Percent Positive for Drugs, by Offense Category

	N by Sex		Cocaine		Marijuana		Methamp	hetamine	P	СР	Any	Drug
Offense	М	F	м	F	М	F	М	F	М	F	М	F
VIOLENT OFFENSE	217	63	42.4	49.2	47.5	39.7	0.0	0.0	0.5	0.0	70.0	69.8
Robbery	20	3	50.0	100.0	70.0	66.7	0.0	0.0	0.0	0.0	85.0	100.0
Assault	144	48	45.1	43.8	41.0	37.5	0.0	0.0	0.0	0.0	69.4	64.6
Weapons	34	8	38.2	62.5	61.8	75.0	0.0	0.0	0.0	0.0	73.5	87.5
Other Violent	44	10	31.8	80.0	52.3	20.0	0.0	0.0	2.3	0.0	61.4	90.0
PROPERTY OFFENSE	270	95	61.5	47.4	42.2	34.7	0.4	2.1	0.0	0.0	80.7	68.4
Larceny/Theft	109	49	67.9	51.0	38.5	36.7	0.0	2.0	0.0	0.0	80.7	67.3
Burglary	35	2	54.3	100.0	48.6	50.0	0.0	0.0	0.0	0.0	91.4	100.0
Stolen Vehicle	23	3	60.9	33.3	47.8	66.7	0.0	0.0	0.0	0.0	87.0	100.0
Other Property	147	42	57.1	42.9	44.2	28.6	0.7	2.4	0.0	0.0	80.3	66.7
DRUG OFFENSE	326	66	54.6	71.2	53.1	48.5	0.0	1.5	0.0	0.0	85.0	95.5
Drug Sales	114	24	59.6	62.5	58.8	70.8	0.0	0.0	0.0	0.0	89.5	95.8
Drug Possession	237	46	52.3	76.1	51.5	37.0	0.0	2.2	0.0	0.0	83.1	93.5
PROSTITUTION	41	65	48.8	87.7	34.1	24.6	0.0	0.0	0.0	0.0	70.7	92.3
OTHER OFFENSE	459	118	47.1	59.3	42.5	33.9	0.7	0.8	0.2	0.0	74.5	72.9





Educa of Booked A)	Current Housing of Booked Au	· · · · · · · · · · · · · · · · · · ·		Current Primary Sou of Booked Arres		
Highest Grade Completed	Males	Females	Type of Place in Prior 30 Days	Males	Females	Primary Source in Prior 30 Days	Males	Females
6th Grade or Less	1.0	0.8	Public Housing	9.1	9.9	Welfare, Social Security	5.4	13.8
7th to 9th Grade	8.3	10.7	House or Apartment	75.7	75.8	Full / Part-Time Employment	70.2	43.2
10th to 12th Grade	72.2	71.8	Shelter	3.6	2.0	Other Legal	8.2	14.7
Above 12th Grade	18.4	16.7	Incarceration Facility	2.1	1.1	Illegal or None	16.2	28.2
			Treatment Facility	0.6	0.3			
			No Fixed Residence	5.3	4.5			
			Other	3.5	6.5			

Self-Reported Drug Information

Age at First U	se (for	those admi	tting u	ise)	Received Prior T	(%)	Ever Injected Drugs Illegally (%)			
	N N	Males Mean Age	Fe N	males Mean Age		Males	Females		Males	Females
Alcohol	945	15.1	297	16.5	Alcohol	13.3	16.2	Cocaine	19.8	24.5
Crack	422	26.7	188	24.8	Crack	34.6	38.8	Heroin	59.3	56.7
Cocaine	407	20.9	112	20.5	Cocaine	15.5	13.4	Methamphetamine	29.9	17.4
Marijuana	839	15.8	259	16.8	Marijuana	6.3	8.9			
Opiates	114	22.0	30	19.6	Opiates	22.8	26.7			
Methamphetamine	77	21.1	23	22.8	Methamphetamine	9.1	13.0			
PCP	67	19.3	10	19.3	·					

FEMALE		Per	cent Rep	porting L	lse	Percent Reporting Use by Age					Notes
	0	1 20	I 40	60	All Ages	15-20	21-25	26-30	31-35	36+	
CRACK					31.0 41.3	1.3 4.1	10.5 18.6	30.4 40.4	38.0 61.3	48.4 56.0	Site Director: Kimberly Sutton Phone: 404-756-1443
COCAINE					14.0 11.6	6.6 6.1	14.7 10.3	20.3 18.8	18.8 11.3	13.0 11.8	Male Arrestee Target Sample per Quarter: 350
CRACK & COCAINE					7.8 8.5	0.7 2.0	4.2 6.8	13.4 16.7	11.0 8.1	9.2 8.9	1999 Two-County Census: 1,341,680
MARIJUANA & COCAINE					10.4 9.1	4.7 6.1	14.1 10.3	13.4 14.6	14.9 6.5	8.3 8.8	
OPIATES & COCAINE					1.7 1.4	1.3 0.0	1.1 0.0	1.5 2.1	2.2 1.6	2.1 2.2	Census Source: Population Estimates Program, Population
ANY 2 OR MORE DRUGS					26.0 26.9	7.3 6.1	19.9 19.3	28.4 31.9	34.1 36.1	32.1 31.6	Division, U.S. Bureau of the Censu Washington, D.C. March 9, 2000

		of Days L 30 Days	Jsed		Mean Numi	ber of Time. n the Past 1		l Arreste	ed
		y Sex Females		# Days Females			y Sex Females		# Arrest Female
CRACK	331	145	16.7	17.0	COCAINE	549	220	1.0	0.7
COCAINE	148	41	9.7	9.9	MARIJUANA	475	119	0.8	0.5
MARIJUANA	560	161	14.6	10.8	OPIATES	46	16	0.7	0.6
OPIATES	33	11	15.2	17.3					
METHAMPHETAMINE	7	0	6.6	-					

Birmingham, Alabama

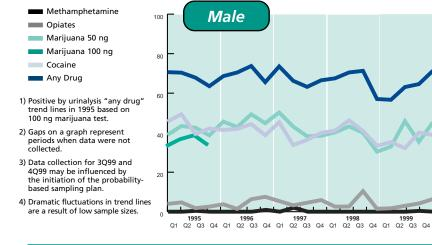
×	catchment are JEFFERSON Co			Age of Bo	ooked Arr	estees (%		Race	of Booke	d Arrestee	s (%)
		Sample Size	15-20	21-25	26-30	31-35	36+	Black	White	Hispanic	Other
	Males	738	15.2	18.1	16.2	11.7	38.9	77.7	21.3	0.7	0.3
	Females	111	13.6	20.0	15.5	16.4	34.5	70.3	28.8	0.0	0.9

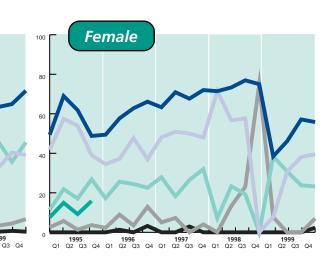
Percent Positive for Drugs, by Sex, Age, and Race

MALE FEMALE		Percent Positive				Percent Positive by Age					Percent Positive by Race			
	0	1 20	40	60	80 100	15-20	21-25	26-30	31-35	36+	Black	White	Hispanic	Other
ANY DRUG					63.8 53.2	76.8 40.0	63.2 59.1	62.2 23.5	62.8 83.3	59.8 55.3	67.2 52.6	51.6 56.3	60.0	50.0 0.0
COCAINE					36.9 34.2	20.5 0.0	21.8 18.2	34.5 23.5	41.9 72.2	50.0 44.7	40.3 28.2	23.6 50.0	40.0	50.0 0.0
MARIJUANA					39.3 26.1	72.3 40.0	54.9 45.5	50.4 0.0	27.9 33.3	17.5 18.4	40.3 28.2	35.7 21.9	40.0	50.0 0.0
OPIATES					3.8 3.6	3.6 0.0	3.8 9.1	2.5 0.0	4.7 0.0	4.2 5.3	2.8 2.6	7.6 6.3	0.0	0.0 0.0
METHAM- PHETAMINE					0.1 0.9	0.0 0.0	0.0 0.0	0.8 0.0	0.0 0.0	0.0 2.6	0.0 0.0	0.6 3.1	0.0	0.0 0.0
РСР	1				0.1 0.9	0.0 0.0	0.8 0.0	0.0 0.0	0.0 0.0	0.0 2.6	0.2 1.3	0.0 0.0	0.0	0.0 0.0
MULTIPLE DRUGS					15.2 11.7	18.8 0.0	17.3 13.6	24.4 0.0	9.3 22.2	10.8 15.8	15.7 7.7	12.7 21.9	20.0	50.0 0.0
				Males Females	(N) (N)	112 15	133 22	119 17	86 18	286 38	573 78	157 32	5 0	2 1

Percent Positive for Drugs, by Offense Category

	N b	y Sex	Соса	aine	Mari	juana	Metham	phetamine	P	СР	Any	Drug
Offense	М	F	М	F	М	F	М	F	М	F	М	F
VIOLENT OFFENSE	109	14	28.4	14.3	35.8	42.9	0.0	0.0	0.0	0.0	54.1	50.0
Robbery	10	0	40.0	-	40.0	-	0.0	-	0.0	-	60.0	-
Assault	72	12	27.8	16.7	31.9	41.7	0.0	0.0	0.0	0.0	48.6	50.0
Weapons	9	0	22.2	-	77.8	-	0.0	-	0.0	-	88.9	-
Other Violent	19	2	31.6	0.0	26.3	50.0	0.0	0.0	0.0	0.0	57.9	50.0
PROPERTY OFFENSE	153	49	44.4	30.6	37.3	14.3	0.0	0.0	0.0	2.0	69.9	40.8
Larceny/Theft	57	31	52.6	16.1	33.3	16.1	0.0	0.0	0.0	3.2	73.7	32.3
Burglary	22	0	45.5	-	45.5	-	0.0	-	0.0	-	68.2	-
Stolen Vehicle	5	1	40.0	100.0	40.0	100.0	0.0	0.0	0.0	0.0	80.0	100.0
Other Property	71	18	39.4	50.0	39.4	5.6	0.0	0.0	0.0	0.0	67.6	50.0
DRUG OFFENSE	206	22	41.3	50.0	49.0	40.9	0.5	4.5	0.5	0.0	74.8	77.3
Drug Sales	26	0	34.6	-	50.0	-	0.0	-	0.0	-	69.2	-
Drug Possession	185	22	42.7	50.0	48.6	40.9	0.5	4.5	0.5	0.0	76.2	77.3
PROSTITUTION	8	4	37.5	100.0	12.5	25.0	0.0	25.0	0.0	0.0	50.0	100.0
OTHER OFFENSE	332	30	33.4	36.7	40.1	36.7	0.0	0.0	0.0	0.0	61.1	60.0







Educa of Booked A		,	Current Housing of Booked Ar			Current Primary Sour of Booked Arres		
Highest Grade Completed	Males	Females	Type of Place in Prior 30 Days	Males	Females	Primary Source in Prior 30 Days	Males	Females
6th Grade or Less 7th to 9th Grade 10th to 12th Grade Above 12th Grade	1.1 11.4 68.6 19.0	0.0 11.7 72.1 16.2	Public Housing House or Apartment Shelter Incarceration Facility Treatment Facility No Fixed Residence Other	7.7 87.3 0.8 0.9 0.5 2.6 0.1	15.3 78.4 1.8 0.9 0.0 2.7 0.9	Welfare, Social Security Full / Part-Time Employment Other Legal Illegal or None	5.3 76.7 7.9 10.1	18.0 50.5 16.2 15.3

Self-Reported Drug Information

Age at First U	se (for	those admi	tting u	se)	Received Prior T	(%)	Ever Injected Drugs Illegally (%)			
	n N	Males Mean Age	Females e N Mean Age			Males	Females		Males	Females
Alcohol	700	15.3	102	16.9	Alcohol	14.6	8.8	Cocaine	16.9	25.0
Crack	283	27.0	37	25.5	Crack	33.2	37.8	Heroin	44.6	14.3
Cocaine	267	22.1	28	22.4	Cocaine	13.1	10.7	Methamphetamine	20.0	50.0
Marijuana	615	16.3	71	16.5	Marijuana	10.7	1.4			
Opiates	74	21.1	7	20.0	Opiates	14.9	0.0			
Methamphetamine	35	21.8	4	19.8	Methamphetamine	14.3	0.0			
PCP	38	18.6	1	17.0	·					

MALE FEMALE	MALE Percent Reporting Use			Jse	Pe	ercent Rep	oorting Us		Notes		
	0	1 20	I 40	60	80 All Ages	15-20	21-25	26-30	31-35	36+	
CRACK					24.8 25.5	4.5 0.0	4.5 18.2	20.2 17.6	34.9 50.0	41.3 32.4	Site Director: Terri Williams Phone: 205-917-3784
COCAINE					9.9 6.3	11.6 0.0	8.3 13.6	12.0 0.0	5.8 5.6	10.1 7.9	Male Arrestee Target Sample per Quarter: 154
CRACK & COCAINE					3.4 5.4	0.9 0.0	2.3 13.6	3.4 0.0	4.7 0.0	4.5 7.9	1999 County Census: 657,422
MARIJUANA & COCAINE					6.9 5.4	10.7 0.0	5.3 13.6	9.2 0.0	3.5 0.0	5.9 7.9	
OPIATES & COCAINE	1				0.3 0.0	0.0 0.0	0.8 0.0	0.0 0.0	0.0 0.0	0.3 0.0	Census Source: Population Estimates Program, Population
ANY 2 OR MORE DRUGS					21.6 15.3	17.9 0.0	11.4 18.2	27.6 17.6	26.7 22.2	23.7 15.8	Division, U.S. Bureau of the Censu Washington, D.C. March 9, 2000

	Number the Past	of Days L 30 Days	Ised		Mean Num ii	ber of Time: n the Past 1		Arreste	d
	-	y Sex Females		# Days Females			/ Sex Females		# Arrest Female
CRACK	183	28	13.0	13.8	COCAINE	272	38	0.8	1.5
COCAINE	73	7	7.8	6.7	MARIJUANA	290	29	0.7	0.7
MARIJUANA	362	39	12.4	10.8	OPIATES	28	4	0.4	0.5
OPIATES	10	0	12.8	-					
METHAMPHETAMINE	4	0	11.5	-					

Chicago, Illinois

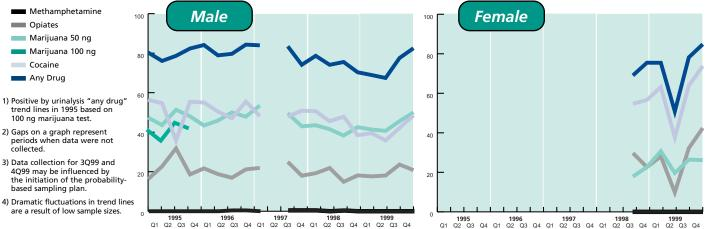
×	CATCHMENT AREA: COOK COUNTY			Age of Bo	ooked Arr	estees (%)		Race	of Booke	d Arrestee	s (%)
		Sample Size	15-20	21-25	26-30	31-35	36+	Black	White	Hispanic	Other
$\langle \rangle$	Males	2291	21.9	18.3	14.7	15.0	30.2	66.1	21.2	12.1	0.6
2	Females	540	11.9	13.6	21.9	18.2	34.4	74.6	21.5	3.5	0.4

Percent Positive for Drugs, by Sex, Age, and Race

MALE FEMALE		Percent Positive					Percent	Positive I	by Age		Percent Positive by Race			
	0	20	1 40	І 60	80 100	15-20	21-25	26-30	31-35	36+	Black	White	Hispanic	Other
ANY DRUG					74.4 76.9	81.0 59.4	71.7 64.4	71.3 78.0	75.2 84.7	72.4 83.2	81.6 82.0	58.5 60.9	63.6 63.2	42.9 100.0
COCAINE					41.7 64.3	16.8 25.0	24.2 38.4	46.0 70.3	58.9 74.5	59.7 78.9	45.3 69.0	31.9 47.8	38.9 57.9	21.4 100.0
MARIJUANA					44.6 26.5	77.6 42.2	58.0 41.1	37.6 19.5	30.6 27.6	23.1 19.5	49.9 27.5	34.2 24.3	33.5 21.1	35.7 0.0
OPIATES			•		20.1 32.4	3.2 17.2	10.3 16.4	26.6 35.6	33.5 43.9	28.6 35.7	25.1 36.5	11.0 22.6	10.2 15.8	0.0 0.0
METHAM- PHETAMINE	1				0.0 0.0	0.0 0.0	0.0 0.0	0.0 0.0						
РСР					3.5 2.8	5.2 1.6	4.3 4.1	3.0 1.7	3.2 5.1	2.2 2.2	2.8 3.5	1.9 0.9	10.5 0.0	0.0 0.0
MULTIPLE DRUGS					29.8 40.6	19.4 21.9	20.6 27.4	35.8 44.9	39.4 50.0	35.3 44.3	34.5 45.3	17.9 27.0	24.4 31.6	14.3 0.0
				l Males I Females	(N) (N)	500 64	417 73	335 118	343 98	689 185	1497 400	480 115	275 19	14 2

Percent Positive for Drugs, by Offense Category

	N by Sex		Cocaine		Marijuana		Methamphetamine		e PCP		Any Drug	
Offense	М	F	М	F	М	F	М	F	М	F	М	F
VIOLENT OFFENSE	644	96	26.6	29.2	40.1	16.7	0.0	0.0	2.8	2.1	57.5	42.7
Robbery	39	1	46.2	100.0	69.2	0.0	0.0	0.0	5.1	0.0	87.2	100.0
Assault	459	79	25.7	27.8	35.1	15.2	0.0	0.0	2.4	1.3	52.7	40.5
Weapons	131	15	22.1	26.7	55.7	33.3	0.0	0.0	4.6	6.7	70.2	53.3
Other Violent	48	6	27.1	50.0	25.0	16.7	0.0	0.0	2.1	16.7	45.8	50.0
PROPERTY OFFENSE	493	109	46.0	54.1	40.4	22.9	0.0	0.0	2.2	2.8	77.5	67.0
Larceny/Theft	173	64	55.5	51.6	38.7	18.8	0.0	0.0	1.2	1.6	82.1	64.1
Burglary	98	5	44.9	80.0	35.7	0.0	0.0	0.0	1.0	0.0	78.6	80.0
Stolen Vehicle	66	8	42.4	75.0	54.5	62.5	0.0	0.0	4.5	0.0	87.9	87.5
Other Property	175	39	38.3	53.8	40.6	23.1	0.0	0.0	2.9	5.1	69.1	66.7
DRUG OFFENSE	916	275	54.6	77.8	52.0	32.0	0.0	0.0	4.4	4.0	89.6	91.6
Drug Sales	79	20	57.0	85.0	62.0	45.0	0.0	0.0	2.5	0.0	88.6	100.0
Drug Possession	856	260	54.4	77.7	51.5	31.2	0.0	0.0	4.4	4.2	90.0	91.2
PROSTITUTION	3	33	100.0	93.9	66.7	21.2	0.0	0.0	0.0	3.0	100.0	100.0
OTHER OFFENSE	520	81	33.1	60.5	42.5	28.4	0.0	0.0	3.1	1.2	67.1	74.1



Educa of Booked A)	Current Housing of Booked Au			Current Primary Source of Income of Booked Arrestees (%)				
Highest Grade Completed	Males	Females	Type of Place in Prior 30 Days	Males	Females	Primary Source in Prior 30 Days	Males	Females		
6th Grade or Less 7th to 9th Grade	2.2 9.9	1.3 10.8	Public Housing House or Apartment	9.5 85.8	13.0 81.4	Welfare, Social Security Full / Part-Time Employment	8.7 66.7	24.2 39.1		
10th to 12th Grade	9.9 71.4	71.1	Shelter	0.80 0.8	0.9	Other Legal	14.2	21.0		
Above 12th Grade	16.5	16.8	Incarceration Facility	0.9	0.6	Illegal or None	10.4	15.6		
			Treatment Facility	0.1	0.0					
			No Fixed Residence	2.2	3.7					
			Other	0.7	0.4					

Self-Reported Drug Information

Age at First U	lse (for	those admi	tting u	ise)	Received Prior T	(%)	Ever Injected Drugs Illegally (%)			
	I N	Males Mean Age	Females Age N Mean Age			Males	Females		Males	Females
Alcohol	2080	15.4	439	16.5	Alcohol	11.7	13.9	Cocaine	8.7	5.4
Crack	727	25.0	278	24.0	Crack	22.3	36.7	Heroin	19.7	19.8
Cocaine	685	21.5	153	21.6	Cocaine	13.1	14.4	Methamphetamine	10.3	7.1
Marijuana	1744	15.5	345	16.3	Marijuana	7.6	9.0			
Opiates	566	22.5	192	23.3	Opiates	30.7	40.1			
Methamphetamine	58	21.5	15	19.9	Methamphetamine	3.4	6.7			
PCP	224	18.2	40	18.4	·					

MALE FEMALE	FEMALE Pe		Percent Reporting Use				ercent Rep	oorting Us		Notes	
	0	1 20	40	I 60	All Ages	15-20	21-25	26-30	31-35	36+	
CRACK					22.2 43.8	3.0 15.6	8.9 17.8	20.4 53.4	36.0 48.5	38.2 55.7	Site Director: James Swartz Phone: 312-573-8281
COCAINE					8.2 8.4	3.2 4.7	7.0 5.5	8.7 7.6	11.7 11.3	10.8 9.9	Male Arrestee Target Sample per Quarter: 745
CRACK & COCAINE					3.7 5.0	1.2 1.6	1.9 2.7	2.4 5.1	6.1 9.3	6.1 4.9	1999 County Census: 5,192,326
MARIJUANA & COCAINE					4.7 4.5	2.8 3.1	4.8 4.1	4.5 3.4	7.3 7.2	4.8 4.4	
OPIATES & COCAINE					2.7 3.9	0.2 0.0	1.9 4.1	2.4 4.2	4.4 5.2	4.2 4.3	Census Source: Population Estimates Program, Population
ANY 2 OR MORE DRUGS	;				23.7 34.6	9.9 20.3	16.5 11.0	26.0 42.4	35.1 36.5	31.6 43.4	Division, U.S. Bureau of the Cen Washington, D.C. March 9, 200

		of Days L 30 Days	Jsed				Mean Number of Times Reported Arrested in the Past 12 Months								
		y Sex Females		# Days Females			y Sex Females		# Arrests Females						
CRACK	507	235	14.1	18.5	COCAINE	952	345	0.9	1.1						
COCAINE	188	45	9.9	9.4	MARIJUANA	1017	142	0.9	0.8						
MARIJUANA	1066	181	14.1	11.2	OPIATES	458	175	1.0	1.0						
OPIATES	414	158	22.3	22.6											
METHAMPHETAMINE	8	0	3.8	-											

Cleveland, Ohio

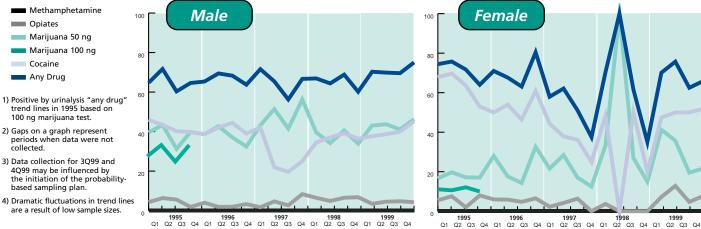
*	catchment are CUYAHOGA C		Age of Booked Arrestees (%)						of Booke	d Arrestee	es (%)
j j		Sample Size	15-20	21-25	26-30	31-35	36+	Black	White	Hispanic	Other
	Males	842	22.8	20.7	12.4	13.1	31.1	78.7	17.4	3.2	0.7
	Females	424	8.7	14.2	19.8	18.9	38.4	74.8	22.6	1.9	0.7

Percent Positive for Drugs, by Sex, Age, and Race

MALE FEMALE		Perc	ent Positive			Percent	Positive I	by Age		Pe	ercent Pos	itive by Ra	ce
	0 2	1 I 20 40	I 60	80 100	15-20	21-25	26-30	31-35	36+	Black	White	Hispanic	Other
ANY DRUG				71.0 67.5	76.6 59.5	74.1 53.3	63.5 70.2	73.6 73.8	66.8 69.9	75.5 68.5	53.4 66.7	66.7 62.5	16.7 0.0
COCAINE				40.3 50.0	24.5 21.6	27.0 21.7	30.8 46.4	60.9 62.5	55.7 62.6	43.0 52.7	30.8 43.8	29.6 37.5	0.0 0.0
MARIJUANA				43.3 27.8	68.2 54.1	64.9 33.3	40.4 34.5	26.4 21.3	19.1 19.6	45.9 26.5	33.6 32.3	37.0 37.5	16.7 0.0
OPIATES				4.3 7.5	1.0 2.7	2.3 1.7	2.9 8.3	0.9 5.0	9.9 11.7	3.5 5.4	6.8 14.6	11.1 12.5	0.0 0.0
METHAM- PHETAMINE	I I			0.0 0.0	0.0 0.0								
РСР				10.0 2.6	17.2 16.2	18.4 3.3	12.5 1.2	2.7 2.5	1.1 0.0	12.4 2.8	1.4 2.1	0.0 0.0	0.0 0.0
MULTIPLE DRUGS				24.5 18.2	30.7 24.3	33.9 5.0	21.2 19.0	15.5 15.0	18.7 22.7	26.4 17.4	19.2 21.9	11.1 12.5	0.0 0.0
			Total Males Total Females	(N) (N)	192 37	174 60	104 84	110 80	262 163	660 317	146 96	27 8	6 3

Percent Positive for Drugs, by Offense Category

	N b	y Sex	Coca	ine	Marij	uana	Methamp	hetamine	F	РСР	Any	Drug
Offense	М	F	М	F	М	F	М	F	М	F	М	F
VIOLENT OFFENSE	191	50	24.1	16.0	34.6	40.0	0.0	0.0	6.8	4.0	53.4	50.0
Robbery	25	3	36.0	33.3	32.0	0.0	0.0	0.0	8.0	33.3	64.0	66.7
Assault	128	40	22.7	15.0	32.8	40.0	0.0	0.0	5.5	2.5	48.4	47.5
Weapons	22	2	31.8	50.0	31.8	50.0	0.0	0.0	18.2	0.0	68.2	50.0
Other Violent	20	6	10.0	0.0	55.0	66.7	0.0	0.0	0.0	0.0	55.0	66.7
PROPERTY OFFENSE	151	84	44.4	44.0	45.0	26.2	0.0	0.0	11.3	1.2	76.2	59.5
Larceny/Theft	52	46	46.2	32.6	36.5	32.6	0.0	0.0	5.8	0.0	78.8	56.5
Burglary	27	10	37.0	50.0	44.4	40.0	0.0	0.0	11.1	0.0	70.4	70.0
Stolen Vehicle	26	2	50.0	50.0	76.9	0.0	0.0	0.0	19.2	0.0	88.5	50.0
Other Property	46	33	43.5	54.5	37.0	15.2	0.0	0.0	13.0	3.0	69.6	57.6
DRUG OFFENSE	301	133	54.8	70.7	48.2	23.3	0.0	0.0	15.0	3.0	85.4	83.5
Drug Sales	22	11	45.5	45.5	68.2	27.3	0.0	0.0	18.2	0.0	90.9	72.7
Drug Possession	280	128	55.7	71.9	46.4	22.7	0.0	0.0	14.6	3.1	85.0	83.6
PROSTITUTION	3	23	66.7	95.7	66.7	13.0	0.0	0.0	0.0	0.0	100.0	95.7
OTHER OFFENSE	252	158	31.7	43.7	43.3	31.0	0.0	0.0	8.3	2.5	65.1	62.7





Educa of Booked A		,	Current Housing of Booked Ar			Current Primary Sour of Booked Arrest		
Highest Grade Completed	Males	Females	Type of Place in Prior 30 Days	Males	Females	Primary Source in Prior 30 Days	Males	Females
6th Grade or Less 7th to 9th Grade	1.3 12.4	0.7 12.3	Public Housing House or Apartment	6.5 88.2	6.1 88.4	Welfare, Social Security Full / Part-Time Employment		21.7 42.1
10th to 12th Grade Above 12th Grade	73.2 13.1	69.3 17.7	Shelter Incarceration Facility Treatment Facility	1.1 0.8 0.4	0.7 0.5 0.2	Other Legal Illegal or None	12.9 15.8	16.3 19.9
			No Fixed Residence Other	2.4 0.6	3.5 0.5			

Self-Reported Drug Information

Age at First Us	se (for	those admi	tting u	ise)	Received Prior T	reatment ((%)	Ever Injected Drug	s Illegal	lly (%)
	N N	Males Mean Age	Fe N	males Mean Age		Males	Females		Males	Females
Alcohol	778	14.9	391	15.9	Alcohol	21.1	25.1	Cocaine	17.7	20.0
Crack	326	26.4	261	25.2	Crack	31.6	51.3	Heroin	63.0	62.3
Cocaine	265	21.9	195	21.5	Cocaine	12.8	19.0	Methamphetamine	20.0	21.7
Marijuana	714	15.6	362	16.0	Marijuana	10.5	13.3			
Opiates	100	21.5	77	24.1	Opiates	28.0	32.5			
Methamphetamine	40	20.2	23	19.2	Methamphetamine	5.0	4.3			
PCP	107	18.8	40	18.1						

MALE FEMALE	\bigcap	Per	rcent Rep	porting Us	ie -	Pe	ercent Rep	porting Us	e by Age		Notes
	0	20	1 40	60	80 All Ages	15-20	21-25	26-30	31-35	36+	
CRACK					23.6 43.6	6.3 13.5	6.9 18.3	19.2 41.7	38.2 57.5	43.1 54.0	Site Director: Sonia Alemagno Phone: 330-972-7617
COCAINE					6.8 6.4	2.6 10.8	5.2 3.3	4.8 6.0	9.1 6.3	10.7 6.8	Male Arrestee Target Sample per Quarter: 378
CRACK & COCAINE					3.4 5.0	1.0 5.4	1.1 3.3	2.9 3.6	3.6 5.0	6.9 6.2	1999 County Census: 1,371,717
MARIJUANA & COCAINE					4.4 4.3	2.6 8.1	4.6 1.7	3.8 3.6	3.6 5.0	6.1 4.3	
OPIATES & COCAINE					1.7 0.9	0.5 0.0	1.1 0.0	1.9 0.0	0.9 1.3	3.1 1.8	Census Source: Population Estimates Program, Population
ANY 2 OR MORE DRUGS					22.2 28.0	12.5 16.2	19.0 13.3	21.4 31.0	30.0 38.5	28.5 29.4	Division, U.S. Bureau of the Censu Washington, D.C. March 9, 2000

		of Days L 30 Days	Ised		Mean Numi ii	ber of Time. n the Past 1			d
		y Sex Females		# Days Females			y Sex Females		# Arrests Females
CRACK	199	185	13.1	16.4	COCAINE	339	211	0.8	0.8
COCAINE	57	27	7.8	5.3	MARIJUANA	365	118	0.8	0.6
MARIJUANA	465	177	14.0	11.5	OPIATES	36	32	0.5	0.8
OPIATES	38	26	19.1	19.2					
METHAMPHETAMINE	2	0	11.0	-					

Dallas, Texas



CATCHMENT AREA: Race of Booked Arrestees (%) Age of Booked Arrestees (%) DALLAS COUNTY Sample Size 15-20 21-25 26-30 31-35 36+ Black White Hispanic Other Males 24.8 15.4 49.6 28.6 21.3 863 20.6 12.6 26.6 0.5 Females 312 19.6 23.5 59.3 32.5 7.5 0.7 14.8 13.5 28.6

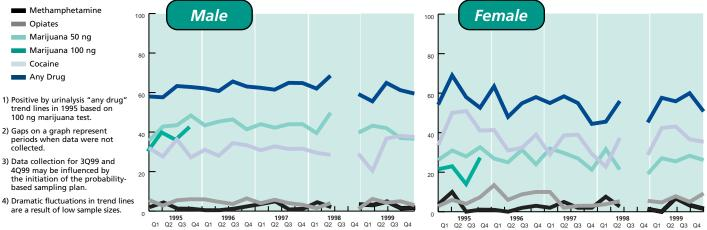
Representing the City of Dallas

Percent Positive for Drugs, by Sex, Age, and Race

MALE FEMALE			Percent H	Positive			Percent	Positive I	by Age		Pe	ercent Pos	itive by Ra	ice
	0	I 20	40	I 60	I I 80 100	15-20	21-25	26-30	31-35	36+	Black	White	Hispanic	Other
ANY DRUG					60.5 56.1	68.9 52.2	62.0 41.0	56.8 58.9	61.1 71.4	54.4 58.4	69.5 61.3	53.9 54.5	48.9 26.1	25.0 100.0
COCAINE					34.3 40.1	24.9 15.2	24.9 26.2	36.4 41.1	46.3 59.5	43.0 51.7	39.4 46.4	25.3 33.3	33.9 21.7	25.0 100.0
MARIJUANA					39.2 26.6	61.6 50.0	49.3 19.7	33.3 23.3	25.9 33.3	22.4 18.0	47.7 29.8	35.3 26.3	26.1 8.7	0.0 0.0
OPIATES					4.5 6.7	4.5 4.3	3.8 9.8	4.5 4.1	1.9 7.1	6.1 7.9	4.8 5.0	5.0 12.1	3.3 0.0	0.0 0.0
METHAM- PHETAMINE					2.5 3.2	1.1 2.2	3.8 0.0	2.3 5.5	3.7 4.8	2.2 3.4	0.2 0.0	7.9 10.1	0.6 0.0	0.0 0.0
РСР					5.4 1.0	13.0 2.2	8.0 1.6	4.5 1.4	0.9 0.0	0.0 0.0	10.7 1.7	0.0 0.0	0.6 0.0	0.0 0.0
MULTIPLE DRUGS					21.6 18.9	27.7 17.4	23.0 14.8	22.7 16.4	13.9 31.0	18.4 18.0	27.2 19.3	17.4 23.2	14.4 4.3	0.0 0.0
				Males Females	(N) (N)	177 46	213 61	132 73	108 42	228 89	419 181	241 99	180 23	4 2

Percent Positive for Drugs, by Offense Category

	N by S	Sex	Соса	aine	Marij	uana	Metham	ohetamine	Р	СР	Any	Drug
Offense	М	F	М	F	M	F	М	F	М	F	М	F
VIOLENT OFFENSE	193 3	38	32.1	15.8	34.7	28.9	1.0	0.0	5.2	0.0	53.9	36.8
Robbery	22	6	54.5	16.7	27.3	66.7	0.0	0.0	13.6	0.0	63.6	66.7
Assault	138 2	29	32.6	13.8	34.1	24.1	1.4	0.0	2.9	0.0	53.6	31.0
Weapons	16	0	25.0	-	56.3	-	0.0	-	18.8	-	68.8	-
Other Violent	19	3	5.3	33.3	31.6	0.0	0.0	0.0	0.0	0.0	31.6	33.3
PROPERTY OFFENSE	262 11	12	32.4	25.9	38.9	15.2	2.3	4.5	7.3	0.9	62.6	38.4
Larceny/Theft	121 6	64	28.1	28.1	33.1	23.4	3.3	3.1	4.1	1.6	56.2	45.3
Burglary	56	5	42.9	20.0	50.0	20.0	1.8	0.0	10.7	0.0	73.2	20.0
Stolen Vehicle	34	2	32.4	50.0	55.9	0.0	2.9	0.0	14.7	0.0	76.5	50.0
Other Property	52 4	41	30.8	22.0	28.8	2.4	0.0	7.3	5.8	0.0	55.8	29.3
DRUG OFFENSE	197 5	58	43.7	69.0	55.8	46.6	3.0	10.3	6.6	1.7	80.2	94.8
Drug Sales	30	2	43.3	100.0	33.3	50.0	0.0	0.0	0.0	0.0	63.3	100.0
Drug Possession	169 5	56	43.2	67.9	59.8	46.4	3.6	10.7	7.7	1.8	82.8	94.6
PROSTITUTION	7 '	17	71.4	82.4	28.6	29.4	0.0	0.0	0.0	0.0	71.4	100.0
OTHER OFFENSE	228 9	95	28.9	41.1	29.8	25.3	3.5	1.1	3.5	1.1	46.9	54.7





Educa of Booked A		,	Current Housing of Booked Ar			Current Primary Sour of Booked Arrest		
Highest Grade Completed	Males	Females	Type of Place in Prior 30 Days	Males	Females	Primary Source in Prior 30 Days	Males	Females
6th Grade or Less 7th to 9th Grade	6.3 17.9	1.3 11.5	Public Housing	3.4 90.4	10.9 82.0	Welfare, Social Security Full / Part-Time Employment	2.1 74.9	10.7 52.4
10th to 12th Grade	59.5	68.6	House or Apartment Shelter	90.4 0.8	82.0 0.6	Other Legal	9.8	18.1
Above 12th Grade	16.4	18.6	Incarceration Facility	1.5	1.3	Illegal or None	13.2	18.8
			Treatment Facility No Fixed Residence	1.0 2.8	1.3 3.5			
			Other	0.1	0.3			

Self-Reported Drug Information

Age at First U	se (for	those admi	tting u	ise)	Received Prior T	reatment ((%)	Ever Injected Drug	s Illegal	lly (%)
	N N	Viales Mean Age		males Mean Age		Males	Females		Males	Females
Alcohol	825	15.2	277	17.0	Alcohol	12.6	13.0	Cocaine	25.3	38.1
Crack	237	26.3	121	23.9	Crack	31.6	40.5	Heroin	54.2	55.0
Cocaine	333	21.1	97	20.7	Cocaine	19.2	23.7	Methamphetamine	47.0	39.5
Marijuana	661	15.6	218	16.9	Marijuana	13.5	14.2			
Opiates	96	23.0	40	23.0	Opiates	24.0	30.0			
Methamphetamine	115	19.4	38	20.0	Methamphetamine	15.7	23.7			
PCP	65	18.1	16	19.9						

MALE FEMALE	\square	Per	cent Rep	oorting l	Jse	Pe	ercent Rep	oorting Us	e by Age		Notes
	0	1 20	40	I 60	All Ages	15-20	21-25	26-30	31-35	36+	hotes
CRACK					16.9 25.6	4.0 10.9	5.6 14.8	19.7 21.9	24.1 42.9	32.5 36.0	Site Director: Debbie Meripolski Phone: 214-522-4999
COCAINE					13.1 9.6	13.0 13.0	16.9 11.5	12.2 11.0	11.2 2.4	11.5 9.0	Male Arrestee Target Sample per Quarter: 336
CRACK & COCAINE					4.4 4.8	2.3 4.3	3.8 3.3	6.9 5.5	4.6 2.4	5.3 6.7	1999 County Census: 2,062,100
MARIJUANA & COCAINE					8.9 7.4	10.7 13.0	11.7 6.6	9.2 8.2	7.4 2.4	5.7 6.7	
OPIATES & COCAINE	1				2.1 2.6	1.1 2.2	2.3 3.3	3.0 1.4	0.0 0.0	3.1 4.5	Census Source: Population Estimates Program, Population
ANY 2 OR MORE DRUGS					21.4 22.8	18.1 21.7	19.2 26.2	24.2 20.5	23.4 23.8	23.3 22.5	Division, U.S. Bureau of the Censu Washington, D.C. March 9, 2000

		of Days L 30 Days	Ised		Mean Numi ii	ber of Time: n the Past 1		l Arreste	ed
		y Sex Females		# Days Females			y Sex Females		# Arrests Females
CRACK	146	80	12.9	16.4	COCAINE	296	125	0.8	0.9
COCAINE	113	30	6.2	7.8	MARIJUANA	338	83	0.9	0.7
MARIJUANA	367	113	13.1	8.8	OPIATES	39	20	0.7	0.8
OPIATES	27	15	15.6	16.0					
METHAMPHETAMINE	33	7	9.6	13.3					

Denver, Colorado

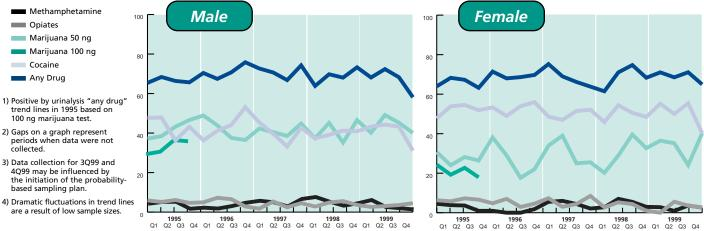
	catchment a DENVER CC			Age of Bo	ooked Arr	estees (%)	Race	of Booke	d Arrestee	es (%)
*		Sample Size	15-20	21-25	26-30	31-35	36+	Black	White	Hispanic	Other
	Males	931	15.7	16.3	17.7	15.6	34.6	33.6	28.4	35.2	2.8
	Females	375	11.1	20.6	17.3	16.3	34.7	37.9	27.4	31.2	3.5

Percent Positive for Drugs, by Sex, Age, and Race

MALE FEMALE		Percent Positive					Percent	t Positive	by Age		Percent Positive by Race			
	0	20	40	І 60	80 100	15-20	21-25	26-30	31-35	36+	Black	White	Hispanic	Other
ANY DRUG					66.8 69.1	73.3 61.0	69.7 56.6	69.7 71.9	69.0 78.3	59.9 71.9	78.1 80.1	62.4 60.8	61.3 63.8	38.5 53.8
COCAINE					40.6 50.7	26.0 22.0	36.8 34.2	49.1 54.7	46.9 66.7	41.9 58.6	54.0 64.5	29.3 42.2	39.0 44.0	11.5 15.4
MARIJUANA					43.7 34.1	65.8 51.2	53.3 40.8	49.1 35.9	38.6 26.7	28.6 28.9	46.3 34.8	43.7 29.4	40.8 37.1	38.5 38.5
OPIATES					3.4 2.9	2.1 0.0	6.6 3.9	3.0 1.6	4.1 3.3	2.5 3.1	1.6 0.7	4.9 5.9	4.3 2.6	0.0 7.7
METHAM- PHETAMINE					3.0 2.4	4.1 4.9	2.6 2.6	4.2 1.6	3.4 3.3	1.6 1.6	0.0 0.7	9.1 5.9	1.2 1.7	0.0 0.0
РСР	1				0.0 0.5	0.0 0.0	0.0 1.3	0.0 1.6	0.0 0.0	0.0 0.0	0.0 0.7	0.0 1.0	0.0 0.0	0.0 0.0
MULTIPLE DRUGS					21.8 19.7	21.9 14.6	26.3 22.4	30.9 21.9	23.4 20.0	14.0 19.5	23.5 21.3	20.2 19.6	21.8 19.0	11.5 7.7
				al Males al Females	(N) (N)	146 41	152 76	165 64	145 60	322 128	311 141	263 102	326 116	26 13

Percent Positive for Drugs, by Offense Category

	N b	y Sex	Cocaine		Marijuana		Methamphetamine		ne PCP		Any Drug	
Offense	М	F	М	F	М	F	М	F	М	F	м	F
VIOLENT OFFENSE	249	67	27.3	32.8	43.4	32.8	1.2	1.5	0.0	1.5	56.2	56.7
Robbery	20	0	55.0	-	60.0	-	0.0	-	0.0	-	85.0	-
Assault	175	53	25.7	32.1	45.1	30.2	1.1	1.9	0.0	1.9	58.3	54.7
Weapons	27	8	33.3	50.0	48.1	37.5	3.7	0.0	0.0	0.0	66.7	62.5
Other Violent	62	11	22.6	45.5	38.7	36.4	0.0	0.0	0.0	0.0	45.2	72.7
PROPERTY OFFENSE	214	77	37.9	45.5	39.7	32.5	2.3	2.6	0.0	1.3	64.0	66.2
Larceny/Theft	62	27	37.1	44.4	45.2	25.9	0.0	3.7	0.0	0.0	71.0	55.6
Burglary	24	1	37.5	0.0	54.2	100.0	0.0	0.0	0.0	0.0	70.8	100.0
Stolen Vehicle	28	10	39.3	70.0	35.7	50.0	0.0	0.0	0.0	0.0	67.9	100.0
Other Property	111	41	37.8	41.5	36.0	31.7	4.5	4.9	0.0	2.4	58.6	63.4
DRUG OFFENSE	258	86	56.6	69.8	47.3	38.4	7.4	3.5	0.0	0.0	81.8	86.0
Drug Sales	0	1	-	0.0	-	100.0	-	0.0	-	0.0	-	100.0
Drug Possession	258	85	56.6	70.6	47.3	37.6	7.4	3.5	0.0	0.0	81.8	85.9
PROSTITUTION	9	26	22.2	69.2	22.2	42.3	0.0	3.8	0.0	0.0	33.3	80.8
OTHER OFFENSE	396	191	37.6	47.1	41.9	32.5	1.8	1.6	0.0	0.0	61.6	63.9





Educa of Booked A)	Current Housing of Booked Ar			Current Primary Sour of Booked Arrest		
Highest Grade Completed	Males	Females	Type of Place in Prior 30 Days	Males	Females	Primary Source in Prior 30 Days	Males	Females
6th Grade or Less 7th to 9th Grade	6.0 12.3	2.1 12.5	Public Housing House or Apartment	2.1 81.5	2.4 83.5	Welfare, Social Security Full / Part-Time Employment	4.8 76.7	10.2 48.7
10th to 12th Grade Above 12th Grade	62.7 19.0	71.2 14.1	Shelter Incarceration Facility Treatment Facility	2.8 1.4 0.5	0.5 0.3 0.3	Other Legal Illegal or None	6.8 11.7	18.3 22.8
			No Fixed Residence Other	11.1 0.5	13.1 0.0			

Self-Reported Drug Information

Age at First U	se (for	those admi	tting u	ise)	Received Prior T	reatment ((%)	Ever Injected Drug	s Illega	lly (%)
	N	Viales Mean Age		males Mean Age		Males	Females		Males	Females
Alcohol	912	14.5	364	15.8	Alcohol	27.2	21.7	Cocaine	24.6	25.7
Crack	356	25.7	191	25.2	Crack	27.2	33.5	Heroin	65.2	67.3
Cocaine	449	21.8	179	22.1	Cocaine	20.0	19.6	Methamphetamine	31.1	26.4
Marijuana	785	15.2	311	15.9	Marijuana	15.7	11.3			
Opiates	132	22.4	52	23.5	Opiates	31.8	36.5			
Methamphetamine	180	20.8	72	22.2	Methamphetamine	22.2	16.7			
PCP	71	19.2	18	19.2	·					

MALE FEMALE		Percent Reporting Use					ercent Reg	oortina Us	e by Age		Notos
	0	1 20	40	60	All Ages	15-20	21-25	26-30	31-35	36+	Notes
CRACK					21.2 34.7	7.5 14.6	7.2 22.4	18.9 39.1	29.7 40.0	31.5 43.0	Site Director: Kim English Phone: 303-239-4453
COCAINE					16.5 11.7	15.1 4.9	22.4 15.8	24.8 18.8	14.5 11.7	10.9 6.3	Male Arrestee Target Sample per Quarter: 168
CRACK & COCAINE					4.4 6.7	2.7 2.4	3.9 10.5	7.9 9.4	3.4 10.0	4.0 1.6	1999 County Census: 499,775
MARIJUANA & COCAINE					10.8 6.9	12.3 4.9	15.8 11.8	18.8 12.5	7.6 6.7	5.0 1.6	
OPIATES & COCAINE					2.6 1.1	1.4 0.0	3.9 2.6	3.6 3.1	1.4 0.0	2.5 0.0	Census Source: Population Estimates Program, Population
ANY 2 OR MORE DRUGS					26.6 29.2	20.5 24.4	23.7 26.3	34.5 42.2	29.7 29.3	25.2 24.2	Division, U.S. Bureau of the Censu Washington, D.C. March 9, 2000

		of Days L 30 Days	Ised		Mean Num ii	ber of Time n the Past 1		Arreste	d
		y Sex Females		# Days Females			y Sex Females		# Arrests Females
CRACK	197	130	10.0	12.3	COCAINE	378	190	1.4	1.3
COCAINE	153	44	5.6	5.6	MARIJUANA	406	128	1.6	1.4
MARIJUANA	482	177	12.1	10.5	OPIATES	32	11	1.1	1.7
OPIATES	35	13	16.6	18.7					
METHAMPHETAMINE	43	15	8.2	4.1					

Des Moines, Iowa

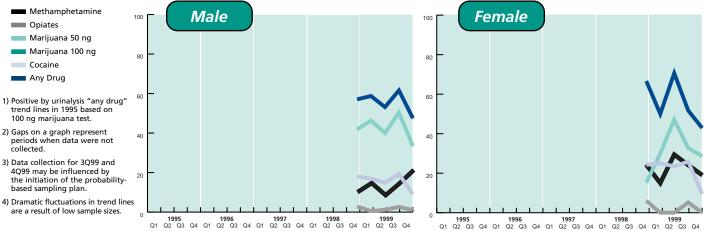
	catchment area: POLK COUNTY			Age of Bo	ooked Arr	estees (%)	Race	of Booke	d Arrestee	s (%)
$\langle \rangle \star \rangle$		Sample Size	15-20	21-25	26-30	31-35	36+	Black	White	Hispanic	Other
	Males	602	19.3	21.1	14.1	11.1	34.4	27.7	66.2	5.0	1.2
	Females	116	17.2	17.2	19.0	19.8	26.7	18.3	79.1	0.9	1.7

Percent Positive for Drugs, by Sex, Age, and Race

MALE FEMALE		Percent	t Positive			Percent	Positive I	by Age		Ρε	ercent Pos	itive by Ra	Percent Positive by Race			
	0 20	40	60	80 100	15-20	21-25	26-30	31-35	36+	Black	White	Hispanic	Other			
ANY DRUG				56.0 52.6	64.7 55.0	62.2 55.0	51.8 59.1	68.7 60.9	44.9 38.7	69.9 52.4	52.1 52.7	43.3 0.0	14.3 50.0			
COCAINE		I I		15.6 22.4	12.9 10.0	10.2 15.0	15.3 13.6	20.9 43.5	18.8 25.8	34.9 38.1	8.1 18.7	10.0 0.0	14.3 0.0			
MARIJUANA				43.4 33.6	59.5 50.0	56.7 50.0	41.2 31.8	40.3 21.7	28.0 22.6	51.8 33.3	41.3 33.0	36.7 0.0	0.0 50.0			
OPIATES				1.3 2.6	0.0 5.0	2.4 0.0	0.0 0.0	0.0 0.0	2.4 6.5	1.2 0.0	1.3 3.3	0.0 0.0	14.3 0.0			
METHAM- PHETAMINE		I		14.0 22.4	2.6 15.0	15.0 30.0	14.1 27.3	29.9 26.1	14.5 16.1	4.2 0.0	18.9 28.6	6.7 0.0	0.0 0.0			
РСР	t - 1			2.3 0.0	6.9 0.0	3.1 0.0	0.0 0.0	3.0 0.0	0.0 0.0	7.2 0.0	0.5 0.0	0.0 0.0	0.0 0.0			
MULTIPLE DRUGS		l		18.4 22.4	13.8 20.0	21.3 30.0	18.8 13.6	23.9 21.7	17.4 25.8	24.1 19.0	16.9 23.1	10.0 0.0	14.3 0.0			
			al Males al Females	(N) (N)	116 20	127 20	85 22	67 23	207 31	166 21	397 91	30 1	7 2			

Percent Positive for Drugs, by Offense Category

	N b	y Sex	Cocaine		Marijuana		Methamphetamine		ne PCP		Any Drug	
Offense	М	F	М	F	М	F	М	F	М	F	М	F
VIOLENT OFFENSE	141	18	12.8	16.7	35.5	33.3	9.2	5.6	0.7	0.0	46.8	44.4
Robbery	10	2	40.0	50.0	30.0	50.0	0.0	0.0	0.0	0.0	60.0	50.0
Assault	90	12	11.1	8.3	34.4	41.7	8.9	8.3	1.1	0.0	45.6	50.0
Weapons	10	1	10.0	0.0	40.0	0.0	20.0	0.0	0.0	0.0	50.0	0.0
Other Violent	40	4	15.0	25.0	42.5	0.0	7.5	0.0	0.0	0.0	47.5	25.0
PROPERTY OFFENSE	102	28	21.6	28.6	45.1	28.6	16.7	32.1	2.9	0.0	63.7	53.6
Larceny/Theft	47	17	29.8	11.8	40.4	35.3	17.0	29.4	0.0	0.0	68.1	47.1
Burglary	20	2	10.0	0.0	55.0	0.0	5.0	50.0	5.0	0.0	60.0	50.0
Stolen Vehicle	4	0	25.0	-	50.0	-	0.0	-	0.0	-	50.0	-
Other Property	38	11	21.1	54.5	44.7	27.3	21.1	36.4	5.3	0.0	60.5	72.7
DRUG OFFENSE	137	14	24.1	14.3	57.7	57.1	26.3	50.0	5.1	0.0	75.2	71.4
Drug Sales	42	6	38.1	33.3	47.6	66.7	28.6	33.3	11.9	0.0	71.4	83.3
Drug Possession	107	10	21.5	10.0	62.6	60.0	25.2	60.0	1.9	0.0	77.6	70.0
PROSTITUTION	1	2	100.0	100.0	100.0	100.0	0.0	0.0	0.0	0.0	100.0	100.0
OTHER OFFENSE	358	71	15.1	25.4	44.1	33.8	13.1	21.1	2.0	0.0	55.3	56.3





Educa of Booked A)	Current Housing of Booked Ar			Current Primary Sour of Booked Arrest		
Highest Grade Completed	Males	Females	Type of Place in Prior 30 Days	Males	Females	Primary Source in Prior 30 Days	Males	Females
6th Grade or Less	1.8	0.0	Public Housing	2.2	0.0	Welfare, Social Security Full / Part-Time Employment	6.2 72.5	13.0 56.5
7th to 9th Grade 10th to 12th Grade	15.3 63.8	13.9 62.6	House or Apartment Shelter	90.7 2.3	90.5 1.7	Other Legal	12.6	20.0
Above 12th Grade	19.0	23.5	Incarceration Facility	2.0	2.6	Illegal or None	8.7	10.4
			Treatment Facility No Fixed Residence	0.0 2.3	0.9 2.6			
			Other	0.5	1.7			

Self-Reported Drug Information

Age at First U	se (for	those admit	tting u	se)	Received Prior T	reatment ((%)	Ever Injected Drug	s Illegal	lly (%)
	N N	Males Mean Age		males Mean Age		Males	Females		Males	Females
Alcohol	586	14.0	112	15.1	Alcohol	30.5	25.9	Cocaine	24.6	18.3
Crack	213	24.6	45	23.5	Crack	21.1	42.2	Heroin	39.4	50.0
Cocaine	249	19.9	60	20.6	Cocaine	14.5	16.7	Methamphetamine	32.1	22.4
Marijuana	512	15.1	95	15.4	Marijuana	23.6	16.8			
Opiates	71	22.2	18	24.3	Opiates	21.1	16.7			
Methamphetamine	247	22.0	49	20.6	Methamphetamine	31.6	28.6			
PCP	55	17.4	7	17.0						

_ _

MALE FEMALE	\bigcap	Percent Reporting Use					ercent Rep	oorting Us	se by Age		Notes
	0	20	1 40	I 60	All Ages	15-20	21-25	26-30	31-35	36+	Hotes
CRACK					10.6 17.2	4.3 10.0	6.3 5.0	12.9 13.6	17.9 21.7	13.5 29.0	Site Director: Janet Zwick Phone: 515-281-4417
COCAINE					6.8 10.3	8.6 5.0	8.7 15.0	3.5 4.5	7.5 8.7	5.8 16.1	Male Arrestee Target Sample per Quarter: 117
CRACK & COCAINE					2.5 5.2	1.7 5.0	2.4 5.0	1.2 0.0	3.0 4.3	3.4 9.7	1999 County Census: 364,672
MARIJUANA & COCAINE					5.3 8.6	7.8 5.0	7.9 15.0	2.4 4.5	4.5 4.3	3.9 12.9	
OPIATES & COCAINE	1				0.7 1.7	0.0 0.0	0.0 0.0	0.0 0.0	1.5 0.0	1.4 6.5	Census Source: Population Estimates Program, Population
ANY 2 OR MORE DRUGS			-		23.1 32.8	18.3 25.0	23.6 30.0	29.4 40.9	31.3 34.8	20.3 32.3	Division, U.S. Bureau of the Censu Washington, D.C. March 9, 2000

	Number the Past	of Days L 30 Days	Ised		Mean Num ii	ber of Times n the Past 1.		l Arreste	ed
	-	y Sex Females		# Days Females			/ Sex Females		# Arrests Females
CRACK	64	20	9.8	11.3	COCAINE	94	26	2.0	0.8
COCAINE	41	12	4.4	6.9	MARIJUANA	261	39	1.3	0.9
MARIJUANA	286	53	12.4	11.6	OPIATES	8	3	0.5	0.7
OPIATES	12	4	5.7	8.8					
METHAMPHETAMINE	113	23	12.1	10.1					

Detroit, Michigan

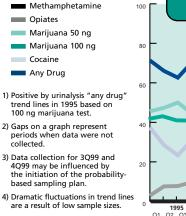
	catchment ar WAYNE COU			Age of Bo	ooked Arr	estees (%)	Race	of Booke	d Arrestee	s (%)
		Sample Size	15-20	21-25	26-30	31-35	36+	Black	White	Hispanic	Other
) x	Males	886	18.4	23.4	16.4	12.4	29.5	77.9	19.8	1.4	0.9
	Females	61	14.8	18.0	19.7	11.5	36.1	83.6	13.1	1.6	1.6

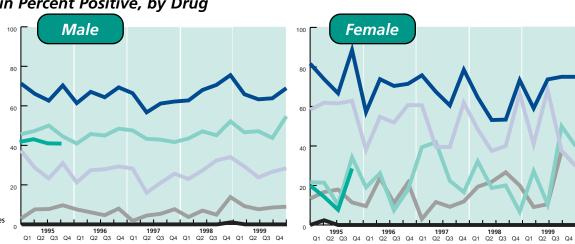
Percent Positive for Drugs, by Sex, Age, and Race

MALE FEMALE		Percent Positive				Percent	t Positive	by Age		Percent Positive by Race			
	0 2	l :0 4	40 60	I 80 100	15-20	21-25	26-30	31-35	36+	Black	White	Hispanic	Other
ANY DRUG				65.3 68.9	66.3 66.7	69.1 72.7	59.3 58.3	55.5 71.4	69.3 72.7	67.3 68.6	58.9 75.0	58.3 0.0	50.0 100.0
COCAINE			-	27.0 45.9	5.5 0.0	11.1 36.4	19.3 33.3	38.2 71.4	52.5 68.2	27.0 43.1	28.0 62.5	33.3 0.0	0.0 100.0
MARIJUANA				47.9 26.2	65.0 66.7	65.2 36.4	51.7 25.0	39.1 0.0	24.9 13.6	49.3 29.4	43.4 12.5	33.3 0.0	37.5 0.0
OPIATES				8.6 16.4	1.8 0.0	1.9 0.0	4.8 8.3	4.5 14.3	21.8 36.4	7.5 15.7	13.1 25.0	0.0 0.0	12.5 0.0
METHAM- PHETAMINE	1			0.0 0.0	0.0 0.0	0.0 0.0	0.0 0.0	0.0 0.0	0.0 0.0	0.0 0.0	0.0 0.0	0.0 0.0	0.0 0.0
РСР	1			0.1 0.0	0.0 0.0	0.5 0.0	0.0 0.0	0.0 0.0	0.0 0.0	0.1 0.0	0.0 0.0	0.0 0.0	0.0 0.0
MULTIPLE DRUGS				16.3 16.4	6.1 0.0	8.7 0.0	13.8 8.3	24.5 14.3	26.4 36.4	15.5 15.7	20.6 25.0	8.3 0.0	0.0 0.0
			Total Males Total Femal	(N) es (N)	163 9	207 11	145 12	110 7	261 22	689 51	175 8	12 1	8 1

Percent Positive for Drugs, by Offense Category

	N b	y Sex	Сос	aine	Marij	uana	Methamp	ohetamine	Р	СР	Any	Drug
Offense	М	F	М	F	М	F	М	F	М	F	м	F
VIOLENT OFFENSE	296	11	20.3	9.1	51.4	36.4	0.0	0.0	0.0	0.0	61.8	45.5
Robbery	72	3	30.6	0.0	55.6	33.3	0.0	0.0	0.0	0.0	70.8	33.3
Assault	124	6	15.3	16.7	49.2	50.0	0.0	0.0	0.0	0.0	55.6	66.7
Weapons	33	1	15.2	0.0	57.6	0.0	0.0	0.0	0.0	0.0	63.6	0.0
Other Violent	75	1	20.0	0.0	48.0	0.0	0.0	0.0	0.0	0.0	62.7	0.0
PROPERTY OFFENSE	211	24	34.1	41.7	43.1	37.5	0.0	0.0	0.0	0.0	66.8	75.0
Larceny/Theft	41	0	48.8	-	39.0	-	0.0	-	0.0	-	75.6	-
Burglary	28	1	28.6	100.0	50.0	0.0	0.0	0.0	0.0	0.0	57.1	100.0
Stolen Vehicle	24	3	16.7	0.0	54.2	33.3	0.0	0.0	0.0	0.0	66.7	33.3
Other Property	121	20	33.1	45.0	42.1	40.0	0.0	0.0	0.0	0.0	66.9	80.0
DRUG OFFENSE	143	7	31.5	71.4	61.5	14.3	0.0	0.0	0.7	0.0	81.8	85.7
Drug Sales	3	0	0.0	-	66.7	-	0.0	-	0.0	-	66.7	-
Drug Possession	140	7	32.1	71.4	61.4	14.3	0.0	0.0	0.7	0.0	82.1	85.7
PROSTITUTION	2	3	50.0	100.0	100.0	0.0	0.0	0.0	0.0	0.0	100.0	100.0
OTHER OFFENSE	285	20	27.0	55.0	41.1	10.0	0.0	0.0	0.0	0.0	59.6	60.0







Educa of Booked A		,	Current Housing of Booked Ar			Current Primary Source of Income of Booked Arrestees (%)				
Highest Grade Completed	Males	Females	Type of Place in Prior 30 Days	Males	Females	Primary Source in Prior 30 Days	Males	Females		
6th Grade or Less	1.8	3.3	Public Housing	1.1	0.0	Welfare, Social Security	7.2	20.0		
7th to 9th Grade	11.1	9.8	House or Apartment	93.0	100.0	Full / Part-Time Employment		46.7		
10th to 12th Grade	73.6	70.5	Shelter	1.4	0.0	Other Legal	11.3	13.3		
Above 12th Grade	13.5	16.4	Incarceration Facility	0.9	0.0	Illegal or None	8.2	20.0		
			Treatment Facility	0.2	0.0					
			No Fixed Residence	1.8	0.0					
			Other	1.6	0.0					

Self-Reported Drug Information

Age at First U	se (for	those admit	ting u	se)	Received Prior T	reatment ((%)	Ever Injected Drugs Illegally (%)			
	N N	Males Mean Age		males Mean Age		Males	Females		Males	Females	
Alcohol	817	15.2	58	17.0	Alcohol	15.3	6.9	Cocaine	10.7	5.9	
Crack	255	26.4	28	25.5	Crack	34.1	32.1	Heroin	50.4	58.3	
Cocaine	206	21.3	17	20.2	Cocaine	9.7	0.0	Methamphetamine	16.7	0.0	
Marijuana	726	15.7	50	16.8	Marijuana	9.5	2.0				
Opiates	122	23.6	12	22.5	Opiates	34.4	50.0				
Methamphetamine	36	20.6	4	15.8	Methamphetamine	5.6	0.0				
PCP	61	17.8	3	20.3	·						

MALE FEMALE	\square	Per	Percent Reporting Use		Use	Pe	ercent Rep	oorting Us	e by Age		Notes
	0	20	1 40	60	80 All Ages	15-20	21-25	26-30	31-35	36+	notes
CRACK					18.1 36.1	1.8 0.0	3.9 9.1	13.1 33.3	30.0 71.4	37.3 54.5	Site Director: Tim Bynum Phone: 517-355-2196
COCAINE					3.7 0.0	1.8 0.0	2.9 0.0	4.8 0.0	2.7 0.0	5.4 0.0	Male Arrestee Target Sample per Quarter: 516
CRACK & COCAINE	t.				2.0 0.0	0.6 0.0	0.5 0.0	3.4 0.0	1.8 0.0	3.4 0.0	1999 County Census: 2,106,495
MARIJUANA & COCAINE					2.9 0.0	1.8 0.0	2.4 0.0	4.1 0.0	2.7 0.0	3.5 0.0	
OPIATES & COCAINE	1				1.2 0.0	0.0 0.0	1.0 0.0	1.4 0.0	0.0 0.0	2.7 0.0	Census Source: Population Estimates Program, Population
ANY 2 OR MORE DRUGS	;				17.0 26.2	5.0 0.0	7.3 9.1	15.3 25.0	20.9 28.6	31.3 45.5	Division, U.S. Bureau of the Cens Washington, D.C. March 9, 2000

	Number the Past	of Days L 30 Days	lsed		Mean Numi ii	ber of Time: h the Past 1.		d Arreste	ed
	-	y Sex Females		# Days Females			/ Sex Females		# Arrests Females
CRACK	160	22	13.7	12.3	COCAINE	239	28	0.6	0.6
COCAINE	33	0	10.2	-	MARIJUANA	424	16	0.6	0.3
MARIJUANA	461	25	13.1	12.8	OPIATES	76	10	0.7	0.1
OPIATES	68	10	18.2	13.9					
METHAMPHETAMINE	0	0	-	-					

Ft. Lauderdale, Florida

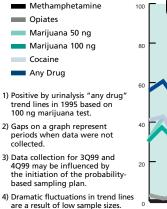
CATCHMENT AREA: Race of Booked Arrestees (%) BROWARD COUNTY Age of Booked Arrestees (%) Sample Size 15-20 21-25 26-30 31-35 36+ Black White Hispanic Other 829 18.6 14.5 37.5 50.8 42.3 Males 14.7 14.7 6.1 0.8 330 18.9 15.2 20.4 48.9 46.5 4.0 Females 11.9 33.5 0.6

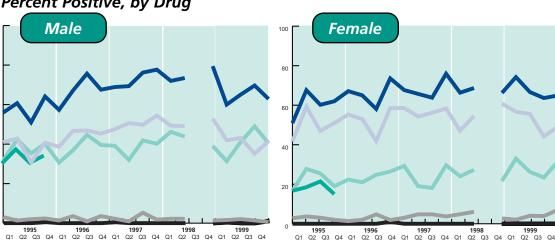
Percent Positive for Drugs, by Sex, Age, and Race

MALE FEMALE		Percent Positive					Percent	Positive I	by Age		Percent Positive by Race			
	0	20	1 40	60	80 100	15-20	21-25	26-30	31-35	36+	Black	White	Hispanic	Other
ANY DRUG					63.8 67.9	71.9 64.1	70.6 53.2	64.7 70.0	59.5 79.1	58.8 70.0	67.1 60.9	61.3 73.9	52.0 84.6	85.7 50.0
COCAINE					41.0 52.1	24.8 30.8	28.8 24.2	45.4 52.0	47.9 71.6	49.0 63.6	40.1 43.5	43.0 61.4	34.0 46.2	57.1 50.0
MARIJUANA					39.3 28.5	63.6 48.7	60.8 40.3	42.9 34.0	27.3 20.9	22.7 16.4	46.1 32.9	31.5 22.2	36.0 53.8	57.1 0.0
OPIATES					1.4 3.9	0.0 0.0	1.3 3.2	0.8 2.0	3.3 4.5	1.6 6.4	0.5 0.6	2.9 7.2	0.0 7.7	0.0 0.0
METHAM- PHETAMINE	1				0.4 0.0	0.0 0.0	1.3 0.0	0.0 0.0	0.8 0.0	0.0 0.0	0.0 0.0	0.6 0.0	2.0 0.0	0.0 0.0
РСР	1				0.0 0.0	0.0 0.0	0.0 0.0	0.0 0.0						
MULTIPLE DRUGS					18.0 16.1	16.5 15.4	21.6 12.9	24.4 18.0	17.4 17.9	14.6 15.5	19.3 16.1	16.0 15.7	20.0 23.1	28.6 0.0
				al Males al Females	(N) (N)	121 39	153 62	119 50	121 67	308 110	419 161	349 153	50 13	7 2

Percent Positive for Drugs, by Offense Category

	N b	y Sex	Соса	ine	Marij	juana	Methamp	ohetamine	P	СР	Any	Drug
Offense	М	F	м	F	М	F	М	F	М	F	М	F
VIOLENT OFFENSE	143	56	25.2	26.8	38.5	26.8	0.0	0.0	0.0	0.0	51.0	44.6
Robbery	14	2	42.9	0.0	50.0	50.0	0.0	0.0	0.0	0.0	78.6	50.0
Assault	120	53	24.2	28.3	37.5	24.5	0.0	0.0	0.0	0.0	49.2	43.4
Weapons	8	1	12.5	0.0	62.5	100.0	0.0	0.0	0.0	0.0	62.5	100.0
Other Violent	10	1	20.0	0.0	50.0	0.0	0.0	0.0	0.0	0.0	50.0	0.0
PROPERTY OFFENSE	112	60	47.3	45.0	42.0	35.0	0.0	0.0	0.0	0.0	69.6	68.3
Larceny/Theft	41	38	41.5	39.5	43.9	31.6	0.0	0.0	0.0	0.0	68.3	63.2
Burglary	22	3	68.2	0.0	54.5	66.7	0.0	0.0	0.0	0.0	81.8	66.7
Stolen Vehicle	10	3	50.0	66.7	30.0	0.0	0.0	0.0	0.0	0.0	50.0	66.7
Other Property	53	18	41.5	61.1	41.5	44.4	0.0	0.0	0.0	0.0	69.8	83.3
DRUG OFFENSE	213	93	63.8	79.6	45.5	34.4	1.4	0.0	0.0	0.0	86.4	91.4
Drug Sales	33	3	57.6	33.3	51.5	33.3	0.0	0.0	0.0	0.0	81.8	66.7
Drug Possession	189	91	65.6	80.2	45.0	35.2	1.6	0.0	0.0	0.0	87.8	92.3
PROSTITUTION	3	9	0.0	88.9	0.0	11.1	0.0	0.0	0.0	0.0	0.0	88.9
OTHER OFFENSE	426	146	35.4	51.4	38.7	26.7	0.5	0.0	0.0	0.0	59.4	65.1







Educa of Booked A)	Current Housing of Booked Ar	· · · · · · · · · · · · · · · · · · ·		Current Primary Sour of Booked Arrest		
Highest Grade Completed	Males	Females	Type of Place in Prior 30 Days	Males	Females	Primary Source in Prior 30 Days	Males	Females
6th Grade or Less 7th to 9th Grade 10th to 12th Grade Above 12th Grade	1.9 12.6 62.0 23.6	0.9 12.1 59.7 27.3	Public Housing House or Apartment Shelter Incarceration Facility Treatment Facility No Fixed Residence Other	1.3 92.6 0.2 1.3 0.2 3.0 1.2	2.1 92.1 0.0 0.0 0.0 5.2 0.6	Welfare, Social Security Full / Part-Time Employment Other Legal Illegal or None	3.6 79.0 6.9 10.5	7.3 51.5 26.4 14.8

Self-Reported Drug Information

Age at First U	se (for a	those admi	tting u	ise)	Received Prior T	reatment ((%)	Ever Injected Drugs Illegally (%)		
	N N	Viales Mean Age		males Mean Age		Males	Females		Males	Females
Alcohol	776	15.1	299	16.5	Alcohol	13.4	13.7	Cocaine	16.3	15.2
Crack	267	25.6	143	25.6	Crack	29.6	36.4	Heroin	49.5	52.5
Cocaine	350	19.5	158	20.2	Cocaine	16.6	15.2	Methamphetamine	15.7	12.9
Marijuana	655	15.1	249	16.3	Marijuana	8.2	8.0			
Opiates	103	21.6	40	23.2	Opiates	13.6	20.0			
Methamphetamine	70	20.7	31	20.0	Methamphetamine	5.7	0.0			
PCP	74	18.5	25	16.9						

MALE FEMALE	Per	rcent Rep	porting l	Jse	Percent Reporting Use by Age					Notes	
	0	1 20	1 40	I 60	All Ages	15-20	21-25	26-30	31-35	36+	notes
CRACK					20.9 29.4	4.1 5.1	7.2 9.7	15.3 24.0	27.3 43.3	33.8 43.6	Site Director: Dale Chitwood Phone: 305-284-6176
COCAINE					12.1 12.7	5.0 2.6	13.1 12.9	18.5 20.0	18.3 10.4	9.8 13.6	Male Arrestee Target Sample per Quarter: 168
CRACK & COCAINE					4.0 4.8	0.8 0.0	2.6 1.6	5.0 8.0	7.4 6.0	4.2 6.4	1999 County Census: 1,535,468
MARIJUANA & COCAINE					8.9 7.9	5.0 2.6	11.8 11.3	13.4 10.0	12.5 6.0	6.2 7.3	
OPIATES & COCAINE	1				0.2 1.5	0.8 0.0	0.0 1.6	0.0 2.0	0.0 1.5	0.3 1.8	Census Source: Population Estimates Program, Population
ANY 2 OR MORE DRUGS					21.0 23.1	11.6 12.8	22.2 19.4	24.6 24.5	26.7 22.4	20.8 28.2	Division, U.S. Bureau of the Cens Washington, D.C. March 9, 2000

		of Days L 30 Days	lsed		Mean Numi ii	ber of Time: n the Past 1			ed
		y Sex Females		# Days Females			y Sex Females		# Arrests Females
CRACK	173	97	13.8	16.4	COCAINE	340	172	0.9	1.0
COCAINE	100	42	8.4	5.1	MARIJUANA	326	94	1.0	0.9
MARIJUANA	371	131	14.3	11.2	OPIATES	12	13	0.8	0.9
OPIATES	10	10	12.9	14.8					
METHAMPHETAMINE	6	0	8	-					

Houston, Texas



CATCHMENT AREA: Race of Booked Arrestees (%) Age of Booked Arrestees (%) HARRIS COUNTY Sample Size 15-20 21-25 26-30 31-35 36+ Black White Hispanic Other Males 883 20.8 14.9 28.5 56.2 16.2 26.7 24.6 11.2 0.9 679 23.5 18.0 15.2 56.6 25.8 17.1 Females 20.5 22.9 0.6


Representing the City of Houston

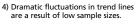
Percent Positive for Drugs, by Sex, Age, and Race

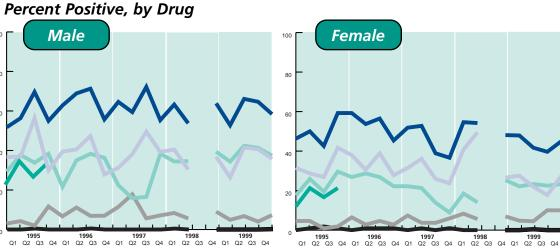
MALE FEMALE	Percent Positive					Percent	Positive I	by Age		Ρε	ercent Pos	itive by Ra	ice
	0 20	40	60	80 100	15-20	21-25	26-30	31-35	36+	Black	White	Hispanic	Other
ANY DRUG				59.5 43.3	70.5 36.7	57.9 40.9	53.4 44.3	61.6 54.4	53.8 43.2	69.0 44.5	58.0 48.0	41.9 33.6	12.5 0.0
COCAINE				35.7 23.3	26.3 5.8	26.8 11.3	35.1 25.4	51.5 43.7	44.6 35.5	40.9 21.1	35.0 30.9	26.3 19.8	0.0 0.0
MARIJUANA		•		38.2 22.8	62.7 31.7	43.7 28.3	35.1 23.8	29.3 15.5	18.3 13.5	45.8 25.5	37.8 22.3	23.3 15.5	12.5 0.0
OPIATES				6.2 6.9	10.1 9.4	8.2 10.7	3.1 4.9	3.0 3.9	4.4 4.5	8.5 9.6	4.2 4.6	3.0 1.7	0.0 0.0
METHAM- PHETAMINE				0.1 0.1	0.5 0.0	0.0 0.6	0.0 0.0	0.0 0.0	0.0 0.0	0.0 0.0	0.7 0.6	0.0 0.0	0.0 0.0
РСР	-			6.5 3.1	14.7 6.5	10.9 5.0	1.5 2.5	1.0 1.0	0.8 0.0	11.3 4.7	0.7 1.1	0.0 0.9	0.0 0.0
MULTIPLE DRUGS				21.0 10.6	29.0 13.7	22.4 11.3	20.6 9.8	21.2 7.8	13.1 9.7	27.2 13.0	17.5 9.7	10.6 4.3	0.0 0.0
			tal Males tal Females	(N) (N)	217 139	183 159	131 122	99 103	251 155	496 384	143 175	236 116	8 4

Percent Positive for Drugs, by Offense Category

	N k	oy Sex	Соса	ine	Marij	uana	Methamp	ohetamine	Р	СР	Any	Drug
Offense	М	F	М	F	М	F	М	F	М	F	м	F
VIOLENT OFFENSE	141	68	30.5	11.8	36.9	16.2	0.0	0.0	0.0	1.5	57.4	26.5
Robbery	25	1	40.0	0.0	52.0	0.0	0.0	0.0	0.0	0.0	72.0	0.0
Assault	92	62	30.4	9.7	34.8	16.1	0.0	0.0	0.0	1.6	58.7	24.2
Weapons	18	1	44.4	0.0	38.9	0.0	0.0	0.0	0.0	0.0	66.7	0.0
Other Violent	11	4	9.1	50.0	18.2	25.0	0.0	0.0	0.0	0.0	18.2	75.0
PROPERTY OFFENSE	193	90	45.1	15.6	37.8	25.6	0.0	0.0	5.7	5.6	66.3	43.3
Larceny/Theft	72	45	44.4	22.2	27.8	22.2	0.0	0.0	1.4	4.4	56.9	46.7
Burglary	42	0	47.6	-	38.1	-	0.0	-	4.8	-	71.4	-
Stolen Vehicle	25	2	52.0	0.0	48.0	0.0	0.0	0.0	8.0	0.0	80.0	50.0
Other Property	60	45	40.0	8.9	46.7	31.1	0.0	0.0	10.0	6.7	66.7	40.0
DRUG OFFENSE	202	60	46.0	55.0	52.0	38.3	0.5	0.0	10.4	1.7	75.2	78.3
Drug Sales	30	8	73.3	75.0	60.0	12.5	0.0	0.0	23.3	0.0	90.0	87.5
Drug Possession	176	54	42.0	51.9	50.6	40.7	0.6	0.0	9.1	1.9	73.3	75.9
PROSTITUTION	5	9	60.0	77.8	40.0	44.4	0.0	0.0	0.0	0.0	80.0	77.8
OTHER OFFENSE	448	510	32.1	22.5	32.8	21.4	0.0	0.2	7.6	3.3	53.3	41.2









Educa of Booked A)	Current Housing of Booked Ar			Current Primary Sour of Booked Arrest		
Highest Grade Completed	Males	Females	Type of Place in Prior 30 Days	Males	Females	Primary Source in Prior 30 Days	Males	Females
6th Grade or Less 7th to 9th Grade 10th to 12th Grade Above 12th Grade	5.1 19.0 60.5 15.4	1.8 14.0 60.9 23.3	Public Housing House or Apartment Shelter Incarceration Facility Treatment Facility No Fixed Residence Other	16.6 77.1 0.9 1.4 0.7 3.2 0.2	27.4 69.7 0.3 0.3 0.3 2.1 0.0	Welfare, Social Security Full / Part-Time Employment Other Legal Illegal or None	3.9 75.3 14.7 6.2	12.0 60.0 22.3 5.8

Self-Reported Drug Information

Age at First U	se (for	those admi	tting u	ise)	Received Prior T	reatment ((%)	Ever Injected Drugs Illegally (%)		
	N N	Males Mean Age		males Mean Age		Males	Females		Males	Females
Alcohol	791	14.8	565	16.3	Alcohol	9.9	8.8	Cocaine	26.2	22.1
Crack	188	26.8	131	26.1	Crack	34.6	36.6	Heroin	65.4	60.7
Cocaine	196	20.8	149	20.4	Cocaine	15.8	13.4	Methamphetamine	41.9	25.5
Marijuana	588	15.5	395	16.4	Marijuana	7.1	7.3			
Opiates	52	22.2	28	21.7	Opiates	25.0	17.9			
Methamphetamine	62	19.6	47	19.3	Methamphetamine	11.3	6.4			
PCP	67	17.9	23	18.3	·					

MALE FEMALE		Per	rcent Rej	oorting	Use	Percent Reporting Use by Age					Notes
	0	20	1 40	6 0	All Ages	15-20	21-25	26-30	31-35	36+	notes
CRACK					15.1 10.5	2.3 0.7	3.8 1.9	16.0 12.3	28.3 21.4	28.8 19.4	Site Director: Ron Peters Phone: 713-500-9642
COCAINE					7.1 4.9	4.6 5.0	7.7 0.6	10.7 6.6	9.1 8.7	6.4 5.2	Male Arrestee Target Sample per Quarter: 504
CRACK & COCAINE					2.9 2.1	0.9 0.7	0.5 0.0	4.6 3.3	6.1 3.9	4.4 3.2	1999 County Census: 3,250,404
MARIJUANA & COCAINE					4.4 3.1	3.7 3.6	4.4 0.6	6.9 4.1	6.1 2.9	3.2 4.5	
OPIATES & COCAINE					0.5 0.1	0.0 0.0	0.0 0.0	0.8 0.0	1.0 1.0	0.8 0.0	Census Source: Population Estimates Program, Population
ANY 2 OR MORE DRUGS					16.0 12.6	12.9 10.9	12.6 6.3	19.8 16.4	20.2 11.7	17.6 18.1	Division, U.S. Bureau of the Censu Washington, D.C. March 9, 2000

		of Days L 30 Days	Jsed		Mean Numi ii	ber of Time: n the Past 1		l Arreste	ed
		y Sex Females		# Days Females			/ Sex Females		# Arrests Females
CRACK	133	71	14.2	14.6	COCAINE	315	158	0.9	0.7
COCAINE	63	33	6.8	5.6	MARIJUANA	337	155	0.8	0.5
MARIJUANA	345	204	13.8	12.1	OPIATES	55	47	0.6	0.7
OPIATES	8	4	14.9	11.3					
METHAMPHETAMINE	4	7	6.8	5.0					

Indianapolis, Indiana

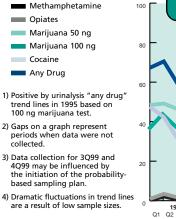
	catchment are MARION COU			Age of Bo	ooked Arr	estees (%)	Race	of Booke	d Arrestee	s (%)
*		Sample Size	15-20	21-25	26-30	31-35	36+	Black	White	Hispanic	Other
	Males	652	14.1	20.4	17.2	15.1	33.2	54.7	44.2	0.8	0.3
	Females	419	13.5	15.6	20.9	16.3	33.7	52.8	47.0	0.0	0.2

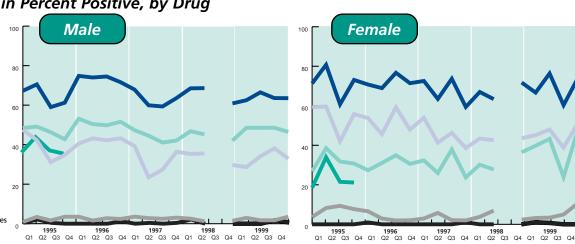
Percent Positive for Drugs, by Sex, Age, and Race

MALE FEMALE			Percent	Positive		Ý	Percen	t Positive	by Age		Po	ercent Pos	sitive by Ra	Percent Positive by Race			
	0	1 20	∎ 40	I 60	80 100	15-20	21-25	26-30	31-35	36+	Black	White	Hispanic	Other			
ANY DRUG					64.1 69.2	70.7 67.9	69.9 63.1	58.0 75.9	69.4 77.9	58.3 65.0	74.0 71.0	52.7 67.4	40.0	0.0 0.0			
COCAINE					33.7 45.1	19.6 17.9	21.8 20.0	34.8 55.2	46.9 61.8	40.3 53.6	45.4 52.1	19.8 36.8	0.0 -	0.0 0.0			
MARIJUANA					48.0 37.5	69.6 64.3	65.4 49.2	42.0 37.9	50.0 33.8	30.6 23.6	51.1 34.1	44.9 42.5	40.0	0.0 0.0			
OPIATES					2.5 4.8	0.0 0.0	2.3 3.1	0.0 4.6	3.1 2.9	4.6 8.6	2.9 4.6	1.8 5.2	0.0 -	0.0 0.0			
METHAM- PHETAMINE	1				0.6 0.5	0.0 0.0	0.8 0.0	1.8 1.1	1.0 1.5	0.0 0.0	0.0 0.0	1.4 1.0	0.0	0.0 0.0			
РСР	1				1.5 0.5	7.6 1.8	1.5 1.5	0.0 0.0	1.0 0.0	0.0 0.0	2.9 0.9	0.0 0.0	0.0	0.0 0.0			
MULTIPLE DRUGS					20.9 17.4	22.8 16.1	19.5 10.8	19.6 20.7	31.6 20.6	16.7 17.9	26.9 19.8	14.1 15.5	0.0 -	0.0 0.0			
				al Males al Females	(N) (N)	92 56	133 65	112 87	98 68	216 140	350 217	283 193	5 0	2 1			

Percent Positive for Drugs, by Offense Category

	N b	y Sex	Соса	ine	Marij	uana	Methamp	hetamine	P	СР	Any	Drug
Offense	М	F	М	F	М	F	М	F	М	F	М	F
VIOLENT OFFENSE	126	58	30.2	24.1	50.0	39.7	0.0	1.7	0.8	0.0	61.1	58.6
Robbery	11	2	27.3	50.0	63.6	0.0	0.0	0.0	0.0	0.0	72.7	50.0
Assault	86	44	29.1	25.0	46.5	40.9	0.0	2.3	0.0	0.0	58.1	56.8
Weapons	18	6	38.9	16.7	61.1	33.3	0.0	0.0	5.6	0.0	72.2	66.7
Other Violent	11	6	27.3	16.7	45.5	50.0	0.0	0.0	0.0	0.0	54.5	66.7
PROPERTY OFFENSE	108	104	42.6	43.3	42.6	33.7	0.0	0.0	0.0	0.0	65.7	66.3
Larceny/Theft	42	54	45.2	46.3	45.2	42.6	0.0	0.0	0.0	0.0	71.4	72.2
Burglary	20	4	35.0	25.0	55.0	25.0	0.0	0.0	0.0	0.0	65.0	50.0
Stolen Vehicle	10	7	50.0	42.9	20.0	28.6	0.0	0.0	0.0	0.0	50.0	57.1
Other Property	36	47	41.7	44.7	38.9	29.8	0.0	0.0	0.0	0.0	63.9	68.1
DRUG OFFENSE	157	100	38.9	53.0	52.2	44.0	0.0	1.0	2.5	2.0	69.4	80.0
Drug Sales	26	6	34.6	50.0	57.7	50.0	0.0	0.0	3.8	16.7	69.2	83.3
Drug Possession	131	94	39.7	53.2	51.1	43.6	0.0	1.1	2.3	1.1	69.5	79.8
PROSTITUTION	2	40	0.0	95.0	50.0	27.5	0.0	0.0	0.0	0.0	50.0	100.0
OTHER OFFENSE	258	117	29.1	33.3	46.5	37.6	1.6	0.0	1.9	0.0	61.6	57.3







Educa of Booked A		,	Current Housing of Booked Ar			Current Primary Sour of Booked Arrest		
Highest Grade Completed	Males	Females	Type of Place in Prior 30 Days	Males	Females	Primary Source in Prior 30 Days	Males	Females
6th Grade or Less 7th to 9th Grade 10th to 12th Grade Above 12th Grade	1.9 12.2 71.3 14.7	1.0 15.3 63.7 20.0	Public Housing House or Apartment Shelter Incarceration Facility Treatment Facility No Fixed Residence Other	3.2 92.8 0.3 2.0 0.6 0.5 0.6	6.2 90.2 0.7 0.7 0.2 1.7 0.2	Welfare, Social Security Full / Part-Time Employment Other Legal Illegal or None	4.5 80.3 8.5 6.8	10.7 56.4 16.7 16.2

Self-Reported Drug Information

Age at First U	se (for	those admi	tting u	ise)	Received Prior Treatment (%)			Ever Injected Drugs Illegally (%)			
	N N	Males Mean Age		males Mean Age		Males	Females		Males	Females	
Alcohol	631	14.7	396	16.0	Alcohol	26.9	21.5	Cocaine	21.8	28.8	
Crack	228	27.1	217	25.6	Crack	21.1	37.3	Heroin	54.2	63.8	
Cocaine	261	21.2	184	21.3	Cocaine	13.4	20.7	Methamphetamine	20.5	21.2	
Marijuana	562	15.4	343	16.2	Marijuana	13.2	8.2				
Opiates	72	22.0	47	23.3	Opiates	20.8	19.1				
Methamphetamine	78	22.5	52	22.2	Methamphetamine	2.6	13.5				
PCP	58	18.9	15	18.1							

FEMALE Percent Report		oorting l	Use	Percent Reporting Use by Age					Notes		
	0	20	40	I 60	All Ages	15-20	21-25	26-30	31-35	36+	
CRACK					19.4 35.6	2.2 12.5	3.8 15.4	21.4 48.3	33.0 44.1	29.3 42.9	Site Directors: Ed McGarrell Phone: 812-855-2965
COCAINE					8.6 6.9	4.3 8.9	6.8 0.0	15.2 8.0	10.2 8.8	7.4 7.9	and Melinda Haag Phone: 317-327-3121
CRACK & COCAINE					5.1 4.5	1.1 3.6	1.5 0.0	9.8 6.9	7.1 5.9	5.6 5.0	Male Arrestee Target Sample per Quarter: 168
MARIJUANA & COCAINE					6.6 5.5	4.3 8.9	6.0 0.0	10.7 8.0	8.2 2.9	5.1 6.4	1999 County Census: 810,946
OPIATES & COCAINE	1				0.9 0.5	0.0 0.0	0.0 0.0	2.7 1.1	1.0 0.0	0.9 0.7	Census Source: Population Estimates Program, Population
ANY 2 OR MORE DRUGS					22.5 31.3	14.1 27.3	14.4 24.6	25.0 41.2	36.1 29.4	23.8 30.7	Division, U.S. Bureau of the Cens Washington, D.C. March 9, 2000

		of Days L 30 Days	Ised		Mean Num ii	ber of Time. n the Past 1			ed
		y Sex Females		# Days Females			y Sex Females		# Arrests Females
CRACK	126	149	11.2	12.8	COCAINE	220	189	1.1	1.1
COCAINE	56	29	6.1	4.7	MARIJUANA	313	157	1.0	0.9
MARIJUANA	342	209	13.2	10.8	OPIATES	16	20	1.5	0.5
OPIATES	15	10	15.3	21.1					
METHAMPHETAMINE	6	5	7.3	3.8					

Laredo, Texas

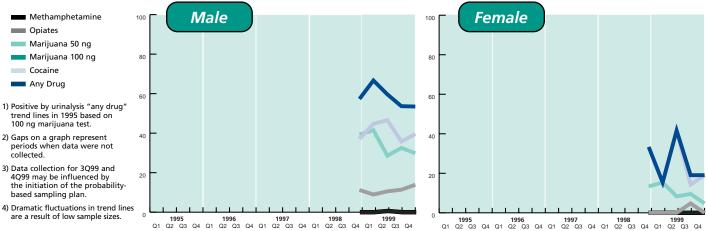
	CATCHMENT AREA: WEBB COUNTY			Age of Bo	ooked Arr	estees (%)		Race	of Booke	d Arrestee	s (%)
		Sample Size	15-20	21-25	26-30	31-35	36+	Black	White	Hispanic	Other
the second	Males	551	21.9	23.5	17.1	15.3	22.2	0.9	3.1	96.0	0.0
~	Females	67	16.4	28.4	20.9	13.4	20.9	0.0	3.0	95.5	1.5

Percent Positive for Drugs, by Sex, Age, and Race

MALE FEMALE		Per	rcent Positive			Percent	Positive l	by Age		Percent Positive by Race			
	0 2	0 4	I I 10 60	80 100	15-20	21-25	26-30	31-35	36+	Black	White	Hispanic	Other
ANY DRUG				58.3 22.4	71.7 27.3	55.8 42.1	55.3 14.3	63.1 11.1	45.9 7.1	60.0 -	52.9 50.0	58.4 21.9	- 0.0
COCAINE		1	•	41.9 20.9	38.3 27.3	40.3 36.8	47.9 14.3	52.4 11.1	34.4 7.1	40.0 -	35.3 50.0	42.2 20.3	0.0
MARIJUANA				32.7 9.0	55.8 27.3	37.2 10.5	18.1 0.0	33.3 0.0	14.8 7.1	40.0 -	35.3 0.0	32.5 9.4	0.0
OPIATES				11.3 1.5	14.2 9.1	10.9 0.0	7.4 0.0	13.1 0.0	9.8 0.0	0.0 -	5.9 0.0	11.5 1.6	- 0.0
METHAM- PHETAMINE				0.2 0.0	0.0 0.0	0.0 0.0	0.0 0.0	0.0 0.0	0.8 0.0	0.0 -	0.0 0.0	0.2 0.0	0.0
РСР	1			0.0 0.0	0.0 0.0	0.0 0.0	0.0 0.0	0.0 0.0	0.0 0.0	0.0 -	0.0 0.0	0.0 0.0	0.0
MULTIPLE DRUGS				23.6 7.5	32.5 27.3	27.1 5.3	16.0 0.0	28.6 0.0	12.3 7.1	20.0 -	23.5 0.0	23.6 7.8	0.0
			Total Males Total Females	(N) (N)	120 11	129 19	94 14	84 9	122 14	5 0	17 2	529 64	0 1

Percent Positive for Drugs, by Offense Category

	N b	y Sex	Соса	aine	Mari	juana	Methamp	ohetamine	Р	СР	Any	Drug
Offense	М	F	М	F	М	F	М	F	М	F	м	F
VIOLENT OFFENSE	139	16	46.8	31.3	30.2	12.5	0.0	0.0	0.0	0.0	58.3	31.3
Robbery	9	0	100.0	-	66.7	-	0.0	-	0.0	-	100.0	-
Assault	100	15	39.0	33.3	25.0	13.3	0.0	0.0	0.0	0.0	52.0	33.3
Weapons	6	0	66.7	-	66.7	-	0.0	-	0.0	-	66.7	-
Other Violent	29	2	51.7	50.0	24.1	0.0	0.0	0.0	0.0	0.0	62.1	50.0
PROPERTY OFFENSE	113	29	49.6	17.2	46.9	6.9	0.0	0.0	0.0	0.0	73.5	20.7
Larceny/Theft	55	27	56.4	18.5	49.1	7.4	0.0	0.0	0.0	0.0	80.0	22.2
Burglary	36	1	55.6	0.0	55.6	100.0	0.0	0.0	0.0	0.0	77.8	100.0
Stolen Vehicle	13	1	38.5	0.0	30.8	0.0	0.0	0.0	0.0	0.0	53.8	0.0
Other Property	23	2	34.8	0.0	43.5	0.0	0.0	0.0	0.0	0.0	65.2	0.0
DRUG OFFENSE	174	15	46.0	20.0	40.2	6.7	0.6	0.0	0.0	0.0	66.1	20.0
Drug Sales	36	4	33.3	0.0	19.4	0.0	2.8	0.0	0.0	0.0	44.4	0.0
Drug Possession	139	11	49.6	27.3	45.3	9.1	0.0	0.0	0.0	0.0	71.9	27.3
PROSTITUTION	0	1	-	0.0	-	0.0	-	0.0	-	0.0	-	0.0
OTHER OFFENSE	202	13	35.1	38.5	25.7	7.7	0.0	0.0	0.0	0.0	47.5	38.5





Educa of Booked A)	Current Housing of Booked Ar			Current Primary Source of Income of Booked Arrestees (%)					
Highest Grade Completed	Males	Females	Type of Place in Prior 30 Days	Males	Females	Primary Source in Prior 30 Days	Males	Females			
6th Grade or Less 7th to 9th Grade 10th to 12th Grade Above 12th Grade	15.8 33.3 42.5 8.5	9.0 29.9 43.3 17.9	Public Housing House or Apartment Shelter Incarceration Facility Treatment Facility No Fixed Residence Other	6.0 92.2 0.2 0.2 0.2 0.2 0.9 0.4	14.9 85.1 0.0 0.0 0.0 0.0 0.0	Welfare, Social Security Full / Part-Time Employment Other Legal Illegal or None	3.3 71.7 13.0 12.1	23.9 40.3 28.4 7.5			

Self-Reported Drug Information

Age at First U	se (for	those admit	ting u	se)	Received Prior T	reatment ((%)	Ever Injected Drugs Illegally (%)			
	N N	Males Mean Age		males Mean Age		Males	Females		Males	Females	
Alcohol	534	15.6	48	19.1	Alcohol	11.4	2.1	Cocaine	21.8	0.0	
Crack	103	21.7	6	18.8	Crack	18.4	16.7	Heroin	71.0	0.0	
Cocaine	295	20.3	17	20.2	Cocaine	12.5	29.4	Methamphetamine	17.6	0.0	
Marijuana	352	15.7	16	15.1	Marijuana	11.4	25.0				
Opiates	101	21.3	3	22.0	Opiates	32.7	66.7				
Methamphetamine	35	21.7	2	14.5	Methamphetamine	17.1	0.0				
PCP	15	17.1	2	13.5							

MALE FEMALE	MALE Percent Reporting Use			Jse	Pe	ercent Rep	orting Us		Notes		
	0	20	40	I 60	All Ages	15-20	21-25	26-30	31-35	36+	
CRACK					8.0 3.0	7.5 9.1	9.3 5.3	7.5 0.0	9.5 0.0	5.7 0.0	Site Directors: Clifford Black Phone: 956-723-7142
COCAINE		•	•		32.1 14.9	35.0 27.3	35.4 21.1	33.0 7.1	34.5 0.0	23.1 14.3	and Ramon Alaniz Phone: 956-723-8754
CRACK & COCAINE					5.1 1.5	5.0 9.1	7.8 0.0	4.3 0.0	4.8 0.0	3.3 0.0	Male Arrestee Target Sample per Quarter: 76
MARIJUANA & COCAINE					20.4 10.4	27.5 27.3	25.2 15.8	17.0 0.0	21.4 0.0	9.8 7.1	1999 County Census: 193,180
OPIATES & COCAINE					7.8 1.5	8.3 9.1	7.1 0.0	8.5 0.0	14.3 0.0	3.3 0.0	Census Source: Population Estimates Program, Population
ANY 2 OR MORE DRUGS	;				29.2 11.9	40.8 27.3	34.9 21.1	24.5 0.0	33.3 0.0	11.5 7.1	Division, U.S. Bureau of the Census, Washington, D.C. March 9, 2000

	Number the Past .	of Days L 30 Days	Ised			ber of Times n the Past 1		l Arreste	ed
	-	/ Sex Females		# Days Females			/ Sex Females		# Arrests Females
CRACK	44	2	14.2	4.0	COCAINE	231	14	0.9	0.5
COCAINE	176	10	7.2	7.1	MARIJUANA	179	6	1.1	0.8
MARIJUANA	204	9	13.3	14.9	OPIATES	62	1	1.2	0.0
OPIATES	70	1	19.4	7.0					
METHAMPHETAMINE	7	0	9.3	-					

Las Vegas, Nevada

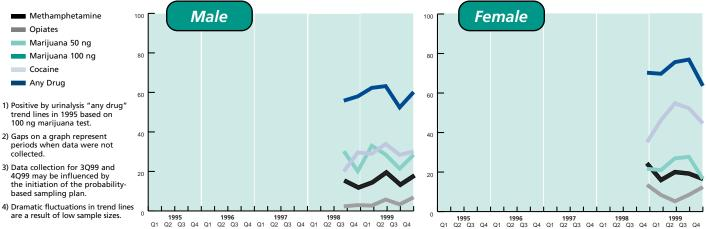
	,	catchment area: CLARK COUNTY			Age of Bo	ooked Arre	estees (%)		Race	of Booked	d Arrestee	s (%)
			Sample Size	15-20	21-25	26-30	31-35	36+	Black	White	Hispanic	Other
×		Males	1091	10.4	12.7	14.2	16.0	46.7	33.1	52.7	11.7	2.4
Y		Females	485	10.8	14.9	14.1	23.2	36.9	36.2	57.3	5.1	1.5

Percent Positive for Drugs, by Sex, Age, and Race

MALE FEMALE		Percent Positive					Percent	Positive	by Age		Ρε	ercent Pos	sitive by Ra	ice
	0	20	I 40	60	80 100	15-20	21-25	26-30	31-35	36+	Black	White	Hispanic	Other
ANY DRUG					59.6 71.5	79.6 69.2	60.9 65.3	60.4 72.1	63.6 79.5	53.4 69.1	69.4 78.5	55.4 72.1	54.0 45.8	46.2 14.3
COCAINE					30.3 49.5	8.8 34.6	16.7 43.1	29.2 41.2	35.8 60.7	37.5 51.7	50.8 66.9	17.8 41.5	31.0 33.3	19.2 14.3
MARIJUANA			I		28.0 23.1	70.8 48.1	42.8 29.2	33.8 25.0	28.9 19.6	12.5 15.2	28.4 24.4	29.5 23.2	21.4 20.8	19.2 0.0
OPIATES					4.6 8.7	1.8 1.9	4.3 4.2	1.3 5.9	2.3 10.7	6.9 12.4	2.2 4.7	6.0 12.1	6.3 4.2	0.0 0.0
METHAM- PHETAMINE					16.2 17.9	23.0 13.5	18.1 13.9	21.4 26.5	20.2 17.0	11.3 18.0	3.9 2.3	24.2 30.1	13.5 4.2	26.9 0.0
РСР					2.5 0.8	7.1 3.8	8.0 0.0	1.9 0.0	0.0 1.8	1.0 0.0	6.7 1.7	0.0 0.0	0.8 4.2	3.8 0.0
MULTIPLE DRUGS					19.8 24.9	29.2 30.8	23.2 23.6	25.3 22.1	21.4 26.8	14.6 23.6	19.7 20.3	20.3 29.4	17.5 20.8	23.1 0.0
				al Males al Females	(N) (N)	113 52	138 72	154 68	173 112	506 178	356 172	567 272	126 24	26 7

Percent Positive for Drugs, by Offense Category

	N k	y Sex	Соса	aine	Marij	juana	Metham	phetamine	Р	СР	Any	Drug
Offense	М	F	м	F	М	F	М	F	М	F	м	F
VIOLENT OFFENSE	221	71	20.4	18.3	29.4	31.0	13.6	14.1	3.6	0.0	52.5	46.5
Robbery	9	1	55.6	100.0	22.2	100.0	22.2	0.0	0.0	0.0	77.8	100.0
Assault	177	62	19.8	19.4	25.4	32.3	10.2	12.9	2.8	0.0	47.5	46.8
Weapons	23	2	8.7	50.0	65.2	0.0	39.1	0.0	13.0	0.0	82.6	50.0
Other Violent	18	8	27.8	0.0	27.8	12.5	11.1	25.0	5.6	0.0	55.6	37.5
PROPERTY OFFENSE	196	70	40.8	40.0	24.5	30.0	17.3	20.0	1.0	2.9	65.8	74.3
Larceny/Theft	41	23	22.0	34.8	26.8	17.4	19.5	26.1	0.0	0.0	58.5	69.6
Burglary	40	17	45.0	23.5	30.0	41.2	15.0	23.5	0.0	5.9	65.0	76.5
Stolen Vehicle	16	6	18.8	83.3	31.3	66.7	62.5	16.7	0.0	0.0	81.3	100.0
Other Property	117	40	42.7	40.0	18.8	25.0	15.4	17.5	1.7	5.0	63.2	75.0
DRUG OFFENSE	176	85	43.8	57.6	43.2	31.8	27.8	29.4	3.4	1.2	86.9	91.8
Drug Sales	23	13	26.1	15.4	43.5	46.2	47.8	46.2	0.0	0.0	87.0	76.9
Drug Possession	161	76	44.7	63.2	44.7	30.3	26.1	28.9	3.7	1.3	87.6	94.7
PROSTITUTION	11	106	72.7	81.1	9.1	18.9	9.1	13.2	0.0	0.0	81.8	89.6
OTHER OFFENSE	677	233	27.6	46.4	28.5	19.7	17.4	18.0	2.1	0.9	58.3	67.4





Educa of Booked A		,	Current Housing of Booked Ar			Current Primary Sour of Booked Arrest		
Highest Grade Completed	Males	Females	Type of Place in Prior 30 Days	Males	Females	Primary Source in Prior 30 Days	Males	Females
6th Grade or Less	1.4	0.8	Public Housing	1.7	2.3	Welfare, Social Security Full / Part-Time Employment	5.5 65.2	9.2 37.9
7th to 9th Grade 10th to 12th Grade	8.2 69.1	11.6 69.4	House or Apartment Shelter	81.7 1.2	90.5 0.6	Other Legal	12.6	22.3
Above 12th Grade	21.3	18.2	Incarceration Facility	1.9	1.0	Illegal or None	16.7	30.6
			Treatment Facility	0.5	0.2			
			No Fixed Residence	11.1	4.7			
			Other	1.8	0.6			

Self-Reported Drug Information

Age at First U	se (for	those admi	tting u	ise)	Received Prior T	reatment ((%)	Ever Injected Drug	s Illegal	lly (%)
	N	Viales Mean Age	Fe N	males Mean Age		Males	Females		Males	Females
Alcohol	1064	13.6	460	14.9	Alcohol	22.6	15.0	Cocaine	27.7	26.4
Crack	466	26.1	274	24.2	Crack	21.0	27.4	Heroin	69.6	73.3
Cocaine	546	20.1	261	19.5	Cocaine	8.4	10.7	Methamphetamine	30.8	30.5
Marijuana	908	14.8	408	15.3	Marijuana	7.5	7.4			
Opiates	224	22.5	101	24.1	Opiates	20.5	29.7			
Methamphetamine	445	21.9	203	21.4	Methamphetamine	9.7	13.8			
РСР	258	18.3	93	17.5	·					

MALE FEMALE	\square	Per	rcent Rep	porting l	Jse	Pe	ercent Rep	oorting Us	e by Age		Notes
	0	20	I 40	I 60	All Ages	15-20	21-25	26-30	31-35	36+	notes
CRACK					22.9 37.5	3.5 21.2	10.1 26.4	18.8 35.3	29.7 48.6	29.9 40.1	Site Director: Dick McCorkle Phone: 702-895-0245
COCAINE					9.2 9.9	12.4 7.7	7.2 16.7	9.7 7.4	8.7 10.7	9.2 8.4	Male Arrestee Target Sample per Quarter: 287
CRACK & COCAINE					4.8 6.2	1.8 3.8	3.6 8.3	4.5 2.9	5.2 8.9	5.7 5.6	1999 County Census: 1,217,155
MARIJUANA & COCAINE					5.3 6.6	10.6 5.9	4.3 12.5	7.1 5.9	4.7 6.3	4.2 5.1	
OPIATES & COCAINE					3.5 3.3	1.8 0.0	3.6 2.8	0.6 1.5	2.9 6.3	5.0 3.4	Census Source: Population Estimates Program, Population
ANY 2 OR MORE DRUGS					32.5 36.7	39.8 30.8	34.3 43.1	35.3 45.6	39.2 41.3	27.4 29.7	Division, U.S. Bureau of the Cen Washington, D.C. March 9, 200

		of Days L 30 Days	lsed		Mean Numi ii	ber of Time: n the Past 1		l Arreste	ed
		y Sex Females		# Days Females			/ Sex Females		# Arrests Females
CRACK	249	181	13.7	17.4	COCAINE	329	240	3.6	2.7
COCAINE	100	48	10.0	8.1	MARIJUANA	304	112	1.5	0.9
MARIJUANA	431	201	11.0	8.8	OPIATES	50	42	1.6	1.3
OPIATES	60	29	16.4	17.7					
METHAMPHETAMINE	212	94	10.4	11.1					

Los Angeles, California




	CATCHMENT A LOS ANGELI	_{.rea:} es county		Age of Bo	ooked Arr	estees (%)	Race	of Booke	d Arrestee	s (%)
		Sample Size	15-20	21-25	26-30	31-35	36+	Black	White	Hispanic	Other
	Males	2708	15.4	20.7	15.9	14.8	33.1	28.1	20.6	48.8	2.6
r	Females	649	11.6	18.6	14.3	18.3	37.1	39.3	31.1	27.4	2.2

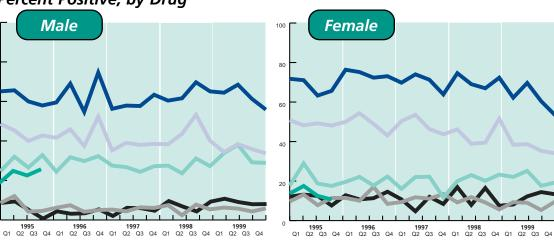
Percent Positive for Drugs, by Sex, Age, and Race

MALE FEMALE			Percent	Positive			Percent	Positive	by Age		Pe	ercent Pos	itive by Ra	ice
	0	20	I 40	I 60	80 100	15-20	21-25	26-30	31-35	36+	Black	White	Hispanic	Other
ANY DRUG					62.4 61.6	66.1 53.3	61.4 51.2	58.8 57.0	60.8 67.2	64.0 68.5	80.6 71.4	65.0 73.8	52.0 34.8	41.4 50.0
COCAINE					35.6 36.7	21.4 8.0	28.4 24.8	33.5 26.9	37.2 44.5	47.0 51.5	46.8 48.6	25.4 36.1	34.3 22.5	15.7 7.1
MARIJUANA					32.3 21.0	55.0 44.0	41.9 27.3	31.2 26.9	26.6 13.4	19.0 12.0	47.7 31.4	30.8 19.3	25.0 7.9	18.6 21.4
OPIATES					5.5 8.2	0.5 2.7	4.1 5.8	4.2 7.5	5.0 8.4	9.7 11.2	4.0 2.7	10.3 16.8	4.8 6.7	0.0 0.0
METHAM- PHETAMINE					8.9 12.0	7.7 8.0	7.2 10.7	10.9 11.8	13.6 13.4	7.7 13.3	2.4 0.8	23.8 30.7	6.4 6.2	11.4 21.4
РСР	:				1.8 1.8	2.2 2.7	3.4 2.5	0.5 1.1	1.5 2.5	1.5 1.2	3.2 3.5	0.4 1.0	1.7 0.6	0.0 0.0
MULTIPLE DRUGS					19.6 16.5	18.5 12.0	20.4 16.5	19.3 16.1	21.4 13.4	19.0 19.5	22.1 15.3	22.7 26.2	17.6 8.4	4.3 0.0
				al Males al Females	(N) (N)	416 75	559 121	430 93	398 119	894 241	757 255	555 202	1315 178	70 14

Percent Positive for Drugs, by Offense Category

	N b	y Sex	Соса	nine	Marij	uana	Metham	phetamine	Р	СР	Any	Drug
Offense	М	F	М	F	М	F	М	F	М	F	М	F
VIOLENT OFFENSE	767	146	19.9	17.8	32.7	15.1	7.4	5.5	1.8	0.7	48.6	34.2
Robbery	101	8	25.7	37.5	36.6	12.5	9.9	12.5	3.0	0.0	65.3	62.5
Assault	496	118	19.6	17.8	29.0	14.4	6.7	5.1	1.0	0.8	44.2	33.1
Weapons	85	7	25.9	28.6	57.6	28.6	12.9	14.3	7.1	0.0	74.1	57.1
Other Violent	101	13	7.9	0.0	25.7	15.4	7.9	0.0	0.0	0.0	32.7	15.4
PROPERTY OFFENSE	471	152	32.5	17.8	38.0	25.0	5.1	10.5	1.1	0.7	63.3	50.0
Larceny/Theft	102	48	35.3	22.9	34.3	14.6	4.9	8.3	0.0	0.0	57.8	41.7
Burglary	143	28	33.6	14.3	33.6	21.4	6.3	0.0	0.7	0.0	62.9	35.7
Stolen Vehicle	99	21	36.4	9.5	43.4	28.6	4.0	33.3	0.0	0.0	68.7	66.7
Other Property	129	56	25.6	17.9	41.9	33.9	4.7	8.9	3.1	1.8	63.6	57.1
DRUG OFFENSE	809	145	58.5	57.9	33.4	22.1	12.2	19.3	2.1	4.1	83.9	86.9
Drug Sales	239	26	54.8	38.5	36.8	30.8	8.8	11.5	1.7	7.7	82.4	84.6
Drug Possession	575	121	59.7	61.2	32.0	20.7	13.7	21.5	2.3	3.3	84.5	86.8
PROSTITUTION	17	79	29.4	70.9	17.6	21.5	11.8	5.1	0.0	0.0	41.2	82.3
OTHER OFFENSE	741	163	28.7	41.1	28.3	23.9	9.6	15.3	2.2	3.7	54.5	69.3





Educa of Booked A)	Current Housing of Booked Ar			Current Primary Sour of Booked Arres		
Highest Grade Completed	Males	Females	Type of Place in Prior 30 Days	Males	Females	Primary Source in Prior 30 Days	Males	Females
6th Grade or Less	11.8	5.1	Public Housing	4.3	4.9	Welfare, Social Security Full / Part-Time Employment	11.5	30.7 35.1
7th to 9th Grade 10th to 12th Grade	13.7 57.2	12.0 62.1	House or Apartment Shelter	85.7 1.3	88.4 0.5	Other Legal	12.2	15.0
Above 12th Grade	17.3	20.8	Incarceration Facility	1.3	1.1	Illegal or None	9.5	19.2
			Treatment Facility	0.8	0.6			
			No Fixed Residence	5.7	4.2			
			Other	0.8	0.3			

Self-Reported Drug Information

Age at First U	se (for	those admi	tting u	ise)	Received Prior T	reatment ((%)	Ever Injected Drugs Illegally (%)		
	N	Males Mean Age		males Mean Age		Males	Females		Males	Females
Alcohol	2588	15.2	585	16.1	Alcohol	12.4	11.3	Cocaine	17.7	23.4
Crack	1072	24.0	305	24.4	Crack	19.4	21.3	Heroin	72.3	76.3
Cocaine	1139	20.5	262	20.1	Cocaine	8.2	3.4	Methamphetamine	26.2	34.1
Marijuana	1940	15.2	460	15.4	Marijuana	4.3	2.8			
Opiates	404	22.0	115	21.6	Opiates	21.8	21.7			
Methamphetamine	613	21.0	171	21.2	Methamphetamine	9.5	14.0			
РСР	524	18.3	131	17.9						

MALE FEMALE		Per	rcent Rep	oorting l	Jse	Pe	ercent Rep	oorting Us	e by Age		Notes
	0	1 20	I 40	I 60	All Ages	15-20	21-25	26-30	31-35	36+	notes
CRACK					22.3 29.4	11.5 9.3	13.1 18.2	19.1 19.4	24.5 37.8	33.7 41.1	Site Director: Doug Anglin Phone: 310-794-2788
COCAINE					12.5 7.6	13.2 12.0	14.9 9.9	14.4 6.5	11.8 9.2	10.0 4.6	Male Arrestee Target Sample per Quarter: 1028
CRACK & COCAINE					4.9 3.7	5.5 6.7	4.3 2.5	3.7 2.2	5.0 4.2	5.5 3.7	1999 County Census: 9,329,989
MARIJUANA & COCAINE					6.6 4.3	10.3 10.7	8.4 5.8	6.7 4.3	4.8 4.2	4.5 1.7	
OPIATES & COCAINE	:				2.4 2.3	1.0 0.0	2.0 2.5	1.6 3.2	2.0 2.5	3.8 2.5	Census Source: Population Estimates Program, Population
ANY 2 OR MORE DRUGS					25.9 28.0	27.5 16.0	21.7 23.1	25.9 26.9	26.7 36.1	27.7 30.5	Division, U.S. Bureau of the Censu Washington, D.C. March 9, 2000

		of Days L 30 Days	Ised		Mean Numi ii	ber of Time n the Past 1		Arreste	d
		y Sex Females		# Days Females			y Sex Females		# Arrests Females
CRACK	603	191	12.3	15.0	COCAINE	960	236	0.6	1.0
COCAINE	338	49	6.1	8.4	MARIJUANA	875	136	0.6	0.4
MARIJUANA	1092	226	12.4	9.7	OPIATES	148	51	0.6	0.7
OPIATES	149	46	17.3	18.5					
METHAMPHETAMINE	256	80	11.7	9.3					

Miami, Florida

	catchment ar MIAMI-DADE			Age of Bo	ooked Arro	estees (%)	Race of Booked Arrestees (%)				
		Sample Size	15-20	21-25	26-30	31-35	36+	Black	White	Hispanic	Other
	Males	948	15.9	18.4	13.1	14.6	38.1	54.9	27.0	18.0	0.1
- Sr	Females	0	-	-	-	-	-	-	-	-	-

Percent Positive for Drugs, by Sex, Age, and Race

MALE FEMALE			Percent	Positive			Percent	Positive I	by Age		Percent Positive by Race				
	0	1 20	40	60	I I 80 100	15-20	21-25	26-30	31-35	36+	Black	White	Hispanic	Other	
ANY DRUG					66.0 -	71.5 -	53.4	60.5	66.7	71.5 -	71.8 -	64.3	50.6	0.0	
COCAINE					49.2	33.1	29.9	40.3	56.5	65.4	57.0 -	39.8	40.4	0.0	
MARIJUANA					36.2	66.2 -	48.3	39.5	25.4	20.8	37.7 -	39.4	25.3	0.0	
OPIATES					3.4	0.7	2.9	2.4	3.6	5.0	2.4	6.4	2.4	0.0	
METHAM- PHETAMINE	ł.				0.0	0.0 -	0.0	0.0	0.0	0.0	0.0 -	0.0	0.0	0.0	
РСР	1				0.1	0.0 -	0.0	0.8	0.0	0.0	0.0 -	0.4	0.0	0.0	
MULTIPLE DRUGS					22.0	28.5 -	27.0	21.8 -	17.4 -	18.8 -	24.9 -	19.7 -	17.5 -	0.0	
				al Males al Females	(N) (N)	151 0	174 0	124 0	138 0	361 0	507 0	249 0	166 0	1 0	

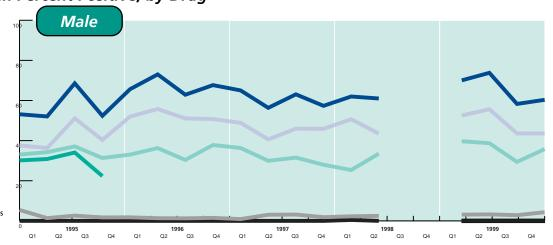
Percent Positive for Drugs, by Offense Category

	N by Sex		Cocaine		Mariju	ıana	Methamphetamine		e PCP		Any L	Drug
Offense	М	F	М	F	М	F	М	F	М	F	М	F
VIOLENT OFFENSE	230	0	40.0	-	33.5	-	0.0	-	0.4	-	57.0	-
Robbery	42	0	47.6	-	47.6	-	0.0	-	0.0	-	73.8	-
Assault	164	0	40.9	-	29.3	-	0.0	-	0.6	-	55.5	-
Weapons	24	0	37.5	-	41.7	-	0.0	-	0.0	-	50.0	-
Other Violent	22	0	13.6	-	22.7	-	0.0	-	0.0	-	31.8	-
PROPERTY OFFENSE	276	0	48.9	-	33.0	-	0.0	-	0.0	-	66.3	-
Larceny/Theft	130	0	46.2	-	34.6	-	0.0	-	0.0	-	62.3	-
Burglary	86	0	47.7	-	32.6	-	0.0	-	0.0	-	72.1	-
Stolen Vehicle	31	0	41.9	-	45.2	-	0.0	-	0.0	-	71.0	-
Other Property	86	0	46.5	-	27.9	-	0.0	-	0.0	-	61.6	-
DRUG OFFENSE	285	0	73.3	-	45.3	-	0.0	-	0.0	-	89.1	-
Drug Sales	68	0	70.6	-	47.1	-	0.0	-	0.0	-	82.4	-
Drug Possession	261	0	73.9	-	45.2	-	0.0	-	0.0	-	90.4	-
PROSTITUTION	8	0	25.0	-	37.5	-	0.0	-	0.0	-	50.0	-
OTHER OFFENSE	351	0	42.2	-	37.9	-	0.0	-	0.3	-	59.3	-

Historic Trends in Percent Positive, by Drug



4) Dramatic fluctuations in trend lines are a result of low sample sizes.





Educa of Booked A)	Current Housing of Booked Ar			of Booked Arrestees (%)					
Highest Grade Completed	Males	Females	Type of Place in Prior 30 Days	Males	Females	Primary Source in Prior 30 Days	Males	Females			
6th Grade or Less	4.8	-	Public Housing	3.0	-	Welfare, Social Security	4.6	-			
7th to 9th Grade	13.1	-	House or Apartment	87.9	-	Full / Part-Time Employment	73.1	-			
10th to 12th Grade	62.4	-	Shelter	0.7	-	Other Legal	11.8	-			
Above 12th Grade	19.8	-	Incarceration Facility	0.5	-	Illegal or None	10.6	-			
			Treatment Facility	0.1	-						
			No Fixed Residence	6.4	-						
			Other	1.4	-						

Self-Reported Drug Information

Age at First U	se (for	those admit	ting u	se)	Received Prior T	Ever Injected Drugs Illegally (%)				
	n N	Males Mean Age		males Mean Age		Males	Females		Males	Females
Alcohol	871	15.6	0	-	Alcohol	12.4	-	Cocaine	7.6	-
Crack	285	27.2	0	-	Crack	32.3	-	Heroin	41.5	-
Cocaine	407	20.7	0	-	Cocaine	18.7	-	Methamphetamine	8.8	-
Marijuana	672	16.3	0	-	Marijuana	11.8	-			
Opiates	94	21.3	0	-	Opiates	23.4	-			
Methamphetamine	34	20.3	0	-	Methamphetamine	2.9	-			
PCP	34	18.2	0	-						

MALE FEMALE					lse	Pe	ercent Rep	orting Us	e by Age		Notes
	0	20	1 40	I 60	All Ages	15-20	21-25	26-30	31-35	36+	
CRACK					22.5	5.3 -	5.2	8.1	29.0	40.7	Site Director: Dale Chitwood Phone: 305-284-6176
COCAINE	_	•			18.5	20.5	10.9	23.4	21.0	18.6	Male Arrestee Target Sample per Quarter: 336
CRACK & COCAINE					6.1	2.6	2.3	4.8	9.4	8.6 -	1999 County Census: 2,175,634
MARIJUANA & COCAINE					13.2	19.9 -	9.8 -	14.5 -	14.5 -	11.1	
OPIATES & COCAINE					1.9	0.7 -	0.0	2.4	3.6	2.5	Census Source: Population Estimates Program, Population
ANY 2 OR MORE DRUGS	; I				23.8	25.8 -	16.1 -	21.0	26.1	26.7	Division, U.S. Bureau of the Census, Washington, D.C. March 9, 2000

	Number the Past 3	of Days L 30 Days	Jsed		Mean Number of Times Reported Arrested in the Past 12 Months								
		/ Sex Females		# Days Females			/ Sex Females		# Arrest Female				
CRACK	213	0	17.5	-	COCAINE	465	0	1.1	-				
COCAINE	175	0	9.6	-	MARIJUANA	342	0	0.9	-				
MARIJUANA	383	0	14.4	-	OPIATES	32	0	1.0	-				
OPIATES	31	0	16.2	-									
METHAMPHETAMINE	2	0	4	-									

Minneapolis, Minnesota

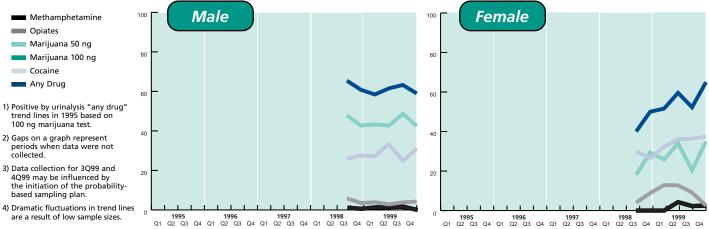
~	catchment ar HENNEPIN C		Age of Bo	oked Arr	estees (%	Race of Booked Arrestees (%)					
		Sample Size	15-20	21-25	26-30	31-35	36+	Black	White	Hispanic	Other
	Males	841	15.2	21.0	16.4	17.2	30.1	54.2	36.0	3.1	6.7
	Females	162	11.8	23.0	23.6	13.0	28.6	46.3	43.2	1.2	9.3

Percent Positive for Drugs, by Sex, Age, and Race

MALE FEMALE			Percent	Positive		Y	Percen	t Positive	by Age	P	Percent Positive by Race				
	0	1 20	1 40	I 60	I 80 10	, 15-20	21-25	26-30	31-35	36+	Black	White	Hispanic	Other	
ANY DRUG					60.4 57.4	61.7 47.4	60.5 54.1	62.3 50.0	65.5 61.9	55.7 67.4	72.7 65.3	47.8 45.7	30.8 50.0	42.9 73.3	
COCAINE					29.3 35.8	9.4 5.3	20.3 18.9	32.6 36.8	38.6 52.4	38.3 52.2	39.9 44.0	18.9 27.1	3.8 50.0	10.7 33.3	
MARIJUANA					44.1 29.0	58.6 42.1	54.2 40.5	44.2 23.7	43.4 28.6	30.0 17.4	50.9 36.0	36.5 17.1	26.9 50.0	39.3 46.7	
OPIATES					3.7 9.3	0.0 0.0	2.3 2.7	7.2 7.9	5.5 14.3	3.6 17.4	5.9 13.3	1.3 5.7	0.0 50.0	0.0 0.0	
METHAM- PHETAMINE	÷				1.1 2.5	0.0 0.0	1.7 2.7	1.4 2.6	1.4 4.8	0.8 2.2	0.0 0.0	2.7 5.7	3.8 0.0	0.0 0.0	
РСР	1				0.5 0.0	2.3 0.0	0.0 0.0	0.0 0.0	0.7 0.0	0.0 0.0	0.9 0.0	0.0 0.0	0.0 0.0	0.0 0.0	
MULTIPLE DRUGS					16.9 15.4	8.6 0.0	16.4 8.1	21.0 18.4	22.1 23.8	16.2 19.6	23.1 24.0	10.6 7.1	3.8 50.0	7.1 6.7	
				al Males al Females	(N) (N)	128 19	177 37	138 38	145 21	253 46	454 75	301 70	26 2	56 15	

Percent Positive for Drugs, by Offense Category

	N by Sex		Cocaine		Marijuana		Methamphetamine		e PCP		Any Drug	
Offense	М	F	М	F	М	F	М	F	М	F	м	F
VIOLENT OFFENSE	126	14	19.8	7.1	49.2	28.6	0.8	0.0	0.0	0.0	57.9	35.7
Robbery	3	0	33.3	-	66.7	-	0.0	-	0.0	-	100.0	-
Assault	104	13	21.2	7.7	51.9	23.1	1.0	0.0	0.0	0.0	60.6	30.8
Weapons	9	0	11.1	-	66.7	-	0.0	-	0.0	-	66.7	-
Other Violent	17	1	5.9	0.0	29.4	100.0	0.0	0.0	0.0	0.0	35.3	100.0
PROPERTY OFFENSE	135	48	35.6	45.8	48.9	29.2	0.7	0.0	0.0	0.0	69.6	70.8
Larceny/Theft	66	26	39.4	42.3	39.4	23.1	1.5	0.0	0.0	0.0	65.2	69.2
Burglary	10	1	10.0	0.0	40.0	0.0	0.0	0.0	0.0	0.0	50.0	100.0
Stolen Vehicle	10	1	20.0	100.0	70.0	0.0	0.0	0.0	0.0	0.0	70.0	100.0
Other Property	60	26	38.3	53.8	51.7	34.6	0.0	0.0	0.0	0.0	73.3	73.1
DRUG OFFENSE	108	17	33.3	52.9	42.6	17.6	0.9	11.8	0.9	0.0	64.8	70.6
Drug Sales	9	1	33.3	100.0	33.3	0.0	0.0	100.0	0.0	0.0	55.6	100.0
Drug Possession	100	16	33.0	50.0	43.0	18.8	1.0	6.3	1.0	0.0	65.0	68.8
PROSTITUTION	4	7	75.0	71.4	0.0	28.6	0.0	0.0	0.0	0.0	75.0	71.4
OTHER OFFENSE	588	96	27.6	31.3	44.2	28.1	1.0	2.1	0.7	0.0	59.4	52.1





Educa of Booked A		,	Current Housing of Booked Ar			Current Primary Sour of Booked Arres		
Highest Grade Completed	Males	Females	Type of Place in Prior 30 Days	Males	Females	Primary Source in Prior 30 Days	Males	Females
6th Grade or Less 7th to 9th Grade 10th to 12th Grade Above 12th Grade	2.5 8.5 65.1 23.9	2.5 6.4 68.8 22.3	Public Housing House or Apartment Shelter Incarceration Facility Treatment Facility No Fixed Residence	7.8 78.1 5.4 3.2 1.2 3.3	8.6 79.0 5.6 0.0 1.2 3.7	Welfare, Social Security Full / Part-Time Employment Other Legal Illegal or None	10.0 64.1 11.2 14.6	26.5 45.1 8.6 19.8
			Other	1.0	1.9			

Self-Reported Drug Information

Age at First U	se (for	those admi	tting u	ise)	Received Prior T	reatment ((%)	Ever Injected Drug	s Illegal	lly (%)
	N N	Males Mean Age		males Mean Age		Males	Females		Males	Females
Alcohol	782	14.6	147	15.5	Alcohol	29.9	23.8	Cocaine	20.4	22.6
Crack	285	24.2	69	24.6	Crack	37.5	53.6	Heroin	42.6	35.3
Cocaine	304	20.3	62	20.6	Cocaine	16.1	19.4	Methamphetamine	31.3	27.8
Marijuana	687	15.2	121	15.7	Marijuana	14.8	12.4			
Opiates	115	22.0	17	24.7	Opiates	17.4	41.2			
Methamphetamine	115	20.2	18	23.1	Methamphetamine	13.9	11.1			
PCP	99	18.2	12	16.6	·					

MALE FEMALE	\bigcap	Per	rcent Rep	porting l	Jse	Pe	ercent Rep	oorting Us	e by Age		Notes
	0	I 20	40	I 60	80 All Ages	15-20	21-25	26-30	31-35	36+	notes
CRACK					17.7 27.2	3.9 0.0	6.8 8.1	18.2 34.2	24.1 28.6	28.5 45.7	Site Director: Scott Lenz Phone: 612-337-7377
COCAINE					6.6 3.7	3.1 0.0	8.0 0.0	8.1 10.5	6.9 0.0	6.3 4.4	Male Arrestee Target Sample per Quarter: 189
CRACK & COCAINE					2.6 2.5	1.6 0.0	0.6 0.0	2.9 7.9	2.8 0.0	4.4 2.2	1999 County Census: 1,064,419
MARIJUANA & COCAINE					5.1 1.9	2.3 0.0	6.8 0.0	5.1 7.9	5.6 0.0	5.2 0.0	
OPIATES & COCAINE	1				0.8 1.2	0.0 0.0	0.0 0.0	0.7 2.6	1.4 0.0	1.6 2.2	Census Source: Population Estimates Program, Population
ANY 2 OR MORE DRUGS	5				18.1 16.1	9.4 0.0	13.0 8.1	22.6 28.9	23.6 9.5	20.6 20.0	Division, U.S. Bureau of the Censu Washington, D.C. March 9, 2000

	Number the Past	of Days L 30 Days	lsed		Mean Numi ii	ber of Times n the Past 1.		l Arreste	ed
		y Sex Females		# Days Females			/ Sex Females		# Arrests Females
CRACK	149	44	11.9	13.5	COCAINE	246	58	2.7	1.4
COCAINE	55	6	7.6	3.0	MARIJUANA	371	47	1.8	1.2
MARIJUANA	409	61	12.9	9.4	OPIATES	31	15	1.5	1.0
OPIATES	23	7	20.3	14.7					
METHAMPHETAMINE	21	2	7.2	8.0					

New Orleans, Louisiana

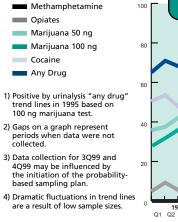
	catchment are ORLEANS PAR			Age of Bo	ooked Arr	estees (%))	Race	of Booke	d Arrestee	s (%)
		Sample Size	15-20	21-25	26-30	31-35	36+	Black	White	Hispanic	Other
- AS	Males	913	19.1	17.9	14.1	13.5	35.5	83.6	15.2	0.7	0.6
	Females	374	13.7	18.5	13.4	17.7	36.7	81.5	17.7	0.5	0.3

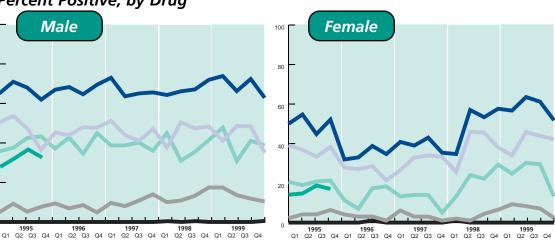
Percent Positive for Drugs, by Sex, Age, and Race

MALE FEMALE		Perce	nt Positive			Percent	Positive l	by Age		Ρε	ercent Pos	itive by Ra	ace
	0 2	0 40	60	80 100	15-20	21-25	26-30	31-35	36+	Black	White	Hispanic	Other
ANY DRUG				69.2 58.6	71.3 54.9	71.8 46.4	62.0 44.0	68.3 63.6	70.1 68.6	70.1 57.2	68.1 65.2	16.7 0.0	20.0 100.0
COCAINE				43.8 41.4	27.6 17.6	36.2 20.3	39.5 26.0	49.6 59.1	55.9 57.7	46.1 41.4	33.3 40.9	0.0 0.0	20.0 100.0
MARIJUANA				39.6 24.9	60.3 45.1	48.5 29.0	34.9 24.0	34.1 13.6	28.1 21.2	38.7 23.0	47.1 31.8	16.7 0.0	0.0 100.0
OPIATES				13.5 7.0	16.7 5.9	22.1 5.8	11.6 10.0	6.5 6.1	10.8 7.3	13.7 4.3	13.8 18.2	0.0 0.0	0.0 100.0
METHAM- PHETAMINE	1			0.1 0.0	0.0 0.0	0.0 0.0	0.0 0.0	0.8 0.0	0.0 0.0	0.0 0.0	0.7 0.0	0.0 0.0	0.0 0.0
РСР	1			0.0 0.0	0.0 0.0	0.0 0.0							
MULTIPLE DRUGS				23.7 12.0	25.9 9.8	28.8 8.7	20.2 14.0	21.1 12.1	22.2 13.9	23.9 10.2	23.9 18.2	0.0 0.0	0.0 100.0
			otal Males otal Females	(N) (N)	174 51	163 69	129 50	123 66	324 137	757 304	138 66	6 2	5 1

Percent Positive for Drugs, by Offense Category

	N b	y Sex	Coca	ine	Mari	juana	Methamp	ohetamine	P	СР	Any	Drug
Offense	М	F	М	F	М	F	М	F	М	F	М	F
VIOLENT OFFENSE	123	53	31.7	17.0	38.2	17.0	0.0	0.0	0.0	0.0	60.2	32.1
Robbery	15	0	46.7	-	53.3	-	0.0	-	0.0	-	86.7	-
Assault	84	46	31.0	17.4	35.7	15.2	0.0	0.0	0.0	0.0	57.1	30.4
Weapons	22	4	27.3	0.0	31.8	25.0	0.0	0.0	0.0	0.0	45.5	25.0
Other Violent	16	3	25.0	33.3	37.5	33.3	0.0	0.0	0.0	0.0	56.3	66.7
PROPERTY OFFENSE	216	85	46.3	44.7	38.0	22.4	0.0	0.0	0.0	0.0	70.4	58.8
Larceny/Theft	61	34	60.7	41.2	29.5	29.4	0.0	0.0	0.0	0.0	78.7	61.8
Burglary	31	1	38.7	0.0	41.9	100.0	0.0	0.0	0.0	0.0	77.4	100.0
Stolen Vehicle	23	5	34.8	20.0	47.8	20.0	0.0	0.0	0.0	0.0	52.2	40.0
Other Property	146	61	46.6	49.2	37.7	19.7	0.0	0.0	0.0	0.0	70.5	59.0
DRUG OFFENSE	216	62	52.8	54.8	50.5	41.9	0.0	0.0	0.0	0.0	85.2	75.8
Drug Sales	32	4	53.1	50.0	50.0	25.0	0.0	0.0	0.0	0.0	81.3	50.0
Drug Possession	193	60	53.4	55.0	50.3	43.3	0.0	0.0	0.0	0.0	86.0	76.7
PROSTITUTION	2	15	100.0	80.0	0.0	33.3	0.0	0.0	0.0	0.0	100.0	100.0
OTHER OFFENSE	472	188	40.3	37.2	36.4	20.7	0.2	0.0	0.0	0.0	63.1	54.3







Educa of Booked A		,	Current Housing of Booked Ar			Current Primary Sour of Booked Arrest		
Highest Grade Completed	Males	Females	Type of Place in Prior 30 Days	Males	Females	Primary Source in Prior 30 Days	Males	Females
6th Grade or Less	2.3	0.8	Public Housing	12.6	16.6	Welfare, Social Security	8.0	25.7
7th to 9th Grade	13.1	9.9	House or Apartment	81.5	78.3	Full / Part-Time Employment		42.5
10th to 12th Grade	71.2	73.9	Shelter	1.4	0.3	Other Legal	13.8	22.5
Above 12th Grade	13.4	15.4	Incarceration Facility	1.4	2.1	Illegal or None	7.3	9.2
			Treatment Facility	0.0	0.0			
			No Fixed Residence	2.5	2.1			
			Other	0.5	0.5			

Self-Reported Drug Information

Age at First U	se (for	those admi	tting u	ise)	Received Prior T	reatment ((%)	Ever Injected Drug	s Illegal	lly (%)
	N N	Males Mean Age		males Mean Age		Males	Females		Males	Females
Alcohol	870	15.7	348	16.9	Alcohol	12.9	6.9	Cocaine	27.9	28.7
Crack	334	26.6	158	26.0	Crack	26.3	38.0	Heroin	48.1	60.3
Cocaine	345	21.3	101	22.6	Cocaine	14.8	15.8	Methamphetamine	14.0	21.4
Marijuana	766	16.1	285	17.3	Marijuana	7.2	4.9			
Opiates	189	21.3	58	24.0	Opiates	22.8	31.0			
Methamphetamine	50	21.8	14	24.6	Methamphetamine	4.0	7.1			
PCP	75	20.8	14	20.1						

MALE FEMALE		Per	rcent Rep	oorting l	Use	Pe	ercent Rep	oorting Us	e by Age		Notes
	0	20	40	I 60	All Ages	15-20	21-25	26-30	31-35	36+	
CRACK					22.3 29.9	5.7 3.9	6.1 8.7	14.7 20.0	28.5 45.5	40.1 46.0	Site Director: Michael Geerken Phone: 504-827-8557
COCAINE					11.0 8.3	13.3 11.8	11.0 8.7	10.9 4.0	8.1 7.6	10.8 8.8	Male Arrestee Target Sample per Quarter: 168
CRACK & COCAINE					4.4 4.0	2.3 2.0	2.5 2.9	2.3 4.0	4.1 3.0	7.4 5.8	1999 County Census: 460,913
MARIJUANA & COCAINE					8.1 6.7	11.6 9.8	8.0 8.7	7.8 4.0	4.9 3.0	7.7 7.3	
OPIATES & COCAINE					5.4 3.5	8.1 5.9	6.1 2.9	3.9 4.0	2.4 3.0	5.2 2.9	Census Source: Population Estimates Program, Population
ANY 2 OR MORE DRUGS					25.4 26.9	25.4 26.0	24.1 17.4	21.7 16.3	24.4 33.8	28.0 32.1	Division, U.S. Bureau of the Cens Washington, D.C. March 9, 2000

		of Days L 30 Days	Jsed		Mean Num ii	ber of Time n the Past 1			d
		y Sex Females		# Days Females			y Sex Females		# Arrests Females
CRACK	204	112	13.2	16.2	COCAINE	334	119	1.3	1.1
COCAINE	100	31	11.4	9.1	MARIJUANA	290	82	1.0	0.5
MARIJUANA	445	163	13.2	10.6	OPIATES	104	24	1.3	0.6
OPIATES	101	27	17.4	17.9					
METHAMPHETAMINE	5	2	3.4	15.5					

New York City, New York

CATCHMENT AREA:

	BRONX, QUEEN MANHATTAN, I	is, staten island, brooklyn		Age of Bo	oked Arro	estees (%)	Race	of Booke	d Arrestee	s (%)
		Sample Size	15-20	21-25	26-30	31-35	36+	Black	White	Hispanic	Other
1 m	Males	2190	19.1	13.2	13.0	16.0	38.7	55.7	12.1	30.5	1.8
	Females	1200	12.5	11.3	13.3	22.0	40.9	62.1	12.9	24.3	0.7

Catchment Area: Five Boroughs – Bronx Co., Queens Co., Richmond Co., New York Co., King Co.

Percent Positive for Drugs, by Sex, Age, and Race

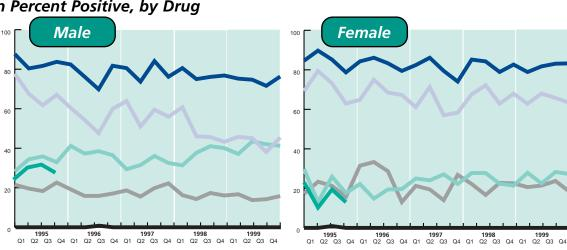
MALE FEMALE			Percent	Positive			Percent	Positive l	by Age		Ρε	ercent Pos	sitive by Ra	ce
	0	1 20	I 40	I 60	80 100	15-20	21-25	26-30	31-35	36+	Black	White	Hispanic	Other
ANY DRUG					74.7 81.3	67.5 66.0	73.6 73.3	71.8 84.4	80.3 83.7	77.1 85.7	77.2 81.9	69.3 85.1	73.7 79.3	51.3 37.5
COCAINE					44.2 65.1	8.9 16.0	25.3 34.1	44.7 73.1	57.5 78.0	62.5 79.0	48.0 65.9	44.7 66.9	39.0 63.1	20.5 25.0
MARIJUANA					40.8 26.2	64.4 54.0	64.9 43.0	39.8 28.1	37.0 18.9	22.8 16.3	40.4 26.8	37.0 19.5	43.3 29.0	38.5 0.0
OPIATES					15.2 21.1	2.6 4.7	7.6 14.1	12.7 30.6	19.7 22.3	22.8 24.1	11.3 14.9	17.5 37.7	22.5 27.9	0.0 25.0
METHAM- PHETAMINE	I I				0.0 0.0									
РСР	1				0.9 1.1	1.0 1.3	0.7 1.5	0.7 0.6	0.6 2.7	1.1 0.2	0.6 1.2	1.6 1.9	1.1 0.3	0.0 0.0
MULTIPLE DRUGS					23.5 28.7	7.9 9.3	22.9 18.5	23.6 40.0	30.2 33.7	28.6 30.8	20.7 23.5	28.4 35.7	28.2 37.9	7.7 12.5
				al Males al Females	(N) (N)	418 150	288 135	284 160	351 264	847 490	1186 740	257 154	649 290	39 8

Percent Positive for Drugs, by Offense Category

	N by Sex	Cocaine	Marijuana	Methamphetamine	РСР	Any Drug
Offense	M F	M F	M F	M F	M F	M F
VIOLENT OFFENSE	456 206	30.7 39.3	40.6 33.5	0.0 0.0	0.4 2.4	60.7 65.5
Robbery	81 37	25.9 51.4	61.7 27.0	0.0 0.0	0.0 5.4	76.5 81.1
Assault	271 133	32.5 37.6	37.3 36.1	0.0 0.0	0.7 3.0	58.3 64.7
Weapons	76 39	28.9 33.3	46.1 33.3	0.0 0.0	1.3 2.6	64.5 64.1
Other Violent	169 71	33.1 31.0	33.1 29.6	0.0 0.0	0.0 1.4	57.4 53.5
PROPERTY OFFENSE	602 311	48.3 65.9	33.6 19.3	0.0 0.0	1.0 1.3	72.8 78.8
Larceny/Theft	176 120	47.2 52.5	32.4 10.8	0.0 0.0	1.7 0.8	72.7 63.3
Burglary	45 14	44.4 57.1	24.4 28.6	0.0 0.0	2.2 0.0	66.7 85.7
Stolen Vehicle	24 8	50.0 37.5	41.7 37.5	0.0 0.0	0.0 0.0	83.3 75.0
Other Property	493 262	48.5 64.9	33.5 19.8	0.0 0.0	0.8 1.5	73.2 77.9
DRUG OFFENSE	848 505	52.6 80.8	48.8 25.0	0.0 0.0	1.2 1.0	88.8 92.9
Drug Sales	272 161	55.9 81.4	42.3 21.7	0.0 0.0	1.8 1.2	87.9 88.2
Drug Possession	684 410	53.7 80.0	49.4 26.1	0.0 0.0	0.9 1.0	89.6 93.9
PROSTITUTION	39 185	43.6 66.5	35.9 31.9	0.0 0.0	0.0 0.5	61.5 88.6
OTHER OFFENSE	608 208	38.0 51.4	35.9 24.5	0.0 0.0	0.5 0.0	66.1 67.8

Historic Trends in Percent Positive, by Drug

 Methamphetamine Opiates Marijuana 50 ng 80 📕 Marijuana 100 ng Cocaine Any Drug 60 1) Positive by urinalysis "any drug" trend lines in 1995 based on 100 ng marijuana test. 2) Gaps on a graph represent periods when data were not collected. 40 3) Data collection for 3Q99 and 20 4Q99 may be influenced by the initiation of the probabilitybased sampling plan. 4) Dramatic fluctuations in trend lines are a result of low sample sizes.





Educa of Booked A		,	Current Housing of Booked Ar			Current Primary Sour of Booked Arres		
Highest Grade Completed	Males	Females	Type of Place in Prior 30 Days	Males	Females	Primary Source in Prior 30 Days	Males	Females
6th Grade or Less 7th to 9th Grade	1.6 14.1	1.3 10.5	Public Housing House or Apartment	24.4 66.5	23.6 63.7	Welfare, Social Security Full / Part-Time Employment	15.4 53.0	34.4 19.2
10th to 12th Grade	69.1	69.5	Shelter	2.2	3.6	Other Legal	16.6	19.6
Above 12th Grade	15.1	18.7	Incarceration Facility	0.5	1.8	Illegal or None	15.1	26.8
			Treatment Facility No Fixed Residence	0.3 4.7	0.2 6.0			
			Other	1.5	1.3			

Self-Reported Drug Information

Age at First U	se (for	those admi	tting u	ise)	Received Prior T	reatment ((%)	Ever Injected Drug	s Illega	lly (%)
	N	Males Mean Age		males Mean Age		Males	Females		Males	Females
Alcohol	1759	14.5	885	15.4	Alcohol	15.9	14.5	Cocaine	11.8	10.8
Crack	752	25.5	635	24.4	Crack	35.9	38.6	Heroin	36.1	37.3
Cocaine	851	20.5	500	20.8	Cocaine	21.4	19.0	Methamphetamine	0.0	2.9
Marijuana	1607	14.9	802	15.5	Marijuana	11.1	9.6			
Opiates	574	21.4	397	21.7	Opiates	48.6	51.4			
Methamphetamine	34	22.2	34	18.9	Methamphetamine	11.8	0.0			
PCP	171	18.5	92	17.5						

MALE FEMALE	\square	Pei	rcent Rep	oorting L	Jse	Ρε	ercent Rep	oorting Us	se by Age		Notes
	0	20	I 40	I 60	All Ages	15-20	21-25	26-30	31-35	36+	notes
CRACK					23.0 42.4	2.2 5.3	8.0 12.9	25.2 46.3	31.6 50.0	33.9 56.5	Site Director: Bruce Johnson Phone: 212-845-4500
COCAINE					16.6 14.1	4.3 4.0	9.4 9.1	18.0 15.6	21.2 13.2	22.9 18.3	Male Arrestee Target Sample per Quarter: 420
CRACK & COCAINE					8.0 10.1	0.7 2.0	3.8 4.5	9.2 11.9	12.3 9.6	10.8 13.8	1999 County Census: 7,428,162 (All 5 boroughs)
MARIJUANA & COCAINE					10.1 8.4	4.1 3.3	6.9 8.3	11.7 8.1	14.6 7.7	11.7 10.4	
OPIATES & COCAINE					6.1 6.0	0.2 1.3	4.2 4.6	4.2 8.1	8.9 5.3	9.3 7.4	Census Source: Population Estimates Program, Population
ANY 2 OR MORE DRUGS			-		25.8 33.4	9.4 8.0	14.9 22.0	26.5 40.9	33.7 33.7	34.1 41.5	Division, U.S. Bureau of the Censu Washington, D.C. March 9, 2000

		of Days L 30 Days	Ised		Mean Num ii	ber of Time n the Past 1			d
		y Sex Females		# Days Females			y Sex Females		# Arrests Females
CRACK	501	505	16.9	16.8	COCAINE	967	779	1.3	1.4
COCAINE	363	167	9.9	9.5	MARIJUANA	891	314	0.9	1.4
MARIJUANA	1097	446	16.6	12.4	OPIATES	332	253	1.2	1.6
OPIATES	357	250	19.3	21.3					
METHAMPHETAMINE	5	6	9.4	8.0					



Oklahoma City, Oklahoma

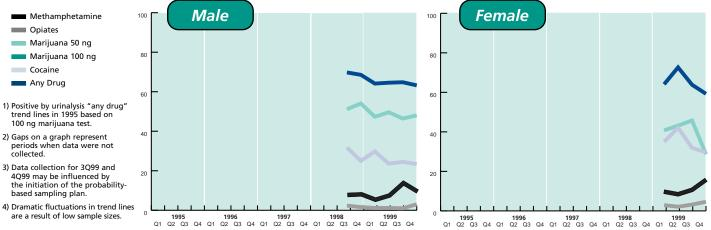
	CATCHMENT OKLAHOM	area: A COUNTY		Age of Bo	ooked Arr	estees (%)	Race	of Booke	d Arrestee	s (%)
*		Sample Size	15-20	21-25	26-30	31-35	36+	Black	White	Hispanic	Other
· · · · · · · · · · · · · · · · · · ·	Males	943	14.0	20.8	13.8	14.1	37.3	38.0	50.8	5.3	5.8
	Females	400	14.3	19.8	17.3	14.0	34.8	36.3	53.5	3.3	7.0

Percent Positive for Drugs, by Sex, Age, and Race

MALE FEMALE			Percent	t Positive			Percent	Positive	by Age		Pe	ercent Pos	itive by Ra	ice
	0	1 20	I 40	60	80 100	15-20	21-25	26-30	31-35	36+	Black	White	Hispanic	Other
ANY DRUG					64.2 64.8	73.5 68.4	63.8 62.0	63.1 60.9	79.7 71.4	55.4 64.0	72.1 75.9	62.2 63.6	50.0 30.8	41.8 32.1
COCAINE					25.5 34.5	13.6 19.3	14.8 15.2	19.2 33.3	41.4 51.8	32.1 45.3	37.7 46.9	18.2 30.4	24.0 15.4	10.9 10.7
MARIJUANA					47.9 39.3	70.5 63.2	58.7 51.9	50.8 37.7	54.1 35.7	30.1 24.5	51.1 44.8	48.6 38.8	34.0 15.4	32.7 25.0
OPIATES					1.6 3.3	0.8 1.8	0.5 0.0	0.0 1.4	4.5 3.6	2.0 6.5	1.1 1.4	1.9 5.1	2.0 0.0	1.8 0.0
METHAM- PHETAMINE					8.7 11.3	5.3 5.3	6.6 11.4	10.0 17.4	10.5 10.7	9.9 10.8	0.6 0.7	15.7 20.6	6.0 0.0	3.6 0.0
РСР					4.2 3.0	12.1 8.8	7.7 7.6	1.5 0.0	2.3 1.8	1.1 0.0	10.9 6.2	0.0 1.4	0.0 0.0	1.8 0.0
MULTIPLE DRUGS					21.0 23.5	25.0 22.8	21.9 22.8	17.7 26.1	29.3 28.6	17.0 20.9	26.3 22.1	19.4 28.5	12.0 0.0	9.1 3.6
				al Males al Females	(N) (N)	132 57	196 79	130 69	133 56	352 139	358 145	479 214	50 13	55 28

Percent Positive for Drugs, by Offense Category

	N b	y Sex	Соса	ine	Marij	uana	Metham	phetamine	ŀ	РСР	Any	Drug
Offense	М	F	М	F	М	F	М	F	М	F	М	F
VIOLENT OFFENSE	171	42	17.5	21.4	51.5	45.2	9.4	11.9	4.1	2.4	61.4	61.9
Robbery	14	4	28.6	50.0	64.3	50.0	7.1	0.0	21.4	25.0	85.7	75.0
Assault	118	29	16.1	17.2	50.8	41.4	8.5	10.3	3.4	0.0	59.3	55.2
Weapons	34	6	23.5	33.3	55.9	66.7	14.7	33.3	8.8	0.0	67.6	100.0
Other Violent	16	3	12.5	0.0	43.8	33.3	6.3	0.0	0.0	0.0	50.0	33.3
PROPERTY OFFENSE	189	120	26.5	33.3	49.7	40.8	9.5	8.3	5.3	3.3	70.4	65.8
Larceny/Theft	46	57	34.8	35.1	37.0	47.4	6.5	3.5	0.0	5.3	69.6	73.7
Burglary	31	5	25.8	0.0	71.0	40.0	9.7	0.0	9.7	0.0	74.2	40.0
Stolen Vehicle	24	10	29.2	50.0	66.7	40.0	8.3	10.0	16.7	10.0	83.3	80.0
Other Property	103	54	25.2	31.5	44.7	35.2	9.7	13.0	3.9	1.9	68.0	57.4
DRUG OFFENSE	237	111	35.0	47.7	57.4	40.5	13.5	18.9	7.2	2.7	78.9	78.4
Drug Sales	93	31	32.3	22.6	58.1	54.8	12.9	38.7	9.7	6.5	79.6	77.4
Drug Possession	173	96	35.3	52.1	57.2	40.6	16.2	18.8	6.4	2.1	79.8	81.3
PROSTITUTION	3	8	33.3	62.5	66.7	25.0	0.0	0.0	0.0	0.0	66.7	87.5
OTHER OFFENSE	486	173	23.3	29.5	44.0	37.0	7.0	9.8	3.5	4.0	58.2	58.4





Educa of Booked A		,	Current Housing of Booked Ar	· · · · · · · · · · · · · · · · · · ·		Current Primary Sour of Booked Arrest		
Highest Grade Completed	Males	Females	Type of Place in Prior 30 Days	Males	Females	Primary Source in Prior 30 Days	Males	Females
6th Grade or Less 7th to 9th Grade 10th to 12th Grade Above 12th Grade	2.8 15.1 61.2 21.0	0.8 18.0 59.5 21.8	Public Housing House or Apartment Shelter Incarceration Facility Treatment Facility No Fixed Residence Other	3.5 88.4 2.3 1.1 0.2 2.8 1.7	4.0 90.5 1.3 0.8 0.5 2.3 0.8	Welfare, Social Security Full / Part-Time Employment Other Legal Illegal or None	5.6 75.9 8.1 10.4	9.5 54.5 17.1 18.8

Self-Reported Drug Information

Age at First Us	se (for	those admi	tting u	ise)	Received Prior T	reatment ((%)	Ever Injected Drug	s Illega	lly (%)
	N N	Males Mean Age		males Mean Age		Males	Females		Males	Females
Alcohol	914	13.9	384	15.3	Alcohol	22.6	14.6	Cocaine	35.4	35.5
Crack	308	27.0	156	25.4	Crack	18.8	33.3	Heroin	65.2	59.1
Cocaine	387	21.7	152	21.0	Cocaine	10.9	9.2	Methamphetamine	52.5	61.8
Marijuana	809	15.5	330	16.1	Marijuana	8.4	6.1			
Opiates	135	23.0	44	23.0	Opiates	15.6	18.2			
Methamphetamine	259	19.8	102	21.0	Methamphetamine	13.1	13.7			
PCP	163	20.2	53	17.8						

MALE FEMALE		Per	rcent Rep	porting l	Jse	Pe	ercent Rep	oorting Us	e by Age		Notes
	0	1 20	40	I 60	All Ages	15-20	21-25	26-30	31-35	36+	
CRACK					12.6 23.8	3.0 8.8	7.1 7.6	6.2 27.5	20.3 37.5	18.8 31.7	Site Director: Kelly Damphousse Phone: 405-325-2799
COCAINE					9.6 10.0	10.0 12.3	8.2 3.8	9.3 13.0	10.1 16.1	10.3 8.7	Male Arrestee Target Sample per Quarter: 168
CRACK & COCAINE					3.5 5.3	2.3 7.0	4.1 2.5	3.1 7.2	5.3 10.7	3.1 2.9	1999 County Census: 636,539
MARIJUANA & COCAINE					7.0 8.3	10.0 12.3	7.2 3.8	4.7 10.1	7.6 10.7	6.3 7.2	
OPIATES & COCAINE	1				0.8 1.5	0.0 1.8	0.5 1.3	0.0 1.4	1.5 1.8	1.4 1.4	Census Source: Population Estimates Program, Population
ANY 2 OR MORE DRUGS					28.9 28.9	31.5 19.3	31.1 17.9	24.0 36.2	35.9 35.7	26.0 32.6	Division, U.S. Bureau of the Censu Washington, D.C. March 9, 2000

		of Days L 30 Days	Ised		Mean Num ii	ber of Time n the Past 1			ed
		y Sex Females		# Days Females			y Sex Females		# Arrest Female
CRACK	119	95	10.9	14.5	COCAINE	238	138	0.8	0.9
COCAINE	90	40	8.0	10.1	MARIJUANA	449	157	0.9	0.7
MARIJUANA	503	193	13.7	11.5	OPIATES	15	13	0.5	1.2
OPIATES	14	12	6.9	13.0					
METHAMPHETAMINE	112	46	11.3	14.8					

Omaha, Nebraska

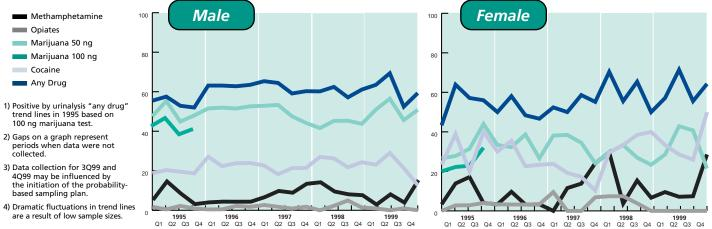
	CATCHMENT A DOUGLAS C			Age of Bo	ooked Arr	estees (%)	Race	of Booke	d Arrestee	s (%)
*		Sample Size	15-20	21-25	26-30	31-35	36+	Black	White	Hispanic	Other
	Males	449	15.7	19.5	18.3	14.1	32.4	47.5	44.8	5.4	2.2
	Females	90	16.7	25.6	15.6	8.9	33.3	51.7	42.5	1.1	4.6

Percent Positive for Drugs, by Sex, Age, and Race

MALE FEMALE		Percent Positive				Percent	Positive I	by Age		Percent Positive by Race			
	0 20	1 40	Г 60	1 80 100	15-20	21-25	26-30	31-35	36+	Black	White	Hispanic	Other
ANY DRUG				61.5 62.2	75.7 53.3	73.6 52.2	63.4 64.3	63.5 75.0	44.8 70.0	71.7 71.1	53.0 56.8	58.3 0.0	40.0 50.0
COCAINE				21.6 32.2	8.6 0.0	14.9 21.7	24.4 28.6	36.5 62.5	23.4 50.0	29.2 33.3	13.0 32.4	33.3 0.0	10.0 25.0
MARIJUANA				51.2 35.6	74.3 53.3	71.3 34.8	50.0 42.9	41.3 25.0	32.4 26.7	63.2 42.2	42.0 32.4	37.5 0.0	30.0 25.0
OPIATES	I I			0.4 0.0	0.0 0.0	0.0 0.0	1.2 0.0	1.6 0.0	0.0 0.0	0.5 0.0	0.5 0.0	0.0 0.0	0.0 0.0
METHAM- PHETAMINE				7.8 11.1	4.3 0.0	5.7 4.3	11.0 7.1	15.9 37.5	5.5 16.7	0.0 2.2	16.5 24.3	4.2 0.0	10.0 0.0
РСР	I I			0.0 0.0	0.0 0.0	0.0 0.0	0.0 0.0	0.0 0.0	0.0 0.0	0.0 0.0	0.0 0.0	0.0 0.0	0.0 0.0
MULTIPLE DRUGS				18.5 15.6	11.4 0.0	17.2 8.7	23.2 14.3	28.6 37.5	15.2 23.3	21.2 6.7	16.5 29.7	16.7 0.0	10.0 0.0
			Males Females	(N) (N)	70 15	87 23	82 14	63 8	145 30	212 45	200 37	24 1	10 4

Percent Positive for Drugs, by Offense Category

	N b	y Sex	Соса	ine	Marij	iuana	Metham	ohetamine	P	СР	Any	Drug
Offense	М	F	М	F	М	F	М	F	М	F	М	F
VIOLENT OFFENSE	159	15	20.8	13.3	50.9	46.7	6.9	0.0	0.0	0.0	57.9	60.0
Robbery	5	1	40.0	0.0	80.0	100.0	0.0	0.0	0.0	0.0	80.0	100.0
Assault	125	13	18.4	15.4	47.2	46.2	5.6	0.0	0.0	0.0	53.6	61.5
Weapons	30	1	23.3	0.0	56.7	0.0	13.3	0.0	0.0	0.0	66.7	0.0
Other Violent	21	0	19.0	-	66.7	-	4.8	-	0.0	-	66.7	-
PROPERTY OFFENSE	65	22	27.7	40.9	49.2	40.9	6.2	9.1	0.0	0.0	63.1	68.2
Larceny/Theft	24	14	37.5	35.7	50.0	42.9	0.0	7.1	0.0	0.0	62.5	64.3
Burglary	11	0	27.3	-	63.6	-	0.0	-	0.0	-	72.7	-
Stolen Vehicle	0	0	-	-	-	-	-	-	-	-	-	-
Other Property	33	8	21.2	50.0	48.5	37.5	12.1	12.5	0.0	0.0	63.6	75.0
DRUG OFFENSE	55	19	38.2	57.9	61.8	52.6	18.2	31.6	0.0	0.0	78.2	94.7
Drug Sales	7	0	42.9	-	85.7	-	28.6	-	0.0	-	85.7	-
Drug Possession	51	19	39.2	57.9	60.8	52.6	17.6	31.6	0.0	0.0	78.4	94.7
PROSTITUTION	0	0	-	-	-	-	-	-	-	-	-	-
OTHER OFFENSE	247	42	18.6	28.6	53.0	23.8	7.7	7.1	0.0	0.0	62.3	50.0





Educa of Booked A		,	Current Housing of Booked Ar			Current Primary Sour of Booked Arrest		
Highest Grade Completed	Males	Females	Type of Place in Prior 30 Days	Males	Females	Primary Source in Prior 30 Days	Males	Females
6th Grade or Less	2.4	2.4	Public Housing	4.0	8.9	Welfare, Social Security	4.2	20.7
7th to 9th Grade	9.4	11.8	House or Apartment	91.1	85.6	Full / Part-Time Employment		50.6
10th to 12th Grade	67.9	65.9	Shelter	1.1	3.3	Other Legal	8.7	17.2
Above 12th Grade	20.3	20.0	Incarceration Facility	0.4	0.0	Illegal or None	9.4	11.5
			Treatment Facility	0.0	0.0			
			No Fixed Residence	1.3	1.1			
			Other	2.0	1.1			

Self-Reported Drug Information

Age at First U	se (for	those admit	ting u	se)	Received Prior Treatment (%)			Ever Injected Drugs Illegally (%)			
	N N	Males Mean Age		males Mean Age		Males	Females		Males	Females	
Alcohol	428	14.6	85	15.4	Alcohol	22.2	14.1	Cocaine	21.3	50.0	
Crack	101	26.1	27	30.6	Crack	15.8	25.9	Heroin	52.6	100.0	
Cocaine	151	21.1	24	21.6	Cocaine	7.3	12.5	Methamphetamine	23.3	44.4	
Marijuana	366	15.2	71	16.8	Marijuana	9.0	9.9				
Opiates	39	21.1	5	24.0	Opiates	20.5	60.0				
Methamphetamine	103	21.9	18	25.2	Methamphetamine	9.7	22.2				
PCP	24	18.1	1	15.0							

MALE FEMALE	Percent Reporting Use		cent Reporting Use			ercent Rep	oorting Us		Notes		
	0	1 20	I 40	I 60	80 All Ages	15-20	21-25	26-30	31-35	36+	notes
CRACK					9.4 21.1	1.4 0.0	6.9 8.7	4.9 14.3	15.9 50.0	13.8 36.7	Site Director: Denise Herz Phone: 402-554-3081
COCAINE					5.8 11.4	4.3 6.7	6.9 4.3	4.9 14.3	9.5 12.5	4.8 17.9	Male Arrestee Target Sample per Quarter: 168
CRACK & COCAINE	1				1.6 4.4	0.0 0.0	1.1 0.0	0.0 7.1	6.3 0.0	1.4 10.0	1999 County Census: 446,277
MARIJUANA & COCAINE					5.1 6.7	4.3 6.7	6.9 0.0	3.7 7.1	9.5 12.5	3.4 10.3	
OPIATES & COCAINE	1				0.2 0.0	0.0 0.0	0.0 0.0	0.0 0.0	1.6 0.0	0.0 0.0	Census Source: Population Estimates Program, Population
ANY 2 OR MORE DRUGS					18.5 23.6	11.4 13.3	23.0 8.7	18.3 21.4	22.2 50.0	17.2 34.5	Division, U.S. Bureau of the Censu Washington, D.C. March 9, 2000

	Number the Past	of Days L 30 Days	Ised		Mean Number of Times Reported Arrested in the Past 12 Months						
	-	/ Sex Females		# Days Females			y Sex Females		# Arrests Females		
CRACK	42	19	7.8	12.3	COCAINE	97	29	0.8	0.7		
COCAINE	26	10	3.4	6.9	MARIJUANA	230	32	1.0	0.4		
MARIJUANA	225	46	14.9	10.7	OPIATES	2	0	1.5	-		
OPIATES	4	0	9.5	-							
METHAMPHETAMINE	45	9	9.7	12.4							

Philadelphia, Pennsylvania

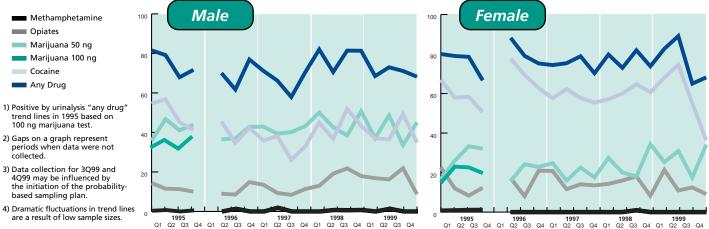
	CATCHMENT ARE COUNTY OF I	ea: PHILADELPHIA							Race of Booked Arrestees (%)					
-		Sample Size	15-20	21-25	26-30	31-35	36+	Black	White	Hispanic	Other			
	Males	486	19.1	20.2	16.0	13.8	30.9	53.5	33.7	11.3	1.4			
	Females	254	9.9	17.4	16.6	20.9	35.2	68.9	27.2	3.1	0.8			

Percent Positive for Drugs, by Sex, Age, and Race

MALE FEMALE		Percent Positive					Percen	t Positive	by Age		Percent Positive by Race			
	0 2	0	40 60	Г 80	100	15-20	21-25	26-30	31-35	36+	Black	White	Hispanic	Other
ANY DRUG				69 76		74.2 60.0	72.4 70.5	67.9 78.6	71.6 81.1	65.3 78.7	67.7 77.7	72.6 71.0	72.7 87.5	57.1 50.0
COCAINE				39 59		10.8 8.0	27.6 47.7	47.4 64.3	59.7 73.6	51.3 69.7	36.9 65.7	40.9 44.9	47.3 62.5	28.6 50.0
MARIJUANA				41 25		65.6 44.0	55.1 34.1	44.9 21.4	31.3 17.0	19.3 23.6	43.1 25.1	38.4 24.6	41.8 37.5	28.6 50.0
OPIATES				14 14		7.5 8.0	17.3 25.0	17.9 21.4	11.9 11.3	17.3 9.0	6.5 5.1	22.6 31.9	30.9 62.5	14.3 0.0
METHAM- PHETAMINE				0 0	.2 .0	0.0 0.0	0.0 0.0	0.0 0.0	0.0 0.0	0.7 0.0	0.0 0.0	0.6 0.0	0.0 0.0	0.0 0.0
РСР					.8 .2	11.8 4.0	13.3 4.5	5.1 0.0	0.0 0.0	0.0 0.0	5.0 1.7	6.1 0.0	9.1 0.0	0.0 0.0
MULTIPLE DRUGS				27 22		20.4 4.0	31.6 36.4	38.5 28.6	28.4 18.9	22.0 20.2	22.3 18.9	29.9 26.1	43.6 62.5	14.3 50.0
			Total Male Total Fema	•	'	93 25	98 44	78 42	67 53	150 89	260 175	164 69	55 8	7 2

Percent Positive for Drugs, by Offense Category

	N b	y Sex	Coca	ine	Marij	uana	Methamp	hetamine	Р	СР	Any	Drug
Offense	М	F	М	F	М	F	М	F	М	F	М	F
VIOLENT OFFENSE	111	48	21.6	37.5	33.3	27.1	0.0	0.0	5.4	2.1	50.5	54.2
Robbery	30	9	26.7	55.6	36.7	11.1	0.0	0.0	6.7	0.0	56.7	66.7
Assault	74	39	20.3	35.9	31.1	28.2	0.0	0.0	5.4	2.6	48.6	53.8
Weapons	20	5	15.0	40.0	50.0	60.0	0.0	0.0	10.0	0.0	60.0	80.0
Other Violent	30	9	20.0	22.2	30.0	33.3	0.0	0.0	6.7	0.0	46.7	44.4
PROPERTY OFFENSE	112	53	40.2	30.2	43.8	26.4	0.0	0.0	5.4	1.9	70.5	52.8
Larceny/Theft	70	45	42.9	33.3	42.9	28.9	0.0	0.0	7.1	2.2	71.4	55.6
Burglary	24	5	45.8	40.0	37.5	0.0	0.0	0.0	0.0	0.0	66.7	40.0
Stolen Vehicle	18	10	16.7	20.0	61.1	40.0	0.0	0.0	0.0	0.0	66.7	50.0
Other Property	92	38	39.1	28.9	50.0	23.7	0.0	0.0	5.4	0.0	72.8	47.4
DRUG OFFENSE	201	58	46.3	53.4	49.8	37.9	0.5	0.0	8.5	1.7	85.6	84.5
Drug Sales	117	23	46.2	39.1	56.4	47.8	0.0	0.0	12.0	0.0	81.2	69.6
Drug Possession	199	57	46.2	52.6	49.7	36.8	0.5	0.0	8.0	1.8	85.9	84.2
PROSTITUTION	18	74	55.6	95.9	33.3	18.9	0.0	0.0	0.0	0.0	66.7	98.6
OTHER OFFENSE	140	62	35.7	53.2	25.7	17.7	0.0	0.0	3.6	3.2	52.9	66.1





Educa of Booked A)	Current Housing of Booked Ar			Current Primary Sour of Booked Arrest		
Highest Grade Completed	Males	Females	Type of Place in Prior 30 Days	Males	Females	Primary Source in Prior 30 Days	Males	Females
6th Grade or Less	2.1	2.0	Public Housing	5.6	8.7	Welfare, Social Security Full / Part-Time Employment	13.0	36.3 27.0
7th to 9th Grade 10th to 12th Grade	13.7 73.3	13.5 74.2	House or Apartment Shelter	86.6 2.1	81.5 1.2	Other Legal	12.4	18.1
Above 12th Grade	10.9	10.3	Incarceration Facility	1.6	1.2	Illegal or None	11.0	18.5
			Treatment Facility	0.6	0.4			
			No Fixed Residence	2.5	5.5			
			Other	1.0	1.6			

Self-Reported Drug Information

Age at First Us	se (for	those admi	tting u	ise)	Received Prior T	(%)	Ever Injected Drugs Illegally (%)			
	I N	Males Females N Mean Age N Mean Ag		males Mean Age		Males Females			Males	Females
Alcohol	421	15.0	213	15.2	Alcohol	16.6	20.2	Cocaine	17.8	21.1
Crack	164	25.5	149	23.5	Crack	40.2	47.7	Heroin	50.0	70.4
Cocaine	180	20.8	114	19.8	Cocaine	22.2	22.8	Methamphetamine	42.9	22.7
Marijuana	385	15.2	181	15.5	Marijuana	8.8	9.4			
Opiates	110	24.2	54	22.2	Opiates	38.2	61.1			
Methamphetamine	35	19.6	22	17.3	Methamphetamine	11.4	9.1			
PCP	96	17.7	33	18.9						

FEMALE Pe		Per	Percent Reporting Use				ercent Rep	oorting Us		Notes		
	0	20	40	I 60	80 All Ages	15-20	21-25	26-30	31-35	36+		
CRACK					24.1 49.0	6.5 12.0	14.3 36.4	30.8 56.1	35.8 60.4	32.7 56.2	Site Director: Jack Greene Phone: 215-204-6696	
COCAINE		•			14.4 13.4	7.5 8.0	10.2 20.5	20.5 11.9	22.4 13.2	14.7 12.4	Male Arrestee Target Sample per Quarter: 256	
CRACK & COCAINE					5.6 8.7	2.2 4.0	3.1 15.9	7.7 7.1	6.0 7.5	8.0 7.9	1999 County Census: 1,417,601	
MARIJUANA & COCAINE					9.5 8.7	7.5 8.0	9.2 11.4	16.7 11.9	7.5 5.7	8.0 7.9		
OPIATES & COCAINE					4.1 3.9	1.1 4.0	1.0 11.4	5.1 4.8	7.5 3.8	6.0 0.0	Census Source: Population Estimates Program, Population	
ANY 2 OR MORE DRUGS					32.0 37.0	26.1 24.0	30.6 38.6	42.3 50.0	37.3 32.1	28.7 37.1	Division, U.S. Bureau of the Cens Washington, D.C. March 9, 2000	

		of Days L 30 Days	Ised		Mean Numi ii	ber of Time. n the Past 1		Arreste	d
		y Sex Females		# Days Females			y Sex Females		# Arrests Females
CRACK	117	124	14.7	16.8	COCAINE	191	152	0.7	0.5
COCAINE	70	34	8.4	7.0	MARIJUANA	200	65	0.7	0.4
MARIJUANA	233	98	13.9	10.7	OPIATES	72	36	0.7	0.8
OPIATES	72	35	20.2	22.6					
METHAMPHETAMINE	5	0	6.2	-					

Phoenix, Arizona



CATCHMENT AF MARICOPA C			Age of Bo	oked Arre	estees (%)	Race	of Booke	d Arrestee.	s (%)
	Sample Size	15-20	21-25	26-30	31-35	36+	Black	White	Hispanic	Other
Males	1166	15.3	20.0	18.8	15.5	30.3	13.8	50.2	27.0	9.0
Females	398	13.8	22.2	19.9	17.6	26.5	16.4	49.0	25.5	9.1

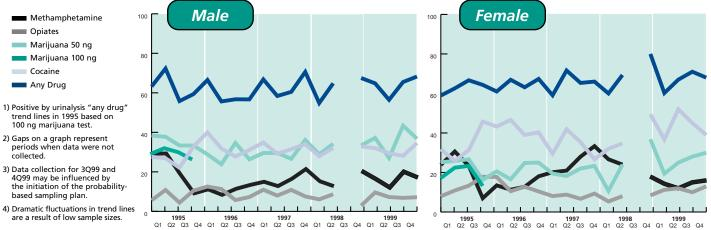
Representing the City of Phoenix

Percent Positive for Drugs, by Sex, Age, and Race

MALE FEMALE		Percent Positive					Percent Positive by Age					Percent Positive by Race			
	0	1 20	4 0	60	80 100	15-20	21-25	26-30	31-35	36+	Black	White	Hispanic	Other	
ANY DRUG					64.4 66.6	75.3 61.1	67.0 64.4	63.0 69.2	64.6 73.9	57.8 62.5	76.3 80.0	63.9 63.4	66.9 69.3	41.9 52.8	
COCAINE					31.6 43.2	28.1 29.6	23.2 37.9	32.4 41.0	37.6 58.0	35.1 43.3	51.3 63.1	22.1 35.6	43.6 52.5	17.1 22.2	
MARIJUANA					36.2 25.6	61.8 29.6	46.4 34.5	36.1 23.1	26.5 23.2	21.5 20.2	40.0 33.8	37.0 20.6	35.0 28.7	30.5 27.8	
OPIATES					7.6 11.6	1.7 9.3	5.6 5.7	7.8 16.7	9.4 13.0	11.0 13.5	4.4 1.5	8.2 12.4	8.9 18.8	4.8 5.6	
METHAM- PHETAMINE					16.6 14.3	9.0 5.6	17.2 13.8	19.2 17.9	26.5 14.5	13.3 17.3	2.5 0.0	27.2 23.7	8.9 8.9	1.9 5.6	
РСР	•				1.7 2.3	2.2 5.6	3.0 3.4	1.8 0.0	1.7 0.0	0.6 2.9	9.4 6.2	0.7 2.1	0.3 0.0	0.0 2.8	
MULTIPLE DRUGS					24.2 26.4	25.8 16.7	23.2 28.7	27.4 25.6	28.7 29.0	19.8 28.8	26.3 23.1	25.3 25.8	25.5 35.6	10.5 8.3	
				al Males al Females	(N) (N)	178 54	233 87	219 78	181 69	353 104	160 65	584 194	314 101	105 36	

Percent Positive for Drugs, by Offense Category

	N b	y Sex	Coc	aine	Marij	uana	Metham	phetamine	Р	СР	Any	Drug
Offense	М	F	М	F	М	F	М	F	М	F	М	F
VIOLENT OFFENSE	287	70	27.2	20.0	33.8	20.0	14.3	8.6	2.1	0.0	59.6	40.0
Robbery	8	4	62.5	75.0	50.0	25.0	12.5	0.0	0.0	0.0	100.0	75.0
Assault	236	63	27.5	15.9	34.3	17.5	12.3	6.3	2.1	0.0	57.6	36.5
Weapons	26	3	15.4	66.7	34.6	66.7	34.6	66.7	0.0	0.0	73.1	100.0
Other Violent	36	3	19.4	0.0	30.6	0.0	11.1	0.0	2.8	0.0	52.8	0.0
PROPERTY OFFENSE	353	118	39.4	44.1	33.1	26.3	16.7	14.4	1.4	0.8	69.1	66.9
Larceny/Theft	147	56	40.1	44.6	34.7	33.9	21.1	19.6	0.7	0.0	74.1	75.0
Burglary	36	1	41.7	100.0	47.2	0.0	22.2	100.0	0.0	0.0	83.3	100.0
Stolen Vehicle	26	3	42.3	100.0	30.8	33.3	26.9	0.0	3.8	0.0	76.9	100.0
Other Property	182	65	36.3	36.9	28.0	21.5	15.4	12.3	1.6	1.5	63.2	58.5
DRUG OFFENSE	166	58	44.0	55.2	47.0	32.8	30.7	34.5	1.2	0.0	86.1	87.9
Drug Sales	7	4	28.6	25.0	0.0	25.0	28.6	50.0	0.0	0.0	57.1	75.0
Drug Possession	163	57	44.2	54.4	47.9	33.3	30.7	35.1	1.2	0.0	86.5	87.7
PROSTITUTION	6	60	33.3	80.0	66.7	26.7	0.0	3.3	0.0	1.7	83.3	93.3
OTHER OFFENSE	658	177	28.6	36.2	38.6	25.4	16.9	17.5	1.7	4.5	63.5	64.4





Educa of Booked A)	-	Current Housing Arrangement of Booked Arrestees (%) Of Booked Arrestees					
Highest Grade Completed	Males	Females	Type of Place in Prior 30 Days	Males	Females	Primary Source in Prior 30 Days	Males	Females	
6th Grade or Less 7th to 9th Grade	2.7	2.5	Public Housing	1.7	2.3	Welfare, Social Security Full / Part-Time Employment	3.6 75.8	12.2 43.5	
10th to 12th Grade	14.6 61.1	20.2 54.0	House or Apartment Shelter	86.1 0.9	86.2 1.3	Other Legal	9.1	19.3	
Above 12th Grade	21.6	23.2	Incarceration Facility	2.0	0.8	Illegal or None	11.4	24.9	
			Treatment Facility	0.7	0.3				
			No Fixed Residence Other	7.6 0.9	8.0 1.3				

Self-Reported Drug Information

Age at First U	se (for	those admi	tting u	ise)	Received Prior Treatment (%)			Ever Injected Drugs Illegally (%)			
	N	Males Mean Age	Fe N	males Mean Age		Males	Females		Males	Females	
Alcohol	1130	14.1	375	15.0	Alcohol	21.7	13.1	Cocaine	18.0	23.8	
Crack	454	25.2	194	23.4	Crack	16.5	19.1	Heroin	69.5	69.5	
Cocaine	591	19.8	206	20.0	Cocaine	8.1	10.2	Methamphetamine	23.8	18.5	
Marijuana	949	14.6	321	15.2	Marijuana	7.4	5.0				
Opiates	214	22.5	82	22.7	Opiates	20.6	23.2				
Methamphetamine	462	21.0	173	21.4	Methamphetamine	10.6	12.7				
РСР	151	17.9	46	17.0							

MALE FEMALE		Per	rcent Rep	porting Us	ie -	Percent Reporting Use by Age					Notes
	0	I 20	40	60	All Ages	15-20	21-25	26-30	31-35	36+	
CRACK			-		18.0 33.2	9.0 24.1	6.4 23.0	16.5 30.8	28.2 50.7	26.1 36.5	Site Director: Vince Webb Phone: 602-543-6623
COCAINE					12.1 15.3	13.6 13.0	13.3 16.1	10.6 15.4	15.5 21.7	10.0 12.5	Male Arrestee Target Sample per Quarter: 420
CRACK & COCAINE					5.2 10.6	4.0 9.3	2.6 6.9	4.6 9.0	9.4 17.4	5.7 11.5	1999 County Census: 2,861,395
MARIJUANA & COCAINE					7.2 9.0	11.4 9.3	8.2 10.3	5.5 6.4	7.2 13.0	5.7 7.7	
OPIATES & COCAINE					3.2 6.5	0.6 7.4	2.6 5.7	1.8 6.4	5.5 8.7	4.5 5.8	Census Source: Population Estimates Program, Population
ANY 2 OR MORE DRUGS					30.0 32.8	28.8 31.5	25.8 37.2	30.7 26.9	36.5 37.7	29.7 33.0	Division, U.S. Bureau of the Cens Washington, D.C. March 9, 2000

		of Days L 30 Days	Ised		Mean Num ii	ber of Time n the Past 1		l Arreste	d
		y Sex Females		# Days Females			y Sex Females		# Arrests Females
CRACK	210	132	13.8	18.9	COCAINE	368	171	1.2	1.5
COCAINE	141	61	6.5	9.5	MARIJUANA	421	101	1.0	1.0
MARIJUANA	478	143	12.6	10.8	OPIATES	89	45	1.4	1.3
OPIATES	77	37	18.8	23.1					
METHAMPHETAMINE	207	65	11.4	8.3					

Portland, Oregon

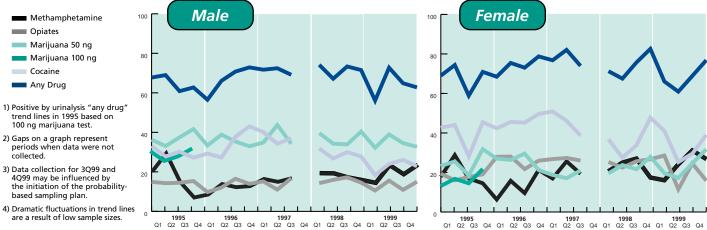
1. The second se	catchment a MULTNOMA	rea: AH COUNTY		Age of Bo	ooked Arr	estees (%)	Race	of Booke	d Arrestee	s (%)
$\{ \ldots, \}$		Sample Size	15-20	21-25	26-30	31-35	36+	Black	White	Hispanic	Other
	Males	652	12.0	18.6	19.2	15.8	34.5	23.0	65.1	7.8	4.0
	Females	286	14.0	15.8	19.6	14.7	35.8	23.5	67.7	3.2	5.6

Percent Positive for Drugs, by Sex, Age, and Race

MALE FEMALE		Percen	t Positive			Percent	Positive I	by Age		Percent Positive by Race			
	0 20	40	60	80 100	15-20	21-25	26-30	31-35	36+	Black	White	Hispanic	Other
ANY DRUG				63.8 68.2	73.1 65.0	66.1 53.3	58.4 76.8	66.0 83.3	61.3 65.7	76.0 71.6	64.2 68.4	39.2 77.8	34.6 50.0
COCAINE				22.7 33.2	10.3 10.0	14.9 22.2	12.8 41.1	28.2 33.3	34.2 43.1	48.0 55.2	13.7 25.4	25.5 44.4	19.2 31.3
MARIJUANA				34.5 23.4	59.0 52.5	47.9 26.7	35.2 25.0	30.1 21.4	20.4 10.8	40.0 23.9	35.4 24.4	21.6 22.2	15.4 12.5
OPIATES				12.9 18.9	10.3 15.0	10.7 8.9	11.2 26.8	9.7 26.2	17.3 17.6	8.0 9.0	14.2 21.8	19.6 55.6	3.8 6.3
METHAM- PHETAMINE				19.8 24.8	19.2 17.5	17.4 17.8	22.4 32.1	30.1 40.5	15.1 20.6	5.3 4.5	27.1 33.2	3.9 22.2	11.5 12.5
РСР	1			0.0 0.7	0.0 0.0	0.0 0.0	0.0 0.0	0.0 2.4	0.0 1.0	0.0 1.5	0.0 0.5	0.0 0.0	0.0 0.0
MULTIPLE DRUGS				22.9 26.2	24.4 22.5	22.3 17.8	20.8 39.3	25.2 28.6	22.7 23.5	24.0 16.4	22.6 30.1	23.5 44.4	15.4 12.5
			tal Males tal Females	(N) (N)	78 40	121 45	125 56	103 42	225 102	150 67	424 193	51 9	26 16

Percent Positive for Drugs, by Offense Category

	N k	y Sex	Сос	aine	Mari	juana	Metham	phetamine	Р	СР	Any	Drug
Offense	М	F	М	F	М	F	М	F	М	F	М	F
VIOLENT OFFENSE	114	41	4.4	14.6	31.6	19.5	17.5	12.2	0.0	0.0	47.4	36.6
Robbery	17	3	5.9	33.3	35.3	0.0	0.0	0.0	0.0	0.0	52.9	66.7
Assault	72	31	4.2	12.9	29.2	16.1	18.1	16.1	0.0	0.0	41.7	32.3
Weapons	5	1	0.0	100.0	60.0	100.0	40.0	0.0	0.0	0.0	80.0	100.0
Other Violent	25	6	4.0	0.0	28.0	33.3	28.0	0.0	0.0	0.0	52.0	33.3
PROPERTY OFFENSE	126	77	34.9	53.2	39.7	22.1	25.4	22.1	0.0	1.3	75.4	80.5
Larceny/Theft	43	30	25.6	33.3	39.5	40.0	23.3	23.3	0.0	0.0	67.4	70.0
Burglary	11	4	18.2	50.0	18.2	25.0	9.1	25.0	0.0	0.0	45.5	75.0
Stolen Vehicle	15	5	13.3	40.0	46.7	40.0	53.3	60.0	0.0	0.0	80.0	100.0
Other Property	65	46	49.2	65.2	38.5	15.2	23.1	19.6	0.0	2.2	83.1	87.0
DRUG OFFENSE	118	73	49.2	50.7	35.6	30.1	33.1	39.7	0.0	1.4	92.4	90.4
Drug Sales	31	11	35.5	27.3	41.9	36.4	25.8	36.4	0.0	0.0	87.1	81.8
Drug Possession	108	73	50.9	50.7	34.3	30.1	33.3	39.7	0.0	1.4	93.5	90.4
PROSTITUTION	0	2	-	50.0	-	0.0	-	50.0	-	0.0	-	100.0
OTHER OFFENSE	401	158	20.0	30.4	36.9	22.2	17.0	22.8	0.0	0.6	61.3	65.8





Educa of Booked A		,	Current Housing of Booked Ar			Current Primary Sour of Booked Arres		
Highest Grade Completed	Males	Females	Type of Place in Prior 30 Days	Males	Females	Primary Source in Prior 30 Days	Males	Females
6th Grade or Less 7th to 9th Grade 10th to 12th Grade Above 12th Grade	4.4 13.1 63.5 19.1	1.8 16.3 61.2 20.7	Public Housing House or Apartment Shelter Incarceration Facility Treatment Facility No Fixed Residence Other	2.9 79.9 1.2 2.9 0.3 9.2 3.5	2.8 83.6 1.0 1.4 0.7 7.3 3.1	Welfare, Social Security Full / Part-Time Employment Other Legal Illegal or None	7.4 59.9 15.8 16.9	16.8 37.2 21.1 24.9

Self-Reported Drug Information

Age at First Us	se (for a	those admi	tting u	ise)	Received Prior T	reatment ((%)	Ever Injected Drug	s Illegal	lly (%)
	N N	Males Mean Age		males Mean Age		Males	Females		Males	Females
Alcohol	629	13.9	274	14.1	Alcohol	25.3	22.3	Cocaine	32.5	44.1
Crack	253	24.3	135	22.6	Crack	26.1	34.8	Heroin	74.6	84.1
Cocaine	329	19.7	143	18.8	Cocaine	16.7	26.6	Methamphetamine	46.1	52.0
Marijuana	554	14.7	246	14.6	Marijuana	10.8	11.0			
Opiates	169	23.4	88	23.1	Opiates	26.0	44.3			
Methamphetamine	282	20.3	127	20.3	Methamphetamine	20.9	26.0			
PCP	75	17.9	21	16.4	·					

MALE FEMALE	\square	Per	cent Rep	porting U	se	Pe	ercent Rep	porting Us	e by Age		Notes
	0	1 20	I 40	60	80 All Ages	15-20	21-25	26-30	31-35	36+	
CRACK					14.0 24.2	3.8 5.0	5.8 15.6	9.6 32.1	18.4 23.8	22.2 31.7	Site Director: Diane Wiscarson Phone: 503-727-0202
COCAINE					9.2 12.2	10.3 12.5	6.7 6.7	8.8 17.9	6.9 9.5	11.6 12.7	Male Arrestee Target Sample per Quarter: 168
CRACK & COCAINE					3.1 7.3	2.6 2.5	1.7 4.4	3.2 10.7	1.0 4.8	4.9 9.8	1999 County Census: 633,224
MARIJUANA & COCAINE					4.8 6.6	7.7 7.5	5.0 4.4	4.8 7.1	4.9 4.8	3.6 7.8	
OPIATES & COCAINE					6.7 9.1	6.4 5.0	5.0 4.4	5.6 16.1	5.8 4.8	8.9 10.8	Census Source: Population Estimates Program, Population
ANY 2 OR MORE DRUGS			-		27.2 34.9	35.9 35.0	22.5 28.9	24.8 42.9	33.0 43.9	25.3 29.7	Division, U.S. Bureau of the Cens Washington, D.C. March 9, 2000

		of Days L 30 Days	Ised		Mean Numi ii	ber of Time n the Past 1		Arreste	ed
		y Sex Females		# Days Females			y Sex Females		# Arrests Females
CRACK	91	69	10.5	10.0	COCAINE	148	93	2.2	1.6
COCAINE	60	35	8.8	12.7	MARIJUANA	223	67	1.2	0.9
MARIJUANA	284	104	9.8	7.8	OPIATES	84	53	1.4	1.2
OPIATES	70	47	16.1	18.9					
METHAMPHETAMINE	132	83	10.9	7.9					

Sacramento, California



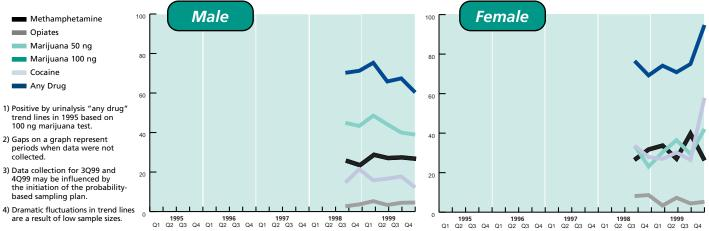
CATCHMENT AR SACRAMENT			Age of Bo	oked Arr	estees (%)	Race	of Booke	d Arrestee	os (%)
	Sample Size	15-20	21-25	26-30	31-35	36+	Black	White	Hispanic	Other
Males	753	10.8	19.4	15.7	18.5	35.6	34.7	40.2	21.0	4.0
Females	272	7.7	9.9	19.1	21.3	41.9	38.3	45.7	13.0	3.0

Percent Positive for Drugs, by Sex, Age, and Race

MALE FEMALE		Pe	rcent Posit	ive			Percen	t Positive	by Age		Pe	ercent Pos	sitive by Ra	ice
	0 2	0	I I 40 60	80	100	15-20	21-25	26-30	31-35	36+	Black	White	Hispanic	Other
ANY DRUG					8.3 4.6	70.4 71.4	62.3 66.7	74.6 75.0	76.3 81.0	64.0 73.7	75.2 81.6	67.6 73.2	60.9 65.7	53.3 62.5
COCAINE					5.8 0.1	3.7 9.5	4.8 18.5	13.6 28.8	20.1 36.2	24.3 34.2	31.4 59.2	6.7 12.2	9.6 11.4	6.7 25.0
MARIJUANA					4.0 3.1	65.4 66.7	55.5 51.9	55.1 26.9	41.7 36.2	27.3 23.7	50.4 35.0	40.5 35.0	40.4 20.0	40.0 37.5
OPIATES					4.4 5.1	0.0 0.0	1.4 0.0	3.4 1.9	6.5 6.9	6.7 7.9	5.0 4.9	4.3 4.9	4.5 8.6	0.0 0.0
METHAM- PHETAMINE					7.6 2.4	18.5 4.8	17.8 11.1	33.9 44.2	36.7 36.2	28.5 35.1	8.9 6.8	41.8 52.0	32.1 40.0	23.3 37.5
РСР	1				0.1 0.0	0.0 0.0	0.7 0.0	0.0 0.0	0.0 0.0	0.0 0.0	0.4 0.0	0.0 0.0	0.0 0.0	0.0 0.0
MULTIPLE DRUGS					1.4 3.9	17.3 9.5	15.8 14.8	29.7 23.1	25.2 31.0	20.2 25.4	17.8 20.4	24.1 29.3	23.1 14.3	16.7 37.5
			Total Male Total Fema		N) N)	81 21	146 27	118 52	139 58	267 114	258 103	299 123	156 35	30 8

Percent Positive for Drugs, by Offense Category

	Nb	y Sex	Соса	ine	Marij	uana	Metham	ohetamine	P	СР	Any	Drug
Offense	М	F	М	F	M	F	М	F	М	F	M	F
VIOLENT OFFENSE	208	46	13.9	21.7	43.8	32.6	17.8	17.4	0.0	0.0	61.1	58.7
Robbery	12	4	16.7	75.0	50.0	25.0	0.0	0.0	0.0	0.0	50.0	100.0
Assault	161	35	14.3	20.0	41.6	28.6	19.9	14.3	0.0	0.0	60.2	51.4
Weapons	18	5	16.7	0.0	66.7	80.0	16.7	40.0	0.0	0.0	83.3	80.0
Other Violent	39	6	7.7	16.7	30.8	16.7	12.8	16.7	0.0	0.0	43.6	50.0
PROPERTY OFFENSE	162	85	17.3	28.2	44.4	30.6	30.9	32.9	0.0	0.0	72.8	71.8
Larceny/Theft	54	45	22.2	33.3	29.6	37.8	22.2	31.1	0.0	0.0	66.7	77.8
Burglary	39	7	20.5	28.6	56.4	28.6	30.8	28.6	0.0	0.0	76.9	85.7
Stolen Vehicle	24	4	12.5	0.0	54.2	0.0	29.2	25.0	0.0	0.0	66.7	25.0
Other Property	70	41	10.0	31.7	50.0	26.8	41.4	34.1	0.0	0.0	78.6	73.2
DRUG OFFENSE	195	103	17.4	33.0	46.2	39.8	48.7	48.5	0.0	0.0	83.6	92.2
Drug Sales	41	19	19.5	26.3	61.0	42.1	36.6	52.6	0.0	0.0	80.5	89.5
Drug Possession	168	95	17.3	32.6	42.9	41.1	50.6	46.3	0.0	0.0	83.9	91.6
PROSTITUTION	8	17	0.0	52.9	12.5	11.8	0.0	23.5	0.0	0.0	12.5	70.6
OTHER OFFENSE	458	136	17.9	27.9	45.0	32.4	26.9	32.4	0.2	0.0	69.2	72.1





Educa of Booked A)	Current Housing of Booked Ar			Current Primary Sour of Booked Arres		
Highest Grade Completed	Males	Females	Type of Place in Prior 30 Days	Males	Females	Primary Source in Prior 30 Days	Males	Females
6th Grade or Less 7th to 9th Grade	2.5 11.1	0.7 10.0	Public Housing House or Apartment	3.7 84.2	6.3 86.0	Welfare, Social Security Full / Part-Time Employment	13.6 61.7	37.4 32.2
10th to 12th Grade	70.1	66.9	Shelter	1.3	1.1	Other Legal	12.6	14.4
Above 12th Grade	16.2	22.3	Incarceration Facility	3.6	1.8	Illegal or None	12.1	15.9
			Treatment Facility	0.5	0.4			
			No Fixed Residence	5.9	2.9			
			Other	0.8	1.5			

Self-Reported Drug Information

Age at First Us	se (for	those admi	tting u	ise)	Received Prior Ti	reatment ((%)	Ever Injected Drug	ys Illegal	ly (%)
	N N	Viales Mean Age	Fe N	males Mean Age		Males	Females		Males	Females
Alcohol	732	14.1	257	15.6	Alcohol	13.7	14.0	Cocaine	20.5	25.8
Crack	263	25.0	118	25.1	Crack	15.6	27.1	Heroin	65.8	73.0
Cocaine	337	20.2	120	21.0	Cocaine	6.5	2.5	Methamphetamine	36.6	47.6
Marijuana	649	14.1	236	15.6	Marijuana	4.5	4.7			
Opiates	150	22.8	63	24.4	Opiates	18.0	19.0			
Methamphetamine	368	19.7	143	21.6	Methamphetamine	12.2	18.2			
PCP	120	18.8	28	17.6						

MALE FEMALE	\bigcap	Per	cent Rep	porting l	Jse	Pe	ercent Rep	oorting Us	e by Age		Notes
	0	20	40	I 60	All Ages	15-20	21-25	26-30	31-35	36+	
CRACK					12.7 28.3	4.9 9.5	1.4 18.5	11.0 34.6	13.1 29.3	21.9 30.7	Site Directors: Carole Barnes Phone: 916-278-5737
COCAINE					2.8 2.6	2.5 0.0	3.4 3.7	5.1 1.9	2.2 3.4	1.9 2.6	and Joe Sheley Phone: 916-278-6404
CRACK & COCAINE	1				0.8 1.5	0.0 0.0	0.7 3.7	0.8 0.0	0.7 1.7	1.1 1.8	Male Arrestee Target Sample per Quarter: 168
MARIJUANA & COCAINE	:				2.0 2.2	2.5 0.0	1.4 3.7	3.4 1.9	2.2 1.7	1.5 2.6	1999 County Census: 1,184,586
OPIATES & COCAINE	1				0.1 0.4	0.0 0.0	0.0 0.0	0.0 0.0	0.7 0.0	0.0 0.9	Census Source: Population Estimates Program, Population
ANY 2 OR MORE DRUGS					32.2 37.1	20.3 19.0	20.3 18.5	33.6 44.2	40.4 43.1	37.6 38.6	Division, U.S. Bureau of the Censu Washington, D.C. March 9, 2000

		of Days L 30 Days	lsed		Mean Numi ii	ber of Times n the Past 1			ed
		y Sex Females		# Days Females			/ Sex Females		# Arrest Female
CRACK	95	77	9.1	14.8	COCAINE	119	82	0.7	1.1
COCAINE	21	7	7.1	11.3	MARIJUANA	331	90	0.6	0.7
MARIJUANA	417	123	13.4	9.9	OPIATES	33	14	1.0	1.1
OPIATES	35	13	18.0	22.2					
METHAMPHETAMINE	204	97	12.7	10.3					

Salt Lake City, Utah

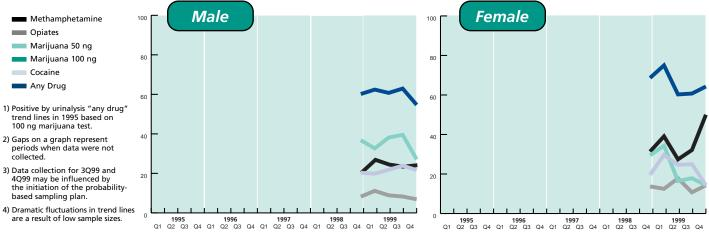
*	CATCHMENT AF SALT LAKE C	rea: County		Age of Bo	ooked Arr	estees (%)		Race of Booked Arrestees (%)					
		Sample Size	15-20	21-25	26-30	31-35	36+	Black	White	Hispanic	Other		
	Males	920	14.0	21.9	17.6	15.9	30.6	7.4	66.2	18.7	7.8		
	Females	179	14.0	18.5	20.8	16.9	29.8	4.5	78.2	11.7	5.6		

Percent Positive for Drugs, by Sex, Age, and Race

MALE FEMALE		Percent Positive					Percent	Positive	by Age		Percent Positive by Race			
	0	20	I 40	60	80 100	15-20	21-25	26-30	31-35	36+	Black	White	Hispanic	Other
ANY DRUG					60.3 65.9	61.7 60.0	62.2 60.6	58.4 64.9	65.1 76.7	56.6 66.0	68.7 62.5	62.4 67.9	55.9 57.1	43.7 60.0
COCAINE					21.7 25.7	9.4 12.0	15.4 21.2	21.1 29.7	28.8 30.0	28.5 30.2	43.3 50.0	19.2 20.7	28.8 47.6	5.6 30.0
MARIJUANA			•		34.6 22.9	52.3 32.0	43.3 33.3	33.5 16.2	28.1 23.3	23.8 17.0	32.8 25.0	34.7 23.6	34.1 23.8	33.8 10.0
OPIATES					8.9 14.5	1.6 4.0	4.5 12.1	8.1 8.1	12.3 20.0	14.2 22.6	13.4 12.5	9.8 14.3	5.9 14.3	4.2 20.0
METHAM- PHETAMINE			•		24.8 34.1	24.2 32.0	26.9 30.3	29.2 32.4	27.4 46.7	19.2 30.2	7.5 0.0	31.5 41.4	14.7 9.5	8.5 10.0
РСР	l I				0.1 0.0	0.0 0.0	0.0 0.0	0.0 0.0	0.0 0.0	0.4 0.0	0.0 0.0	0.0 0.0	0.0 0.0	1.4 0.0
MULTIPLE DRUGS					25.4 26.8	24.2 20.0	25.9 33.3	26.7 21.6	25.3 36.7	24.6 24.5	25.4 25.0	28.4 27.1	21.8 33.3	9.9 10.0
				Males Females	(N) (N)	128 25	201 33	161 37	146 30	281 53	67 8	603 140	170 21	71 10

Percent Positive for Drugs, by Offense Category

	N b	y Sex	Соса	nine	Marij	uana	Metham	phetamine	Р	СР	Any	Drug
Offense	М	F	M	F	М	F	М	F	М	F	М	F
VIOLENT OFFENSE	252	31	16.7	12.9	32.1	22.6	19.8	29.0	0.0	0.0	52.0	54.8
Robbery	13	0	46.2	-	46.2	-	30.8	-	0.0	-	84.6	-
Assault	189	26	17.5	11.5	30.7	19.2	14.3	26.9	0.0	0.0	48.7	53.8
Weapons	33	3	9.1	0.0	39.4	33.3	39.4	66.7	0.0	0.0	63.6	66.7
Other Violent	45	2	15.6	50.0	31.1	50.0	26.7	0.0	0.0	0.0	55.6	50.0
PROPERTY OFFENSE	293	81	25.6	25.9	35.2	22.2	32.4	37.0	0.0	0.0	67.6	69.1
Larceny/Theft	139	47	27.3	23.4	28.8	19.1	20.9	36.2	0.0	0.0	58.3	66.0
Burglary	41	3	29.3	0.0	43.9	0.0	34.1	33.3	0.0	0.0	78.0	33.3
Stolen Vehicle	39	6	20.5	16.7	53.8	33.3	61.5	66.7	0.0	0.0	84.6	83.3
Other Property	122	35	23.8	37.1	33.6	25.7	40.2	34.3	0.0	0.0	69.7	80.0
DRUG OFFENSE	301	66	29.2	30.3	42.5	31.8	33.2	51.5	0.3	0.0	75.4	84.8
Drug Sales	54	11	38.9	27.3	35.2	9.1	33.3	45.5	0.0	0.0	81.5	72.7
Drug Possession	268	60	28.0	31.7	43.7	35.0	33.2	53.3	0.4	0.0	74.6	88.3
PROSTITUTION	4	8	25.0	87.5	25.0	25.0	0.0	25.0	0.0	0.0	75.0	100.0
OTHER OFFENSE	520	73	20.2	27.4	35.0	19.2	22.7	30.1	0.2	0.0	59.8	60.3





Educa of Booked A		,	Current Housing of Booked Ar			Current Primary Sour of Booked Arrest		
Highest Grade Completed	Males	Females	Type of Place in Prior 30 Days	Males	Females	Primary Source in Prior 30 Days	Males	Females
6th Grade or Less 7th to 9th Grade	4.6 8.5	1.1 12.3	Public Housing House or Apartment	2.5 85.5	5.0 86.0	Welfare, Social Security Full / Part-Time Employment	5.0 72.2	16.3 46.1
10th to 12th Grade	67.1	60.9	Shelter	2.3	0.6	Other Legal	7.4	19.1
Above 12th Grade	19.8	25.7	Incarceration Facility	1.7	1.1	Illegal or None	15.4	18.5
			Treatment Facility	0.7	0.0			
			No Fixed Residence	6.0	5.6			
			Other	1.3	1.7			

Self-Reported Drug Information

Age at First Us	se (for	those admi	tting u	ise)	Received Prior Treatment (%)			Ever Injected Drugs Illegally (%)		
	N N	Males Mean Age		males Mean Age		Males	Females		Males	Females
Alcohol	888	13.4	174	14.1	Alcohol	26.1	14.4	Cocaine	34.8	31.4
Crack	319	22.5	70	22.5	Crack	13.5	28.6	Heroin	66.2	70.8
Cocaine	510	19.8	102	20.6	Cocaine	14.7	24.5	Methamphetamine	31.0	29.2
Marijuana	765	14.4	156	15.0	Marijuana	11.6	10.3			
Opiates	221	23.5	48	22.1	Opiates	21.3	41.7			
Methamphetamine	437	22.2	96	23.7	Methamphetamine	15.3	25.0			
PCP	136	17.4	17	17.1						

MALE FEMALE	Per	rcent Rep	porting Us	se 🛛	Percent Reporting Use by Age					Notes		
	0	I 20	1 40	60	All Ages	15-20	21-25	26-30	31-35	36+		
CRACK					7.8 14.0	3.1 12.0	3.5 9.1	5.6 18.9	8.9 20.0	13.9 11.3	Site Director: Angela Smart Phone: 801-538-3956	
COCAINE					14.6 18.5	5.5 12.0	13.9 18.2	12.4 16.2	18.5 26.7	18.5 19.2	Male Arrestee Target Sample per Quarter: 168	
CRACK & COCAINE					4.9 7.8	1.6 0.0	3.5 6.1	3.7 8.1	4.8 20.0	8.2 5.7	1999 County Census: 850,243	
MARIJUANA & COCAINE					8.6 11.2	3.9 12.0	9.0 12.1	8.7 10.8	8.2 16.7	10.7 7.7		
OPIATES & COCAINE					5.3 6.1	0.8 0.0	3.5 9.1	4.3 2.7	6.8 10.0	8.5 7.5	Census Source: Population Estimates Program, Population	
ANY 2 OR MORE DRUGS					30.7 38.0	28.3 40.0	33.8 45.5	30.6 32.4	31.7 46.7	28.9 32.1	Division, U.S. Bureau of the Cer Washington, D.C. March 9, 200	

	Number the Past	of Days L 30 Days	Ised			ber of Times n the Past 1.			ed
	-	y Sex Females		# Days Females			/ Sex Females		# Arrest Female
CRACK	72	25	10.5	15.9	COCAINE	200	46	1.2	1.1
COCAINE	134	33	8.9	10.0	MARIJUANA	316	41	1.8	1.3
MARIJUANA	380	65	10.2	8.7	OPIATES	81	26	1.3	1.1
OPIATES	73	16	15.7	12.8					
METHAMPHETAMINE	221	55	13.9	11.7					

San Antonio, Texas



~	catchment are BEXAR COUN			Age of Bo	ooked Arro	estees (%)	Race	of Booke	d Arrestee	s (%)
		Sample Size	15-20	21-25	26-30	31-35	36+	Black	White	Hispanic	Other
- Mark	Males	985	28.4	20.6	17.0	13.0	21.0	10.9	32.3	56.4	0.3
	Females	353	21.9	24.1	19.0	12.2	22.7	12.1	31.2	56.6	0.0

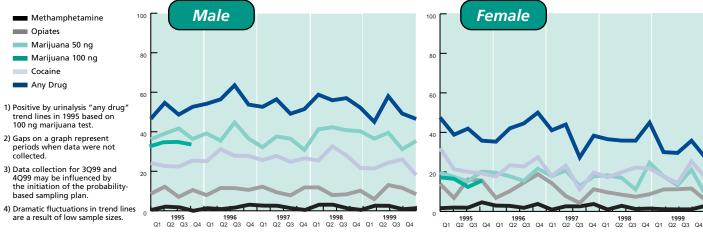
Representing the City of San Antonio

Percent Positive for Drugs, by Sex, Age, and Race

MALE FEMALE		Percent	Positive			Percent	Positive	by Age		Percent Positive by Race			
	0 20	l 40	60	80 100	15-20	21-25	26-30	31-35	36+	Black	White	Hispanic	Other
ANY DRUG				49.5 30.9	61.2 19.5	44.5 32.9	47.3 23.9	53.2 44.2	39.2 37.5	59.4 31.0	49.4 30.6	48.0 30.1	0.0
COCAINE		I		22.5 18.7	15.9 10.4	21.5 20.0	28.5 16.4	33.3 27.9	21.1 22.5	30.2 19.0	18.2 15.7	23.2 19.4	0.0
MARIJUANA				35.6 15.6	54.3 13.0	37.5 16.5	31.5 10.4	29.4 14.0	16.7 21.3	38.7 19.0	39.5 17.6	32.8 13.3	0.0 -
OPIATES				9.6 10.2	9.4 5.2	7.0 12.9	10.3 9.0	9.5 14.0	12.7 11.3	2.8 4.8	9.6 6.5	11.3 12.8	0.0
METHAM- PHETAMINE	1			1.8 1.4	0.0 0.0	1.5 0.0	1.8 1.5	7.1 2.3	1.5 3.8	0.0 0.0	3.8 4.6	1.1 0.0	0.0
РСР	1			0.1 0.0	0.4 0.0	0.0 0.0	0.0 0.0	0.0 0.0	0.0 0.0	0.9 0.0	0.0 0.0	0.0 0.0	0.0
MULTIPLE DRUGS				17.4 12.5	16.7 7.8	19.0 11.8	21.8 11.9	22.2 14.0	10.8 17.5	13.2 11.9	19.4 11.1	16.6 12.2	0.0
			l Males I Females	(N) (N)	276 77	200 85	165 67	126 43	204 80	106 42	314 108	548 196	3 0

Percent Positive for Drugs, by Offense Category

			-									
	N b	y Sex	Coca	ine	Mari	juana	Methamp	ohetamine	Р	СР	Any	Drug
Offense	М	F	М	F	М	F	М	F	М	F	м	F
VIOLENT OFFENSE	115	25	22.6	8.0	27.8	12.0	0.9	0.0	0.0	0.0	45.2	12.0
Robbery	5	0	40.0	-	40.0	-	0.0	-	0.0	-	80.0	-
Assault	85	21	24.7	9.5	27.1	9.5	1.2	0.0	0.0	0.0	43.5	9.5
Weapons	11	2	27.3	0.0	45.5	50.0	0.0	0.0	0.0	0.0	72.7	50.0
Other Violent	14	3	0.0	0.0	14.3	0.0	0.0	0.0	0.0	0.0	21.4	0.0
PROPERTY OFFENSE	129	124	24.0	15.3	39.5	17.7	3.9	0.8	0.0	0.0	58.1	29.0
Larceny/Theft	82	109	24.4	16.5	34.1	15.6	4.9	0.0	0.0	0.0	53.7	26.6
Burglary	12	2	16.7	50.0	41.7	0.0	0.0	0.0	0.0	0.0	58.3	50.0
Stolen Vehicle	9	2	44.4	0.0	44.4	100.0	11.1	0.0	0.0	0.0	77.8	100.0
Other Property	28	12	17.9	8.3	50.0	33.3	0.0	8.3	0.0	0.0	60.7	41.7
DRUG OFFENSE	104	19	31.7	42.1	71.2	42.1	2.9	5.3	1.0	0.0	81.7	68.4
Drug Sales	4	0	50.0	-	75.0	-	25.0	-	0.0	-	100.0	-
Drug Possession	100	19	31.0	42.1	71.0	42.1	2.0	5.3	1.0	0.0	81.0	68.4
PROSTITUTION	4	3	25.0	33.3	25.0	33.3	0.0	0.0	0.0	0.0	25.0	66.7
OTHER OFFENSE	685	199	20.4	21.6	32.3	13.1	1.6	1.5	0.0	0.0	45.0	32.2





Educa of Booked A		,	Current Housing of Booked Ar			Current Primary Sour of Booked Arres		
Highest Grade Completed	Males	Females	Type of Place in Prior 30 Days	Males	Females	Primary Source in Prior 30 Days	Males	Females
6th Grade or Less 7th to 9th Grade 10th to 12th Grade Above 12th Grade	5.7 19.2 64.8 10.4	4.0 23.9 60.5 11.6	Public Housing House or Apartment Shelter Incarceration Facility Treatment Facility No Fixed Residence Other	2.1 93.1 0.3 0.6 0.2 3.7 0.0	3.7 92.9 0.3 0.0 0.0 2.8 0.3	Welfare, Social Security Full / Part-Time Employment Other Legal Illegal or None	2.7 81.3 7.2 8.7	15.1 55.1 15.1 14.8

Self-Reported Drug Information

Age at First U	se (for	those admi	tting u	ise)	Received Prior Treatment (%)			Ever Injected Drugs Illegally (%)			
	N N	Viales Mean Age		males Mean Age		Males	Females		Males	Females	
Alcohol	929	15.4	310	16.9	Alcohol	3.1	1.3	Cocaine	14.3	20.8	
Crack	90	21.7	44	22.4	Crack	5.6	2.3	Heroin	70.2	81.8	
Cocaine	302	18.8	120	20.3	Cocaine	3.6	4.2	Methamphetamine	21.0	30.8	
Marijuana	645	15.0	197	16.7	Marijuana	1.9	0.0				
Opiates	115	19.7	44	21.0	Opiates	18.3	34.1				
Methamphetamine	62	18.6	13	19.2	Methamphetamine	1.6	0.0				
PCP	27	16.9	9	16.0	·						

MALE FEMALE		Percent Reporting Use					ercent Rep	oorting Us		Notes	
	0	20	40	I 60	an All Ages	15-20	21-25	26-30	31-35	36+	
CRACK	:				2.7 2.5	2.5 0.0	0.5 1.2	2.4 1.5	5.6 2.3	3.9 7.5	Site Director: Fernando Guerra Phone: 210-207-8731
COCAINE					12.2 15.3	13.4 14.3	10.5 14.1	12.8 19.4	16.7 11.6	8.9 16.3	Male Arrestee Target Sample per Quarter: 168
CRACK & COCAINE	1				1.2 1.4	1.4 0.0	0.0 1.2	0.6 1.5	3.2 0.0	1.5 3.8	1999 County Census: 1,372,867
MARIJUANA & COCAINE					7.9 6.8	10.9 9.1	5.5 5.9	9.1 9.0	10.3 0.0	3.9 7.5	
OPIATES & COCAINE					3.6 6.2	2.5 1.3	2.5 3.5	4.8 9.0	3.2 9.3	5.4 10.0	Census Source: Population Estimates Program, Population
ANY 2 OR MORE DRUGS					14.7 15.1	22.5 15.6	10.5 9.4	10.9 14.9	17.5 14.3	10.3 21.3	Division, U.S. Bureau of the Censu Washington, D.C. March 9, 2000

	Number the Past	of Days L 30 Days	Jsed		Mean Numi ii	ber of Times n the Past 1			ed
	-	y Sex Females		# Days Females			/ Sex Females		# Arrests Females
CRACK	27	9	10.9	11.4	COCAINE	221	66	0.7	0.9
COCAINE	120	54	7.6	7.6	MARIJUANA	350	55	0.6	0.6
MARIJUANA	355	64	11.5	9.4	OPIATES	94	36	0.8	1.0
OPIATES	72	33	15.3	18.0					
METHAMPHETAMINE	10	4	9.3	7.5					

San Diego, California

CATCHMENT AREA: Race of Booked Arrestees (%) Age of Booked Arrestees (%) SAN DIEGO COUNTY Sample Size 15-20 21-25 26-30 31-35 36+ Black White Hispanic Other 15.9 17.7 22.9 41.1 31.7 Males 630 12.8 15.0 38.6 4.3 248 18.7 18.7 19.9 25.2 47.2 20.7 Females 7.3 35.4 6.9

Percent Positive for Drugs, by Sex, Age, and Race

MALE FEMALE		Percent Positive				Y T	Percent	Positive	by Age		Pe	ercent Pos	sitive by Ra	ice
	0	1 20	I 40	60	80 100	15-20	21-25	26-30	31-35	36+	Black	White	Hispanic	Other
ANY DRUG					63.8 66.5	71.3 77.8	65.0 47.8	62.2 67.4	63.8 77.6	61.2 67.8	66.7 71.0	67.2 70.7	59.0 56.9	51.9 58.8
COCAINE		-			16.5 22.6	6.3 22.2	8.0 4.3	19.8 19.6	17.0 24.5	21.5 32.2	40.3 48.4	8.9 15.5	11.0 13.7	3.7 5.9
MARIJUANA					36.3 29.0	57.5 44.4	37.0 34.8	43.2 30.4	31.9 34.7	27.3 19.5	36.1 32.3	45.2 27.6	27.5 27.5	18.5 35.3
OPIATES					9.0 10.9	8.8 5.6	10.0 4.3	4.5 13.0	9.6 4.1	10.7 17.2	4.9 8.1	9.3 12.1	13.0 15.7	0.0 0.0
METHAM- PHETAMINE					26.0 36.3	21.3 33.3	27.0 26.1	26.1 45.7	30.9 46.9	24.8 32.2	10.4 12.9	32.8 49.1	26.0 37.3	44.4 35.3
РСР	1				0.0 0.8	0.0 5.6	0.0 2.2	0.0 0.0	0.0 0.0	0.0 0.0	0.0 1.6	0.0 0.0	0.0 2.0	0.0 0.0
MULTIPLE DRUGS					21.9 28.6	21.3 27.8	17.0 17.4	27.9 34.8	23.4 30.6	20.2 29.9	22.2 29.0	25.9 28.4	18.0 33.3	11.1 17.6
				l Males I Females	(N) (N)	80 18	100 46	111 46	94 49	242 87	144 62	259 116	200 51	27 17

Amphetamine positives serve as a proxy for methamphetamine for 1999 only.

Percent Positive for Drugs, by Offense Category

	N b	y Sex	Сос	aine	Mari	juana	Metham	phetamine	Р	СР	Any	Drug
Offense	М	F	М	F	М	F	М	F	М	F	М	F
VIOLENT OFFENSE	152	37	9.2	18.9	31.6	18.9	21.1	16.2	0.0	0.0	53.3	51.4
Robbery	11	1	18.2	100.0	45.5	100.0	18.2	0.0	0.0	0.0	63.6	100.0
Assault	111	34	8.1	14.7	28.8	17.6	21.6	17.6	0.0	0.0	51.4	50.0
Weapons	21	2	19.0	50.0	47.6	50.0	19.0	0.0	0.0	0.0	76.2	100.0
Other Violent	35	3	2.9	0.0	25.7	0.0	34.3	0.0	0.0	0.0	60.0	33.3
PROPERTY OFFENSE	112	71	8.0	9.9	43.8	29.6	25.9	29.6	0.0	0.0	62.5	54.9
Larceny/Theft	28	34	14.3	8.8	35.7	23.5	10.7	26.5	0.0	0.0	60.7	47.1
Burglary	35	23	2.9	13.0	60.0	17.4	34.3	34.8	0.0	0.0	71.4	65.2
Stolen Vehicle	21	4	0.0	25.0	38.1	25.0	57.1	25.0	0.0	0.0	71.4	50.0
Other Property	54	26	9.3	7.7	35.2	34.6	24.1	30.8	0.0	0.0	57.4	57.7
DRUG OFFENSE	131	86	27.5	36.0	40.5	31.4	42.0	51.2	0.0	1.2	82.4	83.7
Drug Sales	47	34	25.5	23.5	48.9	20.6	36.2	38.2	0.0	0.0	70.2	67.6
Drug Possession	107	67	28.0	41.8	40.2	32.8	43.0	58.2	0.0	1.5	86.9	95.5
PROSTITUTION	3	12	33.3	50.0	0.0	33.3	33.3	33.3	0.0	0.0	33.3	83.3
OTHER OFFENSE	324	104	20.1	26.0	33.0	32.7	21.9	41.3	0.0	1.9	62.7	73.1

Historic Trends in Percent Positive, by Drug

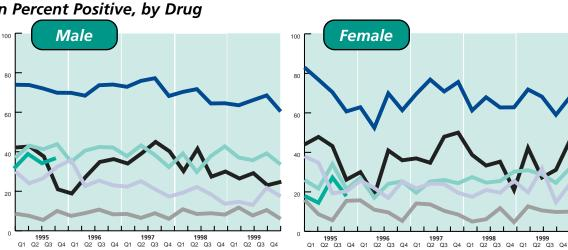
 Methamphetamine Opiates 🔲 Marijuana 50 ng 📩 Marijuana 100 ng Cocaine Any Drug 1) Positive by urinalysis "any drug" trend lines in 1995 based on 100 ng marijuana test. 2) Gaps on a graph represent

periods when data were not collected.

3) Data collection for 3Q99 and 4Q99 may be influenced by the initiation of the probabilitybased sampling plan.

4) Dramatic fluctuations in trend lines are a result of low sample sizes.

76



Educa of Booked A		,	Current Housing of Booked Ar			Current Primary Sour of Booked Arrest		
Highest Grade Completed	Males	Females	Type of Place in Prior 30 Days	Males	Females	Primary Source in Prior 30 Days	Males	Females
6th Grade or Less 7th to 9th Grade	4.2 13.3	2.4 13.7	Public Housing House or Apartment	1.7 81.3	2.0 86.6	Welfare, Social Security Full / Part-Time Employment	7.6 64.9	14.9 35.1
10th to 12th Grade	59.9	55.6	Shelter	0.8	0.4	Other Legal	15.4	30.6
Above 12th Grade	22.6	28.2	Incarceration Facility	3.8	0.4	Illegal or None	12.1	19.4
			Treatment Facility	1.0	2.4			
			No Fixed Residence	9.5	6.5			
			Other	1.9	1.6			

Self-Reported Drug Information

Age at First U	se (for	those admi	tting u	ise)	Received Prior T	reatment ((%)	Ever Injected Drugs Illegally (%)			
	N N	Viales Mean Age	Fe N	males Mean Age		Males	Females		Males	Females	
Alcohol	622	14.3	241	14.8	Alcohol	16.1	17.4	Cocaine	22.9	25.2	
Crack	205	25.5	91	24.9	Crack	18.0	31.9	Heroin	68.9	75.4	
Cocaine	319	19.9	115	18.4	Cocaine	9.1	9.6	Methamphetamine	26.4	26.7	
Marijuana	526	14.9	205	14.8	Marijuana	6.3	11.7				
Opiates	148	21.4	61	21.7	Opiates	30.4	37.7				
Methamphetamine	330	21.6	146	20.1	Methamphetamine	18.8	35.6				
PCP	141	18.6	50	17.7	·						

MALE FEMALE	\square	Percent Reporting Use					ercent Rep	porting Us		Notes	
	0	20	1 40	I 60	All Ages	15-20	21-25	26-30	31-35	36+	
CRACK					9.9 17.3	3.8 16.7	6.0 4.3	10.9 13.0	9.6 20.4	13.3 24.1	Site Director: Susan Pennell Phone: 619-595-5383
COCAINE					7.8 6.5	6.3 0.0	10.0 2.2	7.2 10.9	9.6 4.1	6.6 9.2	Male Arrestee Target Sample per Quarter: 252
CRACK & COCAINE	1				2.2 2.0	1.3 0.0	1.0 0.0	2.7 2.2	4.3 0.0	2.1 4.6	1999 County Census: 2,820,844
MARIJUANA & COCAINE					5.2 2.8	5.0 0.0	6.0 2.2	6.3 6.5	6.4 2.0	3.7 2.3	
OPIATES & COCAINE					2.4 3.2	0.0 0.0	2.0 0.0	1.8 6.5	2.1 0.0	3.7 5.7	Census Source: Population Estimates Program, Population
ANY 2 OR MORE DRUGS					31.2 32.3	33.8 33.3	32.0 21.7	34.5 32.6	34.0 38.8	27.0 33.3	Division, U.S. Bureau of the Censu Washington, D.C. March 9, 2000

		of Days L 30 Days	Ised		Mean Number of Times Reported Arrested in the Past 12 Months						
		y Sex Females		# Days Females			y Sex Females		# Arrests Females		
CRACK	62	43	8.6	13.1	COCAINE	103	56	1.1	0.9		
COCAINE	49	16	6.5	6.3	MARIJUANA	228	72	1.1	0.8		
MARIJUANA	286	101	12.0	8.4	OPIATES	57	27	0.7	0.7		
OPIATES	45	21	18.4	16.6							
METHAMPHETAMINE	156	82	13.4	13.7							

San Jose, California

	catchment af SANTA CLAR			Age of Bo	ooked Arr	estees (%)	Race	of Booke	d Arrestee	s (%)
		Sample Size	15-20	21-25	26-30	31-35	36+	Black	White	Hispanic	Other
	Males	725	17.6	20.5	15.8	14.0	32.1	10.2	33.1	45.8	10.9
5	Females	76	17.1	18.4	9.2	21.1	34.2	13.2	48.7	31.6	6.6

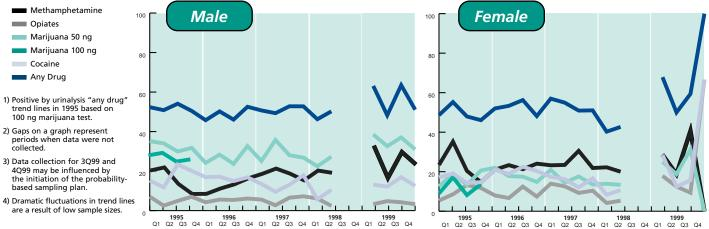
Percent Positive for Drugs, by Sex, Age, and Race

MALE FEMALE	Percent Positive					Percent	Positive I	by Age		Ρε	ercent Pos	itive by Ra	ice	
	0 2	0	40	60	1 80 100	15-20	21-25	26-30	31-35	36+	Black	White	Hispanic	Other
ANY DRUG					55.4 60.5	69.3 53.8	52.0 42.9	57.0 71.4	53.5 56.3	50.0 73.1	74.0 60.0	58.0 81.1	54.4 37.5	37.2 20.0
COCAINE					13.7 19.7	12.6 15.4	11.5 7.1	14.9 14.3	10.9 12.5	15.5 34.6	27.4 30.0	9.7 18.9	13.4 16.7	14.1 20.0
MARIJUANA					34.3 26.3	57.5 38.5	40.5 28.6	27.2 28.6	32.7 25.0	22.0 19.2	57.5 40.0	38.2 37.8	32.2 8.3	12.8 0.0
OPIATES					4.0 13.2	3.1 0.0	1.4 0.0	0.9 14.3	6.9 25.0	6.5 19.2	5.5 10.0	4.6 21.6	4.3 4.2	0.0 0.0
METHAM- PHETAMINE					24.4 31.6	18.1 23.1	23.0 21.4	33.3 28.6	24.8 43.8	24.1 34.6	13.7 10.0	27.3 43.2	26.7 25.0	16.7 20.0
РСР	1				1.4 1.3	1.6 0.0	2.0 0.0	0.9 0.0	0.0 0.0	1.7 3.8	0.0 0.0	0.4 0.0	2.7 4.2	0.0 0.0
MULTIPLE DRUGS					18.9 25.0	19.7 15.4	20.9 14.3	16.7 14.3	19.8 31.3	17.7 34.6	24.7 20.0	18.5 32.4	21.3 16.7	6.4 20.0
			Total N Total F	/lales emales	(N) (N)	127 13	148 14	114 7	101 16	232 26	73 10	238 37	329 24	78 5

Percent Positive for Drugs, by Offense Category

	N b	y Sex	Сос	aine	Marij	uana	Metham	phetamine	Р	СР	Any	Drug
Offense	М	F	М	F	М	F	М	F	М	F	м	F
VIOLENT OFFENSE	237	10	10.5	30.0	26.2	10.0	18.6	20.0	0.8	0.0	45.6	60.0
Robbery	17	0	23.5	-	64.7	-	0.0	-	0.0	-	70.6	-
Assault	178	8	9.0	25.0	23.6	12.5	15.2	12.5	0.6	0.0	40.4	62.5
Weapons	37	2	8.1	100.0	21.6	0.0	35.1	50.0	2.7	0.0	56.8	100.0
Other Violent	39	2	10.3	0.0	23.1	0.0	25.6	0.0	0.0	0.0	38.5	50.0
PROPERTY OFFENSE	190	27	13.7	18.5	38.4	18.5	17.9	29.6	1.1	0.0	54.7	55.6
Larceny/Theft	64	15	17.2	6.7	43.8	26.7	14.1	20.0	3.1	0.0	60.9	46.7
Burglary	38	7	21.1	14.3	47.4	14.3	21.1	42.9	0.0	0.0	65.8	57.1
Stolen Vehicle	23	0	0.0	-	34.8	-	34.8	-	0.0	-	56.5	-
Other Property	100	11	10.0	27.3	32.0	18.2	21.0	36.4	1.0	0.0	48.0	63.6
DRUG OFFENSE	217	29	17.5	31.0	40.1	34.5	43.3	51.7	1.8	3.4	74.2	75.9
Drug Sales	40	8	20.0	12.5	42.5	37.5	42.5	62.5	0.0	0.0	70.0	87.5
Drug Possession	193	26	17.1	30.8	39.9	38.5	44.0	50.0	2.1	3.8	75.1	73.1
PROSTITUTION	3	1	0.0	0.0	33.3	0.0	33.3	0.0	0.0	0.0	66.7	100.0
OTHER OFFENSE	368	38	14.9	23.7	37.8	31.6	29.3	31.6	2.4	2.6	60.9	57.9

Historic Trends in Percent Positive, by Drug



78

Educa of Booked A		,	Current Housing of Booked Ar			Current Primary Sour of Booked Arrest		
Highest Grade Completed	Males	Females	Type of Place in Prior 30 Days	Males	Females	Primary Source in Prior 30 Days	Males	Females
6th Grade or Less	7.5	2.6	Public Housing	3.5	1.3	Welfare, Social Security	3.3	16.0
7th to 9th Grade	8.7	6.6	House or Apartment	84.8	78.9	Full / Part-Time Employment		45.3
10th to 12th Grade	57.0	60.5	Shelter	1.1	1.3	Other Legal	12.5	20.0
Above 12th Grade	26.8	30.3	Incarceration Facility	1.2	0.0	Illegal or None	10.0	18.7
			Treatment Facility	1.2	1.3			
			No Fixed Residence	6.5	13.2			
			Other	1.7	3.9			

Self-Reported Drug Information

Age at First Us	se (for a	those admit	ting u	se)	Received Prior T	reatment ((%)	Ever Injected Drugs Illegally (%)			
	N N	Males Mean Age		males Mean Age		Males	Females		Males	Females	
Alcohol	692	14.9	69	15.3	Alcohol	18.4	13.0	Cocaine	16.9	30.6	
Crack	174	24.4	25	24.1	Crack	13.8	16.0	Heroin	66.7	73.3	
Cocaine	307	19.8	36	20.2	Cocaine	11.1	8.3	Methamphetamine	20.6	33.3	
Marijuana	538	15.2	60	15.1	Marijuana	6.7	1.7				
Opiates	84	22.3	15	23.1	Opiates	25.0	46.7				
Methamphetamine	287	20.9	36	20.9	Methamphetamine	21.6	30.6				
PCP	127	18.7	17	16.8							

MALE FEMALE	\square	Per	rcent Rej	oorting L	lse	Pe	ercent Rep	porting Us	e by Age		Notes
	0	20	I 40	6 0	All Ages	15-20	21-25	26-30	31-35	36+	
CRACK					6.9 14.5	3.9 15.4	4.1 0.0	7.9 14.3	8.9 12.5	9.1 23.1	Site Director: Zaid Ansari Phone: 415-338-6715
COCAINE					7.1 7.9	11.1 0.0	10.2 7.1	3.5 14.3	8.9 6.3	3.9 11.5	Male Arrestee Target Sample per Quarter: 252
CRACK & COCAINE	1				1.7 3.9	0.8 0.0	1.4 0.0	0.9 14.3	4.0 6.3	1.7 3.8	1999 County Census: 1,647,419
MARIJUANA & COCAINE					5.0 7.9	8.7 0.0	7.4 7.1	1.8 14.3	5.9 6.3	2.6 11.5	
OPIATES & COCAINE	11				1.0 1.3	0.8 0.0	1.4 0.0	0.0 0.0	1.0 6.3	1.3 0.0	Census Source: Population Estimates Program, Population
ANY 2 OR MORE DRUGS					23.5 33.8	30.4 30.8	23.3 15.4	25.7 33.3	24.2 31.3	18.8 46.2	Division, U.S. Bureau of the Cens Washington, D.C. March 9, 2000

	Number the Past	of Days L 30 Days	Ised		Mean Numi ii	ber of Time: n the Past 1			ed
	-	y Sex Females		# Days Females			y Sex Females		# Arrests Females
CRACK	50	11	5.9	14.6	COCAINE	99	15	0.8	0.7
COCAINE	51	6	5.5	7.3	MARIJUANA	249	20	0.7	0.3
MARIJUANA	296	29	11.5	10.5	OPIATES	29	10	1.7	0.2
OPIATES	25	6	16.4	22.5					
METHAMPHETAMINE	156	20	10.7	14.1					

Seattle, Washington

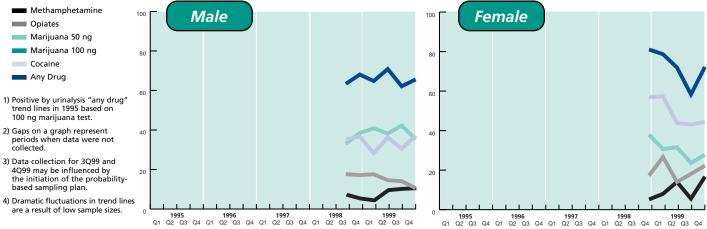
	catchment area: KING COUNTY			Age of Bo	ooked Arr	estees (%		Race	of Booke	d Arrestee	es (%)
l ex		Sample Size	15-20	21-25	26-30	31-35	36+	Black	White	Hispanic	Other
	Males	782	12.6	18.3	17.7	20.1	31.3	28.5	63.5	1.0	7.0
	Females	222	14.4	14.0	16.7	20.5	34.4	35.2	58.3	0.9	5.6

Percent Positive for Drugs, by Sex, Age, and Race

MALE FEMALE		Percent Positive					Percent	Positive I	by Age		Pe	ercent Pos	sitive by Ra	ice
	0 :	1 20	4 0	6 0	80 100	15-20	21-25	26-30	31-35	36+	Black	White	Hispanic	Other
ANY DRUG					65.9 69.8	66.3 51.6	69.2 63.3	67.4 66.7	65.0 68.2	63.1 83.8	77.4 77.6	62.6 69.0	37.5 50.0	51.9 25.0
COCAINE					33.4 48.2	14.3 9.7	16.8 33.3	31.2 52.8	43.9 59.1	45.1 60.8	47.1 67.1	27.6 41.3	12.5 0.0	29.6 8.3
MARIJUANA					39.0 28.4	62.2 32.3	58.0 53.3	46.4 13.9	35.7 22.7	16.0 28.4	45.2 30.3	37.2 27.0	25.0 50.0	29.6 8.3
OPIATES					13.9 20.3	3.1 6.5	8.4 13.3	15.9 19.4	9.6 11.4	23.0 33.8	12.7 17.1	14.6 22.2	12.5 0.0	11.1 16.7
METHAM- PHETAMINE					9.0 9.5	5.1 9.7	12.6 3.3	13.8 11.1	8.9 15.9	5.7 8.1	2.3 1.3	12.8 15.9	0.0 0.0	1.9 0.0
РСР	1				1.5 0.9	6.1 6.5	2.1 0.0	2.2 0.0	0.0 0.0	0.0 0.0	4.1 2.6	0.4 0.0	0.0 0.0	1.9 0.0
MULTIPLE DRUGS					26.0 31.5	18.4 9.7	23.8 30.0	32.6 27.8	28.7 36.4	24.2 39.2	28.5 35.5	25.4 31.7	12.5 0.0	18.5 8.3
				l Males l Females	(N) (N)	98 31	143 30	138 36	157 44	244 74	221 76	492 126	8 2	54 12

Percent Positive for Drugs, by Offense Category

	N by Sex		Cocaine		Marijuana		Methamphetamine		e PCP		Any	Drug
Offense	М	F	М	F	М	F	М	F	М	F	М	F
VIOLENT OFFENSE	180	36	28.3	16.7	41.7	30.6	10.6	2.8	1.7	0.0	59.4	44.4
Robbery	1	0	0.0	-	0.0	-	0.0	-	0.0	-	0.0	-
Assault	136	31	28.7	12.9	42.6	29.0	8.1	3.2	1.5	0.0	57.4	41.9
Weapons	17	0	41.2	-	47.1	-	23.5	-	5.9	-	76.5	-
Other Violent	38	5	28.9	40.0	34.2	40.0	10.5	0.0	0.0	0.0	60.5	60.0
PROPERTY OFFENSE	192	87	40.1	55.2	37.0	27.6	10.4	5.7	1.6	0.0	74.0	71.3
Larceny/Theft	112	53	42.0	54.7	34.8	24.5	7.1	1.9	0.0	0.0	74.1	71.7
Burglary	11	3	36.4	66.7	54.5	33.3	0.0	0.0	0.0	0.0	81.8	66.7
Stolen Vehicle	12	4	25.0	50.0	58.3	25.0	25.0	0.0	0.0	0.0	75.0	50.0
Other Property	72	31	36.1	54.8	37.5	38.7	16.7	16.1	4.2	0.0	72.2	77.4
DRUG OFFENSE	123	41	48.0	65.9	49.6	34.1	15.4	24.4	2.4	2.4	85.4	95.1
Drug Sales	1	0	100.0	-	0.0	-	0.0	-	0.0	-	100.0	-
Drug Possession	122	41	47.5	65.9	50.0	34.1	15.6	24.4	2.5	2.4	85.2	95.1
PROSTITUTION	8	29	37.5	72.4	12.5	20.7	0.0	3.4	0.0	0.0	62.5	82.8
OTHER OFFENSE	430	78	30.7	48.7	37.2	29.5	9.3	14.1	1.6	1.3	63.5	70.5





Educa of Booked A		,	Current Housing of Booked Ar			Current Primary Sour of Booked Arrest		
Highest Grade Completed	Males	Females	Type of Place in Prior 30 Days	Males	Females	Primary Source in Prior 30 Days	Males	Females
6th Grade or Less	1.9	1.4	Public Housing	3.8	9.0	Welfare, Social Security	7.6	17.9
7th to 9th Grade	8.1	14.5	House or Apartment	81.3	72.5	Full / Part-Time Employment		37.6
10th to 12th Grade	62.3	59.7	Shelter	2.7	5.0	Other Legal	12.5	21.1
Above 12th Grade	27.6	24.4	Incarceration Facility	1.9	1.4	Illegal or None	13.1	23.4
			Treatment Facility	0.4	0.9			
			No Fixed Residence	5.2	8.1			
			Other	4.6	3.2			

Self-Reported Drug Information

Age at First Us	se (for a	those admi	tting u	ise)	Received Prior T	reatment ((%)	Ever Injected Drugs Illegally (%)			
	N N	Males Mean Age		males Mean Age		Males	Females		Males	Females	
Alcohol	764	13.5	213	14.1	Alcohol	31.5	28.6	Cocaine	35.2	45.7	
Crack	376	24.4	124	23.8	Crack	22.3	45.2	Heroin	72.5	75.9	
Cocaine	447	19.4	127	19.6	Cocaine	15.4	20.5	Methamphetamine	40.3	40.3	
Marijuana	687	14.1	197	14.7	Marijuana	13.1	7.1				
Opiates	233	24.1	79	22.5	Opiates	25.8	43.0				
Methamphetamine	291	20.8	67	22.9	Methamphetamine	12.7	10.4				
PCP	128	17.3	35	18.0	·						

MALE FEMALE	Percent Reporting Use				Jse	Pe	ercent Rep	oorting Us		Notes	
	0	20	40	I 60	All Ages	15-20	21-25	26-30	31-35	36+	
CRACK					24.6 37.8	8.2 6.5	7.7 26.7	18.1 47.2	37.8 47.7	36.5 44.6	Site Director: Joe Kabel Phone: 360-902-0729
COCAINE					18.7 16.7	12.2 6.5	17.5 10.0	16.7 19.4	16.7 9.1	24.7 24.3	Male Arrestee Target Sample per Quarter: 278
CRACK & COCAINE					10.0 13.1	3.1 3.2	4.2 10.0	8.0 16.7	12.2 4.5	16.0 20.3	1999 County Census: 1,664,846
MARIJUANA & COCAINE					12.1 9.5	9.2 6.5	16.1 10.0	13.0 11.1	12.8 4.5	9.9 12.2	
OPIATES & COCAINE					8.1 10.8	0.0 0.0	4.9 10.0	8.7 11.1	8.3 2.3	12.8 18.9	Census Source: Population Estimates Program, Population
ANY 2 OR MORE DRUGS					37.8 41.2	34.4 22.6	37.1 43.3	37.2 44.4	40.8 40.9	38.3 45.2	Division, U.S. Bureau of the Censu Washington, D.C. March 9, 2000

		of Days L 30 Days	Jsed		Mean Num ii	ber of Time. n the Past 1			d
		y Sex Females		# Days Females			y Sex Females		# Arrest Female
CRACK	192	84	12.9	17.7	COCAINE	258	105	1.7	2.0
COCAINE	146	37	9.5	14.2	MARIJUANA	302	63	1.3	1.4
MARIJUANA	405	105	12.0	10.3	OPIATES	108	44	1.9	1.5
OPIATES	106	45	17.5	22.9					
METHAMPHETAMINE	96	20	10.4	10.5					

Spokane, Washington

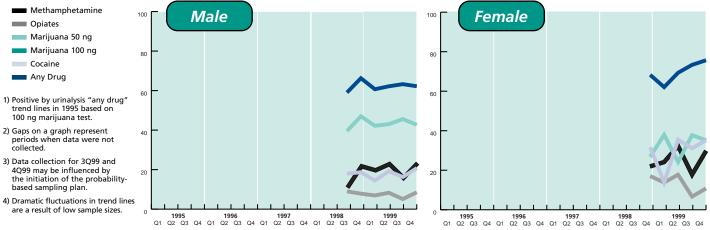
CATCHMENT AREA: Race of Booked Arrestees (%) Age of Booked Arrestees (%) SPOKANE COUNTY Sample Size 15-20 21-25 26-30 31-35 36+ Black White Hispanic Other 745 18.5 20.3 12.5 78.7 5.5 Males 15.6 14.9 30.7 3.4 13.4 173 22.1 18.6 7.6 85.5 Females 18.0 27.9 1.2 5.8

Percent Positive for Drugs, by Sex, Age, and Race

MALE FEMALE		Percent Positive					Percent	Positive I	by Age		Percent Positive by Race				
	0	20	1 40	60	80 100	15-20	21-25	26-30	31-35	36+	Black	White	Hispanic	Other	
ANY DRUG					62.1 70.5	69.0 71.0	65.2 73.9	64.9 86.8	69.4 62.5	51.5 62.5	82.8 61.5	59.4 71.4	72.0 100.0	48.8 70.0	
COCAINE			ı.		17.6 30.6	12.9 19.4	7.2 21.7	21.9 34.2	18.9 40.6	22.7 33.3	40.9 23.1	14.3 30.6	12.0 100.0	14.6 30.0	
MARIJUANA					43.5 32.4	62.1 45.2	55.1 52.2	47.0 26.3	45.0 21.9	24.0 27.1	52.7 46.2	42.2 32.0	48.0 0.0	39.0 30.0	
OPIATES					7.1 12.7	4.3 3.2	7.2 17.4	5.3 18.4	11.7 6.3	7.4 16.7	9.7 0.0	6.5 14.3	12.0 0.0	7.3 10.0	
METHAM- PHETAMINE					20.1 26.6	12.9 25.8	17.4 17.4	27.2 39.5	32.4 28.1	14.8 20.8	6.5 7.7	23.2 29.3	24.0 0.0	4.9 20.0	
РСР	÷				1.6 2.3	5.2 6.5	0.7 0.0	2.0 2.6	0.9 0.0	0.4 2.1	11.8 7.7	0.2 2.0	0.0 0.0	0.0 0.0	
MULTIPLE DRUGS					22.8 26.6	23.3 25.8	20.3 30.4	29.8 28.9	30.6 21.9	15.7 27.1	30.1 15.4	22.2 28.6	24.0 0.0	14.6 20.0	
				al Males al Females	(N) (N)	116 31	138 23	151 38	111 32	229 48	93 13	586 147	25 2	41 10	

Percent Positive for Drugs, by Offense Category

	N by Sex		Cocaine		Marijuana		Methamphetamine		e PCP		Any	Drug
Offense	М	F	М	F	М	F	М	F	М	F	м	F
VIOLENT OFFENSE	259	55	13.1	20.0	43.6	30.9	9.7	16.4	1.9	0.0	54.4	52.7
Robbery	10	3	50.0	66.7	60.0	33.3	20.0	33.3	10.0	0.0	90.0	100.0
Assault	195	46	10.8	19.6	42.1	32.6	7.7	15.2	1.5	0.0	51.3	52.2
Weapons	20	3	30.0	33.3	65.0	0.0	20.0	33.3	0.0	0.0	85.0	66.7
Other Violent	45	4	6.7	0.0	42.2	25.0	8.9	0.0	2.2	0.0	51.1	25.0
PROPERTY OFFENSE	140	44	26.4	31.8	42.9	29.5	26.4	40.9	2.1	0.0	66.4	79.5
Larceny/Theft	64	26	23.4	26.9	42.2	30.8	20.3	34.6	0.0	0.0	64.1	73.1
Burglary	36	5	44.4	20.0	47.2	0.0	25.0	40.0	2.8	0.0	72.2	60.0
Stolen Vehicle	7	2	28.6	50.0	42.9	0.0	28.6	100.0	14.3	0.0	85.7	100.0
Other Property	50	17	18.0	47.1	42.0	41.2	30.0	47.1	2.0	0.0	64.0	94.1
DRUG OFFENSE	149	57	32.2	43.9	58.4	36.8	45.0	47.4	2.7	1.8	91.9	94.7
Drug Sales	24	12	29.2	50.0	58.3	41.7	41.7	33.3	0.0	8.3	100.0	91.7
Drug Possession	126	48	32.5	39.6	57.9	37.5	46.0	52.1	3.2	2.1	90.5	95.8
PROSTITUTION	0	3	-	66.7	-	0.0	-	0.0	-	0.0	-	66.7
OTHER OFFENSE	365	60	15.6	30.0	42.2	33.3	18.4	28.3	1.9	5.0	60.3	73.3





Educa of Booked A)	Current Housing of Booked Ar			Current Primary Sour of Booked Arres		
Highest Grade Completed	Males	Females	Type of Place in Prior 30 Days	Males	Females	Primary Source in Prior 30 Days	Males	Females
6th Grade or Less 7th to 9th Grade	1.1 16.6	2.9 23.8	Public Housing House or Apartment	3.9 84.1	4.0 86.7	Welfare, Social Security Full / Part-Time Employment	10.3 56.9	25.6 33.1
10th to 12th Grade	63.5	52.3	Shelter	0.4	0.0	Other Legal	16.1	19.8
Above 12th Grade	18.8	20.9	Incarceration Facility	2.6	1.2	Illegal or None	16.8	21.5
			Treatment Facility	0.8	0.6			
			No Fixed Residence	5.0	5.8			
			Other	3.2	1.7			

Self-Reported Drug Information

Age at First Us	se (for	those admi	tting u	ise)	Received Prior T	reatment ((%)	Ever Injected Drug	s Illegal	ly (%)
	N N	Males Mean Age	Fe N	males Mean Age		Males	Females		Males	Females
Alcohol	733	12.5	167	13.6	Alcohol	34.7	28.1	Cocaine	37.1	42.2
Crack	353	23.2	91	23.0	Crack	15.0	31.9	Heroin	66.7	85.7
Cocaine	440	19.2	103	19.1	Cocaine	8.9	21.4	Methamphetamine	37.3	36.7
Marijuana	678	13.9	154	14.3	Marijuana	12.8	14.3			
Opiates	231	22.9	50	23.0	Opiates	9.1	32.0			
Methamphetamine	408	20.9	99	21.4	Methamphetamine	14.5	18.2			
PCP	127	17.9	25	17.2	·					

MALE FEMALE	\square	Per	cent Rep	oorting l	Jse	Pe	ercent Rep	porting Us	e by Age		Notes
	0	20	I 40	I 60	All Ages	15-20	21-25	26-30	31-35	36+	
CRACK					15.9 27.2	6.1 9.7	6.6 26.1	17.2 36.8	19.8 31.3	23.6 29.2	Site Director: Joe Kabel Phone: 360-902-0729
COCAINE					10.5 12.7	9.5 9.7	6.5 17.4	12.7 13.2	12.6 12.5	11.0 12.5	Male Arrestee Target Sample per Quarter: 168
CRACK & COCAINE					6.6 8.7	3.4 0.0	4.3 17.4	7.9 10.5	9.0 9.4	7.5 8.3	1999 County Census: 409,736
MARIJUANA & COCAINE					7.9 9.2	9.5 9.7	5.1 17.4	11.3 7.9	9.0 12.5	6.1 4.2	
OPIATES & COCAINE					3.6 5.2	1.7 0.0	2.9 8.7	4.0 5.3	8.1 9.4	2.6 4.2	Census Source: Population Estimates Program, Population
ANY 2 OR MORE DRUGS					36.6 37.8	32.8 32.3	29.9 45.5	44.4 55.3	47.3 31.3	32.3 29.2	Division, U.S. Bureau of the Censu Washington, D.C. March 9, 2000

	Number the Past	of Days L 30 Days	Ised		Mean Num ii	ber of Times n the Past 1			ed
	-	y Sex Females		# Days Females			/ Sex Females		# Arrests Females
CRACK	118	47	11.0	13.8	COCAINE	131	53	1.5	2.0
COCAINE	78	22	7.4	7.1	MARIJUANA	324	56	1.4	1.3
MARIJUANA	406	75	11.7	8.8	OPIATES	53	22	1.6	1.8
OPIATES	69	21	12.6	15.0					
METHAMPHETAMINE	198	45	12.5	14.1					

Tucson, Arizona

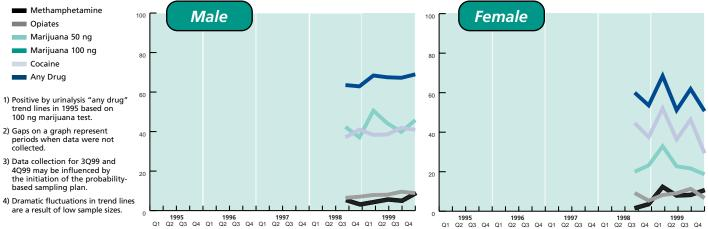
	catchment area: PIMA COUNTY			Age of Bo	ooked Arr	estees (%		Race	of Booke	d Arrestee	s (%)
5		Sample Size	15-20	21-25	26-30	31-35	36+	Black	White	Hispanic	Other
*	Males	946	14.2	20.7	16.0	15.2	33.9	12.3	46.7	35.6	5.3
	Females	333	11.9	14.6	16.4	22.8	34.3	12.1	50.6	30.6	6.7

Percent Positive for Drugs, by Sex, Age, and Race

MALE FEMALE			Percent	Positive		γ	Percent	t Positive	by Age		Pe	ercent Pos	sitive by Ra	ace
	0	1 20	I 40	60	80 100	15-20	21-25	26-30	31-35	36+	Black	White	Hispanic	Other
ANY DRUG					68.0 58.0	74.6 61.5	71.9 54.2	76.2 64.8	61.1 66.7	62.0 50.4	80.9 77.5	64.5 57.5	68.8 56.4	64.0 36.4
COCAINE					39.9 41.1	35.1 30.8	37.2 31.3	50.3 44.4	43.1 56.0	37.1 38.1	62.6 55.0	29.5 41.3	45.6 39.6	34.0 27.3
MARIJUANA					45.1 23.7	65.7 53.8	57.1 33.3	50.3 25.9	34.7 16.0	31.5 14.2	49.6 37.5	46.5 16.2	42.0 30.7	48.0 27.3
OPIATES					8.6 9.0	1.5 10.3	3.6 4.2	7.3 7.4	9.0 12.0	15.0 9.7	5.2 5.0	9.4 10.2	9.3 7.9	6.0 9.1
METHAM- PHETAMINE					5.8 9.6	3.0 10.3	5.6 2.1	10.6 13.0	4.9 10.7	5.3 10.6	0.9 2.5	10.5 16.2	1.5 4.0	6.0 0.0
РСР	1				0.0 0.3	0.0 0.0	0.0 2.1	0.0 0.0	0.0 0.0	0.0 0.0	0.0 2.5	0.0 0.0	0.0 0.0	0.0 0.0
MULTIPLE DRUGS					28.4 22.5	29.9 30.8	29.1 16.7	38.4 24.1	27.8 24.0	23.1 21.2	35.7 25.0	27.2 22.8	27.9 22.8	26.0 18.2
				al Males al Females	(N) (N)	134 39	196 48	151 54	144 75	321 113	115 40	437 167	333 101	50 22

Percent Positive for Drugs, by Offense Category

	N b	y Sex	Соса	aine	Marij	uana	Metham	ohetamine	Р	СР	Any	Drug
Offense	М	F	М	F	М	F	М	F	М	F	М	F
VIOLENT OFFENSE	317	121	33.1	24.0	44.5	17.4	5.0	5.0	0.0	0.0	64.0	41.3
Robbery	12	1	66.7	100.0	83.3	0.0	0.0	0.0	0.0	0.0	100.0	100.0
Assault	271	115	29.9	22.6	43.2	18.3	4.8	4.3	0.0	0.0	61.3	40.0
Weapons	27	2	40.7	50.0	51.9	0.0	11.1	50.0	0.0	0.0	77.8	100.0
Other Violent	29	5	37.9	40.0	37.9	0.0	3.4	0.0	0.0	0.0	58.6	40.0
PROPERTY OFFENSE	206	58	43.7	46.6	36.9	29.3	5.3	15.5	0.0	1.7	68.0	69.0
Larceny/Theft	72	28	50.0	53.6	44.4	46.4	2.8	17.9	0.0	0.0	73.6	78.6
Burglary	32	1	43.8	0.0	53.1	0.0	6.3	0.0	0.0	0.0	75.0	0.0
Stolen Vehicle	18	3	61.1	66.7	50.0	0.0	22.2	0.0	0.0	0.0	88.9	66.7
Other Property	124	36	37.9	36.1	31.5	25.0	5.6	11.1	0.0	2.8	61.3	61.1
DRUG OFFENSE	207	85	57.0	74.1	59.9	28.2	9.2	16.5	0.0	0.0	88.4	84.7
Drug Sales	35	18	57.1	50.0	54.3	16.7	8.6	11.1	0.0	0.0	82.9	61.1
Drug Possession	191	77	56.0	75.3	60.7	29.9	9.9	16.9	0.0	0.0	89.0	87.0
PROSTITUTION	2	7	50.0	57.1	50.0	57.1	0.0	0.0	0.0	0.0	50.0	71.4
OTHER OFFENSE	528	150	41.3	46.0	46.6	24.7	6.4	8.7	0.0	0.7	70.3	61.3





Educa of Booked A)	Current Housing of Booked Ar			Current Primary Sour of Booked Arrest		
Highest Grade Completed	Males	Females	Type of Place in Prior 30 Days	Males	Females	Primary Source in Prior 30 Days	Males	Females
6th Grade or Less 7th to 9th Grade	1.8 17.2	1.2 15.1	Public Housing House or Apartment	2.0 82.9	1.8 86.7	Welfare, Social Security Full / Part-Time Employment	4.7 70.7	13.3 41.1
10th to 12th Grade	59.5	61.4	Shelter	1.0	0.9	Other Legal	12.7	24.8
Above 12th Grade	21.5	22.3	Incarceration Facility	1.0	0.3	Illegal or None	11.9	20.8
			Treatment Facility	1.1	1.5			
			No Fixed Residence	11.6	8.4			
			Other	0.5	0.3			

Self-Reported Drug Information

Age at First Us	se (for	those admi	tting u	ise)	Received Prior T	reatment ((%)	Ever Injected Drug	s Illegal	lly (%)
	N	Viales Mean Age	Fe N	males Mean Age		Males	Females		Males	Females
Alcohol	921	13.5	318	15.0	Alcohol	31.7	21.4	Cocaine	21.5	37.2
Crack	424	24.3	170	24.8	Crack	22.6	37.6	Heroin	78.4	85.5
Cocaine	588	20.0	198	20.1	Cocaine	18.4	24.7	Methamphetamine	26.3	35.5
Marijuana	803	14.5	257	15.6	Marijuana	11.8	11.7			
Opiates	200	22.7	70	23.8	Opiates	29.5	25.7			
Methamphetamine	320	21.4	124	23.6	Methamphetamine	16.3	23.4			
PCP	118	18.7	38	17.0	·					

MALE FEMALE		Per	cent Rep	porting l	Jse	Pe	ercent Rep	oorting Us	e by Age		Notes
	0	20	I 40	I 60	All Ages	15-20	21-25	26-30	31-35	36+	
CRACK			1		20.5 30.6	6.7 17.9	11.7 16.7	27.8 31.5	22.9 46.7	27.1 30.1	Site Director: Vince Webb Phone: 602-543-6623
COCAINE					22.1 19.3	20.3 20.5	20.9 14.6	26.7 20.4	22.5 24.0	21.3 17.9	Male Arrestee Target Sample per Quarter:168
CRACK & COCAINE					9.3 13.2	3.7 12.8	7.1 8.3	10.6 11.1	10.5 20.0	11.8 12.4	1999 County Census: 803,618
MARIJUANA & COCAINE					14.9 12.3	15.8 20.5	16.4 12.5	19.3 9.3	13.4 13.3	12.2 10.6	
OPIATES & COCAINE					5.0 6.4	0.7 12.8	2.0 2.1	5.3 3.7	4.2 8.1	8.8 6.3	Census Source: Population Estimates Program, Population
ANY 2 OR MORE DRUGS					31.7 31.6	26.3 34.2	30.3 29.2	38.9 38.9	30.6 37.3	32.0 25.7	Division, U.S. Bureau of the Cens Washington, D.C. March 9, 2000

		of Days L 30 Days	Ised		Mean Num ii	ber of Time. n the Past 1			d
		y Sex Females		# Days Females			y Sex Females		# Arrest Female
CRACK	194	102	12.5	17.0	COCAINE	375	137	1.2	1.7
COCAINE	208	64	6.9	11.4	MARIJUANA	425	79	1.3	1.7
MARIJUANA	467	110	12.6	10.2	OPIATES	80	30	1.0	2.0
OPIATES	77	28	17.6	19.5					
METHAMPHETAMINE	73	31	7.6	9.5					

Washington, D.C.

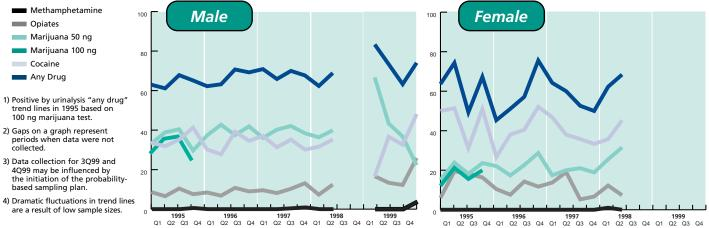
	CATCHMENT AR DISTRICT OF			Age of Bo	ooked Arr	estees (%)	Race	of Booked	d Arrestee	s (%)
\sim		Sample Size	15-20	21-25	26-30	31-35	36+	Black	White	Hispanic	Other
	Males	106	18.9	9.4	14.2	9.4	48.1	89.4	8.7	1.0	1.0
	Females	0	-	-	-	-	-	-	-	-	-

Percent Positive for Drugs, by Sex, Age, and Race

MALE FEMALE			Percent	Positive			Percent	Positive	by Age		Ρε	ercent Pos	itive by Ra	ice
	0	1 20	4 0	60	1 80 100	15-20	21-25	26-30	31-35	36+	Black	White	Hispanic	Other
ANY DRUG	I				68.9	85.0 -	80.0	46.7	50.0	70.6	72.0	44.4	0.0	0.0
COCAINE	I				37.7	5.0 -	20.0	33.3	10.0	60.8	37.6 -	44.4	0.0	0.0
MARIJUANA	l		-		34.9 -	85.0 -	70.0	20.0	30.0	13.7 -	38.7 -	0.0	0.0	0.0
OPIATES					16.0 -	0.0 -	0.0	13.3 -	20.0	25.5 -	15.1 -	22.2	0.0	0.0
METHAM- PHETAMINE	1				0.9	0.0 -	0.0	0.0	0.0	2.0	1.1 -	0.0	0.0	0.0
РСР					5.7 -	20.0	10.0 -	6.7 -	0.0	0.0	6.5 -	0.0	0.0	0.0
MULTIPLE DRUGS	I				24.5	25.0 -	20.0	20.0	10.0 -	29.4	24.7 -	22.2	0.0	0.0
				al Males al Females	(N) (N)	20 0	10 0	15 0	10 0	51 0	93 0	9 0	1 0	1 0

Percent Positive for Drugs, by Offense Category

	N by	/ Sex	Coca	ine	Mariju	ıana	Methamp	hetamine	P	СР	Any L	Drug
Offense	М	F	М	F	М	F	М	F	М	F	М	F
VIOLENT OFFENSE	17	0	23.5	-	35.3	-	0.0	-	0.0	-	52.9	-
Robbery	0	0	-	-	-	-	-	-	-	-	-	-
Assault	15	0	26.7	-	40.0	-	0.0	-	0.0	-	60.0	-
Weapons	1	0	0.0	-	0.0	-	0.0	-	0.0	-	0.0	-
Other Violent	2	0	0.0	-	50.0	-	0.0	-	0.0	-	50.0	-
PROPERTY OFFENSE	20	0	45.0	-	35.0	-	0.0	-	5.0	-	75.0	-
Larceny/Theft	8	0	62.5	-	25.0	-	0.0	-	0.0	-	87.5	-
Burglary	3	0	66.7	-	33.3	-	0.0	-	0.0	-	100.0	-
Stolen Vehicle	3	0	33.3	-	66.7	-	0.0	-	0.0	-	66.7	-
Other Property	6	0	16.7	-	33.3	-	0.0	-	16.7	-	50.0	-
DRUG OFFENSE	34	0	44.1	-	50.0	-	2.9	-	5.9	-	85.3	-
Drug Sales	13	0	23.1	-	61.5	-	0.0	-	7.7	-	76.9	-
Drug Possession	23	0	52.2	-	47.8	-	4.3	-	8.7	-	91.3	-
PROSTITUTION	0	0	-	-	-	-	-	-	-	-	-	-
OTHER OFFENSE	43	0	37.2	-	20.9	-	0.0	-	7.0	-	58.1	-





Educa of Booked A		,	Current Housing of Booked Ar			Current Primary Sour of Booked Arrest		
Highest Grade Completed	Males	Females	Type of Place in Prior 30 Days	Males	Females	Primary Source in Prior 30 Days	Males	Females
6th Grade or Less	1.9	-	Public Housing	18.9	-	Welfare, Social Security Full / Part-Time Employment	6.7 66.7	-
7th to 9th Grade 10th to 12th Grade	13.5 61.5	-	House or Apartment Shelter	61.3 1.9	-	Other Legal	14.3	-
Above 12th Grade	23.1	-	Incarceration Facility Treatment Facility	3.8 0.0	-	Illegal or None	12.4	-
			No Fixed Residence	9.4	-			
			Other	4.7	-			

Self-Reported Drug Information

Age at First Us	e (for t	those admit	ting u	se)	Received Prior 1	reatment ((%)	Ever Injected Drug	lly (%)	
	N N	Males Mean Age		males Mean Age		Males	Females		Males	Females
Alcohol	93	15.0	0	-	Alcohol	17.2	-	Cocaine	21.6	-
Crack	38	28.3	0	-	Crack	47.4	-	Heroin	64.3	-
Cocaine	37	21.8	0	-	Cocaine	16.2	-	Methamphetamine	20.0	-
Marijuana	76	15.7	0	-	Marijuana	11.8	-			
Opiates	28	22.3	0	-	Opiates	50.0	-			
Methamphetamine	5	26.2	0	-	Methamphetamine	40.0	-			
PCP	26	19.3	0	-	·					

MALE FEMALE	\square	Per	cent Rep	oorting l	Jse	Pe	ercent Rep	orting Use by Age			Notes
	0	20	40	I 60	80 All Ages	15-20	21-25	26-30	31-35	36+	
CRACK					26.4	0.0	0.0	20.0	10.0	47.1	Male Arrestee Target Sample per Quarter: 186
COCAINE					5.8	0.0	0.0	7.1	20.0	6.0 -	1999 County Census: 519,000
CRACK & COCAINE					2.8	0.0 -	0.0	6.7	0.0	3.9 -	
MARIJUANA & COCAINE	1				0.9	0.0 -	0.0	0.0	10.0	0.0	
OPIATES & COCAINE					3.8 -	0.0 -	0.0	6.7 -	10.0	4.0 -	Census Source: Population Estimates Program, Population
ANY 2 OR MORE DRUGS	i I				19.2 -	5.0 -	0.0	20.0	20.0	28.6	Division, U.S. Bureau of the Cens Washington, D.C. March 9, 2000

	Number of the Past 3		Jsed		Mean Number of Times Reported Arrested in the Past 12 Months							
	N by Males		Mean # Days Males Females			N by Males	Mean # Arrests Males Females					
CRACK	28	0	13.8	-	COCAINE	40	0	0.5	-			
COCAINE	6	0	9.3	-	MARIJUANA	37	0	0.5	-			
MARIJUANA	38	0	11.5	-	OPIATES	17	0	0.6	-			
OPIATES	18	0	20.1	-								
METHAMPHETAMINE	0	0	-	-								