

# 2012

# Strategic Sustainability Performance Plan

**US Department of Health and Human Services** 

#### **Agency Point of Contact:**

Sherice Perry Dillard
Office of the Assistant Secretary for Public Affairs
US Department of Health and Human Services
Sherice.PerryDillard@hhs.gov

#### **Table of Contents**

- I. Agency Policy Statement
- II. Executive Summary
  - a. Our Commitment
  - b. Our Progress
  - c. Our Impact
  - d. Our Mission
  - e. Our Accomplishments
  - f. Our Future
  - g. Our Plan
- III. Agency Size and Scope Table
- IV. Goal Analysis
- V. Appendix A Climate Change Adaptation Plan
- VI. Appendix B Fleet Management Plan
- VII. Appendix C Bio-Based Purchasing Statement

#### **AGENCY POLICY STATEMENT**

June 29, 2012

On June 3, 2011, the Secretary of the U.S. Department of Health and Human Services (HHS) issued a <u>policy statement on Sustainability and Climate Change Adaptation</u>. This statement described sustainability as an integral part of the HHS mission

As the Senior Sustainability Officer for HHS, I will ensure that our Department not only continues its commitment to compliance with all environmental and energy statutes, regulations and Executive Orders, but also innovates and leads in the areas of sustainable development and operation. We will also set the standard for federal agencies in sustainable development, provide climate-resilient health and human services, and support scientific research focused on environmental and public health, including research on the effects of climate change on human health and well-being. Our Department will adopt the Interagency Climate Change Adaptation Task Force guiding principles to integrate climate change adaptation and mitigation strategies into our sustainability and health programs, policies, and operations.

The HHS 2012 Sustainability Plan outlines our strategy and progress toward reducing greenhouse gas emissions, and recognizes climate change impacts and the need for adaptation planning. HHS is on track to meet the 2020 target goals as we focus on infrastructure improvements to increase energy and water efficiency, transportation initiatives to reduce emissions generation, and behavioral change strategies aimed at improving the way HHS employees travel, use electricity at work, manage assets, and dispose of waste. The HHS Sustainability Plan is not just compliance with an Executive Order, but is also the culmination of years of commitment to sustainable practices, as well as the reaffirmation of the importance of the HHS mission. Our Department understands and is committed to taking a leadership role in researching and communicating the relationship between the health of our citizens and the health of our environment.

E.J. Holland Jr.
Assistant Secretary for Administration
Senior Sustainability Officer
US Department of Health and Human Services

#### **EXECUTIVE SUMMARY**

#### **Our Commitment**

When President Obama signed Executive Order 13514 on October 5, 2009, he committed the federal government to take a leadership role in promoting sustainability and responding to climate change. Actions called for in the order, such as reducing greenhouse gas emissions and conserving water and other resources, will help build a clean energy economy while contributing to sustainability and mitigating climate change. The order also requires each federal agency to evaluate risks and vulnerabilities associated with both short and long-term impacts of climate change on its ability to carry out its mission.

Climate change is already negatively impacting human health in the United States and will continue to do so in the future. Hazards linked to climate change include increases in the frequency and severity of heat waves, droughts, wildfires, heavy rainfall, and flooding; changes in rates and ranges of infectious and allergic diseases; and threats to communities from rising sea levels and coastal erosion. Although climate change may reduce certain health risks, most likely it will worsen many existing health threats, as well as introduce new ones. Individuals and communities with underlying vulnerabilities that contribute to poor health, such as poverty, being very young or having pre-existing health (including old,

behavioral health) conditions, and living in vulnerable geographic areas will be the most at risk of harm. US Department of Health and Human Services' (HHS) responsibility is to protect the health of all Americans and provide essential human services, especially for those who are least able to help themselves. As such, our Department has dual critical roles to play in reducing our own environmental impact while facilitating understanding of and adapting to climate change. Through these actions, we will set the example of responsible stewardship and improve individual and community resilience, supporting a healthier future for the American people.



The U.S. Department of Health and Human Services (HHS) remains committed to its Sustainability obligations, and plans to continue efforts to meet all energy statutes, regulations and Executive Order goals.

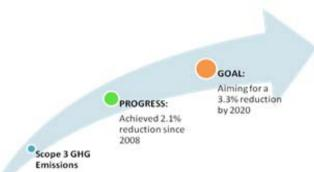
#### **Our Progress**

As of Fiscal Year 2011, HHS is on track to meet its reduction targets in the following areas:

### Scope 1&2 Greenhouse Gas (GHG) emissions reduction

GOAL: Reduce Scope 1&2 GHG emissions by 10.3% by the year 2020, as compared to emission in 2008 PROGRESS: As of end of 2011, HHS has reduced its Scope 1&2 emissions by 8.7%



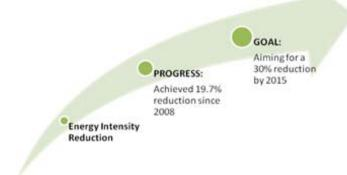


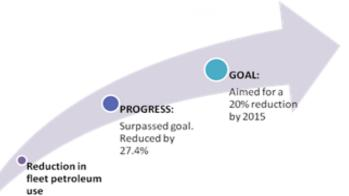
#### Scope 3 Greenhouse Gas (GHG) emissions reduction

GOAL: Reduce Scope 3 GHG emissions by 3.3% by the year 2020, as compared to emissions in 2008 PROGRESS: As of end of 2011, HHS has reduced its Scope 3 emissions by 2.1%

#### **Energy Intensity Reduction**

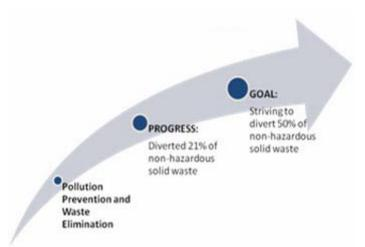
GOAL: Reduce energy intensity by 30% by 2015, as compared to energy intensity in 2003 PROGRESS: As of end of 2011, HHS has reduced energy intensity by 19.7%





#### Reduction in fleet petroleum use

GOAL: Reduce fleet petroleum use by 20% by 2015, as compared to fleet petroleum use in 2005 PROGRESS: As of end of 2011, HHS surpassed the 2015 goal, reducing fleet petroleum use by 27.4%



#### **Pollution Prevention and Waste Elimination**

GOAL: Divert at least 50% of non-hazardous solid waste by 2015.

PROGRESS: As of end of 2011, HHS is diverting 21%

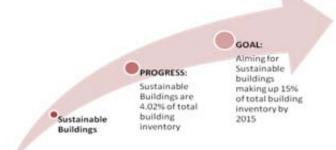
of non-hazardous waste.

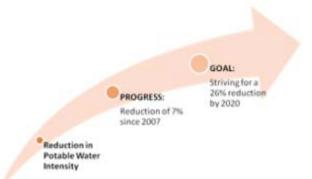
#### As of Fiscal Year 2011, areas where HHS is having difficulty meeting its reduction targets are:

#### **High Performance Green Buildings**

GOAL: Guiding Principles (GP) compliant buildings to make up 15% of the agency's total buildings inventory (measured by gross square feet) by 2015

PROGRESS: As of end of 2011, GP-compliant buildings make up only 4.02% of the agency's total buildings inventory (measured by gross square feet)





#### **Reduction in Potable Water Intensity**

GOAL: Reduce potable water intensity by 26% by 2020, as compared to use in 2007

PROGRESS: As of end of 2011, HHS has reduced potable water intensity by 7%, as compared to 2007 versus the 8% recommended by E.O. 13514.

#### **Sustainable Acquisitions**

GOAL: To ensure at least 95% of new contract actions, require the supply or use of products and services that are energy efficient, water efficient, biobased, environmentally preferable, non-ozone depleting, contain recycled content, or are non-toxic or less toxic alternatives.

PROGRESS: As of Quarter 1 of Fiscal Year 2012, 99% of reviewed contract actions include sustainability requirements.

#### **Sustainability Innovation**

In 2011 the Department conducted a detailed review of the relationships between the sustainability mandates of EO 13514 and its mission priorities of improving the national performance of leading health indicators and healthcare outcomes. This revealed positive synergistic relationships between virtually

all of the sustainability goals and mission objectives, and numerous opportunities for integration and leveraging resources to achieve common objectives. The results of this review are provided in a crosswalk document.

Several HHS innovation projects have incorporated both health and sustainability goals. For example, in 2010, HHS and GSA began a collaboration to create the Health and Sustainability Guidelines for Federal Concessions and Vending Operations to assist contractors in increasing healthy food and beverage choices at federal worksites.

HHS will continue instilling sustainable practices throughout our programs and operations as we respond to the new challenge of adapting to climate change. See the full version of the 2012 Strategic Sustainability Performance Plan for a more detailed look at HHS progress and strategies aimed at meeting reduction targets.

#### **Our Impact**

At 73,704 employees HHS is one of the biggest agencies within the U.S. Government. We own 2,769 buildings, and lease another 710 for a total square footage of 51,870,184. We operate 1,042 locations throughout the United States and 13 internationally. HHS has a fleet of 772 owned vehicles and 4,055 leased vehicles. Our total discretionary budget for Fiscal Year 2011 was approximately \$77,198,000,000 while the amount of money spent on energy consumption for Fiscal Year 2011 totaled \$49,900,000.

These statistics show the significant impact that HHS has on the environment and the tremendous opportunity that our agency has to make a positive impact.

Most important is the crucial contribution that HHS makes with our mission. There is a direct connection between Health and Sustainability, and strengthening and communicating this relationship is where our agency will make the biggest impact.

#### **Our Mission**

Sustainability is integral to the HHS mission, which is to protect the health of all Americans and provide essential human services, especially to those who are least able to help themselves. Sustainability has been defined as "the enduring prosperity of all living things." By this measure, sustainability is directly linked to the health of humans, the health of the environment, and the health of economic systems that support and promote our well-being. This triple health bottom line – human health, environmental health and economic health— is integral to HHS's mission and the sustainability mandates of Executive Order (EO) 13514.

HHS must assume a leadership role in concurrently promoting both sustainability and health throughout the Federal government. Just as the Department of Energy (DOE) leads initiatives relating to energy reduction, HHS leads initiatives relating to health and well-being.



#### **Our Accomplishments**

HHS has secured over \$35 million dollars from participating utility companies in investments in energy upgrades to Public and Private Buildings. These upgrades will produce over \$5 million dollars in energy savings for the Agency in the next 20 years, and we plan to secure more funds for these energy-saving ventures.

HHS has also acknowledged the adverse effects that climate change may have on human health, and agency operations, and devised a Climate Change Adaptation Plan that will aim at mitigating these effects.

## Some examples of our many accomplishments in the last year include:

- A 28.8% reduction in fleet petroleum use (since fiscal year 2005), and the introduction of hybrid and fully-electric vehicles into the motor pool.
- Operating and Staff divisions continue to increase participations in transit subsidy programs and provide incentives for use of alternatives to single-occupancy vehicles. In addition, commuter options (telework, carpool, vanpool, bike, walk and transit) are highly encouraged and promoted at new employee orientations. Divisions collaborate with transit companies to develop specific routes supportive of facility locations.
- HHS and its Operating Divisions have robust and continually developing outreach programs. "Go Green Get Healthy" Initiatives continue to engage, educate and communicate sustainable programs to all employees with enewsletters, website updates, and special programs.

- Reducing and rebalancing laboratory airflows in HHS' CDC Roybal Building 17 project Phase I eliminated unnecessary sound attenuators, reducing energy use by an estimated 6,016 MMBtu and saving \$125,000 per year.
- Lighting reduction projects at Roybal Campus Buildings 18, 20, and 21, reduce energy use by an estimated 3,046 MMBtu and savings of \$54,475 annually.
- HHS' NIH installed energy, water, and utility data collection systems at all NIH sites. These systems monitor utilities in real time, and store data for trending and tracking.
- HHS' CDC hosted the 12th CDC International Symposium, "Biosafety 2012 Sustainability: People, Practices, Planet," in Atlanta, Georgia on February 11-15, 2012, in partnership with the American Biological Safety Association and the Eagleson Institute. This year's Symposium centered on sustainable facilities, equipment, and practices for laboratories and vivaria.
- A 50KW wind turbine and 10 KW photovoltaic systems at HHS' IHS Pine Ridge and Rosebud, SD. Hospitals are under construction and scheduled for completion in 2012.
- Using grey water for landscape watering at HHS' FDA Irvine, CA, facility. HHS' CDC uses no potable water for landscape irrigation. This is achieved by utilizing ponds and cisterns, supplied by storm and condensate water, and using native and drought-resistant plants.
- HHS' IHS Tucson, AZ, San Xavier Xeriscape Project replaced existing high-water-use turf, native plants, drip irrigation, and decorative rock; reducing water

consumption by 52% and saving \$4,060 in one year. The project also saved \$8,150 in labor, fuel and machinery maintenance costs. At a project cost of \$100,000, the payback will be just over eight years.

- The FDA Muirkirk Road Facility recommissioned a well to replace the use of potable water for an Aquaculture Research Center. This will save an estimated 15 million gallons per year of potable, city water.
- HHS facilities have implemented successful waste diversion strategies, such as composting (food waste and animal bedding), mini trash-cans and recycling bins at desk-sides, and removal of Styrofoam® from cafeterias.
- In Fiscal Year 2011, 99% of reviewed HHS contract actions included applicable sustainability requirements.
- HHS' NIH received an HHS Green Champion Award in the Sustainable Acquisition Small Group Category for its Prop Shop online property re-utilization system that makes pre-owned office furnishings, office equipment and laboratory equipment available to NCI employees for reuse.
- Several duplex printing campaigns took place across HHS with FDA increasing duplex printing compliance to 90% and CDC saving almost \$90,000 a year in reduced paper use. As of March 2012, HHS is at 91% for duplex printing compliance.

#### **Our Future**

Besides the continued focus of the agency on progress towards all Sustainability goals outlined in the full 2012 Strategic Sustainability

Performance Plan, HHS will spend the next year focusing on implementing the agency's Climate Change Adaptation Plan and Fleet Management Plan.

Overall. our employees, leadership, stakeholders, are striving not only to bring change within our organization, but also to lead and help others identify the areas of opportunity that exist in making our planet, and our people, healthy. HHS has taken a leadership position in the area of Environmental Justice, through the creation and implementation of the 2012 HHS Environmental Justice Strategy and Implementation Plan. HHS recognizes that disproportionate exposures to environmental hazards with negative health effects persist in minority and low-income populations and Indian tribes, and coordinated Federal action is needed to eliminate HHS these disparities. The vision environmental justice is "a nation that equitably promotes healthy community environments and protects the health of all people". The 2012 HHS Environmental **Justice** Strategy Implementation Plan provides clear direction of goals, strategies and actions to address environmental justice in minority and low-income populations and Indian tribes.

HHS will also strive for expanded use of the Energy Savings Performance Contract (ESPC) vehicles. With \$35 million in ESPCs in various stages of implementation, the evaluation and expansion of the program will be a priority.

In a short time, our agency has made some significant progress in becoming more sustainable, but we understand that there is much more work to be done. HHS will continue to innovate, and invest in sustainable practices, and remain committed to this effort.



#### **Our Plan**

This summary serves as an introduction and overview of HHS sustainability efforts in the past year. The full version of the 2012 HHS Strategic Sustainability Performance Plan outlines our progress and strategies for the coming year in greater detail, and focuses on areas of success those that need improvement. The plan prescribed herein will be accomplished within available funding provided by the FY 2012 appropriation and within the levels requested by the President's Budget.



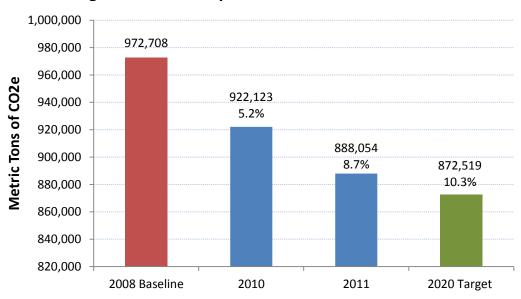
#### TABLE 1: SIZE AND SCOPE OF AGENCY OPERATIONS

Agency Size and Scope	FY 2011
Total Number of Employees as Reported in the President's Budget	73,704
Total Acres of Land Managed	6265
Total Number of Facilities Owned	2,769
Total Number of Facilities Leased (GSA and Non-GSA lease)	967
Total Facility Gross Square Feet (GSF)	51,870,184
Operates in Number of Locations Throughout U.S.	1,042
Operates in Number of Locations Outside of U.S.	13
Total Number of Fleet Vehicles Owned 772	
Total Number of Fleet Vehicles Leased	4,055

# GOAL 1: GREENHOUSE GAS REDUCTION AND MAINTENANCE OF AGENCY COMPREHENSIVE GREENHOUSE GAS INVENTORY

Agency-Specific Performance Metrics for Scope 1 & 2 GHG Emissions Reduction:

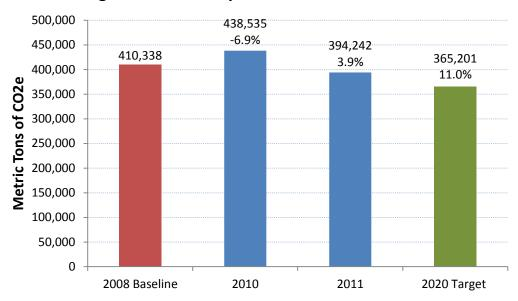
#### Progress toward Scope 1 & 2 Greenhouse Gas Goals



Note: E.O. 13514 requires each agency to establish a scope 1 & 2 GHG reduction target for FY2020. The target for this agency is 10.3% compared to FY2008. The red bar represents the agency's FY2008 baseline. The green bar represents the FY2020 target reduction. The blue bars show actual status in relationship to the target. The percentage on each bar shows the reduction or increase from the FY2008 baseline.

#### **Agency-Specific Performance Metrics for Scope 3 GHG Emissions Reduction:**

#### **Progress toward Scope 3 Greenhouse Gas Goals**

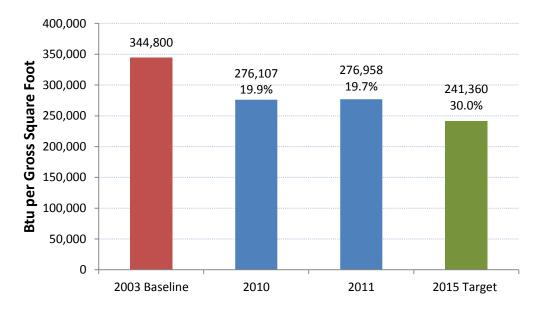


Note: E.O. 13514 requires each agency to establish a scope 3 GHG reduction target for FY2020. The FY2020 target for this agency is 11% compared to the FY2008 baseline. The red bar represents the agency's FY2008 baseline. The green bar represents the FY2020 target reduction. The blue bars show actual status in relationship to the target. The percentage on each bar shows the reduction or increase from the FY2008 baseline. A negative percentage reflects an increase in scope 3 greenhouse gas emissions.

#### **GOAL 2: BUILDINGS**

#### **Agency-Specific Performance Metrics for Facility Energy Intensity Reduction:**

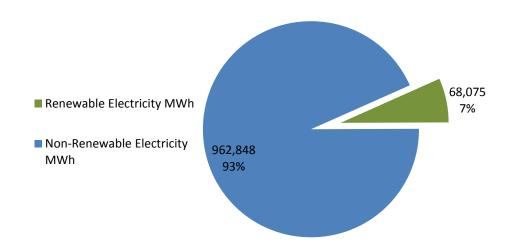
#### **Progress toward Facility Energy Intensity Reduction Goals**



Note: EISA requires agencies to reduce energy intensity by 18% for FY2011, compared to an FY2003 baseline; a 30% reduction is required by FY2015. The red bar represents the agency's FY2003 baseline. The green bar represents the FY2015 target reduction. The blue bars show actual status in relationship to the target. The percentage on each bar shows the reduction or increase from the FY2003 baseline.

#### **Agency-Specific Performance Metrics for Renewable Energy:**

#### Use of Renewable Energy as a Percentage of Electricity Use



## **Agency-Specific Performance Metrics for Total Buildings Meeting the Guiding Principles:**

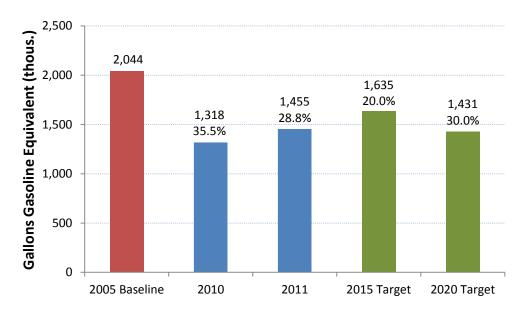
# Principles 16.0 14.0 12.0 12.0 10.0 12.0 10.0 2010 10.0 2011 10.0 2015 Target

Note: E.O. 13514 requires that by FY2011 agencies have 7% of new, existing, and leased buildings >5,000 square feet meet the Guiding Principles; the requirement increases to 15% by FY2015. The green bar represents the FY2015 target. The blue bars show actual progress toward the target.

#### **GOAL 3: FLEET MANAGEMENT**

#### **Agency-Specific Performance Metrics for Fleet Petroleum Reduction:**

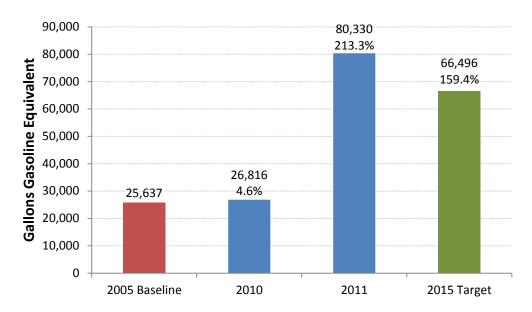
#### **Progress toward Fleet Petroleum Use Reduction Goals**



Note: E.O. 13514 and EISA require that by FY2011 agencies reduce fleet petroleum use by 12%, compared to an FY2005 baseline. A 20% reduction is required by FY2015 and a 30% reduction is required by FY2020. The red bar represents the agency's FY2005 baseline. The green bars represent the FY2015 and FY2020 target reductions. The blue bars show actual status in relationship to the target. The percentage on each bar shows the reduction or increase from the FY2005 baseline.

#### **Agency-Specific Performance Metrics for Fleet Alternative Fuel Use:**

#### **Progress toward Fleet Alternative Fuel Consumption Goals**

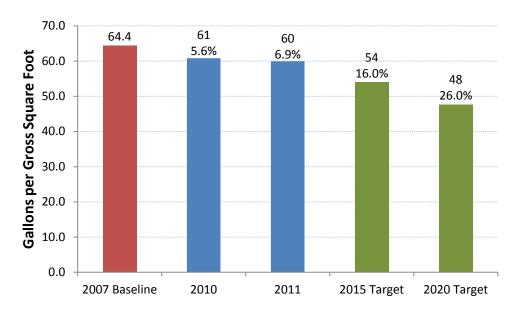


Note: E.O. 13423 requires that agencies increase total non-petroleum-based fuel consumption by 10% annually compared to an FY2005 baseline. Consequently, by FY2011 agencies must increase alternative fuel use by 77%, compared to an FY2005 baseline. By FY2015, agencies must increase alternative fuel use by 159.4%. The red bar represents the agency's FY2005 baseline. The green bar represents the FY2015 target. The blue bars show actual status in relationship to the target. The percentage on each bar shows the reduction or increase from the FY2005 baseline.

#### **GOAL 4: WATER USE EFFICIENCY AND MANAGEMENT**

#### **Agency-Specific Performance Metrics for Potable Water Intensity Reduction:**

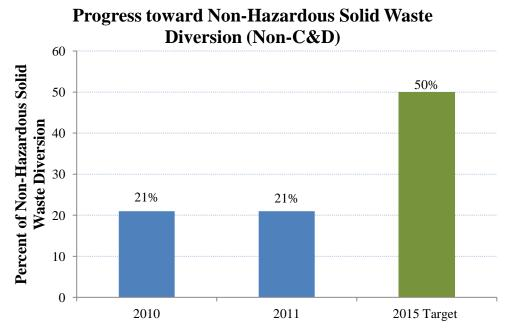
#### **Progress toward Potable Water Intensity Reduction Goals**



Note: E.O. 13514 requires agencies to reduce potable water intensity by 2% annually through FY2020, compared to an FY2007 baseline. Consequently, by FY2011 agencies are required to reduce potable water intensity by 8%, compared to an FY2007 baseline. A 16% reduction is required by FY 2015 and a 26% reduction is required by FY2020. The red bar represents the agency's FY2007 baseline. The green bars represent the FY2015 and FY2020 target reductions. The blue bars show actual status in relationship to the target. The percentage on each bar shows the reduction or increase from the FY2007 baseline.

# GOAL 5: POLLUTION PREVENTION AND WASTE REDUCTION

Agency-Specific Performance Metrics for Non-Hazardous Solid Waste Diversion (Non-C&D):



Note: E.O. 13514 requires that by FY2015 agencies annually divert at least 50% of non-hazardous solid waste from disposal. The green bar represents the FY2015 target. The blue bars show actual progress toward the target.

#### GOAL 7: ELECTRONIC STEWARDSHIP AND DATA CENTERS

EPEAT	POWER MANAGEMENT	END-OF-LIFE	COMMENTS
			94% Power Management compliant.

#### EPEAT:

95% or more Monitors and PCs/Laptops purchased in FY2011 was EPEAT Compliant Agency-wide
85-94% or more Monitors and PCs/Laptops purchased in FY2011 was EPEAT Compliant Agency-wide
84% or less Monitors and PCs/Laptops purchased in FY2011 was EPEAT Compliant Agency-wide

#### Power Management:

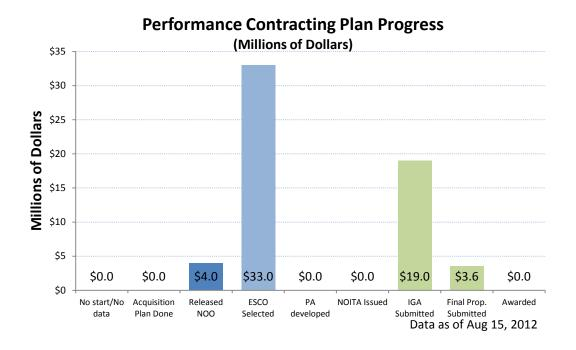
100% Power Management Enabled Computers, Laptops and Monitors Agency-wide
90-99% Power Management Enabled Computers, Laptops and Monitors Agency-wide
89% or less Power Management Enabled Computers, Laptops and Monitors Agency-wide

#### End-of-Life:

100% of Electronics at end-of-life disposed through GSA Xcess, CFL, Unicor or Certified Recycler (R2, E-Stewards)
100% of Electronics at end-of-life disposed through GSA Xcess, CFL, Unicor or non-Certified Recycler
Less than 100% of Electronics at end-of-life disposed through GSA Xcess, CFL, Unicor or non-Certified Recycler

# PRESIDENT'S PERFORMANCE CONTRACTING COMMITMENT

#### **Agency-Specific President's Performance Contracting Commitment Metrics:**



#### **Agency-Specific President's Performance Contracting Commitment Metrics:**

