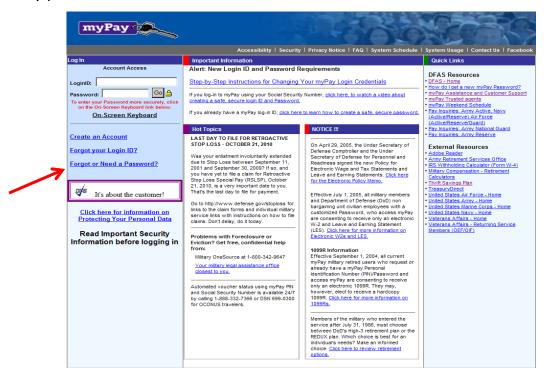
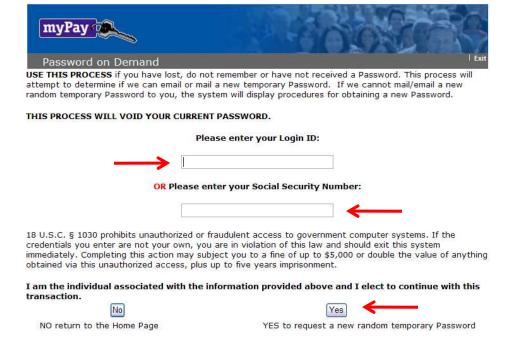
How to Request a New myPay Password

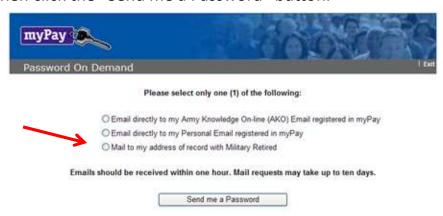
1. Click the "Forgot or Need a Password?" link on the *myPay* homepage to request a temporary password.



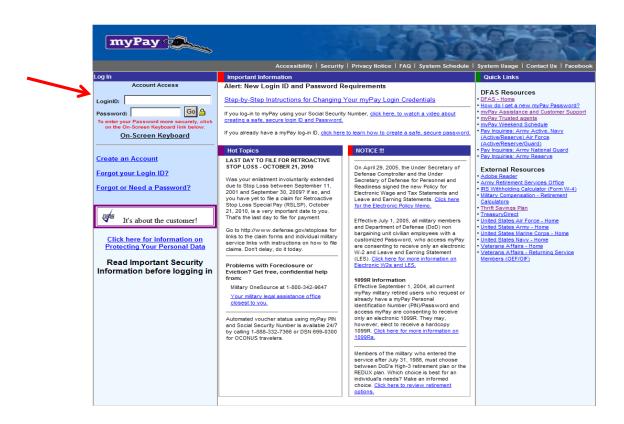
2. Enter your Login ID **or** Social Security Number and click the "Yes" button on the bottom right side of the page



3. If you have added an email address to your *myPay* account or you have an Army AKO account, choose one of the "email directly..." options. If you don't have an email address in *myPay*, select "Mail to my address of record with Military Retired." Then click the "Send me a Password" button.



4. Once you receive your temporary password, return to the *myPay* homepage and log in to your account using your Login ID and the temporary password.



5. You will be prompted to create a permanent password. Enter a password that meets all of the requirements listed on the page and then re-type it before clicking the "Accept/ Submit" button.

myPay 💮	
Security	THE PARTY OF THE P
are required to establish a new Password. Please establish a ired Password twice.	new Password by entering the
Create your Password:	
Re-Type your Password:	Ť
To enter your Password more securely, click here for the	ne On-Screen Keyboard.
2 HELP	
Your PASSWORD must not be less than 8 or greater than 15 cha	
 Your PASSWORD cannot contain the last 4 positions of your Soc 	
Your PASSWORD cannot be one of your last 10 previous passwo	rds
Your PASSWORD cannot match your Login ID	rds
 Your PASSWORD cannot be one of your last 10 previous passwo Your PASSWORD cannot match your Login ID Your PASSWORD must contain at least one letter (A-Z) Your PASSWORD must contain at least one number (0-9) 	rds

6. Your Login ID and password are the keys to keeping your retired pay account current, so be sure to remember them!

Top