

### **Table of Contents**

DA&M Corporate Course Reset
DA&M Linkage to the DoD Strategic Plan and
Secretary of Defense Guidance
Figure 1: DoD QDR Strategic Goals, DoD SMP Business Goals, and DA&M Strategic Goals
Linkage with ODA&M Elements and Operational Activities
Figure 2: Linkage of the DA&M Strategic Plan with ODA&M Elements and Operational Activities
Organization Charts
Figure 3: Office of the Director of Administration and Management Organization Chart
Figure 4: Washington Headquarters Services Organization Chart
Figure 5: Pentagon Force Protection Agency Organization Chart
DA&M Mission, Vision, Values, and Guiding Principles
Mission
Vision
Values and Guiding Principles
DA&M Strategic Plan Goal Tenders and Objective Managers
Overview of Roles
Meet Our Goal Tenders
Goals, Objectives, Strategies, and POAMs for 2012
GOAL 1 Customer Focus
GOAL 2 Operations Focus
GOAL 3 Measurement, Analysis, and Knowledge Management
GOAL 4 Workforce Focus
Conclusion
Appendix
DA&M Strategic Plan Development Process
Figure 6: DA&M Strategic Planning Model
Baldrige Criteria for Performance Excellence
Figure 7: Baldrige Criteria Framework: A Systems Perspective
Strategic Plan Execution
Figure 8: DA&M Leadership and Governance Model
Overview of Leadership and Governance
Acronym List
Glossary of Key Terms

**DA&M Corporate Course Reset** 

# Director of Administration and Management (DA&M) Corporate Course Reset

There come certain times in the life of an organization when only a significant course reset will bring about necessary results. For DA&M that moment is now. The Federal fiscal environment, the recent DoD Efficiency Initiatives directed by the Secretary of Defense, and our internal "clean sheet" assessments all converge on a stark reality—status quo



operations are not a viable option for the future. With this *DA&M Strategic Plan 2012-2017*, we are embarking on a transformational endeavor never before enjoined in our organizational history—a collective, comprehensive, corporate shift toward excellence.

The DA&M Strategic Plan operationalizes our vision and codifies our values and guiding principles as foundational concepts for the conduct of our day-to-day business. As we reset the DA&M corporate focus, our success will be defined by our ability to deliver customer-focused solutions in collaboration with colleagues and customers, via efficient, transparent business operations. Our vision sets a high bar:

#### **DA&M Vision:**

To be an essential mission partner and trusted advisor to the Secretary and Deputy Secretary of Defense and to deliver premier program management and oversight, security services, and support functions that enable uninterrupted operation of the DoD Headquarters.

In itself, this is not a dramatic departure from earlier versions. It would be fair to question what makes this vision or this strategy different. In his August 3, 2011, message to DoD personnel, the Secretary of Defense acknowledged the considerable fiscal challenge in our country and vowed his determination not to repeat the mistakes of the past regarding the Nation's defense. He committed the Department to the President's fiscal framework that calls for conducting "a fundamental review of America's missions, capabilities, and our role in a changing world." We in DA&M can do no less than take this charge as our own. The Secretary's guidance and challenge to us demand that we seize this opportunity to assess, sharpen, and reshape the way we do business. This corporate reset will involve creating positive engagement with customers, sustaining a highly skilled workforce, effecting good governance across a wide spectrum of efficient and cost effective business operations, and communicating strategically.

## **Customer Driven Excellence: Delivering Results and Value**

We are committed to those we serve. At a foundational level, we are all service providers—we serve the public, we serve the government, and we serve each other. The value and success of our mission depends on the results experienced by those we serve—our customers. Our vision demands customer-driven excellence.

Moving forward, we will reset our focus to better realize our role as a mission partner; we must shift perspective from being a service-provider to being a provider of, and executing on, integrated solutions. Through improved collaboration and communications, we will better understand our customers and increase our operational agility. We will anticipate and meet emerging requirements. Our solutions must be effective, efficient, achievable and include an integrated and collaborative approach across our organizations. Delivering customer-driven excellence is our commitment to own, shape, and enjoin sustained positive experiences with our customers and become an essential mission partner within the DoD.

#### **People Orientation**

Partnering, not only with customers but with one another, is crucial to achieving excellence in our transformation. There is an old saying that, "Your future is determined by those you honor." Public service is not just any job; it reflects a personal commitment and conveys honor, dignity, and respect. The unstated reality of an organizational strategic plan is that it can only succeed through execution by a skilled and dedicated workforce. As we reset our strategy, we must seek out, develop, and promote skilled performers who execute effectively. Success now and in the future will only come to those who can envision it—those who can continuously reinvent themselves and the organization in the midst of resource constraints and the unknowns of emerging missions. To that end, we will remain steadfast in providing an environment that fosters personal and professional learning and development. Investing in our competencies and skills will lead to improved service capability and a heightened sense of camaraderie that will enable us to come to work in anticipation of doing great things, and to return home with a genuine feeling of accomplishment. Leadership's pledge is to ensure that DA&M is one of the best places to work in Government.

#### **Stewardship and Governance**

Governance is an aspect of public service that is particularly crucial for our success. We are a diverse workforce comprised of individuals from many different backgrounds who share a bond as public servants and guardians of the public's trust. Whether civilian, military, or contractor, we are all on the same team. Our shared mission, core values, and service ethic bond us together to serve with honor, integrity, and excellence. Public organizations are run on public resources—human, financial, and material. It is our responsibility as public servants to govern well and to manage public

resources effectively, efficiently, and with transparency. For us, governance extends through our chain of command, from the President, to the Secretary of Defense to the DA&M as one of the public officials who report directly to and advise the Secretary and Deputy Secretary of Defense. Furthermore, governance implies providing for transparency and smooth operation for the good of the individual and the whole. No matter the nature of our duties and responsibilities, or our positions within the organization, it is imperative that we all participate in and support good governance.

#### **Corporate Communications**

Implementing the DA&M strategy and staying the course as we work toward our organizational goals and objectives will require clear and effective communication across the organization and with our stakeholders. By synchronizing communication processes, messages, and media, we will ensure the workforce at all levels of the organization understands our vision, values and guiding principles, goals and objectives. Likewise, maintaining open communication with our stakeholders and customers empowers us to better understand their requirements and expectations as we strive to improve service delivery and results.

Effective communication efforts will depend on leadership engagement and collaboration. Clear and reliable information, in the form of consistent messaging tailored to the needs of target audience groups, will engender trust and build credibility.

#### **The Strategic Challenge**

With the DA&M 2012–2017 strategy, we will do our part to fulfill Secretary Panetta's pledge in the August 3, 2011, message to DoD employees to "... be accountable to the American people for what we spend, where we spend it, and with what result." Our overarching strategic focus will be directly tied to his direction in the same message in that "... we will be guided by the principle that we will do what's right for our Nation now and for its future." To that end, I challenge all to join me in renewal of a personal commitment to public service and all that it signifies:

**Honor** public service is an honor; show dignity and

respect to all.

**Integrity** public service is stewardship; do what's right.

**Excellence** public service is responsibility; perform with

excellence.


Thank you for your service to the Department and our Nation. I look forward to our shared journey.

Michael Modes
Director

**DA&M Corporate Course Reset** 

### DA&M Linkage to the DoD Strategic Plan and Secretary of Defense Guidance





## DA&M Linkage to the DoD Strategic Plan and Secretary of Defense Guidance

The mission of the Department of Defense is to protect the American people and advance our nation's interests. The 2010 Quadrennial Defense Review (QDR), as the DoD Strategic Plan, advances two clear objectives. First, to further rebalance the capabilities of America's Armed Forces to prevail in today's wars, while building the capabilities needed to deal with future threats. Second, to further reform the Department's institutions and processes to better support the urgent needs of the warfighter; buy weapons that are usable, affordable, and truly needed; and ensure that taxpayer dollars are spent wisely and responsibly.

The 2010 QDR serves as a capstone institutional document, shaping how the Department of Defense will support America's military personnel today, while building the policy and programmatic foundation that will enable the next generation to protect the American people and advance their interests.

Amplifying the QDR's call for business improvements, the Department of Defense Strategic Management Plan (SMP) FY 2012 – FY 2013 advanced by the Department's Chief Management Officer, the Secretary of Defense, establishes management goals for business operations. The SMP establishes specific business goals that directly support the Strategic Goals of the QDR, and further articulates changes needed in the Department's business domain, while ensuring unity of effort across the enterprise.

Between QDR Reports, the Secretary periodically refocuses the Department on important priorities through his comments and directive memoranda. These priorities were recently described in a memorandum to the Deputy Secretary of Defense shortly after his appointment. Secretary Panetta wrote, "We must focus on maintaining the best military in the world and avoid hollowing out our all-volunteer force, while also meeting our obligations to help get our Nation's economic house in order. To do so, we must implement savings—in efficiencies, personnel costs, force structure, and modernization and procurement reforms—that are driven by strategy rather than expediency. I would also like you to take the lead for eliminating wasteful spending, consolidating duplicative functions, and driving ongoing and new efficiencies initiatives that can help us achieve the aggressive budgetary goals we have set."

#### DA&M strategic goals specifically link to:

- QDR Goal 5: Reform the business and support functions of the Defense enterprise
- DoD SMP Goals:
  - Strengthen and right-size the DoD total workforce
  - Strengthen DoD financial management
  - Build agile and secure information technology capabilities
  - Increase the buying power of the DoD
  - Increase operational and installation energy efficiency
  - Re-engineer/use end-to-end business processes
  - Create agile business operations that support contingency missions

## DoD QDR Strategic Goals — February 2010 1. Prevail in Today's Wars 2. Prevent and Deter Conflict 3. Prepare to Defeat Adversaries & Succeed in a Wide Range of Contengencies 4. Preserve and Enhance the All-Volunteer Force

- 5. Reform the business and support functions of the Defense enterprise

#### **DoD SMP Business Goals – September 2011**

- Strengthen and right-size the DoD total workforce
   Strengthen DoD financial management
- 3. Build agile and secure information technology capabilities
- 4. Increase the buying power of the DoD
- Increase operational and installation energy efficiency
   Re-engineer/use end-to-end business processes
- 7. Create agile business operations that support contingency missions

#### DA&M Strategic Goals – January 2012

- DA&M delivers integrated support and services that are valued by customers and reflect best practices
- 2. DA&M operations are integrated, efficient and agile
- DA&M systematically measures and analyzes performance to inform decision-making, promote efficiency, and enable transparency to all
- DA&M attracts and retains a highly-skilled, versatile, and motivated workforce that reflects diversity and is prepared to meet 21st Century challenges

Figure 1: DoD QDR Strategic Goals, DoD SMP Business Goals, and DA&M Strategic Goals

The achievements of an organization are the results of the combined effort of each individual.



Vince Lombardi NFL FOOTBALL COACH

## Linkage with ODA&M Elements and Operational Activities

The DA&M Strategic Plan is the central strategy document governing ODA&M elements and operational activities. As a part of the strategic planning process, the DA&M senior leadership officially adopted and endorsed the DA&M vision statement, values, and guiding principles as the core tenets for their respective organizations.

#### ODA&M elements and operational activities:

- Must cascade DA&M mission, vision, values and guiding principles, goals, objectives, strategies, and Plans of Action and Milestones (POAMs) throughout their organization as the foundation for supporting business plans.
- Must fully engage in accomplishment of the DA&M Strategic Plan and must not create additional DA&M mission-related goals, objectives, strategies, or POAMs.
- May develop and deploy additional goals, objectives, strategies, or POAMs specific to the individual ODA&M element or operational activity.




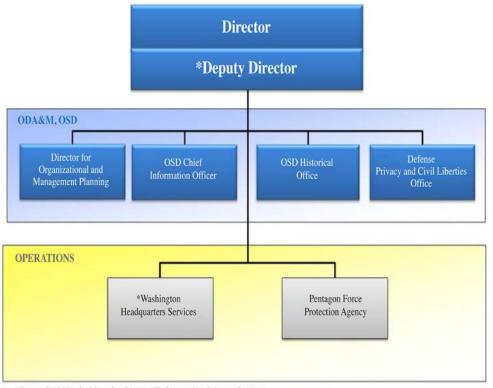
Figure 2: Linkage of the DA&M Strategic Plan with ODA&M Elements and Operational Activities

#### **Organization Charts**

Our organizational family is comprised of the Office of the Director of Administration and Management, the Washington Headquarters Services, and the Pentagon Force Protection Agency. The organizational charts provide a high level overview of the ODA&M elements and operational activities.



#### Office of the Director of Administration and Management



<sup>\*</sup>Deputy, DA&M is dual-hatted as Director, Washington Headquarters Services

Figure 3: Office of the Director of Administration and Management Organization Chart



#### Washington Headquarters Services

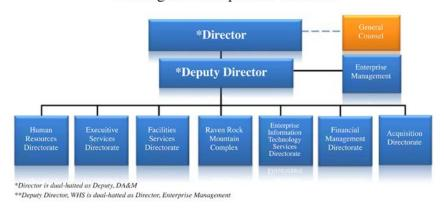


Figure 4: Washington Headquarters Services Organization Chart



#### Pentagon Force Protection Agency

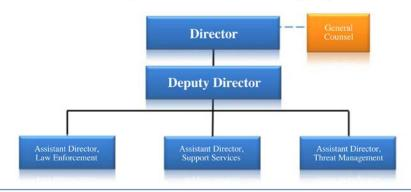


Figure 5: Pentagon Force Protection Agency Organization Chart

#### **DA&M Mission, Vision, Values, and Guiding Principles**

#### **Mission**

The Director of Administration and Management (DA&M) has three broad missions in support of the Secretary and Deputy Secretary of Defense, the Office of the Secretary of Defense (OSD), tenants of the Pentagon Reservation, and specified Defense activities:

- Principal Staff Assistant and advisor to the Secretary and Deputy Secretary of Defense on specified organizational, management, and administrative matters;
- Administrative services agent in the National Capital Region and senior responsible official for the Pentagon Reservation; and
- Security, law enforcement, and emergency management provider for the Pentagon, and designated Department of Defense (DoD) facilities in the National Capital Region.

The DA&M exercises authority, direction, and control over the staffs and resources of ODA&M, Washington Headquarters Services, and Pentagon Force Protection Agency, and engages partners and stakeholders in its management, governance, services, and contingency and continuity of operations functions.

#### **Vision**

To be an essential mission partner and trusted advisor to the Secretary and Deputy Secretary of Defense and to deliver premier program management and oversight, security services, and support functions that enable uninterrupted operation of the DoD Headquarters.

The beginning is the most important part of the work.



Plato GREEK PHILOSOPHER

#### **Values and Guiding Principles**

#### Customer Focus - We are committed to those we serve.

- We demonstrate through our actions and results that customers have top priority in our daily work.
- We strive to provide high quality service that helps customers succeed and can be depended on 24/7.
- We communicate openly to learn from our customers, provide transparency, anticipate their future needs, and follow up to ensure their satisfaction.

#### 2. Innovation - We are creative and responsive problem solvers.

- We encourage adaptive change for greater efficiency and effectiveness.
- We create an environment that champions creative thinking and continuous improvement; this means that our work is never done.
- We meet challenges of resource constraints with responsive and sustainable service solutions.

#### 3. Integrity - We bring honor, pride, and character to our work.

- We act in ways that build trust, confidence, and respect.
- We speak candidly, provide sound and professional advice, and keep our commitments.
- We are accountable for our actions and make decisions based on facts and sound judgment.

#### 4. Collaboration - We work together to achieve shared goals.

- We build trusted relationships.
- We respect and support each other's roles and responsibilities.
- We communicate and coordinate across functions and organizations to maximize productivity and achieve results.

#### 5. Employee Focus - We are committed to our workforce.

- We take care of each other.
- We build healthy, strong interpersonal relationships.
- We treat colleagues with dignity and respect.

#### 6. Results - We get the job done right and on time.

- We value determination, perseverance, and the sense of urgency for accomplishment and improvement.
- We produce results that meet or exceed the standards that our customers expect.
- We are responsible stewards of resources and time.

DA&M Linkage to the DoD Strategic Plan and Secretary of Defense Guidance

## DA&M Strategic Plan Goal Tenders and Objective Managers



#### **Overview of Roles**

The DA&M Strategic Plan 2012-2017 will be executed by Goal Tenders and Objective Managers. Goal Tenders are DA&M senior leaders selected by the DA&M to serve as the responsible official to advocate for their assigned strategic goal, and to supervise the execution of objectives, strategies, and POAMs within the goal. The Goal Tender recommends Objective Managers for approval by the DA&M Small Group. Goal Tenders and Objective Managers present progress updates and reports on a scheduled basis at DA&M senior leadership meetings.

Objective Managers are those individuals who have been identified by the Goal Tender, endorsed by the DA&M Small Group, and approved by the DA&M to:

- Oversee the objective team's work, managing to tasks, milestones, and target dates;
- Serve as the Goal Tender's representative, communicate intent, and integrate overall efforts;
- Coordinate team meetings with members and supporting elements;
- Provide status reports to Goal Tender;
- Update the strategic plan tracking system; and
- Present progress reports on a scheduled basis to DA&M senior leadership.

#### **Meet Our Goal Tenders**



**Bill Brazis** 

Director Washington Headquarters Services (WHS) and Deputy, DA&M



**Steven Calvery** 

Director Pentagon Force Protection Agency (PFPA)



**Regina Meiners** 

Director for Organizational and Management Planning



**Don Perkal** 

General Counsel WHS and PFPA

### GOAL 1

#### **Customer Focus**

DA&M delivers integrated support and services that are valued by customers and reflect best practices

1.1

Jointly identify DA&M customers' requirements and expectations

1.2

Promote a customercentric culture

**1.3** 

Continuously improve the customer experience

## GOAL 2

#### **Operations Focus**

DA&M operations are integrated, efficient, and agile

2.1

Streamline, standardize, and improve key business processes

2.2

Reduce operating and sustainment costs and resource consumption, while assuring mission critical resources remain available

2.3

Increase collaboration and integration of services across DA&M, DoD, and interagency partners

### GOAL 3

#### Measurement, Analysis, and Knowledge Management

DA&M systematically measures and analyzes performance to inform decisionmaking, promote efficiency, and enable transparency to all

3.1

Implement a corporate-level performance measurement capability

3.2

Provide accessible and comprehensive performance information

**3.3** 

Maximize utilization of resources to meet authorized responsibilities and functions

## **GOAL 4**

#### **Workforce Focus**

DA&M attracts and retains a highlyskilled, versatile, and motivated workforce that reflects diversity and is prepared to meet 21st Century challenges

4.1

DA&M organizations will be among or comparable to the top five of "Best Places to Work" in DoD

4.2

DA&M achieves an open and collaborative workforce environment

4.3

Train, educate, and mentor the workforce to foster a performanceoriented culture

### **Goals, Objectives, Strategies, and POAMs for 2012**

Category: Cu	stomer Focus	Goal Tender:	Objective	Manager
	M delivers integrated support and services that are valued by reflect best practices.	Bill Brazis	Objective Manage	
Objective: 1.1	Jointly identify DA&M customers' requirements and expectations.	Director, Washington Headquarters Services/ Deputy, DA&M	Ron Be	chtold
Target: 1.1	All customers' current requirements are confirmed by September 30	, 2012; reviewed annually.		
Measure: 1.1	DA&M components with complete customer profile and requirement	nts list.		
	\$ \$			
Strategy: 1.1	We will identify and prioritize DA&M core services, identify nonce noncore services. We will identify the DA&M current and potentia of the customer by developing and implementing a customer collect customers, their requirements, and their expectations. With our cust requirements and expectations for DA&M core services resulting in cross-functional team will develop and pilot a reporting mechanism these processes and reporting requirements. These efforts will result processes so that increased and shared customer knowledge become 1. Identify core and noncore services.  2. Prioritize list of core services.  3. Identify the customers; update current listing.  4. Identify, assess, and prioritize customer requirements and expectations.  5. Communicate openly across service lines.  6. Understand resources to fulfill requirements and expectations.  7. Shape customer expectations based upon resources and cost.	DA&M customers of our service ion methodology which will incre omers, we will identify, negotiate, a profile for each customer and cre and process and educate the work in full integration of reporting int s a standard practice.	s. We will obtain ase the knowled and prioritize the ustomer engager force and custor	n the voice ge of our neir nent. A ner base on
	Develop a reporting process.		Start Date	End Da
	Identify core and noncore services based on DA&M, WHS, and	PFPA authorized	Start Date	End Dat
POAM: 1.1.1	responsibilities and functions in the DoD Chartering Directives.		2/1/2012*	2/29/2012
Α.	Develop single, proposed list of corporate criteria from which to ide	ntify core services.		
В.	Obtain DA&M senior leadership approval of corporate criteria to id	entify core services.		
C.	Identify core and noncore services based upon corporate criteria.	10.		
D.	Obtain DA&M senior leadership approval of core and noncore servi	ices.		
E.	Vet proposed DA&M core services with customers and stakeholder	š.		
F.	For noncore services, make recommendations to DA&M senior lead disposition.	lership for appropriate		17
		/End dates dependent on Goal 1	and Goal 3 Co	llaboratio
POAM: 1.1.2	Prioritize core services.		3/1/12	3/31/12
A.	Develop prioritized list of services with input from DA&M, PFPA,	and WHS senior leadership.		-
B.	Obtain approval of prioritized list of services from DA&M senior le	adership.		
C.	Solicit customer feedback on core services (e.g., importance, value,	and performance).		
D.	Prioritize core services.			1

I honestly believe that the best way to get things done is to use all the brainpower that's out there, to tap the knowledge and enthusiasm of the people who are closer to the customer than we are and let them show us better ways to serve—to serve them and to help them serve the customer.

William Ferguson CEO, NYNEX

POAM: 1.1.3	Identify DA&M customers by soliciting input of current and potential future customers.	3/1/12	9/30/12
Α.	Validate current customer listing by service area by updating requirements.	3/1/12	4/30/12
B.	Continuously identify new customers by service area.	3/1/12	9/30/12
C.	Eliminate redundancies/consolidate areas of commonality by customers and high level service areas.	5/3/12	9/30/12
D.	Build composite list and validate with customers.	7/1/12	9/30/12
POAM: 1.1.4	Identify customer requirements and expectations.	1/1/12	9/30/12
Α.	Create cross-functional team.	1/1/12	1/31/12
В.	Design an integrated structured collection methodology.	2/1/12	5/1/12
C.	Update cross-functional team to pilot methodology.	5/1/12	5/15/12
D.	Update methodology based upon results of pilot.	5/16/12	6/1/12
E.	Solicit from customers their requirements and expectations.	6/1/12	9/1/12
F.	Assess ability to meet customer expectations and identify key processes and, as appropriate, identify alternate service providers or solutions.	3/1/12	9/30/12
G.	Communicate resource limitations and priorities to customers. Negotiate and prioritize expectations jointly with the customers based on process requirements, resources, and cost. Repeat throughout the year as appropriate.  (In collaboration with Goal 3, POAM 3.2.2 B, C, and D — Resource Profile and Leadership and Governance — Communications)	6/1/12	9/30/12
Н.	Prioritize requirements jointly with customers based on process requirements and available resources.	6/1/12	9/30/12
I.	Develop a customer profile template and reporting process (e.g. customer subsets, segmentation). (In collaboration with Goal 3, POAM 3.1.1 C)	6/1/12	9/30/12
J.	Validate that dependencies can be met across DA&M community. (In collaboration with Goal 2, Objective 2.1 and Objective 2.2)	6/1/12	9/30/12
K.	Validate baseline performance levels. (In collaboration with Goal 2, Objective 2.1, Objective 2.2; Goal 3, POAM 3.1.2)	6/1/12	9/30/12
L.	Ask customers if services are meeting expectations and adjust as necessary.	6/1/12	9/30/12
М.	Assign responsibility to maintain customer profiles.	9/1/12	9/30/12
DO 134 115			0/20//2
POAM: 1.1.5	Develop reporting process for customer collection methodology.	1/1/12	9/30/12
A.	Create cross-functional team.	1/1/12	1/31/12
В.	Determine effective reporting mechanisms by soliciting workforce and customer comments. (In collaboration with Goal 3, POAM 3.1.1 C, and Leadership and Governance)	1/1/12	1/31/12
C.	Determine infrastructure for tracking and reporting. (In collaboration with Goal 3, POAM 3.1.1 C)	2/1/12	4/15/12
D.	Determine frequency of reporting. (In collaboration with Goal 3, POAM 3.1.1 C)	2/1/12	2/29/12
E.	Pilot reporting process. (In collaboration with Goal 3, POAM 3.1.1 C)	4/1/12	5/1/12
F.	Update reporting process. (In collaboration with Goal 3, POAM 3.1.1 C)	6/1/12	9/30/12
G.	Evaluate reporting mechanisms/results and adjust as appropriate. (In collaboration with Goal 3, POAM 3.1.1 C)	6/1/12	9/30/12
Н.	Educate workforce and customer base on reporting requirements. (In collaboration with Goal 3, Objective 3.1 Leadership and Governance)	5/30/12	9/30/12
I.	Assess whether customers and employees understand and use the reports. (In collaboration with Goal 3, POAM 3.1.1 C and Leadership and Governance)	7/1/12	9/30/12
J.	Integrate reporting into the day-to-day business process. (In collaboration with Goal 3, POAM 3.1.3)	6/1/12	9/30/12
POAM: 1.1.6	Develop an integrated training program for customer engagement. (In collaboration with Leadership and Governance)	5/1/12	3/31/13
A.	Create cross-functional team.	5/1/12	5/31/12
	Identify learning objectives and delivery mechanisms.	6/1/12	6/15/12
В.		6/15/12	9/15/12
B. C.	Create training materials.	6/15/12	2012011
900		9/15/12	9/30/12
C.	Create training materials.  Pilot training.  Evaluate training pilot and update.	C10 40000000	1,200,100,000,000

Category: Cu	stomer Focus	Cont.Tour.down	Objective Manager:
	M delivers integrated support and services that are valued by reflect best practices.	Goal Tender: Bill Brazis	Alton Cheaves
Objective: 1.2	Promote a customer-centric culture.	Director, Washington Headquarters Services/ Deputy, DA&M	
Target: 1.2a	Establish corporate customer service professional standards by Sep	tember 30, 2012.	
Measure: 1.2a	Customer service professional standards are in place and reflected in	n 100% of employee performance	plans.
Target: 1.2b	Implement communications strategy by September 30, 2012.		
Measure: 1.2b	Communications strategy deployed.		
Target: 1.2c	Implement customer-centric training program by March 31, 2013.		
Measure: 1.2c	100% of employees trained.		
Target: 1.2d	Continue trend increase of customer and workforce awareness and September 30, 2012; review annually.	utilization of communications char	nels by
Measure: 1.2d	Volume and content of engagement activities.		

We will institutionalize a DA&M customer-centric service culture by identifying, documenting, communicating, educating, and evaluating critical customer-centric service culture elements and standards specific to ODA&M elements and operational activities.

- 1. Establish corporate customer-centric service standards.
- 2. Communicate organizational capabilities.
- 3. Develop and implement training programs.
- Strategy: 1.2 4. Implement feedback mechanisms to evaluate effectiveness.
  - 5. Streamline the request interaction process (e.g., central points of contact).
  - 6. Provide multiple options for customer interaction.
  - 7. Retool/evaluate systems based upon feedback.
  - 8. Build awareness of our service programs.
  - 9. Assess whether employees understand and employ appropriate behaviors (4/1/13 9/30/13).

		Start Date	End Date
POAM: 1.2.1	Establish corporate customer-centric service culture.	1/15/12	9/30/12
A.	Identify the essential elements of customer-centric culture.	1/15/12	2/15/12
В.	Determine if we have the in-house capability to build the essential elements document.	1/15/12	2/1/12
C.	Develop a document that describes expected behaviors for all customer interactions.	2/1/12	3/1/12
D.	Communicate new customer centric service standards with customers and workforce. (In collaboration with Leadership and Governance)	3/1/12	4/1/12
E.	Evaluate and modify behaviors based on workforce and customer feedback. (In collaboration with Leadership and Governance–Survey and Communications)	4/1/12	9/30/12

POAM: 1.2.2	Develop an integrated training program for the customer-centric culture. (In collaboration with Leadership and Governance)	5/1/12	3/31/13
A.	Create cross-functional team.	5/1/12	5/31/12
B.	Identify learning objectives and delivery mechanisms.	6/1/12	6/15/12
C.	Create training materials.	6/15/12	9/15/12
D.	Pilot training.	9/15/12	9/30/12
E.	Evaluate training pilot and update.	9/30/12	10/31/12
F.	Conduct training.	10/31/12	3/31/13
POAM: 1.2.3	Implement feedback mechanisms to evaluate effectiveness of customer-centric standards. (In collaboration with Leadership and Governance)	4/1/12	9/30/12
A.	Develop communications strategy to include awareness of services/programs.	4/1/12	5/1/12
B.	Identify delivery channels.	4/1/12	5/1/12
C.	Solicit customer feedback through various channels.	5/1/12	9/30/12
D.	Evaluate and adjust based on 360 feedback.	6/1/12	9/30/12

The goal as a company is to have customer service that is not just the best, but legendary.



Sam Walton FOUNDER, WALMART

150 34	stomer Focus	Goal Tender:	Objective Manager	
	M delivers integrated support and services that are valued by reflect best practices.	Bill Brazis	Michael Reheuser	
Objective: 1.3	Continuously improve the customer experience.	Director, Washington Headquarters Services/ Deputy, DA&M		
Target: 1.3a	Implement a reliable and relevant assessment system by September	30, 2012.	<u> </u>	
Measure: 1.3a	Assessment system in use.			
Target: 1.3b	% increase in customer satisfaction from baseline by September 30, 20 Increasing annual improvement will be demonstrated.			
Measure: 1.3b	Customer surveys and other feedback methods.			
Target: 1.3c	DA&M service delivery/lines will meet or exceed best practice ben	chmarks by September 30, 2015.		
Measure: 1.3c	DA&M performance levels, benchmark performance levels.			
Strategy: 1.3	and pilot service improvements prior to implementing a full service  1. Develop baselines across service lines.  2. Align services to customer needs, requirements, and expectation  3. Implement best practices benchmark process.  4. Gather, monitor, and share best practices (e.g., internal and exte  5. Pilot innovative service processes prior to delivery.  6. Develop and implement assessment system.  7. Share the assessment results with employees and customers.  8. Evaluate the effectiveness of services.	ıs.		
	9. Analyze the data.  10. Develop action plans for improvement areas.  11. Develop a roll-out strategy.  12. Empower individual employees for decision making.			

		Start Date	End Date
POAM: 1.3.1	Develop baselines across service lines.	6/1/12	9/30/12
A.	Solicit customer views of baseline expectations. (In collaboration with Goal 1, Objective 1.1, Goal 2, Objective 2.1, and Leadership and Governance—Surveys and Communications)	6/1/12	7/1/12
В.	Align services to customer needs, requirements, and expectations consistent with resource limitations.  (In collaboration with Goal 1, Objective 1.1 and Goal 2, Objective 2.1 and Objective 2.2)	7/1/12	9/30/12
POAM: 1.3.2	Implement customer service delivery best practices.	7/1/12	12/31/12
A.	Gather, monitor, and share best practices.	7/1/12	9/1/12
B.	Pilot innovative service processes prior to delivery. (In collaboration with Goal 1, Objective 1.1, Goal 2, Objective 2.1)	9/1/12	12/31/12
POAM: 1.3.3	Implement a reliable and relevant assessment system to evaluate service effectiveness. (In collaboration with Leadership and Governance—Communications and Survey)	9/1/12	12/31/12
Α.	Identify and implement an assessment capability to track all customer service fulfillment (e.g. timeliness, quality, and affordability).	9/1/12	11/1/12
В.	Establish communications methods to evaluate services.	9/1/12	10/1/12
C.	Compare current services, as assessed, to best practices standards to establish customer satisfaction measures. Repeat throughout the year as appropriate.	9/1/12	11/1/12
D.	Evaluate assessment system to ensure it is relevant.	11/1/12	12/31/12
POAM: 1.3.4	Develop action plans for customer service delivery improvement areas.	1/1/12	12/31/12
A.	Identify a continuous process improvement methodology. (In collaboration with Goal 2, Objective 2.1 which is the lead)	1/1/12	2/29/12
В.	Identify key processes. (In collaboration with Goal 2, Objective 2.1 which is the lead)	3/1/12	5/1/12
C.	Assess key processes using improvement methodology—at a minimum annually. (In collaboration with Goal 2, Objective 2.1 which is the lead)	7/15/12	11/1/12
D.	Share the assessment results with employees and customers. (In collaboration with Leadership and Governance)	11/1/12	12/31/12
E.	Empower individual employees for decision making.	6/30/12	12/31/12
F.	Measure change in customer satisfaction. Repeat throughout the year as appropriate. (In collaboration with Leadership and Governance)	7/15/12	12/31/12
G.	Re-allocate resources, as appropriate.	7/31/12	12/31/12
H.	Incorporate customer comments in future projects. Repeat throughout the year as appropriate.	9/30/12	12/31/12

Empowerment is the attitude that my actions are my own choices and the organization I am a part of is in many ways my own creation.



Peter Block AUTHOR "THE EMPOWERED MANAGER"

Category: Op	erations Focus	Goal Tender:	Objective Manager:
Goal 2: DA&!	M operations are integrated, efficient, and agile.		
Objective: 2.1	Streamline, standardize, and improve key business processes.	Steven Calvery Director, Pentagon Force Protection Agency	Michael Yeksigian Brian McGill
Target: 2.1a	100% of key processes identified and baseline metrics collected and a	approved by September 30, 20	12.
Measure: 2.1a	% of key processes identified and baseline metrics collected for ea	ach.	
Target: 2.1b	Adopt a DA&M business corporate framework by September 30, 201% of DA&M key processes aligned annually.	2.	
Measure: 2.1b	Processes aligned with DA&M business corporate framework; metric	s collected and reported.	
Target: 2.1c	% of costs reduced, cycle-time reduced, and productivity increase continued through 2017.	d, or satisfaction increased fro	m 2012 baselines, and
Measure: 2.1c	Resources saved, customer satisfaction survey, and Service Level Sta	ndard (SLS).	
Target: 2.1d	Identify an authoritative source for all key DA&M SLS by September	r 30, 2013; update annually.	
Measure: 2.1d	All services are registered in the SLS repository.		
Strategy: 2.1	We will identify, measure, benchmark, and improve key business pro based on gap analysis. We will implement a common DA&M busines performance improvement, process improvement, benchmarking, col We will position DA&M to meet performance levels defined in the b are push rather than pull (i.e., self-healing, self-service, and self-respondent processes in core competencies.  a. Identify and understand core competencies. b. Determine which work systems are internal. (e.g., key processes in core competency areas) or external (that c. Identify key business processes requirements and how these rele d. Review and analyze business processes to define gaps, synergie e. Identify cost of services in meeting requirements and expectation 2. Develop plan to improve competencies. a. Implement benchmarking methodology. b. Benchmark selected key processes. c. Prioritize DA&M key processes for improvement.  3. Implement continuous process improvement strategies to identify. b. Improve selected prioritized key processes using approved proce. Develop a business corporate framework and align key DA&M.  4. Measure and Communicate Results. a. Report process improvements according to governance structure b. Develop methodology for collecting and sharing improvements c. Provide services that are push rather than pull (i.e., self-healing, d. Identify an authoritative source for all key DA&M SLS.	ss corporate framework and melecting and sharing information usiness corporate framework. Onsive).  is, better done by someone else te to core competencies. s, and eliminate redundancy. ns.  fy and prioritize efficiencies. ess improvement approach, business processes. e. across DA&M.	ethodologies for organizationa n and data, and governance. We will provide services that

		Start Date	End Date
POAM: 2.1.1	Baseline current key processes and measures.	1/1/12	9/30/12
A.	Define the term "DA&M Key Process."	1/1/12	1/31/12
В.	Agencies identify and provide current key processes and associated baseline measures/metrics per the definition.	1/15/12	6/30/12
C.	Map key processes to customer services.	6/15/12	9/30/12
POAM: 2.1.2	Identify areas for improvement in current DA&M key processes (Gap Analysis).	1/1/12	12/31/12
A.	Develop a DA&M Business Corporate Framework based on industry best cost, cycle-time, productivity, and satisfaction levels.	1/15/12	6/30/12
B.	Identify a continuous process improvement methodology.	1/1/12	2/29/12
C.	Compare DA&M key processes to framework; identify gaps and redundancies.	3/1/12	9/30/12
D.	Identify key processes. (As lead in collaboration with Goal I, POAM 1. 3.4)	3/1/12	5/1/12
E.	Assess key processes using improvement methodology—at a minimum annually.	7/15/12	11/1/12
F.	Identify and pilot improvement project.	9/30/12	12/31/12
POAM: 2.1.3	Position DA&M to meet the performance levels defined in the business corporate framework.	6/1/12	12/31/12
A.	Reevaluate SLS/SLAs using the business corporate framework.	6/1/12	8/31/12
В.	Define desired end-state for SLSs, SLAs, and key business processes.	6/1/12	8/31/12
C.	Develop an approach for all DA&M key business processes to meet the criteria expressed in the business corporate framework over FY2013-2017.	8/1/12	10/31/12
D.	Determine and document % of key business processes to be aligned to the framework annually.	11/1/12	12/31/12
E.	Integrate reporting into the day-to-day business process.	6/1/12	9/30/12

There is nothing more difficult . . . than to take the lead in the introduction of a new order of things.



Niccolo Machiavelli ITALIAN PHILOSOPHER AND WRITER

Category: Op	perations Focus Goal Tender:	Objective	Manager:
Goal 2: DA&	M operations are integrated, efficient, and agile.		
Objective: 2.2	Increase collaboration and integration of services across DA&M, DoD, and interagency partners.  Steven Calvery Director, Pentagon Forc	Michael e Brian	Yeksigian McGill
Target: 2.2a	Implement service integration framework by June 30, 2012; review annually.		
Measure: 2.2a	Service integration framework approved.		
Target: 2.2b	Identify services to integrate across DA&M by July 31, 2012.		
Measure: 2.2b	List of services to integrate.		
Target: 2.2c	Conduct a Corporate Gap Analysis by September 30, 2012.		
Measure: 2.2c	Corporate Gap Analysis.		
Target: 2.2d	Prioritize services to integrate by December 31, 2012.		
Measure: 2.2d	List of prioritized services.		
Target: 2.2e	Integrate selected services according to published schedule.		
Measure: 2.2e	Services integrated.		
Target: 2.2f	Evaluate and/or refine integrated services annually.		
Measure: 2.2f	Services evaluated and/or refined.		
	services.		
Strategy: 2.2	1. Establish a service integration framework. a. Develop management structure. b. Develop working groups to promote information sharing, improvement ideas, and innov 2. Identify services to integrate across DA&M. 3. Develop a Corporate Gap Analysis. a. Prioritize services to integrate. b. Establish schedule for integration of all prioritized services.  4. Integrate prioritized services according to schedule.	ation.	
Strategy: 2.2	Establish a service integration framework.     a. Develop management structure.     b. Develop working groups to promote information sharing, improvement ideas, and innov     Identify services to integrate across DA&M.     Develop a Corporate Gap Analysis.     a. Prioritize services to integrate.     b. Establish schedule for integration of all prioritized services.		Fnd Da
	1. Establish a service integration framework. a. Develop management structure. b. Develop working groups to promote information sharing, improvement ideas, and innov 2. Identify services to integrate across DA&M.  3. Develop a Corporate Gap Analysis. a. Prioritize services to integrate. b. Establish schedule for integration of all prioritized services.  4. Integrate prioritized services according to schedule. 5. Evaluate and/or refine services annually.	Start Date	
Strategy: 2.2 POAM: 2.2.1	1. Establish a service integration framework.  a. Develop management structure.  b. Develop working groups to promote information sharing, improvement ideas, and innov  2. Identify services to integrate across DA&M.  3. Develop a Corporate Gap Analysis.  a. Prioritize services to integrate.  b. Establish schedule for integration of all prioritized services.  4. Integrate prioritized services according to schedule.  5. Evaluate and/or refine services annually.  Establish a service integration framework.		7/31/12
POAM: 2.2.1	1. Establish a service integration framework.  a. Develop management structure.  b. Develop working groups to promote information sharing, improvement ideas, and innov  2. Identify services to integrate across DA&M.  3. Develop a Corporate Gap Analysis.  a. Prioritize services to integrate.  b. Establish schedule for integration of all prioritized services.  4. Integrate prioritized services according to schedule.  5. Evaluate and/or refine services annually.  Establish a service integration framework.  Develop a management structure.	Start Date 1/1/12 1/1/12	7/31/12 2/15/12
POAM: 2.2.1 A.	1. Establish a service integration framework.  a. Develop management structure.  b. Develop working groups to promote information sharing, improvement ideas, and innov  2. Identify services to integrate across DA&M.  3. Develop a Corporate Gap Analysis.  a. Prioritize services to integrate.  b. Establish schedule for integration of all prioritized services.  4. Integrate prioritized services according to schedule.  5. Evaluate and/or refine services annually.  Establish a service integration framework.	Start Date 1/1/12 1/1/12 2/15/12	7/31/12 2/15/12 4/15/12
POAM: 2.2.1 A. B.	1. Establish a service integration framework. a. Develop management structure. b. Develop working groups to promote information sharing, improvement ideas, and innov 2. Identify services to integrate across DA&M.  3. Develop a Corporate Gap Analysis. a. Prioritize services to integrate. b. Establish schedule for integration of all prioritized services.  4. Integrate prioritized services according to schedule. 5. Evaluate and/or refine services annually.  Establish a service integration framework.  Develop a management structure.  Develop working groups to promote information sharing, improvement ideas, and innovation Identify framework that integrates business processes, information processes, and application	Start Date 1/1/12 1/1/12 2/15/12	7/31/12 2/15/12 4/15/12 5/31/12
POAM: 2.2.1 A. B.	1. Establish a service integration framework. a. Develop management structure. b. Develop working groups to promote information sharing, improvement ideas, and innov 2. Identify services to integrate across DA&M. 3. Develop a Corporate Gap Analysis. a. Prioritize services to integrate. b. Establish schedule for integration of all prioritized services. 4. Integrate prioritized services according to schedule. 5. Evaluate and/or refine services annually.  Establish a service integration framework.  Develop a management structure.  Develop working groups to promote information sharing, improvement ideas, and innovation Identify framework that integrates business processes, information processes, and application processes.	Start Date 1/1/12 1/1/12 1/1/12 2/15/12 8 4/15/12	7/31/12 2/15/12 4/15/12 5/31/12 6/30/12
POAM: 2.2.1 A. B. C. D.	1. Establish a service integration framework. a. Develop management structure. b. Develop working groups to promote information sharing, improvement ideas, and innov 2. Identify services to integrate across DA&M. 3. Develop a Corporate Gap Analysis. a. Prioritize services to integrate. b. Establish schedule for integration of all prioritized services. 4. Integrate prioritized services according to schedule. 5. Evaluate and/or refine services annually.  Establish a service integration framework.  Develop a management structure.  Develop working groups to promote information sharing, improvement ideas, and innovation identify framework that integrates business processes, information processes, and application processes.  Coordinate approval of service integration framework.  Identify services to integrate across DA&M.	Start Date 1/1/12 1/1/12 2/15/12 8 4/15/12 6/1/12 6/1/12	7/31/12 2/15/12 4/15/12 5/31/12 6/30/12 7/31/12
POAM: 2.2.1 A. B. C.	1. Establish a service integration framework. a. Develop management structure. b. Develop working groups to promote information sharing, improvement ideas, and innov 2. Identify services to integrate across DA&M. 3. Develop a Corporate Gap Analysis. a. Prioritize services to integrate. b. Establish schedule for integration of all prioritized services. 4. Integrate prioritized services according to schedule. 5. Evaluate and/or refine services annually.  Establish a service integration framework.  Develop a management structure.  Develop working groups to promote information sharing, improvement ideas, and innovation Identify framework that integrates business processes, information processes, and application processes.  Coordinate approval of service integration framework.  Identify services to integrate across DA&M.	Start Date 1/1/12 1/1/12 1/1/12 2/15/12 8 4/15/12 6/1/12 7/1/12	7/31/12 2/15/12 4/15/12 5/31/12 6/30/12 7/31/12
POAM: 2.2.1 A. B. C. D. E. POAM: 2.2.2 A.	1. Establish a service integration framework. a. Develop management structure. b. Develop working groups to promote information sharing, improvement ideas, and innov 2. Identify services to integrate across DA&M. 3. Develop a Corporate Gap Analysis. a. Prioritize services to integrate. b. Establish schedule for integration of all prioritized services. 4. Integrate prioritized services according to schedule. 5. Evaluate and/or refine services annually.  Establish a service integration framework.  Develop a management structure.  Develop working groups to promote information sharing, improvement ideas, and innovation Identify framework that integrates business processes, information processes, and application processes.  Coordinate approval of service integration framework.  Identify services to integrate across DA&M.  Conduct a Corporate Gap Analysis.  Assess work systems for integration, outsourcing, reduction, or elimination.	Start Date 1/1/12 1/1/12 1/1/12 1/1/12 1/1/12 1/1/12 1/1/12 1/1/12 1/1/12 1/1/12	7/31/12 2/15/12 4/15/12 5/31/12 6/30/12 7/31/12 12/31/1:
POAM: 2.2.1 A. B. C. D. E. POAM: 2.2.2 A. B.	1. Establish a service integration framework. a. Develop management structure. b. Develop working groups to promote information sharing, improvement ideas, and innov 2. Identify services to integrate across DA&M. 3. Develop a Corporate Gap Analysis. a. Prioritize services to integrate. b. Establish schedule for integration of all prioritized services. 4. Integrate prioritized services according to schedule. 5. Evaluate and/or refine services annually.  Establish a service integration framework.  Develop a management structure.  Develop working groups to promote information sharing, improvement ideas, and innovation Identify framework that integrates business processes, information processes, and application processes.  Coordinate approval of service integration framework.  Identify services to integrate across DA&M.  Conduct a Corporate Gap Analysis.  Assess work systems for integration, outsourcing, reduction, or elimination.  Prioritize list of services to integrate and coordinate approval.	Start Date 1/1/12 1/1/12 2/15/12 s 4/15/12 6/1/12 6/1/12 7/1/12 7/1/12	7/31/12 2/15/12 4/15/12 5/31/12 5/31/12 7/31/12 12/31/1: 8/31/12
POAM: 2.2.1 A. B. C. D. E. POAM: 2.2.2 A.	1. Establish a service integration framework. a. Develop management structure. b. Develop working groups to promote information sharing, improvement ideas, and innov 2. Identify services to integrate across DA&M. 3. Develop a Corporate Gap Analysis. a. Prioritize services to integrate. b. Establish schedule for integration of all prioritized services. 4. Integrate prioritized services according to schedule. 5. Evaluate and/or refine services annually.  Establish a service integration framework.  Develop a management structure.  Develop working groups to promote information sharing, improvement ideas, and innovation Identify framework that integrates business processes, information processes, and application processes.  Coordinate approval of service integration framework.  Identify services to integrate across DA&M.  Conduct a Corporate Gap Analysis.  Assess work systems for integration, outsourcing, reduction, or elimination.	Start Date 1/1/12 1/1/12 1/1/12 1/1/12 1/1/12 1/1/12 1/1/12 1/1/12 1/1/12 1/1/12	7/31/12 2/15/12 4/15/12 5/31/12 5/31/12 7/31/12 12/31/1: 8/31/12
POAM: 2.2.1 A. B. C. D. E. POAM: 2.2.2 A. B.	1. Establish a service integration framework. a. Develop management structure. b. Develop working groups to promote information sharing, improvement ideas, and innov 2. Identify services to integrate across DA&M. 3. Develop a Corporate Gap Analysis. a. Prioritize services to integrate. b. Establish schedule for integration of all prioritized services. 4. Integrate prioritized services according to schedule. 5. Evaluate and/or refine services annually.  Establish a service integration framework.  Develop a management structure.  Develop working groups to promote information sharing, improvement ideas, and innovation Identify framework that integrates business processes, information processes, and application processes.  Coordinate approval of service integration framework.  Identify services to integrate across DA&M.  Conduct a Corporate Gap Analysis.  Assess work systems for integration, outsourcing, reduction, or elimination.  Prioritize list of services to integrate and coordinate approval.	Start Date 1/1/12 1/1/12 2/15/12 s 4/15/12 6/1/12 6/1/12 7/1/12 7/1/12	End Dat 7/31/12 2/15/12 4/15/12 5/31/12 6/30/12 7/31/12 12/31/12 8/31/12 12/31/12
POAM: 2.2.1 A. B. C. D. E. POAM: 2.2.2 A. B. C.	1. Establish a service integration framework. a. Develop management structure. b. Develop working groups to promote information sharing, improvement ideas, and innov 2. Identify services to integrate across DA&M. 3. Develop a Corporate Gap Analysis. a. Prioritize services to integrate. b. Establish schedule for integration of all prioritized services. 4. Integrate prioritized services according to schedule. 5. Evaluate and/or refine services annually.  Establish a service integration framework.  Develop a management structure.  Develop working groups to promote information sharing, improvement ideas, and innovation Identify framework that integrates business processes, information processes, and application processes.  Coordinate approval of service integration framework.  Identify services to integrate across DA&M.  Conduct a Corporate Gap Analysis.  Assess work systems for integration, outsourcing, reduction, or elimination.  Prioritize list of services to integrate and coordinate approval.  Establish schedule for integration of all prioritized services.	Start Date 1/1/12 1/1/12 1/1/12 2/15/12 8 4/15/12 6/1/12 7/1/12 7/1/12 9/1/12	7/31/12 2/15/12 4/15/12 4/15/12 5/31/12 5/31/12 6/30/12 7/31/12 12/31/1: 8/31/12

You are what you repeatedly do. Excellence is not an event-it is a habit.



Aristotle GREEK PHILOSOPHER

Category: Op	perations Focus	Goal Tender:	Objective	Manager:	
Goal 2: DA&	M operations are integrated, efficient, and agile.	Steven Calvery			
Objective: 2.3	Reduce operating and sustainment costs and resource consumption while assuring mission critical resources remain available.	Director, Pentagon Force Protection Agency		Yeksigian McGill	
Target: 2.3a	% improvement in annual reductions of emissions and resource cobaselines; Incremental improvement annually.	onsumption by September 30, 2	2016, based on de	efined	
Measure: 2.3a	Total resource consumption, Presidential and DoD Sustainability Mea	sures.			
Target: 2.3b	Baseline operating costs by 2012;				
Measure: 2.3b	10% improved efficiency annually.  Operating costs identified by line of business.				
Measure: 2.30	Operating costs identified by fine of business.				
Strategy: 2.3	total costs, identify mission critical resource requirements to meet sus practices, establish dashboards to measure costs and improvements, as operational activities to address opportunities for improvement. We we strategies to enable and empower DA&M employees in the reduction 1. Establish baseline operating and sustainment costs and resource costs. Benchmark best practices.  3. Develop and implement a sustainability communications and educated. Identify mission critical resources and ensure reliability and available 5. Develop and implement dashboard for operational and overhead costs.	nd establish action plans for O ill develop and implement cor of operation costs and resource assumption cost. tional strategy.	DA&M elements nmunications and	and	
	Develop component action plans.				
POAM: 2.3.1	6. Develop component action plans.  Baseline DA&M operating costs.		Start Date		
POAM: 2.3.1 A.		le)		-	
	Baseline DA&M operating costs.  Define operating costs against organization's total costs.	le)		-	
Α.	Baseline DA&M operating costs.  Define operating costs against organization's total costs. (In collaboration with Goal 3, POAM 3.2.2 B and C—Resource Profit Benchmark DA&M operating costs with industry best practices.  Identify mission critical functions and associated operational requiren for noncore services.			-	
A. B.	Baseline DA&M operating costs.  Define operating costs against organization's total costs. (In collaboration with Goal 3, POAM 3.2.2 B and C—Resource Profil  Benchmark DA&M operating costs with industry best practices.  Identify mission critical functions and associated operational requirem			End Date 9/30/12*	
A. B. C.	Baseline DA&M operating costs.  Define operating costs against organization's total costs. (In collaboration with Goal 3, POAM 3.2.2 B and C—Resource Profit Benchmark DA&M operating costs with industry best practices. Identify mission critical functions and associated operational requiren for noncore services. (In collaboration with Goal 1, POAM 1.1.1 E)			-	
B. C. D.	Baseline DA&M operating costs.  Define operating costs against organization's total costs. (In collaboration with Goal 3, POAM 3.2.2 B and C—Resource Profit Benchmark DA&M operating costs with industry best practices. Identify mission critical functions and associated operational requirer for noncore services. (In collaboration with Goal 1, POAM 1.1.1 E) Identify and rank order opportunities for improvement.  Select areas for improvement; obtain senior management approval. Establish and implement action plans to address selected areas for improved pa dashboard for operational and overhead costs.	nents; identify cost savings		-	
A. B. C. D. E.	Baseline DA&M operating costs.  Define operating costs against organization's total costs. (In collaboration with Goal 3, POAM 3.2.2 B and C—Resource Profit Benchmark DA&M operating costs with industry best practices. Identify mission critical functions and associated operational requiren for noncore services. (In collaboration with Goal 1, POAM 1.1.1 E)  Identify and rank order opportunities for improvement.  Select areas for improvement; obtain senior management approval.  Establish and implement action plans to address selected areas for impovened adashboard for operational and overhead costs. (In collaboration with Goal 3)  Develop a corporate communications and educational strategy. (In collaboration with Leadership and Governance)	nents; identify cost savings	1/1/12*	9/30/12*	
A. B. C. D. E. F. G.	Baseline DA&M operating costs.  Define operating costs against organization's total costs. (In collaboration with Goal 3, POAM 3.2.2 B and C—Resource Profit Benchmark DA&M operating costs with industry best practices.  Identify mission critical functions and associated operational requiren for noncore services.  (In collaboration with Goal 1, POAM 1.1.1 E)  Identify and rank order opportunities for improvement.  Select areas for improvement; obtain senior management approval.  Establish and implement action plans to address selected areas for impoveneous dashboard for operational and overhead costs. (In collaboration with Goal 3)  Develop a dashboard for operational and overhead costs. (In collaboration with Goal 3)	nents; identify cost savings provement.  End dates dependent on Gos	1/1/12*	9/30/12*	
A. B. C. D. E. F. G.	Baseline DA&M operating costs.  Define operating costs against organization's total costs. (In collaboration with Goal 3, POAM 3.2.2 B and C—Resource Profit Benchmark DA&M operating costs with industry best practices.  Identify mission critical functions and associated operational requiren for noncore services.  (In collaboration with Goal 1, POAM 1.1.1 E)  Identify and rank order opportunities for improvement.  Select areas for improvement; obtain senior management approval.  Establish and implement action plans to address selected areas for impovened a dashboard for operational and overhead costs. (In collaboration with Goal 3)  Develop a corporate communications and educational strategy. (In collaboration with Leadership and Governance)  *Interim Start/  Develop and implement DA&M plan to reduce resource consumpled in relation to organiza	nents; identify cost savings  provement.  End dates dependent on Gostion.  tion's total consumption.	1/1/12*	9/30/12*	
A. B. C. D. E. F. G. H.	Baseline DA&M operating costs.  Define operating costs against organization's total costs. (In collaboration with Goal 3, POAM 3.2.2 B and C—Resource Profit Benchmark DA&M operating costs with industry best practices.  Identify mission critical functions and associated operational requiren for noncore services.  (In collaboration with Goal 1, POAM 1.1.1 E)  Identify and rank order opportunities for improvement.  Select areas for improvement; obtain senior management approval.  Establish and implement action plans to address selected areas for impovened padashboard for operational and overhead costs. (In collaboration with Goal 3)  Develop a corporate communications and educational strategy. (In collaboration with Leadership and Governance)  *Interim Start/  Develop and implement DA&M plan to reduce resource consumplements of resource consumption in relation to organiza (In collaboration with Goal 3, POAM 3.2.2 B and C—Resource Profit	nents; identify cost savings  provement.  End dates dependent on Gostion.  tion's total consumption.	1/1/12*	9/30/12*	
A. B. C. D. E. F. G. H.	Baseline DA&M operating costs.  Define operating costs against organization's total costs. (In collaboration with Goal 3, POAM 3.2.2 B and C—Resource Profit Benchmark DA&M operating costs with industry best practices. Identify mission critical functions and associated operational requirent for noncore services. (In collaboration with Goal 1, POAM 1.1.1 E)  Identify and rank order opportunities for improvement.  Select areas for improvement; obtain senior management approval.  Establish and implement action plans to address selected areas for improvement and implement action plans to address selected areas for improvement of costs. (In collaboration with Goal 3)  Develop a corporate communications and educational strategy. (In collaboration with Leadership and Governance)  *Interim Start/  Develop and implement DA&M plan to reduce resource consump Identify key elements of resource consumption in relation to organiza (In collaboration with Goal 3, POAM 3.2.2 B and C—Resource Profit Benchmark DA&M operating costs with industry best practices.  Identify mission critical functions and associated operational requirent for noncore services.	provement.  End dates dependent on Gostion.  tion's total consumption.	1/1/12*	9/30/12*	
A. B. C. D. E. F. G. H.	Baseline DA&M operating costs.  Define operating costs against organization's total costs. (In collaboration with Goal 3, POAM 3.2.2 B and C—Resource Profil Benchmark DA&M operating costs with industry best practices. Identify mission critical functions and associated operational requirer for noncore services. (In collaboration with Goal 1, POAM 1.1.1 E)  Identify and rank order opportunities for improvement.  Select areas for improvement; obtain senior management approval. Establish and implement action plans to address selected areas for improvement of control of the	provement.  End dates dependent on Gostion.  tion's total consumption.	1/1/12*	9/30/12*	
A. B. C. D. E. F. G. H. POAM: 2.3.2 A. B.	Baseline DA&M operating costs.  Define operating costs against organization's total costs. (In collaboration with Goal 3, POAM 3.2.2 B and C—Resource Profit Benchmark DA&M operating costs with industry best practices.  Identify mission critical functions and associated operational requirent for noncore services.  (In collaboration with Goal 1, POAM 1.1.1 E)  Identify and rank order opportunities for improvement.  Select areas for improvement; obtain senior management approval.  Establish and implement action plans to address selected areas for improvement and implement action plans to address selected areas for improvement and implement action plans to address selected areas for improvement and implement action plans to address selected areas for improvement and implement action plans to address selected areas for improvement and implement action plans to address selected areas for improvement and implement action plans to address selected areas for improvement and implement action plans to address selected areas for improvement and implement action plans to address selected areas for improvement and implement action plans to address selected areas for improvement and implement action plans to address selected areas for improvement.  *Interim Start/  Develop and implement DA&M plan to reduce resource consump Identify key elements of resource consumption in relation to organization with Goal 3, POAM 3.2.2 B and C—Resource Profit Benchmark DA&M operating costs with industry best practices.  Identify mission critical functions and associated operational requirent for noncore services.  (In collaboration with Goal 1, POAM 1.1.1 E)	provement.  End dates dependent on Gostion.  tion's total consumption.	1/1/12*	9/30/12 <sup>2</sup>	
A. B. C. D. E. F. G. H. POAM: 2.3.2 A. B. C.	Baseline DA&M operating costs.  Define operating costs against organization's total costs. (In collaboration with Goal 3, POAM 3.2.2 B and C—Resource Profit Benchmark DA&M operating costs with industry best practices. Identify mission critical functions and associated operational requirent for noncore services. (In collaboration with Goal 1, POAM 1.1.1 E)  Identify and rank order opportunities for improvement.  Select areas for improvement; obtain senior management approval.  Establish and implement action plans to address selected areas for improvement and implement action plans to address selected areas for improved a dashboard for operational and overhead costs. (In collaboration with Goal 3)  Develop a corporate communications and educational strategy. (In collaboration with Leadership and Governance)  *Interim Start/  Develop and implement DA&M plan to reduce resource consump Identify key elements of resource consumption in relation to organization collaboration with Goal 3, POAM 3.2.2 B and C—Resource Profit Benchmark DA&M operating costs with industry best practices. Identify mission critical functions and associated operational requirent for noncore services.  (In collaboration with Goal 1, POAM 1.1.1 E)  Identify and rank order opportunities for improvement.	nents; identify cost savings  provement.  End dates dependent on Goation.  tion's total consumption.  le)  nents; identify cost savings	1/1/12*	9/30/12 <sup>2</sup>	
A. B. C. D. E. F. G. H. POAM: 2.3.2 A. B. C. D. E.	Baseline DA&M operating costs.  Define operating costs against organization's total costs. (In collaboration with Goal 3, POAM 3.2.2 B and C—Resource Profit Benchmark DA&M operating costs with industry best practices. Identify mission critical functions and associated operational requirer for noncore services. (In collaboration with Goal 1, POAM 1.1.1 E)  Identify and rank order opportunities for improvement.  Select areas for improvement; obtain senior management approval.  Establish and implement action plans to address selected areas for improvement and implement action plans to address selected areas for improvement of control of the collaboration with Goal 3)  Develop a dashboard for operational and overhead costs. (In collaboration with Goal 3)  Develop a corporate communications and educational strategy. (In collaboration with Leadership and Governance)  *Interim Start/  Develop and implement DA&M plan to reduce resource consump Identify key elements of resource consumption in relation to organiza (In collaboration with Goal 3, POAM 3.2.2 B and C—Resource Profit Benchmark DA&M operating costs with industry best practices.  Identify mission critical functions and associated operational requirer for noncore services. (In collaboration with Goal 1, POAM 1.1.1 E)  Identify and rank order opportunities for improvement.  Select areas for improvement; obtain senior management approval.	nents; identify cost savings  provement.  End dates dependent on Goation.  tion's total consumption.  le)  nents; identify cost savings	1/1/12*	9/30/12 <sup>2</sup>	

Measurement is the first step that leads to control and eventually to improvement. If you can't measure something, you can't understand it. If you can't understand it, you can't control it. If you can't control it, you can't improve it.



H. James Harrington AMERICAN AUTHOR, ENGINEER, ENTREPRENEUR AND CONSULTANT IN PERFORMANCE IMPROVEMENT

Category: Measurement, Analysis, and Knowledge Management		Goal Tender:	Objective Manager:		
Goal 3: DA&M systematically measures and analyzes performance to inform decision-making, promote efficiency, and enable transparency to all.		Regina Meiners	Dan Jensen		
Objective: 3.1	Implement a corporate-level performance measurement capability.	Director for Organizational and Management Planning	Terry Miller		
Γarget: 3.1	By September 30, 2017, DA&M is meeting 100% of Federal and Depa	artmental performance manage	ment standards.	0	
Measure: 3.1	Percentage (%) of core services meeting performance management sta that meets required Federal and Departmental performance manageme		o DoD-level go	vernance and	
Strategy: 3.1	We will design a DA&M performance management framework consistent with Departmental guidance, develop measures, benchmark baselines, assign standards for authorized responsibilities and functions, and institute the DA&M performance management program.  1. Design a performance management framework consistent with Departmental guidance.  2. Develop measures, benchmark baseline, and assign standards for authorized responsibilities and functions.				
	Institute the performance management program.				
			Start Date	End Date	
POAM: 3.1.1	Design a performance management framework consistent with De	partmental guidance.	1/1/12	10/1/12	
A.	Develop a formal DA&M level performance management framework.		1/1/12	3/1/12	
В.	Identify and resource DA&M-level capability (e.g., staff, funding, governing forums, and office space) necessary to logistically support POAM 3.1.1 A (e.g., executive secretariat support, review and analysis capability, performance communications framework, supporting information technology needs, performance succession planning [e.g., experience, education, and training], DA&M information and decision memos, and DA&M-level meetings).  (As prescribed by Leadership and Governance performance communications framework)		2/17/12	7/19/12	
C.	Determine how core service performance information (e.g., program, operational, resource, and customer) will be included in daily DA&M activities and decisions. Develop infrastructure for tracking and reporting; determine frequency of reporting.  (In collaboration with Objective Managers)		3/1/12	5/1/12	
D.	Develop a performance standard development process that assimilates and manages: 1) "the customer experience," 2) regulatory standards, and 3) available resources to set measurable, realistic, and reportable performance standards. The process will be refined on an ongoing basis. (In collaboration with Objective Managers)		3/1/12	10/1/12	
POAM: 3.1.2	Develop measures, baseline/benchmark, and assign standards for	authorized core services.	1/1/12	12/31/12	
A.	Develop benchmarking methodology.	authorized core services.	3/1/12	10/31/12	
В.	Agencies will identify baseline measures and standards for each charte (In collaboration with Goal 1, Objective 1.1 and Goal 2, Objective 2.1)		1/1/12	8/31/12	
C.	For proposed core services NOT expressly authorized via DoD Directi through O&MP, seek DA&M approval to include proposed core servic standards in the DA&M performance management framework. DA&B authorized via existing DoD Charter will be identified to O&MP for in Charter update.	ces, measurements, and M approved core services not	10/1/12	10/31/12	
D.	In parallel with 3.1.2 A, and pending establishment of the capability id Group 3 or other DA&M designee will identify other Federal and Dep management standards.		3/1/12	12/31/12	
E.	Pending establishment of the capability identified in 3.1.1 C, Goal Group 3 or other DA&M designee will rationalize 3.1.2 A, B, and C into a single, proposed list of cross-cutting DA&M criteria from which to identify core services, measurements, and standards. (In collaboration with Objective Managers)		11/1/12	1/1/13	
F.	The proposed DA&M core service, measurement, and standard criteria will be successively vetted through the elements and operating activities, DA&M Small Group, Senior Administrative  Officers Forum (SAOF), and Pentagon Governance Council (PGC), approved by the DA&M, and codified in a DA&M-level "Core Service, Measurement, and Standard Criteria" document maintained by the capability specified in 3.1.1 C.			12/31/12	
G.	Identify complementary, supporting capability in order to manage specific core services, measurements and standards for DA&M elements and operating activities.		6/1/12	9/30/12	

POAM: 3.1.3	Institute the performance management program.	3/1/12	12/31/12
A.	A.  Based on the DA&M-level performance management framework created in 3.1.1 A, establish a performance management program that provides for recurring performance reviews and ongoing use of operational performance information tailored to the needs of ODA&M, ODA&M elements and operational activities as needed, which includes reporting intent, expected performance analysis content, reporting frequency, performance information, reporting mechanisms, and supporting technology. Support DA&M-level performance reviews.		12/31/12
В.	Based on 3.1.1 D, incorporate elements and operating activities performance information (e.g., program, operational, resource, and customer) in daily DA&M-level activities and decisions.	10/1/12	12/31/12
C.	Institute a performance standard development process that assimilates and manages 1) "the customer experience," 2) regulatory standards, and 3) available resources to set measurable, realistic, and reportable performance standards. The process will be refined on an ongoing basis.	10/1/12	12/31/12

Strategy equals execution. All the great ideas and visions in the world are worthless if they cannot be implemented rapidly and efficiently.



General Colin Powell
US ARMY RETIRED

Category: Measurement, Analysis, and Knowledge Management  Goal 3: DA&M systematically measures and analyzes performance to inform decision-making, promote efficiency, and enable transparency to all.		Goal Tender: Regina Meiners	Objective Manager:		
Objective: 3.2	Maximize utilization of resources to meet authorized Responsibilities and Functions.	Director for Organizational and Management Planning	Aaron Harding		
Target: 3.2a	100% of authorized responsibilities and functions are identified by Ja 100% of authorized responsibilities and functions are codified in Dol March 31, 2012. 100% of DoD Chartering Directives (DA&M, PFPA, and WHS) are	D Chartering Directives (DA&M.	50.50		
Measure: 3.2a	Percentage (%) of authorized responsibilities and functions identified.  Percentage (%) of authorized responsibilities and functions that are codified in DoD Chartering Directives (DA&M, PFPA, and				
Target: 3.2b	By September 30, 2012, and annually thereafter, identify/authorize reprogram/operational, resource, and customer information.  By September 30, 2014, 25% of authorized responsibilities and funct customer information.  By September 30, 2015, 50% of authorized responsibilities and funct customer information.  By September 30, 2016, 75% of authorized responsibilities and funct customer information.  By September 30, 2017, 100% of authorized responsibilities and funct customer information.	ions are integrated with program ions are integrated with program ions are integrated with program	/operational, resource, and /operational, resource, and /operational, resource, and		
Measure: 3.2b	Percentage (%) of authorized responsibilities and functions identified/integrated with associated program/operational, resource, and customer information.				
Target: 3.2c	By January 1, 2012, 100% strategic alignment of DA&M organizations.				
Measure: 3.2c	Percentage (%) of DA&M organizations that have established, aligned, and published their Strategic Plans, to include the DA&M performance management strategy.				
Target: 3.2d	By September 30, 2012, and annually thereafter, 100% of Individual Performance Plans (IPPs) include performance management objectives and results.				
Measure: 3.2d	Percentage (%) of DA&M, PFPA, and WHS leadership IPPs that are	aligned to the DA&M performan	nce management strategy.		
	We will prioritize Responsibilities and Eunstians, and if them in De	D Chartering Directives and into	grate them with		
Strategy: 3.2	We will prioritize Responsibilities and Functions, codify them in DoD Chartering Directives, and integrate them with program/operational, resource, and customer information. We will establish a systematic process for analysis and allocation of resources that reflects priorities and aligns performance plans with these priorities.				
	Prioritize Responsibilities and Functions and codify in DoD Chartering Directives.				
	2. Integrate with program/operational, resource, and customer information.				
	3. Establish a systematic process for analysis and allocation of resources that reflects priorities.				
	4. Align workforce performance plans with priorities.				

		Start Date	End Date
POAM: 3.2.1	Prioritize responsibilities and functions and codify appropriately in DoD Chartering Directives.	1/3/12	7/18/12
A.	Develop updated list of chartering responsibilities and functions.	1/3/12	1/23/12
B.	Receive DA&M approval on any applicable charter revisions.	1/24/11	1/31/12
C.	Provide Goal Group 1 the approved list of chartering responsibilities and functions.	2/1/12	2/1/12
D.	Submit updated Charters into the coordination process	2/1/12	2/1/12
E.	Initiate chartering coordination process.	2/2/12	7/18/12
F.	Complete chartering coordination process.	7/18/12	7/18/12
POAM: 3.2.2	Integrate core services with program/operational, resource, and customer information.	1/1/12	8/1/12
A.	Solicit customer feedback on core services from POAM 3.2.1 above (e.g., importance, value, and performance).	3/30/12	3/30/12
В.	Develop a resource profile model and format. (In collaboration with Goal 1, Objective 1.1, Goal 2, Objective 2.1 and 2.3)	4/2/12	4/27/12
C.	Direct elements and operating activities to complete resource profile for each core service.	4/27/12	4/27/12
D.	Align customer feedback measures with resource profile for each core service.	1/1/12	8/1/12
E.	Organization elements complete resource profile for each core service.	4/30/12	6/1/12
F.	Align customer feedback measures with resource profile for each core service.	6/4/12	6/29/12
POAM: 3.2.3	Establish a systematic process for analysis and allocation of resources that reflects DA&M priorities and importance, value, and performance of core services.	7/2/12	8/24/12
A.	Develop annual, systematic approach to identify value and importance of core services to support Planning, Program, Budgeting, and Execution (PPBE).	7/2/12	7/27/12
В.	Develop and initiate a process of applying resources to the highest priority, most important, and highest valued core services.	7/30/12	8/24/12
POAM: 3.2.4	Align workforce performance plans with DA&M priorities.	1/3/12	5/23/12
Α.	Task agency heads and executives to develop their performance plans, and those of their employees, according to the POAM 3.2.1 list.	1/3/12	1/3/12
В.	Incorporate DA&M priorities into agency employee performance process.	3/1/12	5/23/12

In order to exercise effective decision-making, employees need access to appropriate data and analyses concerning their work and must possess the knowledge and skills to interpret the data to make good decisions.



Dr. Mark L. Blazey AUTHOR "INSIGHTS TO PERFORMANCE EXCELLENCE 2011-2012"

Category: Mo	easurement, Analysis, and Knowledge Management	Goal Tender:	Objective l	Manager:
	M systematically measures and analyzes performance to inform ig, promote efficiency, and enable transparency to all.	Regina Meiners	Dan I	
Objective: 3.3	Provide accessible and comprehensive performance information.	Director for Organizational and Management Planning	Dan Jensen Lytwaive Hutchinso	
Target: 3.3	By September 30, 2012, the process for publishing information will be By September 30, 2013, the communications means, methods, and re By September 30, 2014, 25% of program/operational, resource, and of By September 30, 2015, 50% of program/operational, resource, and of By September 30, 2016, 75% of program/operational, resource, and of By September 30, 2017, 100% of program/operational, resource, and of By September 30, 2017, 100% of program/operational, resource, and	cipients are aligned to core servi customer information is available customer information is available customer information is available	ces.	
Measure: 3.3	Process for publishing information instituted and recipients identified aligned to core services.  Percentage (%) of program/operational, resource, and customer inforeasily accessible.			
	We will develop a communications plan for sharing information and	institutionalize means and metho	nds for nublishin	ø
Strategy: 3.3	We will develop a communications plan for sharing information and information and identifying recipients of such information. Commun services and program/operational, resource, and customer information. Develop a communications plan for sharing performance information. Institutionalize means and methods for publishing information and	ications means, methods, and rec n is available. ion.	ipients are align	ed to core
Strategy: 3.3	information and identifying recipients of such information. Commun services and program/operational, resource, and customer informatio 1. Develop a communications plan for sharing performance informat 2. Institutionalize means and methods for publishing information and	ications means, methods, and rec n is available. ion. identify recipients of such infon	ipients are align	ed to core
Strategy: 3.3	information and identifying recipients of such information. Commun services and program/operational, resource, and customer informatio 1. Develop a communications plan for sharing performance informat	ications means, methods, and rec n is available. ion. l identify recipients of such infor	ipients are align	End Date
	information and identifying recipients of such information. Commun services and program/operational, resource, and customer informatio  1. Develop a communications plan for sharing performance informat  2. Institutionalize means and methods for publishing information and  Develop a communications plan for sharing performance information.	ications means, methods, and rec n is available. ion. identify recipients of such infor ation. Governance)	mation.	End Date
POAM: 3.3.1	information and identifying recipients of such information. Commun services and program/operational, resource, and customer information. Develop a communications plan for sharing performance information. Institutionalize means and methods for publishing information and Develop a communications plan for sharing performance information collaboration with Objective Managers and Leadership and Objective Managers and Develope and Objective Managers and Develope and Develope and Develope and Develope and Develope and Develope	ications means, methods, and rec n is available. ion. l identify recipients of such information. Governance) s, and capture their desired	mation.  Start Date 1/26/12	End Date
POAM: 3.3.1 A.	information and identifying recipients of such information. Commun services and program/operational, resource, and customer information. Develop a communications plan for sharing performance information. Institutionalize means and methods for publishing information and Develop a communications plan for sharing performance information communications plan for sharing performance information with Objective Managers and Leadership and Objective Manag	ications means, methods, and reconsis available.  ion.  identify recipients of such information.  Governance)  s, and capture their desired  s, methods, mediums, and ch target audience with any	mation.  Start Date 1/26/12  9/28/12	End Date 11/30/12 9/28/12
POAM: 3.3.1 A. B.	information and identifying recipients of such information. Commun services and program/operational, resource, and customer information. Develop a communications plan for sharing performance information. Institutionalize means and methods for publishing information and Develop a communications plan for sharing performance information collaboration with Objective Managers and Leadership and Collaboration with Objective Managers and Leadership and Collective Managers and Leadership a	ications means, methods, and reconsis available.  ion.  lidentify recipients of such information.  Governance)  s, and capture their desired  s, methods, mediums, and ch target audience with any hods, and media.	mation.  Start Date  1/26/12  9/28/12	End Date 11/30/12 9/28/12 5/2/12 7/25/12
POAM: 3.3.1 A. B.	information and identifying recipients of such information. Commun services and program/operational, resource, and customer information. Develop a communications plan for sharing performance information. Institutionalize means and methods for publishing information and Develop a communications plan for sharing performance information collaboration with Objective Managers and Leadership and Objective Managers	ications means, methods, and reconsis available.  ion.  identify recipients of such information.  Governance)  s, and capture their desired  s, methods, mediums, and ch target audience with any hods, and media.	mation.  Start Date  1/26/12  9/28/12  1/26/12  5/3/12	End Date 11/30/12 9/28/12 5/2/12
POAM: 3.3.1 A. B. C.	information and identifying recipients of such information. Commun services and program/operational, resource, and customer information. Develop a communications plan for sharing performance information.  2. Institutionalize means and methods for publishing information and Develop a communications plan for sharing performance information and Incommunication with Objective Managers and Leadership and Objective	ications means, methods, and reconsis available.  ion.  identify recipients of such information.  Governance)  s, and capture their desired  s, methods, mediums, and ch target audience with any hods, and media.	mation.  Start Date  1/26/12  9/28/12  1/26/12  5/3/12  10/1/12	End Date 11/30/12 9/28/12 5/2/12 7/25/12 11/30/12
POAM: 3.3.1 A. B. C. D.	information and identifying recipients of such information. Commun services and program/operational, resource, and customer information. Develop a communications plan for sharing performance information.  2. Institutionalize means and methods for publishing information and Develop a communications plan for sharing performance information. Develop a communications plan for sharing performance information collaboration with Objective Managers and Leadership and Collaboration with Objective Managers and Leadership and Collective for the supplication of the service providers outcomes/expectations.  Determine, define, and validate all applicable communications means content to ensure widest dissemination of relevant information for ear required security/confidentiality issues identified and addressed.  Develop timing and/or required phasing for release of all means, met Socialize/coordinate plan with service providers and target audience.  Institutionalize means, methods, and media for publishing inform of such information.  (In collaboration with Leadership and Governance—Communication)	ications means, methods, and reconis available.  ion.  identify recipients of such information.  Governance)  s, and capture their desired  s, methods, mediums, and ch target audience with any hods, and media.  mation and identify recipients ations and Surveys)  management framework.  ementation for sharing	mation.  Start Date  1/26/12  9/28/12  1/26/12  1/3/12  1/1/12	End Date 11/30/12 9/28/12 5/2/12 7/25/12 11/30/12
POAM: 3.3.1 A. B. C. D. POAM: 3.3.2 A.	information and identifying recipients of such information. Commun services and program/operational, resource, and customer information. Develop a communications plan for sharing performance information.  2. Institutionalize means and methods for publishing information and Develop a communications plan for sharing performance information.  Develop a communications plan for sharing performance information and the communication with Objective Managers and Leadership and Content of the communication with Objective Managers and Leadership and Content (In collaboration with Objective Managers and Leadership and Content to ensure widest dissemination of relevant information for ear required security/confidentiality issues identified and addressed.  Develop timing and/or required phasing for release of all means, methods, and media for publishing information of such information.  Institutionalize means, methods, and media for publishing information with Leadership and Governance—Communication of the content of the communication with Leadership and Governance—Communication with Leadership and Governance—Communication in please of the content of the co	ications means, methods, and reconsist available.  ion.  identify recipients of such information.  Governance)  s, and capture their desired  s, methods, mediums, and ch target audience with any hods, and media.  mation and identify recipients ations and Surveys)  management framework.  ementation for sharing dipeline articles, presentations).	mation.  Start Date  1/26/12  9/28/12  1/26/12  1/26/12  1/1/12  1/1/12	End Date 11/30/12 9/28/12 5/2/12 7/25/12 11/30/12 12/31/12

Strategy without tactics is the slowest route to victory. Tactics without strategy is the noise before defeat.



Sun Tzu CHINESE MILITARY GENERAL, STRATEGIST, AND PHILOSOPHER

Category: Wo	orkforce Focus	Goal Tender:	Objective	Manager:
Goal 4: DA&M attracts and retains a highly-skilled, versatile, and motivated workforce that reflects diversity and is prepared to meet 21st Century challenges.		Don Perkal General Counsel	3	
Objective: 4.1	DA&M organizations will be among or comparable to the top five of "Best Places to Work" in DoD.	for WHS and PFPA	Paula Hartzoge	
Target: 4.1a	Incremental increase in overall rating on "Best Places to Work" list bas Work in Federal Government."  Achieve top five by September 30, 2017.	sed on 2010 Partnership for Pub	l olic Service "Be	st Places to
Measure: 4.1a	Public Service "Best Places to Work in Federal Government" Survey.			
Target: 4.1b	Incremental increase annually in employee satisfaction surveys from 2 Survey, DA&M survey, and Department of Defense Status of Forces-C		el Management	(OPM)
Measure: 4.1b	Employee surveys.			
will reward outstanding performance and contribution, empower employees with authority, and implement employee work/life programs to address high priority at trust, responsibility, and accountability. We will create a strategic communication and great place to work.  1. Research, share, and implement best practices. 2. Implement employee work/life programs. 3. Create a strategic communications plan to brand the organization as an innoval. 4. Assess the workforce environment to identify strengths and weaknesses. 5. Reward outstanding performance and contribution. 6. Empower employees with appropriate autonomy and decision making authori. 7. Create an environment of dignity, trust, responsibility, and accountability. 8. Ensure organizations and missions are adequately resourced and staffed.		munications plan to brand the of san innovative and great place esses.  Ing authority.	rganization as a	n innovative
			Start Date	End Date
POAM: 4.1.1	Review existing survey data and compare the ten rated areas acros among DoD subcomponents and all other places to DoD componen		1/1/12	9/30/12
Α.	Analyze results of "Best Places to Work" by element for DA&M and needed improvement.	identify top five areas of	1/1/12	2/29/12
В.	Analyze results of highest ranking DoD subcomponents by element an	d compare to DA&M results.	1/1/12	2/29/12
C.	Benchmark against best practices of these organizations.		1/1/12	8/31/12
D.	Identify other research methods or studies to gain understanding of issu	ies.	1/1/12	8/31/12
E.	Identify stakeholders and types of opportunities (e.g. focus groups, tow additional anecdotal information regarding causes and remedies.	n hall meetings) to provide	1/1/12	8/31/12
F.	Share results with stakeholders and employees and identify areas of for (In collaboration with Leadership and Governance)	cus for DA&M.	9/1/12	9/30/12

POAM: 4.1.2	Survey workforce to validate existing data and clarify opportunities for improvement.  (In collaboration with Leadership and Governance–Survey)	10/1/12	6/30/2013
A.	Convene cross-functional DA&M working group to determine survey instrument.	10/1/12	10/15/12
B.	Design survey.	10/16/12	12/31/12
C.	Administer survey.	1/1/13	3/1/13
D.	Analyze survey results and provide recommendations.	3/2/13	6/30/13
		gr.	
POAM: 4.1.3	Identify viable strategies for improvement of ranking scores.	10/1/12	6/30/13
A.	Identify resource requirements.	10/1/12	6/30/13
B.	Develop milestones for strategies.	10/1/12	6/30/13
C.	Develop communications strategies to engage survey participants in improvement efforts. (In collaboration with Leadership and Governance)	10/1/12	6/30/13
D.	Develop communications strategies to inform and educate employees regarding positive efforts taken by the organization to improve Workforce Focus issues.  (In collaboration with Leadership and Governance)	10/1/12	6/30/13

Coming together is a beginning. Keeping together is progress. Working together is success.



Henry Ford AMERICAN INDUSTRIALIST


Category: Workforce Focus		Goal Tender:	Objective !	Manager:
Goal 4: DA&M attracts and retains a highly-skilled, versatile, and motivated workforce that reflects diversity and is prepared to meet 21st Century challenges.		Don Perkal General Counsel	Paula Hartzoge	
Objective: 4.2	The DA&M achieves an open and collaborative workforce environment.	for WHS and PFPA		
Target: 4.2	95% of the DA&M workforce believes we have an open and collabora	tive workforce environment by	September 30, 2	2017.
Measure: 4.2	OPM annual employee survey; Status of Forces-Civilian survey; DA&	M annual survey.		
Strategy: 4.2	We will develop and enhance relationships across the ODA&M eleme DA&M organizational boundaries in an integrated, effective, efficient,  1. Develop relationships across organizations (team building).		are information	across
	2. Share information across DA&M organizational boundaries.			
			Start Date	End Dat
POAM: 4.2.1	Collaborate across ODA&M elements and operational activities to identify team building and information sharing requirements for collaboration and knowledge management.		1/1/12	4/30/12
A.	Identify current methods, resources, and technology used for team building.		1/1/12	1/31/12
0.000		((((**)	2000,000	
B.	Identify current methods, resources, and technology used for informati	on sharing.	2/1/12	2/28/12
B. C.	Identify current methods, resources, and technology used for informati Identify additional methods, resources, and technology requirements.	on sharing.	2/1/12 3/1/12	2/28/12 3/31/12
C.	Identify additional methods, resources, and technology requirements.  Make recommendations to DA&M Senior Leadership for elimination or resources, and technology.	of ineffective methods,	3/1/12 4/1/12	3/31/12
C.	Identify additional methods, resources, and technology requirements.  Make recommendations to DA&M Senior Leadership for elimination resources, and technology.  Identify barriers to establishing open and collaborative workforce	of ineffective methods,	3/1/12	3/31/12
C.	Identify additional methods, resources, and technology requirements.  Make recommendations to DA&M Senior Leadership for elimination or resources, and technology.	of ineffective methods,	3/1/12 4/1/12	3/31/12
C. D.	Identify additional methods, resources, and technology requirements.  Make recommendations to DA&M Senior Leadership for elimination resources, and technology.  Identify barriers to establishing open and collaborative workforce Identify and determine which barriers can be addressed within current	of ineffective methods, environment. regulations or other	3/1/12 4/1/12 4/1/12	3/31/12 4/30/12 10/31/12
C. D. POAM: 4.2.2	Identify additional methods, resources, and technology requirements.  Make recommendations to DA&M Senior Leadership for elimination or resources, and technology.  Identify barriers to establishing open and collaborative workforce Identify and determine which barriers can be addressed within current constraints.  Identify stakeholders to participate in opportunities to engage in identify	of ineffective methods,  environment. regulations or other fying root causes and	3/1/12 4/1/12 4/1/12 4/1/12	3/31/12 4/30/12 10/31/12
C. D. POAM: 4.2.2 A. B.	Identify additional methods, resources, and technology requirements.  Make recommendations to DA&M Senior Leadership for elimination or resources, and technology.  Identify barriers to establishing open and collaborative workforce Identify and determine which barriers can be addressed within current constraints.  Identify stakeholders to participate in opportunities to engage in identify temedial actions.  Identify types of opportunities (e.g. focus groups, town hall meetings) ancedotal information regarding causes and remedies.	of ineffective methods,  environment. regulations or other fying root causes and	3/1/12 4/1/12 4/1/12 4/1/12 4/1/12	3/31/12 4/30/12 10/31/12 10/31/12

It's not the magic that makes it work. It's the way we work that makes it magic.



Lee Cockerell FORMER WALT DISNEY WORLD EXECUTIVE

Category: Wo	orkforce Focus	Goal Tender:		
Goal 4: DA&M attracts and retains a highly-skilled, versatile, and motivated workforce that reflects diversity and is prepared to meet 21st Century challenges.  Don Perkenal Co		Don Perkal General Counsel	Objective Manage	
Objective: 4.3	Train, educate, and mentor the workforce to foster a performance-oriented culture.	for WHS and PFPA	Paula Hartzoge	
Target: 4.3a	Draft DA&M Comprehensive Workforce Plan presented by December	r 31, 2012.		
Measure: 4.3a	Draft DA&M Comprehensive Workforce Plan presented for review.			
Target: 4.3b	Annual updates to integrate new strategies or modify old.			
Measure: 4.3b	Draft DA&M Comprehensive Workforce Plan reviewed.			
Target: 4.3c	% improvement based upon performance surveys baseline by September 30, 2017, incremental improvements annually.			
Measure: 4.3c	Employee satisfaction surveys, customer satisfaction surveys, and resu	ults in the enterprise performance	e management s	ystem.
Strategy: 4.3	We will implement structured leadership and employee development production. We will develop and implement succession planning. Each (IDP) that addresses leadership and Mission Critical Occupations (MCFY2012/2013 employee performance plan.  1. Implement an employee development program.  2. Implement a leadership development program.  3. Implement succession planning.	DA&M organization builds In	dividual Develop	
			Start Date	End Date
POAM: 4.3.1	Review and revise aspects of existing civilian workforce plans that and mentoring for the DA&M leadership and MCOs.	address training, education,	1/1/12	12/31/12
A.	Each DA&M organizational director designates an individual to serve as directorate liaison with HRD to identify skill gaps for MCOs.		1/1/12	3/15/12
В.	With HRD support, each DA&M organization identifies leadership sk the supervisory GS 13 and above level and MCOs.	ill gaps for every employee at	1/16/12	6/30/12
C.	Develop a comprehensive list of existing leadership development progvendors, etc., and share with DA&M employees.	grams, associated costs,	1/1/12	4/30/12
	Create DA&M draft workforce plan.			12/21/1/
D.			6/1/12	12/31/12
D. POAM: 4.3.2	Evaluate current civilian performance management and incentive effectiveness in creating and maintaining a performance-oriented		1/1/12	
		workforce.		6/30/12
POAM: 4.3.2	effectiveness in creating and maintaining a performance-oriented  Identify barriers to achieving a performance-oriented workforce using	workforce. the current performance	1/1/12	6/30/12
POAM: 4.3.2	effectiveness in creating and maintaining a performance-oriented  Identify barriers to achieving a performance-oriented workforce using management program.  Identify barriers to achieving a performance-oriented workforce using	the current performance the current incentive awards	1/1/12	6/30/12 6/30/12
POAM: 4.3.2 A. B.	effectiveness in creating and maintaining a performance-oriented  Identify barriers to achieving a performance-oriented workforce using management program.  Identify barriers to achieving a performance-oriented workforce using program.	the current performance the current incentive awards ve awards programs.	1/1/12	6/30/12 6/30/12 6/30/12 6/30/12 7/31/12
POAM: 4.3.2 A. B.	effectiveness in creating and maintaining a performance-oriented  Identify barriers to achieving a performance-oriented workforce using management program.  Identify barriers to achieving a performance-oriented workforce using program.  Recommend changes to current performance management and incentify the second of the sec	the current performance the current incentive awards we awards programs. s that address training, Critical and mid-grade level	1/1/12 1/1/12 1/1/12 1/1/12	6/30/12 6/30/12 6/30/12 6/30/12 7/31/12
POAM: 4.3.2 A. B. C. POAM: 4.3.3	effectiveness in creating and maintaining a performance-oriented  Identify barriers to achieving a performance-oriented workforce using management program.  Identify barriers to achieving a performance-oriented workforce using program.  Recommend changes to current performance management and incentify the second of the sec	the current performance the current incentive awards we awards programs.  s that address training, Critical and mid-grade level as directorate liaison with	1/1/12 1/1/12 1/1/12 1/1/12	6/30/12 6/30/12 6/30/12
POAM: 4.3.2 A. B. C. POAM: 4.3.3 A.	effectiveness in creating and maintaining a performance-oriented  Identify barriers to achieving a performance-oriented workforce using management program.  Identify barriers to achieving a performance-oriented workforce using program.  Recommend changes to current performance management and incentified workforce plansed and implement aspects of existing civilian workforce planseducation, and mentoring for the DA&M leadership and Mission occupations (GS 12 and under).  Each DA&M organizational director designates an individual to serve HRD to identify skill gaps.  With HRD support, each DA&M organization identifies leadership sk	the current performance the current incentive awards we awards programs.  s that address training, Critical and mid-grade level as directorate liaison with ill gaps for every supervisory PP) that addresses leadership	1/1/12 1/1/12 1/1/12 1/1/12 1/1/12	6/30/12 6/30/12 6/30/12 6/30/12 7/31/12



# **Conclusion**

The DA&M Corporate Course Reset signifies an important shift in our business strategy—a shared commitment and a collaborative approach to excellence in all we do. There is no doubt that the Department faces significant challenges on the horizon. But, the first step toward success is taken with a conscious choice not to be a captive of the environment in which you find yourself. Organizations create their futures through the strategies they pursue. Our commitment to you is to lead this transformative effort to reinvent how we execute our mission; to live to the values and guiding principles of DA&M; and to demonstrate our personal commitment to public service, to the national security mission, and to the DA&M team that enables our collective success.

Act as if what you do makes a difference. It does.



William James
AMERICAN PSYCHOLOGIST AND PHILOSOPHER

Michael L. Rhodes

Director, Administration and Management

Bill Brazis

GOAL TENDER-CUSTOMER FOCUS

Director, Washington Headquarters Services/

Deputy, DA&M

Steven Calvery

GOAL TENDER-OPERATIONS FOCUS

Director, Pentagon Force Protection Agency

2 - p at j , 2 : 1 e at . 1

Regina Meiners

GOAL TENDER-MEASUREMENT, ANALYSIS, AND KNOWLEDGE

MANAGEMENT

Director for Organizational and Management Planning Don Perkal

GOAL TENDER-WORKFORCE FOCUS

General Counsel,

Washington Headquarters Services and Pentagon Force Protection Agency **DA&M Corporate Course Reset** 





# **DA&M Strategic Plan Development Process**

#### DA&M Annual Strategic Planning Model

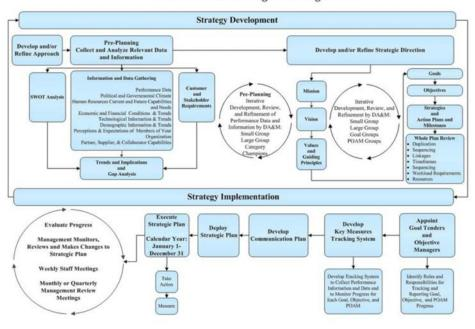


Figure 6: DA&M Strategic Planning Model

# **Overview of DA&M Strategic Planning Process**

The Director of Administration and Management is the owner of DA&M strategic planning. In this role, the Director is responsible for corporate strategy development, deployment, tracking, monitoring, and reporting.

The 2012-2017 DA&M Strategic Plan is a five-year plan with scheduled progress reviews and an annual full strategic plan review and update. The 2012-2017 DA&M Strategic Plan was developed as described in the DA&M Strategic Planning Model (Figure 6).

Strategic planning participants represented ODA&M elements and operational activities and contributed to the development of the plan as members of the following groups:

- DA&M Small Group
- DA&M Large Group
- DA&M Trends and Implications Champions
- DA&M Goal Groups
- DA&M POAM Groups
- DA&M Consolidated POAM Group
- DA&M Leadership and Governance

During strategy development, the ODA&M, WHS, and PFPA senior leadership selected the Baldrige Criteria for Performance Excellence as the corporate management framework for improving organizational performance management. The structure of the 2012-2017 DA&M Strategic Plan is based on this framework.

# **Baldrige Criteria for Performance Excellence**



Figure 7: Baldrige Criteria Framework: A Systems Perspective

### Overview of the Baldrige Criteria for Performance Excellence

The Baldrige Criteria for Performance Excellence are the foundation of the Baldrige Performance Excellence Program and are recognized globally as the de facto criteria for defining performance excellence. The Baldrige Criteria for Performance Excellence are a:

- Set of expectations or requirements;
- Structured approach to performance improvement; and
- Framework for a systems view of performance management.

There are three types of criteria: Business/Nonprofit Criteria, Health Care Criteria, and Education Criteria. The DA&M uses the Business/Nonprofit Criteria.

# **About the Baldrige Framework**

The framework provides a high-level overview of the Baldrige Criteria for Performance Excellence and illustrates how the Criteria provide a systems perspective for managing the organization to achieve performance excellence. From top to bottom, the framework has three basic elements—the Organizational Profile, the system operations, and the system foundation (Measurement, Analysis, and Knowledge Management).

The Organizational Profile (the umbrella at the top of the figure) sets the context for the way an organization operates. The environment, key working relationships, and strategic challenges and advantages serve as an overarching guide for the organizational performance management system.

The system operations (middle of the figure) are composed of the six Baldrige Categories that define operations and results.

- The leadership triad—Leadership, Strategic Planning, and Customer Focus—emphasizes the importance of a leadership focus on strategy and customers. Senior leaders set organizational direction and seek future opportunities.
- The results triad—Workforce Focus, Operations Focus, and Results—focuses on the workforce and key processes that accomplish the work of the organization that yields overall performance results.
- ALL actions point toward results.

The horizontal arrow in the center of the framework links the two triads—a linkage critical to organizational success—and indicates the importance of feedback in an effective performance management system.

The system foundation (bottom of the figure) is composed of Measurement, Analysis, and Knowledge Management, which are critical to a fact-based, knowledge-driven system for improving performance and competitiveness.<sup>1</sup>

Far and away the best prize that life has to offer is the chance to work hard at work worth doing.



Theodore Roosevelt 26TH PRESIDENT OF THE UNITED STATES

<sup>&</sup>lt;sup>1</sup> Baldrige National Quality Program. 2011-2012 Criteria for Performance Excellence, Baldrige Performance Excellence. Washington, DC: National Institute of Standards and Technology of the US Department of Commerce, 2011

# **Strategic Plan Execution**

### DA&M Leadership and Governance Model

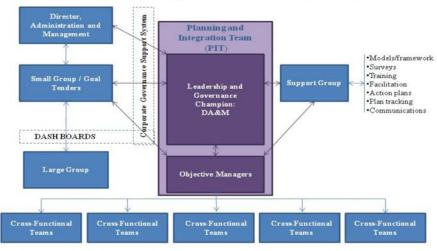


Figure 8: DA&M Leadership and Governance Model

# **Overview of Leadership and Governance**

The DA&M Leadership and Governance Model (Figure 8) provides an overview of the linkages of the DA&M leadership groups and crossfunctional teams involved in the execution of the 2012-2017 DA&M Strategic Plan. Listed below is the composition of each group.

# **DA&M Small Group:**

- 1. Director of Administration and Management, Chair
- 2. Director, WHS/Deputy, DA&M
- Director, PFPA
- 4. Director for O&MP
- General Counsel WHS and PFPA
- 6. Leadership Governance Champion

### **Goal Tenders:**

- 1. Goal 1: Bill Brazis, Director, WHS/Deputy, DA&M
- 2. Goal 2: Steven Calvery, Director, PFPA
- 3. Goal 3: Regina Meiners, Director for O&MP
- 4. Goal 4: Don Perkal, General Counsel WHS and PFPA

# **DA&M Large Group:**

- 1. Director of Administration and Management, Chair
- 2. DA&M Small Group
- 3. OSD Chief Information Office
- 4. OSD Historian
- 5. Director, Defense Privacy and Civil Liberties Office
- 6. Deputy Director, WHS
- 7. Directors, WHS Directorates
- 8. Deputy Director, PFPA
- 9. Assistant Directors, PFPA

# **DA&M Planning and Integration Team**

- 1. Leadership and Governance Team
- 2. Objective Managers/Integrators

# **DA&M Objective Managers**

- 1. Goal 1: Customer Focus
  - 1.1 Objective Manager Ron Bechtold
  - 1.2 Objective Manager Mike Reheuser
  - 1.3 Objective Manager Alton Cheaves
- 2. Goal 2: Operations Focus: Mike Yeksigian / Brian McGill
- 3. Goal 3: Measurement, Analysis,

and Knowledge Management: Dan Jensen

- 3.1 Objective Manager Terry Miller
- 3.2 Objective Manager Aaron Harding
- 3.3 Objective Manager Lytwaive Hutchinson
- 4. Goal 4: Workforce Focus: Paula Hartzoge

### **DA&M Cross-Functional Teams**

- 1. ODA&M, WHS, and PFPA—One representative from each organization
- 2. Two subject matter experts
- 3. One Leadership and Governance member
- 4. Other

# **DA&M Leadership and Governance Group**

- 1. Leadership and Governance Champion, DA&M
- 2. ODA&M Representative(s)
- 3. WHS Representative(s)
- 4. PFPA Representative(s)

Leadership and Governance provides management oversight and coordination on behalf of the DA&M in strategy development, implementation, execution, and in the governance of the formal DA&M strategy management process. This includes:

- 1. Intent
- 2. Goals
- 3. Scope
- 4. Authorities
- 5. DA&M recurring performance reviews
- 6. Ongoing use of operational performance information and data tailored to the needs of DA&M, ODA&M elements and operational activities, as needed
  - a. Expected performance analysis content
  - b. Reporting frequency
  - c. Performance information
  - d. Reporting mechanisms
  - e. Supporting technology
- 7. Review and analysis capability
- 8. Performance communications framework
- 9. Manage development, approval, and deployment of strategic plan cross-functional teams
- 10. Manage development, deployment, and tracking of corporate training related to the strategic plan
- 11. Manage approval process for all DA&M surveys: manage design, administration, analysis, and action planning.

If everyone is thinking alike, then somebody isn't thinking.



General George S. Patton US ARMY

# **Acronym List**

CGSS Corporate Governance Support System

DA&M Director of Administration and Management

DoD Department of Defense

HRD Human Resources Directorate

IDP Individual Development Plan

IPP Individual Performance Plan

MCO Mission Critical Occupations

O&MP Organizational and Management Planning

ODA&M Office of the Director of Administration and Management

OPM Office of Personnel Management

OSD Office of the Secretary of Defense

PFPA Pentagon Force Protection Agency

PGC Pentagon Governance Council

PIT Project Integration Team

POAM Plan of Action and Milestones

PPBE Planning, Programming, Budgeting, and Execution

QDR Quadrennial Defense Review

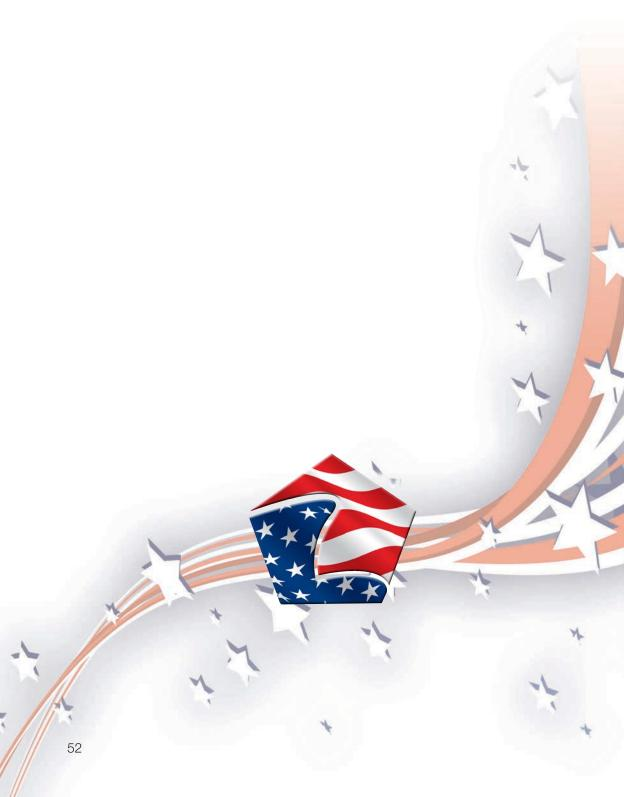
SAOF Senior Administrative Officer Forum

SLA Service Level Agreement

SLS Service Level Standard

SMP Strategic Management Plan

WHS Washington Headquarters Services



# **Glossary of Key Terms**

The Glossary of Key Terms defines terms that are important to DA&M strategic planning and organizational performance management.

### **Alignment**

Consistency of plans, processes, information, resource decisions, actions, results, and analyses to support key organization-wide goals. Effective alignment requires a common understanding of purposes and goals. It also requires the use of complementary measures and information for planning, tracking, analysis, and improvement at three levels: the organizational level, the key process level, and the work unit level.

### Anecdotal

Process information that lacks specific methods, measures, deployment mechanisms and evaluation, improvement, and learning factors. Anecdotal information frequently uses examples and describes individual activities rather than systematic processes.

An anecdotal response to how senior leaders deploy performance expectations might describe a specific occasion when a senior leader visited all of the organization's facilities. On the other hand, a systematic process might describe the communication methods used by all senior leaders to deliver performance expectations on a regular basis to all organizational locations and workforce members, the measures used to assess the effectiveness of the methods, and the tools and techniques used to evaluate and improve the communications methods.

# **Approach**

Methods used to accomplish a process. It includes the appropriateness of the methods to requirements and the organization's operating environment, the effectiveness of methods, and the degree to which the approach is repeatable and based on reliable data and information (e.g., systematic).

# **Baldrige Criteria for Performance Excellence**

Management framework the DA&M senior leadership selected for corporate use by all ODA&M elements and operational activities for improving organizational performance management.

The Baldrige Criteria for Performance Excellence are a:

1. Set of expectations or requirements

DA&M uses the Business/Nonprofit Criteria.

- 2. Structured approach to performance improvement
- 3. Framework for a systems view of performance management The criteria are the foundation of the Baldrige Performance Excellence Program and are recognized globally as the de facto criteria for defining performance excellence. There are three types of criteria: Business/Nonprofit Criteria, Health Care Criteria, and Education Criteria. The

### **Benchmarks**

Processes and results that represent best practices and performance for similar activities, inside or outside an organization's industry. Organizations engage in benchmarking to understand the current dimensions of world-class performance and to achieve discontinuous (nonincremental) or "breakthrough" improvement.

#### **Collaborators**

Organizations or individuals who cooperate with the organization to support a particular activity or event or who cooperate on an intermittent basis when short-term goals are aligned or are the same. Typically, collaborations do not involve formal agreements or arrangements.

# **Continuous Improvement**

Continuous improvement is the systematic ongoing improvement of products, programs, services, or processes by small increments or major breakthroughs, including innovation and reengineering.

# **Core Competencies**

The organization's greatest areas of expertise. The organization's core competencies are those strategically important capabilities that are central to fulfilling the mission or provide an advantage in the service environment. Core competencies frequently are challenging for competitors or suppliers and partners to imitate, and they may provide sustainable competitive advantage. Absence of a needed organizational core competency may result in a significant strategic challenge or disadvantage.

Core competencies may involve technology expertise, unique service offerings, a marketplace niche, or particular business acumen (e.g. business acquisitions).

### **Corporate**

Corporate in the DA&M strategic plan refers to a deliberate, common, and united organizational approach, deployment, implementation, and/or evaluation methods approved by the ODA&M senior leadership, managed by ODA&M, and used by all ODA&M elements and operational activities as the sanctioned method of doing business.

# **Corporate Governance Support System (CGSS)**

CGSS is a dynamic and relational database that provides insight for ODA&M senior leadership by providing the capability to effectively and efficiently track and manage a wide range of corporate governance bodies and the implementation of strategic management initiatives. This system will be used to track and report on the 2012-2017 DA&M Strategic Plan. Objective Managers and other authorized individuals will input progress updates directly into the system. The system then allows ODA&M senior leadership, Goal Tenders, and Objective Managers to derive status updates and reports on a routine, regular basis. CGSS and associated training is supported by O&MP.

### **Cross-Functional Team**

Cross-Functional Teams are convened as required to address specific strategy execution tasks; cross-functional aspects may be across organizations or disciplines. Cross-Functional Teams are often used to address requirements common to several objective teams and/or to establish a corporate approach in a functional area in order to enhance and enable strategy execution. Responsibilities include, but are not limited to:

- 1. Maximizing efficient use of resources
- 2. Developing a standardized approach
- 3. Developing common tools
- 4. Coordinating a collaborative effort across objectives
- 5. Developing communication resources

# **Cross-Purposes**

Actions taken by different people or units in an organization that do not support the overall mission and objectives of the organization. For example, to improve customer contact and satisfaction, the Information Technology unit installs a new phone system but neglects to work with the Training unit to ensure everyone understands and can use the system. Customers become angry when their calls go unanswered, resulting in lower customer satisfaction and loyalty than with the old system.

### **Customer Chain**

Several entities that are involved as customers at different stages of the life of a product, program, or service. An example in the automotive world would be from the original car maker to dealer to cab company to cab driver to passengers. Customer chains can be considered to extend through the life cycle of the product, program, or service, and each customer in the chain may have different requirements that must be met.

#### **Customer**

Actual and potential users of the organization's products, programs, or services. Customers include the end users of the products, programs, or services, as well as others who might be their immediate purchasers or users. Customer-driven excellence is a core value embedded in the beliefs and behaviors of high-performing organizations. Customer focus impacts and should integrate an organization's strategic directions, its work systems and work processes, and its business results.

### **Customer-Driven Excellence**

Customer-driven excellence is a Baldrige core value embedded in the beliefs and behaviors of high-performance organizations. Customer focus impacts and integrates an organization's strategic directions, its value creation processes, and its business results.

### **Customer-Centric**

The focus on listening systematically to customers and acting quickly on what they say. The organization must build positive relationships with its customers through focusing on accessibility and management of complaints. The most successful organizations keep an eye on customers who are not satisfied and work to understand their preferences and meet their expectations.

# **Customer-Interaction Process**

Customer-interaction process refers to the process by which an organization approaches, responds to, and follows up with customers. It builds ongoing business and learns about customer needs and expectations. The process of interacting with an organization can be by many methods including phone, e-mail, and face-to-face meetings. Attending to these interactions is important because customers frequently make decisions about the organization based on one interaction.

# **Customer Engagement**

The customers' investment in or commitment to the organization's service offerings, product, or brand. It is based on the ongoing ability to serve their needs and build relationships so they will continue using the offered products or services. Characteristics of customer engagement include customer retention and loyalty, customers' willingness to make an effort to do business with the organization, customers' willingness to actively advocate for and recommend service offerings, product, or brand.

### **Cycle Time**

Time required to fulfill commitments or to complete tasks. Time measurements play a major role in the Baldrige Criteria for Performance Excellence because of the great importance of time performance to overall performance. "Cycle time" refers to all aspects of time performance. Cycle time improvement might include time to market, order fulfillment, delivery time, changeover time, customer response time, and other key measures of time.

# **Data Validity and Utility**

Data are numerical information. They are used as a basis for reasoning, discussion, determining status, decision making, and analysis. Data proven to measure a particular construct are valid data.

# **Deployment**

Deployment refers to the extent to which an approach is:

- 1. Applied in addressing requirements relevant and important to the organization;
- 2. Applied consistently; and
- 3. Used by all appropriate work units.

### **Effective**

How well a process or measure addresses its intended purpose. Determining effectiveness requires the evaluation of how well a need is met by the approach taken and its deployment or by the outcome of the measure used.

# **Empowerment**

Giving people the authority and responsibility to make decisions and take actions. Empowerment results in decisions being made closest to the front line, where work-related knowledge and understanding reside.

Empowerment is aimed at enabling people to satisfy customers on first contact, to improve processes and increase productivity, and to improve the organization's performance results. An empowered workforce requires information to make appropriate decisions; therefore, an organizational requirement is to provide that information in a timely and useful way.

#### **End User**

The ultimate user of the products, programs, or services an organization produces and delivers. An example in the automotive world would be when a manufacturer of automobiles sells to a network of dealers who sells to the person at the end of the customer chain actually using the car (see definition of customer chain).

#### **Ethical Behavior**

How an organization ensures that all its decisions, actions, and stakeholder interactions conform to the organization's moral and professional principles of conduct. These principles should support all applicable laws and regulations and are the foundation for the organization's culture and values. They distinguish "right" from "wrong."

Well-designed and clearly articulated ethical principles should empower people to make effective decisions with great confidence. Some organizations also may view their ethical principles as boundary conditions restricting behavior that otherwise could have adverse impacts on their organizations and/or society.

# **Execution-Strategic Planning**

A system-wide approach that consistently drives organizations to do the right things - and to do those things right. It requires three components be in place in order to be successful:

- 1. Commitment to identify, map out, and prioritize the necessary project investments so that everyone understands what they must do and how they should interact with others to execute strategy.
- 2. Regular revisiting the investment decisions to make sure they stay on track, recognizing that execution is a process.
- 3. A series of integrated decisions or actions over time, recognizing that execution is not the result of a single decision or action. (Lawrence Hrebrinak, 2005, 11)

### **Goal-DA&M Strategic Planning**

A future condition or performance level that is intended or desired to attain. Goals are ends that guide actions. Goals can serve many purposes, including:

- 1. Clarifying strategic objectives and action plans to indicate how the organization will measure success;
- 2. Fostering teamwork by focusing on a common end;
- 3. Encouraging "out-of-the-box" thinking (innovation) to achieve a stretch goal; and
- 4. Providing a basis for measuring and accelerating progress.

#### Goals are:

- 1. An end toward which an effort is directed;
- 2. Approximately 5 years;
- 3. Helpful for the organization to achieve its vision successfully;
- 4. One phrase or sentence written so that it is clear and easy to understand; and
- 5. Created without targets and measures; the supporting objectives have them.

### **Goal Tender-DA&M Strategic Planning**

A DA&M senior leader selected by the DA&M to serve as advocate for the assigned goal and to supervise the execution of objectives, strategies and POAMs within the goal. The Goal Tender recommends Objective Managers for approval by the DA&M Small Group. Goal Tenders and Objective Managers present progress updates and reports on a scheduled basis at DA&M senior leadership meetings.

#### **Governance**

Governance is a process and system of management and controls exercised in the stewardship of the organization. It includes the responsibilities of senior leaders. Corporate or organizational charters, bylaws, and policies document the authorities and responsibilities of each of the parties and describe how the organization will be directed and controlled to ensure (1) accountability, (2) transparency of operations, and (3) fair treatment of all stakeholders. Governance processes may include the approval of strategic direction, and organizational reporting. Ensuring effective governance is important to stakeholders, the larger society's trust and to organizational effectiveness.

# **Guiding Principles – DA&M Strategic Planning**

Guiding principles reflect the values of the organization; they are guides to behavior so employees are clear about what actions are necessary for them to successfully fit into the culture of the organization. Guiding principles answer the question, "How will I act and behave daily as I live and work to fulfill our purpose in pursuit of our vision?"

#### **Indicators and Measures**

Indicators and measures are relevant when:

- 1. Two or more measurements are required to provide a more complete picture of performance.
- 2. Input, output, and performance dimensions of processes, products, programs, services, and the overall organization are being counted. Indicators and measures might be simple (derived from one measurement) or composite.

Some users of these terms prefer the term indicator when:

- Measurement relates to performance, but is not a direct or exclusive measure of such performance (for example, the number of complaints is an indicator of dissatisfaction, but not a direct or exclusive measure of it).
- 2. Measurement is a predictor (leading indicator) of some more significant performance (e.g., increase in customer satisfaction might be a leading indicator of market-share gain).

#### **Innovation**

Making meaningful change to improve products, processes, services or organizational effectiveness and to create new value for stakeholders. Innovation involves the adoption of an idea, process, technology, product, or business model that is either new or new to its proposed application. The outcome of innovation is a discontinuous or breakthrough change in results, products, or processes.

Successful organizational innovation is a multi-step process that involves development and knowledge sharing, a decision to implement, implementation, evaluation, and learning. Although innovation is often associated with technological innovation, it is applicable to all key organizational processes that would benefit from change, whether by breakthrough improvement or change in approach or outputs. It could include fundamental changes in organizational structure or the business model to more effectively accomplish the organization's work.

# **Integration**

The harmonization of plans, processes, information, resource decisions, actions, results, and analyses to support key organization-wide goals. Effective integration goes beyond alignment and is achieved when the individual components of a performance management system operate as a fully interconnected unit.

Integration is one of the dimensions considered in evaluating both process and results.

Integration refers to the extent:

- 1. The approach is aligned with the organizational needs and other process items;
- 2. The measures, information, and improvement systems are complementary across processes and work units; and
- 3. The plans, processes, results, analyses, learning, and actions are harmonized across processes and work units to support organization-wide goals.

### Key

The major or most important elements or factors, those that are critical to achieving your intended outcome. The Baldrige Criteria, for example, refer to key challenges, key plans, key work processes, and key measures, i.e., those that are most important to the organization's success. They are the essential elements for pursuing or monitoring a desired outcome.

# **Knowledge Assets**

The accumulated intellectual resources of the organization. It is the knowledge possessed by the organization and its workforce in the form of information, ideas, learning, understanding, memory, insights, cognitive and technical skills, and capabilities. The workforce, software, patents, databases, documents, guides, policies and procedures, and technical drawings are repositories of the organization's knowledge assets. Knowledge assets are held not only by an organization but reside within its customers, suppliers, and partners, as well.

Knowledge assets are the "know-how" that the organization has available to use, to invest, and to grow. Building and managing its knowledge assets are key components for the organization to create value for stakeholders and to help sustain a competitive advantage.

# **Leadership System**

How leadership is exercised, formally and informally, throughout the organization; it is the basis for and the way key decisions are made, communicated, and carried out. It includes structures and mechanisms for decision making; two-way communication; selection and development of leaders and managers; and reinforcement of values, ethical behavior, directions, and performance expectations.

An effective leadership system respects the capabilities and requirements of workforce members and other stakeholders, and it sets high expectations for performance and performance improvement. It builds loyalties and teamwork based on the organization's vision and values and the pursuit of shared goals. It encourages and supports initiative and appropriate risk taking, subordinates' organizational structure to purpose and function, and avoids chains of command that require long decision paths. An effective leadership system includes mechanisms for the leaders to conduct self-examination, receive feedback, and improve.

### Learning

New knowledge or skills acquired through evaluation, study, experience, and innovation. The Baldrige Criteria include two distinct kinds of learning: organizational and personal. Organizational learning is achieved through research and development, evaluation and improvement cycles, workforce and stakeholder ideas and input, best-practice sharing, and benchmarking. Personal learning is achieved through education, training, and developmental opportunities that further individual growth. To be effective, learning should be embedded in the way an organization operates.

Learning contributes to a competitive advantage and sustainability for the organization and its workforce. Learning is one of the dimensions considered in evaluating process items.

"Learning" refers to:

- 1. Refining your approach through cycles of evaluation and improvement;
- 2. Encouraging breakthrough change to your approach through innovation; and
- 3. Sharing refinements and innovations with other relevant work units and processes in your organization.

#### **Levels**

Numerical information that places or positions an organization's results and performance on a meaningful measurement scale. Performance levels permit evaluation relative to past performance, projections, goals, and appropriate comparisons.

# **Measure-DA&M Strategic Planning**

Measure is used in DA&M strategic planning to mean the method of collection; the source of the data or information used to evaluate the target for an objective.

### Mission-DA&M Strategic Planning

An organization's overall reason for being. The mission might define customers served, distinctive or core competencies, or technologies used.

# **Objectives-DA&M Strategic Planning**

Strategic objectives refers to an organization's articulated aims or responses to address major change or improvement, competitiveness or social issues, and business advantages. Strategic objectives generally are focused both externally and internally and relate to significant customer, product, service or technological opportunities and challenges (strategic challenges). Broadly stated, they are what an organization must achieve to remain or become competitive and ensure long-term sustainability. Strategic objectives set an organization's longer-term directions and guide resource allocations and redistributions.

In DA&M strategic planning, objectives:

- 1. Clearly link to the expected outcome and the goal;
- 2. Take two to five years to accomplish. Those things that take more than 5 years are probably a goal;
- 3. Should be challenging, yet achievable, specific and measurable; must have a target and measure;
- 4. Focus on outcomes (program results and impact), not on activities and count data; and
- 5. Are goal components, because a goal has two or more objectives.

# **Objective Manager-DA&M Strategic Planning**

Objective Manager refers to the individual identified by the Goal Tender and approved by the DA&M Small Group to:

- 1. Oversee team's work managing to task and target date
- 2. Serve as the Goal Tender's representative, communicate intent and integrating overall efforts
- 3. Coordinate team meetings with members and supporting elements

- 4. Provide status reports to Goal Tender
- 5. Update the strategic plan tracking system
- 6. Present progress reports on a scheduled basis to DA&M senior leadership, as requested.

### **Objective Team**

An Objective Team is normally comprised of DA&M, PFPA, and WHS staff that serves as organizational representatives and/or subject matter experts. Team members report to the Objective Manager. The team is responsible for planning, coordinating, and executing tasks related to successful POAM accomplishment.

### **ODA&M Elements and Operational Activities**

Elements and operational activities refers to the ODA&M organizations, Defense Agency and Field Operating Activity which comprise ODA&M.

#### **Partners**

Key organizations or individuals who are working in concert with the organization to achieve a common goal or to improve performance. Typically, partnerships are formal arrangements for a specific aim or purpose, such as to achieve a strategic objective or to deliver a specific project. Formal partnerships are usually for an extended period of time and involve a clear understanding of the individual and mutual roles and benefits for the partners.

#### **Performance**

Outputs and their outcomes obtained from processes, products, programs, services, and customers that permit the organization to evaluate and compare its results relative to performance projections, standards, past results, goals, and the results of other organizations. Performance can be expressed in nonfinancial and financial terms.

There are four types of performance: (1) product, program, or service; (2) customer-focused; (3) operational; and (4) financial.

"Product, program or service performance" refers to performance relative to measures and indicators of product, program or service characteristics important to customers. Examples include product reliability, on-time delivery, customer-experience defect levels, and service response time. For nonprofit organizations, "product performance" examples might include program and project performance in the area of rapid response to emergencies or multilingual services.

"Customer-focused performance" refers to performance relative to measures and indicators of customers' perceptions, reactions, and behaviors. Examples include customer retention, complaints, and customer survey results.

"Operational performance" refers to workforce, leadership, organizational, ethical performance relative to effectiveness, efficiency, and accountability measures and indicators. Examples include cycle time, productivity, waste reduction, workforce turnover, workforce cross-training rates, regulatory compliance, fiscal accountability, strategy accomplishment, and community involvement. Operational performance might be measured at the work unit level, key work process level, and organizational level.

"Financial performance" refers to performance relative to measures of cost and budget.

### **Performance Excellence**

An integrated approach to organizational performance management that results in (1) delivery of ever-improving value to customers and stakeholders, contributing to organizational sustainability; (2) improvement of overall organizational effectiveness and capabilities; and (3) organizational and personal learning.

### **Performance Projection**

Estimates of future performance. Projections should be based on an understanding of past performance, rates of improvement, and assumptions about future internal changes and innovations, as well as assumptions about changes in the external environment that result in internal changes. Thus performance projections can serve as a key tool in both management of operations and strategy development and implementation.

# Plan of Action and Milestones (POAMs)-DA&M Strategic Planning

Specific actions that respond to short- and longer-term strategic objectives. POAM development represents the critical stage in planning when strategic goals and objectives are made specific so that effective, organization-wide understanding and deployment are possible.

#### POAMs are:

- 1. Specific means for achieving the objectives and getting the desired results;
- 2. Short term–accomplished in one year;
- 3. Time-bounded with Start and End dates;

- 4. Evaluated in terms of how well they contribute to the outcome of the objective;
- 5. Written using output-oriented verbs (e.g., develop, implement); and
- 6. Listed in sequential order of accomplishment.

#### **Process**

Linked activities with the purpose of producing a product, program or service for a customer (end user) within or outside the organization. Generally, processes involve combinations of people, machines, tools, techniques, materials, and improvements in a defined series of steps or actions. Processes rarely operate in isolation and must be considered in relation to other processes that impact them (end-to-end). In some situations, processes might require adherence to a specific sequence of steps, with documentation (sometimes formal) of procedures and requirements, including well-defined measurement and control steps.

In many service situations, particularly when customers are directly involved in the service, process is used in a more general way (e.g., to spell out what must be done, possibly including a preferred or expected sequence). If a sequence is critical, the service needs to include information to help customers understand and follow the sequence. Such service processes also require guidance to the providers of those services on handling contingencies related to the possible actions or behaviors of those served.

In knowledge work, such as strategic planning, research, development, and analysis, process does not necessarily imply formal sequence of steps. Rather, process implies general understandings regarding competent performance, such as timing, options to be included, evaluation, and reporting. Sequence might arise as part of these understandings.

# **Productivity**

Measures of the efficiency of resource use. Although the term often is applied to single factors, such as the workforce (labor productivity), machines, materials, energy, and capital, the productivity concept applies as well to the total resources used in producing outputs. The use of an aggregate measure of overall productivity allows a determination of whether the net effect of overall changes in a process—possibly involving resource trade-offs—is beneficial.

# **Responsibilities and Functions**

The obligations to carry forward assigned tasks to successful conclusions. With responsibility goes the authority to direct and take the necessary

action to ensure success. It includes the obligation for the proper custody, care, and safekeeping of property or funds entrusted to the possession or supervision of a public officer. Functions are appropriate or assigned duties, (more focused) responsibilities, missions, or tasks of an individual, office, or organization. As defined in the National Security Act of 1947, as amended, the term "function" includes functions, powers, and duties. The Heads of the DoD Components are assigned responsibilities and functions by statute, Presidential guidance, and/or Secretary of Defense guidance and/or direction. These are often referred to as "chartered responsibilities and functions," because one of the primary means of assigning them within DoD is the DoD chartering directive.

#### Results

Outputs and outcomes achieved by an organization. Results are evaluated on the basis of current performance; performance relative to appropriate comparisons; the rate, breadth, and importance of performance improvements; and the relationship of results measures to organizational performance requirements.

The four factors used to evaluate results are levels, trends, comparisons, and integration:

- 1. Levels refer to the current level of performance
- 2. Trends refers to the rate of performance improvement or the sustainability of good performance (e.g., the slope of trend data)
- 3. Comparisons refer to specific performance relative to appropriate comparisons, such as competitors or similar organizations, and pertinent benchmarks or industry leaders.
- 4. Integration refers to the "extent" to which results measures (often through segmentation) address important customer, product, market, process, and action plan performance requirements for the Organization Profile and in process items. They include valid indicators of future performance and are harmonized across processes and work units to support organization-wide goals.

# **Segment**

A part of an organization's overall customer, market, product and/or service offering, or workforce base. Segments typically have common characteristics that can be grouped logically. In results items, the term refers to disaggregating results data in a way that allows for meaningful analysis of an organization's performance. It is up to each organization to determine the specific factors that it uses to segment its customers, markets, products, services, and workforce.

Understanding segments is critical to identifying the distinct needs and expectations of different customer, market, and workforce groups and to tailoring product and/or service offerings to meet their needs and expectations. As an example, market segmentation might be based on distribution channels, business volume, geography, or technology employed. Workforce segmentation might be based on geography, skills, needs, work assignments, or job classifications.

#### **Stakeholders**

Stakeholders are all groups that are, or might be, affected by an organization's actions and success. Examples of key stakeholders might include customers, the workforce, partners, collaborators, governing boards, suppliers, taxpayers, regulatory bodies, policy makers, funders, and local and professional communities.

### **Strategic Challenges**

Strategic challenges are those pressures that exert a decisive influence on an organization's likelihood of future success. These challenges frequently are driven by an organization's future competitive position relative to other providers of similar products and/or services. While not exclusively so, strategic challenges generally are externally driven. However, in responding to externally driven strategic challenges, an organization may face internal strategic challenges.

External strategic challenges may relate to customer or market needs or expectations; product, service or technological changes; or financial, societal, and other risks or needs. Internal strategic challenges may relate to an organization's capabilities or its human and other resources.

# **Strategic Planning**

A "disciplined effort to produce fundamental decisions and actions that shape and guide what an organization (or other entity) is, what it does, and why it does it." (Bryson, J.M. 1995, p.x). The DA&M strategic planning process includes plan development and implementation to include deployment, execution, tracking, monitoring, evaluation, and reporting. DA&M strategic planning is conducted on an annual cycle with interim reviews provided throughout the year to DA&M senior leadership by the Goal Tenders and Objective Managers.

# Strategy-DA&M Strategic Planning

A sentence or paragraph that provides a high level overview of the activities that must be accomplished during the first year of the strategic plan as well as the out-years to achieve the objective.

### **Systematic**

Approaches that are well-ordered, are repeatable, and use data and information so learning is possible. In other words, approaches are systematic if they build in the opportunity for evaluation, improvement, and sharing, thereby permitting a gain in maturity.

### **Target-DA&M Strategic Planning**

Quantitative objectives include a numerical point or range. A target identifies the amount (how much), time or both amount and time required to accomplish the objective. It focuses on outcome and end-of-process measures and might be projections based on comparative or competitive data.

#### **Timetable**

A timetable for strategic objectives sets forth the expected levels of achievement that leaders use to monitor progress toward achieving the outcome-based strategic objectives. To be aligned with strategic objectives, each objective should have a corresponding set of milestones to track progress. To be well-integrated, the timetable should be aligned and the intervals in the timetable should match the review cycle of the leaders. For example, if leaders review progress each quarter, then milestones should be developed that identify the level of progress that is expected to be made each quarter. Without timetables that predict the desired level of achievement, it is difficult for leaders to know if progress is on track or adjustments need to be made.

### **Trends**

Trends are numerical information that show the direction and rate of change for an organization's results or the consistency of its performance over time. Trends provide a time sequence of organizational performance.

A minimum of three historical (not projected) data points are generally needed to begin to ascertain a trend. More data points are needed to define a statistically valid trend. The time period for a trend is determined by the cycle time of the process being measured. Shorter cycle times demand

more frequent measurement, while longer cycle times might require longer time periods before meaningful trends can be determined.

Examples of trends include: data related to product or service performance, customer and workforce satisfaction and dissatisfaction results, financial performance, and operational performance, such as cycle time and productivity.

**Note:** No minimum period of time is required for trend data; however, a minimum of three historical data points are needed to determine a trend. Reporting time intervals between data points should be meaningful for specific measures reported. Trends might be much shorter for some of the organization's more recent results and span several years for others. Because of the importance of showing deployment and focus, new data should be included even if long-term trends and comparisons are not yet well established. It is better to report four quarterly measures covering a one-year period than two measures for the beginning and the end of the year. The four measures may help to demonstrate a sustained trend (if one exists), but two data points cannot be considered a trend.

### Trends and Implications-DA&M Strategic Planning

The internal and external environmental assessment conducted in the preplanning stage of strategic planning. Trends and implications are developed using a systematic process of collecting and analyzing relevant internal and external information and data to identify environmental trends affecting the organization and determining the implications of these on the organization now and in the future.

Areas of information and data include:

- 1. Performance Information and Data
  - a. Service performance (e.g., on-time delivery, service reliability, and service response time)
  - b. Customer-focused performance (e.g., customer retention, complaints, and customer survey results)
  - c. Organizational performance (e.g., cycle time, productivity, waste reduction, regulatory compliance, fiscal accountability, workforce turnover, and strategy accomplishment
  - d. Financial performance (e.g., performance to budget, value added per employee, and amount of funding)
- 2. Economic and Financial Conditions, Trends, and Forecasts
- 3. Technological Trends and Forecasts (e.g., improvements, obsolescence, and future technologies)

- 4. Human Resources Current and Future Capabilities and Needs (e.g., structure, changing roles, rightsizing, aging workforce, replacement of expertise, and diversity)
- 5. Partner, Supplier, and Collaborator Capabilities
- 6. Demographic Information Trends and Forecasts
- 7. Political and Governmental Climate and Expectations
- 8. Customer Segments, Groups, and Requirements
- 9. Perceptions, Expectations, and Opinions of Members of the Organization

Following development of Trends and Implications, the organization should complete a gap analysis to inform senior leadership on areas of focus for the strategic plan when developing goals and objectives.

# **Values-DA&M Strategic Planning**

Values reflect a code of conduct; they:

- 1. Are the foundation of what the organization believes is important;
- 2. Reinforce the desired culture of an organization;
- 3. Support and guide the decision making of every workforce member, helping the organization accomplish its mission and attain its vision in an appropriate manner;
- 4. Are the essence of the organization, understood and respected by all employees; and

Examples of values include demonstrating integrity, customer focus, collaboration, and employee focus.

# **Vision-DA&M Strategic Planning**

The desired future state of the organization. It describes where the organization is headed, what it intends to be, or how it wishes to be perceived in the future.

### **Voice of the Customer**

The process for capturing customer-related information. Voice-of-the customer processes are intended to be proactive and continuously innovative to capture stated, unstated, and anticipated customer requirements, expectations, and desires. The goal is to achieve customer engagement. Listening to the voice of the customer might include gathering and integrating various types of customer data, such as survey data, focus group findings, and complaint data that affect customers' purchasing and engagement decisions.

### **Work Processes**

Work processes are the most important internal value creation processes. They might include product design and delivery, customer support, supply chain management, business, and support processes. They are the processes that involve the majority of the organization's workforce and produce customer, and stakeholder value. Your key work processes frequently relate to your core competencies, to the factors that determine your success relative to competition, and to the factors considered important for business growth by your senior leaders.

# **Work Systems**

How the work of the organization is accomplished. Work systems involve the workforce, the key suppliers and partners, contractors, collaborators, and other components of the supply chain needed to produce and deliver the products and business and support processes. The work systems coordinate the internal work processes and the external resources necessary to develop, produce, and deliver products to customers and to succeed in the marketplace.

Decisions about work systems are strategic. These decisions involve protecting and capitalizing on core competencies and deciding what should be procured or produced outside the organization in order to be efficient and sustainable in the marketplace.

### **Workforce**

All people actively involved in accomplishing the work of the organization, including paid employees (e.g., permanent, part-time, temporary, and telecommuting employees, as well as contract employees supervised by the organization) and volunteers, as appropriate. The workforce includes team leaders, supervisors, and managers at all levels.

# **Workforce Capacity**

The organization's ability to ensure sufficient staffing levels to accomplish its work processes and successfully deliver products to customers, including the ability to meet seasonal or varying demand levels.

# **Workforce Engagement**

The extent of workforce commitment, both emotional and intellectual, to accomplishing the work, mission, and vision of the organization. Organizations with high levels of workforce engagement are often

characterized by high-performing work environments in which people are motivated to do their utmost for the benefit of their customers and for the success of the organization.

In general, members of the workforce feel engaged when they find personal meaning and motivation in their work and when they receive positive interpersonal and workplace support. An engaged workforce benefits from trusting relationships, a safe and cooperative environment, good communication and information flow, empowerment, and performance accountability. Key factors contributing to engagement include training and career development, effective recognition and rewards systems, equal opportunity and fair treatment, and family-friendliness.

#### **Sources for Glossary of Terms:**

Baldrige National Quality Program. 2011-2012 Criteria for Performance Excellence, Baldrige Performance Excellence. Washington, DC: National Institute of Standards and Technology of the US Department of Commerce, 2011.

Blazey, Mark L, *Insights to Performance Excellence 2011-2012, Understanding the Integrated Management System and Baldrige*. Milwaukee, Wisconsin: ASQ Quality Press, 2011.

Bryson, J. M., *Strategic Planning for Public and Nonprofit Organizations*. (Rev.ed.) San Francisco: Jossey-Bass, 1995.

DA&M Strategic Planning, 2011.

**DA&M Corporate Course Reset** 

