


2013 commercial Motor Vehicle BE BUCKLED.

Kids' Safety Belt Art Contest Planner



Richard He • Age 10 • Parsippany, NJ • Category B • Grades 3-6
Grand Prize Winner

JANUARY 2013

Sunday	Monday	Tuesday	Wednesday	Thursday	Friday	Saturday
		1 New Year's Day	2	3	4	5
6	7	8	9	10	11	12
13	14	15	16	17	18	19
20	Martin Luther King, Jr. Birthday Observance	22	23	24	25	26
27	28	29	30	31	DECEMBER 2012 S M T W T F S 1 2 3 4 5 6 7 8 9 10 11 12 13 14 15 16 17 18 19 20 21 22 23 24 25 26 27 28 29 30 31	FEBRUARY 2013 S M T W T F S 1 2 3 4 5 6 7 8 9 10 11 12 13 14 15 16 17 18 19 20 21 22 23 24 25 26 27 28




MYTH:

A large truck will protect you. Safety belts are unnecessary.

FACT:

In 2010, of the drivers who were killed and ejected from their vehicles, 74.7 percent were not wearing safety belts.

Large Truck and Bus Crash Facts 2010. FMCSA. Retrieved from www.fmcsa.dot.gov/factsresearch/research-technology/ report/LTCC_Report_ Large TruckandBusCrash Facts2010.pdf



Sophia Chen • Age 7 Edison, NJ Category A Grades K-2 Grand Prize Winner

FEBRUARY 2013

Sunday	Monday	Tuesday	Wednesday	Thursday	Friday	Saturday	
					1	2	
3							
						Groundhog Day	16.00
3	4	5	6	7	8	9	
						\	- 600 - 600
							FACT:
10	11	12	13	14	15	16	Safety belt
							usage among
							CMV drivers
							has increased 65 percent
17	18	19	20	Valentine's Day	22	23	since 2003.
17	10	19	20	21	22	25	
	5 5						Safety Belt Usage by Commercial Motor Vehicle
24	President's Day	26	27	28			Drivers (SBUCMVD) 2010 St Retrieved from www.fmcsa.
24	25	20	27	20	JANUARY 2013 SMTWTFS	March 2013 smtwtfs	gov/safety-security/safety-k exec-summary-2010.aspx
					1 2 3 4 5 6 7 8 9 10 11 12	1 2 3 4 5 6 7 8 9	Safety Belt Usage by
					13 14 15 16 17 18 19 20 21 22 23 24 25 26	10 11 12 13 14 15 16 17 18 19 20 21 22 23	Commercial Motor Vehicle Drivers, Executive Summary November 2003. Retrieved
					27 28 29 30 31	24 25 26 27 28 29 30 31	www.fmcsa.dot.gov/safety- security/safety-belt/final-tru
							safety-beltdraftsummary.4.1

a.dot.

ary, ed from truck-



MARCH 2013


Sunday	Monday	Tuesday	Wednesday	Thursday	Friday	Saturday
FEBRUARY 2013 S M T W T F S 1 2 3 4 5 6 7 8 9 10 11 12 13 14 15 16 17 18 19 20 21 22 23 24 25 26 27 28	APRIL 2013 S M T W T F S 1 2 3 4 5 6 6 7 8 9 10 11 12 13 14 15 16 17 18 19 20 21 22 23 24 25 26 27 28 29 30				1	2
3	4	5	6	7	8	9
10 Daylight Saving Time Begins	11	12	13	14	15	16
17 St. Patrick's Day	18	19	20 First Day of Spring	21	22	23 6 1 1
24 31 Easter	25	26	27	28	29	30 F S S S



FACT:

In a rollover, a truck driver is 80 percent less likely to die when wearing a safety belt.

Frequently Asked Questions -Safety Belt. FMCSA. Retrieved from www.fmcsa.dot.gov/safetysecurity/safety-belt/safetybelt_ faqs.htm



Benjamin Pugh • Age 7 • St. Joseph, MO

APRIL 2013

Sunday	Monday	Tuesday	Wednesday	Thursday	Friday	Saturday
	1	2	3	4	5	6
7	8	9	10	11	12	13
14	15	16	17	18	19	20
21	22 Earth Day	23	24	25	26	27
28	29	30			MARCH 2013 S M T W T F S 1 2 3 4 5 6 7 8 9 10 11 12 13 14 15 16 17 18 19 20 21 22 23 24 25 26 27 28 29 30 31	MAY 2013 S M T W T F S 1 2 3 4 5 6 7 8 9 10 11 12 13 14 15 16 17 18 19 20 21 22 23 24 25 26 27 28 29 30 31




MYTH:

It's better to be thrown clear of the wreckage in the event of a crash.

FACT:

An occupant of a vehicle is four times as likely to be fatally injured when thrown from the vehicle.

Safety Myths and Facts: 9 Myths About Safety Belts for Truck Drivers, FMCSA-E-005 5/09



Theo Cooper • Age 8 • Clermont, FL

MAY 2013


Sunday	Monday	Tuesday	Wednesday	Thursday	Friday	Saturday	
APRIL 2013 S M T W T F S 1 2 3 4 5 6 7 8 9 10 11 12 13 14 15 16 17 18 19 20 21 22 23 24 25 26 27 28 29 30	JUNE 2013 S M T W T F S 1 2 3 4 5 6 7 8 9 10 11 12 13 14 15 16 17 18 19 20 21 22 23 24 25 26 27 28 29 30		1	2	3	4	
5	6	7	8	9	10	11	
12 Mother's Day	13	14	15	16	17	18 Armed Forces Day	FACT:
19	20	21	22	23	24	25	Medical costs resulting from traffic crashes are twice as costly for occupants who are not belted.
26	27	28	29	30	31		Virginia DMV - Seat Belts. Retrieved from www.dmv.state.
	Memorial Day						va.us/webdoc/safety/programs/ seatbelts/index.asp



Brett Burch • Age 7 Washington D.C.

JUNE 2013

Sunday	Monday	Tuesday	Wednesday	Thursday	Friday	Saturday	
May 2013 S M T W T F S 1 2 3 4 5 6 7 8 9 10 11 12 13 14 15 16 17 18 19 20 21 22 23 24 25 26 27 28 29 30 31	JULY 2013 S M T W T F S 1 2 3 4 5 6 6 7 8 9 10 11 12 13 14 15 16 17 18 19 20 21 22 23 24 25 26 27 28 29 30 31					1	
2	3	4	5	6	7	8	
9	10	11	12	13	14	15	Section 1997
16 Father's Day	17	18	19	20	21 First Day of Summer	22	FACT: Vehicle crashes are the most common work-related fatality.
23	24	25	26	27	28	29	
30							Bureau of Labor Statistics. Retrieved from www.bls.gov/ news.release/cfoi.t01.htm



Brady Pugh • Age 6 • St. Joseph, MO

JULY 2013

Sunday	Monday	Tuesday	Wednesday	Thursday	Friday	Saturday
	1	2	3	4 Independence Day	5	6
7	8	9	10	11	12	13
14	15	16	17	18	19	20
21	22	23	24	25	26	27
28	29	30	31		JUNE 2013 S M T W T F S 1 2 3 4 5 6 7 8 9 10 11 12 13 14 15 16 17 18 19 20 21 22 23 24 25 26 27 28 29 30	August 2013 S M T W T F S 1 2 3 4 5 6 7 8 9 10 11 12 13 14 15 16 17 18 19 20 21 22 23 24 25 26 27 28 29 30 31



MYTH:

Good truck and bus drivers don't need to wear safety belts.

FACT:

Good drivers usually don't cause collisions, but it's possible that during your career you will be involved in a crash caused by a bad driver, bad weather, mechanical failure, or tire blowout. Wearing a safety belt prevents injuries and fatalities by preventing ejection, and by protecting your head and spinal cord.

Safety Myths and Facts: 9 Myths About Safety Belts for Truck Drivers, FMCSA-E-005 5/09



Helen Yang • Age 10 • Livingston, NJ

AUGUST 2013

Sunday	Monday	Tuesday	Wednesday	Thursday	Friday	Saturday	
JULY 2013 S M T W T F S 6 6 7 8 9 10 11 12 13 14 15 16 17 18 19 20 21 22 23 24 25 26 27 28 29 30 31	SEPTEMBER 2013 S M T W T F S 1 2 3 4 5 6 7 8 9 10 11 12 13 14 15 16 17 18 19 20 21 22 23 24 25 26 27 28 29 30			1	2	3	
4	5	6	7	8	9	10	FACT:
11	12	13	14	15	16	17	Safety belts prevent driv and passeng from being during a cra People not v
18	19	20	21	22	23	24	a seat belt a times more to be ejecte a vehicle du crash. More 3 out of 4 p
25	26	27	28	29	30	31	who are eject during a cra from their in CDC: Safety Belt Pol Brief. Retrieved from cdc.gov/motorvehicl seatbeltbrief/index.h

S ivers ngers ejected ash. wearing are 30 likely ed from uring a e than people ected ash die injuries.

Policy Impact m www. iclesafety/ ĸ.html



Rosana Marie Gest • Age 10 • Dix Hills, NY

SEPTEMBER 2013


Sunday	Monday	Tuesday	Wednesday	Thursday	Friday	Saturday
1	2	3	4	5	6	7
8	Labor Day 9	10	11	12	13	14
15	16	17	18	19	20	21
22 First Day of Autumn	23	24	25	26	27	28
29	30				AUGUST 2013 S M T W T F S 1 2 3 4 5 6 7 8 9 10 11 12 13 14 15 16 17 18 19 20 21 22 23 24 25 26 27 28 29 30 31	OCTOBER 2013 S M T W T F S 1 2 3 4 5 6 7 8 9 10 11 12 13 14 15 16 17 18 19 20 21 22 23 24 25 26 27 28 29 30 31



FACT:

Safety belts reduce serious crash-related injuries and deaths by about 50 percent.

NHTSA Traffic Safety Facts, Occupant Protection, 2009. Retrieved from www-nrd.nhtsa. dot.gov/Pubs/811160.pdf



Johnathan Cooper • Age 10 • Clermont, FL

OCTOBER 2013

Sunday	Monday	Tuesday	Wednesday	Thursday	Friday	Saturday
		1	2	3	4	5
6	7	8	9	10	11	12
13	14 Columbus Day	15	16	17	18	19
20	21	22	23	24	25	26
27	28	29	30	31 Halloween	SEPTEMBER 2013 S M T W T F S 1 2 3 4 5 6 7 7 8 9 10 11 12 13 14 15 16 17 18 19 20 21 22 23 24 25 26 27 28 29 30	NOVEMBER 2013 S M T W T F S 1 2 3 4 5 6 7 8 9 10 11 12 13 14 15 16 17 18 19 20 21 22 23 24 25 26 27 28 29 30

MYTH:

A lap belt offers sufficient protection.

FACT:

The lap and shoulder belt design has been proven to hold a driver securely behind the wheel in the event of a crash, greatly increasing the driver's ability to maintain control of the vehicle and minimizing the chance for serious injury or death.

Safety Myths and Facts: 9 Myths About Safety Belts for Truck Drivers, FMCSA-E-005 5/09



Reilly Taylor • Age 7 • Independence, MO

NOVEMBER 2013

Sunday	Monday	Tuesday	Wednesday	Thursday	Friday	Saturday	
OCTOBER 2013 S M T W T F S 1 2 3 4 5 6 7 8 9 10 11 12 13 14 15 16 17 18 19 20 21 22 23 24 25 26 27 28 29 30 31	DECEMBER 2013 S M T W T F S 1 2 3 4 5 6 7 8 9 10 11 12 13 14 15 16 17 18 19 20 21 22 23 24 25 26 27 28 29 30 31	ruesuay	Wednesday	mursday	1	2	
Daylight Saving Time Ends	4	5	6	7	8	9	
10	11 Veterans Day	12	13	14	15	16	FACT: Safety belts are effective in preventing total ejections; only 1 percent of
17	18	19	20	21	22	23	the occupants reported to have been using restraints were totally ejected, compared with
24	25	26	27	28 Thanksgiving Day	29	30	32 percent of the unrestrained occupants. TRAFFIC SAFETY FACTS - 2010 Data Occupant Protection May 2012 (DOT HS 811 619. Retrieved from www-nrd.nhtsa.dot.gov/Pubs/811619.pdf



Bree Zhang • Age 11 • Clinton, NJ

DECEMBER 2013

	_						
Sunday	Monday	Tuesday	Wednesday	Thursday	Friday	Saturday	
1	2	3	4	5	6	7	
							No.
		10	11	10	17	1.4	ACE'I
8	9	10	11	12	13	14	SAL
							(0)
						(E	
15	16	17	18	19	20	21	
.~		.,					
						First Day of Winter	
22	23	24	25	26	27	28	FACT:
							Safety belts have
							saved over 69,000
							lives during the
							5-year period from
			Christmas Day				2006 to 2010.
29	30	31			November 2013	January 2014	
					SMTWTFS	SMTWTFS	
					1 2 3 4 5 6 7 8 9	1 2 3 4 5 6 7 8 9 10 11	
					10 11 12 13 14 15 16	12 13 14 15 16 17 18	
					17 18 19 20 21 22 23	19 20 21 22 23 24 25 26 27 28 29 30 31	
		Naw Yaaria Fira			24 25 26 27 28 29 30	26 27 28 29 30 31	Traffic Safety Facts (DOT HS 811 580). Retrieved from www-nrd.
		New Year's Eve					nhtsa.dot.gov/Pubs/811580.pdf

NOTES

www.fmcsa.dot.gov/safetybelt

NOTES

www.fmcsa.dot.gov/safetybelt

Commercial Motor Vehicle Safety Belt Partnership

American Association of Motor Vehicle Administrators (AAMVA)

American Bus Association (ABA)

American Society of Safety Engineers (ASSE)

American Trucking Associations (ATA)

Associated General Contractors (AGC)

Commercial Vehicle Safety Alliance (CVSA)

Commercial Vehicle Training Association (CVTA)

DRIVE SMART Virginia

Federal Motor Carrier Safety Administration (FMCSA)

First Student, Inc.

Great West Casualty Company

International Association of Chiefs of Police (IACP)

International Registration Plan, Inc. (IRP)

Krueger Ergonomics Consultants

Maryland State Department of Education (MSDE)

National Association for Pupil Transportation (NAPT)

National Association of Public Funded Truck Driving Schools (NAPFTDS)

National Association of State Directors of Pupil Transportation Services (NASDPTS)

National Highway Traffic Safety Administration (NHTSA)

National Private Truck Council (NPTC)

National Safety Council (NSC)

National Tank Truck Carriers, Inc. (NTTC)

National Association of Truckstop Operators (NATSO)

Network of Employers for Traffic Safety (NETS)

Owner-Operator Independent Drivers Association (OOIDA)

Professional Truck Driver Institute, Inc.

Property Casualty Insurers Association of America

REI Safety Services

School Transportation Florida Department of Education

Truck & Engine Manufacturers Association (EMA)

Truckload Carriers Association

United Motorcoach Association (UMA)



The CMV Safety Belt Partnership is a collaboration between the U.S. Department of Transportation's Federal Motor Carrier Safety Administration (FMCSA), other government agencies, and industry specific private-sector organizations to encourage commercial motor vehicle (CMV) drivers to wear safety belts. Saving lives is FMCSA's main safety goal. The Partnership helps support this strategic objective.

www.fmcsa.dot.gov/safetybelt



U.S. Department of Transportation

Federal Motor Carrier Safety Administration