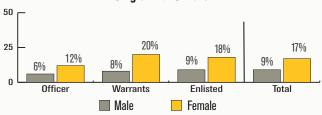
■ National Guard Family

MARRIED BY GENDER	Male	Female	Total
Officer	68%	48%	65%
Warrant	79%	51%	76%
Enlisted	44%	27%	41%
TOTAL	144,697	15,417	160,114
TOTAL MARRIED	47%	29%	44%

Single with Children



RESERVE

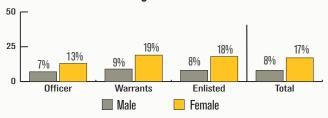
▲ Soldiers

	Officer	Warrant	Enlisted	Total
White	68%	69%	56%	58%
Black	17%	17%	23%	22%
Hispanic	7%	9%	15%	13%
Asian	5%	3%	4%	4%
Other	4%	3%	3%	3%
TOTAL	32,321	3,178	169,304	204,803
TOTAL RESERVE	16%	2%	83%	100%

▲ Reserve Family

MARRIED BY GENDER	Male	Female	Total
Officer	71%	51%	66%
Warrant	78%	48%	73%
Enlisted	44%	33%	41%
TOTAL	76,094	17,051	93,145
TOTAL MARRIED	48%	36%	46 %

Single with Children



US ARMY CIVILIANS

▲ Civilian Employees* (excludes National Guard Civilians)

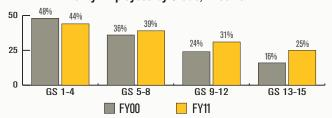
Minority employees

Pacific Islanders; and American Indians/

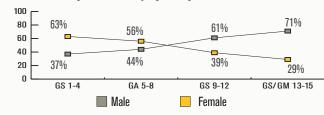
include Blacks; Hispanics; Asians/

Alaskan Natives.

Minority Employees by Grade, FY00 vs FY11



Army Civilian Employees by Gender and Grade



*Appropriated Fund Army Civilian Employees only

RETIREES

U.S. Army Retirees*

	Total
20+ Years Active Service	438,556
20+ Years Reserve Service	329,462
Disabled-Temporary	8,508
Disabled-Permanent	78,690
TOTAL	855,216


^{*} Includes Active-Duty and Reserve Retirees

U.S. POPULATION STATISTICS

Comparison of U.S. Army and U.S. Population*

	Population Estimate* of 18-24 yr olds w/HSDG	Army Enlisted Accessions	Population Estimate* of 18-39 yr olds w/HSDG	Army Enlisted	Population Estimate* of 25-54 yr olds w/BA Degree	Army Officers
White	57%	62%	57%	60%	73%	72%
Black	18%	20%	17%	21%	9%	13%
Hispanic	20%	13%	22%	13%	8%	6%
Other	5%	5%	5%	6%	10%	9%

^{*} Source: U.S. Census, 2010 Population Estimates



FY11 ARMY PROFILE

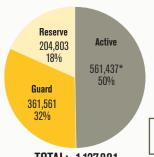


Headquarters, Department of the Army Deputy Chief of Staff of Personnel, G-1 Dr. Betty D. Maxfield, Chief Office of Army Demographics 703-697-2935 betty.d.maxfield.civ@mail.mil

The following data are based on numbers provided by the Army and the Defense Manpower Data Center, and are valid as of September 30, 2011.

TOTAL ARMY

Total Strength of the Army



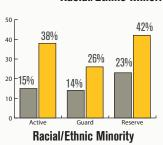
U.S. Military Academy

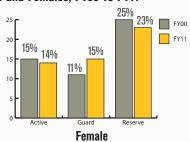
As of September 2011, there were 4,610 cadets enrolled at the U.S. Military Academy (16% females and 25% racial/ethnic minorities).

Females comprise 15.6% of the "Total" Army.

TOTAL: 1,127,801 * Includes sanctuary soldiers

Racial/Ethnic Minorities and Females, FY00 vs FY11





ACTIVE COMPONENT ARMY

▲ Soldiers

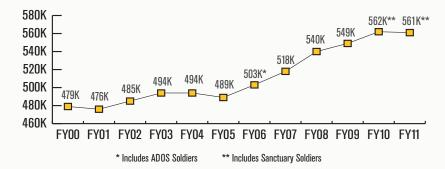
FY10	FY11				
74,577	64,019				
70,026	61,942				
Non-Prior Service Demographics					
16%	16%				
19%	20%				
12%	13%				
99%	99%				
	74,577 70,026 ce Demographics 16% 19% 12%				

^{*} Percentage based on NPS accessions minus Tier Two Attrition Screen (TTAS) Program

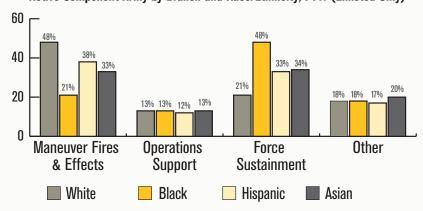
FY11 Education-Active Component

	Enlisted	Commissioned	Warrant
Less than HSDG	<1%	0%	< 1%
HSDG/GED	88%	7%	57%
AA	4%	<1%	16%
BA	5%	52%	22%
Masters +	<1%	39%	5%

Active Component Army, FY00-FY11



Active Component Army by Branch and Race/Ethnicity, FY11 (Enlisted Only)



(Percentages are calculated by dividing the number of Soldiers in various race/ethnic categories AND Branch by the total number in the specified Branch.)

Active Component Army by Race/Ethnicity, FY11

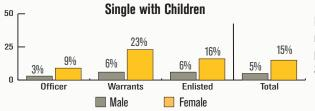
	Officer	Warrant	Enlisted	Total
White	72%	62%	60%	62%
Black	13%	19%	21%	20%
Hispanic	6%	8%	13%	11%
Asian	5%	2%	4%	4%
Other	4%	9%	2%	3%
TOTAL	81,698	15,853	463,886	561,437
TOTAL ACTIVE	15%	3%	83%	100%

▲ Active Component Family

MARRIED BY GENDER	Male	Female	Total
Officer	70%	51%	67%
Warrant	85%	54%	82%
Enlisted	59%	47%	58%
TOTAL	298,047	36,480	334,527
TOTAL MARRIED	61%	48%	60%

Since FY00, the marital rate for Enlisted Soldiers has steadily increased, while the rates for Officers/Warrants have decreased.

DUAL MILITARY MARRIAGES (% of all marriages)	Male	Female	Total
Officer	5%	41%	10%
Warrant	5%	50%	8%
Enlisted	5%	40%	9%
TOTAL	5 %	40%	9%



Female Soldiers are far more likely to be single parents than are male Soldiers.

FAMILY MEMBERS	Total
Spouses	315,559
Children	577,850
Other Dependents	6,056
TOTAL	899,465

NATIONAL GUARD

▲ Soldiers

3 Solutiers				
	Officer	Warrant	Enlisted	Total
White	81%	86%	73%	74%
Black	8%	5%	14%	13%
Hispanic	5%	4%	9%	8%
Asian	3%	1%	3%	3%
Other	3%	2%	2%	2%
TOTAL	35,358	8,230	317,973	361,561
TOTAL NG	10%	2%	88%	100%