

PASE REPORT
Policy Analysis &
System
Evaluation

Kamehameha Schools

Presented by
Nolan J. Malone

to the
Subcommittee on
Populations

Los Angeles, CA

# Hawaiian Matters:

Data Considerations for Native Hawaiian and Pacific Islander Populations

NCVHS Subcommittee on Populations 22 May 2003 Los Angeles, California





#### **PASE REPORT**

Policy Analysis & System Evaluation

Kamehameha Schools

Presented by
Nolan J. Malone

to the
Subcommittee on
Populations

Los Angeles, CA

## Overview

- Data Definitions
  - Grouped race categories
  - Multiple races
  - Bridges between old & new definitions
- Data Sources
  - Small populations
  - Respondents
  - Cross-sectional vs. longitudinal data
- Data Quality
  - Health issues
  - Language & culture
- Recommendations

## PASE REPORT Policy Analysis &

System
Evaluation

Kamehameha Schools

Presented by
Nolan J. Malone

to the
Subcommittee on
Populations

Los Angeles, CA

# Definitions: Grouped Data

- Some statistical organizations continue to report "API" as a single group.
- Although convenient, grouping broad racial/ethnic groups washes over salient differences.
- OMB Directive No. 15 Revisions: NHOPI

## **Hawaiian Matters**

Data Considerations for Native Hawaiian and Pacific Islander Populations

### **PASE REPORT**

Policy Analysis & System Evaluation

Kamehameha Schools

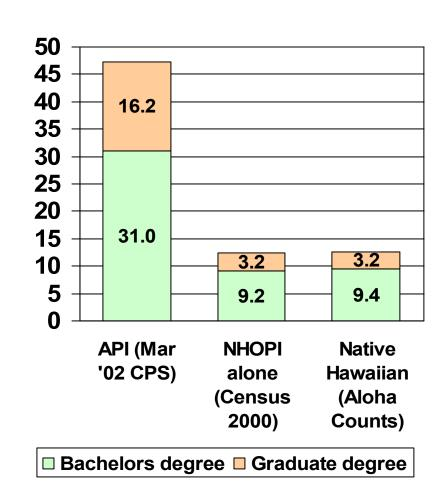
Presented by
Nolan J. Malone

to the
Subcommittee on
Populations

Los Angeles, CA

# Example: Educational attainment

- Figures for "Asian/Pacific Islander" from March 2002 CPS suggest high attainment among Hawaiians.
- Census 2000 (SF3) data show lower estimates for "Native Hawaiian and Other Pacific Islanders"
- Aloha Counts (special Census 2000 tabulations) isolate estimates to Hawaiians alone.



### PASE REPORT

Policy Analysis & System Evaluation

Kamehameha Schools

Presented by
Nolan J. Malone

to the
Subcommittee or
Populations

Los Angeles, CA

# Definitions: Multiple Races

- Only 1/3 of all Hawaiians reported a single race in Census 2000.
- Although a recent phenomenon in federal statistics...
- ... Long history of interracial marriage and multi-racial population in Hawai`i.





### **PASE REPORT**

Policy Analysis & System Evaluation

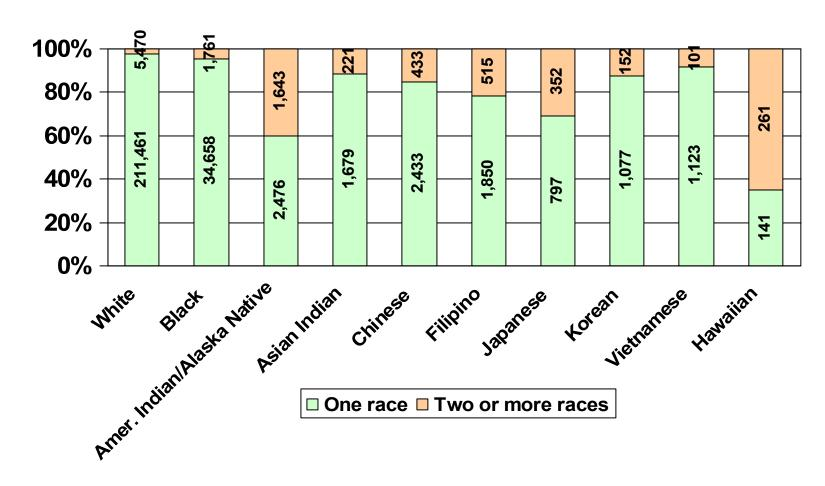
Kamehameha Schools

Presented by
Nolan J. Malone

to the
Subcommittee on
Populations

Los Angeles, CA

# Example: Multiple Races



Source: Census 2000, Summary File 2, U.S. Census Bureau.



### **PASE REPORT**

Policy Analysis & System Evaluation

Kamehameha Schools

Presented by
Nolan J. Malone

to the
Subcommittee on
Populations

Los Angeles, CA

# Definitions: Bridges

- Racial classifications can change over time
- Conflict between consistency and quality of the data
- OMB Directive No. 15 Revisions:
  - Institute changes by 2003
  - Provide bridges between old & new data



#### **PASE REPORT**

Policy Analysis & System Evaluation

Kamehameha Schools

Presented by
Nolan J. Malone

to the
Subcommittee on
Populations

Los Angeles, CA

## Overview

- Data Definitions
  - Grouped race categories
  - Multiple races
  - Bridges among old & new definitions
- Data Sources
  - Small populations
  - Respondents
  - Cross-sectional vs. longitudinal data
- Data Quality
  - Health issues
  - Language & culture
- Recommendations



### PASE REPORT

Policy Analysis & System Evaluation

Kamehameha Schools

Presented by
Nolan J. Malone

to the
Subcommittee on
Populations

Los Angeles, CA

## **Data Sources**

- What are the current obstacles to collecting data on Native Hawaiians?
- Are these barriers unique to the Native Hawaiian population?
- What types of data are needed?



# PASE REPORT Policy Analysis & System Evaluation

Kamehameha Schools

Presented by
Nolan J. Malone

to the
Subcommittee on
Populations

Los Angeles, CA

# Sources: Small Population

- Although it is difficult (and expensive) to capture Hawaiians using random sampling techniques...
- ..Sufficient sample sizes are needed in order to conduct statistical analyses
- Over-sampling under review:
  - Stratified, cluster techniques
  - Geography not necessarily the answer

### PASE REPORT

Policy Analysis & System Evaluation

Kamehameha Schools

Presented by Nolan J. Malone

to the Subcommittee on **Populations** 

Los Angeles, CA

# Example: NHOPI on Mainland

All geographic entities (outside Hawai`i) with at least 20% NHOPI

At least 20% NHOPI	Number of block groups	Number of Census tracts
Alone (one race)	5	1
Alone or in combination (one or more races)	9	2

Source: Special Census 2000 tabulations performed by the U.S. Census Bureau for the Race and Ethnicity Advisory Council (REAC), May, 2003.



### **PASE REPORT**

Policy Analysis & System Evaluation

Kamehameha Schools

Presented by
Nolan J. Malone

to the
Subcommittee on
Populations

Los Angeles, CA

# Sources: Respondents

- Among Hawaiians, "in-person" efforts more culturally acceptable than "detached" methods.
- Concepts of o hana, pono, malama affect relationships with respondents.
- Attention to cultural differences can result in successful coverage.



### PASE REPORT

Policy Analysis & System Evaluation

Kamehameha Schools

Presented by
Nolan J. Malone

to the
Subcommittee on
Populations

Los Angeles, CA

# Sources: Longitudinal Data

- Most current data sources are crosssectional in nature
- Trends are crucial in on-going analyses of Native Hawaiian wellbeing and health
- Longitudinal analysis especially suited to Hawaii owing to uniqueness of (relative) geographic isolation





#### **PASE REPORT**

Policy Analysis & System Evaluation

Kamehameha Schools

Presented by
Nolan J. Malone

to the
Subcommittee on
Populations

Los Angeles, CA

## Overview

- Data Definitions
  - Grouped race categories
  - Multiple races
  - Bridges among old & new definitions
- Data Sources
  - Small populations
  - Respondents
  - Cross-sectional vs. longitudinal data
- Data Quality
  - Health issues
  - Language & culture
- Recommendations

### **PASE REPORT**

Policy Analysis & System Evaluation

Kamehameha Schools

Presented by
Nolan J. Malone

to the
Subcommittee on
Populations

Los Angeles, CA

# Quality: Health Issues

- Current research shows Hawaiians:
  - Are less likely to be insured or to seek treatment
  - Are more likely experience domestic violence or substance abuse
- Important measures:
  - Help-seeking and risk behaviors
  - Chronic illnesses, cancer, obesity
  - Detection and treatment



## **Hawaiian Matters**

Data Considerations for Native Hawaiian and Pacific Islander Populations

### PASE REPORT

Policy Analysis & System Evaluation

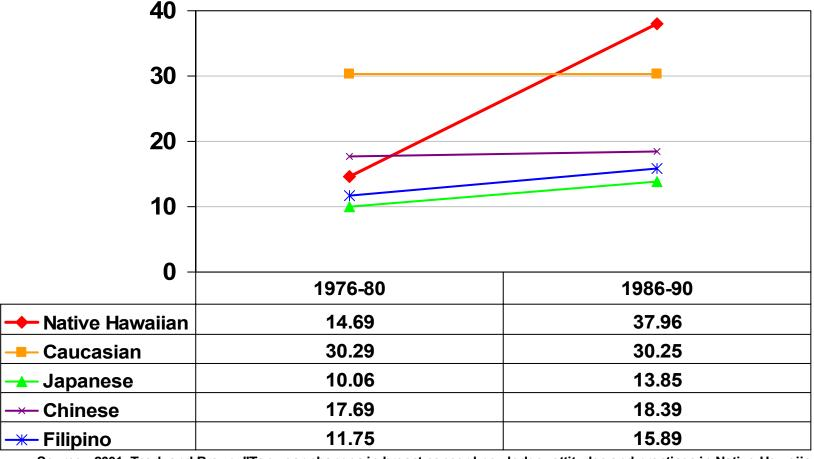
Kamehameha Schools

Presented by Nolan J. Malone

to the Subcommittee on **Populations** 

Los Angeles, CA

# Example: Breast Cancer Mortality Rates in Hawai`i: 1976-80 and 1986-90 (Rates age-adjusted per 100,000 [1970 US Population])



Source: 2001. Tsark and Braun. "Ten-year changes in breast cancer knowledge, attitudes and practices in Native Hawaiian women." Pacific Health Dialog 8(2):280-289.



### PASE REPORT

Policy Analysis & System Evaluation

Kamehameha Schools

Presented by
Nolan J. Malone

to the
Subcommittee on
Populations

Los Angeles, CA

# Quality: Language & Culture

- Language revival
- Native Hawaiian health practices
- Differing family structures
- Western vs. Hawaiian values and priorities





#### **PASE REPORT**

Policy Analysis & System Evaluation

Kamehameha Schools

Presented by
Nolan J. Malone

to the
Subcommittee on
Populations

Los Angeles, CA

## Overview

- Data Definitions
  - Grouped race categories
  - Multiple races
  - Bridges among old & new definitions
- Data Sources
  - Small populations
  - Respondents
  - Cross-sectional vs. longitudinal data
- Data Quality
  - Health issues
  - Language & culture
- Recommendations





# PASE REPORT Policy Analysis & System

Evaluation

Kamehameha Schools

Presented by
Nolan J. Malone

to the
Subcommittee on
Populations

Los Angeles, CA

## Recommendations

- Improve coverage of Native Hawaiians
  - Over-sampling, targeted surveys, etc.
  - Especially on mainland
- Collect and report detailed race groups
  - Disaggregate traditional "API" group
- Develop longitudinal data sets
  - Trend analysis, individual development
- Consider cultural factors
  - Language, community and aloha





### PASE REPORT

Policy Analysis & System Evaluation

Kamehameha Schools

Presented by
Nolan J. Malone

to the
Subcommittee on
Populations

Los Angeles, CA

# In Hawai i: Data Sources

- State DOH data sources
  - Hawai`i Health Survey
  - Behavioral Risk Factors Surveillance System
  - Hawai i Annual Vital Statistics
- Other data sources
  - Hawaiian Community Survey
  - The State of Hawai`i Data Book
  - Hawai`i Tumor Registry
  - Native Hawaiian Data Book





### PASE REPORT

Policy Analysis & System Evaluation

Kamehameha Schools

Presented by
Nolan J. Malone

to the
Subcommittee on
Populations

Los Angeles, CA

# In Hawai i: Talk Story

- Face-to-face interviews
- Language flexibility: Hawaiian, Hawaiian Pidgin, Tagalog, etc.
- Talk story
- Communication of results





### **PASE REPORT**

Policy Analysis & System Evaluation

Kamehameha Schools

Presented by
Nolan J. Malone

to the
Subcommittee on
Populations

Los Angeles, CA

# In Hawai i: Community

- Hawai`i DOH
- Papa Ola Lokahi
- University of Hawai`i's
   John A. Burns School of Medicine
- Kamehameha Schools PASE
- Hawai`i DOE
- Office of Hawaiian Affairs (OHA)



## **Hawaiian Matters**

Data Considerations for Native Hawaiian and Pacific Islander Populations

#### **PASE REPORT**

Policy Analysis & System Evaluation

Kamehameha Schools

Presented by
Nolan J. Malone

to the
Subcommittee on
Populations

Los Angeles, CA

# Mahalo.