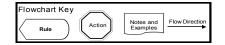
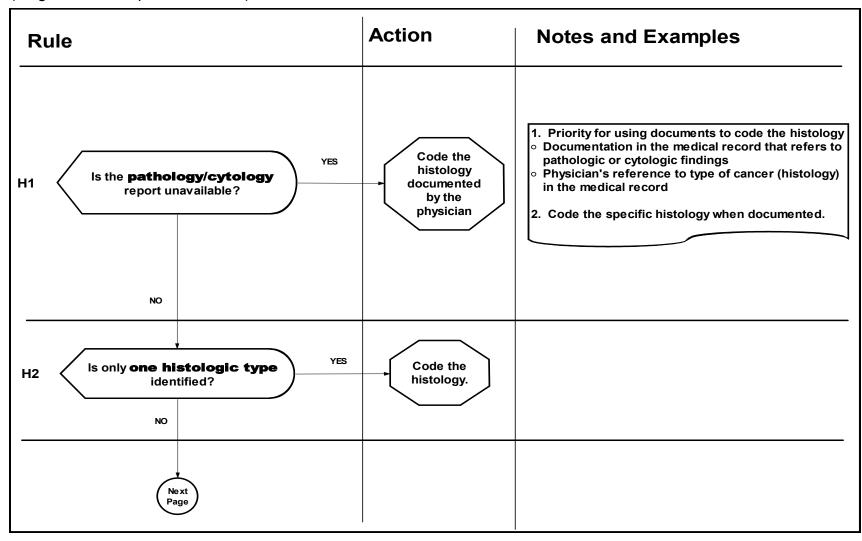
(C500-C509)

(Excludes lymphoma and leukemia M9590-9989 and Kaposi sarcoma M9140)

SINGLE TUMOR: IN SITU CARCINOMA ONLY

(Single Tumor; all parts are in situ)





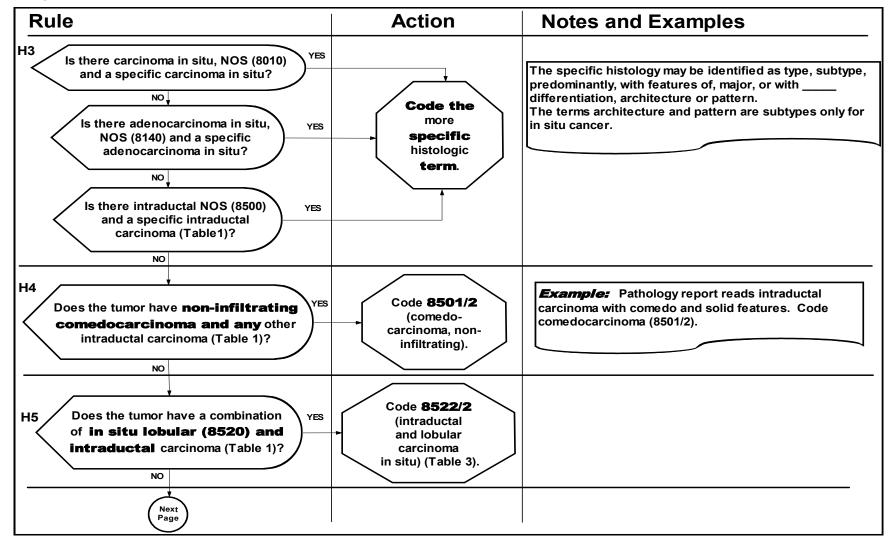
(C500-C509)

(Excludes lymphoma and leukemia M9590-9989 and Kaposi sarcoma M9140)

SINGLE TUMOR: IN SITU CARCINOMA ONLY

(Single Tumor; all parts are in situ)



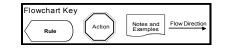


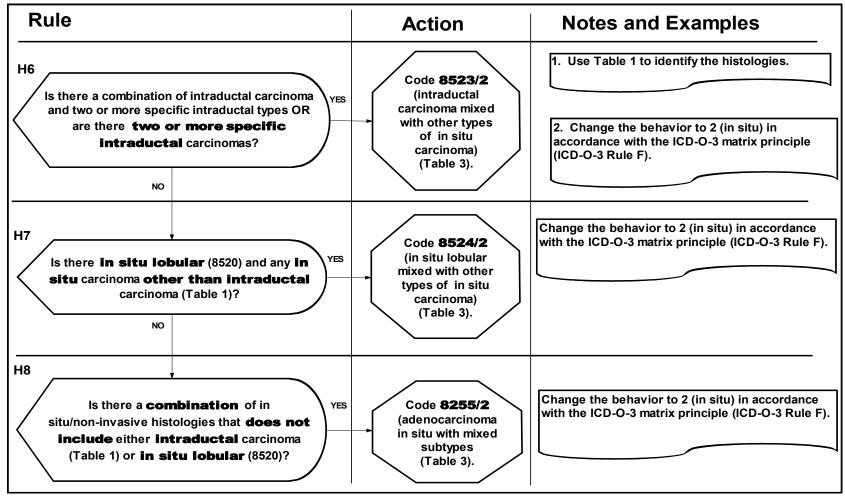
(C500-C509)

(Excludes lymphoma and leukemia M9590-9989 and Kaposi sarcoma M9140)

SINGLE TUMOR: IN SITU CARCINOMA ONLY

(Single Tumor; all parts are in situ)





This is the end of instructions for Single Tumor: In Situ Carcinoma Only. Code the histology according to the rule that fits the case.

(C500-C509)

(Excludes lymphoma and leukemia M9590-9989 and Kaposi sarcoma M9140)

SINGLE TUMOR: INVASIVE AND IN SITU CARCINOMA

(Single Tumor; in situ and invasive components)



Rule	Action	Notes and Examples
Does the tumor have invasive and in situ components? NO	Code the invasive histology.	1. Ignore the in situ terms. 2. This is a change from the previous histology coding rules and is different from ICD-O-3 rules. This change was made in collaboration with the ICD-O-3 editors. The consensus was the invasive component of the tumor better explains the likely disease course and survival category. Using these new rules, combinations of invasive duct and in situ lobular are coded to invasive duct (8500/3) rather than the combination code for duct and lobular carcinoma (8522/3)
ERROR: Confirm Multiple Primary Rule application and then go to H1 - H8 or H10 - H29		

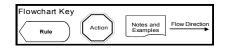
This is the end of instructions for Single Tumor: Invasive and In Situ Carcinoma. Code the histology according to the rule that fits the case.

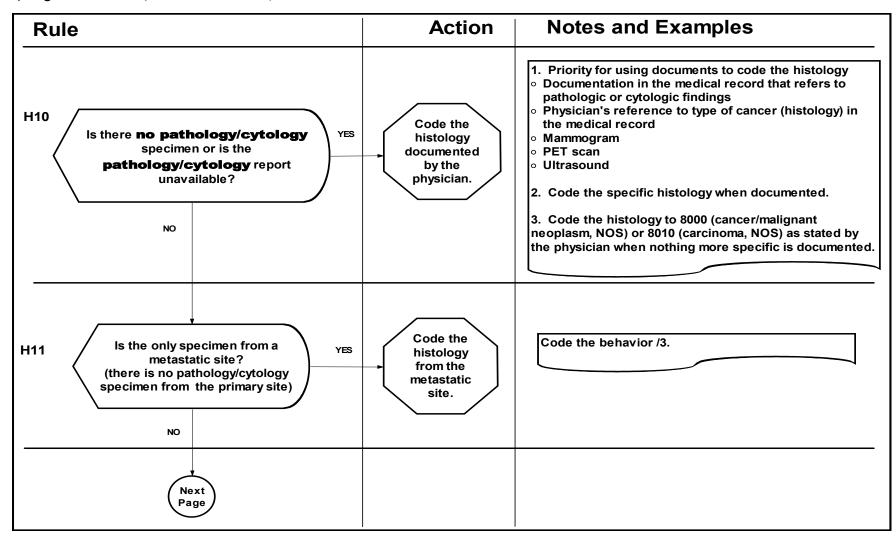
(C500-C509)

(Excludes lymphoma and leukemia M9590-9989 and Kaposi sarcoma M9140)

SINGLE TUMOR: INVASIVE CARCINOMA ONLY

(Single Tumor; all parts are invasive)



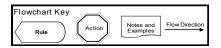


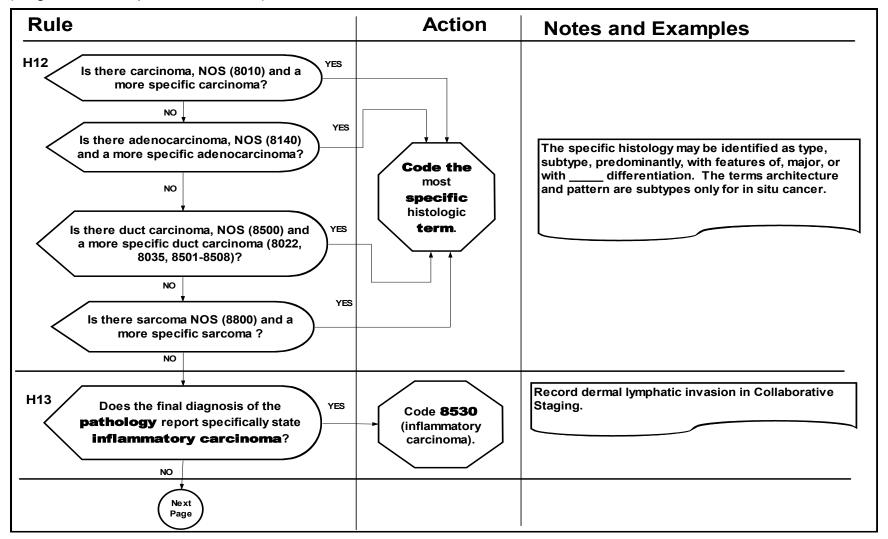
(C500-C509)

(Excludes lymphoma and leukemia M9590-9989 and Kaposi sarcoma M9140)

SINGLE TUMOR: INVASIVE CARCINOMA ONLY

(Single Tumor; all parts are invasive)



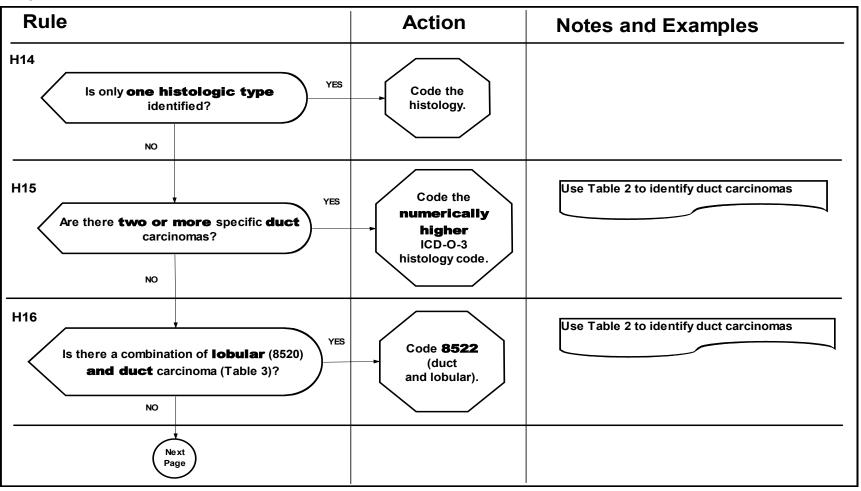


(C500-C509)

(Excludes lymphoma and leukemia M9590-9989 and Kaposi sarcoma M9140)

Notes and Examples Flow Direction

SINGLE TUMOR: INVASIVE CARCINOMA ONLY (Single Tumor; all parts are invasive)



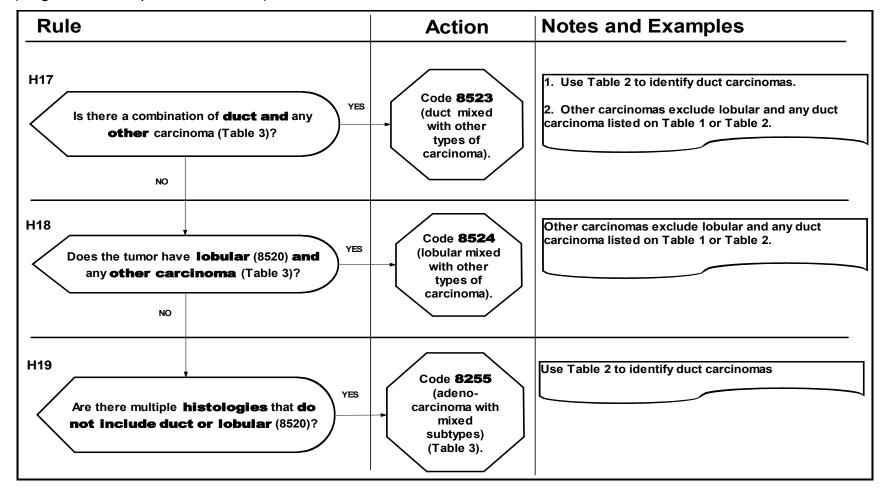
(C500-C509)

(Excludes lymphoma and leukemia M9590-9989 and Kaposi sarcoma M9140)

SINGLE TUMOR: INVASIVE CARCINOMA ONLY

(Single Tumor; all parts are invasive)





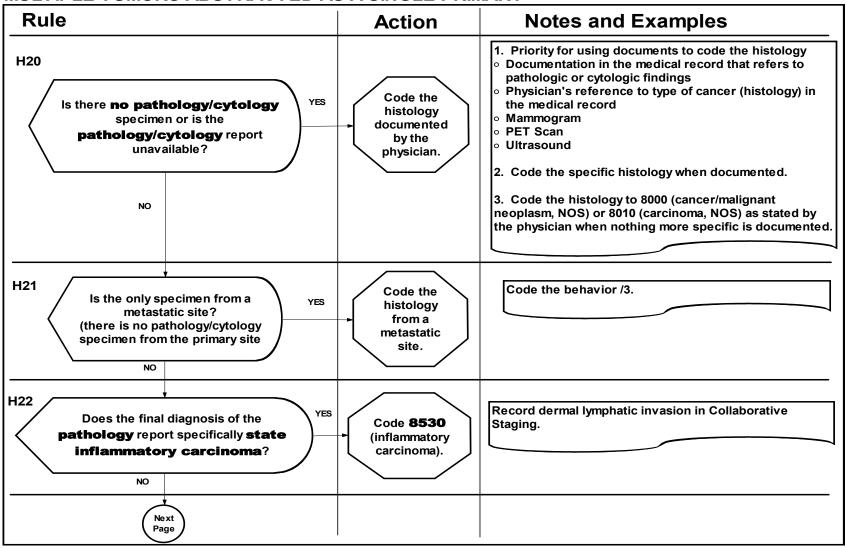
This is the end of instructions for Single Tumor: Invasive Carcinoma Only. Code the histology according to the rule that fits the case.

(C500-C509)

(Excludes lymphoma and leukemia M9590-9989 and Kaposi sarcoma M9140)



MULTIPLE TUMORS ABSTRACTED AS A SINGLE PRIMARY

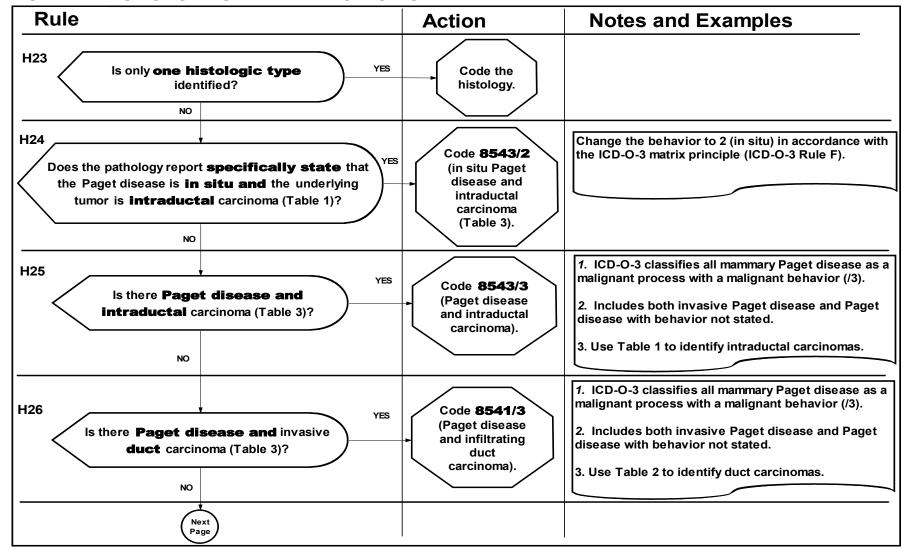


(C500-C509)

(Excludes lymphoma and leukemia M9590-9989 and Kaposi sarcoma M9140)

Flowchart Key Rule Action Notes and Examples Flow Direction

MULTIPLE TUMORS ABSTRACTED AS A SINGLE PRIMARY

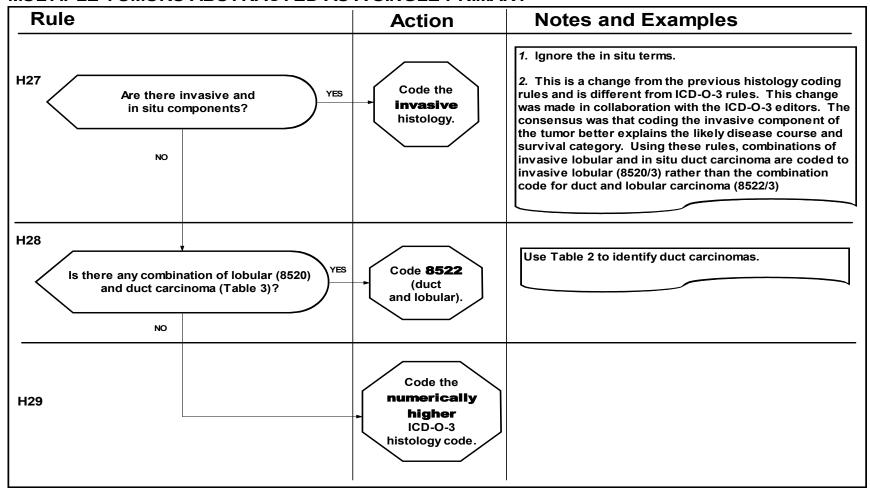


(C500-C509)

(Excludes lymphoma and leukemia M9590-9989 and Kaposi sarcoma M9140)

Flowchart Key Rule Action Notes and Examples Flow Direction

MULTIPLE TUMORS ABSTRACTED AS A SINGLE PRIMARY



This is the end of instructions for Multiple Tumors Abstracted as a Single Primary. Code the histology according to the rule that fits the case.

Breast Histo

This page left blank