Kidney Multiple Primary Rules - Flow chart

(C649)

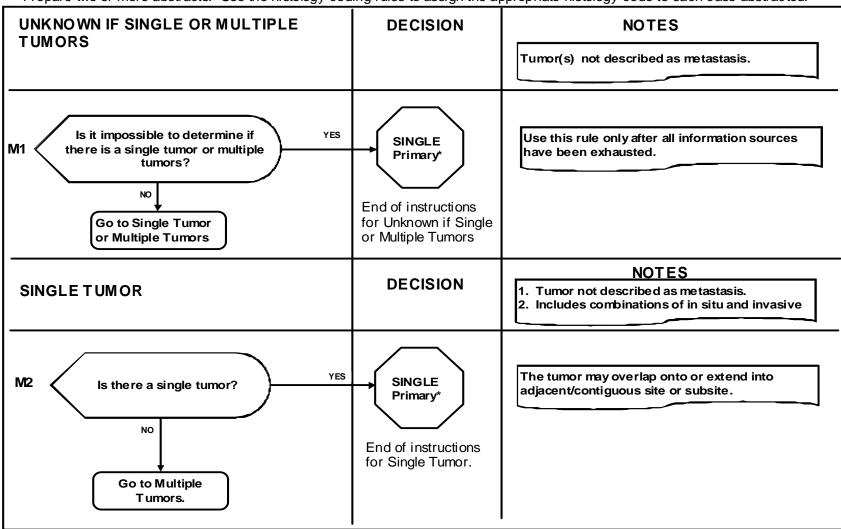
(Excludes lymphoma and leukemia M9590-9989 and Kaposi sarcoma M9140)

- Prepare one abstract. Use the histology coding rules to assign the appropriate histology code.
- ** Prepare two or more abstracts. Use the histology coding rules to assign the appropriate histology code to each case abstracted.

HowDirection

Decision

question



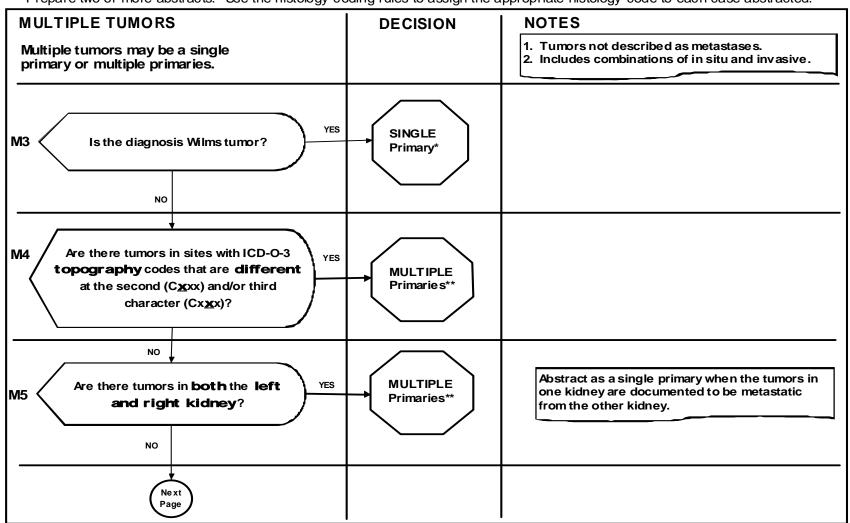
Kidney Multiple Primary Rules - Flowchart

(C649)

(Excludes lymphoma and leukemia M9590-9989 and Kaposi sarcoma M9140)

- * Prepare one abstract. Use the histology coding rules to assign the appropriate histology code.
- ** Prepare two or more abstracts. Use the histology coding rules to assign the appropriate histology code to each case abstracted.

Flowchart Key



Kidney Multiple Primary Rules - Flow chart

(C649)

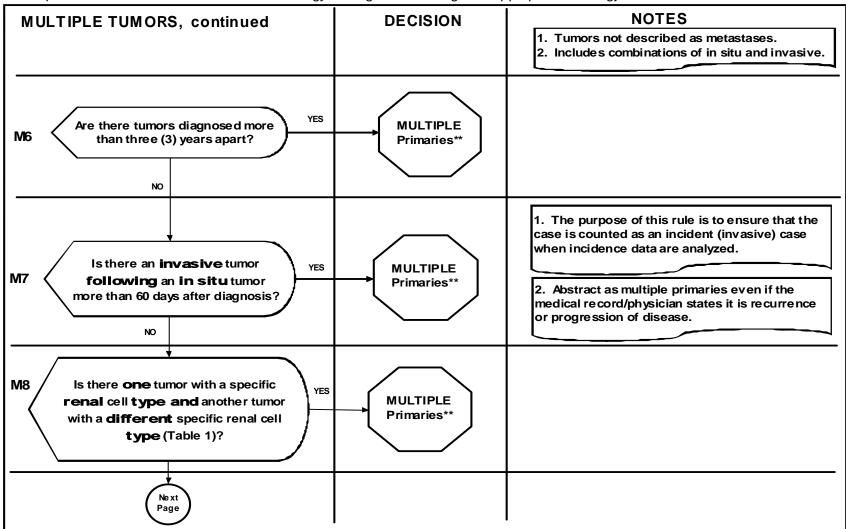
(Excludes lymphoma and leukemia M9590-9989 and Kaposis arcoma M9140)

- * Prepare one abstract. Use the histology coding rules to assign the appropriate histology code.
- ** Prepare two or more abstracts. Use the histology coding rules to assign the appropriate histology code to each case abstracted.

Flowchart Kev

question

Flow Direction



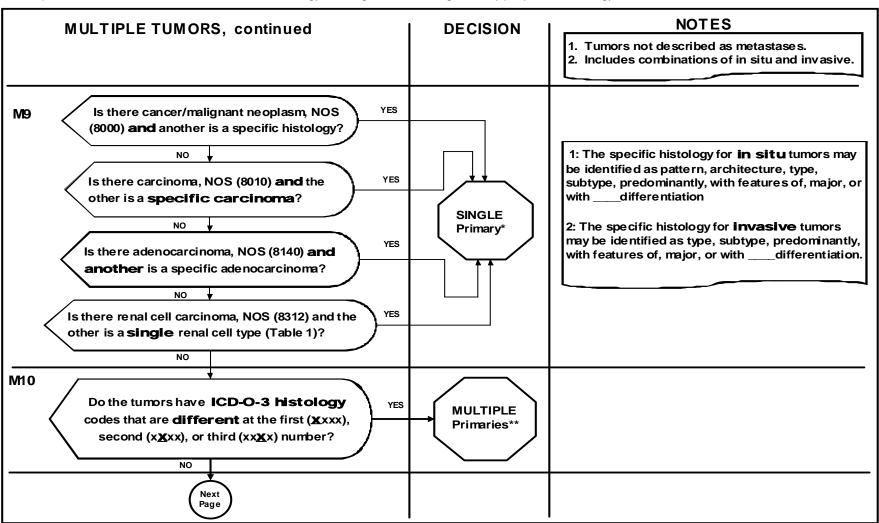
Kidney Multiple Primary Rules - Flow chart

(C649)

(Excludes lymphoma and leukemia M9590-9989 and Kaposi sarcoma M9140)

- * Prepare one abstract. Use the histology coding rules to assign the appropriate histology code.
- ** Prepare two or more abstracts. Use the histology coding rules to assign the appropriate histology code to each case abstracted.

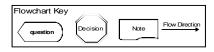
HowDirection



Kidney Multiple Primary Rules - Flowchart

(C649)

(Excludes lymphoma and leukemia M9590-9989 and Kaposi sarcoma M9140)



- * Prepare one abstract. Use the histology coding rules to assign the appropriate histology code.
- ** Prepare two or more abstracts. Use the histology coding rules to assign the appropriate histology code to each case abstracted.

