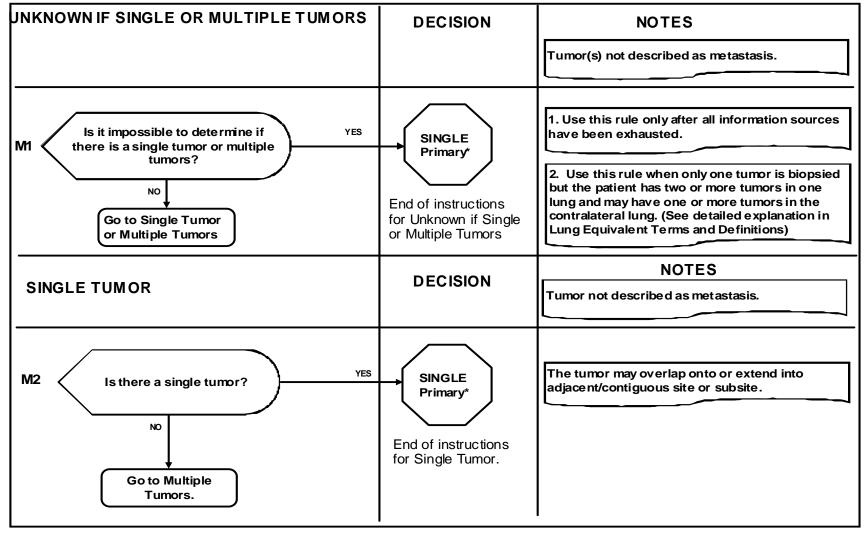
(C340 - C349)

(Excludes lymphom a and leukemia M9590-9989 and Kaposis arcom a M9140)

- * Prepare one abstract. Use the histology coding rules to assign the appropriate histology code.
- ** Prepare two or more abstracts. Use the histology coding rules to assign the appropriate histology code to each case abstracted.



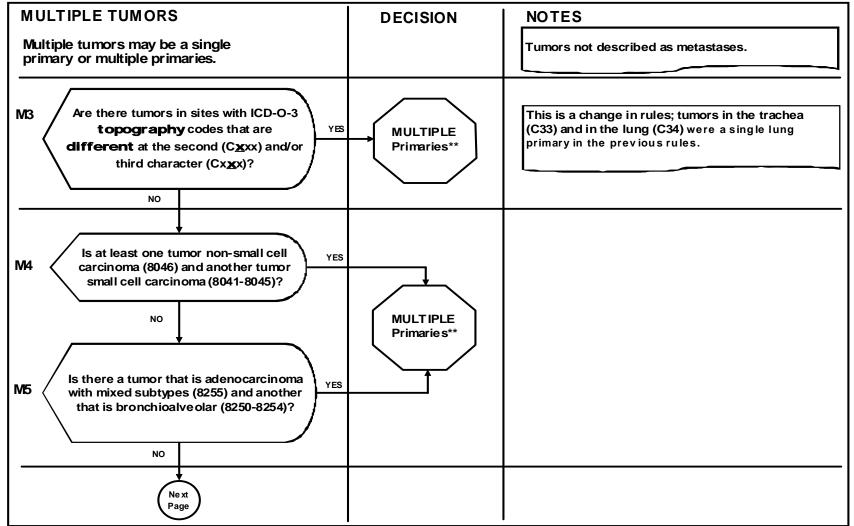
Flowchart Key

Lung MP

(C340 - C349)

(Excludes lymphoma and leukemia M9590-9989 and Kaposi sarcoma M9140)

- * Prepare one abstract. Use the histology coding rules to assign the appropriate histology code.
- ** Prepare two or more abstracts. Use the histology coding rules to assign the appropriate histology code to each case abstracted.

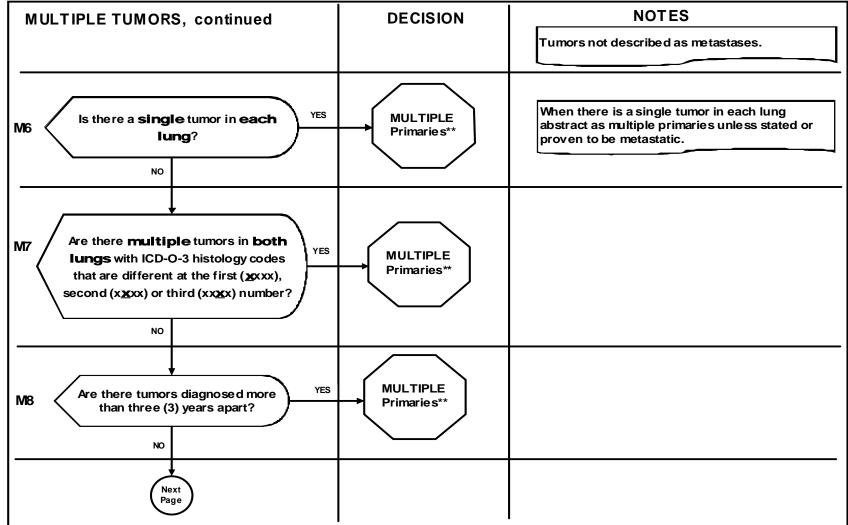


Flowchart Key question RowDiredion RowDiredion

(C340 - C349)

(Excludes lymphoma and leukemia M9590-9989 and Kaposi sarcoma M9140)

- * Prepare one abstract. Use the histology coding rules to assign the appropriate histology code.
- ** Prepare two or more abstracts. Use the histology coding rules to assign the appropriate histology code to each case abstracted.



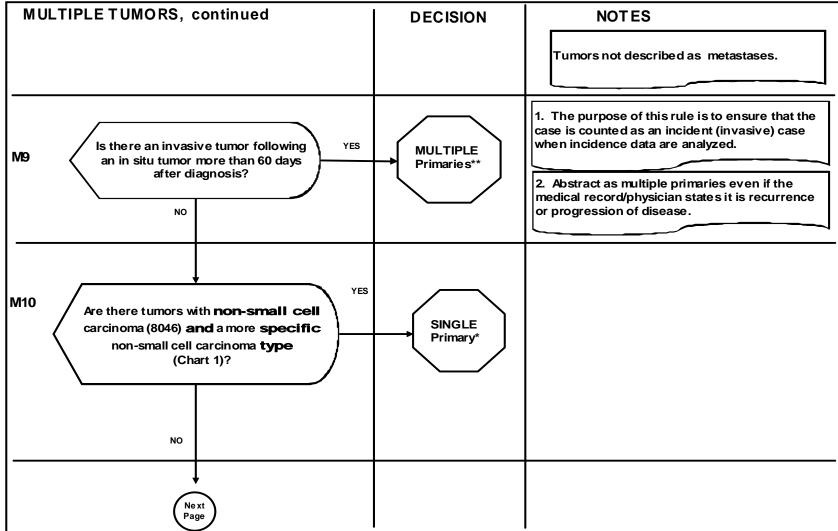


Lung MP

(C340 - C349)

(Excludes lymphom a and leukemia M9590-9989 and Kaposi sarcom a M9140)

- * Prepare one abstract. Use the histology coding rules to assign the appropriate histology code.
- ** Prepare two or more abstracts. Use the histology coding rules to assign the appropriate histology code to each case abstracted.





(C340 - C349)

(Excludes lymphoma and leukemia M9590-9989 and Kaposisarcoma M9140)

- * Prepare one abstract. Use the histology coding rules to assign the appropriate histology code.
- ** Prepare two or more abstracts. Use the histology coding rules to assign the appropriate histology code to each case abstracted.

