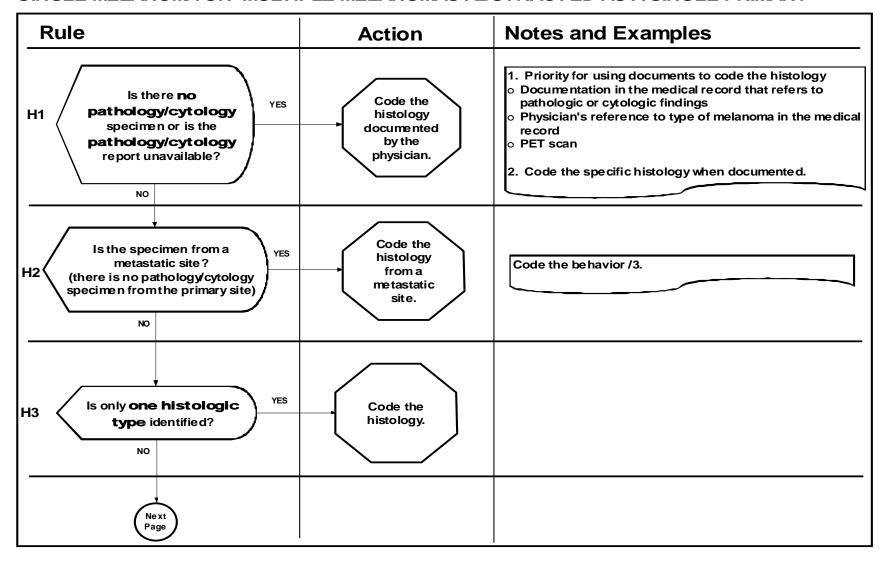
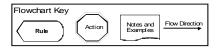
(C440 - C449 with Histology 8720 - 8780) (Excludes melanoma of any other site)



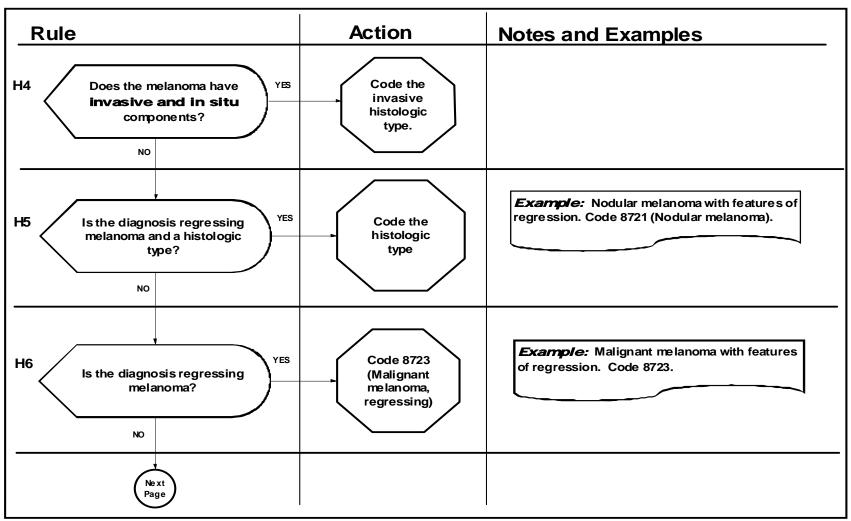
### SINGLE MELANOMA OR MULTIPLE MELANOMAS ABSTRACTED AS A SINGLE PRIMARY



(C440 - C449 with Histology 8720 - 8780) (Excludes melanoma of any other site)



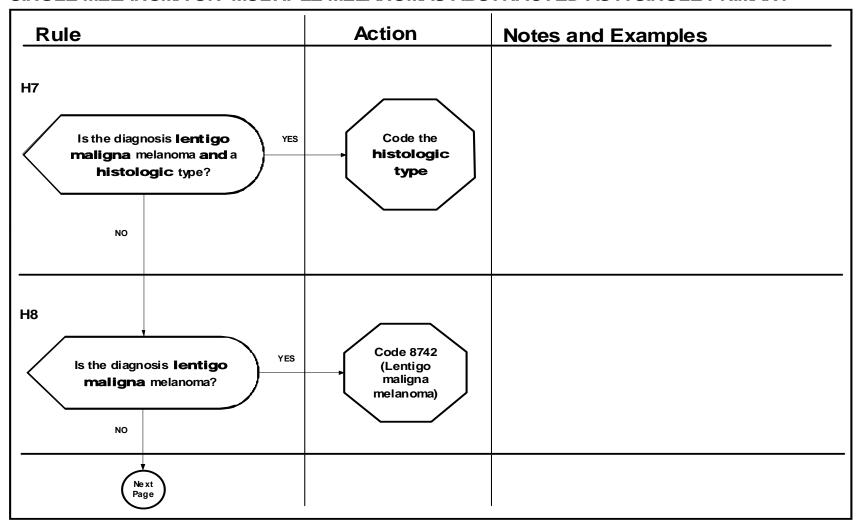
### SINGLE MELANOMA OR MULTIPLE MELANOMAS ABSTRACTED AS A SINGLE PRIMARY



(C440 - C449 with Histology 8720 - 8780) (Excludes melanoma of any other site)



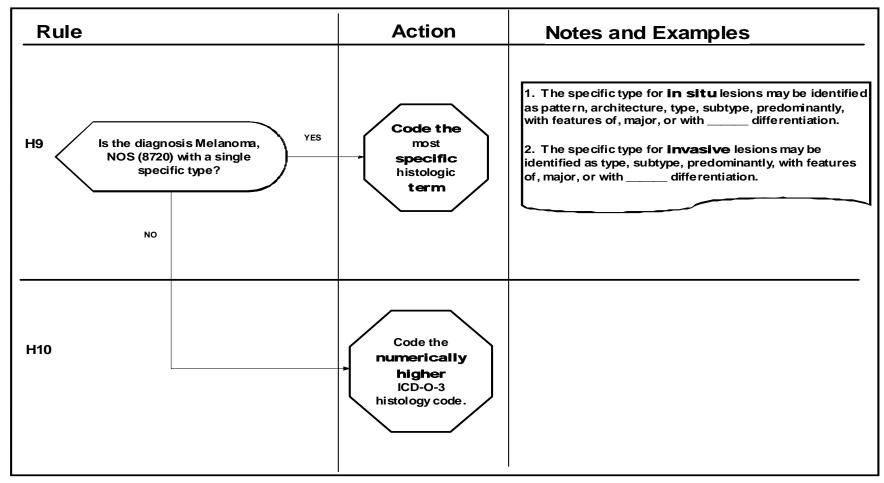
## SINGLE MELANOMA OR MULTIPLE MELANOMAS ABSTRACTED AS A SINGLE PRIMARY



(C440 - C449 with Histology 8720 - 8780) (Excludes melanoma of any other site)



## SINGLE MELANOMA OR MULTIPLE MELANOMAS ABSTRACTED AS A SINGLE PRIMARY



This is the end of instructions for Single Melanoma or Multiple Melanomas Abstracted as a Single Primary. Code the histology according to the rule that fits the case.

Melanoma Histo

This page left blank