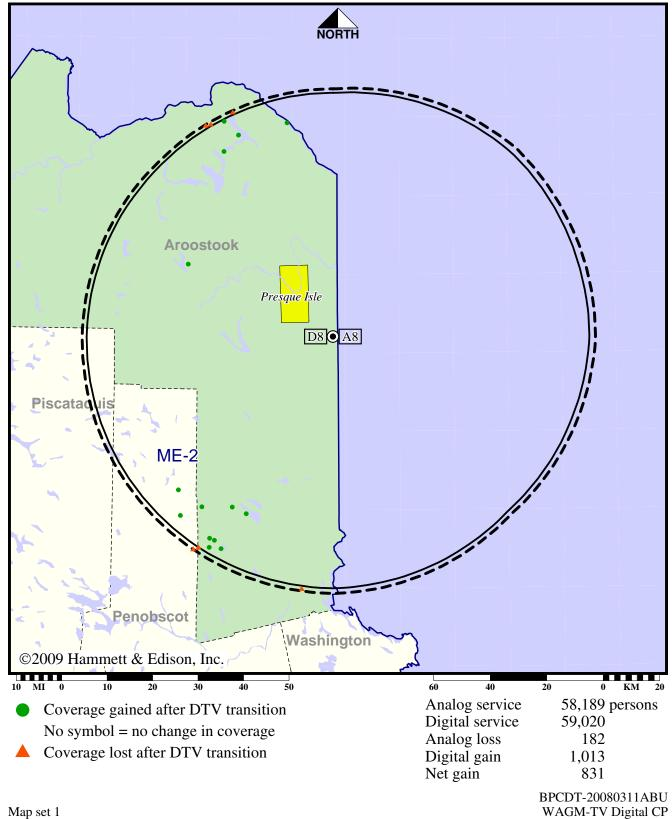
#### Station WAGM-TV • Analog Channel 8, DTV Channel 8 • Presque Isle, ME

# **Expected Operation on June 13: Granted Construction Permit**

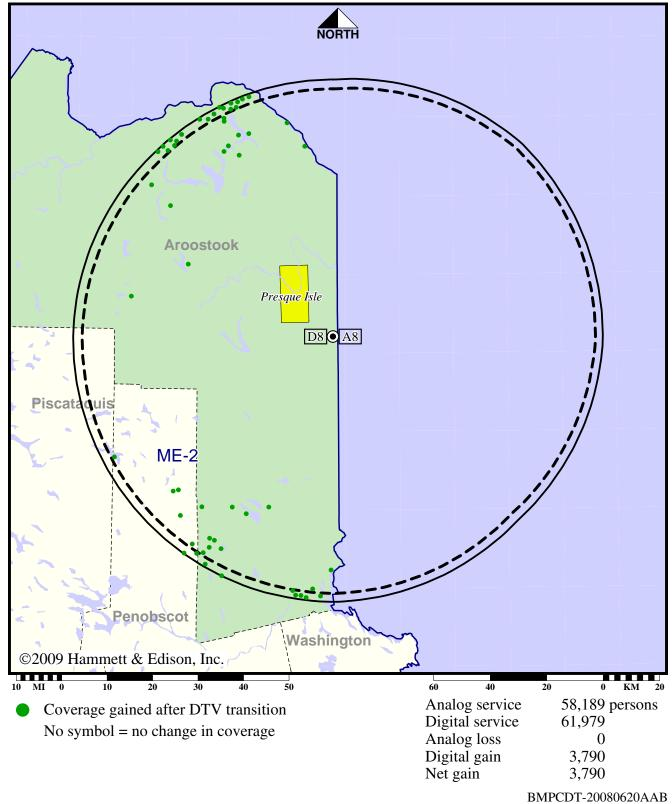
Digital CP (solid): 3.70 kW ERP at 350 m HAAT, Networks: CBS, Fox vs. Analog (dashed): 120 kW ERP at 350 m HAAT, Network: CBS



### Station WAGM-TV • Analog Channel 8, DTV Channel 8 • Presque Isle, ME

## **Approved Post-Transition Operation: Granted Construction Permit**

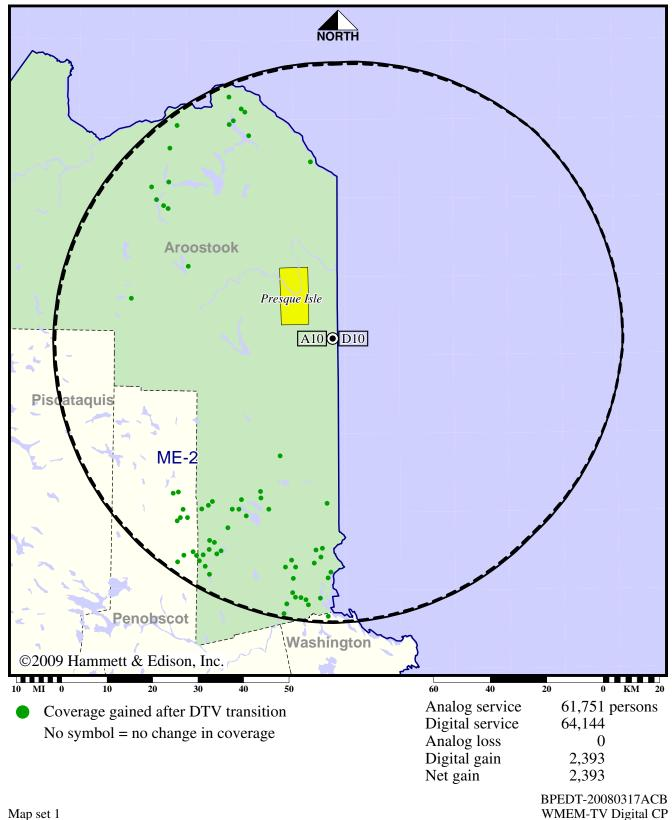
Digital CP (solid): 6.90 kW ERP at 350 m HAAT, Networks: CBS, Fox vs. Analog (dashed): 120 kW ERP at 350 m HAAT, Network: CBS



### Station WMEM-TV • Analog Channel 10, DTV Channel 10 • Presque Isle, ME

# **Expected Operation on June 13: Granted Construction Permit**

Digital CP (solid): 14.5 kW ERP at 353 m HAAT, Network: PBS vs. Analog (dashed): 281 kW ERP at 353 m HAAT, Network: PBS



## Station WMEM-TV • Analog Channel 10, DTV Channel 10 • Presque Isle, ME

## **Approved Post-Transition Operation: Granted Construction Permit**

Digital CP (solid): 14.5 kW ERP at 353 m HAAT, Network: PBS vs. Analog (dashed): 281 kW ERP at 353 m HAAT, Network: PBS

