

### **Bureau of Justice Statistics**

### Statistical Tables

November 2010, NCJ 231822

# Federal Justice Statistics, 2008–Statistical Tables

These web-only statistical tables serve as a uniform reference on the annual activity, workloads, and outcomes associated with the federal criminal justice system. The data describe federal criminal case processing from arrest to imprisonment in 2008. Data are drawn from the federal agencies participating in the BJS-sponsored Federal Justice Statistics Program (FJSP): Drug Enforcement Administration (DEA), U.S. Marshals Service (USMS), Executive Office for U.S. Attorneys and Administrative Office of the U.S. Courts (AOUSC), U.S. Sentencing Commission (USSC), and the Federal Bureau of Prisons (BOP).

These tables were prepared by the Urban Institute under the supervision of Mark Motivans of the Bureau of Justice Statistics (BJS). They were prepared under BJS grant number 06-BJ-CXK004. Principal staff at the Urban Institute are William Adams, Julie Samuels, Barbara Parthasarathy, Kamala Mallik Kane, KeDeuk Kim, Jessica Kelly, and Sybil Mendonca.

### Federal Justice Statistics 2008 - Statistical Tables NCJ 231822

Federal Justice Statistics, 2008 - Statistical Tables describe criminal case processing in the federal justice system, including arrest and booking through sentencing and corrections. These statistical tables present the number of suspects arrested and booked by the U.S. Marshals Service, suspects in matters investigated and prosecuted by U.S. attorneys, defendants adjudicated and sentenced in U.S. district court, and characteristics of federal prisoners and offenders under federal supervision.

Data are from the BJS-sponsored Federal Justice Statistics Program (FJSP), which collects comprehensive information describing suspects and defendants processed in the federal criminal justice system, and annual data on workload, activities, and outcomes associated with federal criminal cases. The data presented in these tables were collected from the U.S. Marshals Service (USMS), Drug Enforcement Administration (DEA), Executive Office for U.S. Attorneys (EOUSA), Administrative Office of the U.S. Courts (AOUSC), U.S. Sentencing Commission (USSC), and the Federal Bureau of Prisons (BOP).

These web-only tables were prepared by the Urban Institute under the supervision of Mark Motivans of the Bureau of Justice Statistics (BJS). The tables were prepared under BJS grant number 06-BJ-CX-K004. Principal staff at the Urban Institute were William Adams, Julie Samuels, Kamala Mallik Kane, and Barbara Parthasarathy.

#### Section 1: Federal Law Enforcement and Prosecution

#### **Federal Arrests**

- **Table 1.1.** Suspects arrested for federal offenses and booked by U.S. Marshals Service, by offense, October 1, 2007–September 30, 2008
- **Table 1.2.** Suspects arrested for federal offenses and booked by U.S. Marshals Service, by federal law enforcement agency, October 1, 2007–September 30, 2008
- **Table 1.3.** Characteristics of federal arrestees booked by U.S. Marshals Service, October 1, 2007–September 30, 2008
- **Table 1.4.** Characteristics of suspects arrested by Drug Enforcement Administration agents, by type of drug, October 1, 2007–September 30, 2008
- **Map 1.1.** Suspects arrested by the Drug Enforcement Administration, by state of arrest, October 1, 2007-September 30, 2008
- **Table 1.5.** Warrants cleared, by warrant type, October 1, 2007–September 30, 2008 (forthcoming)
- **Table 1.6.** Time from warrant initiation to clearance, by warrant characteristics, October 1, 2007–September 30, 2008 (forthcoming)

#### **Federal Investigations and Prosecutions**

- **Table 2.1.** Suspects in matters received by U.S. attorneys, by offense, October 1, 2007–September 30, 2008
- Map 2.1. Suspects referred to U.S. attorneys, by federal judicial district, October 1, 2007-September 30, 2008
- **Table 2.2.** Disposition of suspects in matters concluded, by offense, October 1, 2007–September 30, 2008
- **Table 2.3.** Basis for declination of prosecution by U.S. attorneys, October 1, 2007–September 30, 2008

#### Section 2: Federal Pretrial, Adjudication, Sentencing, and Appeals

#### **Federal Pretrial**

- **Table 3.1.** Defendants released prior to case disposition, by offense, October 1, 2007–September 30, 2008
- **Table 3.2.** Defendants released prior to case disposition, by defendant characteristics, October 1, 2007–September 30, 2008
- **Table 3.3.** Behavior of defendants released prior to trial whose cases were terminated, by offense, October 1, 2007–September 30, 2008

#### Federal Case Filings and Adjudication

- **Table 4.1.** Defendants in criminal cases commenced, by offense, October 1, 2007–September 30, 2008
- **Table 4.2.** Disposition of criminal cases terminated, by offense, October 1, 2007–September 30, 2008
- Table 4.3. Dispositions by U.S. magistrates, October 1, 2007–September 30, 2008
- Table 4.4. Characteristics of convicted offenders, October 1, 2007-September 30, 2008

#### **Federal Sentencing**

- **Table 5.1.** Sentence types for offenders sentenced in criminal cases terminated, by offense, October 1, 2007–September 30, 2008
- **Table 5.2.** Type and length of sentences imposed for sentenced offenders, by offense, October 1, 2007–September 30, 2008
- **Table 5.3.** Convicted offenders sentenced to incarceration, by offender characteristics, October 1, 2007–September 30, 2008
- **Table 5.4.** Average incarceration sentence lengths imposed, by offense and offender characteristics, October 1, 2007–September 30, 2008

#### **Federal Appeals**

- **Table 6.1.** Criminal appeals terminated, by type of criminal case and offense, October 1, 2007–September 30, 2008
- **Table 6.2.** Disposition of criminal appeals terminated, by offense, October 1, 2007–September 30, 2008
- **Table 6.3.** Criminal appeals cases terminated on the merits, by offense, October 1, 2007–September 30, 2008

#### **Section 3: Federal Corrections and Supervision**

#### Federal Supervision, Probation, and Parole

Table 7.1. Federal offenders under supervision, by offense,

October 1, 2007-September 30, 2008

Map 7.1. Defendants under federal supervision, by federal judicial district,

October 1, 2007-September 30, 2008

**Table 7.2.** Characteristics of federal offenders under supervision.

October 1, 2007-September 30, 2008

Table 7.3. Outcomes of probation supervision, by offense,

October 1, 2007-September 30, 2008

**Table 7.4.** Characteristics of offenders terminating probation supervision,

October 1, 2007-September 30, 2008

**Table 7.5.** Outcomes of supervised release, by offense,

October 1, 2007-September 30, 2008

Table 7.6. Characteristics of offenders terminating supervised release,

October 1, 2007-September 30, 2008

Table 7.7. Outcomes of parole, by offense, October 1, 2007-September 30, 2008

Table 7.8. Characteristics of offenders terminating federal parole,

October 1, 2007-September 30, 2008

#### **Federal Imprisonment**

Table 7.9. Admissions and releases of federal prisoners, by offense,

October 1, 2007-September 30, 2008

**Table 7.10.** Characteristics of the federal prison population,

October 1, 2007-September 30, 2008

**Table 7.11.** Average time to first release and percent of sentence served, for federal prisoners released by standard methods October 1, 2007-September 30, 2008

**Table 7.12.** Characteristics of first releases from prison, by offense, all releases,

October 1, 2007-September 30, 2008

These tables are part of a series. For a list of all in this series see the **publications page**.

Source: Federal Justice Statistics Reporting Program.

See also: Methodology, Glossary

Table 1.1. Suspects arrested for federal offenses and booked by U.S. Marshals Service, by offense, October 1, 2007–September 30, 2008

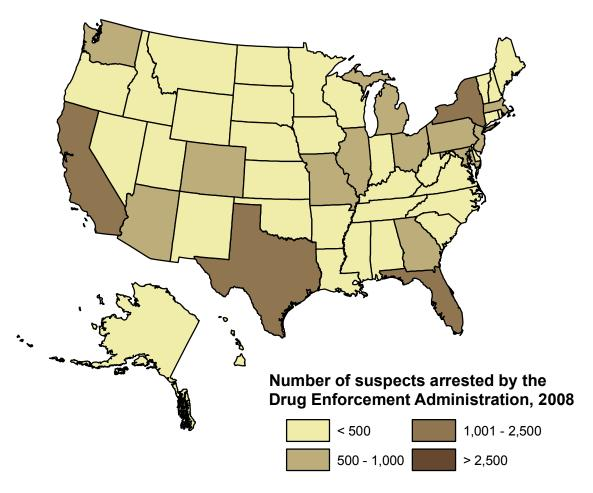
Most serious offense	Number	Percent
All offenses	175,556	100 %
Violent offenses	4,231	2.4 %
Murder	307	0.2
Negligent manslaughter	31	
Assault	1,095	0.6
Robbery	2,171	1.2
Sexual abuse	358	0.2
Kidnapping	97	0.1
Threatening communication	118	0.1
Other violent offenses	54	
Property offenses	15,321	8.8 %
Fraudulent	12,850	7.4 %
Embezzlement	568	0.3
Fraud	11,053	6.3
Forgery	212	0.1
Counterfeiting	1,017	0.6
Other	2,471	1.4 %
Burglary	161	0.1
Larceny	1,584	0.9
Motor vehicle theft	180	0.1
Arson and explosives	118	0.1
Transportation of stolen property	306	0.1
	122	0.2
Other property offenses		
Orug offenses	29,571	16.9 %
Public-order offenses	9,465	5.4 %
Regulatory	363	0.2 %
Antitrust	13	
Food and drug	101	0.1
Civil rights	74	
Other regulatory offenses	175	0.1
Other	9,102	5.2 %
Tax law violations	922	0.5
Bribery	234	0.1
Perjury, contempt, and intimidation	202	0.1
National defense	13	
Escape	790	0.5
Racketeering and extortion	468	0.3
Gambling	155	0.1
Obscene material	1,456	0.8
Child Support Recovery	142	0.1
Nonviolent sex offenses	1,166	0.7
Obstruction of justice	542	0.3
Traffic offenses	2,209	1.3
Conspiracy, aiding and abetting, and jurisdictional offenses	62	
Wildlife	111	0.1
Environmental	151	0.1
All other offenses	479	0.3
Veapon offenses	8,426	4.8 %
mmigration offenses	78,037	44.7 %
Supervision violations	23,820	13.6 %
Material witness	5,822	3.3 %

Notes: The data in this table are not directly comparable to the data in 2002 and prior compendia. In this table "Murder" includes nonnegligent manslaughter; "Sexual abuse" includes only violent sex offenses; "Fraud" excludes tax fraud; "Larceny" excludes transportation of stolen property; "Other property offenses" excludes fraudulent property offenses and includes destruction of property and trespassing; "Tax law violations" includes tax fraud; "Obscene material" denotes the mail or transport thereof; and "All other offenses" includes offenses with unclassifiable offense type.

--Less than 0.5%.

Source: U.S. Marshals Service Prisoner Tracking System file, fiscal year.

## States with the most arrests reported by the DEA included: California (3,281), Texas (3,034), and Florida (2,995)



Not shown on map: District of Columbia (115), Guam (16), Puerto Rico (207), and Virgin Islands (45). Source: Drug Enforcement Administration, Defendant Statistical System, fiscal year.

Table 1.2. Suspects arrested for federal offenses and booked by U.S. Marshals Service, by federal law enforcement agency, October 1, 2007–September 30, 2008

	Most serious offens	e at arrest
Arresting agency <sup>a</sup>	All offenses <sup>b</sup>	Percent
All agencies	175,556	100 %
Department of Agriculture	284	0.2 %
Department of Defense	413	0.2 %
Department of Homeland Security	91,854	52.3 %
Customs and Border Protection	68,717	39.1
Immigration and Customs Enforcement	21,338	12.2
Secret Service	1,799	1
Department of the Interior	1,258	0.7 %
Bureau of Indian Affairs	168	0.1
Park Police	210	0.1
Other DOI	880	0.5
Department of Justice	66,874	38.1 %
Bureau of Alcohol, Tobacco, Firearms and Explosives	6,151	3.5
Drug Enforcement Administration	11,196	6.4
Federal Bureau of Investigation	9,931	5.7
Marshals Service	39,509	22.5
Other DOJ	87	0
Department of State	354	0.2
Department of the Treasury	797	0.5 %
Federal judiciary	654	0.4 %
U.S. Postal Service	1,263	0.7 %
Other	11,805	6.7 %
Self-report, subpoena	2,848	1.6
State and local	6,147	3.5
Task force	387	0.2
Other	2,423	1.4

Notes: The Homeland Security Act of 2002 took effect in March 2003, establishing DHS and reorganizing several federal agencies into new or different departments. As a result, counts of arrests and bookings by the Departments of Homeland Security, Justice, and the Treasury are not comparable to 2003 and prior Compendia.

Source: U.S. Marshals Service Prisoner Tracking System file, fiscal year.

<sup>&</sup>lt;sup>a</sup>The arresting agency may be different from the federal agency that initiated the investigation involving the arrestee.

<sup>&</sup>lt;sup>b</sup>Includes 863 suspects for whom an offense category could not be determined.

Table 1.3. Characteristics of federal arrestees booked by the U.S. Marshals Service, October 1, 2007–September 30, 2008

Arrestee characteristic	Number arrested	Percent arrested
All arrestees	175,556	100 %
Gender		
Male	152,252	86.7 %
Female	23,304	13.3
Race		
White	134,975	78.2 %
Black/African American	33,217	19.2
American Indian/Alaska Native	2,252	1.3
Asian/Native Hawaiian/Other Pacific Islander	2,163	1.3
Age		
Under 19 years	4,546	2.6 %
19-20	10,696	6.1
21-30	70,435	40.1
31-40	51,765	29.5
Over 40	38,045	21.7
Citizenship		
U.S. citizen	72,629	44.1 %
Non U.S. citizen	92,170	55.9

Notes: Summing arrestees on a characteristic may not yield the total number of arrestees because some arrestee records lack information on that characteristic. The data in this table are not directly comparable to the data in 2002 and prior compendia. Suspect ethnicity not available.

 $Source: U.S.\ Marshals\ Service\ Prisoner\ Tracking\ System\ file,\ fiscal\ year.$ 

Table 1.4. Characteristics of suspects arrested by Drug Enforcement Administration agents, by type of drug, October 1, 2007–September 30, 2008

			Drug type					
	Total	Percent	Cocaine	Crack		Metham-		Other or
Arrestee characteristic	arrested	arrested	powder	cocaine	Marijuana	phetamine	Opiates	non drug
All arrestees	27,235	100 %	8,305	4,139	5,949	4,531	2,427	2,769
Gender								
Male	23,060	84.7 %	7,357	3,602	5,210	3,644	2,047	2,022
Female	4,174	15.3	947	537	739	887	380	747
Race								
White	17,932	66.7 %	5,325	753	4,486	4,101	1,574	1,869
Black/African American	8,116	30.2	2,774	3,332	1,146	160	783	632
American Indian/Alaska Native	173	0.6	31	4	69	35	13	14
Asian/Native Hawaiian/Other Pacific Islander	662	2.5	58	14	180	162	16	225
Ethnicity								
Hispanic/Latino	11,830	44.5 %	4,522	430	2,945	2,290	1,306	449
Non Hispanic/Latino	14,780	55.5	3,630	3,600	2,893	2,179	1,057	2,194
Age								
Under 19 years	403	1.5 %	95	107	125	44	42	32
19-20	1,291	4.8	318	267	381	167	103	144
21-30	10,890	40.1	3,260	1,962	2,371	1,763	942	1,044
31-40	8,550	31.5	2,880	1,140	1,694	1,508	767	751
Over 40	6,042	22.2	1,730	663	1,368	1,043	559	795
Citizenship								
U.S. citizen	19,401	74.3 %	5,520	3,904	3,929	2,971	1,596	2,335
Non U.S. citizen	6,728	25.7	2,454	89	1,781	1,358	706	323

Note: Summing arrestees on a characteristic may not yield the total number of arrestees because some arrestee records lack information on that characteristic. Source: Drug Enforcement Administration Defendant Statistical System, fiscal year.

Table 2.1. Suspects in matters received by U.S. attorneys, by offense, October 1, 2007–September 30, 2008

Most serious offense investigated	Number	Percent <sup>a</sup>
All offenses <sup>b</sup>	178,570	100 %
/iolent offenses	5,356	3.0 %
Murder	912	0.5
Assault	1,125	0.6
Robbery	1,934	1.1
Sexual abuse	960	0.5
Kidnapping	217	0.1
Threats against the President	208	0.1
Property offenses	25,063	14.1 %
Fraudulent	22,811	12.8
Embezzlement	3,488	2.0
Fraud	18,146	10.2
Forgery	768	0.4
Counterfeiting	409	0.2
Other	2,252	1.3
Burglary	38	
Larceny	881	0.5
Motor vehicle theft	450	0.3
Arson and explosives	538	0.3
Transportation of stolen property	53	0.5
Other property offenses	292	0.2
Drug offenses	34,529	19.4 %
Public-order offenses		19.4 %
	21,977	
Regulatory	5,146	2.9
Agriculture	24	
Antitrust	11	
Food and drug	135	0.1
Transportation	268	0.2
Civil rights	870	0.5
Communications	32	
Custom laws	208	0.1
Postal laws	172	0.1
Other regulatory offenses	3,426	1.9
Other	16,831	9.5
Tax law violations	1,015	0.6
Bribery	283	0.2
Perjury, contempt, and intimidation	446	0.3
National defense	899	0.5
Escape	1,729	1.0
Racketeering and extortion	3,261	1.8
Non-violent sex offenses	3,936	2.2
Gambling	85	
Liquor offenses	44	
Obscene material	56	
Traffic offenses	150	0.1
Wildlife	489	0.3
Environmental	14	
Conspiracy, aiding and abetting, and		
jurisdictional offenses	3,512	2.0
All other offenses	912	0.5
Weapon offenses	11,631	6.6 %
Immigration offenses	78,986	44.5 %

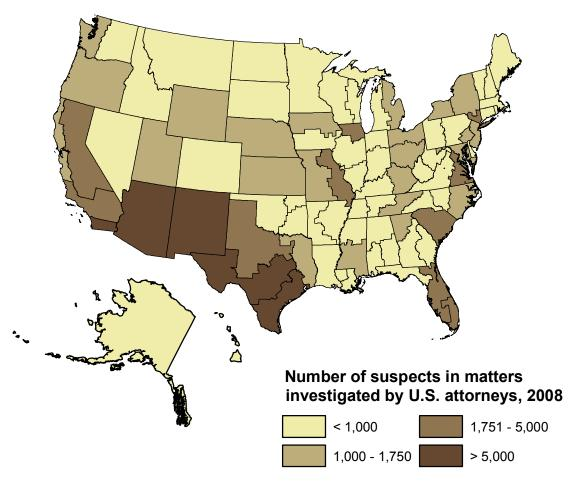
Note: In this table, "Murder" includes nonnegligent manslaughter; "Sexual abuse" includes only violent sex offenses; "Fraud" excludes tax fraud; "Larceny" excludes transportation of stolen property; "Other property offenses" exclude fraudulent property offenses and include destruction of property and trespassing; "Tax law violations" include tax fraud; "Obscene material" denotes the mail or transport thereof; and "All other offenses" includes offenses with unclassifiable offense type.

<sup>--</sup>Less than 0.5%

 $<sup>^{\</sup>rm a}\textsc{Percentage}$  distribution based on the suspects for whom the offense category could be determined.

<sup>&</sup>lt;sup>b</sup>Includes 1,028 suspects for whom an offense category could not be determined. Source: Executive Office for U.S. Attorneys, National LIONS system file.

### In 2008, five federal districts along the U.S.-Mexico border comprised 47% of all matters referred to U.S. attorneys



Not shown on map: District of Columbia (1,344), Guam (190), Puerto Rico (1,363), and Virgin Islands (162). Source: Executive Office for U.S. Attorneys, National LIONS data, fiscal year.

Table 2.2. Disposition of suspects in matters concluded, by offense, October 1, 2007–September 30, 2008

Percent of suspects in

All offenses	criminal matters concluded				
Most serious offenseinvestigated         Number         district courts         magistrates         Dec           All offenses         182,723         482.9%         36.4%         1           Violent offenses         5,371         595.9%         8.3 %         1           Murder         870         49.3         15.1         3           Assault         1,253         51.2         11.8         1           Sexual abuse         892         53.4         3.4         4           Kidnapping         208         45.7         7.7         4           Threats against the President         182         13.2         0.5         8           Property offenses         25,713         55.6         9.4         3           Embezzlement         3,618         48.3         17.9         3           Fraudulent         23,321         55.6         9.4         3           Embezzlement         3,618         48.3         17.9         3           Froudulent         23,321         55.6         9.4         3           Embezzlement         3,618         48.3         17.9         3           Fosudulent         23,52         56.2         9.1			Prosecuted	Disposed	
All offenses			in U.S.	by U.S.	
Violent offenses         5,371         59.5 %         8.3 %         3           Murder         870         49.3         15.1         3           Assault         1,253         51.2         11.8           Robbery         1,966         77.8         6.1         1           Sexual abuse         892         53.4         3.4         4           Kidnapping         208         45.7         7.7         44           Kidnapping         208         45.7         7.7         44           Threats against the President         182         13.2         0.5         8           Property offenses         25,713         55.6 %         9.4         9           Fraudulent         23,321         55.6         9.4         3           Fraudulent         18,390         56.1         8         3           Fraudulent         18,390         56.1         8         3           Forgery         836         64.8         6.7         2           Counterfeiting         477         71.7         5         2           Other         2,392         56.2         9.1         3           Burglary         30         80	ost serious offenseinvestigated	Number	district courta	magistrates	Declined
Murder         870         49.3         15.1         3           Assault         1,253         51.2         11.8           Robbery         1,966         77.8         6.1         1           Sexual abuse         892         53.4         3.4         4           Kidnapping         208         45.7         7.7         4           Threats against the President         182         13.2         0.5         8           Property offenses         25,713         55.6         9.4         3           Fraudulent         23,321         55.6         9.4         3           Embezzlement         3,618         48.3         17.9         3           Fraud         18,390         56.1         8         3           Forgery         836         64.8         6.7         2           Counterfeiting         477         71.7         5         2           Other         2,392         56.2         9.1         3           Burglary         30         80         6.7         1           Larceny         1,050         58         12           Motor vehicle theft         411         64.5         4.9	All offenses*	182,723	48.2 %	36.4 %	15.4 %
Assault 1,253 51.2 11.8 Robbery 1,966 77.8 6.1 1   Sexual abuse 892 53.4 3.4 4   Kidnapping 208 45.7 7.7 5   Kidnapping 208 45.7 7.7 5   Kidnapping 208 45.7 7.7 5   Kidnapping 208 45.7 7.7 6   Kidnapping 208 45.7 7.7 6   Kidnapping 208 45.7 7   Kidnapping 208 45.7 7   Kidnapping 208 45.7 7   Kidnapping 208 48.3 17.9   Kidnapping 208 47   Kidnapping 208 48.3 17.9   Kidnapping 208 49.6 10.2   Kidnapping 208 4   Kidnapping	olent offenses	5,371	59.5 %	8.3 %	32.2 %
Robbery         1,966         77.8         6.1         1           Sexual abuse         892         53.4         3.4         4           Kidnapping         208         45.7         7.7         4           Threats against the President         182         13.2         0.5         8           Property offenses         25,713         55.6         9.4         3           Fraudulent         23,321         55.6         9.4         3           Fraudulent         18,390         56.1         8         3           Forgery         836         64.8         6.7         2           Counterfeiting         477         71.7         5         2           Other         2,392         56.2         9.1         3           Burglary         30         80         6.7         1           Larceny         1,050         58         12         1           Motor vehicle theft         411         64.5         4.9         3           Arson and explosives         567         44.1         3.4         5           Transportation of stolenproperty         53         52.8         5.7         4           Other proper	Murder	870	49.3	15.1	35.6
Sexual abuse         892         53.4         3.4         44           Kidnapping         208         45.7         7.7         48           Threats against the President         182         13.2         0.5         8           Property offenses         25,713         55.6         9.4         3           Embezzlement         3,618         48.3         17.9         3           Faud         18,390         56.1         8         3           Forgery         836         64.8         6.7         2           Counterfeiting         477         71.7         5         2           Other         2,392         56.2         9.1         3           Burglary         30         80         6.7         1           Larceny         1,050         58         12           Motor vehicle theft         411         64.5         4.9         3           Arson and explosives         567         44.1         3.4         3           Transportation of stolenproperty         53         52.8         5.7         4           Other property offenses         281         59.8         17.1         2           Public-order offen	Assault	1,253	51.2	11.8	37
Kidnapping         208         45.7         7.7         4           Threats against the President         182         13.2         0.5         8           Property offenses         25,713         55.6         9.4         3           Fraudulent         23,321         55.6         9.4         3           Embezzlement         3,618         48.3         17.9         3           Forgery         836         64.8         6.7         2           Counterfeiting         477         71.7         5         2           Cother         2,392         56.2         9.1         3           Burglary         30         80         6.7         1           Larceny         1,050         58         12           Motor vehicle theft         411 <td< td=""><td>Robbery</td><td>1,966</td><td>77.8</td><td>6.1</td><td>16.2</td></td<>	Robbery	1,966	77.8	6.1	16.2
Threats against the President         182         13.2         0.5         8           Property offenses         25,713         55.6         9.4         9.4           Fraudulent         23,321         55.6         9.4         3           Embezzlement         3,618         48.3         17.9         3           Fraud         18,390         56.1         8         3           Forgery         836         64.8         6.7         2           Counterfeiting         477         71.7         5         2           Other         2,392         56.2         9.1         3           Burglary         30         80         6.7         1           Larceny         1,050         58         12         1           Motor vehicle theft         411         64.5         4.9         3           Arson and explosives         567         44.1         3.4         5           Transportation of stolenproperty         53         52.8         5.7         4           Other property offenses         281         59.8         17.1         2           Puglic-order offenses         36,715         77.3         7.7         %	Sexual abuse	892	53.4	3.4	43.3
Property offenses         25,713         55.6 %         9.4 %           Fraudulent         23,321         55.6         9.4         3           Embezzlement         3,618         48.3         17.9         3           Fraud         18,390         56.1         8         3           Forgery         836         64.8         6.7         2           Counterfeiting         477         71.7         5         2           Other         2,392         56.2         9.1         3           Burglary         30         80         6.7         1           Larceny         1,050         58         12           Motor vehicle theft         411         64.5         4.9         3           Arson and explosives         567         44.1         3.4         5           Transportation of stolenproperty         53         52.8         5.7         4           Other property offenses         281         59.8         17.1         2           Drug offenses         36,715         77.3 %         7.7 %         7           Public-order offenses         21,967         44.3 %         20.7 %         3           Regulatory	Kidnapping	208	45.7	7.7	46.6
Property offenses         25,713         55.6 %         9.4 %           Fraudulent         23,321         55.6         9.4         3           Embezzlement         3,618         48.3         17.9         3           Fraud         18,390         56.1         8         3           Forgery         836         64.8         6.7         2           Counterfeiting         477         71.7         5         2           Other         2,392         56.2         9.1         3           Burglary         30         80         6.7         1           Larceny         1,050         58         12           Motor vehicle theft         411         64.5         4.9         3           Arson and explosives         567         44.1         3.4         5           Transportation of stolenproperty         53         52.8         5.7         4           Other property offenses         281         59.8         17.1         2           Drug offenses         36,715         77.3 %         7.7 %         7           Public-order offenses         21,967         44.3 %         20.7 %         3           Regulatory		182	13.2	0.5	86.3
Embezzlement         3,618         48.3         17.9         3           Fraud         18,390         56.1         8         3           Forgery         836         64.8         6.7         2           Counterfeiting         477         71.7         5         2           Other         2,392         56.2         9.1         3           Burglary         30         80         6.7         1           Larceny         1,050         58         12           Motor vehicle theft         411         64.5         4.9         3           Arson and explosives         567         44.1         3.4         5           Transportation of stolenproperty         53         52.8         5.7         4           Other property offenses         281         59.8         17.1         2           Drug offenses         36,715         77.3         7.7         %           Public-order offenses         21,967         44.3         20.7         %         3           Regulatory         4,779         36.6         12.2         5           Regulatory         4,779         36.6         12.2         5           Apri	operty offenses	25,713	55.6 %	9.4 %	35 %
Embezzlement         3,618         48.3         17.9         3           Fraud         18,390         56.1         8         3           Forgery         836         64.8         6.7         2           Counterfeiting         477         71.7         5         2           Other         2,392         56.2         9.1         3           Burglary         30         80         6.7         1           Larceny         1,050         58         12           Motor vehicle theft         411         64.5         4.9         3           Arson and explosives         567         44.1         3.4         5           Transportation of stolenproperty         53         52.8         5.7         4           Other property offenses         281         59.8         17.1         2           Drug offenses         36,715         77.3         7.7         %           Public-order offenses         21,967         44.3         %         20.7         %           Regulatory         4,779         36.6         12.2         5           Regulatory         4,779         36.6         12.2         5           Agri		23,321	55.6	9.4	35.1
Fraud         18,390         56.1         8         3           Forgery         836         64.8         6.7         2           Counterfeiting         477         71.7         5         2           Other         2,392         56.2         9.1         3           Burglary         30         80         6.7         1           Larceny         1,050         58         12           Motor vehicle theft         411         64.5         4.9         3           Arson and explosives         567         44.1         3.4         5           Transportation of stolenproperty         53         52.8         5.7         44.1         3.4         5           Transportation of stolenproperty         53         52.8         5.7         44.1         3.4         5           Transportation of stolenproperty         53         52.8         5.7         44.1         3.4         5           Drug offenses         281         59.8         17.1         2         2         3           Public-order offenses         21,967         44.3         20.7         %         3         3         12.1         3         1         1.5         1	Embezzlement		48.3	17.9	33.8
Counterfeiting         477         71.7         5         2           Other         2,392         56.2         9.1         3           Burglary         30         80         6.7         1           Larceny         1,050         58         12           Motor vehicle theft         411         64.5         4.9         3           Arson and explosives         567         44.1         3.4         5           Transportation of stolenproperty         53         52.8         5.7         44           Other property offenses         281         59.8         17.1         2           Drug offenses         36,715         77.3         7.7         76           Public-order offenses         21,967         44.3         20.7         6           Regulatory         4,779         36.6         12.2         5           Regulatory         4,779         36.6         12.2         5           Agriculture         66         86.4         1.5         1           Antitrust         32         18.8         0         8           Food and drug         176         38.1         15.3         4           Transportation					35.9
Counterfeiting         477         71.7         5         2           Other         2,392         56.2         9.1         3           Burglary         30         80         6.7         1           Larceny         1,050         58         12           Motor vehicle theft         411         64.5         4.9         3           Arson and explosives         567         44.1         3.4         5           Transportation of stolenproperty         53         52.8         5.7         44           Other property offenses         281         59.8         17.1         2           Drug offenses         36,715         77.3         7.7         76           Public-order offenses         21,967         44.3         20.7         6           Regulatory         4,779         36.6         12.2         5           Regulatory         4,779         36.6         12.2         5           Agriculture         66         86.4         1.5         1           Antitrust         32         18.8         0         8           Food and drug         176         38.1         15.3         4           Transportation	Forgery	836	64.8	6.7	28.5
Other         2,392         56.2         9.1         3           Burglary         30         80         6.7         1           Larceny         1,050         58         12           Motor vehicle theft         411         64.5         4.9         3           Arson and explosives         567         44.1         3.4         5           Transportation of stolenproperty         53         52.8         5.7         4           Other property offenses         281         59.8         17.1         2           Public-order offenses         36,715         77.3         7.7         7           Public-order offenses         21,967         44.3         20.7         3           Regulatory         4,779         36.6         12.2         5           Regulatory         4,779         36.6         12.2         5           Agriculture         66         86.4         1.5         1           Antitrust         32         18.8         0         8           Food and drug         176         38.1         15.3         4           Civil rights         865         14.8         0.8         8           Communication		477	71.7	5	23.3
Burglary         30         80         6.7         1           Larceny         1,050         58         12           Motor vehicle theft         411         64.5         4.9         3           Arson and explosives         567         44.1         3.4         5           Transportation of stolenproperty         53         52.8         5.7         4           Other property offenses         281         59.8         17.1         2           Drug offenses         36,715         77.3         %         7.7         %           Public-order offenses         21,967         44.3         %         20.7         %         3           Regulatory         4,779         36.6         12.2         5           Agriculture         66         86.4         1.5         1           Antitrust         32         18.8         0         8           Food and drug         176         38.1         15.3         4           Transportation         236         49.6         10.2         4           Civil rights         865         14.8         0.8         8           Communications         37         32.4         2.7		2,392	56.2	9.1	34.7
Larceny   1,050   58   12	Burglary	•	80	6.7	13.3
Motor vehicle theft         411         64.5         4.9         3           Arson and explosives         567         44.1         3.4         5           Transportation of stolenproperty         53         52.8         5.7         4           Other property offenses         281         59.8         17.1         2           Drug offenses         36,715         77.3 %         7.7 %         7           Public-order offenses         21,967         44.3 %         20.7 %         3           Regulatory         4,779         36.6         12.2         5           Regulatory         4,779         36.6         12.2         5           Agriculture         66         86.4         1.5         1           Antitrust         32         18.8         0         8           Food and drug         176         38.1         15.3         4           Transportation         236         49.6         10.2         4           Civil rights         865         14.8         0.8         8           Communications         37         32.4         2.7         6           Custom laws         180         54.4         10.6         10.6	5 ,	1,050	58	12	30
Arson and explosives Transportation of stolenproperty Transportation Transporter Transporter Transporter Transportation Transp	•	,	64.5	4.9	30.7
Transportation of stolenproperty         53         52.8         5.7         4           Other property offenses         281         59.8         17.1         2           Drug offenses         36,715         77.3 %         7.7 %         7           Public-order offenses         21,967         44.3 %         20.7 %         3           Regulatory         4,779         36.6         12.2         5           Agriculture         66         86.4         1.5         1           Antitrust         32         18.8         0         8           Food and drug         176         38.1         15.3         4           Transportation         236         49.6         10.2         4           Civil rights         865         14.8         0.8         8           Communications         37         32.4         2.7         6           Custom laws         180         54.4         10.6         10.2         4           Postal laws         182         62.6         17         2         2         3.1         3         3         15.7         3         3         15.7         3         3         15.7         4         4				3.4	52.6
Other property offenses         281         59.8         17.1         22           Drug offenses         36,715         77.3 %         7.7 %           Public-order offenses         21,967         44.3 %         20.7 %         3           Regulatory         4,779         36.6         12.2         5           Agriculture         66         86.4         1.5         1           Antitrust         32         18.8         0         8           Food and drug         176         38.1         15.3         4           Transportation         236         49.6         10.2         4           Civil rights         865         14.8         0.8         8           Communications         37         32.4         2.7         6           Custom laws         180         54.4         10.6         10.2         4           Postal laws         182         62.6         17         2           Other regulatory offenses         3,005         38.2         15.7           Other         17,188         46.5         23.1         3           Tax law violations         984         60.2         2.8           Bribery <th< td=""><td></td><td></td><td></td><td></td><td>41.5</td></th<>					41.5
Drug offenses         36,715         77.3 %         7.7 %           Public-order offenses         21,967         44.3 %         20.7 %         3           Regulatory         4,779         36.6         12.2         5           Agriculture         66         86.4         1.5         1           Antitrust         32         18.8         0         8           Food and drug         176         38.1         15.3         4           Transportation         236         49.6         10.2         4           Civil rights         865         14.8         0.8         8           Communications         37         32.4         2.7         6           Custom laws         180         54.4         10.6         10.2         4           Postal laws         180         54.4         10.6		281	59.8	17.1	23.1
Public-order offenses         21,967         44.3 %         20.7 %         3           Regulatory         4,779         36.6         12.2         5           Agriculture         66         86.4         1.5         1           Antitrust         32         18.8         0         8           Food and drug         176         38.1         15.3         4           Transportation         236         49.6         10.2         4           Civil rights         865         14.8         0.8         8           Communications         37         32.4         2.7         6           Custom laws         180         54.4         10.6         10.6           Postal laws         182         62.6         17         2           Other regulatory offenses         3,005         38.2         15.7           Other         17,188         46.5         23.1         3           Tax law violations         984         60.2         2.8           Bribery         300         45.7         4.7         4           Perjury, contempt, and intimidation         413         39.5         7.3         5           National defense		36,715	77.3 %	7.7 %	15 %
Regulatory       4,779       36.6       12.2       55         Agriculture       66       86.4       1.5       11         Antitrust       32       18.8       0       8         Food and drug       176       38.1       15.3       4         Transportation       236       49.6       10.2       4         Civil rights       865       14.8       0.8       8         Communications       37       32.4       2.7       6         Custom laws       180       54.4       10.6         Postal laws       182       62.6       17       2         Other regulatory offenses       3,005       38.2       15.7         Other       17,188       46.5       23.1       3         Tax law violations       984       60.2       2.8         Bribery       300       45.7       4.7       4         Perjury, contempt, and intimidation       413       39.5       7.3       5         National defense       810       27.3       25.8       4         Escape       1,931       49.2       31.8         Racketeering and extortion       3,299       52.2       3.5	-	,			34.9 %
Agriculture       66       86.4       1.5       1         Antitrust       32       18.8       0       8         Food and drug       176       38.1       15.3       4         Transportation       236       49.6       10.2       4         Civil rights       865       14.8       0.8       8         Communications       37       32.4       2.7       6         Custom laws       180       54.4       10.6       10.6         Postal laws       182       62.6       17       2         Other regulatory offenses       3,005       38.2       15.7         Other       17,188       46.5       23.1       3         Tax law violations       984       60.2       2.8         Bribery       300       45.7       4.7       4         Perjury, contempt, and intimidation       413       39.5       7.3       5         National defense       810       27.3       25.8       4         Escape       1,931       49.2       31.8         Racketeering and extortion       3,299       52.2       3.5       4         Nonviolent sex offenses       3,812		,	36.6	12.2	51.2
Antitrust 32 18.8 0 88 Food and drug 176 38.1 15.3 44 Transportation 236 49.6 10.2 44 Civil rights 865 14.8 0.8 88 Communications 37 32.4 2.7 66 Custom laws 180 54.4 10.6 Postal laws 182 62.6 17 22 Other regulatory offenses 3,005 38.2 15.7 Other 17,188 46.5 23.1 3 Tax law violations 984 60.2 2.8 Bribery 300 45.7 4.7 4.7 Perjury, contempt, and intimidation 413 39.5 7.3 55 National defense 810 27.3 25.8 48 Escape 1,931 49.2 31.8 Racketeering and extortion 3,299 52.2 3.5 48 Nonviolent sex offenses 3,812 59.7 4.8 33 Gambling 134 60.4 4.5 33 Liquor offenses 42 14.3 76.2 Obscene material 60 53.3 0 4 Traffic 135 16.3 81.5 Wildlife 566 49.3 26.9	· ·	66	86.4	1.5	12.1
Transportation         236         49.6         10.2         44           Civil rights         865         14.8         0.8         88           Communications         37         32.4         2.7         66           Custom laws         180         54.4         10.6           Postal laws         182         62.6         17         2           Other regulatory offenses         3,005         38.2         15.7           Other         17,188         46.5         23.1         3           Tax law violations         984         60.2         2.8         3           Bribery         300         45.7         4.7         4           Perjury, contempt, and intimidation         413         39.5         7.3         55           National defense         810         27.3         25.8         4           Escape         1,931         49.2         31.8         4           Racketeering and extortion         3,299         52.2         3.5         4           Nonviolent sex offenses         3,812         59.7         4.8         3           Gambling         134         60.4         4.5         3           Liquor offe	5	32	18.8	0	81.3
Transportation         236         49.6         10.2         44           Civil rights         865         14.8         0.8         88           Communications         37         32.4         2.7         66           Custom laws         180         54.4         10.6           Postal laws         182         62.6         17         2           Other regulatory offenses         3,005         38.2         15.7           Other         17,188         46.5         23.1         3           Tax law violations         984         60.2         2.8         3           Bribery         300         45.7         4.7         4           Perjury, contempt, and intimidation         413         39.5         7.3         55           National defense         810         27.3         25.8         4           Escape         1,931         49.2         31.8         4           Racketeering and extortion         3,299         52.2         3.5         4           Nonviolent sex offenses         3,812         59.7         4.8         3           Gambling         134         60.4         4.5         3           Liquor offe	Food and drug	176	38.1	15.3	46.6
Civil rights         865         14.8         0.8         88           Communications         37         32.4         2.7         66           Custom laws         180         54.4         10.6           Postal laws         182         62.6         17         2           Other regulatory offenses         3,005         38.2         15.7         15.7           Other         17,188         46.5         23.1         3           Tax law violations         984         60.2         2.8         8           Bribery         300         45.7         4.7         4           Perjury, contempt, and intimidation         413         39.5         7.3         5           National defense         810         27.3         25.8         4           Escape         1,931         49.2         31.8         4           Racketeering and extortion         3,299         52.2         3.5         4           Nonviolent sex offenses         3,812         59.7         4.8         3           Gambling         134         60.4         4.5         3           Liquor offenses         42         14.3         76.2           Obscene ma	2	236	49.6	10.2	40.3
Custom laws     180     54.4     10.6       Postal laws     182     62.6     17     2       Other regulatory offenses     3,005     38.2     15.7       Other     17,188     46.5     23.1     3       Tax law violations     984     60.2     2.8       Bribery     300     45.7     4.7     4       Perjury, contempt, and intimidation     413     39.5     7.3     5       National defense     810     27.3     25.8     4       Escape     1,931     49.2     31.8       Racketeering and extortion     3,299     52.2     3.5     4       Nonviolent sex offenses     3,812     59.7     4.8     3       Gambling     134     60.4     4.5     3       Liquor offenses     42     14.3     76.2       Obscene material     60     53.3     0     4       Traffic     135     16.3     81.5       Wildlife     566     49.3     26.9     22		865	14.8	0.8	84.4
Postal laws         182         62.6         17         2           Other regulatory offenses         3,005         38.2         15.7           Other         17,188         46.5         23.1         3           Tax law violations         984         60.2         2.8         3           Bribery         300         45.7         4.7         4           Perjury, contempt, and intimidation         413         39.5         7.3         5           National defense         810         27.3         25.8         4           Escape         1,931         49.2         31.8           Racketeering and extortion         3,299         52.2         3.5         4           Nonviolent sex offenses         3,812         59.7         4.8         3           Gambling         134         60.4         4.5         3           Liquor offenses         42         14.3         76.2           Obscene material         60         53.3         0         4           Traffic         135         16.3         81.5           Wildlife         566         49.3         26.9         22	Communications	37	32.4	2.7	64.9
Other regulatory offenses         3,005         38.2         15.7           Other         17,188         46.5         23.1         3           Tax law violations         984         60.2         2.8           Bribery         300         45.7         4.7         44           Perjury, contempt, and intimidation         413         39.5         7.3         5           National defense         810         27.3         25.8         4           Escape         1,931         49.2         31.8           Racketeering and extortion         3,299         52.2         3.5         4           Nonviolent sex offenses         3,812         59.7         4.8         3           Gambling         134         60.4         4.5         3           Liquor offenses         42         14.3         76.2           Obscene material         60         53.3         0         4           Traffic         135         16.3         81.5           Wildlife         566         49.3         26.9         22	Custom laws	180	54.4	10.6	35
Other         17,188         46.5         23.1         33           Tax law violations         984         60.2         2.8           Bribery         300         45.7         4.7         44           Perjury, contempt, and intimidation         413         39.5         7.3         5           National defense         810         27.3         25.8         4           Escape         1,931         49.2         31.8           Racketeering and extortion         3,299         52.2         3.5         4           Nonviolent sex offenses         3,812         59.7         4.8         3           Gambling         134         60.4         4.5         3           Liquor offenses         42         14.3         76.2           Obscene material         60         53.3         0         4           Traffic         135         16.3         81.5           Wildlife         566         49.3         26.9         22	Postal laws	182	62.6	17	20.3
Other         17,188         46.5         23.1         33           Tax law violations         984         60.2         2.8           Bribery         300         45.7         4.7         44           Perjury, contempt, and intimidation         413         39.5         7.3         5           National defense         810         27.3         25.8         4           Escape         1,931         49.2         31.8           Racketeering and extortion         3,299         52.2         3.5         4           Nonviolent sex offenses         3,812         59.7         4.8         3           Gambling         134         60.4         4.5         3           Liquor offenses         42         14.3         76.2           Obscene material         60         53.3         0         4           Traffic         135         16.3         81.5           Wildlife         566         49.3         26.9         22	Other regulatory offenses	3,005	38.2	15.7	46
Tax law violations       984       60.2       2.8         Bribery       300       45.7       4.7       44         Perjury, contempt, and intimidation       413       39.5       7.3       5         National defense       810       27.3       25.8       4         Escape       1,931       49.2       31.8         Racketeering and extortion       3,299       52.2       3.5       4         Nonviolent sex offenses       3,812       59.7       4.8       3         Gambling       134       60.4       4.5       3         Liquor offenses       42       14.3       76.2         Obscene material       60       53.3       0       4         Traffic       135       16.3       81.5         Wildlife       566       49.3       26.9       22	, , , , , , , , , , , , , , , , , , ,	•			30.4
Bribery     300     45.7     4.7     4.7       Perjury, contempt, and intimidation     413     39.5     7.3     5.5       National defense     810     27.3     25.8     4.8       Escape     1,931     49.2     31.8       Racketeering and extortion     3,299     52.2     3.5     4.8       Nonviolent sex offenses     3,812     59.7     4.8     3.3       Gambling     134     60.4     4.5     3.3       Liquor offenses     42     14.3     76.2       Obscene material     60     53.3     0     4.7       Traffic     135     16.3     81.5       Wildlife     566     49.3     26.9     22	Tax law violations		60.2	2.8	37
National defense     810     27.3     25.8     4       Escape     1,931     49.2     31.8       Racketeering and extortion     3,299     52.2     3.5     4       Nonviolent sex offenses     3,812     59.7     4.8     3       Gambling     134     60.4     4.5     3       Liquor offenses     42     14.3     76.2       Obscene material     60     53.3     0     4       Traffic     135     16.3     81.5       Wildlife     566     49.3     26.9     2		300	45.7	4.7	49.7
Escape       1,931       49.2       31.8         Racketeering and extortion       3,299       52.2       3.5       4         Nonviolent sex offenses       3,812       59.7       4.8       3         Gambling       134       60.4       4.5       3         Liquor offenses       42       14.3       76.2         Obscene material       60       53.3       0       4         Traffic       135       16.3       81.5         Wildlife       566       49.3       26.9       22	Perjury, contempt, and intimidation	413	39.5	7.3	53.3
Racketeering and extortion       3,299       52.2       3.5       4         Nonviolent sex offenses       3,812       59.7       4.8       3         Gambling       134       60.4       4.5       3         Liquor offenses       42       14.3       76.2         Obscene material       60       53.3       0       4         Traffic       135       16.3       81.5         Wildlife       566       49.3       26.9       22		810	27.3	25.8	46.9
Racketeering and extortion       3,299       52.2       3.5       4         Nonviolent sex offenses       3,812       59.7       4.8       3         Gambling       134       60.4       4.5       3         Liquor offenses       42       14.3       76.2         Obscene material       60       53.3       0       4         Traffic       135       16.3       81.5         Wildlife       566       49.3       26.9       22	Escape	1,931	49.2	31.8	19
Gambling     134     60.4     4.5     3       Liquor offenses     42     14.3     76.2       Obscene material     60     53.3     0     4       Traffic     135     16.3     81.5       Wildlife     566     49.3     26.9     2	Racketeering and extortion	3,299	52.2	3.5	44.3
Liquor offenses     42     14.3     76.2       Obscene material     60     53.3     0     4       Traffic     135     16.3     81.5       Wildlife     566     49.3     26.9     2	Nonviolent sex offenses	3,812	59.7	4.8	35.5
Liquor offenses     42     14.3     76.2       Obscene material     60     53.3     0     4       Traffic     135     16.3     81.5       Wildlife     566     49.3     26.9     2	Gambling	134	60.4	4.5	35.1
Obscene material         60         53.3         0         4           Traffic         135         16.3         81.5           Wildlife         566         49.3         26.9         2		42	14.3		9.5
Wildlife 566 49.3 26.9 2	•	60	53.3	0	46.7
	Traffic	135	16.3	81.5	2.2
	Wildlife	566	49.3	26.9	23.9
	Environmental	16	43.8	0	56.3
Conspiracy, aiding and abetting, and					
jurisdictional offenses 3,838 32.7 61.9		3,838	32.7	61.9	5.4
	•				59.1
<b>Weapon offenses</b> 11,744 69.8 % 3.2 %		11,744	69.8 %	3.2 %	27 %
<b>Immigration offenses</b> 80,615 29.8 % 69.2 %	•	,	29.8 %	69.2 %	0.9 %

Note: In this table "Murder" includes nonnegligent manslaughter; "Sexual abuse" includes only violent sex offenses; "Fraud" excludes tax fraud; "Larceny" excludes transportation of stolen property; "Other property offenses" excludes fraudulent property offenses and includes destruction of property and trespassing; "Tax law violations" includes tax fraud; "Obscene material" denotes the mail or transport thereof; and "All other offenses" includes offenses with unclassifiable offense type.

Source: Executive Office for U.S. Attorneys, National LIONS system file

 $<sup>\ ^{\</sup>wedge}$  Too few cases to obtain statistically reliable data.

<sup>\*</sup>Includes 598 suspects for whom an offense category could not be determined. These include 209 prosecuted in U.S. district court, 146 disposed by U.S. magistrates, and 243 that were declined.

Table 2.3. Basis for declination of prosecution by U.S. attorneys, October 1, 2007-September 30, 2008

**Suspects in criminal matters** declined by U.S. attorneys

	declined by 0	o. accorneys
Basis for declination	Number	Percent <sup>a</sup>
Total declinations <sup>b</sup>	28,102	100 %
No crime	6,846	24.8 %
No true bill returned	20	0.1
No federal offense	1,238	4.5
Lack of criminal intent	5,588	20.2
Referred or handled in other prosecution	5,400	19.6 %
Removed	1,279	4.6
Prosecuted on other charges	883	3.2
Prosecuted by other authorities	3,238	11.7
Alternative resolution	847	3.1 %
Restitution	44	0.2
Civil or administrative alternative	405	1.5
Pretrial diversion	398	1.4
Suspect-related reasons	676	2.4 %
Suspect serving sentence	81	0.3
No known suspect	284	1.0
Suspect a fugitive	89	0.3
Suspect deceased	196	0.7
Suspect deported	26	0.1
Case-related reasons	7,365	26.7 %
Stale case	440	1.6
Weak evidence	6,285	22.8
Statute of limitations exceeded	142	0.5
Jurisdiction or venue problems	223	0.8
Witness problems	275	1.0
All other reasons	6,475	23.5 %
Minimal federal interest	862	3.1
Petite policy	153	0.6
Lack of resources	1,109	4.0
DOJ policy	240	0.9
U.S. attorney policy	698	2.5
Agency request	3,148	11.4
Juvenile suspect	61	0.2
Offender's health, age, prior record, or other personal circumstances	80	0.3
Suspect's cooperation	124	0.4

<sup>&</sup>lt;sup>a</sup>Percent based on suspects for whom a basis for declination could be determined. <sup>b</sup>Includes 493 suspects for whom basis for declination could not be determined.

Source: Executive Office for U.S. Attorneys, National LIONS system file.

Table 3.1. Defendants released prior to case disposition, by offense, October 1, 2007–September 30, 2008

**Number of defendants** All defendants Most serious offense charged Released Percent released All offenses\* 91,017 25,908 28.5 % **Violent offenses** 22.0 % 3,052 671 277 38 13.7 Negligent manslaughter 3 0 Assault 788 320 40.6 Robbery 1,279 151 11.8 Sexual abuse 586 145 24.7 Kidnapping 100 13 13.0 Threats against the President 19 21 1 **Property offenses** 14,864 9,491 63.9 % Fraudulent 7,466 61.6 12.116 Embezzlement 698 661 94.7 Fraud 10,486 6,259 59.7 87.2 Forgery 39 34 Counterfeiting 893 512 57.3 2,025 Other 2,748 73.7 Burglary 33 50.0 Larceny 2,004 1,599 79.8 Motor vehicle theft 195 64 32.8 Arson and explosives 195 111 56.9 Transportation of stolen property 143 105 73.4 Other property offenses 145 113 77.9 **Drug offenses** 28,728 7,887 27.5 Trafficking 6,247 23,872 26.2 Possesion and other drug offenses 4,856 1,640 33.8 4,877 **Public-order offenses** 8,246 59.1 % Regulatory 1,282 851 66.4 Agriculture 3 3 Antitrust 9 9 Λ Food and drug 54 50 92.6 Transportation 164 114 69 5 Civil rights 88 72 81.8 Communications 20 17 85.0 Custom laws 96 53 55.2 120 Postal laws 131 91.6 Other regulatory offenses 717 413 57.6 6,964 4,026 57.8 Tax law violations 491 455 92.7 Bribery 150 121 80.7 Perjury, contempt, and intimidation 240 135 56.3 National defense 81 163 49.7 Escape 611 55 9.0 Racketeering and extortion 1.148 417 36.3 Gambling 5 Liquor offenses 33 23 69.7 Nonviolent sex offenses 1,090 2,133 51.1 69.7 Obscene material 33 23 Traffic offenses 1.161 92.0 1,262 Wildlife 145 136 93.8 Environmental 20 18 90.0 All other offenses 530 306 57.7 Weapon offenses 7,772 1,942 25.0 % Immigration offenses 28,062 943

Notes: Released defendants include some defendants who were also detained at some time prior to trial and defendants for whom release status data were unavailable. Percentages in these tables are not directly comparable to those in 1993 and prior compendia. In this table, "Murder" includes nonnegligent manslaughter; "Sexual abuse" includes only violent sex offenses; "Fraud" excludes tax fraud; "Larceny" excludes transportation of stolen property; "Other property offenses" excludes fraudulent property offenses includes destruction of property and trespassing; "Tax law violations" includes tax fraud; "Obscene material" denotes the mail or transport thereof; and "All other offenses" includes offenses with unclassifiab ^ Too few cases to obtain statistically reliable data.

<sup>\*</sup>Includes 293 defendants for whom an offense category could not be determined.

Source: Administrative Office of the U.S. Courts Pretrial Services Act Information System, fiscal year.

Table 3.2. Defendants released prior to case disposition, by defendant characteristics, October 1, 2007–September 30, 2008

Of defendant released at any time prior to case disposition—

Defendant characteristic	Number released	All	Percent released
All defendants <sup>a</sup>	26,390	88,552	29.8 %
Gender	.,	,	
Male	19,211	76,033	25.3 %
Female	7,118	12,425	57.3
Race	,	,	
White	16,966	63,586	26.7 %
Black/African American	7,294	20,449	35.7
American Indian/Alaska Native	623	1,463	42.6
Asian/Native Hawaiian/Other Pacific Islander	1,088	2,040	53.3
Ethnicity			
Hispanic/Latino	4,649	43,868	10.6 %
Non Hispanic/Latino	21,419	44,003	48.7
Age			
Under 19 years	195	645	30.2 %
19-20	977	3,369	29.0
21-30	7,921	32,505	24.4
31-40	6,933	27,798	24.9
Over 40	10,309	24,133	42.7
Education	•	•	
Less than high school graduate	5,720	25,754	22.2 %
High school graduate	15,218	30,795	49.4
College graduate	3,511	4,886	71.9
Employment status at arrest			
Unemployed	9,150	32,892	27.8 %
Employed	15,898	31,639	50.2
Criminal record			
No conviction or arrest <sup>b</sup>	14,260	33,300	42.8 %
Misdemeanor conviction only	5,732	15,591	36.8
Felony conviction		, , , ,	
Nonviolent	4,158	22,615	18.4
Violent	2,128	16,752	12.7
Number of prior convictions	,	, -	
1	4,244	13,847	30.6 %
2 to 4	4,870	21,837	22.3
5 or more	2,904	19,274	15.1
Court appearance history	,	,	
No prior arrests	10,250	22,593	45.4 %
Failure to appear	•	•	
None	12,933	50,578	25.6
1	1,530	6,664	23.0
2 or more	1,565	8,423	18.6
Drug abuse	•	· ·	
No known abuse	10,459	25,105	41.7 %
Drug history	15,931	63,409	25.1

Note: Released defendants include some defendants who were also detained at some time prior to trial and defendants for whom release status data were unavailable. The percentages in this table describe the percent of defendants in pretrial cases terminated that were released, by defendant characteristic. For example, 25% of all males in pretrial cases terminated had been released at some time prior to case disposition.

 $Source: Administrative\ Office\ of\ the\ U.S.\ Courts\ Pretrial\ Services\ Act\ Information\ System,$ 

fiscal year.

<sup>&</sup>lt;sup>a</sup>Includes defendants for whom characteristics could not be determined.

<sup>&</sup>lt;sup>b</sup>Includes only defendants whose PSA records explicitly show no prior arrest or conviction.

Table 3.3. Behavior of defendants released prior to trial whose cases were terminated, by offense, October 1, 2007–September 30, 2008

Percent of released defendants who had-Violations while on release Technical violations Number **Failed** of released **Most serious** No At least of bail Release offense charged violation one violation to appear conditions revoked defendants All offenses\* 78.9 % 21.1 % 2.2 % 23.0 % 9.2 % 26,390 75.8 % **Violent offenses** 24.2 % 30.2 % 16.1 % 1.7 % 726 **Property offenses** 84.2 % 15.8 % 1.7 % 15.1 % 5.6 % 9,512 Fraudulent offenses 84.2 15.8 1.8 14.8 5.3 7,519 Other property offenses 84.1 15.9 1.3 16.3 1,993 **Drug offenses** 70.0 % 30.0 % 3.2 % 34.6 % 13.7 % 8,192 **Public-order offenses** 11.1 % 3.5 % 4,913 88.9 % 1.0 % 10.8 % Regulatory offenses 91.0 9.0 1.1 9.6 2.0 909 Other public-order offenses 88.4 11.0 4,004 11.6 0.9 3.9 Weapon offenses 65.2 % 34.8 % 2.5 % 38.6 % 19.9 % 2,045 4.8 % 25.8 % 8.6 % 946 **Immigration offenses** 82.0 % 18.0 %

Note: Data describe defendants whose pretrial services were terminated during fiscal year 2008. A defendant with more than one type of violation appears in more than one column. A defendant with more than one of the same type of violation appears only once in that column. Therefore, the sum of individual violations exceeds the total. Not all violations resulted in \*Includes 56 defendants for whom an offense category could not be determined.

Source: Administrative Office of the U.S. Courts Pretrial Services Act Information System, fiscal year.

Table 4.1. Defendants in criminal cases commenced, by offense, October 1, 2007–September 30, 2008

Most serious offense charged	Number	cases during 2007 commenced Percent
All offenses	91,835	100 %
elonies	81,891	89.4 %
Violent offenses	2,781	3.0 %
Murder	150	0.2
Negligent manslaughter	1	
Assault	661	0.7
Robbery	1,269	1.4
Sexual abuse	546	0.6
Kidnapping	139	0.2
Threats against the President	15	
Property offenses	13,216	14.4 %
Fraudulent	11,429	12.5
Embezzlement	607	0.7
Fraud	9,766	10.7
Forgery	34	
Counterfeiting	1.022	1.1
Other	1,787	2.0
Burglary	46	0.1
Larceny	1.234	1.3
Motor vehicle theft	40	
Arson and explosives	210	0.2
Transportation of stolen property	177	0.2
Other property offenses	80	0.1
Drug offenses	27,943	30.5 %
Trafficking	27,846	30.4
Possession and other drug offenses	27,8 <del>4</del> 0 97	0.1
Public-order offenses	6,943	7.6 %
Regulatory	963	7.0 % 1.1
Agriculture	4	1.1
Antitrust	29	
Food and drug	29 25	
Transportation	180	0.2
Civil rights		
Communications	110 79	0.1 0.1
		<del></del>
Custom laws	62	0.1
Postal laws	55	0.1
Other regulatory offenses	419	0.5
Other	5,980	6.5
Tax law violations	556	0.6
Bribery	165	0.2
Perjury, contempt, and intimidation	342	0.4
National defense	68	0.1
Escape	720	0.8
Racketeering and extortion	1,767	1.9
Gambling	95	0.1
Liquor offenses	2	
Nonviolent sex offenses	1,916	2.1
Obscene material	19	
Traffic offenses	22	
Wildlife	76	0.1
Environmental	44	
All other felonies	188	0.2
Weapon offenses	8,553	9.3 %
Immigration offenses	22,455	24.5 %
Aisdemeanors	9,675	10.6 %
Fraudulent property offenses	768	0.8
Larceny	1,499	1.6
Drug possession	1,181	1.3
Immigration	158	0.2
Traffic offenses	3,971	4.3
Other misdemeanors	2,098	2.3

Note: Murder" includes nonnegligent manslaughter; "Sexual abuse" includes only violent sex offenses; "Fraud" excludes tax fraud; "Larceny" excludes transportation of stolen property; "Other property offenses" excludes fraudulent property offenses and includes destruction of property and trespassing; "Tax law violations" includes tax fraud; "Obscene material" denotes the mail or transport thereof; "All other felonies" includes felonies with unclassifiable offense type; "Misdemeanors" includes misdemeanors, petty offenses, and unknown offense levels; and "Drug possession" also includes other drug misdemeanors.

— Less than 0.5%.

Source: Administrative Office of the U.S. Courts criminal master file, fiscal year.

Table 4.2. Disposition of criminal cases terminated, by offense, during October 1, 2007–September 30, 2008

Number of defendants in criminal cases terminating during 2008 who were—

Monterious   Person				Number o	f defendant	s in criminal ca	ses termina	ting during 2	008 who wei	re—		
Part										Not co	nvicted	
Felonis					Guilty				_			
				Total	plea	contendere	Jury	Non-jury		Dismissed		
Monter   150   847   127   131   00   14   00   23   20   20   2   1												
Murder												
Assault 6,75 88.3 596 544 0 44 8 79 60 18 1   Fobbery 1,324 95.1 1,259 1,211 1 1 47 0 65 53 11 1   Sexual abuse 554 86.8 481 446 2 3 30 3 73 64 6 6 3   Kidnapping 125 86.4 108 94 0 14 0 17 16 6 1 0   Threats against the President 24 75.0 18 15 0 3 0 6 5 5 11 1 0   Threats against the President 1,354 91.2 10.369 10,001 11 0 34 1 1 1,002 91.7 1,00 1 1 1 1 1 1 1 1 1 1 1 1 1 1 1 1 1	Violent offenses	2,852	90.8 %	2,589	2,423		152	11	263	218		6
Flobbary   1,324   95.1   1,259   1,211   1   47   0   65   53   11   1   1   2   2   2   2   3   3   3   3   3   4   4   6   8   3   4   4   6   8   3   4   4   6   8   3   4   4   6   8   3   4   4   6   8   3   4   4   6   8   3   4   4   6   8   4   4   6   8   4   4   6   8   4   4   6   8   4   4   6   8   4   4   6   8   4   4   6   8   4   4   6   8   4   4   6   8   4   4   6   8   4   4   6   8   4   4   6   8   4   4   6   8   4   4   6   8   6   6   6   6   6   6   6   6												
Sexual abuse   Sex   481   446   2   30   3   73   64   6   3   1   6   1   1   1   1   1   1   1   1												
Managainest the President   125   88.4   108   94   0												
Thrests saginst the President Property offenses 13,34 910 % 12,158 11,731 111 399 171 1110 74 12 Fraudulent 13,57 91,2 10,369 10,001 100 344 14 1,003 932 60 111 Embeziment 555 93,7 520 488 1 0 344 14 1,003 932 3 0 Fraud 9,614 90,9 8,742 8,435 9 288 10 872 815 47 10 Fraud 9,614 90,9 8,742 8,435 9 288 10 872 815 47 10 Forgery 46 91,3 42 40 0 1 1 1 4 4 0 0 Counterfeiting 11,77 92,0 1,065 1,038 0 25 2 92 81 1 10 1 1 Burglay 49 83,7 4 1 399 0 25 2 92 81 1 10 1 1 Burglay 49 83,7 4 1 399 0 2 2 0 8 8 4 4 4 0 0 Larceny held theft 13,7 9 15,7 9												
Property offenses								-				-
Fraudlent   11,372   91,2   10,369   10,001   10   344   14   1,003   932   60   11   Embeziement   555   93,7   \$20   488   1   30   1   35   32   31   Fraud   9,614   90,9   8,742   8,435   9   288   10   872   815   47   10   Forgery   46   91,3   42   40   0   1   1   35   32   31   Counterfeiting   1,157   92,0   1,065   1,338   0   25   2   92   81   10   1   Embeziement   1,982   90,3   1,789   1,730   1   55   33   93   178   14   1   Burglary   49   83,7   41   39   0   2   0   8   4   4   0   0   Harcoreyle theft   34   48   20   26   33   121   118   3   0   Harcoreyle despisiones   49   88,7   41   39   0   2   0   8   4   4   0   Harcoreyle despisiones   49   88,7   41   39   0   2   0   0   8   4   4   0   Harcoreyle despisiones   41   88,9   2   2   4   1   1   0   0   1   9   0   0   Hortoreyle despisiones   41   88,9   2   2   2   4   1   1   0   0   1   9   0   0   0   Harcoreyle despisiones   40   8   8   2   2   2   2   4   1   1   0   0   1   9   1   0   0   0   Harcoreyle despisiones   40   8   8   2   2   2   2   4   1   1   0   0   0   1   9   1   0   0   0   0   0   0   0   0   0												
Embezzlement 555 93,7 \$30 488 1 30 1 35 32 3 0 P Fraud 9,614 90.9 8.742 8.435 9.9 288 10 872 815 47 10 Forgery 46 91,3 42 40 0 1 1 1 4 4 4 0 0 0 P Forgery 146 91,3 42 40 0 1 1 1 1 4 4 4 0 0 0 P Forgery 157 92.0 1,065 1,038 0 2 5 2 92 81 10 1 1 0 1 0 P FORGERY 157 92.0 1,065 1,038 0 1 5 5 3 193 178 148 14 1 1 1 0 P FORGERY 157 92.0 1,065 1,085 1,0												
Fraud						10		14				
Forgery												
Counterfeiting         1,157         92.0         1,065         1,038         0         25         2         92         81         10         1           Other         1,982         93         1,789         1         55         3         193         178         14         1           Burglary         49         83.7         41         39         0         2         0         8         4         4         0           Motor velicle theft         34         76.5         26         26         0         0         0         8         7         1         0           Aron and explosives         261         889         922         214         1         17         0         29         24         5         0           Transportation of stolen property         182         896         6         163         156         0         7         0         19         19         0         0           Other property offenses         29,250         92,78         27,127         26,072         22         889         36         2,123         1,379         119         25           Transportation of drug offenses         107         935												
Other         1,982         90.3         1,789         1,730         1         555         3         193         178         14         1           Burglary         49         83.7         41         39         0         2         0         8         4         4         0           Larceny         1,376         91.2         1,255         1,226         0         0         0         8         7         1         0           Arson and explosives         261         88.9         232         214         1         17         0         29         24         5         0           Transportation of stolen property         182         80         90.0         72         66         0         83         0         8         6         1         1           Other property offenses         80         90.0         72         26,072         22         897         36         2,123         1979         119         25           Transportation         10         93,148         92,7         27,027         26,072         22         897         36         2,123         199         19         19         25           Possession and									· · · · · · · · · · · · · · · · · · ·			
Burglary	3											
Larkeny   1,376   91.2   1,255   1,226   0   26   3   121   118   3   0												
Motor vehicle theft         34         76.5         26         26         0         0         8         7         1         0           Arson and explosives         261         889         232         214         1         177         0         29         224         5         0           Transportation of stolen property         182         896         163         156         0         7         0         19         19         0         0           Other property offenses         80         90.0         27         26,170         22         889         36         2,123         1,979         119         25           Trafficking         29,430         92.7         27,027         26,070         22         889         36         2,116         1,972         119         25           Possession and other drug offenses         107         93.5         100         98         0         2         0         7         7         0         0           Possession and other drug offenses         6,759         89.4         6,042         5,514         4         386         6         717         635         66         16           Agricuture												
Arson and explosives												
Transportation of stolen property Other property offenses 00 900 72 60 0 3 0 8 6 1 1 Drug offenses 29,250 92.7% 27,127 26,170 22 899 36 2,123 1,979 119 25 Trafficking 29,143 92.7 27,027 26,072 22 897 36 2,116 1,972 119 25 Possession and other drug offenses 6,759 89.4% 6,042 5,614 4 398 26 71.7 635 66 16 Public-order offenses 6,759 89.4% 6,042 5,614 4 398 26 71.7 635 66 16 Regulatory 931 88.0 819 766 1 50 0 0 0 0 0 0 0 0 0 0 0 0 0 0 0 0 0						-	_	-	_			-
Other property offenses         80         90.0         72         69         0         3         0         8         6         1         1           Drug offenses         29,250         92,7%         22,717         26,170         22         897         36         2,116         1,972         119         25           Trafficking         29,143         92,7         27,027         26,072         22         897         36         2,116         1,972         119         25           Possession and other drug offenses         107         93.5         100         98         0         2         0         7         7         0         0           Regulatory         931         88.0         819         766         1         50         2         112         90         19         3           Agriculture         3         ^         3         3         0	·											
Drug offenses         29,250         92,7         27,127         26,1072         22         899         36         2,123         1,979         119         25           Trafficking         29,143         27,7         27,272         26,072         22         897         36         2,116         1,979         119         25           Public-order offenses         107         93.5         100         98         0         2         0         7         7         0         0           Regulatory         931         88.0         819         7.66         1         50         2         112         90         19         3           Agriculture         3         ^         3         3         3         0												
Trafficking         29,143         92,7         27,027         26,0672         22         897         36         2,116         1,972         119         25           Possession and other drug offenses         107         93.5         100         98         0         2         0         7         7         0         0           Public-order offenses         6,759         89.4 %         6,042         5,614         4         398         26         717         635         66         16           Regulatory         931         88.0         819         766         1         50         2         1112         90         0	Other property offenses	80	90.0	72	69	0	3	0	8	6	1	1
Possession and other drug offenses         107         93.5         100         98         0         2         0         7         7         0         0           Public-order offenses         6,759         894         6,042         5,614         4         398         26         717         635         66         16           Regulatory         931         88.0         819         766         1         50         2         1112         90         19         3           Antitust         32         75.0         24         24         0<		29,250	92.7 %	27,127	26,170			36	2,123	1,979	119	
Public-order offenses												
Regulatory         931         88.0         819         766         1         50         2         112         90         19         3           Agriculture         3         ^         3         3         0	Possession and other drug offenses	107	93.5	100	98	0	2	0	7	7	0	0
Agriculture 3	Public-order offenses		89.4 %	6,042	5,614	4	398	26	717	635	66	16
Antitrust 32 75.0 24 24 0 0 0 8 8 6 2 0 0 Food and drug 12 100.0 12 111 0 0 1 0 0 0 0 0 0 0 0 0 0 0 0 0	Regulatory	931	88.0	819	766		50	2	112	90	19	3
Food and drug	Agriculture	3	٨	3	3	0	0	0	0	0	0	0
Transportation 167 87.4 146 135 1 10 0 0 21 14 5 2 Civil rights 102 78.4 80 62 0 18 0 22 18 3 1 Communications 96 91.7 88 85 0 18 0 22 18 3 1 Communications 96 91.7 88 85 0 1 2 2 8 6 2 0 Communications 96 91.8 45 41 0 4 0 4 0 4 4 0 0 0 0 Communications 49 91.8 45 41 0 4 0 4 0 4 4 0 0 0 0 Communications 49 91.8 45 41 0 4 0 4 0 4 4 0 0 0 0 Communications 43 76.7 33 32 0 1 1 0 0 10 10 10 0 0 0 Communications 50 5 52.2 48 1 432 0 15 0 39 32 7 0 0 Communications 505 95.2 481 432 0 47 2 2 24 20 4 0 0 0 Communications 505 95.2 481 432 0 47 2 2 24 20 4 0 0 0 Communications 505 95.2 481 432 0 47 2 2 10 2 10 2 0 Communications 505 95.2 481 432 0 47 2 2 10 2 10 2 0 Communications 505 95.2 481 432 0 47 2 24 20 4 0 0 Communications 67 89.6 60 55 0 5 0 7 5 68 13 4 0 0 0 0 0 0 0 0 0 0 0 0 0 0 0 0 0 0	Antitrust	32		24	24	0	0	0	8	6	2	0
Civil rights         102         78.4         80         62         0         18         0         22         18         3         1           Communications         96         91.7         88         85         0         1         2         8         6         2         0           Custom laws         49         91.8         45         41         0         4         4         0         0           Postal laws         43         76.7         33         32         0         1         0         10         10         0         0           Other         5,828         89.6         5,223         4,848         3         388         24         605         545         47         13           Tax law violations         505         95.2         481         432         0         47         2         24         20         4         0           Bribery         60         55.2         481         432         0         47         2         24         20         4         0           Bribery         60         55.2         481         432         0         47         2         24         <	Food and drug	12	100.0	12	11	0	1	0	0	0	0	0
Communications         96         91.7         88         85         0         1         2         8         6         2         0           Custom laws         49         91.8         45         41         0         4         0         4         4         0         0           Other         90.9         388         373         0         15         0         39         32         7         0           Other         5,828         89.6         5,223         4,848         3         348         24         605         545         47         13           Tax law violations         505         95.2         481         432         0         47         2         24         20         4         0           Bribery         168         92.9         156         143         0         13         0         12         10         2         0           Perjury, contempt, and intimidation         356         78.9         281         238         0         40         3         75         58         13         4           A Stacked Park         66         78.9         281         238         0         40	Transportation	167	87.4	146	135		10	0		14		2
Custom laws         49         91.8         45         41         0         4         0         4         0         0           Postal laws         43         76.7         33         32         0         1         0         10         10         0         0           Other regulatory offenses         427         90.9         388         373         0         15         0         39         322         7         0           Other         5,828         89.6         5,223         4,848         3         348         24         605         545         47         13           Tax law violations         505         95.2         481         432         0         47         2         24         20         4         0           Bribery         168         92.9         156         60         55         0         40         3         75         58         13         4           Perjury, contempt, and intimidation         356         78.9         281         238         0         40         3         75         58         13         4           National defense         67         89.6         60         55 </td <td>Civil rights</td> <td>102</td> <td>78.4</td> <td>80</td> <td>62</td> <td>0</td> <td>18</td> <td>0</td> <td>22</td> <td>18</td> <td>3</td> <td>1</td>	Civil rights	102	78.4	80	62	0	18	0	22	18	3	1
Postal laws         43         76.7         33         32         0         1         0         10         10         0         0           Other regulatory offenses         427         90.9         388         373         0         15         0         39         32         7         0           Other         5828         89.6         5.223         4,848         3         348         24         605         545         47         13           Tax law violations         505         95.2         481         432         0         47         2         24         20         4         0           Bribery         168         92.9         156         143         0         13         0         12         10         2         0           Perjury, contempt, and intimidation         356         78.9         281         238         0         40         3         75         58         13         4           Perjury, contempt, and intimidation         366         60         55         0         40         3         75         58         13         4           Escape         682         83.4         569         561	Communications	96	91.7	88	85	0	1	2	8	6	2	0
Other regulatory offenses         427         90.9         388         373         0         15         0         39         32         7         0           Other         5,828         89.6         5,223         4,848         3         348         24         605         545         47         13           Tax law violations         505         95.2         481         432         0         47         2         24         20         4         0           Bribery         168         92.9         156         143         0         13         0         12         10         2         0           Perjury, contempt, and intimidation         356         78.9         281         238         0         40         3         75         58         13         4           National defense         67         89.6         60         55         0         5         0         7         6         1         0           Escape         682         83.4         569         561         1         16         113         113         13         0         2         21         20         0         0         2         2 <t< td=""><td>Custom laws</td><td>49</td><td>91.8</td><td>45</td><td>41</td><td>0</td><td>4</td><td>0</td><td>4</td><td>4</td><td>0</td><td>0</td></t<>	Custom laws	49	91.8	45	41	0	4	0	4	4	0	0
Other         5,828         89.6         5,223         4,848         3         348         24         605         545         47         13           Tax law violations         505         95.2         481         432         0         47         2         24         20         4         0           Bribery         168         92.9         156         143         0         13         0         12         10         2         0           Perjury, contempt, and intimidation         356         78.9         281         238         0         40         3         75         58         13         4           National defense         67         89.6         60         55         0         5         0         7         6         1         0           Escape         682         83.4         569         561         1         6         1         113         113         0         0           Escape         682         83.4         569         561         1         6         1         113         113         0         0           Gambling         96         90.6         87         83         0	Postal laws	43	76.7	33	32	0	1	0	10	10	0	0
Tax law violations         505         95.2         481         432         0         47         2         24         20         4         0           Bribery         168         92.9         156         143         0         13         0         12         10         2         0           Perjury, contempt, and intimidation         356         78.9         281         238         0         40         3         75         58         13         4           National defense         67         89.6         60         55         0         5         0         7         6         1         0           Escape         682         83.4         569         561         1         16         1         113         113         0         0           Racketeering and extortion         1,964         87.7         1,723         1,541         1         172         9         241         210         24         7           Gambling         96         90.6         87         83         0         4         0         9         9         0         0           Liquor offenses         5         ^         3         3	Other regulatory offenses	427	90.9	388	373	0	15	0	39	32	7	0
Bribery         168         92.9         156         143         0         13         0         12         10         2         0           Perjury, contempt, and intimidation         356         78.9         281         238         0         40         3         75         58         13         4           National defense         67         89.6         60         605         50         5         0         7         6         1         0           Escape         682         83.4         569         561         1         6         1         113         113         0         0           Racketeering and extortion         1,964         87.7         1,723         1,541         1         172         9         241         210         24         7           Gambling         96         90.6         87         83         0         4         0         9         9         0         0           Liquor offenses         5         ^         3         3         0         0         0         2         2         0         0           Nonviolent sex offenses         1,693         95.0         1,608         1,545	Other	5,828	89.6	5,223	4,848	3	348	24	605	545	47	13
Perjury, contempt, and intimidation         356         78.9         281         238         0         40         3         75         58         13         4           National defense         67         89.6         60         55         0         5         0         7         6         1         0           Escape         682         83.4         569         561         1         6         1         113         113         0         0           Racketeering and extortion         1,964         87.7         1,723         1,541         1         172         9         241         210         24         7           Gambling         96         90.6         87         83         0         4         0         9         9         0         0           Liquor offenses         5         ^         3         3         0         0         0         2         2         0         0           Nonviolent sex offenses         1,693         95.0         1,608         1,545         0         54         9         85         82         3         0           Obscene material         21         76.2         16         <	Tax law violations	505	95.2	481	432	0	47	2	24	20	4	0
National defense         67         89.6         60         55         0         5         0         7         6         1         0           Escape         682         83.4         569         561         1         6         1         113         113         0         0           Racketeering and extortion         1,964         87.7         1,723         1,541         1         172         9         241         210         24         7           Gambling         96         90.6         87         83         0         4         0         9         9         0         0           Liquor offenses         5         ^         3         3         0         0         0         2         2         0         0           Nonviolent sex offenses         1,693         95.0         1,608         1,545         0         54         9         85         82         3         0           Obscene material         21         76.2         16         13         0         3         0         5         5         0         0           Wildlife         60         88.3         53         53         0	Bribery	168	92.9	156	143	0	13	0	12	10	2	0
Escape         682         83.4         569         561         1         6         1         113         113         0         0           Racketeering and extortion         1,964         87.7         1,723         1,541         1         172         9         241         210         24         7           Gambling         96         90.6         87         83         0         4         0         9         9         0         0           Liquor offenses         5         ^         3         3         0         0         0         2         2         0         0           Nonviolent sex offenses         1,693         95.0         1,608         1,545         0         54         9         85         82         3         0           Obscene material         21         76.2         16         13         0         3         0         5         5         0         0           Traffic offenses         21         85.7         18         18         0         0         0         3         1         0         2           Wildlife         60         88.3         53         53         0	Perjury, contempt, and intimidation	356	78.9	281	238	0	40	3	75	58	13	4
Racketeering and extortion         1,964         87.7         1,723         1,541         1         172         9         241         210         24         7           Gambling         96         90.6         87         83         0         4         0         9         9         0         0           Liquor offenses         5         ^         3         3         0         0         0         2         2         0         0           Nonviolent sex offenses         1,693         95.0         1,608         1,545         0         54         9         85         82         3         0           Obscene material         21         76.2         16         13         0         3         0         5         5         0         0           Traffic offenses         21         85.7         18         18         0         0         0         3         1         0         2           Wildlife         60         88.3         53         53         0         0         0         7         7         0         0           Environmental         39         89.7         35         32         0	National defense	67	89.6	60	55	0	5	0	7	6	1	0
Gambling         96         90.6         87         83         0         4         0         9         9         0         0           Liquor offenses         5         ^         3         3         0         0         0         2         2         0         0           Nonviolent sex offenses         1,693         95.0         1,608         1,545         0         54         9         85         82         3         0           Obscene material         21         76.2         16         13         0         3         0         5         5         0         0           Traffic offenses         21         85.7         18         18         0         0         0         3         1         0         2           Wildlife         60         88.3         53         53         0         0         0         7         7         0         0           Environmental         39         89.7         35         32         0         3         0         4         4         0         0           All other felonies         151         88.1         133         131         1         1	Escape	682	83.4	569	561	1	6	1	113	113	0	
Liquor offenses         5         ^         3         3         0         0         0         2         2         0         0           Nonviolent sex offenses         1,693         95.0         1,608         1,545         0         54         9         85         82         3         0           Obscene material         21         76.2         16         13         0         3         0         5         5         0         0           Traffic offenses         21         85.7         18         18         0         0         0         3         1         0         2           Wildlife         60         88.3         53         53         0         0         0         7         7         0         0           Environmental         39         89.7         35         32         0         3         0         4         4         0         0           All other felonies         151         88.1         133         131         1         1         0         18         18         0         0           Weapon offenses         8,922         91.8         8,186         7,692         11	Racketeering and extortion	1,964	87.7	1,723	1,541	1	172	9	241	210	24	7
Nonviolent sex offenses         1,693         95.0         1,608         1,545         0         54         9         85         82         3         0           Obscene material         21         76.2         16         13         0         3         0         5         5         0         0           Traffic offenses         21         85.7         18         18         0         0         0         3         1         0         2           Wildlife         60         88.3         53         53         0         0         0         7         7         0         0           Environmental         39         89.7         35         32         0         3         0         4         4         0         0           All other felonies         151         88.1         133         131         1         1         0         18         18         0         0           Weapon offenses         8,922         91.8         8,186         7,692         11         460         23         736         640         82         14           Immigration offenses         21,296         96.1         20,470         20,374	Gambling	96	90.6	87	83	0	4	0	9	9	0	0
Obscene material         21         76.2         16         13         0         3         0         5         5         0         0           Traffic offenses         21         85.7         18         18         0         0         0         3         1         0         2           Wildlife         60         88.3         53         53         0         0         0         7         7         0         0           Environmental         39         89.7         35         32         0         3         0         4         4         0         0           All other felonies         151         88.1         133         131         1         1         0         18         18         0         0           Weapon offenses         8,922         91.8         8,186         7,692         11         460         23         736         640         82         14           Immigration offenses         21,296         96.1         20,470         20,374         16         68         12         826         812         12         2           Misdemeanors         9,111         67.1%         6,110         5,621	Liquor offenses	5	٨	3	3		0	0		2	0	
Traffic offenses         21         85.7         18         18         0         0         0         3         1         0         2           Wildlife         60         88.3         53         53         0         0         0         7         7         0         0           Environmental         39         89.7         35         32         0         3         0         4         4         0         0           All other felonies         151         88.1         133         131         1         1         0         18         18         0         0           Weapon offenses         8,922         91.8         8,186         7,692         11         460         23         736         640         82         14           Immigration offenses         21,296         96.1         20,470         20,374         16         68         12         826         812         12         2           Misdemeanors         9,111         67.1         6,110         5,621         355         19         115         3,001         2,927         1         73           Fraudulent property offenses         782         89.0         6			95.0									
Wildlife         60         88.3         53         53         0         0         0         7         7         0         0           Environmental         39         89.7         35         32         0         3         0         4         4         0         0           All other felonies         151         88.1         133         131         1         1         0         18         18         0         0           Weapon offenses         8,922         91.8         8,186         7,692         11         460         23         736         640         82         14           Immigration offenses         21,296         96.1         20,470         20,374         16         68         12         826         812         12         2           Misdemeanors         9,111         67.1         6,110         5,621         355         19         115         3,001         2,927         1         73           Fraudulent property offenses         782         89.0         696         691         5         0         0         86         85         0         1           Larceny         1,034         64.6         668	Obscene material	21	76.2	16	13	0	3	0	5	5	0	0
Environmental         39         89.7         35         32         0         3         0         4         4         0         0           All other felonies         151         88.1         133         131         1         1         0         18         18         0         0           Weapon offenses         8,922         91.8 %         8,186         7,692         11         460         23         736         640         82         14           Immigration offenses         21,296         96.1 %         20,470         20,374         16         68         12         826         812         12         2           Misdemeanors         9,111         67.1 %         6,110         5,621         355         19         115         3,001         2,927         1         73           Fraudulent property offenses         782         89.0         696         691         5         0         0         86         85         0         1           Larceny         1,034         64.6         668         652         12         0         4         366         358         0         8           Drug possession         1,034         64	Traffic offenses	21	85.7		18				3		0	
All other felonies         151         88.1         133         131         1         1         0         18         18         0         0           Weapon offenses         8,922         91.8 %         8,186         7,692         11         460         23         736         640         82         14           Immigration offenses         21,296         96.1 %         20,470         20,374         16         68         12         826         812         12         2           Misdemeanors         9,111         67.1 %         6,110         5,621         355         19         115         3,001         2,927         1         73           Fraudulent property offenses         782         89.0         696         691         5         0         0         86         85         0         1           Larceny         1,411         54.2         765         685         63         5         12         646         629         0         8           Drug possession         1,034         64.6         668         652         12         0         4         366         358         0         8	Wildlife	60	88.3	53	53	0	0	0	7	7	0	0
Weapon offenses         8,922         91.8 %         8,186         7,692         11         460         23         736         640         82         14           Immigration offenses         21,296         96.1 %         20,470         20,374         16         68         12         826         812         12         2           Misdemeanors         9,111         67.1 %         6,110         5,621         355         19         115         3,001         2,927         1         73           Fraudulent property offenses         782         89.0         696         691         5         0         0         86         85         0         1           Larceny         1,411         54.2         765         685         63         5         12         646         629         0         17           Drug possession         1,034         64.6         668         652         12         0         4         366         358         0         8	Environmental	39	89.7	35	32	0	3	0	4	4	0	0
Immigration offenses         21,296         96.1 %         20,470         20,374         16         68         12         826         812         12         2           Misdemeanors         9,111         67.1 %         6,110         5,621         355         19         115         3,001         2,927         1         73           Fraudulent property offenses         782         89.0         696         691         5         0         0         86         85         0         1           Larceny         1,411         54.2         765         685         63         5         12         646         629         0         17           Drug possession         1,034         64.6         668         652         12         0         4         366         358         0         8	All other felonies	151	88.1	133	131	1	1	0	18	18	0	0
Misdemeanors         9,111         67.1 %         6,110         5,621         355         19         115         3,001         2,927         1         73           Fraudulent property offenses         782         89.0         696         691         5         0         0         86         85         0         1           Larceny         1,411         54.2         765         685         63         5         12         646         629         0         17           Drug possession         1,034         64.6         668         652         12         0         4         366         358         0         8	Weapon offenses	8,922	91.8 %	8,186	7,692	11	460	23	736	640	82	14
Fraudulent property offenses         782         89.0         696         691         5         0         0         86         85         0         1           Larceny         1,411         54.2         765         685         63         5         12         646         629         0         17           Drug possession         1,034         64.6         668         652         12         0         4         366         358         0         8	Immigration offenses	21,296	96.1 %	20,470	20,374	16	68	12	826	812	12	2
Larceny 1,411 54.2 765 685 63 5 12 646 629 0 17 Drug possession 1,034 64.6 668 652 12 0 4 366 358 0 8	Misdemeanors	9,111	67.1 %	6,110	5,621		19	115	3,001	2,927	1	73
Drug possession 1,034 64.6 668 652 12 0 4 366 358 0 8	Fraudulent property offenses	782	89.0	696	691	5	0	0	86	85	0	1
	Larceny	1,411	54.2	765	685	63	5	12	646	629	0	17
Immigration offenses 161 87.6 141 140 1 0 0 20 20 0 0	Drug possession	1,034	64.6	668	652	12	0	4	366	358	0	8
	Immigration offenses	161	87.6	141	140	1	0	0	20	20	0	0
Traffic offenses 3,685 67.7 2,493 2,236 190 3 64 1,192 1,161 1 30	Traffic offenses		67.7	2,493	2,236	190	3	64	1,192	1,161	1	30
Other misdemeanors         2,038         66.1         1,347         1,217         84         11         35         691         674         0         17	Other misdemeanors	2,038	66.1	1,347	1,217	84	11	35	691	674	0	17

Note: In this table, "Murder" includes nonnegligent manslaughter; "Fraud" excludes tax fraud; "Sexual abuse" includes only violent sex offenses; "Larceny" excludes transporting stolen property;

Source: Administrative Office of the U.S. Courts criminal master file, fiscal year.

<sup>&</sup>quot;Other property offenses" excludes fraudulent property offenses and includes destruction of property and trespassing; "Tax law violations" includes tax fraud; "Obscene material" denotes the mail or transport thereof; "All other felonies" includes felonies with unclassifiable offense type; "Misdemeanors" includes misdemeanors, petty offenses, and unknown offense levels; and "Drug possession"

also includes other drug misdemeanors.

^ Too few cases to obtain statistically reliable data.

<sup>\*</sup>Includes mistrials.

Table 4.3. Dispositions by U.S. magistrates, October 1, 2007-September 30, 2008

Defendants in criminal cases concluded by U.S. magistrates Total Most serious offense charged Convicted Not convicted Percent convicted All offenses 5,880 2,864 68.6 % Violent offenses\* 296 203 93 291 200 91 68.7 Assault Robbery 1 0 1 Λ ٨ Sexual abuse 4 3 1 **Property offenses** 2,315 1,553 67.1 % 762 Fraudulent 777 731 46 94.1 **Embezzlement** 90.6 53 5 48 Fraud 691 654 37 94.6 Forgery 17 13 4 76.5 Counterfeiting 16 16 0 100.0 Other 1,538 822 716 53.4 Burglary Λ 2 757 Larceny 1,387 630 54.6 Motor vehicle theft 0 ٨ 1 1 ۸ Arson and explosives 4 4 0 60 Other property offenses 41.7 144 84 **Drug offenses** 1,019 363 64.4 % 656 **Trafficking** 90 45 45 50.0 Possession and other 929 318 drug offenses 611 65.8 **Public-order offenses** 3,302 1,596 4,898 67.4 % Regulatory 404 262 142 64.9 Agriculture 0 Λ Food and drug 22 19 3 86.4 Transportation 33 29 4 87.9 Civil rights 5 3 2 Communications 7 ٨ 6 **Customs laws** 9 9 0 ٨ 33 Postal laws 32 97.0 Other regulatory offenses 294 163 131 55.4 4,494 3,040 1,454 67.6 Tax law violations 40 37 3 92.5 0 Bribery 2 2 Λ Perjury, contempt, and intimidation 9 13 4 69.2 National defense 9 7 2 43 27 16 62.8 Escape Racketeering and extortion 4 4 0 Λ ٨ Non-violent sex offenses 1 0 1 Wildlife 293 239 54 81.6 Environmental 0 ٨ 6 6 Traffic offenses 3,617 2,446 1,171 67.6 Liquor offenses 28 100.0 28 0 All other offenses 438 234 204 53.4 Weapon offenses 67 38 29 56.7 %

Note: In this table "Sexual abuse" includes only violent sex offenses; "Fraud" excludes tax fraud; "Larceny" excludes transportation of stolen property; "Other property offenses" exclude fraudulent property offenses and include destruction of property and trespassing; "Tax law violations" include tax fraud; and "All other offenses" include offenses with unclassifiable offense type.

125

146

**Immigration offenses** 

Source: Administrative Office of the U.S. Courts criminal master file, fiscal year.

85.6 %

<sup>^</sup> Too few cases to obtain statistically reliable data.

<sup>\*</sup>May include some nonviolent offenses.

Table 4.4. Characteristics of convicted offenders, October 1, 2007–September 30, 2008

	Total number of	Percent
Offender characteristic	convicted offenders	convicted
All offenders*	82,823	100 %
Gender		
Male	64,941	87.2 %
Female	9,571	12.8
Race		
White	52,577	71.8 %
Black/African American	17,610	24.0
American Indian/Alaska Native	1,109	1.5
Asian/Native Hawaiian/Other Pacific Islander	1,629	2.2
Other	324	0.4
Ethnicity		
Hispanic/Latino	35,441	49.1 %
Non Hispanic/Latino	36,732	50.9
Age		
16-18 years	400	0.5 %
19-20	2,816	3.8
21-30	27,571	37.1
31-40	23,533	31.7
Over 40	20,029	26.9
Citizenship		
U.S. citizen	43,697	58.7 %
Non U.S. citizen	30,741	41.3
Education		
Less than high school graduate	31,921	49.8 %
High school graduate	18,826	29.4
Some college	9,903	15.4
College graduate	3,468	5.4
Criminal record		
No convictions	25,902	35.6 %
Prior adult convictions	46,902	64.4

Note: Offenders are classified by the most serious offense charged.

Source: Administrative Office of the U.S. Courts criminal master file, fiscal year.

<sup>\*</sup>Includes offenders for whom these characteristics could not be determined.

Table 5.1. Sentence types for offenders sentenced in criminal cases terminated, by offense, October 1, 2007–September 30, 2008

Total offenders

Percent of offenders convicted and sentenced to—

	Total offenders	Percent of offen	ders convicted and s	entenced to—
Most serious offense of conviction	sentenced <sup>a</sup>	Incarceration <sup>b</sup>	<b>Probation</b> <sup>c</sup>	Fine only
All offenses <sup>d</sup>	82,823	77.9 %	11.7 %	3.4 %
elonies	75,832	83.9 %	8.9 %	0.4 %
Violent offenses	2,442	93.4 %	4.5 %	0.1 %
Murder	115	92.2	4.3	0.0
Assault	576	84.7	11.5	0.2
Robbery	1,268	97.2	1.7	0.1
Sexual abuse	381	94.2	3.7	0.3
Kidnapping	82	95.1	2.4	0.0
Threats against the President	20	95.0	0.0	0.0
Property offenses	11,908	61.8 %	27.0 %	0.7 %
Fraudulent	10,371	63.3	24.5	0.7
Embezzlement	490	46.9	40.8	0.8
Fraud	9,023	64.0	23.5	0.7
Forgery	38	50.0	39.5	0.0
Counterfeiting	820	66.1	25.6	0.6
Other	1.537	51.6	43.5	0.6
Burglary	45	82.2	11.1	2.2
Larceny	1,081	40.9	54.1	0.5
Motor vehicle theft	25	84.0	4.0	8.0
Arson and explosives	190	82.6	14.2	0.0
Transportation of stolen property	137	77.4	19.7	0.0
Other property offenses	59	50.8	40.7	1.7
Drug offenses	26,323	91.7 %	3.9 %	0.3 %
Trafficking	26,198	91.8	3.8	0.3
Possession and other drug offenses	125	62.4 %	28.0 %	4.0 %
Public-order offenses	6,434	75.2 %	19.5 %	1.1 %
Regulatory	810	75.2 % 47.3	40.9	4.3
• •	5	47.3 ^	40.9 ^	4.5 ^
Agriculture	25	24.0		44.0
Antitrust			32.0	
Food and drug	31	19.4	67.7	6.5
Transportation	140	41.4	47.1	2.9
Civil rights	72	76.4	19.4	1.4
Communications	93	43.0	53.8	1.1
Custom laws	54	51.9	33.3	1.9
Postal laws	32	18.8	78.1	0.0
Other regulatory offenses	358	50.6	35.8	3.9
Other	5,624	79.3	16.4	0.6
Tax law violations	487	65.3	33.5	1.2
Bribery	137	75.2	21.9	0.0
Perjury, contempt, and intimidation	226	72.1	21.7	0.9
National defense	49	75.5	18.4	0.0
Escape	956	64.5	28.5	0.3
Racketeering and extortion	1,766	82.1	11.6	1.0
Gambling	80	33.8	61.3	0.0
Liqour offenses	3	٨	٨	٨
Nonviolent sex offenses	1,683	97.0	1.9	0.2
Obscene material	13	69.2	30.8	0.0
Traffic offenses	16	81.3	18.8	0.0
Wildlife	41	19.5	75.6	0.0
Environmental	38	42.1	44.7	5.3
All other felonies	129	49.6	45.7	0.0
Weapon offenses	8,054	92.0 %	5.5 %	0.3 %
Immigration offenses	20,671	85.0 %	3.4 %	0.2 %
isdemeanors	6,865	11.8 %	42.8 %	36.7 %
Fraudulent property offenses	789	21.3	34.3	4.1
Larceny	829	7.4	60.1	30.3
Drug possession	635	14.3	67.4	14.2
Immigration offenses	387	51.4	12.7	3.4
Traffic offenses	2,562	3.1	33.8	61.7
Other misdemeanors	1,663	12.7	49.6	33.3

Note: In this table "Murder" includes nonnegligent manslaughter; "Sexual abuse" includes only violent sex offenses; "Fraud" excludes tax fraud; "Larceny" excludes transportation of stolen property; "Other property offenses" excludes fraudulent property offense and includes destruction of property and trespassing; "Tax law violations" includes tax fraud; "Obscene material" denotes the mail or transport thereof; "All other felonies" includes felonies with unclassifiable offense type; "Misdemeanors" includes misdemeanors, petty offenses, and unknown offense levels; and "Drug possession" also includes other drug misdemeanors.

<sup>^</sup> Too few cases to obtain statistically reliable data.

<sup>&</sup>lt;sup>a</sup>Includes offenders receiving incarceration, probation, split or mixed sentences, and fines. Not represented in the percentage columns, but included in the totals, are offenders receiving deportation, suspended sentences, sealed sentences, imprisonment of 4 days or less, and no sentences.

<sup>&</sup>lt;sup>b</sup>All sentences to incarceration, including split, mixed, life, and indeterminate.

<sup>&</sup>lt;sup>c</sup>Includes offenders with split and mixed sentences.

 $<sup>^{\</sup>rm d}\!$  Total includes offenders whose sentence could not be determined.

 $Source: Administrative\ Office\ of\ the\ U.S.\ Courts\ criminal\ master\ file,\ fiscal\ year.$ 

Table 5.2. Type and length of sentences imposed for sentenced offenders, by offense, October 1, 2007–September 30, 2008

Offenders convicted and sentenced in criminal cases that terminated during fiscal year 2008 Most serious offense of conviction Total Incarceration Probation<sup>6</sup> Fine only Incarceration **Probation** All offenses 82.823 64.529 9.686 2.803 60.6 mo 34.4 mo Felonies 75,832 63,610 6,747 280 61.4 mo 40.6 mo **Violent offenses** 2,442 2,282 109 110.8 mo 39.3 mo 0 119.6 Murde 106 576 488 66 35.3 Assault 56.1 Robbery 1,268 1,232 22 100.6 49.1 Sexual abuse 381 359 14 203.4 39.8 Kidnapping 82 78 2 0 212.0 Threats against the President 20 19 n 0 36 1 79 40.1 mo Property offenses 11,908 7.363 3.211 30.8 mo Fraudulent 10,371 6,570 2,542 70 30.2 39.6 Embezzlement 490 230 200 23.4 38.2 Fraud 9,023 5,779 2,117 61 30.7 39.6 Forgery 19 15 Counterfeiting 820 542 210 27.0 40.3 Other 1,537 793 669 9 35.6 42.3 Burglary 45 37 25.6 Larceny 1,081 442 585 5 21.5 42.8 Motor vehicle theft 25 21 2 339 0 38.7 Arson and explosives 190 157 27 81.6 Transportation of stolen property 137 106 27 0 35.5 38.3 24 Other property offenses 59 18.9 38.3 30 Drug offenses 26,323 24,137 1,024 71 42.9 mo 85.1 mo Trafficking 26,198 24,059 989 66 85.2 43.3 Possession and other 35 29.8 68.5 mo 40.1 mo **Public-order offenses** 6,434 4,841 1,256 Regulatory 810 383 331 35 33.2 35.5 Agriculture Antitrust 25 6 8 11 Λ Food and drug 31 6 21 2 343 Transportation 140 58 66 4 39.6 34.5 Civil rights 72 55 14 51.6 31.7 Communications 93 40 50 22.7 31.7 Custom laws 54 28 18 17.9 44.7 32 Postal laws 6 25 0 32.2 Other regulatory offenses 358 181 128 33.0 37.9 Other 5,624 4,458 925 34 71.6 487 163 27.4 39.2 Tax law violations 318 Bribery 137 103 30 0 28.3 35 Perjury, contempt, and intimidation 226 163 49 2 61.0 40.3 National defense 49 37 9 0 121.0 956 272 36.1 Escape 617 3 19.6 Racketeering and extortion 17 1.766 204 42.7 1,450 82.7 49 0 Gambling 80 27 14.6 33.8 Liquor offenses 0 0 3 Nonviolent sex offenses 1,683 1,633 32 96.4 112.7 Obscene material 4 Traffic offenses 13 3 0 34.2 16 Wildlife 41 31 0 41.4 Environmental 38 16 17 2 17.1 26.8 All other felonies 129 64 59 0 347 493 21 Weapon offenses 8.054 7 4 1 1 441 88.2 mo 40.3 mo Immigration offenses 20.671 17.576 706 37 22.3 mo 41.1 mo Misdemeanors 6,865 809 2,937 2,521 5.0 mo 20 mo Fraudulent property offense 789 168 271 32 24 30.9 Larceny 829 61 498 251 5.4 20.8 428 6.7 Drug possession 635 91 90 18.4 Immigration offenses 387 199 49 13 4.2 20 Traffic offenses 2.562 79 866 3.7 1.582 13.8 211 Other misdemeanors 1,663 825 553

Note: In this table, "Murder" includes nonnegligent manslaughter; "Sexual abuse" includes only violent sex offenses; "Fraud" excludes tax fraud; "Larceny" excludes transportation of stolen property; "Other property offenses" excludes fraudulent property offenses and includes destruction of property and trespassing; "Tax law violations" includes tax fraud; "Obscene material" denotes the mail or transport thereof; "All other felonies" includes felonies with unclassifiable offense type;

<sup>&</sup>quot;Misdemeanors" includes misdemeanors, petty offenses, and unknown offense levels; and "Drug possession" also includes other drug misdemeanors --Less than 0.5%.

<sup>...</sup>No cases of this type occurred in the data.

<sup>^</sup> Too few cases to obtain statistically reliable data.

<sup>&</sup>lt;sup>a</sup>Total may not equal the sum of individual sanctions. The sum may exceed the total because split and mixed sentences are counted in incarceration and probation. Alternatively, the total may exceed the sum as the total includes offenders receiving deportation, suspended sentences, sealed sentences, imprisonment of 4 days or less, and no sentences.

<sup>&</sup>lt;sup>b</sup>All sentences to incarceration, including split, mixed, life, and indeterminate sentences.

<sup>&</sup>lt;sup>c</sup>Includes offenders with split and mixed sentences.

<sup>&</sup>lt;sup>d</sup>Excludes sentences of life, death, and indeterminate sentences.

<sup>&</sup>lt;sup>e</sup>Total includes offenders whose sentence could not be determined.

 $Source: Administrative\ Office\ of\ the\ U.S.\ Courts\ criminal\ master\ file, fiscal\ year.$ 

Table 5.3. Convicted offenders sentenced to incarceration, by offender characteristics, October 1, 2007–September 30, 2008

	<b>Total number</b>	Percent of
Offender characteristic	of offenders	convicted offenders*
All offenders*	82,823	77.9 %
Gender		
Male	64,941	84.4 %
Female	9,571	59.4
Race		
White	52,577	81.5 %
Black/African American	17,610	84.1
American Indian/Alaska Native	1,109	79.5
Asian/Native Hawaiian/Other Pacific Islander	1,629	67.4
Other	324	66.0
Ethnicity		
Hispanic/Latino	35,441	85.4 %
NonHispanic/Latino	36,732	78.2
Age		
Under 19 years	400	73.5 %
19-20	2,816	77.0
21-30	27,571	82.7
31-40	23,533	83.6
Over 40	20,029	76.3
Citizenship		
U.S. citizen	43,697	79.5 %
Non U.S. citizen	30,741	84.4
Education		
Less than high school graduate	31,921	88.3 %
High school graduate	18,826	83.3
Some college	9,903	76.4
College graduate	3,468	68.8
Criminal record		
No convictions	25,902	73.3 %
Prior adult convictions	46,902	85.2

Note: By definition, corporations are excluded from the offender characteristics reported. Offenders serving life sentences and indeterminate sentences are included. Offenders are classified by the most serious offense of conviction. The percentages in this table report the percent of convicted persons having a particular characteristic who were incarcerated. For example, 87% of all convicted males were incarcerated. Offender characteristics are not comparable to 1993 and prior Compendia.

Source: Administrative Office of the U.S. Courts criminal master file, fiscal year.

 $<sup>{}^*</sup> Includes\ corporations\ and\ of fenders\ for\ whom\ of fenses\ or\ characteristics\ are\ unknown.$ 

Table 5.4. Average incarceration sentence lengths imposed, by offense and offender characteristics, October 1, 2007–September 30, 2008

Mean sentence length for offenders convicted of— **Property offenses Public-order offenses** ΑII Violent Drug Weapon Immigration Offender characteristic offenses\* offenses Fraudulent Other offenses Regulatory Other offenses offenses Misdemeanors 5.0 mo All offenders\* 60.6 mo 110.8 mo 30.2 mo 35.6 mo 85.1 mo 33.20 mo 71.6 mo 88.2 mo 22.3 mo Gender Male 61.9 mo 114.4 mo 31 mo 36.6 mo 87.3 mo 33.20 mo 75.4 mo 89.2 mo 22.9 mo 5.4 mo Female 37.3 63.7 25.3 21.8 53.2 29.10 31.6 53.8 14.5 4.5 Race White 48.2 mo 118.4 mo 28.9 mo 35.8 mo 69.9 mo 31.80 mo 71.7 mo 75.7 mo 22.4 mo 4.9 mo Black/African American 93.2 117.6 32.9 26.8 110.3 33.60 73.7 99.9 29.5 7.6 American Indian/Alaska Native 64.1 82.3 18.3 27.0 63.2 38.5 70.3 15.4 8.2 Asian/Native Hawaiian/ Other Pacific Islander 54.8 80.6 26.1 39.1 70.1 37.60 62.5 77.7 16.2 3.4 Other 62.1 55.9 33.4 67.2 22.6 98.9 84.2 Ethnicity Hispanic/Latino 41.2 mo 36.20 mo 59.8 mo 69.7 mo 22.6 mo 104.4 mo 23.6 mo 31.4 mo 69.1 mo 4.0 mo 78.8 Non Hispanic/Latino 111.8 32.1 33.7 96.0 29.90 73.3 91.6 22.2 6.9 Age Under 19 years 24.6 mo 87.8 mo 30.3 mo 29.0 mo 9.7 mo ^ mo 17.2 mo 24.4 mo 66 1 mo 19-20 416 78 1 448 73.8 122 26 21-30 583 94 1 23.9 34 2 80.0 27.50 mo 70 1 83.7 192 5.3 31-40 62.8 116.7 30.5 34.9 93.9 35.00 72.9 97.7 23.9 5.7 Over 40 60.0 132.3 33.2 31.6 83.6 33.80 71.1 91.4 26.3 6.4 Citizenship U.S. citizen 77.0 mo 111.5 mo 32.2 mo 33.1 mo 91.1 mo 31.60 mo 71.7 mo 90.2 mo 19.0 mo 7.0 mo Non U.S. citizen 35.8 96.2 23 36.1 65.6 34.30 68.7 70.6 22.6 3.8 Education Less than high school graduate 55.2 mo 105.5 mo 26.8 mo 38.1 mo 79.2 mo 33.20 mo 85.9 mo 23.8 mo 8.0 mo 66.6 mo High school graduate 75.8 108.1 30.6 92.3 28.90 74.9 91.0 33.2 26.1 7.6 66.4 115.4 31.9 30.5 80.8 36.20 76.7 83.8 21.3 7.8 55.2 12.3 College graduate 141.9 67.4 31.80 65.9 98.6 20.9 **Criminal record** No convictions 46.9 mo 112.6 mo 27.2 mo 31.3 mo 56.1 mo 31.80 mo 66.5 mo 65.2 mo 11.7 mo 9.0 mo 65.2 108.6 101.8 34.30 77.7 91.3 Prior adult convictions 31.4 34.7 24.7 5.1

Note: By definition, corporations are excluded from the offender characteristics reported. Excludes life sentences and indeterminate sentences. Includes prison portion of split or mixed sentences.

 $\underline{ \mbox{Source: Administrative Office of the U.S. Courts criminal master file, fiscal year.} \\$ 

<sup>^</sup>Too few cases to obtain statistically reliable data.

<sup>\*</sup>Includes corporations and offenders for whom offenses or characteristics are unknown.

Table 6.1. Criminal appeals terminated, by type of criminal case and offense, October 1, 2007–September 30, 2008

Note: In this table "Murder" includes nonnegligent manslaughter; "Sexual abuse" includes only violent sex offenses; "Fraud" excludes tax fraud; "Larceny" excludes transportation of stolen property; "Other property offenses" excludes fraudulent property offenses and includes destruction of property and trespassing; "Tax law violations" includes tax fraud; and "All other offenses" includes offenses with unclassifiable offense type.

Source: Administrative Office of the U.S. Courts Court of Appeals, fiscal year.

Total includes 358 appeals terminated for which an offense category could not be determined.

Table 6.2. Disposition of criminal appeals terminated, by offense, October 1, 2007-September 30, 2008

Criminal appeals terminated on the merits Total Offense of appeals Remanded **Partially Procedural** termin<u>ate</u> Dismissed conviction Percent Affirmed Other terminations Total or reversed affirmed All offenses 13,720 10,379 75.6 % 7,998 3.341 Violent offenses 78.2 % Murder 76.5 Assault 78.0 Robberv 77.2 Sexual abuse 82.6 Kidnapping 75.5 Threats against the President **Property offenses** 1,887 71.6 % 1,020 Fraudulent 1,554 1,102 70.9 Embezzlement 71.4 Fraud 1,346 71.0 Forgery Counterfeiting 70.1 Other 75.1 Burglary 69.6 Larcenv Motor vehicle theft 78.6 Arson and explosives 80.0 Transportation of stolen property 84.2 Other property offenses **Drug offenses** 5,562 4,102 73.8 % 3,088 1,460 **Public-order offenses** 1,217 72.1 % Regulatory 68.3 Agriculture Antitrust Food and drug Transportation 76.2 Civil rights 66.7 Communications Custom laws Postal laws Other regulatory offenses 67.4 Other 1.072 72.7 Tax law violations 71 Bribery 84.0 Perjury, contempt, and intimidation 72.4 90.2 National defense Escape 67.4 Racketeering and extortion 70.0 Nonviolent sex offenses 72.8 Obscene material 54.5 Traffic offenses 66.7 Wildlife Environmental Λ All other offenses 78.8 Weapon offenses 2.039 1,622 79.5 % 1.303 **Immigration offenses** 1,946 1,288 

Note: In this table "Murder" includes nonnegligent manslaughter; "Sexual abuse" includes only violent sex offenses; "Fraud" excludes tax fraud; "Larceny" excludes transportation of stolen property; "Other property offenses" excludes fraudulent property offenses and includes destruction of property and trespassing; "Tax law violations" includes tax fraud; and "All other offenses" includes offenses with unclassifiable offense type.

^ Too few cases to obtain statistically reliable data.

<sup>\*</sup>Total includes 358 appeals terminated for which an offense category could not be determined. Source: Administrative Office of the U.S. Courts Court of Appeals, fiscal year.

Table 6.3. Criminal appeals cases terminated on the merits, by offense, October 1, 2007–September 30, 2008

Percent of criminal appeals cases terminated on the merits Remanded or Partially Affirmed Most serious offense **Total** reversed affirmed Dismissed Other All offenses 10,379 77.1 % 9.5 % 3.8 % 9.2 % 0.4 % 82.7 % 6.7 % 0.5 % **Violent offenses** 556 8.5 % 1.6 % Murder 83.1 65 9.2 1.5 3.1 3.1 Assault 96 87.5 4.2 0.0 8.3 0.0 Robbery 206 82.5 8.7 0.0 2.4 6.3 Sexual abuse 147 81.0 8.8 2.0 7.5 0.7 Kidnapping 37 81.1 10.8 0.0 8.1 0.0 Threats against the President 5 Λ Λ 75.4 % 7.0 % 0.7 % **Property offenses** 1,352 11.4 % 1.6 % Fraudulent 1,102 74.3 11.9 1.5 7.0 0.6 **Embezzlement** 45 75.6 13.3 0.0 2.2 2.2 956 74.5 0.6 Fraud 12.2 24 6.6 Forgery 5 ٨ 2.0 Counterfeiting 96 71.9 8.3 0.0 12.5 0.0 Other 250 80.4 9.2 2.4 7.2 8.0 Burglary 5 Λ Λ Λ Λ Λ 128 78.1 11.7 3.1 6.3 0.8 Larceny Motor vehicle theft 33 81.8 9.1 0.0 9.1 0.0 Arson and explosives 44 77.3 11.4 4.5 6.8 0.0 Transportation of stolen property 32 84.4 0.0 0.0 12.5 3.1 Other property offenses 8 75.3 % 9.2 % 10.8 % 0.5 % **Drug offenses** 4,102 4.2 % **Public-order offenses** 878 75.1 % 11.3 % 6.6 % 6.8 % 0.2 % Regulatory 99 62.6 14.1 18.2 5.1 0.0 Agriculture ٨ 1 Λ Λ Λ Λ ٨ Antitrust ٨ ٨ ٨ ٨ 1 Food and drug 3 ٨ Λ ٨ ٨ ٨ Transportation 16 75.0 6.3 12.5 6.3 0.0 10 Civil rights Λ Λ Λ Λ Communications 1 ٨ ٨ ٨ ٨ ٨ ٨ ٨ ٨ ٨ **Custom laws** Postal laws 3 Λ ٨ ٨ Λ Λ Other regulatory offenses 60 60.0 10.0 25.0 5.0 0.0 779 76.6 0.3 Other 10.9 5.1 7.1 Tax law violations 89 77.5 13.5 0.0 7.9 1.1 21 85.7 0.0 14.3 0.0 0.0 Perjury, contempt, and intimidation 71 76.1 9.9 7.0 7.0 0.0 National defense 37 78.4 2.7 8.1 10.8 0.0 Escape 29 75.9 17.2 0.0 6.9 0.0 203 Racketeering and extortion 76.4 9.9 7.9 5.9 0.0 Gambling Λ Nonviolent sex offenses 278 75.2 12.9 4.0 7.6 0.4 Obscene material Λ Λ Λ Λ Λ 6 Λ ٨ ٨ Λ ٨ Traffic offenses 10 Wildlife 8 Λ ٨ ٨ ٨ Λ Environmental 0 7.7 7.7 All other offenses 26 73.1 11.5 0.0

Note: In this table "Murder" includes nonnegligent manslaughter; "Sexual abuse" includes only violent sex offenses; "Fraud" excludes tax fraud; "Larceny" excludes transportation of stolen property; "Other property offenses" excludes fraudulent property offenses and includes destruction of property and trespassing; "Tax law violations" includes tax fraud; and "All other offenses" includes offenses with unclassifiable offense type.

80.3 %

78.6 %

9.2 %

8.2 %

3.4 %

1.6 %

6.8 %

11.2 %

0.2 %

**Weapon offenses** 

**Immigration offenses** 

1,622

1,639

<sup>^</sup> Too few cases to obtain statistically reliable data.

<sup>...</sup>No cases of this type occurred in the data.

<sup>\*</sup>Total includes 230 appeals for which an offense category could not be determined that were terminated on the merits. Source: Administrative Office of the U.S. Cou<u>rts, Court of Appeals.</u>

Table 7.1. Federal offenders under supervision, by offense, October 1, 2007-September 30, 2008

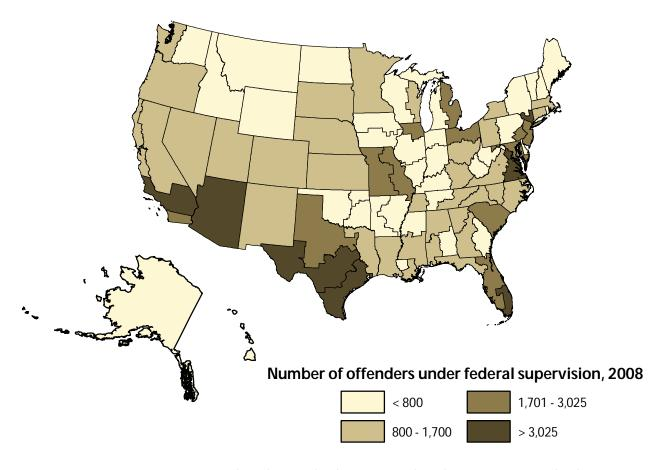
	Type of supervision									
Most serious	Total of				Super					
offense of	under su			bation	rele			arole		
conviction	Number	Percent	Number	Percent	Number	Percent	Number	Percent		
All offenses <sup>a</sup>	120,053	100 %	23,054	100 %	94,703	100 %	2,296	100.1 %		
Felonies <sup>b</sup>	113,470	94.6 %	17,033	74.1 %	94,145	99.5 %	2,292	99.8 %		
Violent offenses	6,599	5.5 %	383	1.7 %	5,163	5.5 %	1,053	45.9 %		
Murder	699	0.6	47	0.2	352	0.4	300	13.1		
Negligent manslaughter	7		1		3		3	0.1		
Assault	799	0.7	134	0.6	540	0.6	125	5.4		
Robbery	4,003	3.3	90	0.4	3,462	3.7	451	19.6		
Sexual abuse	849	0.7	80	0.3	661	0.7	108	4.7		
Kidnapping	190	0.2	9	-	115	0.1	66	2.9		
Threats against the	53		22	0.1	20			0.0		
President	52		22	0.1	30		0	0.0		
Property offenses	26,669	22.2 %	9,402	40.9 %	17,061	18.0 %	206	9.0 %		
Fraudulent	22,488	18.8	7,592	33.0	14,842	15.7	54	2.4		
Embezzlement	1,792	1.5	663	2.9	1,128	1.2	1			
Fraud	18,535	15.5	6,215	27.0	12,274	13.0	46	2.0		
Forgery	148	0.1	71	0.3	77	0.1	0	0.0		
Counterfeiting	2,013	1.7	643	2.8	1,363	1.4	7	0.3		
Other	4,181	3.5	1,810	7.9	2,219	2.3	152	6.6		
Burglary	171	0.1	13	0.1	101	0.1	57	2.5		
Larceny	3,005	2.5	1,572	6.8	1,367	1.4	66	2.9		
Motor vehicle theft	243	0.2	16	0.1	211	0.2	16	0.7		
Arson and explosives	351	0.3	76	0.3	267	0.3	8	0.3		
Transportation of stolen property	337	0.3	97	0.4	235	0.2	5	0.2		
Other property offenses	74	0.1	36	0.2	38		0	0.0		
Drug offenses	54,217	45.2 %	2,572	11.2 %	51,017	53.9 %	628	27.4 %		
Trafficking	47,939	40.0	2,276	9.9	45,107	47.7	556	24.2		
Possession and other drug offenses	6,278	5.2	296	1.3	5,910	6.2	72	3.1		
Public-order offenses	8,356	7.0 %	2,607	11.3 %	5,524	5.8 %	225	9.8 %		
Regulatory	1,978	1.6	1,133	4.9	825	0.9	20	0.9		
Agriculture	3		0	0.0	3		0	0.0		
Antitrust	33		26	0.1	7		0	0.0		
Food and drug	61	0.1	33	0.1	28		0	0.0		
Transportation	197	0.2	124	0.5	70	0.1	3	0.1		
Civil rights	129	0.1	24	0.1	100	0.1	5	0.2		
Communications	58		41	0.2	17		0	0.0		
Custom laws	79	0.1	44	0.2	35		0	0.0		
Postal laws	81	0.1	64	0.3	15		2	0.1		
Other regulatory offenses	1,337	1.1	777	3.4	550	0.6	10	0.4		
Other	6,378	5.3	1,474	6.4	4,699	5.0	205	8.9		
Tax law violations	875	0.7	373	1.6	500	0.5	2	0.1		
Bribery	270	0.2	99	0.4	170	0.2	1			
Perjury, contempt and intimidation	383	0.3	98	0.4	282	0.3	3	0.1		
National defense	98	0.1	39	0.2	54	0.1	5	0.2		
Escape	308	0.3	40	0.2	257	0.3	11	0.5		
Racketeering and extortion	2,088	1.7	380	1.7	1,650	1.7	58	2.5		
Gambling	36		14	0.1	21		1			
Nonviolent sex offenses	1,750	1.5	129	0.6	1,507	1.6	114	5.0		
Obscene material	54		10		44		0	0.0		
Wildlife	80	0.1	57	0.2	23		0	0.0		
Environmental	35		26	0.1	9		0	0.0		
All other offenses	401	0.3	209	0.9	182	0.2	10	0.4		
Weapon offenses	13,279	11.1 %	1,171	5.1 %	11,931	12.6 %	177	7.7 %		
Immigration offenses	4,217	3.5 %	821	3.6 %	3,393	3.6 %	3	0.1		
Misdemeanors	6,583	5.5 %	6,021	26.2 %	558	0.6 %	4	0.2 %		
Fraudulent property offenses	585	0.5	530	2.3	55	0.1	0	0.0		
Larceny	856	0.7	797	3.5	57	0.1	2	0.1		
Drug possession	928	0.8	837	3.6	91	0.1	0	0.0		
Immigration misdemeanors	149	0.1	140	0.6	9		0	0.0		
Traffic offenses	2,057	1.7	1,982	8.6	75	0.1	0	0.0		
Other misdemeanors	2,008	1.7	1,735	7.6	271	0.3	2	0.1		

Note: In this table "Murder" includes nonnegligent manslaughter; "Sexual abuse" includes only violent sex offenses; "Fraud" excludes tax fraud; "Larceny" excludes transportation of stolen property; "Other property offenses" excludes fraudulent property offenses and includes destruction of property and trespassing; "Tax law violations" includes tax fraud; "Obscene material" denotes the mail or transport thereof; "Misdemeanors" includes misdemeanors, petty offenses, and unknown offense levels; and "Drug possession" also includes other drug misdemeanors.

<sup>&</sup>lt;sup>a</sup>Total includes offenders whose offense category could not be determined. <sup>b</sup>There are 133 felony offenders for whom an offense category was unknown or indeterminable. These include 77 offenders under probation, and 56 under supervised release.

Source: Administrative Office of the U.S. Courts Federal Probation and Supervision Information System (FPSIS).

### Federal districts in the states of Texas, California, New York, and Florida had the greatest number of offenders under supervision during 2008



Not shown on map: District of Columbia (2,339), Guam (244), Puerto Rico (1,511), and Virgin Islands (199). Source: Federal Probation Supervision Information System, fiscal year.

Table 7.2. Characteristics of federal offenders under supervision, October 1, 2007–September 30, 2008

				Type of supervision								
	Total offenders				Supe	rvised						
	under st	under supervision		Probation		release		Parole				
Offender characteristic	Number	Percent	Number	Percent	Number	Percent	Number	Percent				
All offenders*	120,053	100 %	23,054	100 %	94,703	100 %	2,296	100 %				
Gender												
Male	96,616	80.7 %	14,516	64.0 %	79,862	84.4 %	2,238	97.5 %				
Female	23,039	19.3	8,172	36.0	14,809	15.6	58	2.5				
Race												
White	68,861	57.7 %	14,453	64.0 %	53,510	56.6 %	898	39.4 %				
Black/African American	43,986	36.8	6,330	28.0	36,320	38.4	1,336	58.6				
American Indian/Alaska Native	2,707	2.3	696	3.1	1,987	2.1	24	1.1				
Asian/Native Hawaiian/Other Pacific Islander	3,340	2.8	911	4.0	2,410	2.5	19	0.8				
Other	495	0.4	189	0.8	305	0.3	1					
Ethnicity												
Hispanic/Latino	24,466	20.6	3,618	16.1	20,613	21.9	235	10.4				
Non Hispanic/Latino	94,431	79.4	18,811	83.9	73,591	78.1	2,029	89.6				
Age												
Under 19 years	251	0.2 %	221	1.0 %	30	%	0	0.0 %				
19-20	1,379	1.2	735	3.2	640	0.7	4	0.2				
21-30	30,359	25.3	6,151	26.9	24,002	25.3	206	9.0				
31-40	40,076	33.4	5,802	25.4	33,885	35.8	389	16.9				
Over 40	47,797	39.9	9,960	43.6	36,141	38.2	1,696	73.9				

<sup>--</sup> Less than 0.5%

<sup>\*</sup>Total includes offenders whose characteristics could not be determined.

Source: Administrative Office of the U.S. Courts Federal Probation and Supervision Information System (FPSIS).

Table 7.3. Outcomes of probation supervision, by offense, October 1, 2007-September 30, 2008

Percent of probation supervisions terminating with-Number of Technical violations Most serious offense Nο Drug New probation Fugitive Administrative of conviction terminations violation use Status Other crime<sup>b</sup> case closures All offenses 2.0 % 13,107 79.3 % 0.6 % 3.3 % 3.4 % 11.4 % Felonies 7.399 790% 1.8 % 0.7 % 33% 27% 124 % Violent offenses 2.8 % 2.8 % 10.3 % 5.1 % 23.8 % 214 55.1 % Murder 17 52.9 0.0 5.9 0.0 17.6 23.5 73 Assault 61.6 1.4 4.1 11.0 5.5 16.4 Robbery 70 60.0 4.3 0 5.7 4.3 25.7 Sexual abuse 41 46.3 4.9 4.9 22.0 2.4 19.5 Kidnapping 3 ٨ ٨ Threats against the President Λ ٨ ٨ Λ 10 ٨ Λ **Property offenses** 3,757 81.8 % 1.8 % 0.7 % 3.5 % 2.7 % 9.4 % Fraudulent 3,117 82.6 1.7 0.6 3.4 2.6 9.0 Embezzlement 89.3 2.8 5.2 252 0.0 0.8 2.0 Fraud 2,526 83.4 1.5 0.6 3.0 2.5 9.1 Forgery 37 81.1 2.7 0.0 0.0 16.2 Counterfeiting 302 4.0 7.9 4.6 10.9 71.2 1.3 Other 640 77 8 27 0.9 42 3 1 113 Burglary 14 64.3 7.1 0.0 0.0 28.6 0 525 78.9 2.5 1.1 3.4 2.7 11.4 Larceny Motor vehicle theft 0.0 12 83.3 0.0 0 8.3 8.3 Arson and explosives 41 53.7 4.9 0 17.1 9.8 14.6 Transportation of stolen property 39 89.7 2.6 0 5.1 0.0 2.6 Other property offenses **Drug offenses** 1.317 08% 72 1 % 17% 27% 24% 203% Trafficking 1,177 71.4 1.6 0.7 2.6 2.4 21.3 Possession and other drug offenses 2.9 140 77.9 2.1 1.4 3.6 12.1 0.1 % **Public-order offenses** 1,147 88.0 % 1.7 % 1.7 % 1.0 % 7.5 % Regulatory 468 86.8 17 0 2.6 1.3 77 Antitrust 5 ٨ ٨ ٨ Food and drug 17 100.0 0.0 0 0.0 0.0 0.0 Transportation 46 80.4 0.0 0 2.2 0.0 17.4 Civil rights 7 Λ ٨ ٨ Λ Λ Communications 17 88.2 0.0 0 5.9 0.0 5.9 Custom laws 17 100.0 0.0 0.0 0.0 0.0 Postal laws 28 0 89.3 0.0 3.6 3.6 3.6 Other regulatory offenses 331 85.8 2.4 0 2.4 1.5 7.9 Other 679 88.8 7.4 0.6 0.1 1.2 1.9 Tax law violations 173 96.0 0.0 0 0.6 0.0 3.5 Bribery 51 922 0.0 0 0.0 2.0 59 Perjury, contempt, and intimidation 60 96.7 0.0 0 0.0 0.0 3.3 National defense 19 89.5 5.3 0 0.0 0.0 5.3 17 64.7 5.9 0 5.9 0.0 23.5 Escape Racketeering and extortion 181 86.7 0.6 0 0.6 2.8 9.4 Gambling 30 96.7 3.3 0 0.0 0.0 0.0 Nonviolent sex offenses 50 74.0 0.0 0 2.0 20.0 4.0 Obscene material ٨ ٨ Λ Wildlife 30 90.0 0.0 3.3 3.3 0.0 3.3 Environmental 12 100.0 0.0 0 0.0 0.0 0.0 All other offenses 49 10.2 12.2 71.4 0.0 0 6.1 2.9 % Weapon offenses 558 72.6 % 3.2 % 0.7 % 4.1 % 16.5 % **Immigration offenses** 368 72.6 % 1.6 % 1.4 % 4.3 % 2.4 % 17.7 % Misdemeanors 5,708 79.6 % 2.3 % 0.5 % 3.1 % 4.4 % 10.0 % Fraudulent property offense 90.4 333 1.2 0 1.2 2.7 4.5 Larceny 541 83.2 1.3 0.7 3.9 3.3 7.6 Drug possession 915 75.1 0.5 3.4 5.1 9.7 6.1

Notes: Offenses for 38 felony offenders could not be classified. In this table "Murder" includes nonnegligent manslaughter; "Sexual abuse" includes only violent sex offenses; "Fraud" excludes tax fraud; "Larceny" excludes transportation of stolen property; "Other property offenses" excludes fraudulent  $property \ offenses \ and \ includes \ destruction \ of \ property \ and \ trespassing; \ "Tax \ law \ violations" \ includes \ tax \ fraud; \ "Obscene \ material" \ denotes \ the \ mail \ or \ the \ mail \ or \ offenses \ and \ includes \ the \ mail \ or \ offenses \ and \ includes \ the \ mail \ or \ offenses \ and \ includes \ the \ offenses \ o$ transport thereof; "Misdemeanors" includes misdemeanors, petty offenses, and unknown offense levels; and "Drug possession" also includes other drug misdemeanors.

Immigration

Traffic offenses

Other misdemeanors

57.7

80.1

81.8

2.5

1.4

2.1

0.4

0.5

0.4

3.8

2.3

44

23.0

3.5

3.0

12.6

12.3

83

239

2.326

1,354

<sup>^</sup> Too few cases to obtain statistically reliable data.

aSupervision terminated with incarceration or removal to inactive status for violation of supervision conditions other than charges for new offenses.

<sup>&</sup>lt;sup>b</sup>Supervision terminated with incarceration or removal to inactive status after arrest for a "major" or "minor" offense.

Source: Administrative Office of the U.S. Courts Federal Probation and Supervision Information System (FPSIS).

Table 7.4. Characteristics of offenders terminating probation supervision, October 1, 2007–September 30, 2008

Percent terminating probation with-Number of Technical violations<sup>a</sup> New No Drug probation **Fugitive** Administrative Offender characteristic violation Other crimeb terminations status case closures use All offenders<sup>c</sup> 13,107 79.3 % 2.0 % 0.6 % 3.3 % 3.4 % 11.4 % Gender Male 77.7 % 8.862 2.1 % 0.6 % 3.3 % 3.7 % 12.6 % Female 4,086 82.3 2.0 0.7 3.2 3.0 8.9 Race White 8.413 80.6 % 20% 0.6 % 2.7 % 34% 10.6 % Black/African American 3,481 76.2 2.6 0.4 4.0 4.0 12.9 American Indian/Alaska Native 423 62.9 2.1 3.3 10.4 4.7 16.5 Asian/Native Hawaiian/Other Pacific Islander 464 85.6 0.2 0.4 1.7 1.5 10.6 Other 98 88.8 0.0 2.0 0.0 9.2 Ethnicity Hispanic/Latino 2,016 75.6 0.6 3.0 5.2 14.0 1.4 Non Hispanic/Latino 2.2 3.2 10,746 79.8 0.6 3.4 10.8 Age Under 19 years 86 43.0 % 8.1 % 8.1 % 16.3 % 8.1 % 16.3 % 19-20 360 56.4 10.0 18.1 4.4 2.8 8.3 21-30 3,926 73.1 2.9 0.7 4.8 5.4 13.1 3,220 31-40 80.4 2.0 0.6 2.5 3.2 11.2 85.1 1.9 Over 40 5,451 1.2 0.2 1.8 9.7

<sup>&</sup>lt;sup>a</sup>Violation of supervision conditions other than charges for new offenses.

<sup>&</sup>lt;sup>b</sup>Includes both "major" and "minor" offenses.

 $<sup>^{\</sup>rm c}\! {\sf Total}$  includes offenders whose characteristics could not be determined.

Source: Administrative Office of the U.S. Courts Federal Probation and Supervision Information System (FPSIS).

Table 7.5. Outcomes of supervised release, by offense, October 1, 2007–September 30, 2008

Number of Percent of supervised releases terminating with—

	Number of		h—				
Most serious offense of conviction	supervised release	No	Tech Drug	New	_ Administrative		
	terminations	violation	use	Fugitive status	Other	crime	case closures
All offenses	38,720	55.3 %	5.8 %	1.9 %	7.3 %	8.0 %	21.8 %
Felonies	38,112	55.2 %	5.8 %	1.9 %	7.2 %	8.0 %	21.8 %
Violent offenses	2,655	40.3	6.3	3.8	12.5	10.2	26.8 %
Murder	172	29.7	4.1	3.5	16.3	11.6	34.9
Negligent manslaughter	5	٨	٨	^	٨	٨	٨
Assault	390	35.6	3.1	4.4	19.5	12.3	25.1
Robbery	1,719	42.4	8.0	3.4	9.8	9.5	26.9
Sexual abuse	312	39.4	2.6	5.8	17.9	10.3	24.0
Kidnapping	29	48.3	6.9	0.0	6.9	10.3	27.6
Threats against the President	28	42.9	3.6	7.1	3.6	17.9	25.0
Property offenses	7,539	62.8 %	4.0 %	2.1 %	7.5 %	6.0 %	17.5 %
Fraudulent	6,274	65.6	3.7	1.7	7.3	5.5	16.2
Embezzlement	449	86.6	1.1	0.2	4.2	2.2	5.6
Fraud	5,035	66.4	3.0	1.5	7.2	5.3	16.6
Forgery	47	55.3	6.4	2.1	10.6	4.3	21.3
Counterfeiting	743	48.0	9.8	4.2	9.6	8.5	19.9
Other	1,265	49.2	5.9	3.8	8.7	8.9	23.6
Burglary	85 808	30.6 49.4	9.4 5.8	3.5 3.5	14.1 8.4	11.8 8.9	30.6 24.0
Larceny Motor vehicle theft	115	49.4 44.3	5.8 7.8	3.5 3.5	8. <del>4</del> 10.4	12.2	24.0
Arson and explosives	136	52.9	7.8 5.1	5.9	8.8	7.4	19.9
Transportation of stolen property	97	67.0	1.0	2.1	5.2	5.2	19.6
Other property offenses	24	37.5	12.5	12.5	4.2	3.2 4.2	29.2
Drug offenses	17,087	59.8 %	6.1 %	1.4 %	5.8 %	7.3 %	19.7 %
Trafficking	15,390	59.9	6.2	1.4 70	5.8	7.3 %	19.7
Possession and other drug offenses	1,697	58.8	5.5	1.1	5.1	7.4	22.5
Public-order offenses	2,610	71.9 %	2.5 %	0.9 %	6.6 %	4.2 %	14.0 %
Regulatory	520	77.3	3.3	0.8	3.1	3.3	12.3
Agriculture	1	^	۸	^	٨	٨	^
Antitrust	4	٨	٨	^	^	^	٨
Food and drug	10	٨	٨	^	٨	٨	٨
Transportation	36	69.4	2.8	0.0	5.6	2.8	19.4
Civil rights	47	80.9	4.3	0.0	6.4	4.3	4.3
Communications	17	70.6	0.0	0.0	0.0	23.5	5.9
Custom laws	29	65.5	3.4	3.4	3.4	0.0	24.1
Postal laws	14	64.3	14.3	0.0	7.1	7.1	7.1
Other regulatory offenses	362	79.0	2.8	0.8	2.5	2.5	12.4
Other	2,090	70.6	2.2	0.9	7.4	4.4	14.4
Tax law violations	245	94.7	0.0	0.0	0.8	0.4	4.1
Bribery	65	86.2	0.0	0.0	1.5	3.1	9.2
Perjury, contempt, and intimidation	127	66.9	7.1	8.0	3.1	6.3	15.7
National defense	25	72.0	4.0	0.0	4.0	0.0	20.0
Escape	177	37.3	4.0	5.1	12.4	8.5	32.8
Racketeering and extortion	721	73.0	2.6	0.6	5.8	4.9	13.2
Gambling	9	٨	٨	٨	٨	٨	٨
Nonviolent sex offenses	561	67.2	1.2	0.4	13.5	3.6	14.1
Obscene material	26	73.1	0.0	0.0	0.0	7.7	19.2
Wildlife	16	50.0	6.3	0.0	6.3	6.3	31.3
Environmental	8	^	٨	^	٨	٨	٨
All other offenses	110	68.2	2.7	2.7	5.5	8.2	12.7
Weapon offenses	5,690	40.5 %	9.0 %	2.3 %	9.5 %	11.0 %	27.7 %
Immigration offenses	2,504	33.3 %	4.4 %	2.9 %	6.3 %	13.4 %	39.7 %
Misdemeanors	608	62.3 %	6.4 %	1.2 %	7.9 %	5.8 %	16.4 %
Fraudulent property offense	58	70.7	1.7	1.7	3.4	0.0	22.4
Larceny Drug possession	75 150	48.0	12.0	1.3	14.7	4.0	20.0
Drug possession	158 40	52.5 92.5	13.3 0.0	2.5 0.0	7.0 5.0	8.9 0.0	15.8
Immigration misdemeanors	40 106			0.0			2.5 20.8
Traffic offenses Other misdemeanors	171	56.6 71.3	3.8 2.3	0.9	11.3 5.8	6.6 6.4	20.8 14.0

Note: Offenses for 27 felony offenders could not be determined. In this table "Murder" includes nonnegligent manslaughter; "Sexual abuse" includes only violent sex offenses; "Fraud" excludes tax fraud; "Larceny" excludes transportation of stolen property; "Other property offenses" excludes fraudulent property offenses and includes destruction of property and trespassing; "Tax law violations" includes tax fraud; "Obscene material" denotes the mail or transport thereof; "Misdemeanors" includes misdemeanors, petty offenses, and unknown offense levels; and "Drug possession" also includes other drug misdemeanors.

 $<sup>\ ^{\</sup>wedge}$  Too few cases to obtain statistically reliable data.

<sup>&</sup>lt;sup>a</sup>Supervision terminated with incarceration or removal to inactive status for violation of supervision conditions other than charges for new offenses. <sup>b</sup>Supervision terminated with incarceration or removal to inactive status after arrest for a new "major" or "minor" offense.

 $Source: Administrative\ Office\ of\ the\ U.S.\ Courts\ Federal\ Probation\ and\ Supervision\ Information\ System.$ 

Table 7.6. Characteristics of offenders terminating supervised release, October 1, 2007–September 30, 2008

-	Number of	mber of Percent terminating supervised release with						
	supervised							
	release	No	Drug	Fugitive		New	Administrative	
Offender characteristic	terminations	violation	use	status	Other	crime <sup>b</sup>	case closures	
All offenders <sup>c</sup>	38,720	55.3 %	5.8 %	1.9 %	7.3 %	8.0 %	21.8 %	
Gender								
Male	32,641	52.6 %	6.0 %	1.9 %	7.6 %	8.6 %	23.2	
Female	6,074	69.8	4.6	1.7	5.5	4.4	14.0	
Race								
White	23,006	58.7 %	5.5 %	1.9 %	6.1 %	6.9 %	20.9 %	
Black/African American, American Indian/								
Alaska Native	13,431	50.9	6.5	1.6	8.4	9.8	22.9	
Asian/Native Hawaiian/	1,315	32.8	4.9	5.9	17.3	11.5	27.7	
Other Pacific Islander	814	69.4	4.3	0.5	5.9	3.9	16.0	
Other	129	62.0	3.1	0.8	3.9	4.7	25.6	
Ethnicity								
Hispanic/Latino	9,416	49.0 %	5.5 %	2.1 %	6.1 %	7.8 %	29.6 %	
Non Hispanic/Latino	29,201	57.5	5.9	1.8	7.6	8.0	19.2	
Age								
Under 19 years	12	0.0 %	8.3 %	0 %	8.3 %	25.0 %	58.3 %	
19-20	173	13.9	9.2	5.2	13.9	12.7	45.1	
21-30	9,937	39.7	7.8	2.8	10.6	11.1	28.1	
31-40	13,512	53.8	6.3	1.8	7.2	8.6	22.4	
Over 40	15,085	67.5	4.0	1.3	5.1	5.3	16.7	

<sup>&</sup>lt;sup>a</sup>Violation of supervision conditions other than charges for new offenses.

Source: Administrative Office of the U.S. Courts Federal Probation and Supervision Information System (FPSIS).

<sup>&</sup>lt;sup>b</sup>Includes both "major" and "minor" offenses.

<sup>&</sup>lt;sup>c</sup>Total includes offenders whose characteristics could not be determined.

Table 7.7. Outcomes of parole, by offense, October 1, 2007-September 30, 2008

Percent of paroles terminating with— Number Technical violations<sup>a</sup> Most serious offense of parole No Drug New Administrative **Fugitive** of conviction terminations violation status Other crime case closures use All offenses 994 52.5 % 3.9 % 1.2 % 44 % 34 % 34 5 % **Felonies** 984 52.4 % 4.0 % 1.2 % 4.5 % 3.5 % 34.5 % Violent offenses 392 39.0 % 43.9 % 5.6 % 2.0 % 4.6 % 4.8 % 63 46.0 0.0 4.8 7.9 36.5 Murder 4.8 Negligent manslaughter 4 Λ Λ Λ 24 50.0 0.0 4.2 0.0 0.0 45.8 Assault 237 Robberv 40.1 7.6 2.1 3.4 5.5 41.4 Sexual abuse 45 57.8 0.0 0.0 11.1 2.2 28.9 18 38.9 0.0 38.9 Kidnapping 5.6 5.6 11.1 Threats against the President 1 **Property offenses** 127 53.5 % 3.1 % 0.0 % 7.1 % 3.9 % 32.3 % Fraudulent 32 0.0 0.0 25.0 65.6 3.1 6.3 Embezzlement 8 Fraud 18 66.7 0.0 0.0 11.1 0.0 22.2 Forgery 5 ٨ ٨ Λ ٨ Counterfeiting ٨ ٨ ٨ 1 Other 95 7.4 5.3 49.5 3.2 0.0 34.7 Burglary 23 43.5 0.0 0.0 13.0 4.3 39.1 Larceny 52 46.2 3.8 0.0 5.8 7.7 36.5 Motor vehicle theft 10 Λ Λ Λ Arson and explosives 2 Λ Λ Λ Λ ٨ Λ Transportation of stolen property ٨ Other property offenses 4 Λ Drug offenses 293 62.1 % 2.0 % 0.7 % 2.0 % 1.7 % 31.4 % Trafficking 258 64.0 1.6 0.4 2.3 1.9 29.8 Possession and other drug offenses 48.6 35 5.7 2.9 0.0 0.0 42.9 **Public-order offenses** 116 65.5 % 3.4 % 0.9 % 6.9 % 1.7 % 21.6 % Regulatory Other regulatory offenses ٨ ٨ ٨ 8 Other 108 63.9 3.7 0.9 7.4 1.9 22.2 Tax law violations Perjury, contempt, and intimidation 4 ٨ National defense 5 Λ Λ Λ Λ ٨ Λ Escape ٨ Λ ٨ ٨ ٨ Racketeering and extortion 14 57.1 0.0 0.0 7.1 7.1 28.6 74 Nonviolent sex offenses 68.9 2.7 1.4 8.1 0.0 18.9 Obscene material All other offenses Weapon offenses 5.7 % 30.2 % 5.7 % 5.7 % 50.9 % 53 1.9 % **Immigration offenses** ٨ Λ Λ Λ ٨ Misdemeanors 10

Note: In this table "Murder" includes nonnegligent manslaughter; "Sexual abuse" includes only violent sex offenses; "Fraud" excludes tax fraud; "Larceny" excludes transportation of stolen property; "Tax law violations" include tax fraud; "Misdemeanors" include misdemeanors, petty offenses, and unknown offense levels; and "Drug possession" also includes other drug misdemeanors.

<sup>^</sup> Too few cases to obtain statistically reliable data.

<sup>&</sup>lt;sup>a</sup>Supervision terminated with incarceration or removal to inactive status for violation of supervision conditions other than charges for new offenses.

<sup>&</sup>lt;sup>b</sup>Supervision terminated with incarceration or removal to inactive status after arrest for a new "major" or "minor" offense.

Source: Administrative Office of the U.S. Courts Federal Probation and Supervision Information System (FPSIS).

Table 7.8. Characteristics of offenders terminating parole, October 1, 2007–September 30, 2008

Percent terminating parole with— Technical violations<sup>a</sup> Number of parole No Drug Fugitive New **Administrative** Offender characteristic terminations violation status Other crimeb case closures use All offenders<sup>c</sup> 994 52.5 % 3.9 % 1.2 % 3.4 % 34.5 % 4.4 % Gender Male 972 51.9 % 4 % 1.2 % 4.5 % 3.5 % 34.9 % Female 22 81.8 0 0 0 0 18.2 Race White 457 65.6 % 2.6 % 1.3 % 4.2 % 2.4 % 23.9 % Black/African American 492 41.3 4.9 1.2 4.9 4.3 43.5 American Indian/Alaska Native 25 40 4 0 4 8 44 Asian/Native Hawaiian/ Λ Λ 8 Λ Λ Λ Λ Other Pacific Islander 4 ٨ ٨ ٨ ٨ ٨ ٨ **Ethnicity** Hispanic/Latino 93 69.9 % 4.3 % 0 % 1.1 % 1.1 % 23.7 % Non Hispanic/Latino 885 51 3.8 1.4 4.9 3.6 35.4 ٨ ٨ ٨ ٨ Under 19 years 0 ٨ ٨ 19-20 2 ٨ ٨ ٨ ٨ ٨ ٨ 21-30 152 74.3 % 1.3 % 1.3 2.6 % 1.3 % 19.1 % 31-40 137 54.7 2.9 1.5 % 8 2.2 30.7 Over 40 703 47.4 4.7 1.1 4.1 4.1 38.5

Source: Administrative Office of the U.S. Courts Federal Probation and Supervision Information System (FPSIS).

<sup>^</sup> Too few cases to obtain statistically reliable data.

<sup>&</sup>lt;sup>a</sup>Violation of supervision conditions other than charges for new offenses.

<sup>&</sup>lt;sup>b</sup>Includes both "major" and "minor" offenses.

<sup>&</sup>lt;sup>c</sup>Total includes offenders whose characteristics could not be determined.

Table 7.9. Admissions and releases of federal prisoners, by offense, October 1, 2007-September 30, 2008

	Prisoners admitted				Prisoners released					
	District court		F	irst release						
	Population	1 year	Over 1	All	1 year	Over 1	All	Population at	Net population	
Most serious original offense of conviction	at start of year	or less	year	other	or less	year	other	end of year	change	
All prisoners <sup>a</sup>	177,194	12,159	49,509	9,995	13,015	46,406	10,906	178,530	1,336	
Violent offenses	12,517	97	1,778	1,096	116	1,802	1,283	12,287	-230	
Murder/manslaughter <sup>b</sup>	1,411	4	124	74	5	103	95	1,410	-1	
Assault	947	64	342	211	67	290	215	992	45	
Robbery	8,280	23	1,048	657	30	1,194	779	8,005	-275	
Sexual abuse <sup>b</sup>	1,184	5	175	120	12	156	149	1,167	-17	
Kidnaping	642	0	73	23	0	45	28	665	23	
Threats against the President	53	1	16	11	2	14	17	48	-5	
Property offenses	10,022	1,635	4,872	1,848	1,560	4,149	2,033	10,635	613	
Fraudulent	8,051	1,370	4,220	1,340	1,307	3,473	1,416	8,785	734	
Embezzlement	241	73	106	43	70	113	49	231	-10	
Fraud <sup>b</sup>	7,057	1,199	3,786	1,001	1,115	3,021	1,078	7,829	772	
Forgery	115	18	40	49	25	45	46	106	-9	
Counterfeiting	638	80	288	247	97	294	243	619	-19	
Other	1,971	265	652	508	253	676	617	1,850	-121	
Burglary	181	12	46	55	6	52	57	179	-2	
Larceny <sup>b</sup>	614	177	266	268	177	224	327	597	-17	
Motor vehicle theft	104	23	31	48	17	34	54	101	-3	
explosives	203	0	40	23	2	34	30	200	-3	
Transportation of stolen property	110	11	50	17	7	45	21	115	5	
Other property other offenses <sup>b</sup>	759	42	219	97	44	287	128	658	-101	
Drug offenses	95,780	937	21,233	3,616	1,041	21,422	4,093	95,010	-770	
Trafficking	95,574	886	21,194	3,517	995	21,379	3,971	94,826	-748	
Possession and drug offenses	206	51	39	99	46	43	122	184	-22	
Public-order offenses	10,892	624	4,198	643	641	2,725	705	12,286	1,394	
Regulator	1,462	160	699	151	160	558	154	1,600	138	
Other	9,430	464	3,499	492	481	2,167	551	10,686	1,256	
Tax law violations <sup>c</sup>	431	79	228	12	98	208	19	425	-6	
Bribery	70	15	40	1	13	39	2	72	2	
Perjury, contempt, and intimidation	101	36	42	18	31	53	16	97	-4	
National defense	110	4	41	5	2	20	5	133	23	
Escape	128	48	240	104	47	116	98	259	131	
Racketeering and extortion	4,991	73	1,108	133	71	1,123	162	4,949	-42	
Liquor	3	0	0	0	0	0	0	3	0	
Nonviolent sex offenses	263	6	52	15	7	44	14	271	8	
Obscene material <sup>c</sup>	3,114	13	1,671	79	12	489	79	4,297	1,183	
Traffic	92	152	9	85	167	13	109	49	-43	
Wildlife	2	4	3	1	2	3	1	4	2	
Environmental	13	7	14	0	5	9	0	20	7	
All other offenses	112	27	51	39	26	50	46	107	-5	
Weapon offenses	25,900	228	6,455	1,812	264	5,356	1,828	26,947	1,047	
Immigration offenses	20,731	8,454	10,492	839	9,202	10,548	814	19,952	-779	

An offense category could not be determined for 1,352 prisoners at the start of fiscal year 2008 and 1,413 prisoners at the end of fiscal year 2008.

In this table "Murder" includes nonnegligent manslaughter, "Sexual abuse" includes only violent sex offenses; "Fraud" excludes tax fraud; "Larceny" excludes transportation of stolen property; "Other property offenses" exclude fraudulent property offenses and include destruction of property and trespassing;

Category of the sex fraud; "Obscene material" denotes the mail or transport thereof.

Table 7.10. Characteristics of federal prison population, October 1, 2007–September 30, 2008

Offender characteristic	Number	Percent
All prisoners <sup>a</sup>	178,530	100 %
Gender		
Male	166,542	93.3 %
Female	11,988	6.7
Race		
White	104,106	58.3 %
Black/African American	68,479	38.4
American Indian/Alaska Native	3,204	1.8
Asian/Native Hawaiian/Other Pacific Islander	2,741	1.5
Ethnicity		
Hispanic/Latino	56,565	31.7 %
Non Hispanic/Latino	121,965	68.3
Age		
Under 19 years	98	0.1 %
19-20	1,135	0.6
21-30	45,287	25.4
31-40	67,317	37.7
Over 40	64,963	36.2
Citizenship		
U.S. citizen	131,820	73.9 %
Non U.S. citizen	46,484	26.1

Table 7.11. Average time to first release and percent of sentence served, for prisoners released by standard methods, October 1, 2007–September 30, 2008

Most serious original offense of conviction	Number of prisoners released <sup>a</sup>	Mean time served	Median time served	Percent of sentence served
All prisoners <sup>b</sup>	53,935	38.5 mo	26.1 mo	88.0 %
Violent offenses	1,867	69.8 mo	53.5 mo	88.4 %
Murder/manslaughter	103	81.6	52.3	88.3
Assault	357	34.3	26.2	88.6
Robbery	1,189	80.1	67.9	88.4
Sexual abuse	162	56.3	42.0	88.0
Kidnaping	40	112.3	85.4	87.9
Threats against the President	16	50.1	32.2	88.0
Property offenses	5,323	20.4 mo	15.7 mo	87.8 %
Fraudulent	4,428	19.4	14.9	87.8
Embezzlement	178	14.5	10.5	87.3
Fraud <sup>c</sup>	3,815	19.7	15.6	87.7
Forgery	65	18.4	13.1	94.3
Counterfeiting	370	19.6	15.7	88.2
Other	895	25.4	18.3	88.1
Burglary	56	32.6	27.0	88.2
Larceny	380	15.8	12.0	87.9
Motor vehicle theft	47	35.1	15.7	87.2
Arson and explosives	35	49.8	51.7	88.0
Transportation of stolen property	49	34.8	22.6	88.0
Other property offenses	328	29.9	26.1	88.3
Drug offenses	17,891	61.5 mo	50.4 mo	88.0 %
Trafficking	17,808	61.7	50.5	88.0
Possession and other drug offenses	83	31.8	10.0	88.2
Public-order offenses	3,056	33.8 mo	21.0 mo	87.4 %
Regulatory	674	22.2	15.7	87.4
Other	2,382	37.1	26.1	87.4
Tax law violations	282	15.0	12.0	87.4
Bribery	50	22.2	14.1	85.3
Perjury	82	17.7	11.7	87.4
National defense	19	38.6	26.2	87.8
Escape	155	21.8	15.5	89.3
Racketeering and extortion	1,012	55.7	40.9	87.1
Nonviolent sex offenses	50	41.7	31.8	87.3
Obscene material	467	36.1	32.2	87.6
Traffic	175	3.1	1.0	٨
Wildlife	5	٨	٨	٨
Environmental	13	13.8	13.1	٨
All other offenses	72	19.9	14.2	87.9
Weapon offenses	5,532	48.1 mo	40.1 mo	88.5 %
Immigration offenses	19,690	17.9 mo	11.3 mo	88.0 %

Note: Methods for calculating average time served and percent of sentence served differ from those used in the 1993 and prior compendia. In this table, "Murder" includes nonnegligent manslaughter; "Sexual abuse" includes only violent sex offenses; "Fraud" excludes tax fraud; "Larceny" excludes transportation of stolen property; "Other property offenses" excludes fraudulent property offenses, and includes destruction of property and trespassing; "Tax law violations" includes tax fraud; "Obscene material" denotes the mail or transport thereof.

<sup>^</sup> Too few cases to obtain statistically reliable data.

<sup>&</sup>lt;sup>a</sup>This column excludes prisoners who left federal prison by extraordinary means, such as death, sentence commutation, and treaty transfer. The total number of prisoners who left prison due to extraordinary means in fiscal year 2008 was 5,486.

<sup>&</sup>lt;sup>b</sup>"All prisoners" include 576 prisoners whose offense was unclassifiable or not a violation of U.S. Code.

Table 7.12. Characteristics of first releases from prison, all releases, by offense, October 1, 2007–September 30, 2008

		Percent of released offenders convicted of—								
	Total number			Prope	rty offenses		Public	c-order offens	es	
	of released	All	Violent			Drug			Weapon	Immigration
Offender characteristic	offenders	offenses	offenses	Fraudulent	Other	offenses	Regulatory	Other	offenses	offenses
Number of releases	59,421	59,421	1,918	4,780	929	22,463	718	2,648	5,620	19,750
Gender										
Male	53,500	90.1 %	92.5 %	75.1 %	82.1 %	87.9 %	74.4 %	88.7 %	97.5 %	95.2 %
Female	5,878	9.9	7.5	24.9	17.9	12.1	25.6	11.3	2.5	4.8
Race										
White	43,030	72.5 %	44.7 %	65.9 %	65.2 %	60.5 %	72.0 %	73.2 %	46.7 %	97.9 %
Black/African American	14,593	24.6	33.1	30.1	26.6	36.8	22.8	20.6	50.7	1.8
Native American/Alaska Native	835	1.4	21.2	0.7	5.1	0.8	1.5	1.5	1.3	0.1
Asian/Native Hawaiian/Other Pacific Islander	920	1.5	1.0	3.3	3.1	1.9	3.6	4.7	1.2	0.2
Ethnicity										
Hispanic/Latino	29,413	49.5 %	7.8 %	18.9 %	10.0 %	38.1 %	21.9 %	18.5 %	14.1 %	91.9 %
Non Hispanic/Latino	29,965	50.5	92.2	81.1	90.0	61.9	78.1	81.5	85.9	8.1
Age										
Under 19 years	137	0.2 %	0.4 %	%	1.0 %	0.1 %	0.0 %	%	%	0.5 %
19-20	1,056	1.8	1.7	0.8	2.7	1.4	1.7	0.2	0.8	3.0
21-30	18,056	30.4	30.2	22.6	30.2	27.9	22.7	17.3	37.7	35.4
31-40	21,402	36.0	29.3	31.2	27.1	38.4	31.6	26.4	34.9	37.7
Over 40	18,725	31.5	38.5	45.4	39.0	32.3	44.0	56.1	26.6	23.4
Citizenship										
U.S. citizen	32,151	54.2 %	95.2 %	78.8 %	94.3 %	71.0 %	83.5 %	85.9 %	92.1 %	6.6 %
Non U.S. citizen	27,162	45.8	4.8	21.2	5.7	29.0	16.5	14.1	7.9	93.4

Note: Totals include prisoners whose offense category could not be determined. Percentages in this table are based on non-missing characteristics. Of the 59,421 total releases, 59,334 (or 99.8%) were new law releases.

# Methodology

Data sources | Reporting period | Table construction and interpretation | Unit of analysis | Offense classification | Related reading

## **Data sources**

The Bureau of Justice Statistics (BJS) Federal Justice Statistics Program (FJSP) database is the data source for *Federal Justice Statistics 2008 – Statistical Tables*. The FJSP is presently constructed from source files provided by the U.S. Marshals Service, Drug Enforcement Administration, Executive Office for U.S. Attorneys, Administrative Office of the U.S. Courts, United States (AOUSC) Sentencing Commission, and Federal Bureau of Prisons. In addition to providing data describing defendants in cases processed by the federal judiciary, the AOUSC provides data describing defendants processed by the federal pretrial services agencies and the federal probation and supervision service. Federal law prohibits the use of these files for any purposes other than research or statistics. A description of the source agency data files is provided in the table at the end of this section.

## Reporting period

Wherever possible, matters or cases have been selected according to the event which occurred during fiscal year 2008 (October 1, 2007, through September 30, 2008). Files, which are organized by their source agencies according to fiscal year, nonetheless include some pertinent records in later years' files. Tabulations of suspects in matters concluded during fiscal year 2008 have been assembled from source files containing records of 2008 matters concluded, which were entered into the data system during fiscal years 2007 or 2008.

The availability of particular items of information is affected by the data source. Data on prosecutors' decisions prior to court filing are provided for cases investigated by U.S. attorneys, but not for those handled by other litigating divisions of the U.S. Department of Justice (DOJ). In comparison, cases handled by the DOJ criminal division enter the database once they are filed in U.S. district court.

## Table construction and interpretation

The tables report events that occurred during fiscal year 2008. Generally the tables include both individual and organizational defendants. Organizational defendants are not included in tables describing defendants sentenced to incarceration, and offenders under post-conviction supervision. Juvenile offenders who are charged as adults are included in the reported statistics.

#### Unit of analysis

In federal law enforcement and prosecution (section 1) and federal pretrial, adjudication, sentencing, and appeals (section 2), the unit of analysis is a combination of a person (or corporation) and a matter or case. If the same person is involved in three different criminal cases during the period specified in the table, then the person is counted three times in the tabulation. A single criminal case involving a corporate defendant and four individual defendants is counted five times in the tabulation. In section 3 on federal corrections and supervision, the unit of analysis is a person entering custody or supervision, a person leaving custody or supervision, or a person in custody or supervision at yearend. A person who terminated probation twice in the indicated period is counted as two terminations of probation. For instance, probation might be terminated because of a violation, reinstated, and then terminated again for another violation.

#### Interpretation

The tables are constructed to permit the user to make valid comparisons of numbers within each table, and to compare percentage rates across tables. The total numbers of subjects in the tables that are based on records linked between two files are generally less than the total number of records in either source file. Comparisons of absolute numbers across two or more of these tables and other data sources are not necessarily valid.

## Offense classifications

#### Procedure

The offense classification procedure used in this publication is based on the system followed by the AOUSC. Specific offenses are combined to form the BJS categories shown in the *Federal Justice Statistics*, 2008—Statistical Tables.

Offense categories for federal arrestees are based on the FBI's National Crime Information Center (NCIC) offense classifications, which are converted into U.S. Marshals' four-digit offense codes, and are aggregated into the offense categories shown in the tables. These categories are similar, but may not be directly comparable to the BJS offense categories used in other tables for 2008. For data from the Executive Office for U.S. Attorneys, which include United States Code citations but do not include the AOUSC offense classifications, United States Code titles and sections are translated into the AOUSC classification system and then aggregated into the offense categories used in the tables.

#### Felony/misdemeanor distinctions

Felony and misdemeanor distinctions are provided where possible. Felony offenses are those with a maximum penalty of more than 1 year in prison. Misdemeanor offenses are those with a maximum penalty of up to 1 year. Felonies and misdemeanors are further classified using the maximum term of imprisonment authorized. Section 3559, U.S. Code, Title 18, classifies offenses according to the following schedule:

#### **Felonies**

- Class A felony life imprisonment, or if the maximum penalty is death.
- Class B felony 25 years or more.
- Class C felony —less than 25 years but more than 10 years.
- Class D felony —less than 10 years but more than 5 years.
- Class E felony— less than 5 years but more than 1 year.

#### Misdemeanors

- Class A misdemeanor —1 year or less but more than 1 month.
- Class B misdemeanor—6 months or less but more than 30 days.
- Class C misdemeanor—30 days or less but more than 5 days.
- **Infraction**—5 days or less, or if no imprisonment is authorized.

Felony and misdemeanor distinctions are provided where the data permit these distinctions. Arrest and prosecution tables do not use this distinction because many suspects cannot be so classified at the arrest and investigation stages in the criminal justice process. This distinction is not made for pretrial release or detention because the Pretrial Services Agency no longer gathers

this information. Adjudication and sentencing tables distinguish between felony and misdemeanor offenses, as do supervision tables.

#### Most serious offense selection

Where more than one offense is charged or adjudicated, the most serious offense (the one that may or did result in the most severe sentence) is used to classify offenses. The offense description may change during the criminal justice process. Tables indicate whether investigated, charged, or adjudicated offenses are used. In the prosecution tables, the most serious offense is based on the criminal lead charge as determined by the assistant U.S. attorney responsible for the criminal proceeding. In pretrial tables, the major charged offense is based on the AOUSC's offense severity classification system, as determined by the pretrial officer responsible for the case. To select this offense, the officer ranks offenses according to severity based on maximum imprisonment, type of crime, and maximum fines. In adjudication tables, the most serious offense charged is the one that has the most severe potential sentence. For sentencing tables, conviction offenses are based on statutory maximum penalties. In appeals tables, the offenses are classified by the offense of conviction. In the supervision tables, the most serious offense of conviction is either the one having the longest sentence imposed or, if equal sentences were imposed or there was no imprisonment, the offense carrying the highest severity code as determined by the AOUSC's offense severity code ranking.

#### Offense categories

For offense categories in all text tables, the following conditions apply:

- "Murder" includes nonnegligent manslaughter.
- "Sexual abuse" includes only violent sex offenses.
- "Fraud" excludes tax fraud.
- "Larceny" excludes transportation of stolen property.
- "Other property felonies" excludes fraudulent property offenses and includes destruction of property and trespass.
- "Tax law violations" includes tax fraud.
- "Obscene material" denotes the mail or transport thereof.
- "Wildlife" includes offenses previously included in the "Migratory birds" category.
- "Environmental" includes some offenses previously included in the "Agriculture" and "Other Regulatory" categories.
- "All other offenses" includes felonies with unknown or unclassifiable offense type.
- "Misdemeanors" includes misdemeanors, petty offenses, and unknown offense levels.
- "Drug possession" also includes other drug misdemeanors.

## Additional Information about the Data

The data presented are compiled from the BJS Federal Justice Statistics Program (FJSP) database. The FJSP database includes data provided by the U.S. Marshals Service, Drug Enforcement Administration, Administrative Office of the U.S. Courts, Executive Office for the U.S. Attorneys, Federal Bureau of Prisons, and U.S. Sentencing Commission. The Administrative Office of the U.S. Courts, in addition to providing data describing defendants in criminal cases processed by the federal judiciary, provides data describing defendants processed by the federal pretrial services agencies and the federal probation and supervision service. The data can be downloaded from the Federal Justice Statistics Resource Center at <a href="http://fjsrc.urban.org">http://fjsrc.urban.org</a>.

Each agency reports on cases processed during a given year in an annual statistical report. These reports are often not comparable across agencies due to the varying methods used by the agencies to report case processing activities. As reported by an interagency working group headed by BJS, the differences in the case processing statistics are attributable, in part, to the different needs and missions of the agencies. The working group found the following differences in the statistics reported:

- the universe of cases reported during a given period—some agencies report on those case
  processing events that occurred during a particular period, whereas others report on those events
  recorded during a particular period; and
- many of the commonly used case processing statistics—suspect or defendant processed, offense committed, case disposition, and sentence imposed—are defined differently across agencies.

BJS, through its FJSP, has recognized the incomparability of these annual statistical reports and has attempted to reconcile many of the differences identified by the working group. By combining databases from several years, BJS is able to report on those cases that actually occurred during the reporting period. Commonly used case processing statistics are made comparable across stages by applying uniform definitions to data obtained from each agency. Because definitions in the FJSP are consistent with those categories in BJS programs describing state defendants convicted, sentenced, or imprisoned, the comparison of federal and state case processing statistics is facilitated.

Federal Justice Statistics 2008, Statistical Tables replaces the Compendium of Federal Justice Statistics, published for the years 1984, 1985, 1986, 1988, 1989, 1990, 1992, 1993, 1994, 1995, 1996, 1997, 1998, 1999, 2000, 2001, 2002, 2003, and 2004 and describes defendants processed at each stage of the federal justice system. It includes arrests by federal law enforcement agencies, and investigations and prosecutions by U.S. attorneys (section 1), federal pretrial release or detention, adjudication in the U.S. district courts, sentencing, and the appeal of the conviction and/or sentence imposed (section 2), and federal supervision, including probation, parole, and imprisonment (section 3).

Federal Justice Statistics 2008, Statistical Tables cover the 12-month fiscal period ending September 30, 2008 (or fiscal year 2008). Generally the tables include both individual and organizational defendants. Organizational defendants are not included in tables showing defendants sentenced to incarceration, or tables describing offenders under post-conviction community supervision. Juvenile offenders charged as adults are included in the reported statistics. Felony and misdemeanor distinctions are provided where possible (see "Offense classifications" in *Methodology*).

## Organization of the Statistical Tables

Each section describes a major stage in the processing of criminal suspects and defendants:

Section 1 describes federal law enforcement and prosecution. This includes arrests made by federal law enforcement agencies for violations of federal law, including the characteristics of arrestees. It also describes suspects investigated by U.S. attorneys and decisions made by federal prosecutors in screening criminal matters and the type of offense for which suspects were prosecuted or declined for prosecution. (Data on warrants initiated and cleared by the U.S. Marshals Service are forthcoming.)

Section 2 describes federal pretrial, adjudication, sentencing, and appeals. This includes pretrial release and detention practices of the federal judiciary system, including the characteristics of defendants detained or released pending trial. It also describes actions taken by the federal judiciary in adjudicating defendants in cases filed by the U.S. attorneys and the sentences imposed by the federal judiciary on convicted defendants. This section includes a description of appeals of criminal convictions and sentences imposed in the federal courts, including the original offense charged.

Section 3 describes offenders under federal correctional supervision—probation, parole, and supervised release—including the outcome of the supervision (successful completion or violations). It also describes offenders imprisoned in federal prisons—the offense at commitment and demographic characteristics of the offender.

The Methodology section describes the procedures followed in analyzing data and developing tables.

The Glossary contains definitions for terms used in the tables. Many terms used in the text and tables have specialized meanings either because they refer to federal law or because of reporting procedures by the federal agencies supplying the data. Therefore, readers are encouraged to check the glossary for exact definitions of tabulated data.

#### **Notes to Reader**

The Federal Justice Statistics 2008 tables were constructed to permit valid comparisons within each table and to allow the reader to compare percentages (but not raw totals) across tables. It should be understood, however, that the total number of subjects/defendants shown in a particular table may not equal the number of subjects/defendants involved in a particular stage of processing, since some records could not be linked and some data sources did not include information on particular data elements classified in a particular table. Data notes indicate the exact universe for individual tables.

Federal Justice Statistics 2008 is a statistical presentation of federal criminal justice information with limited analyses of trends or explanatory factors underlying the statistics. Analyses of federal justice statistics may be found in special reports and other publications, some of which are cited in the Federal Justice Statistics 2008. Assessment of changing patterns in the Federal Justice Statistics 2008 tabulations may depend on detailed examination of sub-categories not shown in the tabulations or may require other sources of information, such as knowledge of legislation or federal agency procedures.

Data source agency — data files	Description of data files contents	Federal Justice Statistics 2008 Statistical Tables				
United States Marshals Service (USMS)— Prisoner Tracking System (PTS) —Warrant Information Network	Contains data on suspects arrested for violations of federal law by federal enforcement agencies and data about warrants initiated or cleared. The data include characteristics of federal arrestees.	Arrest: Tables 1.1, 1.2, 1.3 Warrant: Tables 1.5 and 1.6 (forthcoming)				
Drug Enforcement Administration (DEA)— Defendant Statistical System (DSS)	Contains data on suspects arrested by DEA agents, both within and outside the continental United States. The data include information on characteristics of arrestees, type of drug for which they were arrested, and the type and number of weapons possessed at time of arrest.	Arrest: Map 1.1 Table 1.4				
Executive Office for U.S. Attorneys (EOUSA)—National Legal Information Office Network System (LIONS)	Contains information on the investigation and prosecution of suspects in criminal matters received and concluded, criminal cases filed and terminated, and criminal appeals filed and handled by U.S. attorneys. The central system files contain defendant-level records about the processing of matters and cases; the central charge files contain the records of the charges filed and disposed in criminal cases. Data are available on matters and cases filed, pending, and terminated.	Prosecution: Tables 2.1, 2.2, 2.3 Map 2.1				
Administrative Office of the U.S. Courts (AOUSC): Pretrial Services Agency (PSA)—Pretrial Services Act Information System	Contains data on defendants interviewed, investigated, or supervised by pretrial services. The information covers defendants' pretrial hearings, detentions, and releases from the time they are interviewed through the disposition of their cases in district court. The data describe pretrial defendants processed by federal pretrial service agencies within each district. Defendants who received pretrial services through a local, non-federal agency, such as the District of Columbia, are not included.	Pretrial release:     Tables 3.1, 3.2, 3.3  Adjudication:     Table 4.4 (defendant characteristics)  Sentencing:     Tables 5.3, 5.4 (defendant characteristics)				
Administrative Office of the U.S. Courts (AOUSC)—Criminal Termination Files	Contains information about the criminal proceedings against defendants whose cases were filed in U.S. district courts. Includes information on felony defendants, Class A misdemeanants—whether handled by U.S. district court judges or U.S. magistrates—and other misdemeanants, provided they were handled by U.S. district court judges. The information in the data files covers criminal proceedings from case filing through disposition and sentencing. Data are available on criminal defendants in cases filed, pending, and terminated.	Adjudication: Tables 4.1, 4.2, 4.3, 4.4 Sentencing: Tables 5.1, 5.2, 5.3, 5.4				
United States Sentencing Commission (USSC)—Monitoring Data Base	Contains information on criminal defendants sentenced pursuant to the provisions of the Sentencing Reform Act of 1984. Data files are limited to those defendants whose court records have been obtained by the U.S. Sentencing Commission.	Adjudication: Table 4.4 (defendant characteristics) Sentencing: Tables 5.3, 5.4 (defendant characteristics)				

AOUSC: Court of Appeals	Contains information on criminal appeals filed and terminated in U.S. Courts of Appeals. Records of appeals filed, pending, or terminated include information on the nature of the criminal appeal, the underlying offense, and the disposition of the appeal.	<b>Appeals:</b> Tables 6.1, 6.2, 6.3
AOUSC—Federal Probation and Supervision Information System (FPSIS)	Contains information about supervision provided by probation officers for persons placed on probation or supervised release from prison. The files contain records of individuals entering or currently on supervision, as well as records of offenders terminating supervision.	Supervision: Tables 7.1, 7.2, 7.3, 7.4, 7.5, 7.6, 7.7 7.8 Map 7.1
Federal Bureau of Prisons (BOP): Extract from BOP's Sentry System	The data extracts contain information on all offenders released from prison over a specific period of time plus information about offenders in prison when the data extracts are made. The information covers the time from offenders' admission to prison until their release from the jurisdiction of the Bureau of Prisons.	Corrections: Tables 7.9, 7.10, 7.11, 7.12

## **Glossary**

## $A \mid B \mid C \mid D \mid E \mid F \mid G \mid H \mid I \mid J \mid K \mid L \mid M \mid N \mid O \mid P \mid Q \mid R \mid S \mid T \mid U \mid V \mid W \mid X \mid Y \mid Z$

#### Α

**Acquittal**—a legal judgment that determines a defendant is free of a charge of an offense, by reasonable doubt, verdict, sentence, or other legal process.

**Administrative case closure**—terminating or closing a community supervision case for administrative reasons such as an offender's long-term hospitalization, death, deportation, incarceration in an unrelated case, or at the administrative discretion of the Chief Probation Officer.

**Affirmed**—to assert (as a judgment or decree) as valid or confirmed such as in the appellate courts, a decree or order declared valid stands as rendered in the lower court.

**Agriculture violations**—violations of federal statutes concerning agriculture and conservation. Federal statutes related to agriculture include the Agricultural Acts (7 U.S.C., except sections on food stamps related to fraud), Insecticide Act, Packers and Stockyards Act, 1921, laws concerning plant quarantine and inspection, and laws that protect animals used in research. Federal statutes related to conservation include laws concerning soil and water conservation and wildlife conservation.

**Antitrust violations**—offenses related to federal antitrust statutes enacted by Congress that protect trade and commerce from unlawful restraints, price fixing, monopolies, and discrimination in pricing or in furnishing services or facilities.

**Appeal**—a legal proceeding by which a case is brought before a higher court for the review of a judgment or decision of a lower court.

**Appeals, U.S. Court of**—intermediate appellate courts in the United States federal court system that review the final decisions of the district courts within their federal judicial circuits, when challenged. U.S. courts of appeal are higher than the U.S. district courts but lower than the U.S. Supreme Court (or court of last resort). There are 13 U.S. courts of appeal in the federal system, representing the 12 judicial circuits and the federal circuit.

**Appellant**—one who requests that a judicial decision or decree be reviewed by a higher court or by another jurisdiction; opposite of appellee.

**Appellee**—the party against whom an appeal is taken; opposite of appellant.

**Arson**—willfully or maliciously setting, or attempting to set, fire to any property within the special maritime and territorial jurisdiction of the United States. See also, explosives.

**Assault**—the threat of, attempt to, or the intentional infliction of bodily harm against anyone within the special maritime and territorial jurisdiction of the United States or against any government official, foreign official, official guest, internationally protected person, or any officer or employee of the United States. Assault also includes certain violations of the Fair Housing Act of 1968.

#### В

**Bail**—the temporary release of a defendant in exchange for security or money promised for the defendant's due appearance.

**Booking**—a procedure following an arrest in which information about the arrest and the suspect are recorded.

**Bribery**—offering or promising anything of value with the intent to influence a person unlawfully, especially a public official in a position of trust. This type of bribery generally applies to bank employees, officers or employees of the federal government, witnesses, or any common carrier. Bribery also includes soliciting or receiving anything of value in consideration of aiding a person to obtain employment with the federal government. Also, receiving or soliciting any remuneration, directly or indirectly, in cash or any kind in return for purchasing, ordering, leasing, or recommending purchasing any good, service, or facility.

**Burglary**—breaking and entering into property with the intent to steal within the special maritime and territorial jurisdiction of the United States. Includes breaking and entering into any official bank, credit union, savings and loan institution, post office, vessel or steamboat assigned to the use of mail service, or personal property of the United States; or breaking the seal or lock of any carrier facility containing interstate or foreign shipments of freight.

#### C

**Career offender**—defendants are counted as career offenders if they are age 18 or older at the time of the instant offense, if the instant offense of conviction is a felony—that is either a violent crime or a drug crime—and if they have at least two prior felony convictions.

**Case**—With respect to tables describing federal prisoners, a case is considered to be a judicial proceeding for the determination of a controversy between parties wherein rights are enforced or protected, or wrongs are prevented or redressed, or any proceeding judicial in nature.

**Civil rights violations**—violations of civil liberties guaranteed to United States citizens by the Constitution and by acts of Congress. These include the 13<sup>th</sup> and 14<sup>th</sup> amendments to the Constitution and the Civil Rights Acts enacted after the Civil War, and more recently in 1957 and 1964.

**Collateral bond**—an agreement made as a condition of pretrial release that requires the defendant to post property valued at the full bail amount as an assurance of his or her intention to appear at trial.

**Communication violations**—violations covering areas of communication such as the Communications Act of 1934 (including wire-tapping and wire interception). A communication is ordinarily considered a deliberate interchange of thoughts or opinions between two or more persons.

Community confinement—community confinement may be imposed as a condition of probation or supervised release. Community confinement means residence in a community treatment center, halfway house, restitution center, mental health facility, alcohol or drug rehabilitation center, or other community facility; and participation in gainful employment, employment search efforts, community service, vocational training, treatment, educational programs, or similar facility-approved programs during nonresidential hours. Under the federal sentencing guidelines, community confinement may be a substitute for imprisonment on a day-to-day basis for defendants with a guideline maximum of less than 16 months of imprisonment.

**Commutation of sentence**—a change of legal penalty or punishment to a lesser one such as having a federal criminal sentence reduced by the executive clemency of the President of the United States.

**Complaint**—a written statement of the essential facts constituting the offense charged, with an offer to prove the fact, so that a prosecution may be instituted. The complaint may be taken out or filed by the victim, the police officer, the district attorney, or other interested party.

**Concurrent sentence**—a sentence such as a prison term to be served at the same time as another sentence or prison term, rather than one after the other. One 3-year sentence and one 5-year sentence, if served concurrently, result in a maximum sentence of five years. See also, consecutive sentence.

**Conditional release**—With respect to tables describing federal prisoners, conditional release refers to a pretrial defendant released from detention to the community contingent upon any combination of restrictions deemed necessary to guarantee the defendant's appearance at trial or to safeguard the community.

**Consecutive sentence**—sentences or prison terms for two or more offenses that follow one after the other. Two 3-year sentences and one 5-year sentence, if served consecutively, result in a maximum sentence of 11 years. See also, concurrent sentence.

**Conspiracy**—an agreement by two or more persons to commit or to effect the commission of an unlawful act or to use unlawful means to accomplish an act that is not in itself unlawful; also any overt act in furtherance of the agreement. A person charged with conspiracy is classified under the alleged substantive offense.

**Continuing criminal enterprise**—a felony committed as part of a continuing series of violations, which is undertaken by a person in concert with five or more other persons with respect to whom such person occupies a position of organizer, a supervisory position, or any other position of management, and from which such person obtains substantial income or resources.

**Conviction**—the final judgment (or verdict) in a criminal trial, which finds the defendant guilty. A conviction includes pleas of guilty and nolo contendere, and excludes final judgments expunged by pardon, reversed, set aside, or otherwise rendered invalid.

**Corporate defendant**—the defendant in a case is an entity, a collection of persons, or a business or corporation, not an individual person.

**Corporate surety**—With respect to tables describing federal prisoners, a surety is one who has entered into a bond (or an agreement) to give surety for another. As a condition of pretrial release, the defendant enters into an agreement that requires a third party such as a bail bondsman to promise to pay the full bail amount in the event that the defendant fails to appear in court. See also, surety bond.

Counterfeiting—falsely making, forging, or altering obligations with a view to deceive or defraud, by passing the copy or thing forged for that which is original or genuine. Counterfeiting applies to any obligation or security of the United States, foreign obligation or security, coin or bar stamped at any mint in the United States, money order issued by the United States Postal Service, domestic or foreign stamp, or seal of any department or agency of the United States. Includes passing, selling, attempting to pass or sell, or bringing into the United States any of the above falsely made articles. Also, making, selling, or possessing any plates or stones (or any other thing or instrument) used for printing counterfeit obligations or securities of the United States, foreign obligations or securities, government transportation requests, or postal stamp; or knowingly and intentionally trafficking in falsified labels affixed to phono records, motion pictures, or audio visual works.

**Courts**—judicial power is vested pursuant to Article III of the Constitution in the following federal courts: The U.S. Supreme Court, the U.S. Court of Appeals for the District of Columbia, and the U.S. district court for the District of Columbia. See also, Appeals U.S. Court of, and District court, U.S.

**Criminal career**—the longitudinal sequence of crimes committed by an individual offender.

**Criminal history category**—a quantification of the defendant's prior criminal record and the defendant's propensity to recidivate under the federal sentencing guidelines. Guideline criminal history categories range from Category I (primarily first-time offenders) to Category VI (career offenders).

**Custom laws**—violations regarding taxes which are payable upon goods and merchandise imported or exported. Includes the duties, toll, tribute, or tariff payable upon merchandise exported or imported.

Deadly or dangerous weapon—an instrument capable of inflicting death or serious bodily injury.

**Declination**—a prosecutor's decision not to file a case in a matter received for investigation. With respect to tables describing federal prisoners, excluded are immediate declinations where a prosecutor spent less than one hour on the case.

**Defendant**—the party against whom relief or recovery is sought in an action or suit, or the accused party in a criminal case.

**Departure**—under the federal sentencing guidelines, the term used to describe a sentence imposed that is outside the applicable guideline sentencing range. A court may depart when it finds an aggravating or mitigating circumstance of a kind, or to a degree, not adequately taken into consideration by the Sentencing Commission in formulating the guidelines that should result in a sentence different from that described. See also, substantial assistance.

**Deportation or Treaty Transfer**—the act of expelling a foreigner from a country, usually to the country of origin due to the commission of a crime or prior criminal record.

**Deposit bond**—an agreement made by a defendant as a condition of pretrial release that requires the defendant to post a fraction of the bail before he or she is released to the community.

**Detainer**—a notification sent by a prosecutor, judge, or other official, such as a law enforcement officer, advising a prison official that a prisoner is wanted to answer for criminal charges, and to request the prisoner's continued detention or notification of the prisoner's impending release.

**Detention**—the legally authorized confinement of persons after arrest, whether before or during prosecution. With respect to tables describing federal prisoners, only those persons held two or more days are classified as detained.

**Dismissal**—termination of a case before trial or other final judgment, including nolle prosequi and deferred prosecution.

**Disposition**—the decision made on a case brought before a criminal court.

**District court, U.S.**—trial courts with general federal jurisdiction over cases involving federal laws or offenses and actions between citizens of different states.

**District of Columbia**—the jurisdiction of the U.S. district court for the District of Columbia. With respect to tables describing federal prisoners, this jurisdiction includes federal offenses prosecuted in U.S. district courts and, except for tables based on data from the Federal Bureau of Prisons, excludes violations of the District of Columbia Code and cases prosecuted in the District of Columbia Superior Court.

**Drug distribution**—delivery (other than by administering or dispensing) of a controlled substance. The term "controlled substance" means any drug or other substance, or immediate precursor, included in schedule I, II, III, IV, or V of part B of subchapter I of Chapter 13 (Drug Abuse, Prevention, and Control), Title 21 (Food and Drugs). The term does not include distilled spirits, wine, malt beverages, or tobacco, as those terms are defined or used in subtitle E of the Internal Revenue Code of 1986.

**Drug offenses**—offenses under federal or state laws prohibiting the manufacture, import, export, distribution, or dispensing of a controlled or counterfeit substance, or the possession of a controlled or counterfeit substance with the intent to manufacture, import, export, distribute, or dispense the substance. Drug offenses include using any communication facilities that cause or facilitate a felony under title 21, or furnishing fraudulent or false information concerning prescriptions, as well as any other unspecified drug-related offense. See also, distribution, possession, and drug trafficking.

**Drug trafficking**—knowingly and intentionally importing or exporting any controlled substance in schedule I, II, III, IV, or V (as defined by 21 U.S.C. § 812). Drug trafficking includes manufacturing, distributing, dispensing, selling, or possessing with the intent to manufacture,

distribute, or sell a controlled substance or a counterfeit substance. It also includes exporting any controlled substance in schedules I through V, and the manufacture or distribution of a controlled substance in schedule I or II, for the purposes of unlawful importation. Also includes the making or distributing of any punch, die, plate, stone, or any other thing designed to reproduce the label upon any drug or container, or removing or obliterating the label or symbol of any drug or container. Knowingly opening, maintaining, or managing any place for manufacturing, distributing, or using any controlled substance are also included in drug trafficking.

**Dual and Successive Prosecution Policy (Petite Policy)**—Prosecutorial guidelines used to determine whether to bring a federal prosecution based substantially on a defendant's repetition of the same act(s) or transactions involved in a prior state or federal proceeding for a defendant.

#### Ε

**Embezzlement**—the fraudulent appropriation of property by a person to whom such property has been lawfully entrusted. Includes offenses committed by bank officers or employees, officers or employees of the United States Postal Service, officers of lending, credit, or insurance institutions, and any officer or employee of a corporation or association engaged in commerce as a common carrier. The fraudulent appropriations of property by court officers of the U.S. courts and officers or employees of the United States are also included. Stealing from employment and training funds, stealing from programs receiving federal funds and Indian tribal organizations, and selling, conveying, or disposing of any money, property, records, or thing of value to the United States or any department thereof without authority are also included in embezzlement.

**Environmental offenses**—violations of federal law enacted to protect the environment, such as the Clean Air Act and the Clean Water Act. Environmental protection laws protect the safety and well-being of communities from excessive and unnecessary emission of environmental pollutants.

**Escape**—departing or attempting to depart from the custody of a correctional institution; a judicial, correctional, or law enforcement officer; or a hospital where one is committed for drug abuse or drug dependency treatment. Knowingly advising, aiding, assisting, or procuring the escape or attempted escape of any person from a correctional facility, an officer, or the abovementioned hospital as well as concealing an escapee. Providing or attempting to provide to an inmate in prison a prohibited object; or making, possessing, obtaining, or attempting to make or obtain a prohibited object. Instigating, assisting, attempting to cause, or causing any mutiny or riot at any federal penal, detention, or correctional facility, or conveying into any of these institutions any dangerous instrumentalities are also included.

**Exclusion**—the rule of evidence that disallows evidence secured by illegal means and in bad faith to be introduced in a criminal trial.

**Expiration of sentence**—the completion of a prison sentence by standard means. See releases from prison.

**Explosives**—violations of federal law involving the importation, manufacture, distribution, and storage of explosive material. Includes the unlawful receipt, possession or transportation of explosives without a license, where prohibited by law, or using explosives during the commission of a felony. Also includes violations relating to dealing in stolen explosives, using mail or other form of communication to threaten an individual with explosives, and possessing explosive materials at an airport. See also, arson.

F

Failure to appear—willful absence from any court appointment.

**Felony**—a crime which involves a potential punishment of 1 year or longer in prison or a crime punishable by death. According to 18 U.S.C. § 3559, felonies are classified based on the maximum imprisonment term authorized by the law describing the offense. The five felony classes—A, B, C, D, and E—include life imprisonment or if the maximum penalty is death (Class A felony), if the maximum penalty is 25 years or more (Class B felony), if the maximum penalty is less than 25 years but more than 10 years (Class C felony), if the maximum penalty is less than 10 years but more than 5 years (Class D felony), and if the maximum penalty is less than 5 years but more than 1 year (Class E felony).

**Filing**—the initiation of a criminal case in U.S. district court by formal submission to the court of a charging document alleging that one or more named persons have committed one or more specified offenses.

**Financial conditions**—monetary conditions upon which the release of a defendant before trial are contingent, including deposit bond, surety bond, and collateral bond. See also the specific definitions for these bond types.

**Fine**—a monetary penalty imposed as punishment for an offense.

**First release**— With respect to federal prisoners, first release refers to prisoners released from the Federal Bureau of Prisons for the first time after their commitment by a U.S. district court, and excludes offenders returned to prison after their first release to supervision.

**Food and drug violations**—violations of the Federal Food, Drug, and Cosmetic Act, including regulations for clean and sanitary movement of animals, adulteration or misbranding of any food or drug, failure to transmit information about prescription drugs, and intent to defraud and distribute adulterated material.

**Forgery**—falsely making or materially altering a document with the intent to defraud. Forgery includes the intent to pass-off as genuine falsified documents such as a United States Postal Service money order, postmarking stamp or impression, obligation or security of the United States, a foreign obligation, security, or bank note. Also included are a contractors' bond, bid, or public record; deed; power of attorney; letters patent; seal of a court or any department or agency of the United States government; the signature of a judge or court officer; ships' papers; documents on entry of vessels; customs matters; or coin or bar. Forgery also includes making, possessing, selling, or printing plates or stones for counterfeiting obligations or securities, and detaching, altering, or defacing any official, device, mark, or certificate.

Fraud—unlawfully depriving a person of his or her property or legal rights through intentional misrepresentation of fact or deceit, other than forgery or counterfeiting. Fraud includes violations of statutes pertaining to lending and credit institutions, the United States Postal Service, interstate wire, radio, television, computer, credit card, veteran's benefits, allotments, bankruptcy, marketing agreements, commodity credit, the Securities and Exchange Commission, railroad retirement, unemployment, Social Security, food stamps, false personation, citizenship, passports, conspiracy, and claims and statements. Excludes fraud involving tax violations included in a separate category under public-order, other offenses. See also, specific offenses in this glossary for citations.

Fraudulent property offenses—see property offenses, fraudulent.

**Fugitive**—a person convicted or accused of a crime that hides from law enforcement or flees across jurisdictional lines to avoid arrest or punishment.

**Fugitive investigation**—initiated upon receipt of a warrant and typically involves persons who have violated their conditions of probation, parole, or bond release, as well as escaped prisoners. The U.S. Marshals Service has administrative responsibility for all investigations involving federal fugitives.

G

**Gambling offense**—the federal offense of transporting, manufacturing, selling, possessing, or using any gambling device in the District of Columbia or any possession of the United States or within Indian country or the special maritime and territorial jurisdiction of the United States, as defined in 18 U.S.C. § 7. Federal gambling offenses include transporting gambling devices within the jurisdiction of the United States, except under the authority of the Federal Trade Commission or under the authority of a state law that provides an exemption from these provisions. Offenses also include transmitting wagering information on interstate or foreign commerce, interstate transporting of wagering paraphernalia, importing or transporting lottery tickets, or mailing lottery tickets or related matter.

**Good-time credit**—time credited based on a prisoner's good behavior while imprisoned that is applied toward the prisoner's early release. Under the 1984 Sentencing Reform Act, two classes of prisoners are ineligible to receive good-time credits: (1) misdemeanants serving a term of imprisonment of 1 year or less; and (2) felons serving life sentences. All other federal prisoners receive a flat allocation of 54 days per year of sentence served; credit for a partial year remaining at the end of the sentence is prorated. The annual allotment does not change based on the length of time a federal prisoner has already spent in prison.

**Guideline sentencing range**—the range of imprisonment length for a prisoner sentenced to a federal institution based on the federal sentencing guideline for the particular level of offense committed, and the offender's criminal history. The federal sentencing guideline incorporates any minimum terms of imprisonment required by statute as well as the statutory maximum term of imprisonment, where applicable.

**Guilty plea**—a plea in response to formal charges admitting that the defendant committed the offenses as charged. With respect to tables describing federal prisoners, a guilty plea also includes pleas of nolo contendere.

## Н

**Hispanic**—ethnic category based on classification by the reporting agency. Hispanic persons may be of any race.

**Home detention**—a form of confinement and supervision used as a substitute either for imprisonment or as a condition of probation. Except for authorized absences, home detention is a measure in which a person is confined by authorities to his or her place of residence, and restriction is enforced by appropriate means of surveillance by the probation office. Under the federal sentencing guidelines, home detention may be a substitute for imprisonment on a day-to-day basis for defendants with a guideline maximum sentence of less than 16 months of imprisonment.

Homicides—see murder.

I

**Immigration offenses**—offenses involving illegal entry into the United States, illegally reentering the United States after deportation, willfully failing to deport when so ordered, willfully remaining beyond days allowed on conditional permit, or falsely representing oneself to be a United States citizen. Immigration offenses include violations relating to provisions for special agricultural workers and to provisions relating to limitations on immigrant status such as employment. Also includes bringing in or harboring any aliens not duly admitted by an immigration officer.

**Incarceration**—any sentence of confinement, including prison, jail, or other residential placements.

**Indeterminate sentence**—a prison sentence with a maximum or minimum term that was not specifically established at the time of sentencing.

**Indictment**—the formal accusation issued by a grand jury, stating that the defendant is charged with allegedly committing a particular crime. In the federal system, a defendant may waive indictment and be proceeded against through an information.

**Information**—the formal accusation issued by the United States attorney (instead of a grand jury) stating that the defendant is charged with allegedly committing a particular crime.

**Infraction**—an offense for which the maximum term of imprisonment is 5 days or less, or an offense for which no imprisonment is authorized, according to 18 U.S.C. § 3559.

**Initial appearance or hearing**—a criminal defendant's first appearance before a judge or a magistrate.

Instant offense—the offense of conviction and all relevant conduct under U.S.S.G § 1B1.3.

**Intermittent confinement**—a form of commitment, in a prison or jail, either as a substitute for imprisonment or as a condition of probation. Under the federal sentencing guidelines, intermittent confinement may be a substitute for imprisonment for defendants with a guideline maximum of less than 16 months of imprisonment. Each 24 hours of intermittent confinement is credited as one day of incarceration.

## J

**Jail credit**—the number of days deducted from an offender's sentence for time spent in custody before a prison sentence was imposed.

**Jurisdictional offenses**—offenses considered to be federal crimes because of the place in which they occurred, such as on an aircraft or on federal land or property. Jurisdictional offences include certain crimes on Indian reservations or at sea, that cannot be classified in a more specific substantive category.

**Juvenile**—a person who has not attained the age of 18 years; or for the purposes of a juvenile delinquency hearing, a person who has not attained the age of 21 years.

**Juvenile delinquency**—a violation of federal law committed by a person prior to the age of 18 years, which would have been a federal offense had the same crime been committed by an adult.

## Κ

**Kidnapping**—unlawfully seizing any person as defined in 18 U.S.C. § 1201 for ransom or reward, except in the case of a minor seized by a parent. Includes receiving, possessing, or disposing of any money or other property delivered as ransom or as a reward in connection with a kidnapping as well as conspiring to kidnap any person, including any government official, the President of the United States, the President-elect, the Vice President, any foreign official, any official guest, or any internationally protected person.

#### L

**Labor law violations**—violations of federal laws governing a broad spectrum of activities relating to labor-management relations such as the Fair Labor Standards Act of 1938 and the Taft-Hartley Act.

Larceny—the act of taking and carrying away any personal property of another with the intent to steal or convert it to one's own use or gain. Larceny includes stealing, possessing or illegally selling or disposing of anything of value to the United States or any of its departments or agencies; or stealing from a bank, the United States Postal Service, or any interstate or foreign shipments by carrier. Also encompasses receiving or possessing stolen property or pirate property; and stealing or obtaining by fraud any funds or assets, or that belong to, or are entrusted to, the custody of an Indian tribal organization. Larceny excludes transporting stolen property.

**Liquor violations**—violations of the Internal Revenue Service laws on liquor, as well as violations of liquor laws not cited under these laws. Liquor violations include dispensing or unlawfully possessing intoxicants in Indian country, transporting intoxicating liquors into any state, territory, district, or possession where sale is prohibited, shipping packages containing unmarked and unlabeled intoxicants, and shipping liquor by collect-on-delivery method (C.O.D.). Violations also include knowingly delivering a liquor shipment to someone other than to whom it has been consigned, and violating in any way the Federal Alcohol Administration Act.

#### М

**Magistrates (U.S.) (Federal)**—judicial officers appointed by judges of federal district courts who have many but not all of the powers of a judge. Magistrates are designated to hear a wide variety of motions and other pretrial matters in both criminal and civil cases. With consent of the parties, magistrates may conduct civil or misdemeanor criminal trials. Magistrates may not preside over felony trials or over jury selection in felony cases.

**Mailing or transportation of obscene materials**—a violation of federal law relating to knowingly using the mail for mailing obscene or crime-inciting matter, as defined in 18 U.S.C. § 1461 and 39 U.S.C. § 3001(e). Also includes transporting for sale or distribution, importing, or transporting any obscene matter in interstate or foreign commerce.

**Major offense while on conditional release**—allegation, arrest, or conviction of a crime for which the minimum sentence is incarceration for more than 90 days or probation for a period greater than 1 year.

**Mandatory release**—the release of an inmate from prison after confinement for a period equal to the inmate's full sentence minus any statutory good time. Federal prisoners exiting prison on mandatory release may still be subject to a period of post-release community supervision.

**Mandatory sentence**—a sentence that includes a minimum term of imprisonment that the sentencing court is statutorily required to impose barring the government's motion of substantial assistance.

Mandatory sentencing enhancement—a form of mandatory sentence in which the minimum term of imprisonment is to be imposed consecutive to any other term of imprisonment imposed. Mandatory sentencing enhancements include 18 U.S.C. § 924(c), which provides for a 5-year to lifetime enhancement for the use of a firearm during the commission of a crime and 18 U.S.C. § 844(h), which provides for a 5-year enhancement for the use of firearms or explosives during the commission of a crime. Also included is 18 U.S.C. § 929, which provides for a 5-year enhancement for the use of armor-piercing ammunition during the commission of a crime.

**Material witness**—a person with significant information about the subject matter of a criminal prosecution necessary to resolve the matter.

**Matter**—With respect to tables describing federal prisoners, matter refers to a potential case under review by a U.S. attorney and on which more than 1 hour is spent.

**Matters concluded**—With respect to tables describing federal prisoners, matters concluded refers to matters in which a U.S. attorney has reached a final decision. Specifically includes matters filed as cases, matters declined after investigation, matters referred for disposition by U.S. magistrates, and matters otherwise terminated without reaching court.

**Migratory birds offenses**—violations of acts relating to birds, which move from one place to another in season. Includes taking, killing, or possessing migratory birds, or any part, nest, or egg thereof, in violation of federal regulations or the transportation laws of the state, territory, or district from which the bird was taken. Also included is the misuse or non-use of a migratory-bird hunting and conservation stamp.

**Minor offense while on conditional release**—conviction of a crime for which the maximum sentence is incarceration for 90 days or less, probation for 1 year or less, or a fine of \$500 or less.

**Misdemeanor**—a criminal offense punishable by a jail term not to exceed 1 year and any offense specifically defined as a misdemeanor by the Administrative Office of the U.S. Courts for the purposes of data collection. According to 18 U.S.C. § 3559, misdemeanors are classified in three letter grades—A, B, and C—based on the maximum terms of imprisonment. Class A denotes an imprisonment term of one year or less, but more than six months; Class B denotes an imprisonment term of six months or less, but more than 30 days; and Class C denotes an imprisonment term of 30 days or less, but more than five days. Misdemeanor includes offenses previously called minor offenses that were reclassified under the Federal Magistrate Act of 1979.

**Mistrial**—the termination of a trial before its normal conclusion because of a procedural error; statements by a witness, judge, or attorney which prejudice a jury; a deadlock by a jury without reaching a verdict after lengthy deliberation (or a hung jury); or the failure to complete a trial within the time set by the court.

**Mixed sentence**—a sentence requiring the convicted offender to serve a term of imprisonment, followed by a term of probation.

**Most serious offense**—the offense charged that has the greatest potential sentence; or with respect to tables describing federal prisoners, the offense with the greatest imposed sentence.

**Motor carrier violations**—violations of the federal statutes relating to the Motor Carrier Act, which regulates the routes and rates of freight motor carriers and passenger motor carriers in interstate commerce. The Interstate Commerce Commission administers the Motor Carrier Act.

**Motor vehicle theft**—interstate or foreign transporting, receiving, concealing, storing, bartering, selling, or disposing of any stolen motor vehicle or aircraft.

**Murder**—the unlawful killing of a human being with malice aforethought that was either expressed or implied. This offense covers committing or attempting to commit murder (first or second degree) or voluntary manslaughter within the special maritime and territorial jurisdiction of the United States Includes killing or attempting to kill any government official, the President of the United States, the President-elect, the Vice President, any officers and employees of the United States, any foreign officials, any official guests, or any internationally protected persons. As applied to the owner or charterer of any steamboat or vessel, knowingly and willfully causing or allowing fraud, neglect, misconduct, or violation of any law resulting in loss of life. Nonnegligent manslaughter is the unlawful killing of a human being without malice.

#### Ν

**National defense violations**—violations of national defense laws under the Military Selective Service Act, the Defense Production Act of 1950, the Economic Stabilization Act of 1970, which includes prices, rents, and wages, and the Subversive Activities Control Act. Included are violations relating to alien registration and treason, including espionage, sabotage, sedition, and the Smith Act of 1940. Also includes violations relating to energy facilities, curfew and restricted areas, exportation of war materials, trading with an enemy, illegal use of uniform, and any other violations of federal statutes concerning national defense.

**Negligent manslaughter**—causing the death of a person within the special maritime and territorial jurisdiction of the United States, by wanton or reckless disregard for human life. Also negligent manslaughter of any government official, the President of the United States, the President-elect, the Vice President, any officers and employees of the United States, any foreign officials, any official guests, or any internationally protected persons. This offense category also includes misconduct, negligence, or inattention to duties by ship officers on a steamboat or vessel resulting in death to any person.

**New law**—with respect to tables describing federal prisoners, new law refers to federal defendants convicted and sentenced pursuant to the Sentencing Reform Act of 1984. See also, old law.

**Nolle prosequi**— Latin for "we shall no longer prosecute." The statement is an admission by the prosecutor that the charges cannot be proved or that evidence has demonstrated the defendant's innocence.

**Nolo contendere**—Latin for "I do not wish to contend." A defendant's plea in a criminal case indicating that he or she will not contest the charges, but not admitting or denying guilt. Nolo contendere is also referred to as a plea of "no contest."

**Non-citizen**—a person who is without United States citizenship, including legal aliens—resident aliens, tourists, and refugees/asylees—and illegal aliens.

**Non-jury trial**—a trial in which the judge alone decides factual as well as legal questions, and makes the final judgment.

Nonnegligent manslaughter—see murder.

**Nonviolent sex offenses**—coercing, or enticing an individual (including minors) in the District of Columbia, or in any territory or possession of the United States, with the intent and purpose of engaging in prostitution, or any sexual activity for which any person can be charged with a criminal offense. Also includes transporting an individual (including minors) from one place to another in interstate or foreign commerce with the intent and purpose of engaging in prostitution, or any sexual activity for which any person can be charged with a criminal offense.

**Not convicted**—an acquittal or setting free by bench or jury trial, mistrial, or dismissal, including nolle prosequi and deferred prosecution.

**Not guilty**—plea entered by the accused to a criminal charge. If the defendant refuses to plead, the court will enter a plea of not guilty. A verdict of "not guilty" in a criminal trial means that a defendant was acquitted of the charges against him or her by the court. .

## 0

**Offense**—a violation of United States criminal law. Where more than one offense is charged, the offense with the greatest potential penalty is reported.

**Offense level**—under the federal sentencing guidelines, an offense level is a quantification of the relative seriousness of the offense of conviction and any offense-specific aggravating or mitigating factors. Guideline offense levels range from level 1 (the least serious offense) to level 43 (the most serious offense).

**Old law**—With respect to tables describing federal prisoners, old law refers to defendants convicted and sentenced pursuant to laws applicable before the Sentencing Reform Act of 1984. See also, new law.

#### Ρ

**Parole**—a period of supervision after a prisoner is released from custody and before the end of the federal sentence is imposed. The U.S. Parole Commission is empowered to grant, modify, or revoke the parole of all federal offenders. Pursuant to the Sentencing Reform Act of 1984, parole was abolished and defendants are required to serve the imposed sentence (less 54 days per year good-time for sentences greater than 1 year, but not life imprisonment), followed by a term of supervised release. Because of the number of federal inmates sentenced under pre-Sentencing Reform provisions, the number of offenders on parole is declining.

**Perjury**—a false material declaration under oath in any proceeding before or ancillary to any court or grand jury of the United States. Includes knowingly or willfully giving false evidence or swearing to false statements under oath or by any means procuring or instigating any person to commit perjury. This offense also includes any officers or employees of the government listed under 13 U.S.C. §§ 21-25 who willfully or knowingly furnish, or cause to be furnished, any false information or statements.

**Personal recognizance**—a pretrial release condition in which the defendant promises to appear at trial and no financial conditions are imposed.

**Petty offense**—a Class B misdemeanor, a Class C misdemeanor, or an infraction with fines as specified in 18 U.S.C. §§ 3571. See also, misdemeanor and infraction.

**Plea-bargain**—a practice whereby a defendant in a criminal proceeding agrees to plead guilty to a charge in exchange for the prosecution's cooperation in securing a more lenient sentence or some other mitigation.

**Pornographic**—that which is of, or pertaining to, obscene or licentious literature. Material is pornographic or obscene if the average person, applying contemporary community standards, would find that the work taken as a whole appeals to the prurient interest; and if it depicts in a patently offensive way sexual conduct; and if the work taken as a whole lacks serious literary, artistic, political, or scientific value.

**Possession**—an offense involving the possession of a controlled substance, acquiring a controlled substance by misrepresentation or fraud, attempting or conspiring to possess, or simple possession of a controlled substance in schedules I through V, as defined by 21 U.S.C. § 812. Includes possession of a controlled substance in schedule I or II, or a narcotic drug in schedule III or IV onboard a United States vessel or vessels within custom waters of the United States, or by any United States citizen on board a vessel. In addition, possessing any punch, die, plate, stone, or any other thing designed to reproduce the label upon any drug or container is an offense under this category. Distributing a small amount of marijuana for no remuneration is treated as simple possession and is included in this offense category.

Postal laws—offenses relating to the mail; pertaining to the United States Postal Service.

Pre-sentence Investigation Report (PSI) (Federal)—after conviction and before sentencing, a federal probation officer conducts an investigation mandated by law unless the court finds that there is information in the record sufficient to enable the meaningful exercise of sentencing authority pursuant to 18 U.S.C. § 3553, and the court explains this finding on the record. The PSI is intended to help the sentencing judges and others in the criminal justice system to evaluate the offender by providing a comprehensive background on the offender, which includes a summary of the current offense, prior criminal record, personal and family data, evaluation, and sentencing recommendations.

**Presentment**—an accusation initiated by the grand jury that is in effect, an instruction that an indictment be drawn.

**Pretrial diversion**—an agreement to defer (and possibly drop) prosecution conditioned on the defendant's good behavior and/or participation in programs, such as job training, counseling, or education, during a stated period.

**Pretrial release**—a defendant's release from custody to the community, for all or part of the time, before trial or during prosecution. The defendant may be released on personal recognizance, unsecured bond or under financial conditions. Pretrial release includes defendants released within 2 days after arrest and defendants who were released after posting bail or having release conditions changed at a subsequent hearing.

**Pretrial revocation**—the decision to detain a defendant for violating conditions of pretrial release or for committing a new crime while in a pretrial release status.

**Preventive detention**—the detention of a defendant awaiting trial for the purpose of preventing further misconduct.

**Probation**—sentence imposed for commission of a crime whereby the convicted criminal offender is released into the community under the supervision of a probation officer in lieu of incarceration. An act of clemency available only to those found eligible by the court, probation offers a chance for reform and rehabilitation for the defendant. For this purpose, the defendant must agree to specified standards of conduct; violation of such standards subjects the offender's liberty to revocation.

**Procedural termination**—a judgment based on the methods and mechanics of the legal process, including all the rules and laws governing that process. Procedural law is distinguished from substantive law, which involves the statutes and legal precedents upon which cases are tried and judgments made. See also, administrative case closure and terminated on the merits.

**Property offenses, fraudulent**—property offenses that involve elements of deceit or intentional misrepresentation. These offenses specifically include embezzlement, fraud (excluding tax fraud), forgery, and counterfeiting.

**Property offenses, non-fraudulent**—violent offenses against property, including burglary, larceny, motor vehicle theft, arson, transportation of stolen property, and other property offenses, such as the destruction of property and trespassing. These offenses are termed non-fraudulent to distinguish them from the category of property offenses, fraudulent, within the glossary.

**Property offenses, other**—offenses that involve the destruction of property moving in interstate or foreign commerce and in the possession of a common or contract carrier. Also includes the malicious destruction of government property, or injury to United States postal property such as to mailboxes or mailbags. Trespassing on timber and government lands is also included in this offense category.

**Public-order offenses, non-regulatory**—offenses concerning weapons; immigration; tax law violations (tax fraud); bribery; perjury; national defense; escape; racketeering and extortion; gambling; liquor; mailing or transporting of obscene materials; traffic; migratory birds; conspiracy, aiding and abetting, and jurisdictional offenses; and other public-order offenses. These offenses are termed non-regulatory to distinguish them from the category public-order offenses, regulatory within this glossary.

**Public-order offenses, other**—violations of laws pertaining to bigamy, disorderly conduct on the United States Capitol grounds, civil disorder, and travel to incite to riot. Also included in public-order offenses, non-regulatory.

**Public-order offenses, regulatory**—violations of regulatory laws and regulations in agriculture, antitrust, labor law, food and drug, motor carrier, and other regulatory offenses that are not specifically listed in the category public-order offenses, non-regulatory.

#### R

Racketeering and extortion—racketeering is demanding, soliciting, or receiving anything of value from the owner, proprietor or other person having a financial interest in a business, by means of a threat or promise, either expressed or implied. Extortion is the obtaining of money or property from another without the person's consent and induced by the wrongful use of force or fear. This offense code covers using interstate or foreign commerce or any facility in interstate or foreign commerce to aid racketeering enterprises such as arson, bribery, gambling, liquor, narcotics, prostitution, and extortionate credit transactions. Also included are: obtaining property or money from another (with the person's consent and induced by actual or threatened force, violence, blackmail) or committing unlawful interference with the person's employment or business. Racketeering and extortion includes transmitting by interstate commerce or through the mail any threat to injure the property, the person, or the reputation of the addressee or of another; or kidnapping any person with intent to extort. Applies to officers or employees of the United States, or anyone representing him or herself as such.

**Release - Extraordinary**—unusual methods by which a federal prisoner exits prison, such as death, commutation, or a transfer to another facility.

**Release - Standard**—the usual way by which a federal prisoner exits prison, including full-term sentence expirations, expirations with good time, mandatory releases, and releases to parole.

**Remand**—to send back; the act of an appellate court in returning a case to a lower court for further action.

**Remove**—transfer from federal court (usually to a state court).

**Restitution**—the action of restoring or giving back something to its proper owner or making reparations to one for loss or injury previously inflicted.

Reversal—the act of an appellate court annulling a judgment of a lower court because of an error

**Revocation**—termination of a probation, parole, or a mandatory release order because of a rule violation or a new offense which forces the offender to begin or to continue serving his or her sentence.

**Robbery**—taking anything of value from the person or presence of another by force or by intimidation within the special maritime and territorial jurisdiction of the United States. Includes robbery of bank property, United States postal property, or personal property of the United States. Also included is assaulting or putting the life of any person in jeopardy by the use of a dangerous weapon while committing or attempting to commit such robbery.

Rule 20 transfer—upon petition by a defendant, a transfer of proceedings to the district in which the defendant is arrested, when the defendant is arrested, held, or present in a district other than that in which an indictment or information is pending against him. In this case, the defendant may state in writing a wish to plead guilty or nolo contendere, to waive trial in the district in which the indictment or information is pending, and to consent to the disposition of the case in the district in which the defendant was arrested. See also, Federal Rules of Criminal Procedure-Rule 20.

**Rule 40 transfer**—upon petition by the U.S. attorney, commitment to another district; transfer proceedings of a defendant arrested in a district for an alleged offense committed in another district. See also, Federal Rules of Criminal Procedure-Rule 40.

**Sentence**—sanction imposed on a convicted offender. For sentences to incarceration, the maximum time the offender may be held in custody is reported. See also, split sentence, mixed sentence, indeterminate sentence, and mandatory sentence.

**Sentencing Guidelines (Federal)**—guidelines established by the U.S. Sentencing Commission to be followed by the federal courts in the sentencing of those convicted of federal offenses. Established pursuant to the Sentencing Reform Act of 1984, the sentencing guidelines prescribe a range of sentences for each class of convicted persons as determined by categories of offense behavior and offender characteristics.

**Sexual abuse**—rape, assault with intent to commit rape, and carnal knowledge of a female under age 16 who is not one's wife, within the territorial and special maritime jurisdictions of the United States. Also includes cases of sexual abuse, including sexual abuse of a minor and cases of sexual abuse in federal prisons.

**Shock incarceration**—an intense confinement program, consisting of a highly regimented schedule that provides the strict discipline, physical training, hard labor, drill, and ceremony characteristic of military basic training.

**Special maritime and territorial jurisdiction**—areas of federal jurisdiction outside the jurisdiction of any state, including (1) the high seas, Great Lakes, and connecting waterways; (2) federal lands; and (3) United States -owned aircraft in flight over the high seas.

**Split sentence**—See, mixed sentence.

**Stale**—a case or matter that is too old to support successful prosecution.

**Substantial assistance**—a form of cooperation with the government in which the defendant provides the government with information, testimony, or other assistance relating to the criminal activities of other persons in exchange for a sentence reduction. Substantial assistance provides the only mechanism for judges to impose a sentence below a mandatory sentence applicable by the law that describes the offense.

**Supervised release**—under the Sentencing Reform Act of 1984, a form of post-imprisonment supervision to be imposed by the court as a part of the sentence of imprisonment at the time of initial sentencing. Unlike parole, a term of supervised release does not replace a portion of the sentence of imprisonment, but rather is an order of supervision in addition to any term of imprisonment imposed by the court (compare also with probation).

**Surety bond**—an agreement by the defendant as a condition of release that requires a third party (usually a bail bondsman) to promise to pay the full bail amount in the event that the defendant fails to appear in court.

**Suspect**—a person who is under investigation or interrogation as a likely perpetrator of a specific criminal offense.

#### Т

Tax law violations—federal tax fraud offenses include violations of laws within the Internal Revenue Service Code (26 U.S.C.). Included are income tax evasion and fraud, counterfeiting any stamps with intent to defraud the collection or payment of tax, willfully failing to collect or pay tax, and failure to obey summons to produce any papers concerning taxes. Also included are offenses such as failing to furnish receipts for employees of tax withheld, failing to furnish information relating to certain trusts, annuity, and bond purchase plans, and putting fraudulent or false statements on tax returns. Violations of excise and wagering tax laws and not obtaining a license for a business that makes a profit from foreign items are also included in this offense category.

**Technical violation**—failure to comply with any of the conditions of pretrial release, probation, or parole, excluding alleged new criminal activity. Technical violations may result in revocation of an offender's release status. Conditions that may be imposed and then violated include remaining within a specified jurisdiction or appearing at specified intervals for drug tests.

**Terminated on the merits**—a judgment made after consideration of the substantive as distinguished from procedural issues in a case. See also, procedural termination.

**Termination**—at the pretrial services stage: execution of sentence, acquittal, dismissal, diversion, or fugitive status; in the U.S. district court: conviction, acquittal, or dismissal; and at probation or supervised release: the removal of a person from supervision either for successful completion of the term of supervision or as the result of a revocation.

Threats against the President—knowingly and willfully depositing in the mail, at any post office, or by any letter carrier a letter, paper, writing, print, missive, or document containing any threat to take the life of or to inflict bodily harm upon the President, Vice President, or any other officer in order of succession to the Presidency. Knowingly and willfully making such threats in any way to the above-named people is included in this offense.

**Time served**—the portion of a prisoner's imposed sentence spent in prison (from arrival into jurisdiction of the Federal Bureau of Prisons until release from prison) plus any jail time served and credited. For prisoners serving concurrent sentences, time served may exceed the longest single sentence imposed.

**Traffic offenses**—driving while intoxicated, or any moving or parking violations on federal lands.

**Transportation violations**—violations of the federal statutes relating to the Motor Carrier Act, which regulates the routes and rates of freight motor carriers and passenger motor carriers in interstate commerce.

**Transportation of stolen property**—transporting, selling, or receiving stolen goods, stolen securities, stolen moneys, stolen cattle, fraudulent state tax stamps, or articles used in counterfeiting, if the above articles or goods involve or constitute interstate or foreign commerce.

**Trial conviction**—conviction by judge or jury after trial.

True bill—an indictment.

## U

**United States** — includes the territory occupied by the 50 States and the District of Columbia, and the outlying territories of Guam, Puerto Rico, Northern Marianas Islands, and the U.S. Virgin Islands.

**U.S. attorneys**—all United States attorneys. Prosecutorial data with respect to tables describing federal prisoners are drawn from the Central System and Central Charge Files of the Executive Office for U.S. Attorneys.

**Unsecured bond**—an agreement by the defendant as a condition of pretrial release in which the defendant agrees to pay full bond amount in the event of nonappearance at trial, but is not required to post security as a condition to release.

## ٧

**Violation of pretrial release, probation, or parole**—allegation of a new crime or a technical violation while on pretrial release, probation, or parole.

**Violent offenses**—threatening, attempting, or actually using physical force against a person. Includes murder, negligent manslaughter, assault, robbery, sexual abuse, kidnapping, and threats against the President. See also, specific offenses for citations.

## W

**Warrant**—an order (writ) of a court that directs a law enforcement officer to arrest and bring a person before the judge, such as persons charged with a crime, escaped federal prisoners, or probation, parole, or bond default violators.

**Warrant clearance or execution**—refers to the closing of a fugitive investigation. Warrants can be cleared or executed in many ways, including the arrest or surrender of a fugitive, dismissal by the court, and lodging a detainer against a fugitive in custody. See also, detainer.

Warrant initiation—refers to the opening of a fugitive investigation upon receipt of a warrant.

Weapons violations—violations of any provisions of 18 U.S.C. §§ 922 (unlawful acts) and 923 (licensing) with regard to the manufacturing, importing, possessing, receiving, and licensing of firearms and ammunition. Includes manufacturing, selling, possessing, or transporting any switchblade knife; or making, receiving, possessing, or transporting a firearm not registered in the National Firearms Registration Transfer Record within any territory or possession of the United States, within Indian country, or within the special maritime and territorial jurisdiction of the United States. Also, engaging in importing, manufacturing, or dealing in firearms if not registered with the secretary in the Internal Revenue Service District in which the business is conducted or not having paid a special occupational tax. In addition, this code covers cases wherein a crime of violence or drug trafficking enhanced punishment is handed down when the crime was committed with a deadly weapon.

**Wildlife offenses**—violations of federal law enacted to protect endangered or threatened species, as well as migratory birds. The Endangered Species Act (16 U.S.C. Conservation) makes it unlawful for any person to take, import, sell or ship endangered or threatened wildlife. Under this code, the Migratory Bird Treaty Act protects migratory birds, and the Lacey Act prohibits the trade of illegally taken fish and wildlife.