HIV Treatment as Prevention

Myron S. Cohen, MD



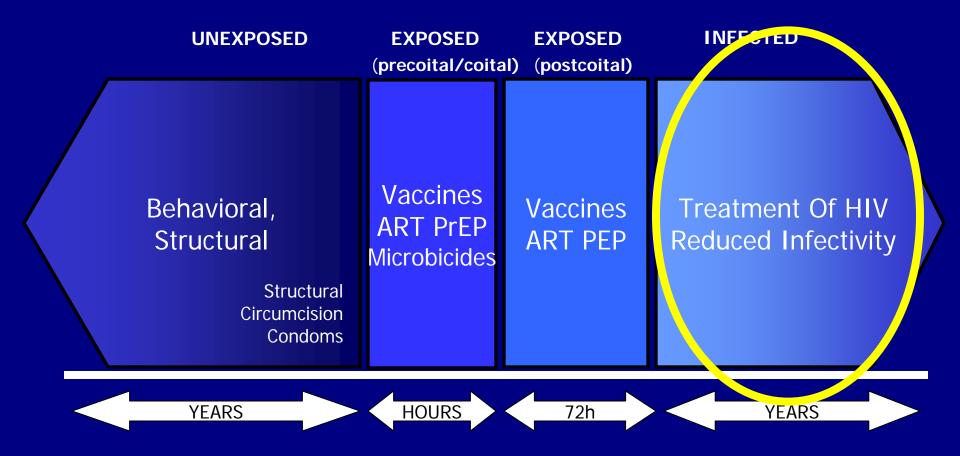






Four Prevention Opportunities

Cohen et al, JCI, 2008 Cohen IAS 2008

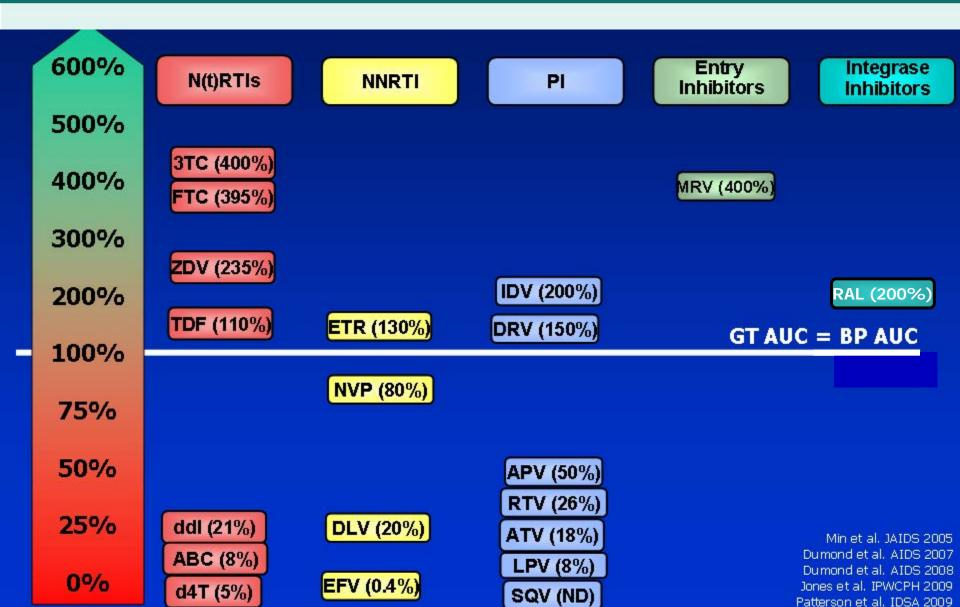


Antiviral Treatment as Prevention

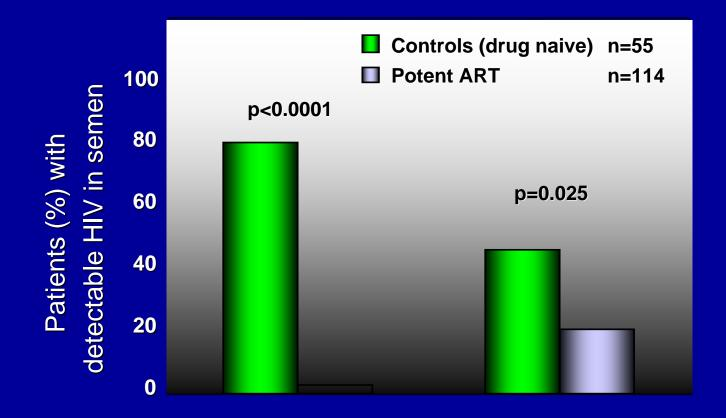
- Extensive biological plausibility
 - The concentration of HIV-1 in blood and genital tract correlates with sexual transmission
 - Antiretroviral agents that concentrate in the genital tract reduce HIV-1 VL

 Most observational reports indicate ART reduces transmission of HIV-1 in couples

ART in the Female Genital Tract Cohen and Kashuba, Annals Int Med 2007



ART Suppresses HIV in Semen: Biological Plausability



HIV-RNA HIV-DNA

Vernazza, Cohen et al., AIDS, 2000

Development of HPTN 052

Cohen et al. Current Opinion HIV Research (in press)

- HPTN ART Working Group: 1999
- HPTN 052 Protocol development: 2000
- HPTN 052+ and ACTG 5175: 2001
- HPTN 052 Drug Procurement: 2002-4
- HPTN 052 Pilot: 2005
- HPTN 052 Enrollment 2007-10

A Randomized Controlled Trial

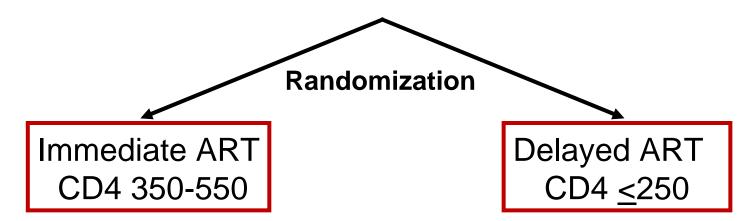
- •To determine if ART reduces HIV-1 transmission
 - -magnitude?
 - -durability of benefit?
- •To determine if ART is used "earlier" to reduce HIV-1 transmission —personal health benefit(s)?

Treatment as Prevention "The Four Questions"

- 1) How effective are ART drugs to prevent HIV transmission ?
- 2) What do we tell couples and infected people
- 3) Can we expect reduced population HIV incidence from ART?
- 4) What are barriers to "Treatment as Prevention"?

HPTN 052 Study Design

Stable, healthy, serodiscordant couples, sexually active CD4 count: 350 to 550 cells/mm³

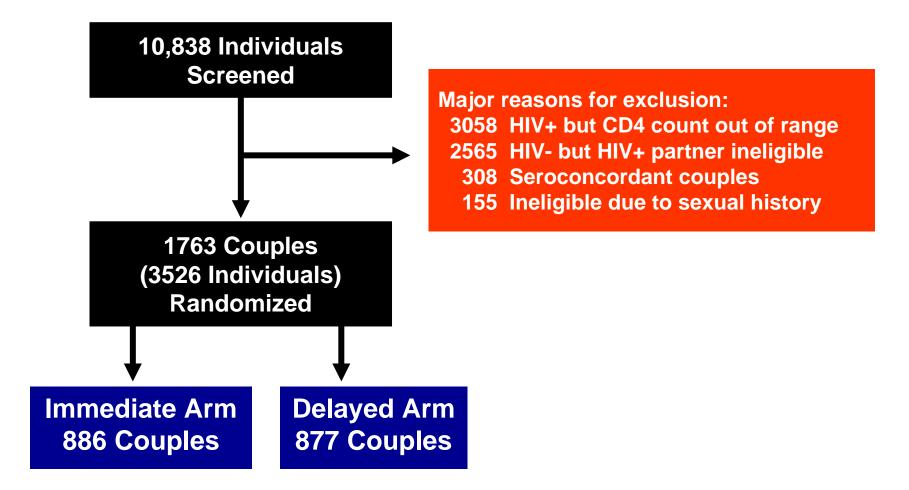


Primary Transmission Endpoint Virally linked transmission events

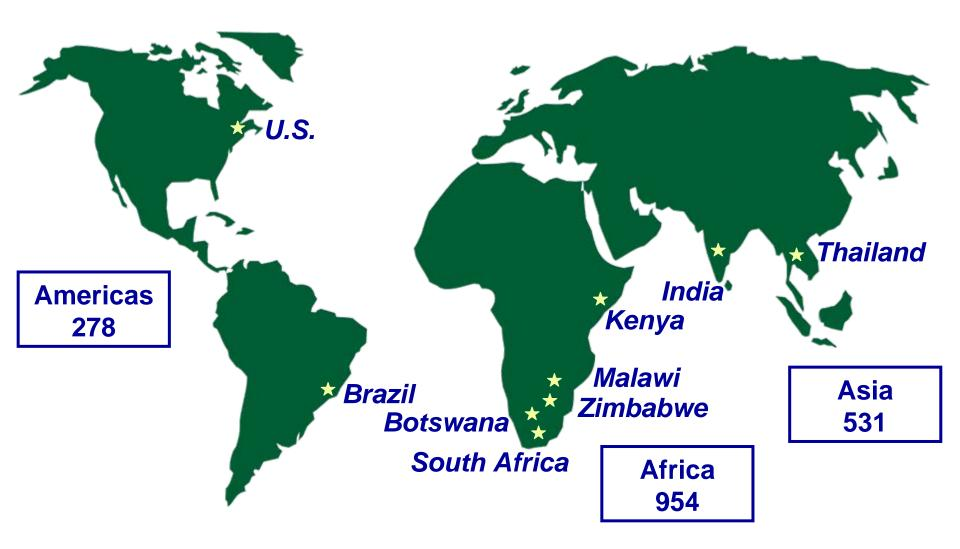
Primary Clinical Endpoint

WHO stage 4 clinical events, pulmonary tuberculosis, severe bacterial infection and/or death

HPTN 052 Enrollment



HPTN 052 Enrollment (Total Enrollment: 1763 couples)



HPTN 052 Enrollment

Region	Site	Couples
	Porto Alegre, Brazil	90
Americas (278)	Rio de Janeiro, Brazil	186
(== 0)	Boston, United States	2
	Chennai, India	250
Asia (531)	Pune, India	175
	Chiang Mai, Thailand	106
	Gaborone, Botswana	77
	Kisumu, Kenya	60
	Blantyre, Malawi	230
Africa (954)	Lilongwe, Malawi	251
	Johannesburg, South Africa	46
	Soweto, South Africa	50
	Harare, Zimbabwe	240
	Total	1763

HPTN 052: Baseline Characteristics

	Ind	lex	Partner		
	Immediate Delayed		Immediate	Delayed	
	N = 886	N = 877	N = 893	N = 882	
Female	49%	50%	49%	47%	
Age (median)	33	32	32	32	
Married	94%	95%	93%	94%	
Any unprotected sex	6%	8%	8%	8%	
CD4 (median [IQR])	442	428			
	[373-522]	[357-522]			
HIV RNA log ₁₀	4.4	4.4			
(median [IQR])	[3.8-4.9]	[3.9-4.9]			

HPTN 052: Baseline Characteristics

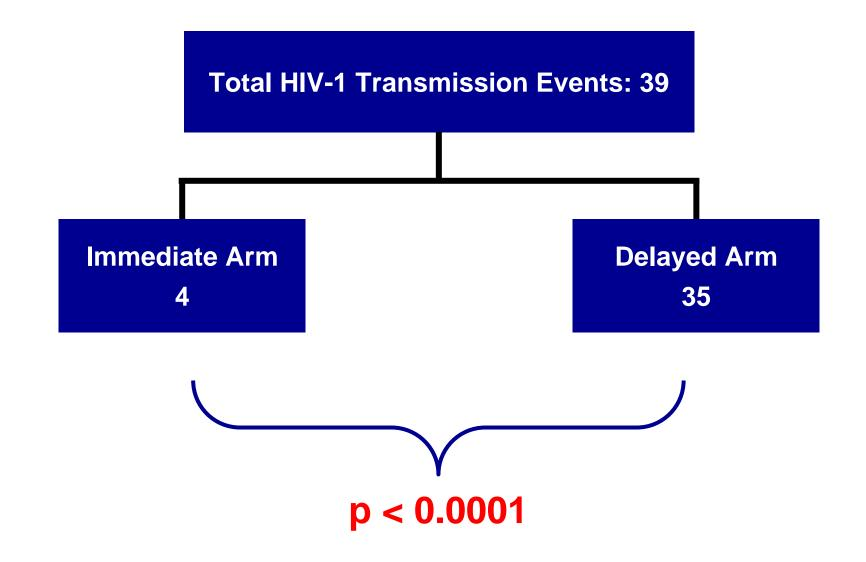
	Ind	lex	Partner		
	Immediate Delayed		Immediate	Delayed	
	N = 886	N = 877	N = 893	N = 882	
Female	49%	50%	49%	47%	
Age (median)	33	32	32	32	
Married	94%	95%	93%	94%	
Any unprotected sex	6%	8%	8%	8%	
CD4 (median [IQR])	442	428			
	[373-522]	[357-522]			
HIV RNA log ₁₀ (median [IQR])	4.4 [3.8-4.9]	4.4 [3.9-4.9]			

DSMB Recommendation April 28, 2011

"The Board recommends that the results of the trial be announced as soon as possible"

HPTN 052 continues to follow couples, but all HIV-infected participants are being offered ART

HPTN 052: HIV-1 Transmission

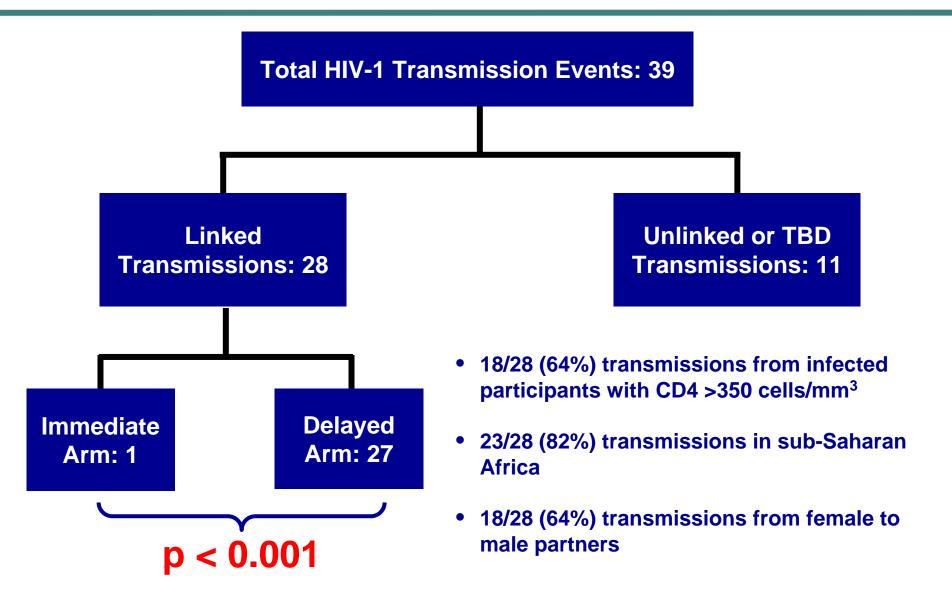


HPTN 052 Linkage Eshelman et al. JID in press

THREE METHODS EMPLOYED

- -Boot strap analysis with pol gene
- Local statistical comparison
 NextGen (454) Sequences

HPTN 052: HIV-1 Transmission



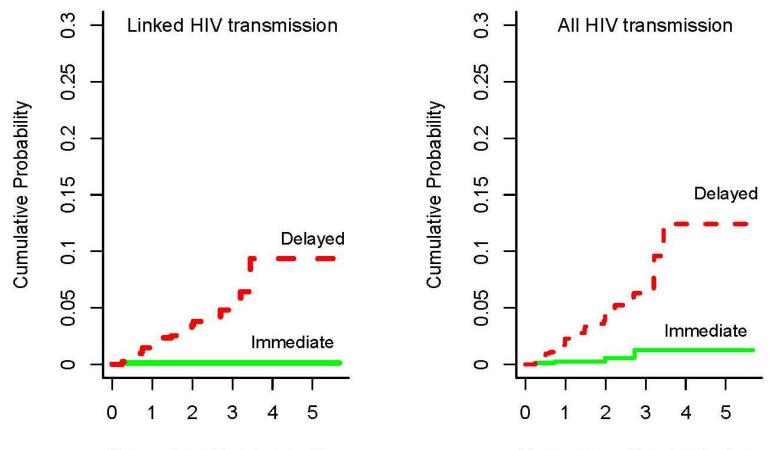
HPTN 052: HIV-1 Transmission

Study Arm	Follow-up (PY)*	Incidenc [95%	e/100PY % CI]
		Linked	Overall
Immediate	1585	0.1 [0.0 – 0.4]	0.3 [0.1 – 0.6]
Delayed	1567	1.7 [1.1 – 2.5]	2.2 [1.6 – 3.1]

*Person-years specific for transmission events

Median follow-up: 1.7 years

HPTN052: HIV-1 Transmissions

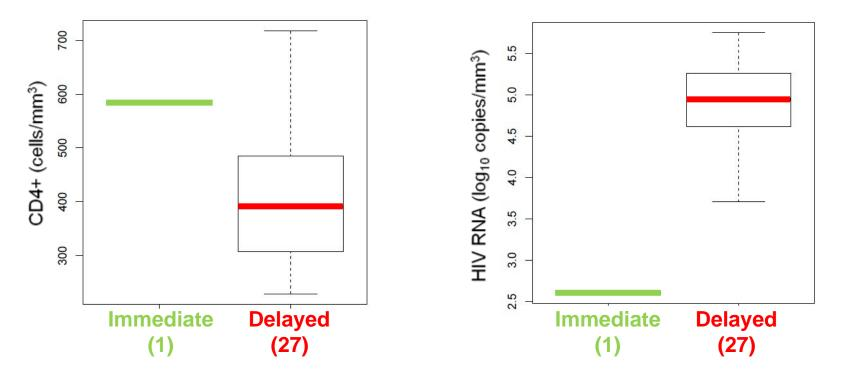


No. at Risk		ars s	ince	Rano	domi	zation	
Immediate	893	658	298	79	31	24	
Delayed	882	655	297	80	26	22	

No. at Risk	Yea	ars s	ince	Ran	domi	zation
Immediate	893	658	298	79	31	24
Delayed	882	655	297	80	26	22

HIV Transmission and Viral Load

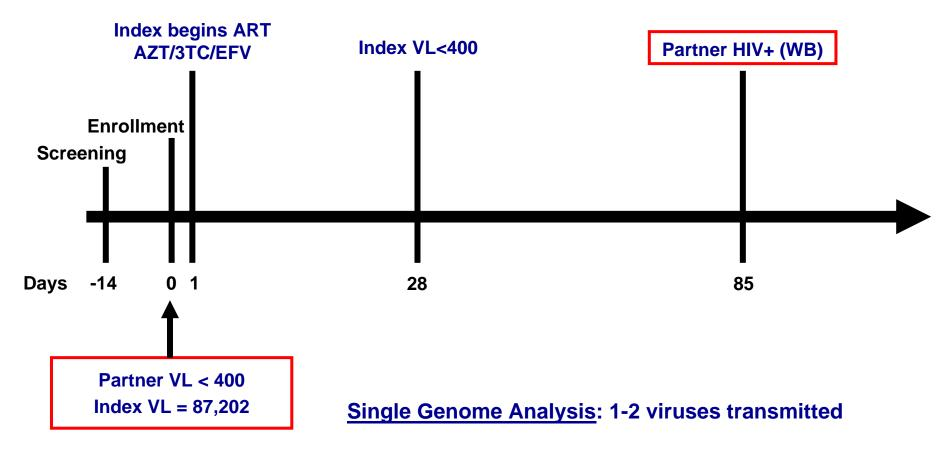
28 Linked Transmissions



Median proximal log₁₀ VL (range): 4.9 (2.6-5.8) Immediate arm: 2.6 (2.6-2.6) Delayed arm: 4.9 (2.6-5.8)

Median proximal CD4 (range): 400 (229-858) Immediate arm: 584 (584-584) Delayed arm: 391 (229-858)

One Transmission Event on ART

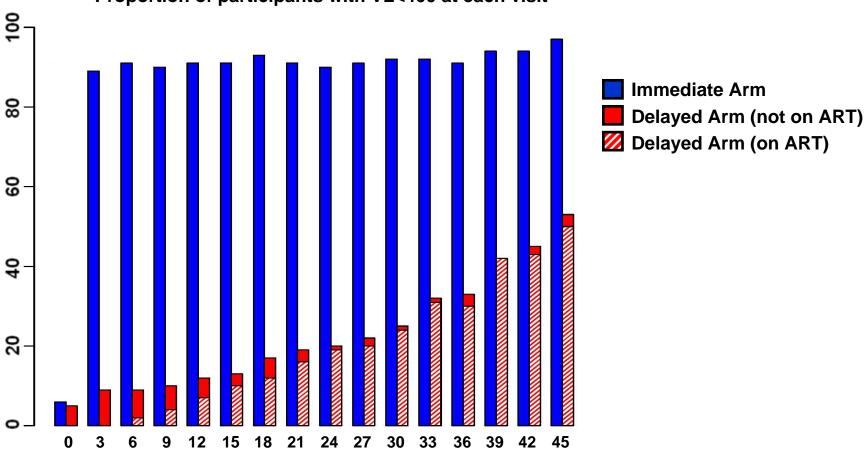


<u>Analysis of Transmission:</u> >50 days earlier (84 – 190 days)

Multivariate Analysis – Linked Transmission

Variable	Hazard Ratio	95% Confidence Interval
Treatment (immediate vs. delayed)	0.04	[0.01 - 0.28]
Baseline CD4 (per 100 CD4 Increment)	1.24	[1.00 - 1.54]
Baseline VL (per unit log increment)	2.84	[1.51 - 5.41]
Baseline condom use (100% vs. <100%)	0.33	[0.12 - 0.91]
Gender (HIV +) (male vs. female)	0.73	[0.33 - 1.65]

HPTN 052: Consistent Use of ART



Proportion of participants with VL<400 at each visit

Months

Effects of Early versus Delayed Initiation of Antiretroviral Therapy (ART) on HIV Clinical Outcomes: Results from the HPTN 052 Randomized Clinical Trial

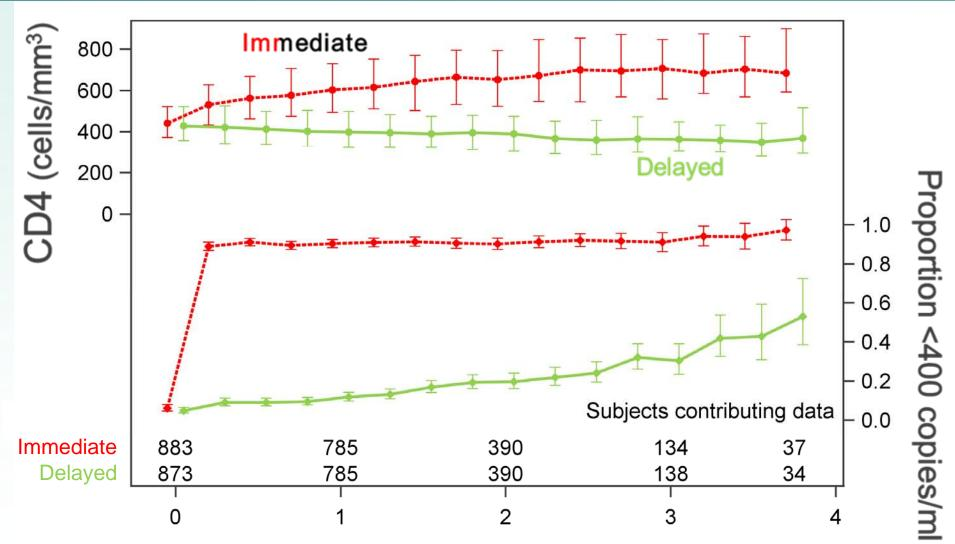
Beatriz Grinsztejn, MD Site Investigator Instituto de Pesquisa Clinica Evandro Chagas-Fiocruz 6th IAS Conference, Rome, Italy July 18, 2011







HIV-1 RNA and CD4 Over Time (ITT)



Years since randomization

HPTN 052 Clinical Results

- 105 morbidity and mortality events (p<.01)
 - 65 in delayed arm
 - 40 in immediate arm
- 20 cases of extrapulmonary TB (p= 0.0013)
 - 17 in delayed arm
 - 3 in immediate arm
- 23 deaths (NS)
 - 13 in delayed arm
 - 10 in immediate arm







U.S. Department of Health and Human Services







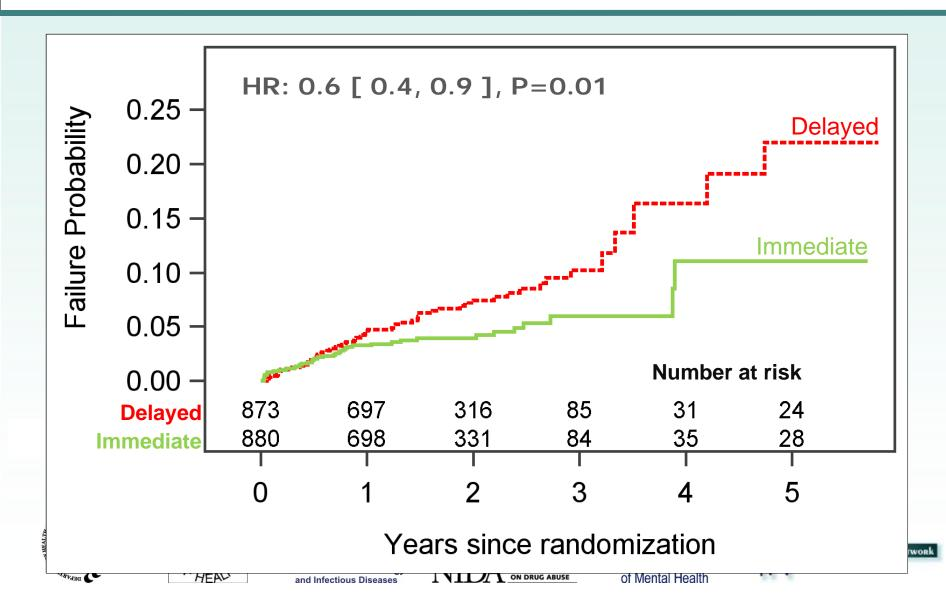
All Primary Clinical Events (N = 129)

17 subjects experienced >1 primary clinical event

	Immediate			Delayed
Total (N=129)				
Tuberculosis	17		33	
Severe bacterial infection	16		11	
Death	10		13	
Chronic herpes simplex	3		7	
Bacterial pneumonia (recurrent)	2		2	
Oesophageal candidiasis	2		2	
Cervical carcinoma	0		2	
Kaposi's sarcoma	1		1	
Wasting syndrome	0		2	
Other*	2		3	
Extrapulmonary crypto, HIV are lated sence phalopathy, ry the phalopathy are phalopathy in the phalopathy of the phalopa				

Probability of Primary Clinical Event

(Death, WHO stage 4 clinical event, pulmonary TB or severe bacterial infection)



ART STOPS HIV Transmission NEJM Aug 11, 2011

The NEW ENGLAND JOURNAL of MEDICINE

ORIGINAL ARTICLE

Prevention of HIV-1 Infection with Early Antiretroviral Therapy

Myron S. Cohen, M.D., Ying Q. Chen, Ph.D., Marybeth McCauley, M.P.H., Theresa Gamble, Ph.D., Mina C. Hosseinipour, M.D., Nagalingeswaran Kumarasamy, M.B., B.S., James G. Hakim, M.D.,
Johnstone Kumwenda, F.R.C.P., Beatriz Grinsztejn, M.D., Jose H.S. Pilotto, M.D.,
Sheela V. Godbole, M.D., Sanjay Mehendale, M.D., Suwat Chariyalertsak, M.D., Breno R. Santos, M.D., Kenneth H. Mayer, M.D., Irving F. Hoffman, P.A.,
Susan H. Eshleman, M.D., Estelle Piwowar-Manning, M.T., Lei Wang, Ph.D.,
Joseph Makhema, F.R.C.P., Lisa A. Mills, M.D., Guy de Bruyn, M.B., B.Ch., Ian Sanne, M.B., B.Ch., Joseph Eron, M.D., Joel Gallant, M.D.,
Diane Havlir, M.D., Susan Swindells, M.B., B.S., Heather Ribaudo, Ph.D.,
Vanessa Elharrar, M.D., David Burns, M.D., Taha E. Taha, M.B., B.S.,
Karin Nielsen-Saines, M.D., David Celentano, Sc.D., Max Essex, D.V.M., and Thomas R. Fleming, Ph.D., for the HPTN 052 Study Team*

HPTN 052: What's NEXT

- All HIV infected subjects offered ART
- Continued follow-up in HPTN 052
 -DURABILITY OF PREVENTION?
 -DELAYED ART, CLINICAL OUTCOMES?
- MSM?

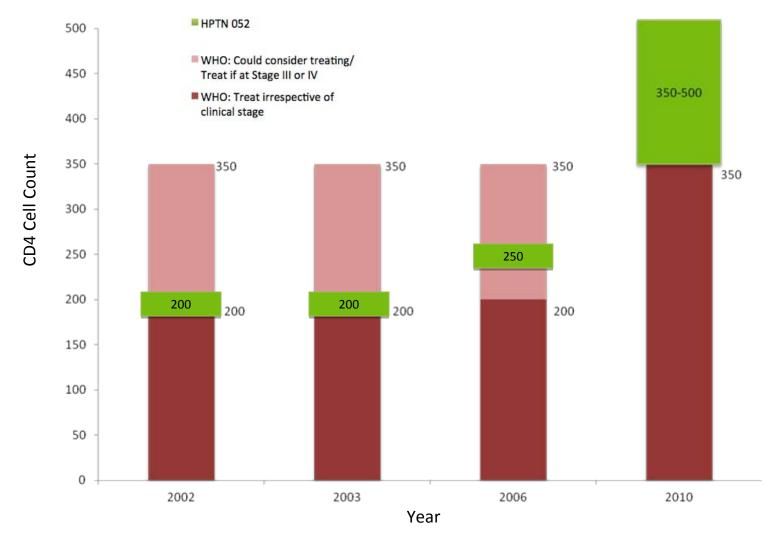


Figure 1. WHO recommended CD4 cell counts at which to initiate antiretroviral treatment irrespective of clinical stage (dark red), WHO recommended CD4 cell counts at which antiretroviral treatment could be considered given the patient's clinical condition (light red), and CD4 cell counts at which HTPN 052 study protocol indicated antiretroviral treatment initiation.

The Economist

INSIDE THIS WEEK: TECHNOLOGY QUARTERLY

The Economist

JUNE 4TH-10TH 2011

The trap for Turkey Wall Street's plumbing problem Lady Gaga, Mother Teresa and profits Brazil's boiling economy The farce that is FIFA

The end of AIDS?

Economist.com

How 5 million lives have been saved, and a plague could now be defeated

June 4, 2011

ART for Prevention: Assumptions=Results

Cohen and Gay, 2010

1 st author (yr)	Key assumptions	Results
Blower (2000)	Steady risk behavior levels; low resistance rate; 50% - 90% ART coverage	substantial \downarrow in HIV incidence
Lima (2008)	75% - 100% ART coverage when CD4 < 200; stable adherence	37% - 62% \downarrow in HIV incidence
Law (2001)	2X-10X \downarrow in infectiousness; 40% - 70% \uparrow in unsafe sex	Behavioral disinhibition could limit preventive benefit
Fraser (2004)	Viral load suppression on ART limits transmission; 66% 个 in risk behavior	Behavioral disinhibition could limit preventive benefit
Wilson (2008)	Effective ART reduces viral load to < 10 copies / mL; decreased condom use	Behavioral disinhibition could limit preventive benefit
Baggaley (2006)	Treatment of all w/ AIDS & pre-AIDS; decreased risk-taking	Only small number of infections averted
Granich (2009)	Universal annual HIV testing & immediate treatment	African HIV epidemic could be ended

Ecology and ART

San Francisco Das et al. PLoS One, 2010
British Columbia Montaner et al Lancet, 2010

These studies lack:

- -True assessment of HIV prevalence
- -The number of people "suppressed" on ART -Measurement of HIV "incidence"

...and Australia, the Netherlands and the US (Plos One, August 2011) see NO DECREASE in HIV incidence in spite of widespread usage of ART!

British Columbia and ART? Lancet, Montaner, 2010: "NEW DIAGNOSIS"

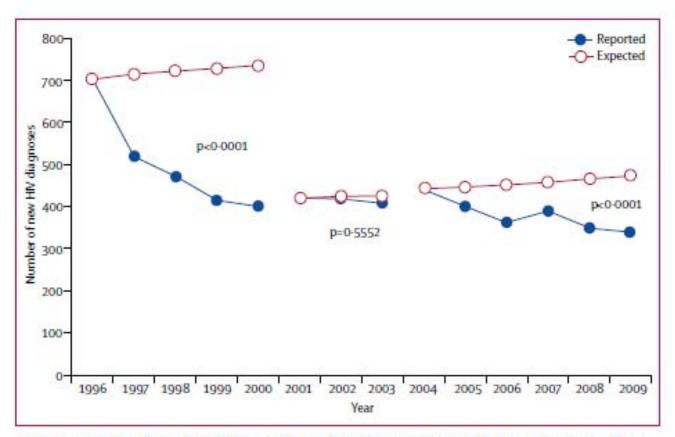


Figure 2: Reported and expected number of new HIV diagnoses per year in British Columbia, Canada, during the three phases of the study, 1996–2009

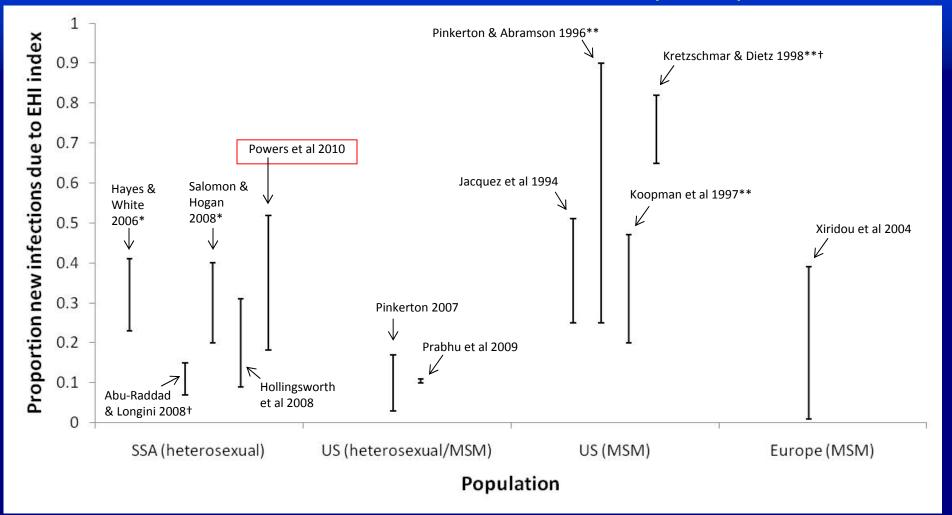
p values refer to the total reported number of HIV diagnoses compared with the total expected number of HIV diagnoses at the end of each study phase. The "Test and Treat" Movement THE HORSE IS OUT OF THE BARN Cohen et al. Current Opinion HIV, 2011

- US HPTN 065 : NYC, DC (El-Sadr)
- ANRS South Africa (Newell)
- Combination Prevention Trials:
 - CDC Award: Botswana (Essex)
 - HPTN 071: "POPART" (Hayes)

Test and Treat Limitations

Effect of Acute and Early HIV Infection on Spread

Cohen et al, NEJM, 2011



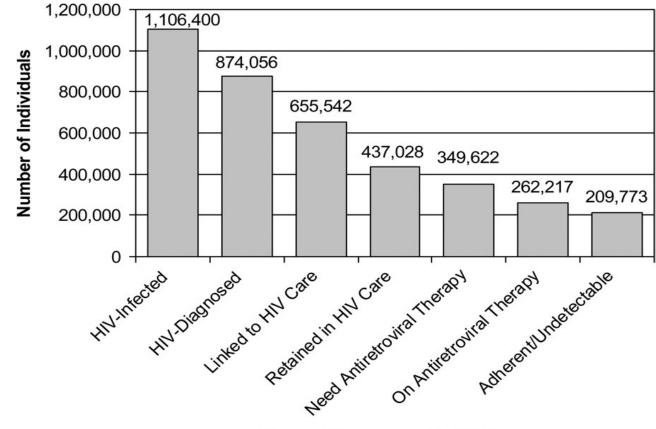
* Range of estimates reflects the proportion of all transmissions during an individual's entire infectious period that occur during EHI. The extent to which this proportion corresponds with the proportion of all transmissions that occur during EHI at the population level will depend on the epidemic phase and the distribution of sexual contact patterns in the population.

** Transmission probabilities were drawn from the population category shown, but the reported estimates result from a range of hypothetical sexual behavior parameters that do not necessarily reflect a specific population.

† The range of estimates shown was extracted from the endemic-phase portion of graphs showing the proportion of new infections due to EHI over calendar time.

Test, Link and Treat: The Reality

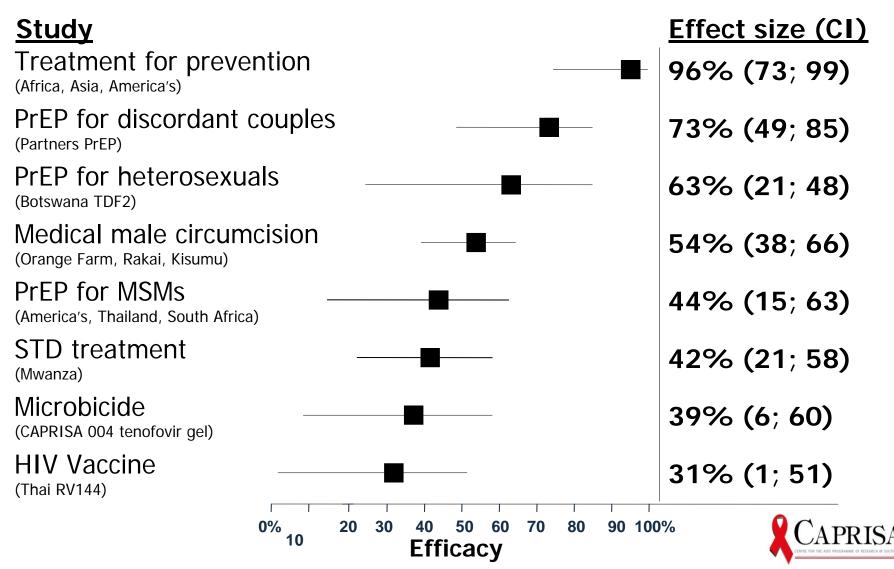
Gardner et al CID, 2011



Stage of Engagment in HIV Care

Figure 2. The spectrum of engagement in HIV care in the United States spanning from HIV acquisition to full engagement in care, receipt of antiretroviral therapy, and achievement of complete viral suppression. We estimate that only 19% of HIV-infected individuals in the United States have an undetectable HIV load.

Clinical trial evidence for preventing sexual HIV transmission



HPTN 052 Recognition

U.S. Sponsors:

National Institutes of Health (NIH)

•Division of AIDS (DAIDS), U.S. National Institute of Allergy and Infectious Diseases (NIAID)

HIV Prevention Trials Network (HPTN):

Network Laboratory, Johns Hopkins University
Statistical Center for HIV/AIDS Research & Prevention (SCHARP) and University of Washington
Coordinating and Operations Center, Family Health International (FHI)

HPTN Leadership

AIDS Clinical Trials Group (ACTG):

•ACTG Leadership and Investigators

Pharmaceutical Companies:

- Abbott Laboratories
- •Boehringer Ingelheim Pharmaceuticals, Inc.
- •Bristol-Myers Squibb
- •Gilead Sciences, Inc.
- •GlaxoSmithKline
- •Merck & Co., Inc.

Sites (Investigators of Record):

- Porto Alegre, Brazil (Breno Santos)
- Rio de Janeiro, Brazil (Beatriz Grinsztejn)
- Boston, United States (Kenneth Mayer)
- Chennai, India (N. Kumarasamy)
- Pune, India (Sheela Godbole)

• Chiang Mai, Thailand (Suwat Chariyalertsak)

- Gaborone, Botswana (Joseph Makhema)
 - Kisumu, Kenya (Lisa Mills)
- Blantyre, Malawi (Johnstone

Kumwenda)

- Lilongwe, Malawi (Mina Hosseinipour)
- Johannesburg, South Africa (Ian Sanne)
- Soweto, South Africa (Guy De Bruyn)
- Harare, Zimbabwe (James Hakim)

Study Participants

HIV Prevention Trials Network