U.S. Coast Guard Academy Class of 2008

	<u>Male</u>	<u>Female</u>	<u>Total</u>
White	87.1%	82.3%	85.8%
Black	1.8%	1.2%	1.6%
Hispanic	3.6%	5.9%	4.2%
Asian/Pacific Islander	3.1%	5.9%	3.9%
Other*	4.4%	4.7%	4.5%
ΤΟΤΑΙ	225	85	310

*Includes Native Americans, and other, unknown

Source: U.S. Coast Guard Academy



U.S. Population

Population Estimates by Age 17-19 and Race

	<u>2005</u>	<u>2010</u>	<u>2015</u>	2020
White	64.6%	61.1%	59.3%	56.4%
Black	14.7%	14.8%	13.9%	14.2%
Hispanic	15.2%	17.9%	20.3%	22.3%
Other	5.4%	6.1%	6.5%	7.1%

Source: U.S. Census



Dr. Betty D. Maxfield, Chief Office of Army Demographics COM: 703-696-5128; DSN: 426-5128 E-mail: Betty.Maxfield@hgda.army.mil

FY04 Profile of U.S. Coast Guard



The United States Coast Guard is a multimissioned maritime service and one of the Nation's five Armed Services. Its mission is to protect the public, the environment, and U.S. economic interests - in the Nation's ports and waterways, along the coast, on international waters, or in any maritime region as required to support national security. The following data are based on numbers provided by the Coast Guard to the Defense Manpower Data Center, and are valid as of September 15, 2004.

Active-Duty by Grade		
Commissioned Officer Warrant Enlisted	<u>Number</u> 6,183 1,505 31,318	Pct 15.8% 3.9% 80.3%

TOTAL ACTIVE - Race/Ethnicity and Gender

3.8%	5.6%	4.2%
0.007	5 00/	
2.1%	1.5%	2.0%
7.9%	7.3%	7.8%
5.4%	9.5%	5.8%
80.8%	76.1%	80.2%
<u>Male</u>	<u>Female</u>	<u>Total</u>
	80.8% 5.4% 7.9% 2.1%	80.8% 76.1% 5.4% 9.5% 7.9% 7.3% 2.1% 1.5%

Commissioned Officer- Race/Ethnicity and Gender

White Black Hispanic Al/AN* Other**	<u>Male</u> 84.9% 4.3% 5.1% 1.2% 4.5%	Female 80.2% 7.0% 5.3% 1.2% 6.3%	Total 84.2% 4.7% 5.1% 1.2% 4.8%
TOTAL	5,261	922	6.183

Warrant Officer – Race/Ethnicity and Gender

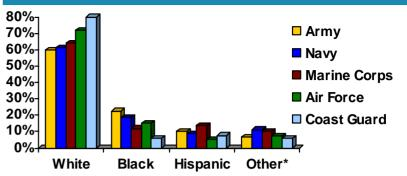
White Black Hispanic Al/AN*	Male 85.0% 6.7% 4.3% 1.3%	Female 78.7% 12.8% 2.1% 2.1%	Total 84.7% 7.0% 4.1% 1.4%
Other**	2.7%	4.3%	2.8%
TOTAL	1.411	94	1,505

Enlisted – Race/Ethnicity and Gender

White Black Hispanic AI/AN* Other**	Male 79.7% 5.5% 8.6% 2.3% 3.9%	Female 74.9% 10.0% 7.9% 1.6% 5.6%	Total 79.2% 6.0% 8.5% 2.2% 4.1%
TOTAL	27,934	3,384	31,318

^{*}AI/AN- American Indian/Alaskan Native

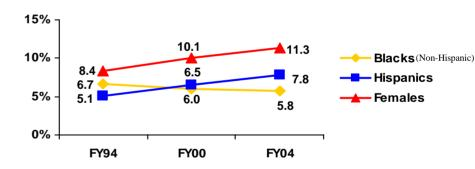
Comparison to other Active-Duty Services, FY04



^{*} Includes American Indian/Alaskan Native, Asian/Pacific Islander and other/unknown

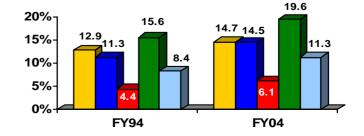
Then and Now in the Coast Guard

Racial/Ethnic and Gender Composition of the Coast Guard



Women in the Military

□ Army ■ Navy ■ Marine Corps ■ Air Force □ Coast Guard



^{**} Includes Asian/Pacific Islander and Other/Unknown