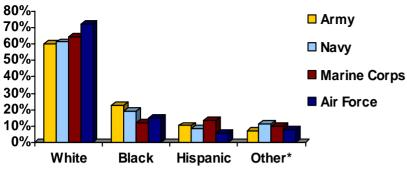
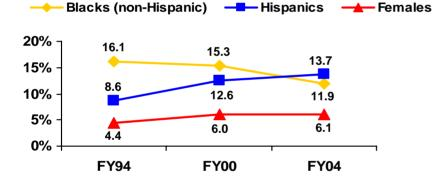
### Comparison to other Active-Duty Services, FY04



<sup>\*</sup> Includes American Indian/Alaskan Native, Asian/Pacific Islander, and other/unknown

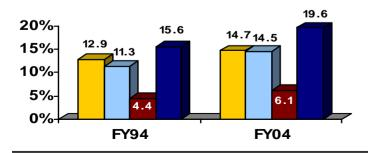
## Then and Now in the Marine Corps

### Racial/Ethnic and Gender Composition of the Marine Corps



### Women in the Military





Dr. Betty D. Maxfield, Chief Office of Army Demographics E-mail: Betty.Maxfield@hqda.army.mil

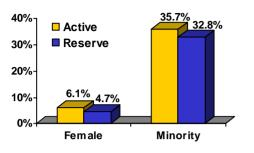
# FY04 Profile of Marine Corps



The following data are based on numbers provided by the Marine Corps to the Defense Manpower Data Center, and are valid as of September 15, 2004.

### TOTAL STRENGTH of the MARINE CORPS

■ White ■ Black ■ Hispanic ■ Other



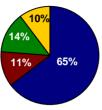
White

Black

Other

**TOTAL** 

Hispanic



<b>TOTAL Strength by</b>
Race/Ethnicity
216 665

**Total** 

67.1%

14.5%

9.2%

9.2%

1,901

MARINE CORPS RESERVE – Race/Ethnicity and Grade					
	<u>Officer</u>	Warrant	<b>Enlisted</b>	<u>Total</u>	
White	83.0%	71.8%	65.8%	67.2%	
Black	4.1%	11.4%	9.3%	8.9%	
Hispanic	4.6%	6.0%	14.6%	13.7%	
Other	8.3%	10.8%	10.3%	10.2%	
TOTAL	3,097	369	36,178	39,644	

# **Active-Duty Marine Corps**

TOTAL ACTIVE - Race/Ethnicity and Gender				
	<u>Male</u>	<u>Female</u>	<u>Total</u>	
White	65.0%	52.3%	64.3%	
Black	11.5%	17.5%	11.9%	
Hispanic	13.4%	18.1%	13.7%	
Other	10.1%	12.1%	10.1%	

TOTAL	166,285	10,736	177,021	
<b>Commissioned Officer</b>	nissioned Officer - Race/Ethnicity and Gender			
White Black Hispanic Other	<u>Male</u> 77.5% 5.4% 6.1% 11.0%	Female 68.7% 8.2% 7.9% 15.2%	Total 77.0% 5.6% 6.2% 11.2%	
TOTAL	15,778	964	16,742	
Warrant Officer – Race/Ethnicity and Gender				

Male

68.4%

13.6%

8.9%

9.1%

1,783

**Female** 

47.5%

28.0%

13.6%

10.9%

118

Enlisted – Race/Ethnicity and Gender				
White Black Hispanic Other		Male 63.7% 12.1% 14.2% 10.0%	50.8% 18.3% 19.2%	Total 62.9% 12.5% 14.5% 10.1%
TOTAL		148,724	9,654	158,378
Education				
Officer Warrant Enlisted *General Equiva	GED/HSDG* 2.1% 73.2% 95.2% alency Diploma/ High	Coll./AA 0.6% 12.5% 2.5% School Diploma	BA/BS MA/PhD 79.5% 17.6% 11.3% 3.0% 1.1% 0.2%	Other/Unk 0.2% 0% 1.0%
	,	Comosi Dipioni		
Officer Warrant Enlisted TOTAL	ender	Male 70.8% 90.9% 41.5% <b>44.8%</b>	Female 41.1% 62.7% 40.2% <b>40.5%</b>	Total 69.1% 89.2% 41.4% <b>44.6%</b>
TOTAL MARI	RIED	74,534	4,353	78,887
<b>Dual Military</b>	Marriages (pct of a	all marriages)		
Officer Warrant Enlisted		Male 3.4% 4.1% 5.5%	<u>Female</u> 58.3% 56.8% 65.3%	<u>Total</u> 5.3% 6.4% 9.0%
TOTAL		5.1%	64.5%	8.4%
17-20 21-24 25-29 20-39	Officer         Warrant           0%         0%           0.2%         0%           5.1%         1.9%           5.7%         68.2%           9.0%         29.9%	Enlisted 30.1% 37.4% 16.6% 12.8% 3.1%	Spouses Children Other Dependents TOTAL	72,080 104,066 444 <b>176,590</b>
Sole Parents (Single with Children) Soldiers with Children				
Commissione Enlisted	d/ Warrant	2.3% 2.9%	Officer Warrant	50.8% 84.6%

Enlisted

**TOTAL** 

27.9%

30.6%

Average number of children (for Soldiers with children): 2

2.8%

TOTAL