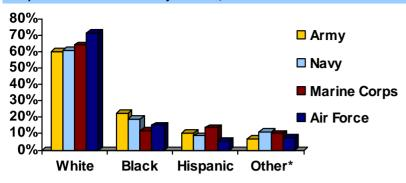
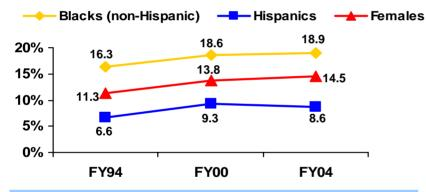
### Comparison to other Active-Duty Services, FY04



<sup>\*</sup> Includes American Indian/Alaskan Native, Asian/Pacific Islander and other/unknown

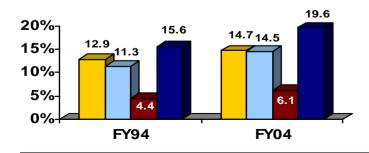
# Then and Now in the Navy

## Racial/Ethnic and Gender Composition of the Navy



### **Women in the Military**

□ Army
□ Navy
■ Marine Corps
■ Air Force



Dr. Betty D. Maxfield, Chief Office of Army Demographics E-mail: Betty.Maxfield@hqda.army.mil

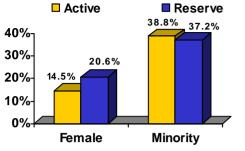
# FY04 Profile of Navy

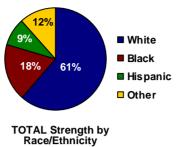




The following data are based on numbers provided by the Navy to the Defense Manpower Data Center, and are valid as of September 15, 2004.

### **TOTAL STRENGTH of the NAVY**





450,775

TOTAL	18,014	185	64,359	82,558
Other	16.4%	21.6%	12.3%	13.3%
Hispanic	3.5%	3.8%	10.3%	8.8%
Black	4.7%	7.6%	18.0%	15.0%
White	75.4%	67.0%	59.4%	62.9%
	<u>Officer</u>	<u>Warrant</u>	<u>Enlisted</u>	<u>Total</u>

# **Active-Duty Navy**

	<u>Male</u>	<u>Female</u>	<u>Total</u>
White	62.8%	51.6%	61.2%
Black	17.4%	27.6%	18.9%
Hispanic	8.4%	9.5%	8.6%
Other	11.4%	11.3%	11.3%
TOTAL	314,779	53,438	368,217

### Commissioned Officer - Race/Ethnicity and Gender

Other	6.8%	9.3%	7.2%
Hispanic	5.1%	5.5%	5.2%
Black	6.5%	11.5%	7.2%
White	8 <del>1.6%</del>	73.7%	80.4%
	Male	Female	Total

### Warrant Officer - Race/Ethnicity and Gender

	<u>Male</u>	<u>Female</u>	<u>Total</u>
White	71.3%	61.1%	70.7%
Black	19.1%	32.2%	19.8%
Hispanic	2.2%	1.1%	2.1%
Other	7.4%	5.6%	7.4%
TOTAL	1,527	90	1,617

### **Enlisted - Race/Ethnicity and Gender**

TOTAL	268,575	45,318	313,893
Other	12.2%	11.6%	12.1%
Hispanic	9.0%	10.2%	9.2%
Black	19.2%	30.5%	20.8%
White	59.6%	47.7%	57.9%
	<u>Male</u>	<u>Female</u>	<u>Total</u>

### Education

	GED/HSDG*	Coll./AA	BA/BS	MA/PhD	Other/Unk
Officer	0.4%	9.5%	56.7%	16.2%	17.2%
Warrant	2.4%	69.6%	8.0%	13.6%	6.4%
Enlisted	90.9%	3.8%	2.6%	0.2%	2.5%

<sup>\*</sup>General Equivalency Diploma/ High School Diploma Graduate

### **Married by Gender**

	<u>Male</u>	<u>Female</u>	<u>Total</u>
Officer	69.8%	46.9%	66.3%
Warrant	78.1%	48.9%	76.5%
Enlisted	52.5%	37.7%	50.4%
TOTAL	55.1%	39.1%	52.8%
TOTAL MARRIED	173,460	20,883	194,343

### **Dual Military Marriages** (pct of all marriages)

	<u>Male</u>	<u>Female</u>	<u>Total</u>
Officer	3.5%	33.8%	6.7%
Warrant	2.3%	27.3%	3.2%
Enlisted	5.8%	48.5%	10.4%
TOTAL	5.4%	45.8%	9.7%

### Age Groups

	Officer	Warrant	Enlisted		
17-20	0%	0%	15.7%	Spouses	180,532
21-24	9.2%	0%	30.2%	Children	306,844
25-29	21.3%	0%	21.0%	Other Dependents	2,411
30-39	40.4%	29.3%	25.5%		,
40 & Over	29.1%	70.7%	7.6%	TOTAL	489,787

**Family Members** 

Sailors with Children

### Sole Parents (Single with Children)

Commissioned/ Warrant Enlisted	4.8% 6.0%	Officer Warrant Enlisted	52.0% 82.0% 40.5%
TOTAL	5.8%	TOTAL	42.3%

Average number of children (for Sailors with children): 2