

November 2008

FINANCIAL AUDIT

Bureau of the Public Debt's Fiscal Years 2008 and 2007 Schedules of Federal Debt





Highlights of GAO-09-44, a report to Secretary of the Treasury

Why GAO Did This Study

GAO is required to audit the consolidated financial statements of the U.S. government. Due to the significance of the federal debt held by the public to the governmentwide financial statements, GAO audits the Bureau of the Public Debt's (BPD) Schedules of Federal Debt annually. The audit of these schedules is done to determine whether, in all material respects, (1) the schedules are reliable and (2) BPD management maintained effective internal control relevant to the Schedule of Federal Debt. Further, GAO tests compliance with a significant provision of law related to the Schedule of Federal Debt (statutory debt limit).

Federal debt managed by BPD consists of Treasury securities held by the public and by certain federal government accounts, referred to as intragovernmental debt holdings. The level of debt held by the public primarily reflects how much of the nation's wealth has been absorbed by the federal government to finance prior federal spending in excess of federal revenues. Intragovernmental debt holdings represent balances of Treasury securities held by federal government accounts, primarily federal trust funds such as Social Security, that typically have an obligation to invest their excess annual receipts over disbursements in federal securities.

For a fuller understanding of GAO's opinion on BPD's fiscal years 2008 and 2007 Schedules of Federal Debt, readers should refer to the complete audit report, available by clicking on GAO-09-44, Which includes information on audit objectives, scope and methodology. For more information, contact Gary T. Engel at (202) 512-3406 or engelg@gao.gov.

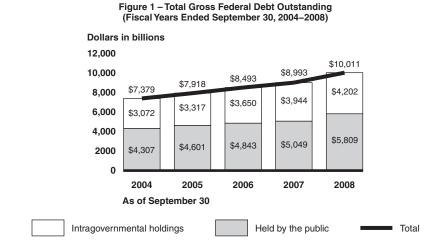
FINANCIAL AUDIT

Bureau of the Public Debt's Fiscal Years 2008 and 2007 Schedules of Federal Debt

What GAO Found

In GAO's opinion, BPD's Schedules of Federal Debt for fiscal years 2008 and 2007 were fairly presented in all material respects, and BPD maintained effective internal control relevant to the Schedule of Federal Debt as of September 30, 2008. GAO found no instances of noncompliance in fiscal year 2008 with the statutory debt limit.

As of September 30, 2008 and 2007, federal debt managed by BPD totaled about \$10,011 billion and \$8,993 billion, respectively. As shown in figure 1 below, total federal debt increased over each of the last 4 fiscal years.



Source: BPD.

During the last 4 fiscal years, managing the federal debt has continued to be a challenge as evidenced by the growth of total federal debt by \$2,632 billion, or 36 percent, from \$7,379 billion as of September 30, 2004, to \$10,011 billion as of September 30, 2008. In fiscal year 2008 alone, total federal debt increased by \$1.018 billion, the single largest annual increase in history. Of this amount, about \$760 billion was from the increase in debt held by the public, which included \$300 billion in cash management bills issued in September 2008 under the Supplementary Financing Program initiated by Treasury. The remaining increase in federal debt of about \$258 billion was from intragovernmental debt holdings. On July 30, 2008, legislation was enacted to raise the statutory debt limit from \$9,815 billion to \$10,615 billion. In addition, in response to the nation's growing financial crisis, on October 3, 2008, the President signed into law legislation authorizing the Secretary of the Treasury to purchase up to \$700 billion in troubled assets from financial institutions. This legislation increased the statutory debt limit by \$700 billion to \$11,315 billion. These increases in the statutory debt limit were the fourth and fifth such occurrences since fiscal year 2004.

Contents

Letter		1
Auditor's Report		6
1	Opinion on Schedules of Federal Debt	7
	Opinion on Internal Control	7
	Compliance with a Selected Provision of Law	7
	Consistency of Other Information	8
	Objectives, Scope, and Methodology	8
	Agency Comments	10
Overview, Schedules,		11
and Notes	Overview on Federal Debt Managed by the Bureau of the Public	11
	Debt Schedules of Federal Debt	11 21
		$\frac{21}{22}$
	Notes to the Schedules of Federal Debt	
Appendixes		
Appendix I:	Comments from the Bureau of the Public Debt	28
Appendix II:	GAO Contact and Staff Acknowledgments	29

Abbreviations

BPD	Bureau of the Public Debt
CBO	Congressional Budget Office
GDP	Gross Domestic Product

OMB Office of Management and Budget

This is a work of the U.S. government and is not subject to copyright protection in the United States. The published product may be reproduced and distributed in its entirety without further permission from GAO. However, because this work may contain copyrighted images or other material, permission from the copyright holder may be necessary if you wish to reproduce this material separately.



United States Government Accountability Office Washington, D.C. 20548

November 7, 2008

The Honorable Henry M. Paulson, Jr. The Secretary of the Treasury Dear Mr. Secretary:

The accompanying auditor's report presents the results of our audits of the Schedules of Federal Debt Managed by the Bureau of the Public Debt for the fiscal years ended September 30, 2008 and 2007. The Schedules of Federal Debt present the beginning balances, increases and decreases, and ending balances for (1) Federal Debt Held by the Public and Intragovernmental Debt Holdings, (2) the related Accrued Interest Payables, and (3) the related Net Unamortized Premiums and Discounts managed by the Bureau of the Public Debt (BPD).¹

The auditor's report contains our (1) opinion on the Schedules of Federal Debt for the fiscal years ended September 30, 2008 and 2007, (2) opinion on the effectiveness of relevant internal control as of September 30, 2008, (3) conclusion on BPD's compliance in fiscal year 2008 with a selected provision of a law we tested, and (4) conclusion on the consistency between information in the Schedules of Federal Debt and the accompanying Overview on Federal Debt Managed by the Bureau of the Public Debt.

As of September 30, 2008 and 2007, federal debt managed by the bureau totaled about \$10,011 billion and \$8,993 billion, respectively, primarily for moneys borrowed to fund the federal government's operations. As shown on the Schedules of Federal Debt, these balances consisted of approximately (1) \$5,809 billion as of September 30, 2008, and \$5,049 billion as of September 30, 2007, of debt held by the public and about (2) \$4,202 billion as of September 30, 2008, and \$3,944 billion as of September 30, 2007, of intragovernmental debt holdings.

The level of debt held by the public primarily reflects how much of the nation's wealth has been absorbed by the federal government to finance prior federal spending in excess of federal revenues. It best represents the cumulative effect of past federal borrowing on today's economy and the federal budget. To finance a cash deficit, the federal government borrows

¹Intragovernmental Debt Holdings represent federal debt issued by Treasury and held by certain federal government accounts, such as the Social Security and Medicare trust funds.

from the public. When a cash surplus occurs, the annual excess funds can then be used to reduce debt held by the public. In other words, annual cash deficits or surpluses generally approximate the annual net change in the amount of federal government borrowing from the public.

Intragovernmental debt holdings represent balances of Treasury securities held by federal government accounts, primarily federal trust funds (e.g., Social Security), that typically have an obligation to invest their excess annual receipts over disbursements in federal securities. Most federal trust funds invest in special U.S. Treasury securities that are guaranteed for principal and interest by the full faith and credit of the U.S. government. The federal government uses the trust funds' invested cash surpluses to assist in funding other federal government operations. The transactions relating to Treasury securities held by the federal government accounts net out on the federal government's consolidated financial statements because, under current U.S. generally accepted accounting principles, they essentially represent loans from one part of the federal government to another. These securities are nonmarketable; however, they represent a priority call on future federal budgetary resources.

While both are important, debt held by the public and intragovernmental debt holdings are very different. Debt held by the public approximates the federal government's competition with other sectors in the credit markets. Federal borrowing absorbs resources available for private investment and may put upward pressure on interest rates. In addition, interest on debt held by the public is paid in cash and represents a burden on current taxpayers. It reflects the amount the federal government pays to its outside creditors. In contrast, intragovernmental debt holdings perform an accounting function but typically do not require cash payments from the current budget or represent a burden on the current economy. In addition, from the perspective of the budget as a whole, interest payments to federal government accounts by Treasury are entirely offset by the income received by such accounts. This intragovernmental debt and related interest represent a claim on future resources and hence a burden on future taxpayers and the future economy. Specifically, when trust funds redeem Treasury securities to obtain cash to fund expenditures, Treasury usually borrows from the public to finance these redemptions. Such borrowings result in competition for funds with the private sector and thus an effect on the economy.

We have audited the Schedule of Federal Debt since fiscal year 1997. Over this period, total federal debt has increased by 92 percent. During the last 4

fiscal years, managing the federal debt has continued to be a challenge as evidenced by the growth of total federal debt by \$2,632 billion, or 36 percent, from \$7,379 billion as of September 30, 2004, to \$10,011 billion as of September 30, 2008. In fiscal year 2008, total federal debt increased by \$1,018 billion, the single largest annual increase in history. Of this amount, about \$760 billion was from the increase in debt held by the public and about \$258 billion was from intragovernmental debt holdings. Two primary factors contributed to the increase in debt held by the public. First, there was a return to large reported deficits, which totaled \$455 billion in fiscal year 2008 compared to \$162 billion in fiscal year 2007. Second, at the request of the Federal Reserve, Treasury initiated the Supplementary Financing Program. As part of this program, Treasury issued cash management bills to provide cash for Federal Reserve initiatives. As of September 30, 2008, there were \$300 billion of these cash management bills outstanding.² In addition, during fiscal year 2008, Treasury experienced a reduction in the holdings of Treasury securities by state and local governments, the Federal Deposit Insurance Corporation, and the Federal Reserve. Much of this reduction can be attributed to the nation's growing financial crisis. As a result, Treasury had to rely more on domestic and foreign investors for purchasing Treasury securities. Treasury met its borrowing objectives in part by reintroducing the 52-week bill, which will be offered each month, and increasing the amounts offered at public debt auctions.

Further increases in debt held by the public are expected. On July 30, 2008, legislation was enacted to raise the statutory debt limit from \$9,815 billion to \$10,615 billion. In addition, in response to the nation's growing financial crisis, on October 3, 2008, the President signed into law legislation authorizing the Secretary of the Treasury to purchase up to \$700 billion in troubled assets from financial institutions. This legislation increased the statutory debt limit by \$700 billion to \$11,315 billion. These increases in the statutory debt limit were the fourth and fifth such occurrences since fiscal year 2004.

The slowdown in the economy and efforts to revive it reversed the recent trend of declining annual budget deficits. The reported fiscal year 2008

²Cash management bills are short-term securities that are issued on variable terms, often maturing within a few days of issuance. These securities do not have a regular issuance schedule, but instead are issued to meet any short-term cash needs as determined by Treasury.

budget deficit was \$455 billion compared to the fiscal year 2007 deficit of \$162 billion. Official estimates for fiscal year 2009 show the annual deficit approaching \$500 billion. Correspondingly, debt held by the public grew to 40.8 percent of GDP at the end of fiscal year 2008, after hitting a 4-year low of 36.8 percent in fiscal year 2007. However, the real challenge is not this year's deficit or even next year's; it is how to change the nation's long-term fiscal path over the coming decades.

The beginning stages of the longer-term fiscal challenge are not in the distant future. The first of the baby boomers began collecting Social Security retirement benefits this year and will become eligible for Medicare in about 2 years. The budget and economic implications of the baby boom generation's retirement have already become a factor in the Congressional Budget Office's (CBO) 10-year budget projections and will only intensify as the baby boomers age. GAO and CBO's long-range fiscal policy simulations show that the federal government's current fiscal condition over the coming decades is on an unsustainable long-term fiscal path absent significant changes in policy.³ Currently, policymakers are understandably focused on dealing with stabilizing financial markets and stimulating the economy. Once these issues are addressed, the nation's new and returning leaders will need to turn their attention to the long-term challenges that lie ahead.

A continuing trend that we also have noted is the significant increase in reported foreign ownership of Treasury securities. Treasury securities held by foreign and international investors increased in fiscal year 2008, continuing a trend dating back to 2001. According to amounts reported in the September 2008 *Treasury Bulletin*, Treasury estimates that the amount of Treasury securities held by foreign and international investors has increased by \$1,647 billion—from \$1,001 billion as of June 30, 2001, to \$2,648 billion as of June 30, 2008. As of June 30, 2008, this represents an estimated 50 percent of debt held by the public, up from about 31 percent as of June 30, 2001. The United States benefits from foreign purchases of Treasury securities because foreign and international investors fill part of the U.S. government's borrowing needs. However, to service this foreign-held debt, the U.S. government must send interest payments abroad.

³See GAO, Our Nation's Fiscal Outlook: The Federal Government's Long-Term Budget Imbalance, http://www.gao.gov/special.pubs/longterm.

We are sending copies of this report to the Chairman and Ranking Minority Members of the Senate Committee on Appropriations; the Senate Committee on Homeland Security and Governmental Affairs; the Subcommittee on Federal Financial Management, Government Information, Federal Services, and International Security, Senate Committee on Homeland Security and Governmental Affairs; the Subcommittee on Financial Services and General Government, Senate Committee on Appropriations; the House Committee on Oversight and Government Reform; the House Committee on Appropriations; the Subcommittee on Government Management, Organization, and Procurement, House Committee on Oversight and Government Reform; and the Subcommittee on Financial Services and General Government, House Committee on Appropriations. We are also sending copies of this report to the Commissioner of the Bureau of the Public Debt, the Inspector General of the Department of the Treasury, the Director of the Office of Management and Budget, and other agency officials. In addition, the report will be available at no charge on the GAO Web site at http://www.gao.gov.

If I can be of further assistance, please contact me at (202) 512-3406 or <u>engelg@gao.gov</u>. Staff acknowledgments are provided in appendix II.

Sincerely yours,

Shary T. Engel

Gary T. Engel Director Financial Management and Assurance



United States Government Accountability Office Washington, D.C. 20548

To the Commissioner of the Bureau of the Public Debt

In connection with fulfilling our requirement to audit the financial statements of the U.S. government,¹ we have audited the Schedules of Federal Debt Managed by the Bureau of the Public Debt (BPD) because of the significance of the federal debt to the federal government's financial statements.

This auditor's report presents the results of our audits of the Schedules of Federal Debt Managed by BPD for the fiscal years ended September 30, 2008 and 2007. The Schedules of Federal Debt present the beginning balances, increases and decreases, and ending balances for (1) Federal Debt Held by the Public and Intragovernmental Debt Holdings, (2) the related Accrued Interest Payables, and (3) the related Net Unamortized Premiums and Discounts managed by BPD.²

In our audits of the Schedules of Federal Debt Managed by BPD for the fiscal years ended September 30, 2008 and 2007, we found

- the Schedules of Federal Debt are presented fairly, in all material respects, in conformity with U.S. generally accepted accounting principles;
- BPD had effective internal control over financial reporting and compliance with laws and regulations relevant to the Schedule of Federal Debt as of September 30, 2008; and
- no reportable noncompliance in fiscal year 2008 with a selected provision of law we tested.

The following sections discuss, in more detail, (1) these conclusions; (2) our conclusion on the Overview on Federal Debt Managed by the Bureau of the Public Debt; (3) our audit objectives, scope, and methodology; and (4) agency comments.

¹31 U.S.C. § 331(e).

²Intragovernmental debt holdings represent federal debt issued by Treasury and held by certain federal government accounts, such as the Social Security and Medicare trust funds.

Opinion on Schedules of Federal Debt	The Schedules of Federal Debt including the accompanying notes present fairly, in all material respects, in conformity with U.S. generally accepted accounting principles, the balances as of September 30, 2008, 2007, and 2006 for Federal Debt Managed by BPD; the related Accrued Interest Payables and Net Unamortized Premiums and Discounts; and the related increases and decreases for the fiscal years ended September 30, 2008 and 2007.
Opinion on Internal Control	 BPD maintained, in all material respects, effective internal control relevant to the Schedule of Federal Debt related to financial reporting and compliance with applicable laws and regulations as of September 30, 2008, that provided reasonable assurance that misstatements, losses, or noncompliance material in relation to the Schedule of Federal Debt would be prevented or detected on a timely basis. Our opinion is based on criteria established under 31 U.S.C. § 3512 (c), (d), the Federal Managers' Financial Integrity Act, and the Office of Management and Budget (OMB) Circular A-123, <i>Management's Responsibility for Internal Control</i>. We found matters involving information security controls that we do not consider to be significant deficiencies.³ We will communicate these matters to BPD's management, along with our recommendations for improvement, in a separate letter to be issued at a later date.
Compliance with a Selected Provision of Law	Our tests of BPD's compliance with the statutory debt limit for fiscal year 2008 disclosed no instances of noncompliance that would be reportable under U.S. generally accepted government auditing standards or applicable OMB audit guidance. However, the objective of our audit of the Schedule of Federal Debt for the fiscal year ended September 30, 2008, was not to provide an opinion on overall compliance with laws and regulations. Accordingly, we do not express such an opinion.

Consistency of Other Information	BPD's Overview on Federal Debt Managed by the Bureau of the Public Debt contains information, some of which is not directly related to the Schedules of Federal Debt. We do not express an opinion on this information. However, we compared this information for consistency with the schedules and discussed the methods of measurement and presentation with BPD officials. On the basis of this limited work, we found no material inconsistencies with the schedules or U.S. generally accepted accounting principles.
Objectives, Scope, and Methodology	BPD management is responsible for (1) preparing the Schedules of Federal Debt in conformity with U.S. generally accepted accounting principles; (2) establishing, maintaining, and assessing internal control to provide reasonable assurance that the broad control objectives of the Federal Managers' Financial Integrity Act are met; and (3) complying with applicable laws and regulations.
	We are responsible for obtaining reasonable assurance about whether (1) the Schedules of Federal Debt are presented fairly, in all material respects, in conformity with U.S. generally accepted accounting principles and (2) BPD management maintained effective relevant internal control as of September 30, 2008, the objectives of which are as follows:
	• Financial reporting: Transactions are properly recorded, processed, and summarized to permit the preparation of the Schedule of Federal Debt for the fiscal year ended September 30, 2008, in conformity with U.S. generally accepted accounting principles.
	• Compliance with laws and regulations: Transactions related to the Schedule of Federal Debt for the fiscal year ended September 30, 2008, are executed in accordance with laws governing the use of budget authority and with other laws and regulations that could have a direct and material effect on the Schedule of Federal Debt.
	We are also responsible for (1) testing compliance with selected provisions of laws and regulations that have a direct and material effect on the Schedule of Federal Debt and (2) performing limited procedures with respect to certain other information appearing with the Schedules of Federal Debt.

In order to fulfill these responsibilities, we

- examined, on a test basis, evidence supporting the amounts and disclosures in the Schedules of Federal Debt;
- assessed the accounting principles used and any significant estimates made by management;
- evaluated the overall presentation of the Schedules of Federal Debt;
- obtained an understanding of the entity and its operations, including its internal control relevant to the Schedule of Federal Debt as of September 30, 2008, related to financial reporting and compliance with laws and regulations (including execution of transactions in accordance with budget authority);
- tested relevant internal controls over financial reporting and compliance, and evaluated the design and operating effectiveness of internal control relevant to the Schedule of Federal Debt as of September 30, 2008;
- considered the design of the process for evaluating and reporting on internal control and financial management systems under the Federal Managers' Financial Integrity Act; and
- tested compliance in fiscal year 2008 with the statutory debt limit (31 U.S.C. § 3101(b) (Supp IV 2005), as amended by Pub. L. No. 109-182, 120 Stat. 289 (2006), Pub. L. No. 110-91, 121 Stat. 988 (2007), and Pub. L. No. 110-289, Div. C, Title III, § 3083, 122 Stat. 2908 (2008)).

We did not evaluate all internal controls relevant to operating objectives as broadly defined by the Federal Managers' Financial Integrity Act, such as those controls relevant to preparing statistical reports and ensuring efficient operations. We limited our internal control testing to controls over financial reporting and compliance. Because of inherent limitations in internal control, misstatements due to error or fraud, losses, or noncompliance may nevertheless occur and not be detected. We also caution that projecting our evaluation to future periods is subject to the risk that controls may become inadequate because of changes in conditions or that the degree of compliance with controls may deteriorate. We did not test compliance with all laws and regulations applicable to BPD. We limited our tests of compliance to a selected provision of law that has a direct and material effect on the Schedule of Federal Debt for the fiscal year ended September 30, 2008. We caution that noncompliance may occur and not be detected by these tests and that such testing may not be sufficient for other purposes.

We performed our audit in accordance with U.S. generally accepted government auditing standards and applicable OMB audit guidance.

Agency Comments

In commenting on a draft of this report, BPD concurred with the conclusions in our report. The comments are reprinted in appendix 1.

Phany T. Engel

Gary T. Engel Director Financial Management and Assurance

November 3, 2008

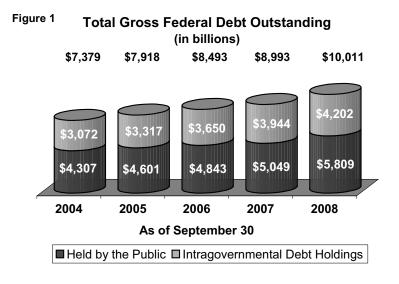
Overview, Schedules, and Notes

Overview on Federal Debt Managed by the Bureau of the Public Debt

Overview on Federal Debt Managed by the Bureau of the Public Debt

Gross Federal Debt Outstanding¹

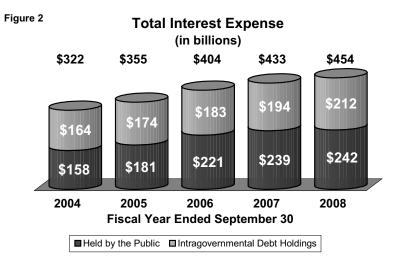
Federal debt managed by the Bureau of the Public Debt (BPD) comprises debt held by the public and debt held by certain federal government accounts (under Title 31 U.S.C. § 3101), the latter of which is referred to as intragovernmental debt holdings. As of September 30, 2008 and 2007, outstanding gross federal debt managed by the bureau totaled \$10,011 and \$8,993 billion, respectively. The increase in gross federal debt of \$1,018 billion during fiscal year 2008 was due to an increase in gross intragovernmental debt holdings of \$258 billion and an increase in gross debt held by the public of \$760 billion. As Figure 1 illustrates, both intragovernmental debt holdings and debt held by the public have steadily increased since fiscal year 2004. The primary reason for the increases in intragovernmental debt holdings is the surpluses in the Federal Old-Age and Survivors Insurance Trust Fund, Civil Service Retirement and Disability Fund, Federal Supplementary Medical Insurance Trust Fund, Military Retirement Fund, and DOD Medicare-Eligible Retiree Health Care Fund. The increases in debt held by the public are due primarily to total federal spending exceeding total federal revenues. As of September 30, 2008, gross debt held by the public totaled \$5,809 billion and gross intragovernmental debt holdings totaled \$4,202 billion.



¹ Federal debt outstanding reported here differs from the amount reported in the Financial Report of the United States Government because of the securities not maintained or reported by the bureau and which are issued by the Federal Financing Bank and other specific securities issued outside of the authority of Title 31 U.S.C. § 3101.

Interest Expense

Interest expense incurred during fiscal year 2008 consists of (1) interest accrued and paid on debt held by the public or credited to accounts holding intragovernmental debt during the fiscal year, (2) interest accrued during the fiscal year, but not yet paid on debt held by the public or credited to accounts holding intragovernmental debt, and (3) net amortization of premiums and discounts. The primary components of interest expense are interest paid on the debt held by the public and interest credited to federal government trust funds and other federal government accounts that hold Treasury securities. The interest paid on the debt held by the public affects the current spending of the federal government and represents the burden in servicing its debt (i.e., payments to outside creditors). Interest credited to federal government trust funds and other federal government accounts, on the other hand, does not result in an immediate outlay of the Federal Government because one part of the government pays the interest and another part receives it. However, this interest represents a claim on future budgetary resources and hence an obligation on future taxpayers. This interest, when reinvested by the trust funds and other federal government accounts, is included in the programs' excess funds not currently needed in operations, which are invested in federal securities. During fiscal year 2008, interest expense incurred totaled \$454 billion, interest expense on debt held by the public was \$242 billion, and \$212 billion was interest incurred for intragovernmental debt holdings. As Figure 2 illustrates, total interest expense has increased from fiscal years 2004 through 2008. Average interest rates on principal balances outstanding as of September 30, 2008 and 2007, are disclosed in the Notes to the Schedules of Federal Debt.



Debt Held by the Public

Debt held by the public primarily reflects how much of the nation's wealth has been absorbed by the Federal Government to finance prior federal spending in excess of total federal revenues. As of September 30, 2008 and 2007, gross debt held by the public totaled \$5,809 billion and \$5,049 billion, respectively (see Figure 1), an increase of \$760 billion. The borrowings and repayments of debt held by the public increased from fiscal year 2007 to 2008 due to an increase in short-term debt issuances by Treasury.

As of September 30, 2008, \$5,210 billion, or 90 percent, of the securities that constitute debt held by the public were marketable, meaning that once the Federal Government issues them, they can be resold by whoever owns them. Marketable debt is made up of Treasury bills, Treasury notes, Treasury bonds, and Treasury Inflation-Protected Securities (TIPS) with maturity dates ranging from less than 1 year out to 30 years. Of the marketable securities currently held by the public as of September 30, 2008, \$3,429 billion, or 66 percent, will mature within the next 4 years (see Figure 3). As of September 30, 2008 and 2007, notes and TIPS held by the public maturing within the next 10 years totaled \$3,004 billion and \$2,767 billion, respectively, an increase of \$237 billion.

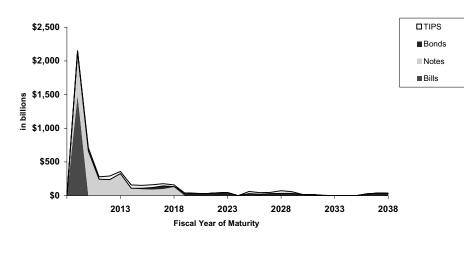


Figure 3 Maturity Dates² of Marketable Debt Held by the Public as of September 30, 2008

² Callable securities mature between fiscal years 2014 and 2015, and are reported by their call date.

Debt Held by the Public, cont.

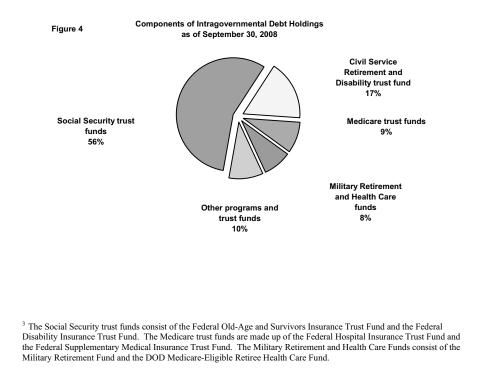
The Federal Government also issues to the public nonmarketable securities, which cannot be resold, and have maturity dates from on demand to more than 10 years. As of September 30, 2008, nonmarketable securities totaled \$599 billion, or 10 percent of debt held by the public. As of that date, nonmarketable securities primarily consisted of savings securities totaling \$194 billion, special securities for state and local governments totaling \$260 billion, and Government Account Series securities totaling \$107 billion.

The Federal Reserve Banks (FRBs) act as fiscal agents for Treasury, as permitted by the Federal Reserve Act. As fiscal agents for Treasury, the FRBs play a significant role in the processing of marketable book-entry securities and paper U.S. savings bonds. For marketable book-entry securities, selected FRBs receive bids; issue book-entry securities to awarded bidders and collect payment on behalf of Treasury; and make interest and redemption payments from Treasury's account to the accounts of security holders. For paper U.S. savings bonds, selected FRBs sell, print, and deliver savings bonds; redeem savings bonds; and handle the related transfers of cash.

Intragovernmental Debt Holdings

Intragovernmental debt holdings represent balances of Treasury securities held by over 230 individual federal government accounts with either the authority or the requirement to invest excess receipts in special U.S. Treasury securities that are guaranteed for principal and interest by the full faith and credit of the U.S. Government. Intragovernmental debt holdings primarily consist of balances in the Social Security, Medicare, Military Retirement and Health Care, and Civil Service Retirement and Disability trust funds.³ As of September 30, 2008, such funds accounted for \$3,788 billion, or 90 percent, of the \$4,202 billion intragovernmental debt holdings balances (see Figure 4). As of September 30, 2008 and 2007, gross intragovernmental debt holdings totaled \$4,202 billion and \$3,944 billion, respectively (see Figure 1), an increase of \$258 billion.

The majority of intragovernmental debt holdings are Government Account Series (GAS) securities. GAS securities consist of par value securities and market-based securities, with terms ranging from on demand out to 30 years. Par value securities are issued and redeemed at par (100 percent of the face value), regardless of current market conditions. Market-based securities, however, can be issued at a premium or discount and are redeemed at par value on the maturity date or at market value if redeemed before the maturity date.



Significant Events in Fiscal Year 2008

Statutory Debt Ceiling Raised

On July 30, 2008, the Housing and Economic Recovery Act of 2008 was signed into law becoming Public Law No: 110-289. This legislation strengthens and modernizes the regulation of the housing government-sponsored enterprises – Fannie Mae and Freddie Mac, and the Federal Home Loan Banks. Section 3083 of this law increased the statutory debt limit from \$9,815 billion to \$10,615 billion.

Significant Actions Related to the Issuance of Marketable Securities

Over the course of the fiscal year, changes in economic conditions, financial markets, and fiscal policy as well as a reduction in nonmarketable debt issuances have caused an increase in Treasury's marketable borrowing needs. Financial market strains have impacted the real economy, and the nation has experienced lower economic growth, lower receipts, and increased outlays. Treasury has responded to the increase in marketable borrowing requirements by increasing (1) issuance sizes of regular bills, (2) the frequency, terms, and issuance sizes of cash management bills, and (3) the issuance sizes of nominal coupon security offerings.

The amount of the Federal Reserve's System Open Market Account (SOMA) holdings has decreased significantly, which has led to more issuances to domestic and foreign investors. Specifically, total SOMA holdings were \$780 billion on September 30, 2007 compared to \$477 billion as of September 30, 2008.

On September 18, 2008, the Bureau of the Public Debt began issuing specific cash management bills to fund the Supplementary Financing Program (SFP). The SFP is a temporary program announced by Treasury and the Federal Reserve on September 17, 2008, to provide emergency cash for Federal Reserve initiatives aimed at addressing the ongoing crisis in financial markets. As of September 30, 2008, there were a total of eight of these cash management bills outstanding that totaled \$300 billion.

New Treasury Automated Auction Processing System

In April 2008, the Office of Financing successfully implemented the New Treasury Automated Auction Processing System (NTAAPS). The new system brings a significant number of improvements in auction processes, security features, and consolidated back-end processing. On April 3, 2008 the 13- and 26-week bills were the first securities announced in the new system. The auctions followed on April 7, 2008, with the results released to the public within the expected window of two minutes plus or minus 30 seconds after the auction close time.

Significant Events in Fiscal Year 2008, cont.

Minimum Auction Purchase Denomination

In connection with the implementation of NTAAPS, the minimum purchase amount and increment value for Treasury marketable securities was lowered from \$1,000 to \$100. The change was expected to broaden distribution, improve individual investor access to Treasury marketable securities, and lower issuance costs to Treasury. An amendment to the Uniform Offering Circular was also published in the Federal Register to lower the minimum and multiple par amounts of Treasury marketable bills, notes, bonds and TIPS that may be stripped from \$1,000 to \$100. The new minimum and multiples for stripping also applies to outstanding Treasury marketable securities.

Reintroduction of 52-week bills

Treasury's ongoing assessment of its debt management strategies resulted in the reintroduction of the 52-week bill. The last issue date for 52-week bills was March 1, 2001. The 52-week bills were reintroduced with the initial announcement on Thursday, May 29, 2008 and initial auction of June 3, 2008. Treasury will auction this security once every four weeks, concurrently with the 4-week bill.

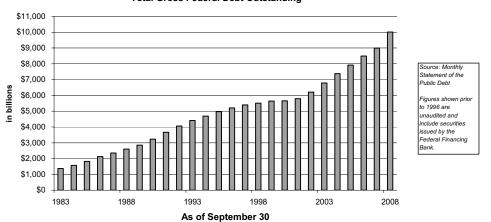
Savings Bond Purchase Limit

On December 3, 2007, the Federal Register published regulations for the change in the annual savings bonds purchase limit from \$30,000 to \$5,000 per Social Security Number. The limit applies separately to Series EE and Series I savings bonds, and separately to bonds issued in paper or electronic form. Notice of the change was sent to financial institutions the week of December 10, 2007.

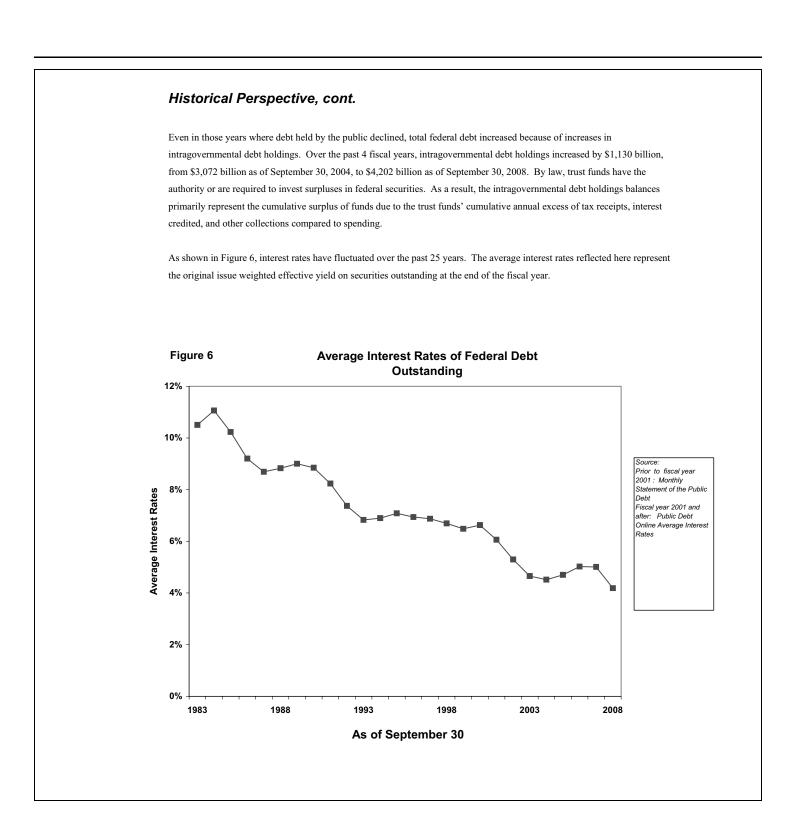
Historical Perspective

Federal debt outstanding is one of the largest legally binding obligations of the Federal Government. Nearly all the federal debt has been issued by the Treasury with a small portion being issued by other federal government agencies. Treasury issues debt securities for two principal reasons, (1) to borrow needed funds to finance the current operations of the Federal Government and (2) to provide an investment and accounting mechanism for certain federal government accounts' excess receipts, primarily trust funds. Total gross federal debt outstanding has dramatically increased over the past 25 years from \$1,377 billion as of September 30, 1983, to \$10,011 billion as of September 30, 2008 (see Figure 5). Large budget deficits emerged during the 1980's due to tax policy decisions and increased outlays for defense and domestic programs. Through fiscal year 1997, annual federal deficits continued to be large and debt continued to grow at a rapid pace. As a result, total federal debt increased nearly four fold between 1983 and 1997.

By fiscal year 1998, federal debt held by the public was beginning to decline. In fiscal years 1998 through 2001, the amount of debt held by the public fell by \$476 billion, from \$3,815 billion to \$3,339 billion. However, higher federal outlays, tax policy decisions, and recent actions to stabilize the financial markets have resulted in an increase in debt held by the public from \$3,339 billion in 2001 to \$5,809 billion in 2008.









Schedules of Federal Debt

			Federal	Debt		
	Н	leld by the F	Public	Intragover	mmental D	ebt Holdings
	Principal (Note 2)	Accrued Interest Payable	Net Unamortized Premiums/ (Discounts)	Principal (Note 3)	Accrued Interest Payable	Net Unamortized Premiums/ (Discounts)
Balance as of September 30, 2006	\$4,843,121	\$41,119	(\$40,165)	\$3,649,853	\$45,726	(\$1,159
Increases Borrowings from the Public Net Increase in Intragovernmental Debt	4,596,053		(48,776)	204.405		6.00
Holdings Accrued Interest (Note 4)		189,396		294,495	195,445	6,005
Total Increases	4,596,053	189,396	(48,776)	294,495	195,445	6,005
Decreases Repayments of Debt Held by the Public Interest Paid Net Amortization (Note 4)	4,389,869	186,129	(49,500)		192,560	1,116
Total Decreases	4,389,869	186,129	(49,500)	0	192,560	1,110
Balance as of September 30, 2007	5,049,305	44,386	(39,441)	3,944,348	48,611	3,73
Increases Borrowings from the Public Net Increase in Intragovernmental Debt Holdings	5,645,014		(29,192)	257,656		30,342
Accrued Interest (Note 4)		209,068		,	213,943	
Total Increases	5,645,014	209,068	(29,192)	257,656	213,943	30,342
Decreases Repayments of Debt Held by the Public Interest Paid Net Amortization (Note 4)	4,885,627	213,327	(32,509)		212,161	1,50:
Total Decreases	4,885,627	213,327	(32,509)	0	212,161	1,505

The accompanying notes are an integral part of these schedules.

Notes to the Schedules of Federal Debt

Notes to the Schedules of Federal Debt Managed by the Bureau of the Public Debt For the Fiscal Years Ended September 30, 2008 and 2007

(Dollars in Millions)

Note 1. Significant Accounting Policies

Basis of Presentation

The Schedules of Federal Debt Managed by the Bureau of the Public Debt (BPD) have been prepared to report fiscal year 2008 and fiscal year 2007 balances and activity relating to monies borrowed from the public and certain federal government accounts under Title 31 U.S.C. § 3101 to fund the U.S. government's operations. Permanent, indefinite appropriations are available for the payment of interest on the federal debt and the redemption of Treasury securities.

Reporting Entity

The Constitution empowers the Congress to borrow money on the credit of the United States. The Congress has authorized the Secretary of the Treasury to borrow monies to operate the federal government within a statutory debt limit. Title 31 U.S.C. authorizes Treasury to prescribe the debt instruments and otherwise limit and restrict the amount and composition of the debt. BPD, an organizational entity within the Fiscal Service of the Department of the Treasury, is responsible for issuing Treasury securities in accordance with such authority and to account for the resulting debt. In addition, BPD has been given the responsibility to issue Treasury securities to trust funds for trust fund receipts not needed for current benefits and expenses. BPD issues and redeems Treasury securities for the trust funds based on data provided by program agencies and other Treasury entities. BPD also issues other specific securities outside of the authority of Title 31 U.S.C. §3101, such as HOPE Bonds. These securities are not reported on the Schedules of Federal Debt Managed by the Bureau of the Public Debt

Basis of Accounting

The schedules were prepared in conformity with U.S. generally accepted accounting principles and from BPD's automated accounting system, Public Debt Accounting and Reporting System. Interest costs are recorded as expenses when incurred, instead of when paid. Certain Treasury securities are issued at a discount or premium. These discounts and premiums are amortized over the term of the security using an interest method for all long term securities and the straight line method for short term securities. The Department of the Treasury also issues Treasury Inflation-Protected Securities (TIPS). The principal for TIPS is adjusted daily over the life of the security based on the Consumer Price Index for all Urban Consumers.

Notes to the Schedules of Federal Debt Managed by the Bureau of the Public Debt
For the Fiscal Years Ended September 30, 2008 and 2007

(Dollars in Millions)

Note 2. Federal Debt Held by the Public

As of September 30, 2008 and 2007, Federal Debt Held by the Public consisted of the following:

	2008		20	07
-	A	verage Interest		Average Interest
	Amount	Rates	Amount	Rates
Marketable:				
Treasury Bills	\$1,484,332	1.6%	\$954,607	4.6%
Treasury Notes	2,623,364	4.1%	2,456,100	4.4%
Treasury Bonds	578,504	7.1%	560,922	7.4%
TIPS	523,951	2.0%	456,776	2.3%
Total Marketable	\$5,210,151	-	\$4,428,405	
Nonmarketable	\$598,541	4.1%	\$620,900	4.9%
Total Federal Debt Held by the Public	\$5,808,692		\$5,049,305	
=======================================	<i></i>	_	÷:,019,000	•

Treasury issues marketable bills at a discount and pays the par amount of the security upon maturity. The average interest rate on Treasury bills represents the original issue effective yield on securities outstanding as of September 30, 2008 and 2007, respectively. Treasury bills are issued with a term of one year or less.

Treasury issues marketable notes and bonds as long-term securities that pay semi-annual interest based on the securities' stated interest rate. These securities are issued at either par value or at an amount that reflects a discount or a premium. The average interest rate on marketable notes and bonds represents the stated interest rate adjusted by any discount or premium on securities outstanding as of September 30, 2008 and 2007. Treasury notes are issued with a term of 2 - 10 years and Treasury bonds are issued with a term of more than 10 years.

Treasury also issues TIPS that have interest and redemption payments, which are tied to the Consumer Price Index, a widely used measure of inflation. TIPS are issued with a term of 5 years or more. At maturity, TIPS are redeemed at the inflation-adjusted principal amount, or the original par value, whichever is greater. TIPS pay a semi-annual fixed rate of interest applied to the inflation-adjusted principal. The TIPS Federal Debt Held by the Public inflation-adjusted principal balance includes inflation of \$72,930 million and \$50,517 million as of September 30, 2008 and 2007, respectively.

Federal Debt Held by the Public includes federal debt held outside of the U. S. government by individuals, corporations, Federal Reserve Banks (FRB), state and local governments, and foreign governments and central banks. As of September 30, 2008, the FRB owned \$221 billion, net of \$256 billion in securities lent to dealers, for total holdings of \$477 billion. As of September 30, 2007, the FRB owned \$775 billion, net of \$5 billion in securities lent to dealers, for total holdings of \$780 billion. These securities are held in the FRB System Open Market Account (SOMA) for the purpose of conducting monetary policy.

	y the Bureau of the Public Deb	I Contraction of the second seco
For the Fiscal Years Ended September 30, 2008 and	d 2007	
(Dollars in Millions)		
Note 2. Federal Debt Held by the Public (continu	ed)	
Treasury issues nonmarketable securities at either pa The average interest rate on the nonmarketable secur securities outstanding as of September 30, 2008 and demand to more than 10 years.	ities represents the original issu	e weighted effective yield
As of September 30, 2008 and 2007, nonmarketable		0
-	2008	2007
Domestic Series	\$29,995	\$29,995
Foreign Series	2,986	2,986
R.E.A. Series	1	1
State and Local Government Series	260,238	296,513
United States Savings Securities	194,253	197,171
Government Account Series	107,498	88,153
Other	3,570	6,081
Total Nonmarketable	\$598,541	\$620,900
Government Account Series Other	107,498 3,570 \$598,541 mmarketable securities issued to ities issued to certain federal go int Securities Investment Fund (and retirees who have individua curities are considered part of th The GAS securities held by the sue. The net increase in amount e respective Borrowings from the unday. As a result, \$26,591 millance of the total Federal Debt F	88,153 6,081 \$620,900 federal government accord vernment accounts. One G-Fund) of the federal accounts own the GAS e Federal Debt Held by the G-Fund consist of over is borrowed from the fun he Public amounts report lion of marketable Treas feld by the Public as of

Notes to the Schedules of Federal Debt Managed by the Bureau of the	he Public Debt	
For the Fiscal Years Ended September 30, 2008 and 2007		
(Dollars in Millions)		
Note 3. Intragovernmental Debt Holdings		
As of September 30, 2008 and 2007, Intragovernmental Debt Holding	s are owed to the foll	owing:
	2008	2007
SSA: Federal Old-Age and Survivors Insurance Trust Fund	\$2,150,651	\$1,968,262
OPM: Civil Service Retirement and Disability Fund	714,850	687,665
HHS: Federal Hospital Insurance Trust Fund	318,741	319,377
SSA: Federal Disability Insurance Trust Fund	216,487	213,830
DOD: Military Retirement Fund	215,949	190,232
DOD: DOD Medicare-Eligible Retiree Health Care Fund	112,726	92,191
DOL: Unemployment Trust Fund	72,432	74.923
HHS: Federal Supplementary Medical Insurance Trust Fund	59,090	39,248
DOE: Nuclear Waste Disposal Fund	42,570	39.435
OPM: Employees Life Insurance Fund	34,397	32,965
OPM: Postal Service Retiree Health Benefits Fund	32,294	25,491
FDIC: The Deposit Insurance Fund	29,937	47,515
DOL: Pension Benefit Guaranty Corporation	22,367 *	35,775
HUD: FHA – Liquidating Account	19,085	22,405
Treasury: Exchange Stabilization Fund	16,847	16,436
OPM: Employees Health Benefits Fund	15,563	15,890
	<i>,</i>	,
	14,855	14,378
DOT: Highway Trust Fund	12,811	12,205
Other Programs and Funds	100,352	96,125
Total Intragovernmental Debt Holdings	\$4,202,004	\$3,944,348
 * This amount includes \$5,580 million of marketable Treasury securities. Social Security Administration (SSA); Office of Personnel Manageme Services (HHS); Department of Defense (DOD); Department of Labor Federal Deposit Insurance Corporation (FDIC); Department of Housir Department of the Treasury (Treasury); Department of State (DOS); D 	ent (OPM); Department (DOL); Department ng and Urban Develop	nt of Health and Human of Energy (DOE); oment (HUD);

	of the Public Debt	
For the Fiscal Years Ended September 30, 2008 and 2007		
(Dollars in Millions)		
Note 3. Intragovernmental Debt Holdings (continued)		
Intragovernmental Debt Holdings primarily consist of GAS securit value or at an amount that reflects a discount or a premium. The av 2007 were 4.8 and 5.1 percent, respectively. The average interest r effective yield on securities outstanding as of September 30, 2008 a of on demand to 30 years. GAS securities include TIPS, which are balance using the Consumer Price Index. As of September 30, 200 balance included inflation of \$54,776 million and \$28,643 million,	verage interest rates rate represents the o and 2007. GAS sec reported at an infla 8 and 2007, the inf	for fiscal years 20 riginal issue weig urities are issued tion-adjusted prin
Fiscal year-ended September 30, 2007 occurred on a Sunday. As a Federal Agencies matured but not repaid were included in the balar September 30, 2007. Settlement of these debt repayments occurred	nce of the Intragove	rnmental Debt Ho
Note 4. Interest Expense		
Interest expense on Federal Debt Managed by BPD for fiscal years following:		
Federal Debt Held by the Public	2008	<u>2007</u>
Accrued Interest Net Amortization of Premiums and Discounts	\$209,068 32,509	\$189,396 49,500
Total Interest Expense on Federal Debt Held by the Public	241,577	238,896
Intragovernmental Debt Holdings Accrued Interest Net Amortization of Premiums and Discounts	213,943 (1,505)	195,445
—		(1,116)
	212,438	194,329
Total Interest Expense on Intragovernmental Debt Holdings		

As of As of September 30, 2008 September 30, 2007 propriated Funds Obligated \$168 \$156 e Fund Balance with Treasury, a non-entity, intragovernmental account, is not included on the Schedules of leral Debt and is presented for informational purposes.	Notes to the Schedules of Federal Debt		blic Debt
As of As of September 30, 2008 September 30, 2007 propriated Funds Obligated \$168 \$156 e Fund Balance with Treasury, a non-entity, intragovernmental account, is not included on the Schedules of leral Debt and is presented for informational purposes. state 6. Subsequent Event		30, 2008 and 2007	
September 30, 2008 September 30, 2007 propriated Funds Obligated \$168 \$156 Prund Balance with Treasury, a non-entity, intragovernmental account, is not included on the Schedules of leral Debt and is presented for informational purposes. Image: Comparison of the Schedules of level te 6. Subsequent Event Image: Comparison of the Schedules of level Image: Comparison of the Schedules of level order to address funding needs posed by the Emergency Economic Stabilization Act of 2008 enacted into law on lober 3, 2008, issuances of marketable securities will continue to increase. This act increased the statutory debt	Note 5. Fund Balance With Treasury		
propriated Funds Obligated \$168 \$156 e Fund Balance with Treasury, a non-entity, intragovernmental account, is not included on the Schedules of leral Debt and is presented for informational purposes. te 6. Subsequent Event order to address funding needs posed by the Emergency Economic Stabilization Act of 2008 enacted into law on tober 3, 2008, issuances of marketable securities will continue to increase. This act increased the statutory debt			
 e Fund Balance with Treasury, a non-entity, intragovernmental account, is not included on the Schedules of leral Debt and is presented for informational purposes. te 6. Subsequent Event brder to address funding needs posed by the Emergency Economic Stabilization Act of 2008 enacted into law on tober 3, 2008, issuances of marketable securities will continue to increase. This act increased the statutory debt 		<u>September 30, 2008</u>	<u>September 30, 2007</u>
leral Debt and is presented for informational purposes. te 6. Subsequent Event order to address funding needs posed by the Emergency Economic Stabilization Act of 2008 enacted into law on tober 3, 2008, issuances of marketable securities will continue to increase. This act increased the statutory debt	Appropriated Funds Obligated	\$168	\$156
order to address funding needs posed by the Emergency Economic Stabilization Act of 2008 enacted into law on tober 3, 2008, issuances of marketable securities will continue to increase. This act increased the statutory debt	The Fund Balance with Treasury, a non- Federal Debt and is presented for inform	-entity, intragovernmental account, i national purposes.	s not included on the Schedules of
tober 3, 2008, issuances of marketable securities will continue to increase. This act increased the statutory debt	Note 6. Subsequent Event		
	In order to address funding needs posed October 3, 2008, issuances of marketabl limit by \$700 billion to \$11,315 billion.	le securities will continue to increase	ization Act of 2008 enacted into law on e. This act increased the statutory debt

Comments from the Bureau of the Public Debt

DEPARTMENT OF THE TREASURY BUREAU OF THE PUBLIC DEBT WASHINGTON, DC 20239-0001 November 6, 2008 Mr. Gary T. Engel Director, Financial Management and Assurance Government Accountability Office 441 G Street, N.W. Washington, DC 20548 Dear Mr. Engel: This letter is our response to your audit of the Schedules of Federal Debt Managed by the Bureau of the Public Debt for the fiscal years ended September 30, 2008 and 2007. We agree with your audit report's conclusions. We appreciate the knowledge and experience displayed by your audit team as we finalize the twelfth consecutive year of our professional relationship. This year has been unusually challenging with the shift in economic and policy changes, but we were able to work in collaboration with your audit team to achieve positive results. We would like to thank you and your staff for your efficiency and timeliness as we face more stringent audit requirements. Through combined efforts, the usability of these reports continues to grow and we look forward to continuing this productive and successful relationship. Sincerely. Van Zeck Commissioner www.treasurydirect.gov

Appendix II GAO Contact and Staff Acknowledgments

GAO Contact	Gary T. Engel, (202) 512-3406, engelg@gao.gov
Acknowledgments	In addition to the individual named above, Dawn B. Simpson, Assistant Director; Dean D. Carpenter; Dennis L. Clarke; Chau L. Dinh; Michael T. Grimes; Natasha F. Guerra; J. Andrew Long; Megan J. Maisel; Nicole M. McGuire; Richard P. McLean; Jay R. McTigue; Stephanie A. Miller; and David L. Yoder made key contributions to this report.