Berkman Center Broadband Study

Thomas W. Hazlett
Professor of Law & Economics
thazlett@gmu.edu
http://mason.gmu.edu/~thazlett/



Federal Communications Commission December 10, 2009

Three Areas to Discuss

- Econometric and data issues
- Global broadband rankings
- Natural experiments in U.S. broadband

Global Broadband Race

TABLE 1. Broadband Subscriptions per 100 Households (1st quarter 2009)

Country	Rank	ННѕ	BB Subs	Penetration Rate
USA	1	118,158,509	83,968.547	71.1
France	2	25,623,117	18,009,500	70.3
UK	3	25,463,833	17,661,100	69.3
Japan	4	45,385,243	30,631,900	67.4
Germany	5	37,422,617	24,144,350	64.5

Cable Modems	Telecoms/DSL
	Cable Modems

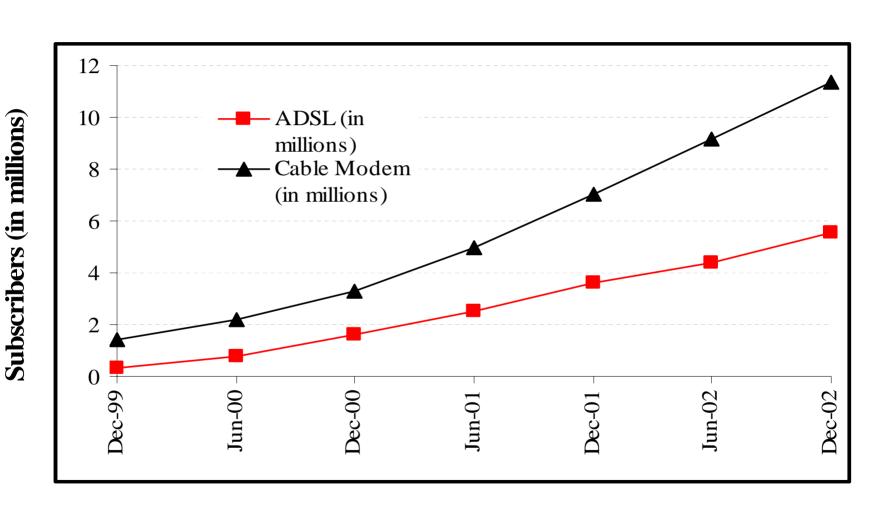
Period	Cable Modems	Telecoms/DSL
	unregulated	
	unregulated	
	unregulated	

Period	Cable Modems	Telecoms/DSL
until 1Q2003	unregulated	regulated with "line sharing" obligation
	unregulated	
	unregulated	

Period	Cable Modems	Telecoms/DSL
until 1Q2003	unregulated	regulated with "line sharing" obligation
1Q2003 to 3Q2005	unregulated	regulated but no "line sharing"
	unregulated	

Period	Cable Modems	Telecoms/DSL
until 1Q2003	unregulated	regulated with "line sharing" obligation
1Q2003 to 3Q2005	unregulated	regulated but no "line sharing"
3Q2005 to		
present	unregulated	deregulated

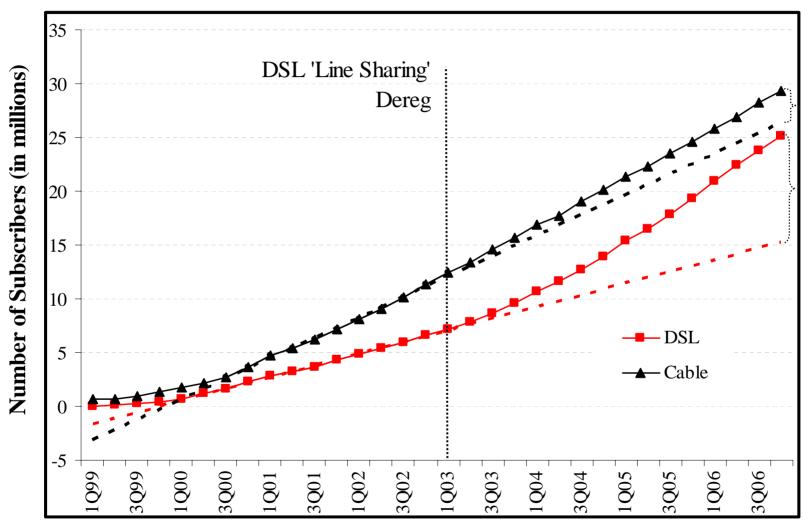
1st Period: Cable Dominates



Causality asserted by the FCC

- "[W]e don't have a duopoly in broadband.
 We don't even have a monopoly in broadband. We have a 'no-opoly.'
- "So how do we get Americans broadband pipes? .. [B]y letting a competitive marketplace thrive."
 - FCC Chairman William E. Kennard (No. Calif. FCBA, San Francisco, CA, July 20, 1999)
- and rejecting "open access" rules

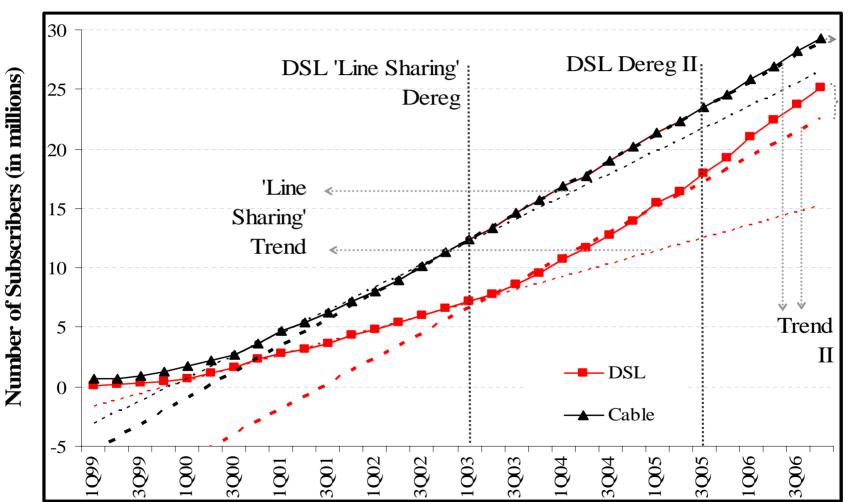
2nd Period: DSL Surges



11% above trend

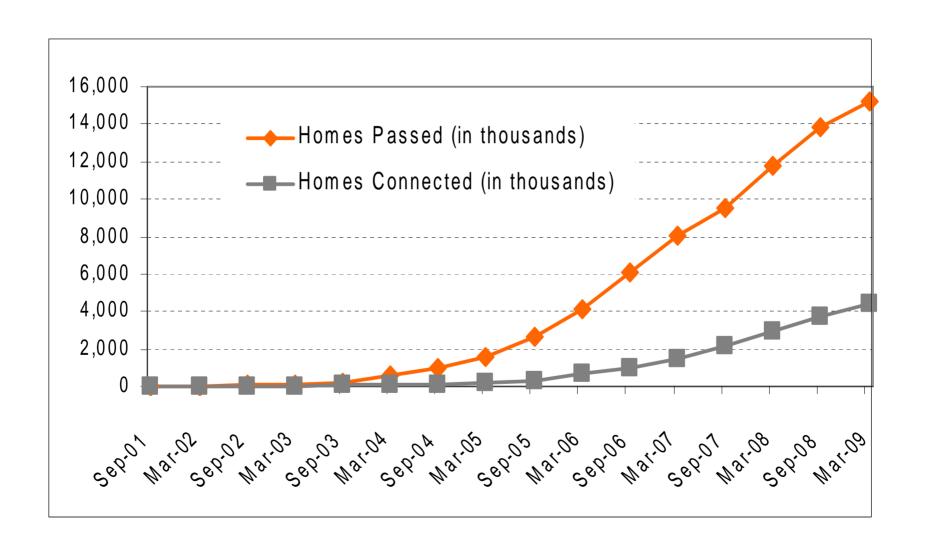
65% above trend

3rd Period: DSL Surges Again

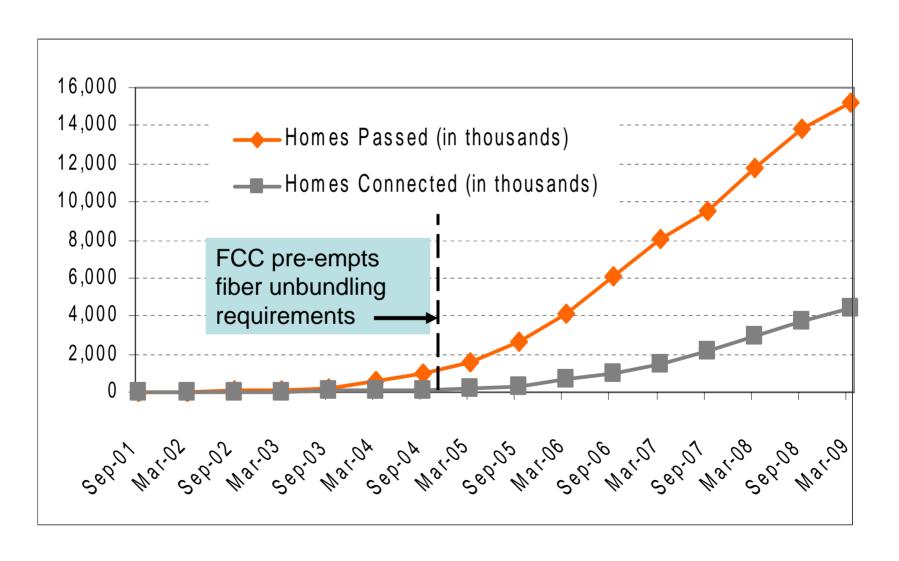


1%
above
trend
12%
above
trend

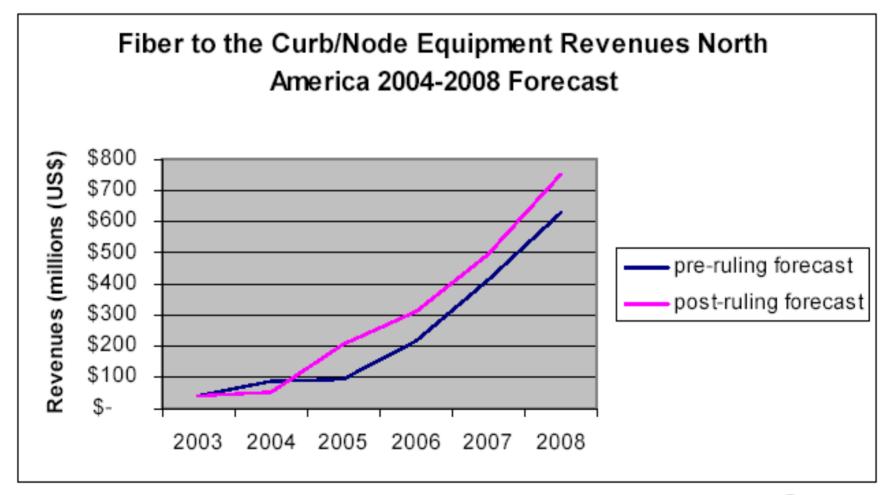
FTTH Deployment in USA



Pre- and Post-Deregulation



Causality ascribed



Thank you.