WORLD FISHERIES

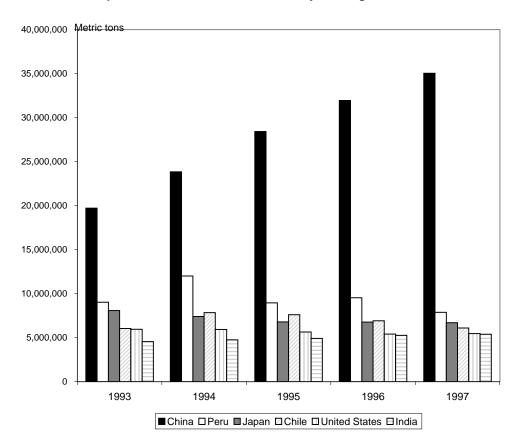
Country	1993	1994	1995	1996	1997			
		Metric tons						
	Live-weight							
China	19,708,195	23,833,631	28,418,359	31,936,876	35,037,967			
Peru	9,009,639	12,005,120	8,943,111	9,521,960	7,877,252			
Japan	8,080,820	7,398,335	6,787,414	6,765,484	6,688,833			
Chile	6,036,007	7,838,538	7,590,985	6,908,896	6,083,913			
United States	5,940,634	5,926,130	5,637,977	5,394,814	5,448,385			
India	4,545,717	4,737,765	4,905,921	5,257,546	5,378,004			
Russian Federation	4,461,381	3,780,537	4,373,827	4,729,565	4,715,024			
Indonesia	3,685,439	3,913,151	4,139,057	4,290,711	4,403,810			
Thailand	3,385,003	3,522,056	3,572,772	3,514,830	3,488,104			
Norway	2,588,261	2,570,220	2,802,714	2,960,106	3,222,970			
South Korea	2,649,368	2,700,676	2,688,070	2,771,759	2,596,474			
Iceland	1,718,498	1,560,184	1,616,033	2,063,855	2,209,607			
Philippines	2,226,395	2,232,919	2,222,031	2,133,035	2,136,249			
Denmark	1,657,520	1,916,227	2,043,763	1,722,941	1,865,760			
Viet Nam	1,061,618	1,177,554	1,394,176	1,431,000	1,546,000			
Mexico	1,131,000	1,223,242	1,355,049	1,495,423	1,528,520			
Argentina	931,758	949,520	1,148,842	1,250,050	1,352,400			
Bangladesh	1,047,170	1,090,610	1,172,868	1,264,435	1,342,730			
Spain	1,221,009	1,336,458	1,391,142	1,332,220	1,341,311			
Taiwan	1,410,887	1,248,895	1,288,428	1,229,886	1,295,578			
All others	21,859,953	21,226,939	22,549,095	21,966,808	22,578,675			
Total	104,356,272	112,188,707	116,041,634	119,942,200	122,137,566			

WORLD AQUACULTURE AND COMMERCIAL CATCHES BY COUNTRY OF FISH, CRUSTACEANS, AND MOLLUSKS, 1993-97

Note: Data for 1993-1996 are revised. For the United States the weight of clam, oyster, scallop, and other mollusk includes the shell weight. This weight is not included in U.S. landings shown elsewhere.

Data for marine mammals and aquatic plants are excluded.

Source:--Food and Agriculture Organization of the United Nations (FAO)



Aquaculture and Commercial Catch by Leading Countries

WORLD FISHERIES

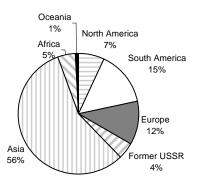
Continent	1993	1994	1995	1996	1997				
		Metric tons							
		<u>Live-weight</u>							
North America	8,802,803	8,791,411	8,523,101	8,423,618	8,612,654				
South America	17,848,837	22,695,455	19,959,415	20,174,373	17,791,857				
Europe	12,631,635	12,909,783	13,623,915	13,574,587	14,153,084				
Former USSR	5,404,485	4,528,700	5,217,967	5,571,641	5,453,659				
Asia	53,370,345	56,980,287	61,861,299	65,745,237	69,141,341				
Africa	5,235,216	5,223,162	5,667,228	5,458,072	5,822,293				
Oceania	888,340	895,114	1,041,996	908,819	1,081,176				
Other	174,611	164,795	146,713	85,853	81,502				
Total	104,356,272	112,188,707	116,041,634	119,942,200	122,137,566				

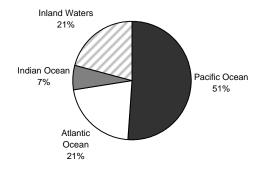
WORLD AQUACULTURE AND COMMERCIAL CATCHES BY CONTINENT OF FISH, CRUSTACEANS, AND MOLLUSKS, 1993-97

Note: Data for 1993-1996 are revised. Data for marine mammals and aquatic plants are excluded. Source:--Food and Agriculture Organization of the United Nations (FAO)

1997 Aquaculture and Catches by Continent

1997 Aquaculture and Catches by Area





WORLD AQUACULTURE AND COMMERCIAL CATCHES BY MAJOR AREA OF FISH, CRUSTACEANS, AND MOLLUSKS, 1993-97

Area	1993	1994	1995	1996	1997
			Metric tons		
			Live-weight		
Marine Areas:					
Pacific Ocean	55,690,886	61,906,258	61,916,808	63,561,996	62,517,947
Atlantic Ocean	23,687,033	23,674,586	24,776,732	24,763,816	25,903,338
Indian Ocean	7,891,619	7,758,217	8,045,189	8,231,909	8,358,296
Total	87,269,538	93,339,061	94,738,729	96,557,721	96,779,581
Inland waters:					
North America	540,231	523,857	531,174	554,414	598,325
South America	374,903	403,252	442,968	445,167	484,189
Europe	498,342	509,399	528,859	513,225	518,906
Former USSR	536,387	471,328	416,846	413,918	400,739
Asia	13,210,700	15,077,097	17,321,437	19,430,459	21,267,314
Africa	1,902,919	1,843,305	2,038,993	2,004,993	2,064,921
Oceania	23,252	21,408	22,628	22,303	23,591
Total	17,086,734	18,849,646	21,302,905	23,384,479	25,357,985
Grand total	104,356,272	112,188,707	116,041,634	119,942,200	122,137,566

Note: Data for 1993-1996 are revised. Data for marine mammals and aquatic plants are excluded. Source:--Food and Agriculture Organization of the United Nations (FAO)