Evidence Report/Technology Assessment Number 192

Lactose Intolerance and Health

Prepared for:

Agency for Healthcare Research and Quality U.S. Department of Health and Human Services 540 Gaither Road Rockville, MD 20850 www.ahrq.gov

Contract No. HHSA 290-2007-10064-I

Prepared by: Minnesota Evidence-based Practice Center, Minneapolis, MN

Investigators Timothy J. Wilt, M.D., M.P.H. Aasma Shaukat, M.D., M.P.H. Tatyana Shamliyan, M.D., M.S. Brent C. Taylor, Ph.D., M.P.H. Roderick MacDonald, M.S. James Tacklind, B.S. Indulis Rutks, B.S. Sarah Jane Schwarzenberg, M.D. Robert L. Kane, M.D. Michael Levitt, M.D.

AHRQ Publication No. 10-E004 February 2010

This report is based on research conducted by the Minnesota Evidence-based Practice Center (EPC) under contract to the Agency for Healthcare Research and Quality (AHRQ), Rockville, MD (Contract No. HHSA 290-2007-10064-I). The findings and conclusions in this document are those of the authors, who are responsible for its content, and do not necessarily represent the views of AHRQ. No statement in this report should be construed as an official position of AHRQ or of the U.S. Department of Health and Human Services.

The information in this report is intended to help clinicians, employers, policymakers, and others make informed decisions about the provision of health care services. This report is intended as a reference and not as a substitute for clinical judgment.

This report may be used, in whole or in part, as the basis for the development of clinical practice guidelines and other quality enhancement tools, or as a basis for reimbursement and coverage policies. AHRQ or U.S. Department of Health and Human Services endorsement of such derivative products may not be stated or implied.

This document is in the public domain and may be used and reprinted without permission except those copyrighted materials noted for which further reproduction is prohibited without the specific permission of copyright holders.

Suggested Citation:

Wilt TJ, Shaukat A, Shamliyan T, Taylor BC, MacDonald R, Tacklind J, Rutks I, Schwarzenberg SJ, Kane RL, and Levitt M. Lactose Intolerance and Health. No. 192 (Prepared by the Minnesota Evidence-based Practice Center under Contract No. HHSA 290-2007-10064-I.) AHRQ Publication No. 10-E004. Rockville, MD. Agency for Healthcare Research and Quality. February 2010.

No investigators have any affiliations or financial involvement (e.g., employment, consultancies, honoraria, stock options, expert testimony, grants or patents received or pending, or royalties) that conflict with material presented in this report.

Preface

The Agency for Healthcare Research and Quality (AHRQ), through its Evidence-Based Practice Centers (EPCs), sponsors the development of evidence reports and technology assessments to assist public- and private-sector organizations in their efforts to improve the quality of health care in the United States. This report was requested by the Office of Medical Applications of Research (OMAR) at the National Institutes of Health (NIH). The reports and assessments provide organizations with comprehensive, science-based information on common, costly medical conditions, and new health care technologies. The EPCs systematically review the relevant scientific literature on topics assigned to them by AHRQ and conduct additional analyses when appropriate prior to developing their reports and assessments.

To bring the broadest range of experts into the development of evidence reports and health technology assessments, AHRQ encourages the EPCs to form partnerships and enter into collaborations with other medical and research organizations. The EPCs work with these partner organizations to ensure that the evidence reports and technology assessments they produce will become building blocks for health care quality improvement projects throughout the Nation. The reports undergo peer review prior to their release.

AHRQ expects that the EPC evidence reports and technology assessments will inform individual health plans, providers, and purchasers as well as the health care system as a whole by providing important information to help improve health care quality.

We welcome written comments on this evidence report. They may be sent to the Task Order Officer named below at: Agency for Healthcare Research and Quality, 540 Gaither Road, Rockville, MD 20850, or by email to **epc@ahrq.gov.**

Carolyn M. Clancy, M.D.	Jean Slutsky, P.A., M.S.P.H.
Director	Director, Center for Outcomes and Evidence
Agency for Healthcare Research and Quality	Agency for Healthcare Research and Quality
Beth A. Collins Sharp, R.N., Ph.D.	Stephanie Chang, M.D., M.P.H.
Director, EPC Program	EPC Program Task Order Officer
Agency for Healthcare Research and Quality	Agency for Healthcare Research and Quality
Jennifer Croswell, M.D., M.P.H. Acting Director Consensus Development Program Office of Medical Applications of Research National Institutes of Health	Susanne Olkkola, M.Ed., M.P.A. Senior Advisor, Consensus Development Program Office of Medical Applications of Research National Institutes of Health

Acknowledgments

We wish to thank the librarian, Judith Stanke, for her contributions to the literature search, Marilyn Eells for her outstanding work in the preparation and text editing of this report; Stephanie Chang, M.D., AHRQ Task Order Officer, for her patience and guidance; our Technical Expert Panel members for their helpful recommendations, and the reviewers for their comments and suggestions.

Structured Abstract

Objectives: We systematically reviewed evidence to determine lactose intolerance (LI) prevalence, bone health after dairy-exclusion diets, tolerable dose of lactose in subjects with diagnosed LI, and management.

Data Sources: We searched multiple electronic databases for original studies published in English from 1967-November 2009.

Review Methods: We extracted patient and study characteristics using author's definitions of LI and lactose malabsorption. We compared outcomes in relation to diagnostic tests, including lactose challenge, intestinal biopsies of lactase enzyme levels, genetic tests, and symptoms. Fractures, bone mineral content (BMC) and bone mineral density (BMD) were compared in categories of lactose intake. Reported symptoms, lactose dose and formulation, timing of lactose ingestion, and co-ingested food were analyzed in association with tolerability of lactose. Symptoms were compared after administration of probiotics, enzyme replacements, lactose-reduced milk and increasing lactose load.

Results: Prevalence was reported in 54 primarily nonpopulation based studies (15 from the United States). Studies did not directly assess LI and subjects were highly selected. LI magnitude was very low in children and remained low into adulthood among individuals of Northern European descent. For African American, Hispanic, Asian, and American Indian populations LI rates may be 50 percent higher in late childhood and adulthood. Small doses of lactose were well tolerated in most populations. Low level evidence from 55 observational studies of 223,336 subjects indicated that low milk consumers may have increased fracture risk. Strength and significance varied depended on exposure definitions. Low level evidence from randomized controlled trials (RCTs) of children (seven RCTs) and adult women (two RCTs) with low lactose intake indicated that dairy interventions may improve BMC in select populations. Most individuals with LI can tolerate up to 12 grams of lactose, though symptoms became more prominent at doses above 12 grams and appreciable after 24 grams of lactose; 50 grams induced symptoms in the vast majority. A daily divided dose of 24 grams was generally tolerated. We found insufficient evidence that use of lactose reduced solution/milk, with lactose content of 0-2 grams, compared to a lactose dose of greater than 12 grams, reduced symptoms of lactose intolerance. Evidence was insufficient for probiotics (eight RCTs), colonic adaptation (two RCTs) or varying lactose doses (three RCTs) or other agents (one RCT). Inclusion criteria, interventions, and outcomes were variable. Yogurt and probiotic types studied were variable and results either showed no difference in symptom scores or small differences in symptoms that may be of low clinical relevance.

Conclusions: There are race and age differences in LI prevalence. Evidence is insufficient to accurately assess U.S. population prevalence of LI. Children with low lactose intake may have beneficial bone outcomes from dairy interventions. There was evidence that most individuals with presumed LI or LM can tolerate 12-15 grams of lactose (approximately 1 cup of milk). There was insufficient evidence regarding effectiveness for all evaluated agents. Additional research is needed to determine LI treatment effectiveness.

Contents

Executive Summary	1
Evidence Report	. 17
Chapter 1. Introduction	. 19
Lactase Deficiency	.20
Lactose Malabsorption	.21
Lactose Intolerance	
Treatment of Lactose Intolerance	.22
Health Outcomes of Dairy Exclusion Diets	.22
Tolerable Dose of Lactose	
Strategies of Manage Individuals with Diagnosed Lactose Intolerance	.25
Key Questions Addressed in this Report	
Chapter 2. Methods	.27
Overview	.27
Analytic Framework	.27
Criteria for Inclusion/Exclusion of Studies in Reviewing and Searching for the	
Evidence: Literature Search Strategies for Identification of Relevant Studies to	
Answer the Key Questions	.28
General Inclusion Criteria	.28
Key Question 1: What is the prevalence of lactose intolerance? How does this differ	
by race, ethnicity, and age?	.28
Key Question 2: What are the health outcomes of dairy exclusion diets?	.30
Key Question 3: What amount of daily lactose intake is tolerable in subjects with	
lactose intolerance?	.32
Key Question 4: What strategies are effective in managing individuals with	
diagnosed lactose intolerance?	.33
Assessment of Methodological Quality of Individual Studies	.33
Data Synthesis	.34
Grading the Evidence for Each Key Question	.34
Assess Study Quality and Strength of Evidence	
Chapter 3. Results	.37
Key Question 1: What is the prevalence of lactose intolerance? How does this differ by	
race, ethnicity, and age?	.37
Description of Study Characteristics	
Lactose Intolerance	
Lactose Malabsorption	
Lactase Nonpersisters (Adult-type Hypolactasia Biopsy)	
Summary	
Key Question 2: What are the health outcomes of dairy exclusion diets?	
Association Between GI Symptoms and Dairy Exclusion Diets	

Association Between Milk Intake With Genetic Polymorphism, Lactose
Intolerance, or Malabsorption
Association Between Dairy Exclusion Diets and Bone Health
Association Between Lactose Intake and Metabolism and Bone Fractures
Diet
Genetic Polymorphism
Lactose Intolerance
Lactose Malabsorption71
Association Between Lactose Intake and Metabolism with Osteoporosis
Association Between Genetic Polymorphism, Milk Intake, or Self Reported Lactose
Intolerance
Association Between Lactose Intake and Metabolism and Bone Mineral Content or
Density
Key Question 3: What amount of daily lactose intake is tolerable in subjects with
lactose intolerance?107
Characteristics of Included Studies107
Overview of Findings
Experimental Studies of the Tolerance of Individual Subjects to Lactose
Studies Using a Range of Dosage of Lactose109
Studies Comparing Symptoms Resulting from the Ingestion of One Dosage of
Lactose Versus that of a Lactose Reduced or Lactose Free Treatment
Key Question 4: What strategies are effective in managing individuals with diagnosed
lactose intolerance?
Commercially Available Lactase/Lactose Hydrolyzed Milk or Nonlactose Solutions.118
Prebiotics and Probiotics
Incremental Lactose for Colonic Adaptation120
Other Strategies
Studies on Management Strategies in Subjects with IBS and LM/LI121
Chapter 4. Discussion
Summary and Discussion147
Key Question 5: What are the future research needs for understanding and managing
lactose intolerance?149
Key Question 1149
Key Question 2149
Key Question 3
Key Question 4
References and Included Studies
List of Acronyms/Abbreviations157

Tables

Table 1	Recommended calcium intake by age group	.22
Table 2	Calcium content in common foods	
Table 3	Prevalence of lactose intolerance symptoms following challenge	.44
Table 4	Prevalence of lactose intolerance by self report	.50
Table 5	Prevalence of lactose malabsorption by challenge	.53
Table 6	Prevalence of hypolactasia	.62
Table 7	Prevalence of adult-type hypolactasia genotype	. 64
Table 8	Association between lactose intolerance and bone outcomes	.76
Table 9	Association between low lactose diets and bone fractures	.80
Table 10	Association between vegan diet (lactose free) and incident fracture of bones	
	other than the digits or ribs, results from the Oxford cohort of the European	
	Prospective Investigation into Cancer and Nutrition (EPIC-Oxford)	.87
Table 11	Association between genetic polymorphism and bone fractures	.88
Table 12	Association between lactose intolerance or malabsorption and bone fractures	. 89
Table 13	Association between low lactose diets, lactose intolerance or malabsorption, and	
	osteoporosis	.91
Table 14	Bone health outcomes in children and adolescents with low lactose diets (results	
	from randomized controlled clinical trials of dairy products)	.93
Table 15	Percent change in osteodensitometric values after administration of dairy	
	products in children consuming low lactose diets (RCTs)	101
Table 16	Association between lactose intake and metabolism and BMC	102
Table 17	Effect of increased dairy intake on bone health in young and pre-menopausal	
	women consuming low lactose diets (results from individual RCTs)	106
Table 18	Summary of study characteristics for blinded lactose intolerance treatment	
	studies	
Table 19	Occurrence of gastrointestinal symptoms in randomized trials	126

Figures

Figure 1	Analytic framework	27
Figure 2	Reference flow diagram	43
Figure 3	Association between milk intake and history of any fracture	83
Figure 4	Association between milk intake and hip fracture	84
Figure 5	Association between milk intake and osteoporotic bone fractures	85
Figure 6	Association between dairy calcium intake (mg/day) and bone fractures	86
Figure 7	Association between genetic polymorphism TT vs. C/C and positive tests for lactose malabsorption, crude odds ratios from two Austrian observational	
	population based studies of genetic screening for osteoporosis	92
Figure 8	Bone mineral content from RCTs of dairy product use in children and	
	adolescents with low lactose diets. Total body	97
Figure 9	Bone mineral content from RCTs of dairy product use in children and	
-	adolescents with low lactose diets. Femoral neck	98

Bone mineral content from RCTs of dairy product use in children and	
adolescents with low lactose diets. Total hip	99
Bone mineral content from RCTs of dairy product use in children and	
adolescents with low lactose diets. Lumbar spine	100
Symptomatic response of adult lactose malabsorbers to lactose ingested with	
nutrients other than milk	117
Figure 13 Symptomatic response of adult lactose malabsorbers to lactose ingested without	
nutrients other than milk	117
Percentage of subjects reporting abdominal pain	123
Abdominal pain based on symptom scores	124
	adolescents with low lactose diets. Total hip Bone mineral content from RCTs of dairy product use in children and adolescents with low lactose diets. Lumbar spine Symptomatic response of adult lactose malabsorbers to lactose ingested with nutrients other than milk Symptomatic response of adult lactose malabsorbers to lactose ingested without nutrients other than milk Percentage of subjects reporting abdominal pain

Appendixes and evidence tables cited in this report are available at http://www.ahrq.gov/downloads/pub/evidence/pdf/lactoseint/lactint.pdf.

Executive Summary

Introduction

Milk and milk products contain high concentrations of the disaccharide lactose (galactose and glucose linked by a beta-galactoside bond). Intestinal absorption of lactose requires that the disaccharide be hydrolyzed to its component monosaccharides, both of which are rapidly transported across the small bowel mucosa. A brush border beta-galactosidase, lactase, carries out this hydrolysis. While infants virtually always have high concentrations of lactase, sometime after weaning a genetically programmed reduction in lactase synthesis results in very low lactase activity in some adult subjects, a situation known as lactase nonpersistence.

Lactase nonpersistence results in incomplete digestion of an ingested load of lactose; hence lactose is malabsorbed and reaches the colon. If sufficient lactose enters the colon, the subject may experience symptoms of abdominal pain, bloating, excess flatulence, and diarrhea, a condition known as lactose intolerance (LI). Diseases of the small bowel mucosa (infection, celiac disease) may also be associated with low brush border lactase, with resultant lactose malabsorption (LM) and LI.

The terminology involved in lactose absorption/intolerance is as follows:

- a) Lactase nonpersistence (or lactase insufficiency) indicates that brush border lactase activity is only a small fraction of the infantile level, a condition documented by analysis of brush border biopsies. Recently it has been shown that a genotype (C/C) of the lactase promoter gene is responsible for lactase nonpersistence, and demonstration of this genotype can be used as indirect evidence of lactase nonpersistence.
- b) Lactose malabsorption indicates that a sizable fraction of a dosage of lactose is not absorbed in the small bowel and thus is delivered to the colon. Since such malabsorption is virtually always a result of low levels of lactase, there is a nearly a one to one relationship of lactase nonpersistence (or deficiency) and LM. LM is objectively demonstrated via measurements of hydrogen H₂ breath or blood glucose concentrations following ingestion of a lactose load.
- c) Lactose intolerance indicates that malabsorbed lactose produces symptoms (diarrhea, abdominal discomfort, flatulence, or bloating). It should be stressed that this symptomatic response to LM is linked to the quantity of lactose malabsorbed (as well as other variables), i.e., ingestion of limited quantities of lactose does not cause recognizable symptoms in lactose malabsorbers, while very large doses commonly induce appreciable LI symptoms. As a result, the prevalence of lactase nonpersistence or LM could far exceed the prevalence of LI symptoms in population groups ingesting modest quantities of lactose.

A public health problem may arise when large numbers of individuals diagnose themselves as being lactose intolerant. However, these self-identified lactose intolerant individuals may actually be lactase persisters. Some of these lactase persisters (and even lactase nonpersisters) may mistakenly ascribe the symptoms of undiagnosed irritable bowel syndrome (IBS) or other intestinal disorders to LI. Given that the relatively nonspecific abdominal symptoms caused by IBS and LM are extremely susceptible to the placebo effect, reliable demonstration of LI requires double-blind methodology. The problem may become intergenerational when self-diagnosed lactose intolerant parents place their children on lactose restricted diets (even in the absence of symptoms) or use enzymatic replacement in the belief that the condition is hereditary. Children and adults with LI may avoid dietary milk intake to reduce symptoms of intolerance. Since the avoidance of milk and milk containing products can result in a dietary calcium intake that is below recommended levels of 1,000 milligrams (mg) per day for men and women and 1,300 mg for adolescents, osteoporosis and associated fractures secondary to inadequate dietary calcium is the perceived major potential health problem associated with real or assumed LI.

Current dietary recommendations suggest consuming 3 cups/day of fat-free or low-fat milk or equivalent milk products. This amount is equivalent to about 50 grams of lactose, which we defined to be the threshold of minimum tolerance. We defined LI to be present when ingestion of 50 grams of lactose (or less) as a single dose by a lactose malabsorbing subject induces gastrointestinal symptoms not observed when the subject ingests an indistinguishable placebo.

Because ingesting smaller portions over the course of the day may minimize potential problems with larger acute lactose loads, the above definition of lactose intolerance may miss lactose malabsorbers who ingest smaller dosages of lactose. The prevalence of clinically important lactose intolerance requires demonstration that the quantity of lactose that subjects actually ingest (or wish to ingest) causes symptoms in placebo-controlled experiments.

Treatment to reduce lactose exposure, while maintaining calcium intake from dairy products, consists of a lactose restricted diet or the use of milk in which the lactose has been prehydrolyzed via treatment with lactase supplements. Lactase supplements taken at the time of milk ingestion also are commercially available.

This report was commissioned as background material for a National Institutes of Health (NIH) and Office of Medical Applications of Research (OMAR) Consensus Development Conference on Lactose Intolerance and Health to address the following key questions:

Key Questions Addressed in this Report

- 1. What is the prevalence of lactose intolerance? How does this differ by race, ethnicity, and age?
- 2. What are the health outcomes of dairy exclusion diets?
 - In true lactase nonpersisters
 - In undiagnosed or self-identified lactose intolerant individuals.
 - How does this differ by age and ethnicity?
 - Health outcomes to include: Bone health osteoporosis, fracture, bone density, bone mass; and gastrointestinal symptoms abdominal pain, diarrhea, nausea, flatulence, bloating.
- 3. What amount of daily lactose intake is tolerable in subjects with diagnosed lactose intolerance?
 - How does this differ by age and ethnicity?
 - What are the diagnostic standards used?
- 4. What strategies are effective in managing individuals with diagnosed lactose intolerance?
 - Commercially-available lactase
 - Prebiotics and probiotics
 - Incremental lactose loads for colonic adaptation
 - Other dietary strategies
- 5. What are the future research needs for understanding and managing lactose intolerance?

Methods

We searched several databases including MEDLINE® via PubMed® and via Ovid, the Cochrane Library of randomized controlled clinical trials, BIOSIS Previews®, Biological Abstracts®, Global Health, Food Science and Technology Abstracts®, and Commonwealth Agricultural Bureau International databases, to find studies published in English between 1967 and November 2009. We included observations that examined prevalence, symptoms, and outcomes of LI in different age, gender, racial, and ethnic groups. We excluded populations with other gastrointestinal disorders, including individuals diagnosed with IBS, inflammatory or infectious bowel diseases, or milk allergies. We excluded children younger than 4 years of age.

We synthesized the results using the exact definitions the authors used for LI and LM. We defined LI to be present when ingestion of 50 grams of lactose (or less) as a single dose by a lactose malabsorbing subject induces gastrointestinal symptoms not observed when the subject ingests an indistinguishable placebo. Since the symptomatic response to lactose likely increases with increasing dosages, this definition is also intimately related to the dose of lactose administered.

For question 2 we operationalized dairy exclusion diets by including studies that compared outcomes among populations reporting, or randomized, to consume diets very low in or free from lactose. We included the following populations: general, vegans, lactase nonpersisters, diagnosed or self-identified lactose intolerant or lactose malabsorber. For bone health outcomes we analyzed bone fractures and osteoporosis, bone mineral content (BMC), and bone mineral density (BMD). For gastrointestinal outcomes we assessed gastrointestinal symptoms at different categories of lactose intake. Dietary recall may be unreliable, and our search identified few studies meeting these criteria. Therefore, we included studies that examined the association between individuals classified as lactose intolerant, lactose malabsorbers, or lactase deficient and health outcomes even if they did not specifically state the amount of lactose/dairy consumed. We included these studies because evidence suggested that these populations were likely to consume diets low in lactose. We provide quantitative estimation of lactose intake expressed in differences between consumed and recommended dietary calcium. We included randomized controlled trials (RCTs) that evaluated the effect of lactose free diets on outcomes to assess if lactose intake resulted in improved bone health. We excluded the studies of patients with milk allergies, irritable bowel syndrome, chronic diarrhea, gastroenteritis, or other diagnosed gastrointestinal diseases.

Osteoporosis was defined according to World Health Organization criteria¹⁻³ as a BMD 2.5 standard deviation or more below the young average value in women and men.⁴ Osteopenia was defined as a BMD 1-2.5 standard deviation below the population average.⁵

We used reference data on femur bone mineral content and density of noninstitutionalized adults in the United States from the third National Health and Nutrition Examination Survey that collected dual energy x-ray absorptiometry in a nationally representative sample of 14,646 men and women 20 years of age and older.⁶

For Key Question 3 we included double-blind RCTs and analyzed the tolerable dose of lactose given in single or multiple doses. Findings from these studies (and for question 4) provided information regarding the short-term gastrointestinal outcomes among subjects diagnosed with LI or LM.

For Key Question 4 we included randomized double blind controlled trials of probiotics, enzyme replacement therapies with lactase from nonhuman sources, administration of lactose reduced milk, and regimes of increases in dietary lactose load. We evaluated the efficacy of therapeutic agents and strategies in alleviating symptoms among individuals with diagnosed lactose malabsorption.

We judged level of evidence using modified GRADE criteria. Inconsistency in direction or magnitude of the association or inconsistent adjustment for known confounding factors reduced level of evidence. We also determined low level of evidence and confidence when data came from a single study. We judged moderate level of evidence for statistically heterogeneous results from several small RCTs because further research is likely to have an important impact on our confidence in the estimate of effect and may change the estimate.

Results

Key Question 1: What is the prevalence of lactose intolerance? How does this differ by race, ethnicity, and age?

A total of 54 articles met inclusion criteria, including 15 articles from the United States. Studies did not directly assess LI in a blinded lactose challenge but instead assessed unblinded subjective LI symptoms, an inability to fully absorb lactose (lactose malabsorption), or lactase nonpersistence. The data available tended to be from highly selected populations and was not likely representative of the overall U.S. population. We report results according to the following conditions: lactose intolerance, lactose malabsorption, or lactase nonpersistence. Within these conditions we further describe findings according to assessment method and populations studied.

Lactose intolerance.

Symptoms following blinded lactose challenge. We identified no studies that reported on the prevalence of LI based on our "gold-standard" definition; i.e., gastrointestinal symptoms that are more prevalent and severe after ingestion of 50 grams of lactose (or less) as a single dose by a lactose malabsorbing subject that are not observed when the subject ingests an indistinguishable placebo.

Symptoms following nonblinded lactose challenge. We identified 21 studies that reported LIrelated symptoms (abdominal pain, bloating, excess flatulence, and diarrhea) following a nonblinded lactose challenge.⁷⁻²⁸ Few assessed U.S. populations. No studies were published in the last 30 years. There were four older U.S. convenience sample studies^{13,18,26,27} that reported results on different subpopulations. One study of healthy Caucasian volunteers with no history of milk intolerance reported that symptoms were rare and confined primarily to those with biopsy determined hypolactasia.¹⁸ In another study on healthy adults,²⁶ Hispanics were 43 percent more likely to report symptoms following a lactose challenge compared to white non-Hispanics.²⁶ Similarly, in healthy children²⁷ the rate of symptoms was twice as high among Hispanic children (41 percent versus 20 percent in non-Hispanic). The fourth U.S. study included African American (n=69) and Caucasian (n=30) children between the ages of 4 and 9 years old. The overall frequency of symptoms following a challenge was quite low in young children, but the rate increased with age and was higher in African American children compared to Caucasian children.¹³ Age up to adulthood was a consistent predictor of LI-related symptoms. Racial and ethnic variation was present, but the variation in symptoms reported following a challenge did not seem as extreme as the racial and ethnic variation seen in lactose malabsorption and prevalence of lactase nonpersistence.

Symptoms without lactose challenge. We identified seven studies reporting baseline self-reported symptoms in 6,161 people.²⁹⁻³⁵ There was only one U.S. population-based study.³⁵ This study included only self-reported LI with no additional confirmation of the diagnosis. Overall, U.S. estimated prevalence of self-reported LI was 12 percent from this study, with estimates of 8 percent in European Americans, 10 percent in Hispanic Americans, and 20 percent in African Americans. The rest of the self-reported studies' results provide little evidence to address our research questions about population prevalence and the impact of age and ethnicity. Overall, the prevalence of self-reported symptoms was typically lower than the prevalence of symptoms following a lactose challenge.

Lactose malabsorption.

Determined by hydrogen breath test following lactose challenge. We identified 31 studies evaluating participants from a wide range of ages and ethnicities that reported LM prevalence as defined by subjects with a positive hydrogen breath test.^{7,8,11,12,14-17,20-25,28,30,32,36-48} None of the U.S. studies were representative population-based studies. All U.S. studies focused on reporting results in populations of patients with gastrointestinal (GI) symptoms at baseline,^{36,42,47,48} with the exception of one three decade old study of American Indians³⁰ and one convenience sample of adults from the Army, senior centers, nursing homes, and a university.⁴⁴

Within the U.S. studies of patients with GI symptoms at baseline, the prevalence of LM in Caucasian adult populations ranged from 6 to 24 percent.^{42,44,47} Some data suggested high levels of LM among American Indians, but this effect was substantially attenuated among those with American Indian and Caucasian mixed ancestry.³⁰ One study showed that the prevalence of LM may be greater than 70 percent in African Americans, around 50 percent in Hispanic Americans, and even higher for Asian Americans.⁴⁹ Age is an important contributor to the rate of LM, since nearly every population group identified showed low rates of LM in the youngest age groups, particularly those less than 6 years of age.^{16,17,23,28,39,45,46} In populations with high adult rates of LM, rates peaked between 10 and 16 years of age.

Lactase nonpersisters (adult-type hypolactasia).

Biopsy identification. We identified five studies that reported on the prevalence of lactase persistence as diagnosed by biopsy assays.^{18,50-53} These estimates ranged from 6 percent to 34 percent among Caucasians, to 75 percent among nonwhites; however, there was little to no correlation with symptoms of LI. It is difficult to generalize these findings to create population estimates or understand their clinical relevance.

Genetic Test Association. The most commonly reported genetic mutation for adult-type hypolactasia is the single nucleotide polymorphism (SNP) of the lactase (LCT) gene. The C allele is the globally most prevalent allele, while the less common T allele is dominantly associated with lactase persistence.⁵⁴ Nine studies were identified that reported genotype frequencies for LCT -13910C>T SNP mutation, indicating a genetic predisposition for hypolactasia, or lactose nonpersistence.^{29,45,55-61} None of these studies were of U.S. populations. There were no obvious differences in genotype by age group.^{55,56} In North European studies, Caucasians had frequencies between 10-20 percent for the homozygous C/C genotype.^{29,55-57,59,61}

Key Question 2: What are the health outcomes of dairy exclusion diets?

We identified 55 publications of observational studies of 223,336 subjects that reported symptoms or bone health outcomes in relation to lactose intake. The absence of specific

documentation of the amount of lactose consumed over long periods of time hampered synthesis, so indirect associations between bone outcomes and proxy variables for lower lactose consumption were assessed. We also found seven RCTs of 1,207 children on low lactose diets (less than 50 percent of the recommended calcium intake), and two RCTs of adult women (34-73 percent of recommended calcium intake) ^{62,63} that provide direct evidence of lactose intake on bone health. African American women were enrolled in one study.⁶⁴ We identified no studies that specifically addressed gastrointestinal symptoms after long-term (>1 month) dairy exclusion diets. In evidence presented for key questions 3 and 4 we report on short-term gastrointestinal symptoms after blinded administration of lactose free diets or differing doses of lactose intake among subjects diagnosed with LI or LM. We included indirect evidence of the effect of dairy exclusion diets on health outcomes in populations that are presumed to have low dairy intake (e.g., vegans, individuals with LI/LM or lactase nonpersistence), even if the studies did not report on the amount of dairy consumed.

Lactose and calcium. Children and adults with self-reported symptoms of milk intolerance and diagnosed LM reported (or were assumed to be consuming) lactose free or low lactose diets. Limited evidence suggest that adults with C/C genotype may report reduced milk intake.^{59,65-67} The association was more consistent for women.^{68,69} Young adults with C/C genotype reported not drinking milk two times more often than those with TT genotype.⁷⁰ The association may diminish with aging.^{71,72}

Dietary calcium intake was 47 percent of that recommended in children and 30 percent in women who followed a vegan diet. Among those with LI, children consumed 45 percent and women 37 percent of the recommended dietary calcium. During the transition to young adulthood, adolescents with LI had decreased dairy calcium intake.⁷³ Among those with LM, adults consume 44 percent and women 50 percent of the recommended dietary calcium. Daily calcium intake was 32 percent of that recommended in women with LM and LI. Young adults with C/C genotype had lower than recommended calcium intake when compared to those with TT genotype.⁷⁰ Women with C/C genetic polymorphism consumed 48 percent of the recommended dairy calcium from all sources and 34 percent from milk. Men with C/C genetic polymorphism consumed 58 percent of the recommended dairy calcium from all sources and 1.3 percent from milk. Children with C/C genetic polymorphism consumed 80 percent of the recommended dietary calcium.

We evaluated GI symptoms and bone health in vegans (lactose free), in healthy adults with low lactose intake and an unknown proportion of subjects with undiagnosed LI, and in populations with lactase deficiency, LI, or LM who followed low lactose diet.

Association between GI symptoms and dairy exclusion diets. We identified no studies that addressed the long-term impact (>1 month) of dairy exclusion diets on GI symptoms in the general population, vegans, or those diagnosed with LI or LM. Limited evidence suggested that long-term lactose free diet resulted in improved symptoms in patients with IBS and lactose malabsorption.⁷⁴ A degree of clinical improvement, however, was not associated with severity of clinical symptoms during hydrogen diagnostic tests in patients with IBS and no history of milk intolerance.⁷⁵ Therefore, severity of clinical symptoms during hydrogen diagnostic tests could not predict favorable responses to long-term lactose free diets. Postmenopausal Austrian women with TT genotype (lactase persistence) had lower odds of aversion to milk consumption than women with C/C genotype.^{68,69} Among children who avoided milk, those diagnosed with lactose intolerance had much greater odds of milk related symptoms.⁷⁶

In key questions 3 and 4 we report short-term GI outcomes from blinded RCTs among subjects with diagnosed LI or controls fed short-term diets containing varying doses of lactose or lactose free diets.

Association between lactose intake and metabolism and bone fractures. We found low levels of evidence from observational studies that low milk consumers had fractures more frequently than populations with higher milk consumption. Inconsistency in magnitude of the association and lack of consistent adjustment for all known confounding factors lowered the level of evidence.⁷⁶⁻⁸⁸ The magnitude varied depending on definitions of exposure. Studies did not analyze all levels of exposure, including milk and dairy calcium intake, genetic polymorphism, perceived milk intolerance, and positive tests for lactose maldigestion. We found low levels of evidence from two industry sponsored studies that children who avoid milk intake for more than 4 months had increased risk of bone fractures.^{76,89}

A single study found that odds of the annual incidence of distal forearm fracture in prepubertal children with a history of long-term milk avoidance more than doubled.⁷⁶ Another study reported that the age-adjusted odds of history of any fracture were more than three times higher among children with lactose free diets compared to the general population.⁸⁹ We found low levels of inconsistent evidence from three studies of 44,552 adults (not stratified by gender) that those with low lifetime or childhood milk intake had increased odds of any or osteoporotic fracture.⁸⁰ Evidence from nine studies of 111,485 adult women suggested an increase in risk of fracture in association with low dairy intake. The magnitude of the association varied across the studies. Variability in definitions of lactose intake and types of fracture may contribute to inconsistency in the results of the studies. While all nine studies found increased odds of fracture in women with lower dairy intake; only five reported a significant association.^{77-79,81,82,84-87} We found no significant association between any osteoporotic or hip fracture and low milk intake among male participants in large well designed observational studies.^{83,88} One large cohort reported that vegans had increased relative risk of fractures compared to the general population.⁹⁰

Genetic predisposition. We found no studies that examined the association of low versus regular lactose diet and bone outcomes in those with genetic diagnosis, probably because of high prevalence of low lactose diet in this population However, we found studies that compared bone outcomes in subjects with C/C genotype (true lactase nonpersisters) and TT genotype (lactase persisters). The association between a single nucleotide polymorphism of the LCT gene at chromosome 2q21-22 (associated with lactase deficiency and reduced lactose intake) and fractures in adults was examined in five publications.^{29,65,68,69,91} Evidence of the association between bone fracture and lactase deficiency from three studies of 895 postmenopausal women were inconsistent in direction and effect size.^{29,68,69} One population-based study "Vantaa 85+" of 601 Finnish elderly found that those with C/C genotype (lactase deficient) had more than a threefold increase in crude odds of hip and nearly a twofold increase in crude odds of wrist fracture when compared to TT genotype (lactase persistent and reporting lower odds of milk aversion).⁶⁵ The Austrian Study Group on Normative Values on Bone Metabolism did not find a significant association between genetic polymorphism and bone fracture in elderly men.⁹¹

Lactose intolerance: One study reported that children who avoided drinking cow's milk because of perceived milk intolerance did not have higher rates of fracture compared to milk avoiders who did not report symptoms of intolerance.⁸⁹ Finnish postmenopausal women with lactose intolerance (and presumed lower lactose intake) did not have greater risk of any, vertebral, or nonvertebral fracture when compared to healthy women.²⁹ Austrian men and women with self-reported symptoms of LI (and presumed lower lactose intake) during the hydrogen breath test had a 96 percent increase in crude odds of any fracture.⁹² Estonian men and women with self-reported milk intolerance had increased crude odds of osteoporotic fracture.⁶⁷

Association between lactose intake and osteopenia, osteoporosis, bone mineral density, and bone mineral content. Low level evidence indicates that adults with lactose free or low lactose diets had osteopenia more often than controls.^{5,93,94} Postmenopausal Taiwanese women consuming lactose free diets had a twofold increase in adjusted odds of femoral neck osteopenia compared to nonvegan vegetarians.⁹³ Italian adults with symptoms of LI and positive hydrogen test (assumed to consume low lactose diets) had a large increase in crude odds of osteopenia.⁵ Women with different lactase genetic polymorphism (assumed to vary in lactose intake according to lactase gene presence) had the same odds of osteoporosis.^{29,69}

Four studies demonstrated that children from Europe,⁹⁵ Asia,⁹⁶ or New Zealand^{76,97} with lactose free or low lactose diets had reduced BMC and BMD.^{76,95-97}

Genetic polymorphism. We found low levels evidence that women with C/C genotype (lactase nonpersistent who consumed 48 percent of recommended calcium) had lower BMD compared to TT (lactase persistent) genotype.^{68,69} Bone outcomes did not differ by genotype in either gender.^{57,67}

Lactose intolerance. We found low levels of evidence that children and adults with self-reported milk intolerance (reduced dairy intake with 45 percent of recommended calcium intake) had reduced BMC and BMD. Children⁹⁸ and adolescent girls⁹⁹ from the United States with lactose intolerance had an inconsistent reduction in BMC. Adults with self-reported milk intolerance had consistent reduction in BMD^{5,67,100} and BMC.⁵

Role of diet: bone health outcomes by intake of dairy and calcium. We found moderate level RCT evidence that increased lactose intake resulted in improved BMC of the lumbar spine and femoral neck in prepubertal children with low baseline milk intake (less than 50 percent of recommended calcium intake). Lactose effects were causal and direct but the effect sized varied across studies and lowered the level of evidence. Dairy intervention with 1,794 or 1,067 mg of calcium per day compared to 400-879 mg of calcium per day for 12 months resulted in a significant increase in total body BMC in boys and girls from Hong Kong.¹⁰¹ One RCT that included pre-pubertal children with very low baseline milk intake reported significant increases in total body BMC after dairy administration that provided 1,200 mg of calcium per day.¹⁰² The effect, however, was not significant at 18 months of followup.¹⁰² The U.S.¹⁰³ and British¹⁰⁴ RCTs that included only girls consuming half of the recommended daily calcium did not demonstrate significant improvement in total body BMC. Study design, population, race/ethnicity, gender, and baseline milk intake could explain inconsistency between studies in lumbar spine BMC. Lumbar spine BMC was increased in three RCTs,^{101,102,105} while two trials did not report significant changes.^{106,107} Children from Hong Kong with very low baseline calcium intake had the greatest increase in lumbar spine BMC.¹⁰¹ Dairy intervention increased lumbar spine BMC in girls¹⁰⁵ but not in boys.¹⁰⁶ The improvement in bone mineral density was less evident. Dairy interventions did not increase BMD in girls in two RCTs that reported absolute levels of the outcome.^{103,105} Dairy interventions increased BMD from baseline in one RCT of Finnish girls,¹⁰⁷ while British girls¹⁰⁴ and children from New Zealand¹⁰² or Hong Kong¹⁰¹ did not have significant changes in BMD. Dairy intervention did not result in a significant increase in total spine BMD at 6 months in young women.⁶² In one small RCT (n=59) of premenopausal U.S. women, dairy intervention reduced age-related decline over a 3-year period in vertebral BMD.⁶³ Observational studies reported that children with very low milk intake had reduced BMD when compared to the reference population.^{76,96,97} Long term milk avoiders had lower BMC.^{76,95-97}

Key Question 3: What amount of daily lactose intake is tolerable in subjects with diagnosed lactose intolerance?

Twenty-eight randomized crossover trials were included. Half of the trials included lactose digesting controls. The vast majority of studies of LI were small (<30 subjects) with trial populations ranging between six and 150 subjects. Women constituted 55 percent of the subjects, and the mean age was 37 years (20 studies reporting). Seven trials included children or adolescents, four exclusively. Among the 20 studies reporting race or ethnicity, 33 percent of the subjects were white, 30 percent Hispanic, 20 percent black, and ten percent Asian. Studies did not report outcomes stratified by these baseline factors. In 11 studies abdominal symptoms compatible with malabsorption of lactose prior to study entry were not required for participation. Lactose malabsorption was diagnosed following lactose tolerance tests by the hydrogen breath test in 13 of the studies, ¹⁰⁸⁻¹²⁰ and blood glucose test in 11 studies. ¹²¹⁻¹³¹ Diagnosis based on urinary galactose concentration was reported in one study¹³² and biochemical method of diagnosis was not reported in three trials. ¹¹³⁻¹³⁵ Half of the trials included lactose digesting controls.

While subjects were routinely tested for LM, only a few studies then tested the intolerant subjects in blinded fashion with increasing doses of lactose administered throughout the day to determine the daily tolerable dosage of lactose. Most studies utilized a single dose of lactose and a lactose-free control administered in water or milk without food, frequently in not totally blinded fashion (i.e., the taste of low lactose milk differs from milk). The statistical rating of symptoms may not indicate clinical significance. The probability that a given dose of lactose induces more symptoms than the control treatment has been assessed by standard statistical tests of the differences between group means. No attention has been paid to the possibility of outliers. Results were heterogeneous in terms of patient populations, interventions, assessment methods, and outcome definitions, thus precluding pooling. Most studies used hydrogen H₂ breath testing to identify lactose malabsorbers which can incorrectly classify subjects. The problem is compounded because studies do not clearly distinguish between individuals with and without symptoms, suggestive of LI individuals who undergo the testing.

The one study that investigated symptoms when lactose was ingested for 1 week with each of the three meals showed that up to 70 grams of lactose/day could be tolerated without appreciable symptoms.¹¹⁸ Studies testing the tolerance of lactose malabsorbing subjects to a single dose of lactose yielded discordant results. Several studies indicated that subjects with "lactose intolerance" can ingest from 10-15 grams of lactose (comparable to approximately one cup of milk), particularly if taken with food, with no or minor symptoms.^{113,116,119,120,126,127,130,131,134,135} When the dosage of lactose was increased to 18-25 grams, once again, the finding of intolerance varied between studies. Five trials reported that intolerance becomes more prominent, with single doses of 20 grams or greater usually yielding appreciable symptoms.^{119,127,129,130,134} Lactose may be better tolerated when ingested with other nutrients versus administration of an aqueous solution of lactose or milk as a single test dose without other nutrients. When taken with other nutrients, symptoms appear to be minimal with daily lactose dosages of less than 20 grams (1.7) cups of milk), while many subjects experience severe symptoms with dosages of 50 grams. In contrast, when lactose/milk is administered as a single test dose without other nutrients, dosages of 12 grams may be symptomatic. Two trials demonstrated that if 20-24 grams of lactose is distributed throughout the day and given with meals, many lactose malabsorbers will tolerate this dosage.^{111,132} Studies with comparable lactose doses reporting high frequency of appreciable

intolerance symptoms supplied lactose in a single dose without food.^{124,133,134} No studies determined if lactose malabsorbers of differing ethnicities have differing tolerance to lactose. Likewise, there was no data on the relationship of age or sex to the quantity of lactose that can be tolerated by lactose intolerant subjects.

Key Question 4: What strategies are effective in managing individuals with diagnosed lactose intolerance?

For individuals wishing to consume milk and milk products that exceed the amount of lactose that they are able to tolerate, we examined the strategy of consuming lactose reduced/hydrolyzed formulations. A total of 37 unique randomized studies (26 on lactase/lactose hydrolyzed milk supplements and lactose reduced milk, eight on probiotics, two on incremental lactose dose for colonic adaptation, and one on other agents) met inclusion criteria. The quality of the studies was low, with almost no study reporting adequate allocation concealment. Generally, studies had small sample sizes, and reporting of symptoms was variable or not reported: composite scores of four to five symptoms or individual symptoms such as abdominal pain, diarrhea, bloating, and flatulence were reported, either as means or proportion.

Lactase/lactose hydrolyzed milk. The 26 articles represented 28 unique trials. There was one study representing two trials that tested lactase supplements Lactodigest, DairyEase, and Lactaid, ¹³⁶ while the remaining 25 studies reported on lactose reduced or hydrolyzed milk by adding a lactase enzyme such as beta-galactosidase to the milk. Studies enrolled between six and 150 subjects. Women constituted 56 percent of the subjects (n=23 studies). The mean age of subjects was 37 years of age with a range between 10 and 77 (n=19 studies). Six trials included children or adolescents.^{109,114,123,126,127,135} One trial enrolled elderly subjects (mean age 77 years).¹¹⁶ Within the 19 studies reporting race or ethnicity, 40 percent of the subjects were white, 30 percent Hispanic, 20 percent black, and 9 percent Asian.^{109-116,123,126-130,133-135,137} Sixteen studies utilized commercial lactase products or hydrolyzed milk,^{108-111,113-115,121-125,128,130,133,135} two used milk products with lactose removed by ultrafiltration or chromatographically,^{112,134} and three assessed nonlactose solutions.^{116,126,127}

Unclear or unreported methods of lactose removal were noted in two trials.^{129,132} Subjects in 18 studies reported abdominal symptoms compatible with malabsorption of lactose prior to study entry.^{108-114,121,123-125,128,130,132,134,136-138} Abdominal symptoms were not required for study participation (based solely on biochemical diagnosis) or subjects were not reported to experience symptoms following ingestion of lactose in ten studies.^{115,116,122,126,127,129,130,133,135,136} LM was diagnosed following lactose tolerance tests by the hydrogen H₂ breath test in 11 of the studies^{108-116,136} and blood glucose test in 13 studies.^{121-130,137,138} Diagnosis based on urinary galactose concentration was reported in one study¹³² and biochemical method of diagnosis was not reported in three trials.¹³³⁻¹³⁵ Over half the trials included lactose digesting controls.^{110-113,116,122,125-129,133,135,137} Among the 18 studies that enrolled symptomatic subjects at baseline, 13 utilized lactose doses greater than 12 grams, comparable to one cup of milk.^{108,110,111,114,121,123-125,128,130,132,134,136,137} Hydrolyzed lactose doses typically ranged from 0-2 grams per dose. In most of the studies, the lactose dose was consumed in a single serving. In six trials, the lactose dose was administered over multiple intervals per day for at least part of the study.^{110,111,122,125,128,132}

We found insufficient evidence that lactose reduced solution/milk, with lactose content of 0-2 grams, reduced symptoms of lactose intolerance. Seven studies, representing nine comparisons that enrolled individuals who had symptoms compatible with LI reported inconsistent results that

lactose reduced preparations decreased overall symptom scores compared to controls. None of the four studies reported a significant improvement in overall symptoms compared to control preparations of up to 12 grams of lactose. However, as noted in key question 3, doses of 12 grams of lactose or less are well tolerated and produce minimal to no symptoms. When compared to controls given greater than 12 grams of lactose, only two out of five trials reported statistically significant reductions in overall symptoms with lactose reduced/hydrolyzed milk. Results for individual symptoms of abdominal pain, diarrhea, flatulence, and bloating were also inconsistent.

When we examined all included studies, regardless of symptom history, we found insufficient information from 16 (19 comparisons), mostly low quality, trials regarding the effect of hydrolyzed milk, lactase, or non-lactose preparations in reducing GI symptoms compared to lactose controls. Because these studies enrolled subjects with and without a prior history of GI symptoms compatible with LI (and did not provide results stratified by prior symptom history) they have very low applicability to the question to be addressed. Some studies did report substantial reductions (improvement from moderate and severe to mild or none, or an absolute reduction of at least 50 percent) in abdominal pain/cramping^{109,112,123,125,134} and diarrhea¹³⁶ with use of lactose reduced solution/milk, with lactose content of 0-2 grams, compared to a lactose dose of 12 grams or more. However, even in studies where symptoms were reduced statistically significant reductions were not consistently observed among all symptoms reported, or only a subset of symptoms were reported. For example, the overall symptom score was significantly reduced by 60 percent with 591 milliliters (ml) of lactose reduced milk containing 7.5 grams of lactose compared to a similar amount of milk with 30 grams of lactose¹³⁰ and by 13 percent with low lactose skim milk with 0.8-6.5 grams of lactose compared to skim milk with 6.1-49 grams of lactose,¹²² but the subjects in both studies were not symptomatic at enrollment, and improvement in individual symptoms was not provided. Mean and total symptom scores were also reduced, from 3.7 to 0.36 with 70 percent hydrolyzed milk compared to placebo with 20 grams of lactose,¹⁰⁸ but subjects were also not symptomatic at enrollment, and improvement in individual symptoms was not provided. One study reported a score of 46 for skim milk with 11.3 grams of lactose, which was reduced to a score of 17 with low lactose milk with 3.2 grams of lactose, but the difference was not statistically significant.¹³⁴ Similar reductions were seen in summed scores for abdominal pain from 43 with milk containing 25 grams of lactose to 1 with lactose hydrolyzed milk containing 1.25 grams of lactose¹²³ and a mean score for abdominal pain from 7.5 with milk containing 12 grams of lactose to 4.1 with milk containing lactase,¹⁰⁹ both in children. Again, neither study required subjects to be symptomatic at baseline. One study showed a statistically significant reduction in abdominal pain from moderate to none or mild with low lactose milk containing 2.9 grams of lactose compared to skim milk containing 28.5 grams of lactose.¹²⁵ One trial found a significantly greater percentage of subjects reporting abdominal pain and bloating compared to the 0.5 gram and 1.5 gram doses, respectively.¹¹² Compared to placebo, use of lactase supplement Lactodigest, DairyEase, or Lactaid in doses of two to four capsules/tablets when taken with 400 ml of 2 percent milk containing 20 grams of lactose reduced overall symptom scores in subjects not symptomatic at enrollment. However, more relevant to the clinical question of treatment for individuals with symptoms compatible with LI who desire to consume lactose beyond the "minimally tolerable dose," these products did not reduce symptoms when administered with a dose of 50 grams of lactose in subjects who had symptoms compatible with LI.¹³⁶ Generally, studies had small sample sizes and reporting of symptoms was variable: composite scores of four to five symptoms or individual symptoms such

as abdominal pain, diarrhea, bloating, and flatulence were reported, either as means or proportion, making pooling estimates difficult.

Prebiotics and probiotics. Trials were generally small, enrolling between nine and 28 subjects. Among the five studies reporting gender, women constituted 34 percent of the subjects.¹³⁹⁻¹⁴³ Two studies enrolled only male subjects.^{142,143} Subjects were typically young to middle-aged adults (between 18 and 45 years old), and only one study enrolled subjects older than 60 years of age.¹⁴⁴ Half of the studies reported race or ethnicity. White subjects comprised two trials,^{140,141} one study evaluated black African immigrants to France¹⁴² and one trial was conducted in Taiwan.¹¹⁷ Five of the studies were conducted in the United States,^{139,140,143-145} and two in France.^{141,142} Five trials assessed probiotic test products, prepared by adding strains of lactobacillus acidophilus, lactobacillus bulgaricus, or bifidobacterium longum to milk prior to consumption.^{117,139,140,144,145} Four studies evaluated yogurt products.^{141-143,145} Lactose malabsorption was diagnosed by the hydrogen breath test in all studies.

We found insufficient evidence to determine the effectiveness of yogurt or probiotics to improve LI symptoms. The inclusion criteria were variable: the type, source, and concentration of yogurt and probiotics studied were variable; and no two studies studied the same agent. Results either did not show a difference in symptom score or reported clinically insignificant differences, mostly in symptoms of flatulence. Symptoms of abdominal pain, diarrhea, or overall score were not improved, which may be more clinically relevant to the patients and their providers. Only one study noted that the enrolled subjects reported symptoms compatible with malabsorption of lactose prior to study entry¹⁴⁴ and reported a symptom score of 40 in groups given milk or acidophilus milk. In the remaining studies, study entry was based solely on hydrogen H₂ breath tests, and subjects were not reported to experience symptoms following ingestion of lactose. Lactose doses in the control tests were between 10 and 20 grams. Overall symptom score was reduced from 12.5 with 2 percent milk containing 20 grams of lactose to 2.8 with the same milk formulation but with added lactobacillus at 10^9 cfu/ml¹¹⁷ and from fairly strong to mild with 400 ml of bulgofilus milk (Ofilus bacteria+L. bulgaircus) compared to control (10 grams lactulose in 250 ml water), both with 18 grams of lactose.¹⁴¹ Reductions in other symptoms, such as abdominal pain and diarrhea, were either not reported, not significantly different, or of lower clinical significance or relevance. The inclusion criteria were variable, the type, source, and concentration of yogurt and probiotics studied were variable, and no two studies studied the same agent.

Other strategies. We identified three small short-term studies.^{118,146,147} We found insufficient evidence that incremental doses of lactose reduce LI symptoms. We found one cross-over study evaluating 10 days of incremental doses of lactose versus dextrose for colonic adaptation among 20 subjects with LM diagnosed on hydrogen breath tests.¹¹⁸ Most subjects had mild symptoms, even with high doses of lactose consumption. Flatulence but not abdominal pain and diarrhea were reduced. The second study evaluated colonic adaptation to lactose by comparing symptoms among 46 adults with lactose malabsorption that were fed either 34 grams of lactose or sucrose in a double blind fashion for 13 days.¹⁴⁶ The overall clinical score and individual mean scores for pain, flatulence, bloating, and borborygmi also improved, but the improvement seen in lactose and sucrose groups was similar, suggesting a placebo response. One additional study of 40 subjects with malabsorption on breath hydrogen testing evaluated rifaximin compared to lactose free diets and placebo.¹⁴⁷ Rifaximin and lactose free diets resulted in similar reductions in abdominal pain, diarrhea, bloating, and distension compared to their respective baseline values. There were no data directly comparing rifaximin to placebo or lactose-free diets.

Summary and Discussion

Our evidence synthesis reached the following major conclusions: (1) Reliable estimates of prevalence rates for LI in the United States are not currently available, though there is some evidence that the magnitude of LI will be very low in young children and remain low into adulthood for most populations of Northern European descent. For African American, Hispanic, Asian, and American Indian populations the rates of LI will likely be higher in late childhood and adulthood. (2) Evidence regarding the effect of dairy exclusion diets on long-term GI and bone health outcomes is relatively sparse in quantity and low in quality. Evidence does not strongly indicate that dairy-free diets are independently associated with poor long-term bone health outcomes, and there is no direct information on long-term GI outcomes among individuals consuming dairy-free diets. However, results from genetic association tests consistently reported decreased consumption of milk in adults with the C/C genotype compared to those with at least one T allele, suggesting that individuals with lactase nonpersistence avoid milk, presumably to reduce dairy induced GI symptoms. (3) The majority of individuals diagnosed with LI can likely tolerate up to 12 grams (equivalent to 1 cup of milk) at a given sitting with minimal to no symptoms, especially if consumed with other foods. (4) Treatment with lactose reduced milk products may result in clinically important improvements in selected GI symptoms in selected individuals diagnosed with LI or LM, but there is very little high quality data on the effect of incremental lactose loads.

Our findings have important research and clinical implications. With regard to LI prevalence estimates, most of the identified research assessed subjective symptoms in an unblinded fashion or an inability of individuals to fully absorb lactose irrespective of symptoms or lactase nonpersistence. Available data tended to be from highly selected populations and not likely representative of the overall U.S. population. Additional genetic association studies may provide a useful method to assess LI in epidemiologic studies. Dietary history assessing dairy consumption and symptoms linked to results from testing for the lactase gene might obviate the need for blinding of lactose intake.

Our findings that there is not a strong or consistent association on bone health with dairy intake is supported by a previous evidence report that concluded that the majority of findings concerning vitamin D, calcium, or a combination of both nutrients on the different health outcomes (including bone health) were inconsistent. Because the major long-term health concern of dairy exclusion diets is the potential for intake of calcium below recommended dietary levels, future research is required to clarify whether populations that consume dairy-free diets have adverse bone health outcomes, particularly fractures. We found that dairy interventions in healthy children with low baseline milk intakes may result in short but not long-term improvement of bone mineral content and density. Adults with lactose free or low lactose diet may have increased risk of bone fractures. Low and inconsistent evidence suggested that adults with milk intolerance and malabsorption had greater odds of fractures and worse bone outcomes. Adult women with low childhood and lifetime milk intake, lactose malabsorption, and C/C genotype had greater risk of osteoporosis and fractures. However, studies did not find significant association with lactose metabolism and bone health in men. There was little data on African Americans. Additional information would be important because African Americans have a higher prevalence of LI and likely lower consumption of dairy products, yet they have lower rates of bone health outcomes of interest for this report. Children with low baseline calcium

consumption may benefit from increased lactose intake. It is not clear if increased milk consumption in healthy adult women with low childhood and lifetime milk intake, LM, or C/C genotype reduces the risk of osteoporosis and fractures.

Our findings can aid patients and practitioners in clinical management of individuals diagnosed with lactose intolerance. The preponderance of evidence indicates individuals diagnosed with LI can be informed that they can ingest 12 grams of lactose (1 cup of milk) as a single dose (particularly if taken with food) with no or minor symptoms. Therefore, most individuals (either self or clinically diagnosed) can consume a sufficient amount of dairy products each day to meet minimum recommendations without incurring GI symptoms. However, as the dose is increased above 12 grams, these individuals can be informed that intolerance becomes more prominent, with single doses of 24 grams usually yielding appreciable symptoms. There is some evidence that if 24 grams of lactose are distributed throughout the day, many lactose malabsorbers will tolerate this dosage. Lactose in a dose of 50 grams induces symptoms in the vast majority of subjects. No studies assessed if lactose malabsorbers of differing ethnicities have differing tolerance to lactose. There was no data on the relationship of age or sex to the quantity of lactose that can be tolerated.

Advice regarding additional management strategies is hampered from the lack of study uniformity in design and methodology. We caution that the criterion of being symptomatic at baseline was found in only a few studies. This makes comparison of symptoms at the end of trial difficult across studies. Most studies had an 8-hour recording period, and it is difficult to generalize these findings to individuals with chronic relapsing remitting problems with a constellation of symptoms. While it seems logical that consuming lactose reduced products (i.e. to less than 12 grams of lactose) would reduce or prevent LI symptoms, the evidence was insufficient that products, as tested, provide this effect.

Key Question 5: What are the future research needs for understanding and managing lactose intolerance?

We recommend that future prevalence studies be derived from population-based samples that include adequate distributions across ages and ethnic variation in order to assess the effects of these factors. Efforts are needed to account for possible placebo effects in the reporting of symptoms. The best mechanisms available for accounting for placebo effects would be to conduct blinded challenges with and without lactose and to assign the difference in reported symptoms as the true prevalence due to the lactose challenge. Double blind placebo controlled RCTs of individuals examining the effect of treatment strategies that enroll subjects with clearly documented LI are needed. Standardized, validated outcome reports are needed. Additional work on what constitutes a meaningful challenge dose should also be conducted. We recommend that research on lactose intolerance take into account the prevalence of symptoms that might be expected following doses of lactose that would be consumed during a normal diet (e.g., 1 cup or 12 grams) as compared to extreme doses of lactose that are comparable to getting a full day's worth of calcium from a one-time consumption of milk (50 gram load at a single sitting).

We recommend that future research investigate the association between lactose and dietary calcium intake and patient outcomes in patients with lactose intolerance lactose free diet compared to age, gender, and race/ethnicity matched controls. We recommend that the sources of dietary calcium from nondairy products and from nutritional supplements be examined separately and in interaction with other dietary patterns (food synergy).¹⁴⁸⁻¹⁵⁰ Bone health in

treated patients with LI is unknown. Length and doses of dairy products, probiotics, and plant calcium sources, as well as patient adherence to the recommended treatment regimes may modify the association and should be examined in future research. We recommend that future studies examine intermediate outcomes such as improvement in bone density and mineral content but, more importantly, clinical outcomes such as the incidence of osteoporosis and fractures. We recommend that other health outcomes include obesity, diabetes, cardiovascular diseases, and cancer in treated and untreated lactose intolerant patients in comparison with the general population.

Additional studies are required to accurately diagnose the overlapping symptoms of LI from other GI disorders (especially IBS), determine the health consequences of low lactose diets, and identify methods to improve patient and provider information about the diagnosis and management of LI versus other GI symptom based conditions (especially functional bowel or celiac disease) versus LM.

It is not clear to what extent restriction in intake of milk is from symptoms of LI versus reasons unrelated to symptoms, such as taste, caloric intake, or cultural factors. To the extent that milk avoidance is unrelated to LI, lactose reduced milk is not going to enhance ingestion. Thus, we believe a crucial question is to determine to what extent symptoms of LI limit the ingestion of milk or milk related products. Information on this could be obtained by studies in which lactose malabsorbers to avoid milk are provided with lactose containing and lactose hydrolyzed diets to determine if ingestion of milk and milk related products is increased by reduction of lactose content. To the extent that milk intake is reduced due to lactose intolerance symptoms, the next important question to answer is if there are long-term health consequences of limiting lactose intake.

Evidence Report

Chapter 1. Introduction

Milk and milk products contain high concentrations of the disaccharide lactose (galactose and glucose linked by a beta-galactoside bond). Intestinal absorption of lactose requires that the disaccharide be hydrolyzed to its component monosaccharides, both of which are rapidly transported across the small bowel mucosa. A brush border beta-galactosidase, lactase, carries out this hydrolysis. While infants virtually always have high concentrations of lactase, sometime after weaning a genetically programmed reduction in lactase synthesis results in very low lactase activity in some adult subjects, a situation known as lactase nonpersistence.

Lactase nonpersistence results in incomplete digestion of an ingested load of lactose, hence lactose is malabsorbed and reaches the colon. If sufficient lactose enters the colon, the subject may experience symptoms of abdominal pain, bloating, excess flatulence, and diarrhea, a condition known as lactose intolerance (LI). Diseases of the small bowel mucosa (infection, celiac disease) may also be associated with low brush border lactase, with resultant lactose malabsorption (LM) and LI.

The terminology involved in lactose absorption/intolerance is as follows:

- a) Lactase nonpersistence (or lactase insufficiency) indicates that brush border lactase activity is only a small fraction of the infantile level, a condition documented by analysis of brush border biopsies. Recently it has been shown that a genotype (C/C) of the lactase promoter gene is responsible for lactase nonpersistence, and demonstration of this genotype can be used as indirect evidence of lactase nonpersistence.
- b) Lactose malabsorption indicates that a sizable fraction of a dosage of lactose is not absorbed in the small bowel and thus is delivered to the colon. Since such malabsorption is virtually always a result of low levels of lactase, there is a nearly one to one relationship of lactase nonpersistence (or deficiency) and LM. LM is objectively demonstrated via measurements of breath H₂ or blood glucose concentrations following ingestion of a lactose load.
- c) Lactose intolerance indicates that malabsorbed lactose produces symptoms (diarrhea, abdominal discomfort, flatulence, or bloating). It should be stressed that this symptomatic response to LM is linked to the quantity of lactose malabsorbed (as well as other variables), i.e., ingestion of limited quantities of lactose does not cause recognizable symptoms in lactose malabsorbers, while very large doses commonly induce appreciable LI symptoms. As a result, the prevalence of lactase nonpersistence or LM could far exceed the prevalence of LI symptoms in population groups ingesting modest quantities of lactose.

A public health problem may arise when large numbers of individuals diagnose themselves as being lactose intolerant. However, these self-identified lactose intolerant individuals may actually be lactase persisters. Some of these lactase persisters (and even lactase nonpersisters) may mistakenly ascribe the symptoms of undiagnosed irritable bowel syndrome (IBS) or other intestinal disorders to LI. Given that the relatively nonspecific abdominal symptoms caused by IBS and lactose malabsorption are extremely susceptible to the placebo effect, reliable demonstration of LI requires double-blind methodology.

The problem may become intergenerational when self-diagnosed lactose intolerant parents place their children on lactose restricted diets (even in the absence of symptoms) or use

Appendixes and evidence tables cited in this report are available at http://www.ahrq.gov/downloads/pub/evidence/pdf/lactoseint/lactint.pdf.

enzymatic replacement in the belief that the condition is hereditary. Children and adults with lactose intolerance may avoid dietary milk intake to reduce symptoms of intolerance. Since the avoidance of milk and milk containing products can result in a dietary calcium intake that is below recommended levels of 1,000 milligrams (mg) per day for men and women and 1,300 mg for adolescents, osteoporosis and associated fractures secondary to inadequate dietary calcium is the perceived major potential health problem associated with real or assumed lactose intolerance.

Current dietary recommendations suggest consuming 3 cups/day of fat-free or low-fat milk or equivalent milk products. This amount is equivalent to about 50 grams of lactose, which we defined to be the threshold of minimum tolerance. We defined LI to be present when ingestion of 50 grams of lactose (or less) as a single dose by a lactose malabsorbing subject induces gastrointestinal (GI) symptoms not observed when the subject ingests an indistinguishable placebo.

Because ingesting smaller portions over the course of the day may minimize potential problems with larger acute lactose loads, the above definition of LI may miss lactose malabsorbers who ingest smaller dosages of lactose. The prevalence of clinically important LI requires demonstration that the quantity of lactose that subjects actually ingest (or wish to ingest) causes symptoms in placebo controlled experiments.

Treatment to reduce lactose exposure, while maintaining calcium intake from dairy products, consists of a lactose restricted diet or the use of milk in which the lactose has been prehydrolyzed via treatment with lactase supplements. Lactase supplements taken at the time of milk ingestion also are commercially available.

This report was commissioned as background material for a National Institutes of Health (NIH) and Office of Medical Applications of Research (OMAR) Consensus Development Conference on Lactose Intolerance and Health to address the following key questions:

Understanding the terminology of lactose-related "problems" is important and outlined as follows:

- 1. Lactase deficiency low concentrations of lactase in the small intestinal brush border relative to the concentrations observed in infants.
- 2. Lactose malabsorption failure of the small bowel to absorb the bulk of an ingested load of lactose.
- 3. Lactose intolerance a symptomatic response to malabsorption of lactose.

Lactase Deficiency

There are multiple causes of lactase deficiency. Congenital lactase deficiency, a very rare condition in which lactase synthesis is negligible at birth, results from the inheritance of two defective alleles of the lactase transcribing gene located on chromosome 2. Secondary lactase deficiency occurs in diseases that damage the brush border, such as celiac disease or intestinal infections. This deficiency usually is reversible with recovery from the disease. Lactase nonpersistence is a condition in which lactase synthesis is normal at birth and throughout infancy. However, after weaning, lactase synthesis declines, and by adulthood brush border lactase concentrations are only about 10 percent of the infantile level. This nonpersistence of lactase synthesis, which occurs despite continued exposure to milk or lactose, is present in about 70 percent of the world's adult population. This review will focus solely on the problems associated with lactase nonpersistence.

Lactase nonpersistence versus persistence has been shown to be a function of a lactose promoter region located upstream from the lactase gene. In lactose nonpersistent subjects the activity of this promoter is programmed to decline markedly after weaning, with a resultant decline in lactase synthesis. Several population groups, most prominently individuals of northern European extraction, have mutations of this promoter which permits it to remain active throughout life. In northern Europeans, a single nucleotide thymine for cytosine substitution in the promoter region allows this gene to retain activity throughout adulthood with resultant lactase persistence. Lactose nonpersisters have a C/C genotype whereas persisters have a C/T or T/T genotype (the C \rightarrow T mutation is a dominant trait).

Direct assessment of brush border lactase levels requires analysis of biopsies of small bowel mucosa via either measurement of enzymatic activity or histochemical staining for lactase. Genetic assessment of the C/T promoter area recently has become available. The complexity and expense of these techniques has limited their application, and information concerning the lactase nonpersistence/persistence state of individuals largely has been inferred from measurements of lactose absorption. The Digestive Diseases Clearinghouse of the National Institute of Diabetes, Digestive and Kidney Diseases states that 30 million to 50 million individuals in this country and about 4 billion people worldwide are lactase nonpersisters. Many of these individuals belong to minority groups such as Asians, African Americans, Hispanics, Native Americans, Alaskan Natives, and Pacific Islanders. However, lactase nonpersistence is also observed in a sizable fraction of Caucasians of southern European and Mediterranean origin.

Lactose Malabsorption

Multiple tests have been employed to assess the ability of a subject to absorb lactose. Such testing initially employed measurements of the rise in blood glucose observed after ingestion of a large (50 gram) dose of lactose, the lactose content of one quart of cow's milk. A rise of blood glucose of <20 mg was used as evidence of lactose malabsorption. This test largely has been supplanted by the hydrogen H₂ breath test, which assesses breath H₂ concentration following ingestion of a 50 gram dose of lactose. A rise in breath H₂ signifies that lactose has reached the colonic bacteria and hence was malabsorbed. Various lactose dosages, times of breath collection, and breath H₂ increases have been employed in this test, and the accuracy of hydrogen H₂ breath testing for lactose malabsorption has never been precisely determined. Nevertheless, this simple noninvasive test has been widely employed and much of our knowledge concerning the prevalence of lactose malabsorption in various population groups, as well as the ability of individual patients to absorb lactose, has been obtained via hydrogen H₂ breath testing.

Lactose Intolerance

Lactose intolerance indicates that malabsorption of lactose results in symptoms of diarrhea, flatulence, bloating, or abdominal discomfort. While LM and LI frequently are used interchangeably, the demonstration that an individual malabsorbs lactose does not necessarily indicate that the subject will be symptomatic. The likelihood that a lactose malabsorber will perceive symptoms after ingestion of lactose is a function of many variables, including the dosage of lactose, lactase activity of the mucosa, foods co-ingested with lactose, the lactose fermentation pathways of the colonic flora, and the sensitivity of an individual's colon to lactose malabsorption. Of particular importance is the dosage of lactose. Intolerance to supra-

physiological loads of lactose (such as were employed in the lactose tolerance test) does not necessarily indicate that subjects will be symptomatic with a smaller, more physiological dosage. Thus, the dosage of lactose that causes symptoms is a major consideration in determining the importance of lactose as a clinical problem. Another important question is the extent to which the colon of select individuals might be particularly sensitive to lactose and/or its bacterial metabolites; e.g., are patients with IBS unusually susceptible to lactose induced symptoms?

Treatment of Lactose Intolerance

LI may be self-diagnosed or diagnosed by a clinician based on historical information and/or the demonstration of lactose malabsorption. Blinded evaluation to document the role of lactose in a patient's symptomatology is not employed. As a result, the subject's unblinded response to a reduction in lactose intake is the standard means of establishing the diagnosis of lactose intolerance. Treatment to reduce lactose exposure consists of a lactose restricted diet or the use of lactase supplements. The former may involve the avoidance of milk and milk-containing foods or the use of milk in which the lactose has been pre-hydrolyzed via treatment with lactase. Lactase supplements taken at the time of milk ingestion also are commercially available.

Health Outcomes of Dairy Exclusion Diets

As described above, gastrointestinal symptoms are the main presenting clinical symptoms of LI and a major reason that individuals are presumed to be lactose intolerant. In attempts to reduce these symptoms, many exclude dairy from their diet. Others avoid dairy for cultural or health belief reasons (vegans), even if they do not have symptoms of LI. Osteoporosis and associated fractures secondary to inadequate dietary calcium is the perceived major long-term health outcome of interest associated with real or assumed LI, since the avoidance of milk and milk containing products usually results in a dietary calcium intake that is well below recommended levels of 1,000 mg per day for men and women and 1,300 mg for adolescents. Women who are pregnant or breastfeeding need between 1,000 and 1,300 mg of calcium daily. Because dairy foods are the major source of dietary calcium intake (in the absence of supplementation), dietary recommendations suggest consuming 3 cups/day of fat-free or low-fat milk or equivalent milk products. This amount could be ingested over the course of the day (e.g., 1 cup three times per day with each meal) to minimize potential problems with larger acute lactose loads. The recommended calcium intake by age group is shown in Table 1. Table 2 shows examples of calcium content in common foods.

Age Group	Amount of Calcium to Consume Daily, Age Group in Milligrams (mg)
0-6 months	210 mg
7-12 months	270 mg
1-3 years	500 mg
4-8 years	800 mg
9-18 years	1,300 mg
19-50 years	1,000 mg
51-70+ years	1,200 mg

Table 1. Recommended calcium intake by age group

Source: Adapted from Dietary Reference Intakes, 2004, Institute of Medicine, National Academy of Sciences.

Table 2. Calcium content in common foods

Nonmilk Products	Calcium Content
Rhubarb, frozen, cooked, 1 cup	348 mg
Sardines, with bone, 3 oz.	325 mg
Spinach, frozen, cooked, 1 cup	291 mg
Salmon, canned, with bone, 3 oz.	181 mg
Soy milk, unfortified, 1 cup	61 mg
Orange, 1 medium	52 mg
Broccoli, raw, 1 cup	41 mg
Pinto beans, cooked, 1/2 cup	40 mg
Lettuce greens, 1 cup	20 mg
Tuna, white, canned, 3 oz.	12 mg
Milk and Milk Products	
Yogurt, with active and live cultures, plain, low-fat, vitamin D-fortified, 1 cup	415 mg
Milk, reduced fat, vitamin D-fortified, 1 cup	285 mg
Swiss cheese, 1 oz.	224 mg
Cottage cheese, ½ cup	87 mg
Ice cream, 1/2 cup	84 mg

Source: Adapted from U.S. Department of Agriculture, Agricultural Research Service. 2008. USDA National Nutrient Database for Standard Reference, Release 21.

Tolerable Dose of Lactose

Symptoms induced by lactose malabsorption (lactose intolerance) result from: (a) fluid osmotically "held" in the gut by nonabsorbed lactose and its bacterial metabolites and (b) gases released by the bacterial fermentation of lactose. Thus, unlike an allergic reaction that may be triggered by trivial doses of the allergen, a symptomatic response to LM requires that the mass of lactose reaching the colon be sufficient to hold enough water to induce diarrhea and/or permit gas production of a magnitude that causes abdominal pain, distention, or flatulence. It follows that very low doses of lactose should be tolerated without symptoms, while very large doses should routinely induce symptoms. Defining the dosage that is tolerable in lactose malabsorbers is crucial to determining the clinical importance of LM as well the prevalence of LI.

A variety of physiological differences between individuals indicates that there may be sizable individual differences in the dose of lactose that are tolerated by subjects with LM. Lactase nonpersistent subjects retain a low, but readily measureable, concentration of lactase in the brush border of their small bowel, and intubation studies have shown that these subjects are capable of absorbing variable amounts (mean: about 40 percent) of a 12 gram dose of lactose. The kinetics of this digestion have not been studied, but it seems likely that the 12 gram dose of lactose saturates the digestive activity of the gut, such that the percentage absorption would decline with increasing lactose loads. The tests employed to diagnose LM are qualitative and provide no information on the actual quantity of lactose not absorbed. It is possible that there are appreciable differences in their ability to digest and absorb a given dose of lactose. Differences in small bowel transit time (partially a function of gastric emptying) could affect the ability of this limited lactase activity to act on luminal lactose.

If the osmotic load created by nonabsorbed lactose was simply a function of the amount of lactose reaching the colon, the potential for nonabsorbed lactose to increase fecal water and induce diarrhea would be predictable: a gram of lactose is equivalent to 3 mosms and fecal water

is isotonic (about 300 mosm/l). Thus, 12 grams of lactose (36 mosm), the quantity in 1 cup of milk, would osmotically hold 36/300 of a liter of fluid in the lumen or about 120 ml. Normally, humans excrete about 100 ml of fecal water each day, and increasing this quantity by 120 ml would yield a loose stool but not severe diarrhea. However, the vast majority of malabsorbed lactose is fermented by the colonic bacteria to short chain organic acids, which are rapidly taken up by the colonic mucosa. When relatively low amounts of lactose reach the colon, fermentation and subsequent absorption of lactose metabolites may be sufficiently rapid to remove all lactose and its metabolites from the fecal stream, thus protecting the subject from lactose-induced diarrhea. However, as the lactose load increases, the production of bacterial metabolites may outstrip the ability of the colonic mucosa to remove these metabolites. In this situation, bacterial metabolism increases the osmotic load over that of lactose with a resultant increase in fecal volume. Thus, differences in fecal bacterial metabolism, colonic mucosal function, and colonic transit time influence the susceptibility of individual subjects to develop diarrhea following malabsorption of lactose.

Colonic bacteria ferment lactose via gas producing and nongas producing pathways. Adaption of the colonic flora via a shift to nongas producing pathways is considered to be the explanation for the decreased H₂ excretion that occurs following daily exposure to large doses of lactose. This fermentation pathway could reduce the distention and flatulence noted with lactose malabsorption. The quantitatively important gases directly released during fermentation of lactose are carbon dioxide (CO₂) and hydrogen gas (H₂). The third quantitatively important gas resulting from fermentation is methane (CH₄), a product of methanogenic bacteria that utilize preformed H₂ and CO₂ to synthesize CH₄, a reaction that results in a fivefold reduction in gas volume (1 CO₂ + 4 H₂ \rightarrow 2 H₂O + 1 CH₄). In addition, several other bacterial reactions utilize H₂, and H₂ released from fecal material is only a small fraction of that produced. After leaving the feces, CO₂ is very rapidly absorbed across the intestinal mucosa; H₂ and CH₄ are also absorbed, albeit at a slower rate than CO₂. The luminal gases that escape metabolism and absorption are excreted per the anus and thus have the potential to increase flatus volume and frequency. Since there are individual differences in the gas producing and consuming reactions, it would be expected that the volume of luminal gas resulting from malabsorption of a given quantity of lactose might vary widely from one subject to the next.

Lastly, individuals differ in their response to colonic distention. Subjects with a "hypersensitive" colon may rapidly propel nonabsorbed lactose and its metabolites through the colon with resultant diarrhea and flatulence, while slower transit in the less sensitive colon could allow for more complete absorption of the metabolites, hence no diarrhea or flatulence. Similarly, the hypersensitive colon might perceive discomfort with a degree of distention that was imperceptible to subjects with a less sensitive colon.

The above theoretical discussion suggests that there could be wide individual differences in the daily dose of lactose that is tolerable to subjects with lactose nonpersistence. Elucidation of this tolerable dose can only be obtained from a study of the subjective response of subjects to ingestion of known dosages of lactose. Some of the many factors that could influence the results of such studies are:

1. Psychological – The perception of symptoms such as bloating and discomfort resulting from dietary manipulations is very susceptible to psychological factors. Thus, reliable testing requires placebo controlled, double-blind methodology.

- 2. Form that lactose is administered or restricted The dietary load of lactose, rather than that of milk, should be manipulated to ensure that intolerance symptoms result from lactose rather than some nonlactose fraction of milk.
- 3. Timing of lactose ingestion Distributing lactose ingestion throughout the day very likely results in fewer symptoms than a similar quantity of lactose taken as a single dose.
- 4. Food co-ingested with lactose Food co-ingested with lactose would tend to reduce the rate of gastric emptying, which would slow the rate that lactose is presented to the small bowel and, hence, increase the fraction of lactose digested and slow the rate of presentation of unabsorbed lactose to the colon.
- 5. Amount of lactose routinely ingested in diet Some studies indicate that chronic ingestion of appreciable doses of lactose increases tolerance to lactose.
- 6. "Sensitivity" of the colon Subjects with a "hypersensitive" colon (i.e., IBS subjects) might be more susceptible to lactose-induced symptoms than are subjects who do not have IBS.

Strategies to Manage Individuals with Diagnosed Lactose Intolerance

Lactose is a simple disaccharide composed of glucose and galactose linked by a beta 1,4 bond. Intestinal brush border synthesizes lactase, an enzyme that is able to cleave the beta 1,4 bond. This hydrolysis is required for the intestinal absorption of lactose.

Probiotics are live microorganisms that are ingested to prevent or treat disease. The current definition by the Food and Drug Administration and the World Health Organization is "Live microorganisms which, when administered in adequate amounts, confer a health benefit on the host." These microorganisms are a heterogeneous group that are nonpathogenic and have beta-galactosidase or lactase intracellularly and may aid in the digestion of lactose ingested by the host. These microorganisms can be added to food products, such as milk and yogurt, or used as supplements. Examples of commonly used probiotics include lactobacillus, bifidobacterium, and saccharomyces. Enzyme replacement therapy with lactase from nonhuman sources to hydrolyze lactose in another important approach to preventing lactose intolerance. There are multiple commercially available lactase supplements containing variable amounts of beta-galactosidase from a variety of sources. In addition, lactose reduced milk is also available commercially, with lactose content of 5 percent to 90 percent of regular milk.

Probiotics and lactase supplements are often regulated as dietary supplements rather than pharmaceuticals or biological agents. Hence, there is no requirement to demonstrate efficacy, purity, potency, or safety prior to marketing probiotics and supplements. The access to the World Wide Web and direct consumer marketing has inundated the public with promotional information, while scientific evidence to support use has been largely overlooked.

Another approach in management of lactose intolerance is to increase the lactose load steadily in one's diet, giving the colon time to adapt. This is supported by the observation that introduction of lactose to diet causes temporary and transient symptoms in individuals.⁴⁹ Since lactase from intestinal brush border is not an inducible enzyme, the reduction in symptoms may be explained by colonic adaptation. The time frame is approximately 1 week, as shown by Perman et al.¹⁵¹ that demonstrated increased beta-galactosidase activity and lactulose catabolism in the feces of healthy adults who consumed 40 gm lactulose per day for 1 week.

Other strategies for management of lactose intolerance include gut decontaminating agents and anti-microbials, such as rifaximin.

Key Questions Addressed in this Report

- 1. What is the prevalence of lactose intolerance? How does this differ by race, ethnicity, and age?
- 2. What are the health outcomes of dairy exclusion diets?
 - In true lactase nonpersisters.
 - In undiagnosed or self-identified lactose-intolerant individuals.
 - How does this differ by age and ethnicity?
 - Health outcomes to include: Bone health osteoporosis, fracture, bone density, bone mass; and gastrointestinal symptoms abdominal pain, diarrhea, nausea, flatulence, bloating.
- 3. What amount of daily lactose intake is tolerable in subjects with diagnosed lactose intolerance?
 - How does this differ by age and ethnicity?
 - What are the diagnostic standards used?
- 4. What strategies are effective in managing individuals with diagnosed lactose intolerance?
 - Commercially available lactase
 - Prebiotics and probiotics
 - Incremental lactose loads for colonic adaptation
 - Other dietary strategies
- 5. What are the future research needs for understanding and managing lactose intolerance?

Chapter 2. Methods

Overview

Analytic Framework

We followed the analytic framework (modified from the U.S. Preventive Services Task Force)⁸ to determine causality between treatments and patient outcomes and adverse events in patient subpopulations, including age, race, and ethnic subgroups. Probabilities of diagnosis, treatment, and outcomes were analyzed based on the published literature.

Figure 1. Analytic framework

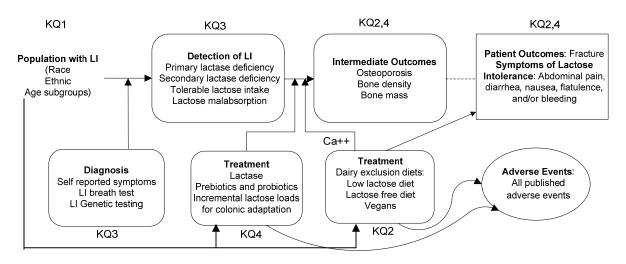


Figure 1 describes target population and also includes individuals with self reported LI (regardless of symptoms) as well as individuals with clinically diagnosed LI, which may include those with lactose malabsorption, lactase nonpersistence, etc. Figure 1 also gives information about research questions:

- KQ1. What is the prevalence of lactose intolerance?
- KQ2. What are the intermediate and clinical outcomes of lactose free or low lactose diets?
- KQ3. What amount of daily lactose intake is tolerable in subjects with diagnosed lactose intolerance?
- KQ4. What are the intermediate, clinical, and adverse outcomes after treatments for lactose intolerance?

In the clinical situation, a graduated definition of a potentially lactose intolerant subject, might be as follows:

1. The quantity of lactose routinely ingested by the individual that causes symptoms.

Appendixes and evidence tables cited in this report are available at http://www.ahrq.gov/downloads/pub/evidence/pdf/lactoseint/lactint.pdf.

- 2. The quantity of lactose ingested in some situations by the individual causes the above symptoms.3. The quantity of lactose that the individual would like to ingest (but does not due to fear of symptoms) causes the above symptoms.
- 4. The quantity of lactose ingested in the course of obtaining 1,500 mg/day of calcium entirely via lactose-containing dairy products causes the above symptoms.

A confounding problem is that factors other than simply the quantity of lactose ingested might influence a subject's symptomatic response, i.e., the form in which lactose is ingested (ice cream versus milk, etc.), the coingestion of nonlactose containing foods, the nonspecificity of symptoms, and the large placebo response potentially observed.

Criteria for Inclusion/Exclusion of Studies in Reviewing and Searching for the Evidence: Literature Search Strategies for Identification of Relevant Studies to Answer the Key Questions

General Inclusion Criteria

We included original observational studies that examined prevalence, symptoms, and outcomes in different age, gender, racial, and ethnic groups; published in the English language; randomized controlled clinical trials (RCTs) that examined different treatment options or doses of lactose loads in patients with LI or LM; and large observational studies in individuals with LI, LM, lactase nonpersistence, or reduced dairy intake that performed at least one strategy to reduce bias. We limited our search to studies published from 1967 to November 2009. We excluded studies that were published in non English languages and small case reports or descriptive case series with less than 100 subjects unless there are no reliable data from other higher quality studies. Because this report is to be used for a U.S. NIH Consensus Conference report we emphasized U.S. based population studies. We excluded populations with other GI disorders, including individuals diagnosed with IBS, inflammatory or infectious bowel diseases, or milk allergies. We excluded children younger than 4 years of age.

Key Question 1: What is the prevalence of lactose intolerance? How does this differ by race, ethnicity, and age?

Study eligibility. We included studies if: (1) they were original research articles, (2) they presented prevalence data related to nonacute LI or LM, including self-reported symptoms, symptoms following a lactose challenge, symptoms following a placebo controlled and blinded lactose challenge, lactose malabsorption via a hydrogen breath test following a lactose challenge, hypolactasia defined by biopsy or genetic tests for adult-type hypolactasia, (3) the study population was not primarily secondary lactose intolerance related to other conditions or treatments, and (4) only results for those greater than 1 year of age. Since the focus of this report is to provide evidence most relevant for a U.S. population, all studies with a sample size greater than 50 that met the previous criteria were included if the study reported results from a U.S.

population. Only larger studies (at least 100 participants) of populations outside of the United States were included.

To the extent that evidence of reliable estimates of LI is missing, we reviewed the evidence of prevalence of lactose malabsorption, lactase nonpersistence (adult-type hypolactasia) and self-reported symptoms following lactose consumption.

Population. We included persons older than 4 years of age.

Conditions. We defined lactose intolerance to be present when ingestion of 50 grams of lactose (or less) as a single dose by a lactose malabsorbing subject induces GI symptoms (abdominal pain, bloating, diarrhea, nausea, flatulence) not observed when the subject ingests an indistinguishable placebo. The 50 gram dose of lactose, the quantity present in a quart of milk, was selected because this quantity of milk provides the maximal recommended daily intake of calcium (1,500 mg), and this dosage approaches the maximal daily volume of milk likely to be ingested by most Americans (http://digestive.niddk.nih.gov/ddiseases/pubs/lactoseintolerance/). As discussed previously, LI defined in this way does not indicate that intolerance symptoms necessarily will be recognizable when these subjects ingest smaller dosages of lactose (as does the vast majority of the U.S. population). The prevalence of clinically important LI requires demonstration that the quantity of lactose that subjects actually ingest (or wish to ingest) causes symptoms in placebo-controlled experiments. We excluded congenital lactase deficiency, developmental lactase deficiency among pre-term infants, milk allergies commonly seen in infants, and acute lactose intolerance (<30-60 days duration) due to such things as antibiotic use or illness.

Disease severity. Lactose malabsorption is the physiologic problem that manifests as LI and is attributable to an imbalance between the amount of ingested lactose and the capacity for lactase to hydrolyze the disaccharide.⁷ LM indicates that a sizable fraction of a dosage of lactose is not absorbed in the small bowel and thus is delivered to the colon. We defined severity of LM according to the amount of consumed lactose (desired or required to meet established dietary needs) before experiencing clinical symptoms of LI. Since such malabsorption virtually always is a result of low levels of lactase, there is a nearly one to one relationship of lactase nonpersistence (or deficiency) and LM. LM is objectively demonstrated via measurements of breath H_2 or blood glucose concentrations following ingestion of a lactose load. We analyzed severity of lactose intolerance according to criteria from diagnostic tests: lactose intolerance breath test: increase from baseline in hydrogen + methane (in parts per million [ppm]) by 20-38 ppm as mild and >39 as severe LI.

We defined lactase nonpersistence according to presence of lactase enzyme on intestinal biopsy and according to the presence of the C/C genotype of the lactase promoter gene with genetic testing using restriction fragment length polymorphism or by DNA Sequencing to detect single-nucleotide polymorphisms (C-13910T, G-22018A) located upstream of the lactase gene within the gene MCM6.

We reviewed differences in prevalence estimates based on different definitions of LI:

• Primary lactase deficiency, a genetically determined decrease or absence of lactase is noted, while all other aspects of both intestinal absorption and brush border enzymes are normal. Primary lactase deficiency is attributable to relative or absolute absence of lactase that develops in childhood at various ages in different racial groups and is the most common cause of LM and LI. Primary lactase deficiency is also referred to as adult-type hypolactasia, lactase nonpersistence, or hereditary lactase deficiency.

• We excluded individuals if secondary lactase deficiency occurs in association with small intestinal mucosal disease with abnormalities in both structure and function of other brush border enzymes and transport processes. Secondary lactase deficiency is often seen in celiac sprue.

Comorbidities, patient demographics. We attempted to review differences in prevalence in individuals of different age groups defined as: Preschool Children: 4-5 years, Children: 6-12 years, Adolescents: 13-18 years, Adults: 19-44 years, Middle Aged: 45-64 years, Aged: 65+ years, and Elderly Adults: 80 and over.

We attempted to review differences in prevalence of LI in patients of different raceethnicity groups defined as: Continental Africans, Asians and Europeans, African Americans, Arabs, Caucasians, Arabs, Asian Americans, and Hispanic Americans. We included studies of patients with LI and all comorbidities except acute diseases, treatment of which could cause secondary LI.

Outcomes.

Prevalence of LI. We reported prevalence according to: (a) patient reported diagnosis of LI, (b) clinician diagnosis of LI, and (c) absolute difference in prevalence of individuals with symptoms as derived from randomized controlled blinded trials conducted in subjects diagnosed with LI. We compared outcomes between individuals with a diagnosis of LI receiving blinded lactose (at varying doses) and control interventions, as well as the outcome from blinded RCTs, comparing outcomes in subjects with diagnosed LI versus control subjects. We assessed the prevalence of LM by evaluating studies using breath hydrogen measures.

Glucose tolerance testing is rarely used clinically today, and studies assessing this method for evaluating LM were excluded. Studies assessing only intestinal biopsies were reviewed for quality and applicability.

A critical aspect of this question was to clearly define and differentiate between: (1) lactase nonpersisters, (2) lactose malabsorbers, and (3) lactose intolerance.

LI is the key component of this question and conference. Identifying a gold-standard definition of LI is critical and difficult. There is no objective laboratory test (intestinal biopsies are rarely done and only assess lactase enzyme levels; physiologic tests: e.g., hydrogen breath tests measure LM to a laboratory challenge and need to be evaluated to determine whether they accurately identify clinically relevant LI.

We defined LI to be present when ingestion of 50 grams of lactose (or less) as a single dose by a lactose malabsorbing subject induces gastrointestinal symptoms not observed when the subject ingests an indistinguishable placebo.

We evaluated prevalence according to different populations and methods of assessment with a particular focus on presence or absence of specific symptoms among individuals participating in blinded RCTs evaluating LI. While assessing prevalence in RCTs typically is not done to assess prevalence, we believe that patient reported symptoms and resolution of symptoms in the absence of placebo controlled trials are not reliable.

Key Question 2: What are the health outcomes of dairy exclusion diets?

Population. We included populations that consumed or were likely to consume dairy free or low dairy diets and reported on long-term GI and bone outcomes. We excluded individuals with

irritable bowel syndrome or other GI disorders, such as infectious or inflammatory diarrhea. We excluded populations with children under age 4.

Interventions. We defined dairy exclusion diets as low lactose diets that generally eliminate only milk and milk products or lactose free diets that eliminate all lactose products, including foods that are prepared with milk, both at home and in commercially packaged foods. We included studies with the following comparators: placebo or regular diet. We defined interventions when patients followed lactose free diets prescribed by health care professionals. We defined exposure when subjects followed low lactose or lactose free diets without recommendations from health care professionals. We included indirect evidence of the effect of dairy exclusion on health outcomes by including studies of populations known or suspected of having low dairy intake (e.g., diagnosis of LI/LM, lactase nonpersistence based on intestinal biopsy or genetic test association for lactase nonpersistence) even in the absence of specific documentation of amount of lactose intake. We assessed associations between lactose intake and factors associated with low lactose intake on GI symptoms or bone health, including clinical (fracture) and intermediate outcomes (osteoporosis, bone mineral density, and content).

Outcomes.

Primary bone outcomes. Fracture.

Secondary bone outcomes. Osteoporosis, bone density, bone content.

Primary gastrointestinal outcomes. Abdominal pain, diarrhea, nausea, flatulence, bloating. Osteoporosis was defined according to World Health Organization Criteria¹⁻³ as a BMD 2.5 standard deviation or more below the young average value in women and men.⁴ Osteopenia was defined as a BMD 1-2.5 standard deviation below the population average.⁵

We used reference data on femur bone mineral content and density of noninstitutionalized adults in the United States from the third National Health and Nutrition Examination Survey that collected dual energy x-ray absorptiometry in the nationally representative sample of 14,646 men and women 20 years of age and older.⁶

Adverse events. All published adverse events.

Timing. We included prospective and retrospective studies with duration of followup long enough to detect long-term differences in outcomes (5 years for fractures, 1-2 years for secondary bone outcomes, and greater than 1 month for GI symptoms). We evaluated the impact of lactose exclusion diets on shorter-term (<1 month) patient reported GI symptoms from observational and interventional studies among individuals with both LI and non LI controls. GI outcomes from RCTs with shorter duration followup are reported in Key Questions 3 and 4.

Setting. We included studies in primary and specialty outpatient settings and population based settings.

Co-interventions. We reviewed co-interventions in studies that reported patient outcomes after low lactose and lactose free diets.

We conducted a literature search to identify three types of studies:

- 1. Studies in patients with LI who followed lactose free diets.
- 2. Studies that examined patient outcomes among healthy populations consuming dairy exclusion (or very low dairy) diets (e.g., vegans).
- 3. Meta-analyses and systematic reviews that synthesized the association between dairy (dietary Ca++) intake and patient outcomes.

Confounding factors. We analyzed the adjustment for the known factors that could confound the association between lactose intake and bone health, including age, gender, race, menopausal status in women, external calcium supplementation, renal function, and smoking.

We abstracted how systematic reviews addressed the adjustment for confounding for the association between low milk intake and bone fractures.

The main long-term health concern related to lactose exclusion diets from this report was predominately related to potentially low calcium and vitamin D intake associated with these diets. We also assessed the impact of dietary or supplemental calcium and/or vitamin D. We reviewed whether the studies that examined patient outcomes in association with low dietary milk intake addressed calcium intake from other sources and supplementation with Ca++ or vitamin D. This provided us with contextual information regarding the potential role of low lactose or lactose free diet on bone health independent of other sources of Ca++ or vitamin D.

Key Question 3: What amount of daily lactose intake is tolerable in subjects with diagnosed lactose intolerance?

Population. Our target population was limited to subjects with self or clinically diagnosed LI. We focused on populations with clinically diagnosed LI. We defined genetic testing as reference methods to diagnose primary LI. We defined LI breath tests as methods for assessing LM. We defined self reported LI as the presence of self described clinical symptoms occurring only when they ingested lactose and relieved when they eliminated/reduced lactose or used products to hydrolyze lactose prior to ingestion. We quantified the type and severity of symptoms and the amount and type of lactose causing patient reported symptoms. A presumptive working diagnosis of LI was GI symptoms associated with the ingestion of foods containing a quantity of lactose that is either desired by the individual or considered necessary to meet national minimal daily dietary standards, and that resolve upon elimination or marked reduction of these lactose containing foods or when using products to hydrolyze lactose prior to ingestion and return upon lactose rechallenge provided in a blinded fashion. We defined self reporting as index methods to diagnose LI.

Interventions. We evaluated individual daily or weekly intake of lactose stratified by the presence or absence of index diagnostic tests for LI.

Comparators. Placebo, inactive comparator, lactose dose response.

Outcomes.

Primary outcomes. Our primary outcomes included the prevalence and severity of GI symptoms, particularly abdominal pain, diarrhea, nausea, flatulence, and/or bloating. We assessed for the percentage reporting these outcomes as well as scores reported on symptom questionnaires.

Timing. Short term (≤ 1 month) long-term (>6 months).

Settings. Primary and specialty outpatient settings, population based settings.

Because there was strong evidence of a placebo response, we relied on an evaluation of results from blinded RCTs, including dosing studies to determine the threshold amounts that caused symptoms in subjects with self or clinician diagnosed LI (with or without laboratory evidence of LM) ingesting different doses of lactose versus controls and the outcomes among individuals ingesting lactose with a diagnosis of LI versus non LI controls. Where possible, we attempted to categorize findings according to age, ethnicity, and patient reported baseline LI severity and whether symptoms differed between subjects diagnosed with LI (self versus clinician) and controls.

We characterized the diagnostic standards used in these studies (e.g., patient reported symptoms and breath hydrogen (measure of LM not LI). If there are gaps in evidence related to

amount and type of daily lactose intake, symptoms were defined as patient reported: gas/flatulence, abdominal pain, bloating, and diarrhea.

Key Question 4: What strategies are effective in managing individuals with diagnosed lactose intolerance?

Study inclusion. We included randomized double blind controlled trials that evaluated probiotics, enzyme replacement therapies with lactase from nonhuman sources, administration of lactose reduced milk, and regimes of increases in dietary lactose load for improvement of GI symptoms in individuals with presumed LI or LM.

Population. Subjects with presumed LI, LM, or controls and greater than 4 years of age. We also included double blind randomized trials that enrolled subjects with IBS and LM or LI. These were reported as a separate group. We excluded individuals with presumed IBS alone and other likely causes of acute GI symptoms (e.g., infectious, antibiotic, or inflammatory associated bowel disease).

Interventions. We evaluated the following interventions:

- Commercially available lactase
- Prebiotics and probiotics
- Incremental lactose loads for colonic adaptation
- Other dietary strategies

Comparators. Placebo, usual care, no active treatment, or active control.

Outcomes.

Primary outcomes. Disease specific and overall quality of life.

Secondary outcomes. Frequency and severity of specific GI items of disease specific quality of life questionnaires: abdominal pain, diarrhea, nausea, flatulence, bloating.

Adverse events. We evaluated all published adverse events.

Timing. We analyzed all eligible studies regardless of followup duration.

Settings. We included primary and specialty outpatient settings and population based settings.

Assessment of Methodological Quality of Individual Studies

We rated the quality of studies according to recommendations from the Methods Guide for Comparative Effectiveness Reviews. We used the following ratings of Quality of Individual Studies:

- Well designed and conducted (good; low risk of bias). A study that adheres mostly to the commonly held concepts of high quality, including the following: a formal randomized controlled study; clear description of the population, setting, interventions, and comparison groups; appropriate measurement of outcomes; appropriate statistical and analytic methods and reporting; no reporting errors; low dropout rate; and clear reporting of dropouts.
- Fair. These studies are susceptible to some bias, but it is not sufficient to invalidate the results. They do not meet all the criteria required for a rating of good quality because they have some deficiencies, but no flaw is likely to cause major bias. The study may be missing information, making it difficult to assess limitations and potential problems.

• Poor (high risk of bias). These studies have significant flaws that imply biases of various types that may invalidate the results. They have serious errors in design, analysis, or reporting; large amounts of missing information; or discrepancies in reporting.

We assessed for external validity (applicability) according to the Methods Guide for Comparative Effectiveness Reviews.

Data Synthesis

We summarized evidence into summary tables with qualitative analysis of the results for prevalence of LI by subgroups for Key Question 1. We did not pool results for Key Question 1.We attempted to calculate odds ratio with 95 percent confidence interval (CI) or absolute risk differences from the reported number of events in RCTs as well as the number needed to treat to achieve one event of the outcome if the data are homogeneous enough to permit pooling. All additional calculations were performed at 95 percent confidence levels.

We calculated minimum difference in continuous variables from the reported sample size, means, and standard deviations. We calculated crude odds ratios from the reported number of subjects with and without outcomes among compared categories of exposure. Calculations were performed using STATA software,¹⁵² SAS 9.2,¹⁵³ and Meta-analyst software (available at https://research.tufts-nemc.org/metaanalyst/) at the 95 percent confidence level.

Attributable risk was calculated as the outcome events rate in patients exposed to different clinical interventions.⁹⁻¹¹ The number needed to treat to prevent one symptomatic event was calculated as the reciprocal to the absolute risk differences in rates of outcomes events in the active and control groups: 1/(control group event rate - treatment group event rate).¹⁰⁻¹² We did not pool data related to Key Questions 1 or 2.

For Key Questions 3 and 4 if symptoms associated with lactose malabsorption (abdominal pain and frequency of diarrhea) data were appropriate for pooling, they were analyzed using RevMan 5.0 software using a random effects model.¹⁵⁴ Standardized mean differences (symptom effect sizes) were calculated with the generic inverse variance method due to the crossover study design of the trials.

Grading the Evidence for Each Key Question

Assess Study Quality and Strength of Evidence

On the basis of the quality checklist(s) developed for articles relevant to the various key questions, we assigned a quality score to each article. We used methods for assessing study quality and strength of evidence according to the Methods Guide for comparative Effectiveness Reviews that is conceptually similar to the GRADE (Grades of Recommendation Assessment, Development, and Evaluation) system of evidence rating.^{13,14} Specifically, we assessed four domains: risk of bias, consistency, directness, and precision. When appropriate, we also include dose response association, presence of confounders that would diminish an observed effect, strength of association, and publication.

Quality of evidence across studies for each outcome. We graded the quality of evidence for primary outcomes across studies as illustrated below:

Overall ranking of evidence.

Grade	Definition
High	High confidence that the evidence reflects the true effect. Further research is very unlikely to change our confidence in the estimate of effect.
Moderate	Moderate confidence that the evidence reflects the true effect. Further research may change our confidence in the estimate of effect and may change the estimate.
Low	Low confidence that the evidence reflects the true effect. Further research is likely to change the confidence in the estimate of effect and is likely to change the estimate.
Insufficient	Evidence either is unavailable or does not permit a conclusion.

Chapter 3. Results

All work was conducted under the guidance of a Technical Expert Panel (TEP), whose members are identified in Appendix A. Figure 2 shows the inclusion/exclusion criteria and number and reasons for study inclusion and exclusion. The search strategies for the research questions are described in Appendix B. Excluded references are shown in Appendix C.

Key Question 1: What is the prevalence of lactose intolerance? How does this differ by race, ethnicity, and age?

Description of Study Characteristics

Our search strategy identified 2,450 articles from abstracts or full articles that were obtained to determine study eligibility. Each article was read by one extractor and was included for further review if the article either appeared to meet the inclusion criteria or if inclusion was uncertain. In cases where inclusion was not obvious, additional review by a senior investigator occurred.

A total of 54 articles met inclusion criteria (Figure 2). These articles include populations from the United States, as well as populations for Northern, Central, and Southern Europe, the Middle East, Central America, South America, Africa, Asia, and Australia. As described in our methods section, we over represented studies from the United States in order to make this review more relevant to U.S. populations. Although the majority of research has occurred outside the United States, our review includes 15 studies from the United States, with a total of 4,817 participants.

Only one randomly selected or population representative study of the United States was identified, and this study only included self reported LI on a questionnaire with no lactose challenge or objective confirmation.³⁵ The vast majority of studies are convenience samples, which make extrapolation of results to the general public difficult to impossible.

Lactose Intolerance

Symptoms following blinded lactose challenge. We identified no studies in the United States or elsewhere that reported on the prevalence of LI based on our "gold-standard" definition of LI. Since abdominal symptoms can be caused by a large number of factors unrelated to lactose and biases in attributing abdominal symptoms following unblinded challenges of lactose, it is difficult to accurately identify the prevalence of symptoms truly attributable to lactose. This is made even more difficult since studies have rarely tried to obtain samples of participants that are representative of the overall U.S. population. Because of these limitations, we were unable to accurately define the true prevalence of LI or estimate the extent to which the true prevalence of LI differs depending on race/ethnicity or age.

The prevalence of symptoms estimated from studies not using blinded challenges is defined for the remainder of the report as "symptoms" so as to intentionally distinguish these results from the prior mentioned "gold standard" definition of prevalence of LI.

Symptoms following nonblinded lactose challenge. We identified 21 studies that reported LI related symptoms (abdominal pain, bloating, excess flatulence, and diarrhea) following a

Appendixes and evidence tables cited in this report are available at http://www.ahrq.gov/downloads/pub/evidence/pdf/lactoseint/lactint.pdf.

challenge of lactose.⁷⁻²⁸ Detailed information about each of these studies, included in Table 3, is stratified into three different groups based on whether the participants self reported prior LI related symptoms prior to the challenge. Studies include results on a total of 8,174 people from various samples collected on every continent except Antarctica.

There is, however, little data available specifically from the United States to answer this question, and the data that are available offer little information about the overall prevalence of people who would report symptoms of LI if they were given a lactose challenge; moreover, these data are particularly limited for providing information on the impact of race/ethnicity and age on prevalence of symptoms. No U.S. studies from the past 30 years were identified. Four older, U.S. studies of convenience samples were identified.^{13,18,26,27} Newcomer reported results on a population of healthy Caucasian volunteers with no history of milk intolerance.¹⁸ This study reported no overall prevalence of symptoms following the lactose challenge, but it did report that all six of the participants with biopsy determined hypolactasia reported symptoms, while only 4 percent (2/57) of participants with normal lactase levels reported symptoms. U.S. studies of healthy volunteers from Texas reported results in adults²⁶ and children²⁷ for Hispanic and white non Hispanic participants. In adults, Hispanics were 43 percent more likely to report symptoms following a lactose challenge compared to white non Hispanics (Hispanics 67 percent versus non Hispanics 47 percent).²⁶ Similarly, in children the rate of symptoms was much higher among Hispanic children (41 percent versus 20 percent in non Hispanic); however, even among Hispanic children, the majority did not experience symptoms and among Hispanic children less than 6 years old symptoms were rare (18 percent).²⁷ The fourth U.S. study included black (n=69) and white (n=30) children between the ages of 4 and 9 years old.¹³ This study provided some information that is consistent with studies reported in other countries, showing the overall frequency of symptoms following a challenge is quite low in young children, but the rate increases with age and is significantly higher in black children compared to white children. Specific estimates of the prevalence in age or race strata are impossible, since confidence intervals were very wide.

Larger and more recent studies have been conducted outside of the United States, and these studies do provide more information, suggesting that there are substantial differences in the prevalence of reported symptoms depending on both the age and ethnicity of the population. These non U.S. populations included a total of nearly 7,260 participants from 16 different countries (Table 3).^{7-12,14-17,19-25,28} The results in Table 3 are separated according to whether the primary population does or does not have symptoms at baseline.

Many of the studies only reported symptoms in subgroups of their populations; for example, only in people who had positive breath hydrogen tests (LM) or only in people who reported previously having symptoms. Studies that reported results in people both with and without LM, reported significantly greater frequency of symptoms (typically around twice as high) in those with positive breath hydrogen tests compared to those with negative tests.^{11,15,22,25}

Two studies reported doses of approximately 50 grams of lactose versus 12 grams of lactose and found much lower rates of symptoms with lower doses.^{15,16} While dose studies were uncommon, these dose results suggest that even among people positive for LM, symptoms might only occur in a minority of people when the dose is approximately one glass of milk. This might be particularly true for young children.^{15,16}

Older age is a consistent predictor of increased symptoms following a lactose challenge.^{13,16,19,23,28,155} For almost all populations it appears as though very few children younger than 6 experience symptoms following lactose challenges. There was some evidence that children of African or Asian decent may experience increased frequencies of symptoms in

childhood at younger ages compared to other populations, but even these studies still showed that the majority of young children did not experience symptoms.^{23,28,53}

Symptoms without lactose challenge. Self reported history of LI related symptoms without empirical evidence of symptoms following a lactose challenge is very difficult to interpret. We identified seven studies reporting baseline self-reported symptoms representing 6,161 people.²⁹⁻³⁴ ³⁵ Study characteristics from the identified studies are provided in Table 4. The population based nationally representative sample of U.S. adults by Nicklas and colleagues provides some evidence regarding the prevalence self-reported LI.³⁵ This study included 1,084 respondents 19 to 70 years of age, of which 486 were European American, 355 were African American, and 243 were Hispanic American. Data from this survey were combined with U.S. Census Bureau data to estimate an overall age adjusted prevalence of self reported LI of 12 percent. The specific racial/ethnic estimates were 8 percent for Caucasian adults, 20 percent for African American adults, and 10 percent for Hispanic Americans. This study did not attempt to validate the self reported results with either laboratory tests or clinician diagnoses.

Among non U.S. studies, one additional population based random sample of 1,978 Iranian adults showed a population self reported prevalence of 28 percent with no variation by age.³⁴ The generalizability of this one non U.S. study is difficult to put into a broader context without similar studies reporting different racial and ethnic populations and with greater variations in age.

Other than the one population based random sample in the United States, the rest of the self reported studies' results provide little evidence to address our research questions about population prevalence and the impact of age and ethnicity. Overall, the prevalence of self reported symptoms was typically lower than the prevalence of symptoms following a lactose challenge.

Lactose Malabsorption

Determined by hydrogen breath test following lactose challenge. Prevalence of LM, as diagnosed via a hydrogen breath test following a lactose challenge, has been frequently assessed in a wide range of studies from around the world. We identified 31 studies, including a total of nearly 12,000 participants from a wide range of ages and ethnicities.^{7,8,10-12,14-17,20-25,28,30,32,36-42,44-10,156}

^{48,156} The study characteristics from the identified studies are provided in Table 5. The studies in Table 5 are stratified into three different groups based on whether the participants self reported LI related symptoms prior to the challenge. Unfortunately, none of the U.S. studies were representative population based studies. In fact, all of the U.S. studies identified focused on reporting results in populations of patients with GI symptoms at baseline,^{36,42,47,48} with the exception of one three decade old study of American Indians³⁰ and one convenience sample of adults from the Army, senior centers, nursing homes, and a university.⁴⁴

Within the U.S. studies, the prevalence of LM in Caucasian adult populations ranged from 6 percent to 24 percent.^{42,44,47} There were also some data suggesting high levels of LM among American Indians, but this effect was substantially attenuated among those with American Indian and Caucasian mixed ancestry.³⁰ Few data were eligible for this review for other racial and ethnic groups within U.S. populations, but a prior review of smaller and older studies using blood glucose tests suggested that the prevalence of LM may be greater than 70 percent in African Americans, around 50 percent in Hispanic Americans, and even higher for Asian

Americans.⁴⁹ Data for various racial and ethnic groups within the United States can likely be best understood by looking at the LM rates in the ancestral homelands of each of these ethnic groups.

The high prevalence of LM in the majority of non Northern European countries has been well known for decades. Earlier reviews captured many of the smaller and earlier studies, particularly those that used blood glucose tests.⁴⁹ The focus of this current review was more on LI as compared to LM. Similar to what has previously been reported, we found a wide range of LM rates that tended to be lowest among groups of Northern European ancestry, and relatively high in most other regions. Clearly, race and ethnicity have significant effects on the prevalence of LM; however, it is difficult to put precise estimates around the prevalence of LM for any group. In general, the majority of adults from populations with Northern European ancestry are able to digest lactose; whereas, the majority of adults who are Asian, African, American Indian, or from Sicily, Italy, (and actually much of the rest of the world) are unable to adequately digest 50 gram challenges of lactose. However, it is important to note that for many regions there is significant heterogeneity within the population in the ability of adults to digest lactose. This is particularly true within some regions in Africa,^{37,38} but it has also been seen in other areas, such as in Italy.¹¹ However, much of the within country variation seen around the world is likely due to immigration that has occurred during the past couple of centuries.

Age is clearly an important contributor to the rate of LM, since nearly every population group identified, even those with high adult rates of LM, showed low rates of LM in the youngest age groups, particularly those less than 6 years of age.^{16,17,23,28,39,45,46} In populations with high adult rates of LM, rates often seemed to nearly peak between 10 and 16 years of age.

Not unexpectedly, the dose of the lactose challenge appears to be an important factor in the reported prevalence of lactose malabsorption. Studies that included a lower dose challenge appeared to identify significantly fewer case of malabsorption.^{12,16,23,41,46} Unfortunately, these lower dose studies were primarily only conducted in children, with the exception of a study of adults from Norway that found a 4 percent prevalence of LM following a 25 gram lactose challenge¹² and a study from Spain that found, compared to the standard challenge, a single serving of milk and a single serving of yogurt were much less frequently malabsorbed (33 percent, 14 percent, and 4 percent, respectively).¹⁶

Lactase Nonpersisters (Adult-type Hypolactasia Biopsy)

Biopsy identification. Five studies were identified that reported on the prevalence of lactase persistence as diagnosed by biopsy assays.^{18,50-53} Generalizing results from these studies is more difficult since the studies were performed primarily in convenience samples of patients who had biopsy tissue available, often for clinical purposes, and these studies were all conducted decades ago (Table 6). The earliest study is the only study that provides estimates on lactase nonpersistence in a population of healthy U.S. Caucasians not thought to be intolerant to milk or to have GI symptoms.⁵³ This study, among adults with a mean age of 39 years, found 6 percent (6/100) had lactase activity \leq 0.5 units per gram, and from these data the authors estimated that a population prevalence of hypolactasia would be between 1.3 percent to 10.3 percent (95 percent confidence level) for asymptomatic Caucasian adults.

One additional study from the United Kingdom provides a comparison of the prevalence of hypolactasia in four different groups of British adults who had biopsy jejunal tissue available: white subjects with normal histopathic biopsy, nonwhite subjects with normal histopathic biopsy, subjects with diarrhea following gastric surgery, and subjects with irritable bowel syndrome.⁵⁰

There were no statistically significant differences in the frequencies of hypolactasia for white subjects (7/150; 5 percent), subjects with diarrhea following gastric surgery (3/36, 8 percent), or subjects with IBS (16/200, 8 percent); however, the prevalence of hypolactasia was substantially higher in the nonwhite subjects (15/29, 75 percent). The three remaining studies offer little data on the population prevalence of hypolactasia, since the study samples were highly selected for patients with clinical GI symptoms.⁵¹⁻⁵³ The first study found that both white children (ages 6 to 14) with recurrent abdominal pain and white children with chronic diarrhea had similar frequencies of hypolactasia—31 percent (8/26) and 36 percent (16/61), respectively.⁵¹ Similarly, another study found children with IBS had a similar frequency (p-value=0.16) of hypolactasia (40 percent, 45/112) compared to children with chronic abdominal pain (30 percent, 34/112).⁵² This study did report that within children with IBS, the nine black children had a significantly higher prevalence of hypolactasia compared to the 103 white children (78 percent versus 37 percent, respectively). The last study included a sample of 250 U.S. subjects with biopsy samples taken over a several year period with varied clinical reasons.⁵³ This study did have a sample with both age (2-81) and racial (white=209 and black=39) diversity; however, the hypolactasia results were not stratified by race. The overall prevalence of hypolactasia in the sample was 34 percent, but without race or age stratification it is difficult to generalize these findings to create any meaningful population estimates.

Genetic test association. Adult-type hypolactasia is thought to be an inherited autosomal recessive trait leading to decreased lactase activity in the intestinal mucosa. The most commonly reported genetic mutation for adult-type hypolactasia is the single nucleotide polymorphism (SNP) located 13,910 base pairs upstream of the lactase (LCT) gene of which the C allele is the globally most prevalent allele, while the less common T allele is associated with lactase persistence.⁵⁴

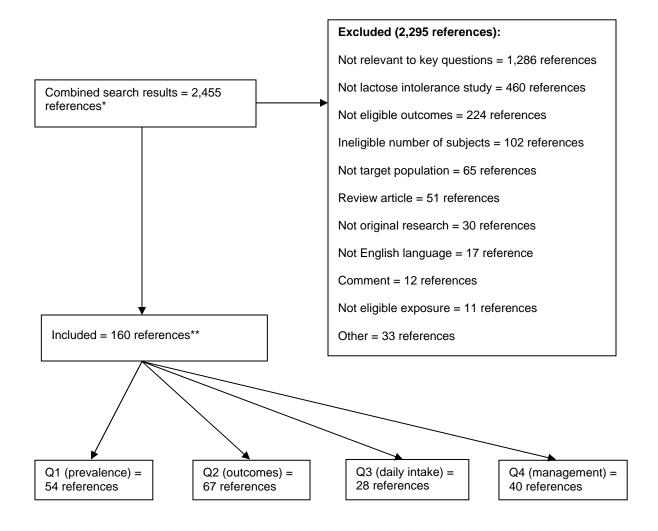
Nine studies were identified that reported genotype frequencies for adult-type hypolactasialinked LCT -13910C>T SNP mutation.^{29,45,55-57,59-61,91} These studies included a total of 8,581 participants; however, none of these studies were of U.S. populations, and the majority of the people included in these studies had Northern European ancestry (Table 7). Not unexpectedly, there were no obvious differences in genotype by age group.^{55,56} In North European studies, Caucasians had frequencies between 10-20 percent for the homozygous C/C genotype.^{29,55-57,59,61} The frequency of the C/C genotype was somewhat higher in the one study from Austria (C/C=27 percent). Two studies reported results for the Italian regions of Sardinia^{45,60} and Apulia⁶⁰ where the prevalence of the C/C genotype was between 80 percent and 90 percent. One study from Finland reported results in a subgroup of 65 children from Africa in which the prevalence of the C/C genotype was 95 percent.

Results from genetic association tests consistently reported decreased consumption of milk (often on the order of twofold lower) in adults with the C/C genotype compared to those with at least one T allele.^{56,57,59,61,91} These differences were smaller in healthy children.⁵⁹ The relative differences in calcium intake from all dairy and overall calcium intake were smaller than the differences in milk consumption.^{29,57,59,91} All of these studies were from populations in Finland with generally high dairy consumption, except for one study in Austrian men where milk consumption was low in all men.⁹¹

Summary

There are few data available from recent U.S. studies regarding any of the outcomes we reviewed. The data that were available tended to be highly selected and not likely representative of the overall U.S. population. Finally, the outcomes that have been reported do not directly assess LI, but instead assess either an inability to fully absorb lactose or somewhat subjective symptoms that are prone to biased reporting. This lack of data may in part be due to the fact that LI is a difficult condition to define. The lack of a clear, clinically meaningful, and commonly accepted definition of LI may partly explain the limited information available for characterizing the U.S. population prevalence.

While precise estimates of the U.S. prevalence of LI are not possible, there is evidence that the magnitude of LI will be very low in young children and likely remain low into adulthood for most populations of Northern European decent. For African American, Hispanic, Asian, and American Indian populations the rates of LI will likely be higher in late childhood and adulthood; however, smaller doses of lactose might be generally well tolerated in most populations.



- * Searches of PubMed®, MEDLINE® (OVID), and the Cochrane Central Register of Controlled Trials (CENTRAL) were combined and duplicate listings were removed.
- ** The total number of included references is not a sum of eligible references for each question because of overlapping eligibility.

Author, Year Country	Number Subject Selection Inclusion/Exclusion	Subject Characteristics	Diagnostic Challenge Methods	Prevalence of Lactose Intolerance Symptoms
Asymptomatic	at baseline			
Ahmad, 1984 ⁷	N=414	Mean age: 28.3 (range 18-48)	Challenge: 50 g lactose/400 ml	Overall: NA
Pakistan (N. Panjab)	Subject selection: healthy, well- nourished Pakistani adults	Males: n=404 Females: n=10	water Symptoms (gas and/or	Subgroup In malabsorbers: 122/216 (56.5%)
	Inclusion/exclusion: NA	Race/ethnicity: Panjabi	diarrhea)	
Bolin, 1970 ¹⁵⁷	N=100	Mean age: NA (18-40)	Challenge: 50 g lactose/400 ml	Overall: 6/100 (6%)
Australia	Subject selection: healthy adults	Males: n=62 Females: n=38	water Symptoms (abdominal pain,	Subgroups Males: 0/62 (0%)
	Inclusion/exclusion: NA	Race/ethnicity: Australians	diarrhea)	Females: 6/38 (15.8%)
Bujanover,	N=110	Mean age: 6 years 7 months (4	Challenge: 2 g/kg lactose up to	Overall: NA
1985 ¹⁰ Israel	Subject selection: healthy subjects	Males: n=61 Females: n=49 Race/ethnicity: Israeli Jews	Challenge: 2 g/kg lactose up to 50 g (10% solution) Symptoms: abdominal pain, diarrhea or soft stool with increased number of bowel movements, nausea and vomiting, flatulence, borborygmi	Subgroups In malabsorbers: 41/68 (60.3%)
	Inclusion/exclusion: All were antibiotic and drug free 1 month prior to entrance; all were consuming dairy products.			By age Years n/N (%) 0-3 0/12 (0) 3-6 6/23 (26.1) 6-12 18/46 (39.1) 12-16 16/29 (55)
Burgio, 1984 ¹¹	N=308	Mean age: 43.2	Challenge: 50 g lactose/400 ml	Overall: 71/308 (23%)
Italy	Subject selection: healthy Italian adults Inclusion/exclusion: NA	Males: n=116 Females: n=192 Race/ethnicity: Italians of	of boiled tap water Symptoms: abdominal distention, colics, borborygmi,	Subgroups Milk intolerance in malabsorbers: 51/177 (29%) Milk intolerance in absorbers: 20/131
		Sicilian, N. Italian descent	flatulence	(15%)
Ladas, 1991 ¹⁵ Greece	ece n=43) Males: n=72 2 g lactose/kg to a maximum of Eemales: n=78 50 g and 0.240 L of milk (12 g	Challenge: 2 g lactose/kg to a maximum of 50 g and 0.240 L of milk (12 g	2 g lactose/kg to a maximum of 50 g In absorbers: 29.6% In malabsorbers:50.7% P = 0.008	
	Subject selection: Greek children selected by their teacher- assigned number	Race/ethnicity: Greeks	lactose) Symptoms: colicky pain,	<u>0.240 L of milk (12 g lactose)</u> In absorbers: 6/81 (7.3%)
	Exclusion: One child was excluded because of a known milk allergy (atopic dermatitis).		abdominal distention with flatulence and diarrhea, as well as the frequency and consistency of bowel movements	In malabsorbers: $6/69 (8.6\%) P = 0.72$ Age 5: $5/17 (29.4\%)$ Age 12: $8/10 (80\%)$

Author, Year Country	Number Subject Selection Inclusion/Exclusion	Subject Characteristics	Diagnostic Challenge Methods	Prevalence of Lactose Intolerance Symptoms	
Leis, 1997 ¹⁶	N=850	Mean age: NA	Challenge: 2 g lactose/kg up to	Overall: NA	
Spain	Subject selection: healthy subjects from Galicia Spain with no history of GI illness	Males: n=397 Females: 453 Race/ethnicity: Galician	50 g 250 ml of milk 250 ml of yogurt	Subgroups In malabsorbers (2 g lactose/kg): 150/276 (54.3%)	
	Inclusion/exclusion: 1) not eaten or drunk anything for at least 12 hours; 2) not smoked for at least 6 hours (and did not smoke during the test); 3) not slept or done heavy physical exercise for	Spaniards	Symptoms (vomiting, nausea, diarrhea, belching, flatulence, abdominal pain, distension)	Ages 3-5: 0/9 (0%) (2 g lactose/kg) Ages 6-13: 33/76 (43.4%) Ages 14-18: 36/76 (47.4%) Ages 19-24: 34/47 (72.3%) Ages 25-60: 41/53 (77.4%) Age >60: 6/15 (40%)	
	at least 1 hour; 4) cooperated readily in the test, without hyperventilation or crying; 5) no			In malabsorbers (250 ml of milk): 5/2 (18.5%)	
	nyperventilation or crying; 5) no antibiotics or laxatives for at least 15 days, and had not used any other drug on the day of the test; and 6) had gotten a positive breath hydrogen test after ingestion of 1 g/kg body weight of lactulose, so the enteric bacterial flora was able to produce hydrogen			Ages 3-5: 0/0 (0%) (250 ml of milk) Ages 6-13: 1/6 (16.7%) Ages 14-18: 1/11 (9.1%) Ages 19-24: 2/4 (50%) Ages 25-60: 0/0 (0%) Age >60: 1/6 (16.7%)	
Newcomer, 1967 ¹⁸	N=100	Mean age: 38.5 (20-63) Males: 37 (20-63)	Challenge: 50 g lactose/500 ml water	Overall: NA	
USA	Subject selection: healthy Caucasian volunteers Inclusion: no history of milk	Females: 40 (21-62) Males: n=50 Females: n=50	Symptoms: diarrhea, cramping, bloating, borborygmi, flatulence	Subgroups In malabsorbers: 6/6 (100%) In absorbers: 2/57 (3.5%)	
	intolerance	Race/ethnicity: Caucasian			
Rosado, 1994 ¹⁹	N=926	Mean age: 14.9 N. Mexico: 14.1	Challenge: 240 or 360 ml of whole intact cow's milk (12 or	Overall: 151/926 (16.3%)	
Mexico	Subject selection: randomly selected subjects from 3 regions	C. Mexico: 15.8 S. Mexico: 14.3	18 g of lactose, respectively) Symptoms: headache, gas, flatulence, abdominal cramps, leg pain, diarrhea	Subgroups: Age Years n/N (%)	
	Inclusion/exclusion: healthy, taken no meds, antibiotics for last 3 weeks, <60 years old	Males: NA Females: NA Race/ethnicity: Mayan, "mixed"		<4 8/115 (7) 4 to <8	

Author, Year Country	Number Subject Selection Inclusion/Exclusion	Subject Characteristics	Diagnostic Challenge Methods	Prevalence of Lactose Intolerance Symptoms	
Segal, 1983 ²¹ South Africa	N=115	Mean age: 32.5 Males: NA	Challenge: 50 g lactose/400 ml water	Overall: 32/115 (30%)	
Coultry inica	Subject selection: healthy adult volunteers	Females: NA	Symptoms: abdominal		
	Exclusion: GI symptoms	Race/ethnicity: Zulu, Xhosa, Sotho, Tswana, Swazi, Shangaan	discomfort, borborygmi, diarrhea		
Ting, 1988 ²³	N=726	Mean age: NA (3-18)	Challenge: 0.5 g lactose/kg	Overall: NA	
Republic of China (Taiwan)	Subject selection: subjects in good health, without diarrhea or antibiotic therapy for at least 1 week prior to study	Males: NA Females: NA Race/ethnicity: Chinese	Symptoms: abdominal pain, diarrhea, and/or flatulence	Subgroups Age (years) n/N (%) 3 0/8 (0) 4 0/33 (0)	
	Inclusion/exclusion: NA			5 0/63 (0) 6 0/109 (0)	
				7 9, 10 3/67 (4.5) 8 0/56 (0) 11, 12 17/79 (21.5) 13, 14 22/69 (31.9) 15, 16 17/62 (27.4) 17, 18 16/52 (30.8)	
Wang, 1984 ²⁵	N=641	Mean age: 22.9 (16-46)	Challenge: 50 g lactose	Overall: 287/641 (45%)	
China	Subject selection: healthy, well- nourished, volunteers Inclusion/exclusion: NA	Males: n=447 Females: n=194 Race/ethnicity: Han, Mongols, and Kazakhs from N. China	Symptoms: gas and/or diarrhea	Subgroups Absorbers: 13/89 (14.6%) Malabsorbers: 274/552 (50%)	
Yang, 2000 ²⁸	N=1168	Overall mean age: 8.0 (3-13)	Challenge: 25 g lactose or 50 g	Overall: 296/1168 (25.3%)	
China	Subject selection: Healthy subjects recruited from schools in large cities.	Males: n=610 Females: n=558 Race/ethnicity: Chinese	milk Symptoms: bloating, pain, diarrhea	Subgroups: Age Years n/N (%) 3-5 47/387 (12.2)	
	Inclusion/exclusion: diarrhea, chronic constipation or other GI problems, no use of any drugs 1 week prior to test, good general health without signs of acute or chronic illness			7, 8 132/399 (33.1) 11-13 117/382 (30.5)	

Author, Year Country	Number Subject Selection Inclusion/Exclusion	Subject Characteristics	Diagnostic Challenge Methods	Prevalence of Lactose Intoleranc Symptoms	
Symptomatic a	t baseline				
Beyerlein,	N=1,127	Mean age: 39.8 (7-87)	Challenge: 50 g lactose	Overall: 326/1127 (28.9%)	
2008 ⁸ Switzerland	Subject selection: data from all patients referred for H ₂ -BT between 1999 and 2005 were collected prospectively	Males: n=320 Females: n=807 Race/ethnicity: "Swiss," "non- Swiss"	Symptoms: nausea, abdominal pain, borborygmi, bloating and diarrhea	Subgroup: Swiss: 241/746 (32.3%) Non-Swiss: 85/381 (22.3%)	
	Inclusion/exclusion: patients were asked to fast and refrain from smoking for at least 6 hours prior to the test. Patients were also asked to discontinue use of antibiotics 1 week and laxatives 1 day before the hydrogen breath test				
Hermans,	N=309	Mean age: 42	Challenge: 50 g lactose	Overall: 220/309 (71.2%)	
1997 ¹⁴ The	Subject selection: Consecutive	Males: n=130	Symptoms: Total symptom	Subgroups	
Netherlands	adult patients with suspected LM underwent a lactose tolerance test.	Females: n=179	score was 0-8, with 8 being	Total symptom n/N (%)	
methenanus		Race/ethnicity: NA	most severe. Each symptom	score (0-8)	
	Exclusion: Subjects who were		(bloating, flatulence, abdominal	0 89/309 (28.8)	
	treated with antibiotic drugs or underwent bowel preparation for an endoscopic or a radiological		distension, diarrhea) was	1 115/309 (37)	
			scored with 0 (no complaints), 1	2 84/309 (27)	
			(moderate), 2 (severe), with diarrhea always scored as a 2.	3 23/309 (7.4)	
	investigation within 4 weeks before			4 7/309 (2.3)	
	the test, as well as those with diabetes mellitus, were excluded from the study.				
	nd asymptomatic at baseline				
Farup, 2004 ¹²		Mean age: 47	Challenge: 25 g lactose	Overall: N/A	
Norway	Subject selection: A population-	Males: n=49 Females: n=138 Race/ethnicity: Norwegians	Symptoms: abdominal pain/discomfort, borborygmi, bloating, diarrhea, or	Subgroups Irritable bowel group: 28/74 (38%) Controls: 21/104 (20%) P=0.011	
	study. Persons with irritable bowel syndrome (Rome II criteria) and alarm symptoms were invited to follow up. Also invited was a group of healthy Norwegians to participate in the study as a control group.	raco, cannoty. Norwegians	constipation	Total symptom score after challenge Irritable bowel group (n=82): 3.5 Controls (n=105): 1.7 P=0.011	

Author, Year Country	Number Subject Selection Inclusion/Exclusion	Subject Characteristics	Diagnostic Challenge Methods	Prevalence of Lactose Intolerance Symptoms
Garza, 1976 ¹³ USA	N=99 Sample: healthy White and Black children	Mean age: NA (4-9) Males: NA Females: NA Race/ethnicity	Challenge: 2 g lactose/kg to a maximum of 50 g Symptoms	Overall: NA Subgroups Age N % (95% CI) Blacks
Inclusion/exclusion: NA		White: n=30 Black: n=69		4,5 9 11 (0-46) 6,7 24 50 (27-71) 8,9 29 72 (51-86) Whites
Maggi, 1987 ¹⁷ Uruguay	N=200 Subject selection: randomly selected volunteer subjects were prospectively studied Inclusion/exclusion: NA	Mean age: NA (0-86) Males: n=100 Females: n=100 Race/ethnicity Whites: n=184 Blacks: n=16	Challenge: 2 g lactose/kg body weight or 50 g lactose/m ² body surface Symptoms	Overall: 65/200 (32.5%) Subgroups In LM in subjects >20 years old: 31/78 (40%)
Seakins, 1987 ²⁰ Samoa, New Zealand, Cook	N=207 Subject selection: Samoan children were studied in four	Mean age: NA (6-13) Males: n=NA Females: n=NA	Challenge: 10 g lactose/100 ml orange flavored, carbohydrate- free cordial	Overall: 24/207 (11.6%) Subgroups Samoans: 16/139 (11.5%)
Islands	locations, two in W. Samoa and two in New Zealand. White children were studied in the Cook Islands and New Zealand. Inclusion/exclusion: NA	Race/ethnicity Somoans: n=139 Whites: n=68	Symptoms from milk (abdominal bloating and pain, flatulence, and diarrhea)	Whites: 8/68 (11.8%)
Socha, 1984 ²²	N=275 (historical milk	Mean age: 29.1 (16-59)	Challenge: 50 g lactose/400 ml	Overall: 110/263 (41.8%)
Poland	intolerance, n=15)Males: n=61Subject selection: healthy Polish adolescents and adultsFemales: n=214Race/ethnicity: NA	Females: n=214	water Symptoms: abdominal pain and distension, flatulence,	Subgroups In malabsorbers: 69/100 (69%) In absorbers: 41/163 (25%)
	Inclusion/exclusion: NA		borborygmi, nausea, diarrhea	In historical milk intolerants: 39/44 (88.6%) In historical milk tolerants: 71/219 (32.4%)

Author, Year Country	Number Subject Selection Inclusion/Exclusion	Subject Characteristics	Diagnostic Challenge Methods	Prevale	nce of Lac Sympt	tose Intolerance oms
Vernia 2004 ²⁴ Italy	N=402	Mean age: 35.1 Males: n=120	Challenge: 0.5 g lactose/kg up to a maximum of 25 g		elf reported st): 290/402	d symptoms and + 2 (72%)
	Subject selection: consecutive IBS patients diagnosed by Rome criteria Inclusion/exclusion: NA	Females: n=282 Race/ethnicity: NA	Symptoms	Subgroups Symptoms and + breath test in consumers: 138/201 (68.6%) Symptoms and + breath test in milk intolerant patients: 152/20 (75.6%)		(68.6%) eath test in alleged
Woteki, 1976 ²⁷	N=339	Mean age: 7.5 (2-14)	Challenge: 2 g lactose/kg up to		26/333 (37	.8%)
USA		Subject selection: normal and healthy as described by school nurse Males: "approximately equal numbers" Females: "approximately equal numbers"	a maximum of 50 g Symptoms	Subgroups Mexican Americans: 116/282 (41%) Anglo Americans: 10/51 (20%) P <0.005		
		Race/ethnicity Mexican American: n=282 Anglo American: n=51		Age group	Mean age Americans	n/N (%)
				2-5	4.0	5 16/88 (18)
				6-9	7.8	50/119 (42)
				10-14	11.0	50/75 (67%)
				Total	7.5	116/282 (41%)
				Anglo Americans		
				2-5	4.7	0/3 (0)
				6-9	7.9	5/31 (16)
				10-14	10.4	5/17 (29)
				Total	8.6	10/51 (20)
Woteki,1977 ²⁶	N=419	Mean age: 32.6 (18-94)	Challenge: 50 g lactose	Overall: 2	53/419 (60	.4%)
USA	Subject selection: volunteers were solicited from within the San Antonio area	Males: NA Females: NA Race/ethnicity Mexican-American: n=277 Anglo American: n=142	Symptoms	Subgroups Mexican-Americans: 186/277 (67%) Anglo Americans: 67/142 (47%)		
	Exclusion: diabetes, digestive or liver diseases, previous GI surgery (excepting appendectomy)					

Table 4. Prevalence of lactose intolerance by self report

Author, Year Country	Number Subject Selection Inclusion/Exclusion	Subject Characteristics	Diagnostic Methods	Prevalence of	of Lactose Intol	erance
<i>Symptomatic an</i> Ennattah, 2005 ²⁹ Finland	d asymptomatic at baseline N=564 Subject selection: cross- sectional, cohort study of population-based, postmenopausal women (n=453), women with osteoporotic fractures (n=52), and a control group of women without osteoporosis (n=59)	Mean age: 70 (62-85) Mean age (population-based cohort): 69 (62-78) Males: n=0 Females: n=564 Race/ethnicity: Finns	Self report	Overall (populatio (16%)	n-based cohort):	72/451
Johnson, 1978 ³⁰ USA	Inclusion/exclusion: NA N=109 Sample: Native Americans with full and mixed blood from various tribes from the American Great Basin and South West Excluded: subjects with diabetes or a recent history of	Mean age: >18 years Males: NA Females: NA Race/ethnicity: Native Americans	Self report	Overall: 30/109 (2	7.5%)	
Johnson 1980 ³¹ USA (Hawaii), Republic of China (Taiwan), Japan, Republic of Korea (S. Korea), Peoples' Republic of China	diarrhea or intestinal surgery N=1,452 Subject selection: Questionnaire administered to students in the U.S., Taiwan, and Japan Inclusion/exclusion: NA	Mean age: NA Males: NA Females: NA Race/ethnicity: Hawaii subjects Caucasians: n=177 Chinese: n=58 Filipino: n=49 Hapa-Haole (either ½ Chinese, Japanese or Korean & ½ European): n=22	Self report	Overall: NA Subgroups Retrospective chil populations that c present National/ethnic group Hawaiian Caucasian Asian/Pacific		no milk at Diarrhea
		Hawaiian (or partial): n=52 Japanese: n=366 Homeland Chinese: n=296		Rim [†] Foreign Asian* *Chinese (N=296)	(30.2) 290/728 (39.8)	(29.6) 280/728 (38.5)

Author, Year Country	Number Subject Selection Inclusion/Exclusion	Subject Characteristics	Diagnostic Methods	Prevalence of	of Lactose Into	lerance
		Homeland Japanese: n=192 Homeland Koreans: n=240		Korean (N=240). [†] Hawaiian Chinese (N=58), Filipino (N=49 Hapa-Haole (N=22), Hawaiian or partial (N=52).		
				Self-reported sym from populations t milk at present		
					Stomach Problems	Diarrhea
				National/Ethnic Group	n/N (%	,
				Hawaiian Caucasian	22/177 (12.4)	9/177 (5.1)
				Asian/Pacific Rim [†]	182/547 (33.3)	107/547 (19.6)
				Foreign Asian*	141/728 (19.4)	158/728 (21.7)
				*Chinese (N=296) Korean (N=240). [†] Hawaiian Chines Hapa-Haole (N=2)	e (N=58), Filipin	o (N=49),
Kokkonen 2001 ³²	N=260	Mean age (subjects with cow's milk allergy): 10.5 (9-	Self report	Overall Cow's milk allergy		
Finland	Subject selection: Fifty-six 10- year-old subjects (n=56) who manifested cow's milk allergy before 1 year of age,	11) Males: n=35 Females: n=21		Controls: 18/204 (30 %)
	compared to a group (n=204) randomly selected age- matched school children. Children underwent a blind, placebo-controlled milk challenge.	Race/ethnicity: Finns				
	Inclusion: children with abdominal pain or reported complaints compatible with lactose intolerance (e.g., flatulence, diarrhea, abdominal pain)					

Table 4. Prevalence of lactose intolerance by self report (continued)

Author, Year Country	Number Subject Selection Inclusion/Exclusion	Subject Characteristics	Diagnostic Methods	Prevalenc	ce of Lacto	se Intolerance
Nicklas, 2009 ³⁵ USA	N=1,084 Subject selection: participants were selected from a representative sample of randomly generated telephone numbers from a commercial provider Inclusion: NA	Mean age: NA Males: n=351 Females: n=733 Race/ethnicity European Americans: n=486 African Americans: n=355 Hispanic Americans: n=243	Self report	Overall (age ad Subgroups (ag European Ame African Americ Hispanic Amer European Ame European Ame African Americ African Americ Hispanic Amer	le adjusted) pricans: 7.72 ans: 19.50% icans: 10.05 prican males prican female an males: 1 an females: ican males:	2% 6 5% 5: 7.39% es: 7.91% 5.42% 20.81% 8.42%
Paajanen 2005 ³³ Finland	N=827 (Controls n=29) Subject selection: Study group was drawn from a population-based cohort of children living in northern Finland, who were initially recruited in 1994 for a study of risk factors for Type 1 diabetes. Inclusion/exclusion: celiac disease, A–class antibodies to tissue transglutaminase, Type I diabetes	Mean age: NA (16-21) (from original cohort of 3,652) Males: n=367 Females: n=460 Race/ethnicity: Finns	Self report	Overall (self-di diagnosed LI): 10.8%-15.4%)	agnosed + p	ohysician
Saberi-Firoozi 2007 ³⁴ Iran	N=1978 Subject selection: healthy cohort in Shiraz, Iran, chosen by cluster randomization Inclusion/exclusion: NA	Mean age: 49.9 Males: n=709 Females: n=1,269 Race/ethnicity: Iranians	Self report (questionnaire— subjective symptoms by Rome II criteria)	Overall LI: 562 Subgroups Gender Age groups Male *P=0.015	/1978 (28.4 Female 35-44 45-54 55-64 65-74 ≥ 75	%) <u>n/N (%)</u> <u>178/709 (25.1)*</u> <u>384/1269 (30.3)</u> <u>219/734 (29.8)</u> <u>191/646 (29.6)</u> <u>85/343 (24.8)</u> <u>53/200 (26.5)</u> <u>13/53 (24.5)</u>

Table 4. Prevalence of lactose intolerance by self report (continued)

Author, Year Country	Number Subject Selection Inclusion/Exclusion	Subject Characteristics	Diagnostic Challenge Methods	Prevalence of Lactose Malabsorption
Asymptomatic	at baseline			
Ahmad, 1984 ⁷ Pakistan (N. Panjab)	N=414 Subject selection: healthy, well- nourished Pakistani adults Inclusion/exclusion: NA	Mean age: 28.3 (18-48) Males: n=404 Females: n=10 Race/ethnicity: Panjabi	Challenge: 50 g lactose/400 ml water Hydrogen breath test	Overall: 216/414 (52%)
Bayoumi, 1981 ³⁸ Sudan	N=563 Subject selection: healthy Sudanese adults Inclusion/exclusion: NA	Mean age: NA Males: n=549 Females: n=14 Race/ethnicity: Sudanese	Challenge: 50 g lactose/400 ml water Hydrogen breath test	Overall: 310/563 (55.1%)
Bayoumi, 1982 ³⁷ Sudan	N=585 Subject selection: healthy, well nourished adults Inclusion/exclusion: NA	Mean age: 21.4 (14-50) Males: 483 Females: n=102 Race/ethnicity: NE. and S. Sudanese	Challenge: NA Hydrogen breath test	Age group (years) n/N (%) 14-18 95/219 (43.4) 19-30 137/295 (46.4) 30+ 29/68 (42.6)
Beyerlein, 2008 ⁸ Switzerland	N=1127 Subject selection: Data from all patients referred for hydrogen breath test were collected prospectively. Inclusion/exclusion: Patients were asked to fast and refrain from smoking for at least 6 hours prior to the test. Furthermore, patients were asked to discontinue use of antibiotics 1 week and laxatives 1 day before the hydrogen breath test.	Mean age: 39.8 (7-87) Males: n=320 Females: n=807 Race/ethnicity: "Swiss," "non- Swiss"	Challenge: 50 g of lactose dissolved in 300 ml of water Hydrogen breath test	Overall: 376/1127 (33%) Subgroup Swiss: 23%, Non-Swiss: 54%

Author, Year Country	Number Subject Selection Inclusion/Exclusion	Subject Characteristics	Diagnostic Challenge Methods	Prevalence of Lactose Malabsorption
Bujanover,	N=110	Mean age: 6 years 7 months (4	Challenge: 2 g/kg lactose up to	Overall: 68/110 (61.6%)
1985 ¹⁰ Israel	Subject selection: healthy subjects	months-15 years) Males: n=61 Females: n=49	50 g (10% solution) Hydrogen breath test	Subgroups And symptoms: 41/68 (60.3%)
	Inclusion/exclusion: All were antibiotic and drug free 1 month prior to entrance; all were consuming dairy products.	Race/ethnicity: Israeli Jews		Age Years n/N (%) 0-3 0/12 (0) 3-6 13/23 (56.5) 6-12 30/46 (65.2) 12-16 22/29 (75)
Burgio,	N=308	Mean age: 43.2	Challenge: 50 g lactose/400 ml	Overall: 177/208 (85%)
1984 ¹¹ Italy	Subject selection: healthy Italian adults	Males: n=116 Females: n=192	water Hydrogen breath test	Subgroups N. Italy: 106/208 (51%)
	Inclusion/exclusion: NA	Race/ethnicity: Italians of Sicilian, N. Italian descent		Sicily: 71/100 (71%)
Czeizel,	N=820	Mean age: 26.2 (16-54)	Challenge: 50 g lactose	Overall: 323/820 (39%)
1983 ⁴⁰ Hungary	Subject selection: healthy adult and adolescent Hungarian	Males: n=260 Females: n=560	Hydrogen breath test	Subgroups Magyars: 198/535 (37%)
	subjects Inclusion/exclusion: NA	Race/ethnicity: Magyars (n=535), Matyo (n=172), and Romai (n=113)		Matyos: 63/172 (36.6%) Romai: 63/113 (56%)
Debrot,	N=729	Mean age: 8.9 (8-10)	Challenge: 0.5 g lactose/kg	Overall: 97/692 (14%)
1990 ⁴¹ Curacao,	Subject selection: children aged	Males: NA Females: NA	body weight	
Netherlands Antilles	8-10 years who attended elementary schools in Curaçao	Race/ethnicity: "Blacks"	Hydrogen breath test (n=692)	
	Inclusion/exclusion: NA			
Leis, 1997 ¹⁶ Spain	N=850 Subject selection: healthy	Mean age: NA Males: n=397 Females: 453	Challenge: (1) 2 g lactose/kg up to 50 g (2) 250 ml of milk, (3) 250 ml of yogurt	Overall (2 g lactose/kg): 276/850 (32.5%) Overall (250 ml milk): 116/850 (13.7%) Overall (250 ml yogurt): 32/850 (3.8%)
	subjects from Galicia Spain with no history of GI illness	Race/ethnicity: Galician Spaniards	Hydrogen breath test	Subgroups (2 g lactose/kg) In symptomatics: 150/276 (54.3%)
	Inclusion/exclusion: 1) not eaten or drunk anything for at least 12			In asymptomatics: 126/276 (45.7%)
	hours; 2) not smoked for at least 6 hours (& did not smoke during the test); 3) not slept or done heavy physical exercise for at least 1 hour; 4) cooperated			Ages 3-5: 9/95 (9.5%) (2 g lactose/kg) Ages 6-13: 76/209 (36.4%) Ages 14-18: 76/208 (36.5%) Ages 19-24: 47/138 (34.1%) Ages 25-60: 53/137 (38.7%)

Author, Year Country	Number Subject Selection Inclusion/Exclusion	Subject Characteristics	Diagnostic Challenge Methods	Prevale	ence of Lac	tose Ma	alabsorption
	readily in the test, without			Age >60:	ge >60: 15/63 (23.8%)		
	hyperventilation or crying; 5) had not taken antibiotics or laxatives for at least 15 days, and had not used any other drug on the day of the test; and 6) had gotten a positive breath hydrogen test after ingestion of 1 g/kg body weight of lactulose, so the enteric bacterial flora was able to produce hydrogen			Ages 6-13 Ages 14-7 Ages 19-2 Ages 25-6	: 0/8 (0%) (2 3: 6/73 (8.2 18: 11/56 (1 24: 4/16 (25 60: 0/30 (0% 6/14 (42.9%	56 (19.6%) 5 (25%) 0 (0%) 2.9%)	
Segal, 1983 ²¹	N=115	Mean age: 32.5	Challenge: 50 g cow's milk/400	Overall: 90/115 (78.3%)			
South Africa	Subject selection: healthy adult	Males: NA Females: NA	ml water				
	volunteers Exclusion: GI symptoms	Race/ethnicity: Zulu, Xhosa, Sotho, Tswana, Swazi, Shangaan	Hydrogen breath test				
Tadesse, 1991 ⁴⁶ Hong Kong	N=320 (outcomes were for 276; 44 were noncompliant)	Median age: 11.4 (6.5-18.3) Males: n=134	Challenge: 5 ml cow's milk/kg body weight (~0.25g lactose/kg	Overall: 35/276 (12.7%)			
	Subject selection: Subjects from	Females: n=142	body weight)	Subgroup Age)S		
	primary and secondary school were invited to participate.	Race/ethnicity: Chinese	Hydrogen breath test	Years 6, 7	n/N (9 0/23 (0)	%)	95% Cl 0-14.8
	Exclusion: GI complaints, no antibiotic treatment for last month before entry			8, 9	3/66 (4.6)		1.0-12.7
				10, 11	3/56 (5.4)		1.1-14.9
				12, 13	3/35 (8.6)		1.8-23.1
				14, 15	15/66 (22		13.3-34.7
				16-18	11/30 (36		19.9-56.1
				Total	35/276 (1	2.7)	
Ting, 1988 ²³ Republic of	N=726 Subject selection: subjects in	Mean age: NA (3-18) Males: NA	Challenge: 0.5 ml lactose/kg body weight	Overall: N	1A		
China	good health, without diarrhea or	Females: NA	Hydrogen breath test	Age Years	n/N	%	Chi ²
(Taiwan)	antibiotic therapy for at least 1	Race/ethnicity: Chinese	nydrogen breath test	3	0/8	0.0	
	week prior to study			4	4/33	12.1	NS
	Inclusion/exclusion: NA			5	9/63	14.3	NS
				6	13/109	12.1	p<0.001
				7	55/128	43.0	
				8	27/56	48.2	NS
				9, 10	40/67	59.7	NS
				11, 12	51/79	64.6	NS

Author, Year Country	Number Subject Selection Inclusion/Exclusion	Subject Characteristics	Diagnostic Challenge Methods	Prevalence of Lactose Malabsorption				
				13, 14 15, 16 17, 18	51/69 42/62 37/52	73.9 68.5 71.2	NS NS NS	
Wang, 1984 ²⁵ China	N=641 Subject selection: healthy, well- nourished, volunteers Inclusion/exclusion: NA	Mean age: 22.9 (16-46) Males: n=447 Females: n=194 Race/ethnicity: Han, Mongols, and Kazakhs from N. China	Challenge: 50 g lactose Symptoms: gas and/or diarrhea	Subgroup Han: 229/ Mongols: Kazakhs:	248(92.3% 174/198 (8 149/195 (7) 7.9%) 6.4%)		
Yang, 2000 ²⁸ China	N=1168 Subject selection: healthy subjects recruited from schools in large cities. Inclusion/exclusion: diarrhea, chronic constipation or other GI problems, no use of any drugs 1 week prior to test, good general health without signs of acute or chronic illness	Overall mean age: NA (3-13) Males: n=610 Females: n=558 Race/ethnicity: Chinese	Challenge: 50 g lactose Hydrogen breath test	Subgroup Years 3-5 7, 8	35/1168 (7 : Age <u>n/N (%</u> 150/387 (3 350/399 (8 335/382 (8) 38.7) 37.8)		
Symptomatic a Barr, 1979 ³⁶ USA	At baseline N=80 Subject selection: children seen at a general medicine clinic during a 12-month period Inclusion: symptomatic for a primary complaint of intermittent abdominal pain of unexplained origin, more than 3 episodes of pain in <3 months, and of sufficient severity to affect activity Excluded: children with transient GI dysfunction	Mean age: 9.6 (4-15) Males: NA Females: NA Race/ethnicity White: n=59 Black: n=16 Hispanic: n=5	Challenge: 2 g lactose/kg up to 50 g Hydrogen breath test	Overall: 3 Subgroup White: 16/ Black: 12/ Hispanic:	/59 (27%) 16 (75%)			
Hermans, 1997 ¹⁴ The Netherlands	N=309 Subject selection: Consecutive adult patients with suspected LM underwent a lactose tolerance test.	Mean age: 42 Males: n=130 Females: n=179 Race/ethnicity: NA	Challenge: 50 g lactose Hydrogen breath test	Overall: 1	22/309 (39	.5%)		

Table 5. Prevalence of lactose malabsorption by challenge (continued)

subjects with cow's milk allergy before 1 year of age, and compared to a group of 204 randomly selected age-matched school children Race/ethnicity: Finns Inclusion: children who had abdominal pain or reported complaints compatible with lactose intolerance (e.g., flatulence, diarrhea, abdominal pain) Race/ethnicity: Finns Montes, 1993 ¹⁵⁶ N=494 Group 1 (n=385) Mean age: NA (2.5-21) backgrounds from Maryland or Pennsylvania (n=385); also reviewed were the lactose hydrogen breath test results of 109 lactose-malabsorbing patients (Group 2) tested at home or in a physician's office. Eighty-nine of these subjects were children (81.6%). Group 1 (n=38) Males: NA Challenge: 2 g lactose/kg up to 50 g Overall: 252/494 (51%) Subgroup Group 1 (: 70/385 (18%) Males: NA Group 2 (n=109) Mean age: 8.6 (1-16) Adults: n=20 (Mean age 43.2) Children: n=89 Group 2 (n=109) Mean age: 8.6 (1-16) Adults: n=20 (Mean age 43.2) Children: n=89 Subject selection: (Group 2) tested at home or in a physician's office. Eighty-nine of these subjects were children (81.6%). Race/ethnicity: NA	Author, Year Country	Number Subject Selection Inclusion/Exclusion	Subject Characteristics	Diagnostic Challenge Methods	Prevalence of Lactose Malabsorption
2001 ³² Subject selection: 10-year-old subjects with cow's milk allergy before 1 year of age, and compared to a group of 204 randomly selected age-matched school children Males: n=35 ml water Hydrogen breath test Study group: 8/56 (14%) Controls: 6/204 (3%) P <0.		treated with antibiotic drugs or underwent bowel preparation for an endoscopic or a radiological investigation within 4 weeks before the test as well as those with diabetes mellitus were excluded from the study.			
school children Inclusion: children who had abdominal pain or reported complaints compatible with lactose intolerance (e.g., flatulence, diarrhea, abdominal pain) Montes, 1993 ¹⁵⁵ Subject selection: (Group 1) children of diverse ethnic backgrounds from Maryland or Pennsylvania (n=385); also reviewed were the lactose hydrogen breath test results of 109 lactose-malabsorbing patients (Group 2) tested at home or in a physician's office. Eighty-nine of these subjects were children (81.6%). Inclusion: GI complaints, such	2001 ³²	Subject selection: 10-year-old subjects with cow's milk allergy before 1 year of age, and compared to a group of 204	Males: n=35 Females: n=21	ml water	
 1993¹⁵⁶ USA Subject selection: (Group 1) children of diverse ethnic backgrounds from Maryland or Pennsylvania (n=385); also reviewed were the lactose hydrogen breath test results of 109 lactose-malabsorbing patients (Group 2) tested at home or in a physician's office. Eighty-nine of these subjects were children (81.6%). Inclusion: GI complaints, such 		school children Inclusion: children who had abdominal pain or reported complaints compatible with lactose intolerance (e.g., flatulence, diarrhea, abdominal			
	1993 ¹⁵⁶	Subject selection: (Group 1) children of diverse ethnic backgrounds from Maryland or Pennsylvania (n=385); also reviewed were the lactose hydrogen breath test results of 109 lactose-malabsorbing patients (Group 2) tested at home or in a physician's office. Eighty-nine of these subjects were children (81.6%).	Mean age: NA (2.5-21) Males: NA Females: NA Group 2 (n=109) Mean age: 8.6 (1-16) Adults: n=20 (Mean age 43.2) Children: n=89	50 g	Subgroup
Newcomer, N=80 Overall mean age: 50.3 (26-82) Challenge: 50 g lactose/500 ml Overall: 5/80 (6%)	Newcomer	as diarrhea and abdominal pain	Overall mean are: 50 3 (26-82)	Challenge: 50 g lactose/500 ml	Overall: 5/80 (6%)
1983 ⁴² USA Subject selection: healthy Caucasian volunteers with no	1983 ⁴²	Subject selection: healthy	Males: n=16	water	Gveran. 3/00 (070)

Table 5. Prevalence of	of lactose malabsor	ption by challen	ge (continued)

Author, Year Country	Number Subject Selection Inclusion/Exclusion	Subject Characteristics	Diagnostic Challenge Methods	Prevalence of Lactose Malabsorption
	history of intolerance to milk	Race/ethnicity: "White, non-		
	Inclusion: irritable bowel syndrome	Jewish, NW European background"		
Tolliver,	N=196	Mean age: 43.7 (18-76)	Challenge: 50 g lactose/200 ml	Overall: 48/196 (24%)
1994 ^{47 ′} USA	Subject selection: Subjects who met the International Congress of Gastroenterology criteria for IBS were prospectively sampled by hematological, biochemical and metabolic lab testing, as well as evaluation of colon.		water	
			Hydrogen breath test	
	Inclusion: Patients had to meet the International Congress of Gastroenterology criteria for Irritable Bowel Syndrome.			
Vernia,	N=402	Mean age: 35.1	Self report	Overall: 290/402 (72%)
2003 ²⁴ Italy	Subject selection: consecutive IBS patients diagnosed by Rome criteria	Males: n=120 Females: n=282 Race/ethnicity: NA		Subgroups Self-reported milk consumers: 138/201 (68.6%)
	Inclusion/exclusion: NA			Self-reported milk intolerant patients: 152/201 (75.6%)
Webster,	N=137	Mean age: 9.6 (6-18)	Challenge: 1 g lactose/kg	Overall: 33/137 (24%)
1995 ⁴⁸ US	Subject selection: Subjects were referred for specialty	Males: n=53 Females: n=84	lactose 10% aqueous solution) up to 50 g	Subgroups African Americans: 10/23 (43%)
	evaluation of recurrent abdominal pain of at least 3 months' duration.	Race/ethnicity: Caucasians (n=114) and African Americans (n=23)	Hydrogen breath test	Caucasians: 23/114 (20%) P <0.02
	Inclusion/exclusion: NA			
	and asymptomatic at baseline			
Carroccio, 1998 ³⁹ Italy	N=323 (historical self-reported tolerants (n=274) and intolerants (n=49)	Median age: 44 (5-85) Males: n=150 Females: n=173	Challenge: 1 g lactose/kg was administered to children weighing 25 kg hydrogen breath	Overall: 117/323 (36%) Subgroup: Age Years n/N (%)
	Subject selection: a randomized sample of the general population in a small center in	Race/ethnicity: Sicilians	test; a standard dose of 25 g was given to all the other subjects, suspended in 250 to 300 ml of water	6-16 17/72 (23) 17-64 54/141 (38) 65-85 46/110 (42)
	Sicily; subjects were then divided into self-reported		Hydrogen breath test	Self-reported milk-intolerant: 31/49 (63%)

Table 5. Prevalence of lactose malabsorption by challenge (continued)

Author, Year Country	Number Subject Selection Inclusion/Exclusion	Subject Characteristics	Diagnostic Challenge Methods	Prevalence of Lactose Malabsorption
	tolerants & intolerants			Only 5/49 (10%) experienced symptoms
	Inclusion/exclusion: known intestinal disease, episodes of diarrhea, consumption of antibiotics or laxatives during the 3 weeks prior to the investigation			post challenge
Farup, 2004 ¹²	N=187 (IBS Group n=82, (105)	Mean age: 47	Challenge: 25 g lactose	Overall: 7/179 (3.9%, 95% CI 1.6%-7.9%)
Norway	Controls n=105)	Males: n=49 Females: n=138	Hydrogen breath test	Subgroups (after challenge)
	Subject selection: A population- based, case-controlled, health study. Persons with IBS (Rome II criteria) and alarm symptoms were invited to follow up. Also invited were a group of healthy Norwegians to participate in the study as a control group.	Race/ethnicity: Norwegians		IBS group: 3/74 (4.1%) Controls: 4/105 (3.8%) NS
	Exclusion: organic disease			
Johnson, 1978 ³⁰	N=109	Mean age: >18 years Males: NA	Challenge: 50 g lactose/250 ml water	Overall: 98/109 (90%)
USA	Sample: Native Americans with	Females: NA		Subgroup
	full and mixed blood from various tribes from the American Great Basin and South West	Race/ethnicity: Native Americans	Hydrogen breath test	Full-blooded: 92/100 (92%) European admixture: 3/6 (50%)
	Excluded: subjects with diabetes, or a recent history of diarrhea or intestinal surgery			
Ladas, 1991 ¹⁵	N=150 (baseline symptoms	Mean age: NA (5-12)	Challenge: 2 g lactose/kg to a	Overall: 68/144 (47.2%)
Greece	n=43)	Males: n=72 Females: n=78	maximum of 50 g or 0.240 L of milk	Subgroups
	Subject selection: Greek children by their teacher-assigned number		Hydrogen breath test	History of symptoms: 27/43 (62.8%)
	Exclusion: One child was excluded from the study because of a known milk allergy (atopic dermatitis).			

Table 5. Prevalence o	f lactose malabso	ption by	y challenge	(continued)

Author, Year Country	Number Subject Selection Inclusion/Exclusion	Subject Characteristics	Diagnostic Challenge Methods	Prevalence of Lactose Malabs	sorption
Maggi, 1987 ¹⁷ Uruguay	N=200 Subject selection: randomly selected volunteer subjects were prospectively studied Inclusion/exclusion: NA	Mean age: NA (0-86) Males: n=100 Females: n=100 Race/ethnicity "White": n=184 "Black": n=16	Challenge: 2 g lactose/kg body weight or 50 g lactose/m ² body surface Hydrogen breath test	Overall: 113/200 (56.5%)SubgroupsIn subjects > 20 year old: 78/120 $Age Group$ $n/N (%)$ $0-4$ $5/20 (25)$ $5-9$ $8/20 (40)$ $10-14$ $15/20 (75)$ $15-19$ $7/20 (35)$ $20-29$ $14/20 (70)$ $30-39$ $16/20 (80)$ $40-49$ $9/20 (45)$ $50-59$ $16/20 (80)$ $60-69$ $10/20 (50)$ >70 $13/20 (65)$ Race $n/N (%)$ White $69/109 (63)$ Black $9/11 (82)$	(65%)
Rao, 1994 ⁴⁴ USA	N=97 (or 98) Subject selection: randomly selected volunteers from the U.S. Army, senior citizens' centers, nursing homes, and a university	Mean age: NA (20-89) Males: n=48 Females: n=50 Race/ethnicity White: n=46 (north central European descent) Black: n=52 (African descent)	Challenge: 16.5 g lactose (360 ml milk) Hydrogen breath test	Overall: 34/98 (34.7%) Subgroups Age group (yrs) Race/Sex <50 (n=58)	n (%) 1 (9) 3 (20) 4 (15) 8 (40) 3 (27) 11 (36) 15 (26) 7 (13) 3 (25) 4 (20) 19 (46) 52 (50) 46 (17) 48 (33) 50 (36) 34 (35)

Author, Year Country	Number Subject Selection Inclusion/Exclusion	Subject Characteristics	Diagnostic Challenge Methods	Prevalence	ose Malab	sorption	
Seakins, 1987 ²⁰ Samoa, New Zealand, Cook Islands	N=207 Subject selection: Samoan children were studied in four locations, two in W. Samoa and two in New Zealand. White children were studied in the Cook Islands and New Zealand.	Mean age: NA (6-13) Males: n=NA Females: n=NA Race/ethnicity Somoans: n=139 Whites: n=68	Challenge: 10 g lactose/100 ml orange flavored, carbohydrate- free cordial Hydrogen breath test	e- Subgroups Samoans: 65/139 (46.8%) Whites: 9/68 (13.2%)			
Schirru, 2007 ⁴⁵ Italy (Sardinia)	Inclusion/exclusion: NA N=383 Subject selection: hydrogen breath testing and genotyping of the C/T-13910 variant were performed in 392 patients in Cagliari, Italy Exclusion: celiac disease, milk allergy, Crohn's disease	Mean age: NA (3-19) Males: n=184 Females: n=208 (Number of females, males, and age range are from the original cohort of 392 subjects) Race/ethnicity: Sardinians	Challenge: 2 g/kg body weight to a maximum of 50 g Hydrogen breath test	Age (yrs) 3, 4 5, 6 n/N (%) 10/34 16/43 (29) (37) Age (yrs) 8 9 n/N (%) 30/39 39/45 (77) (87) Age (yrs) 12-14 15-19 n/N (%) 55/66 41/48 (83) (85)		7 29/45 (64) 10, 11 52/63 (84)	
Socha, 1984 ²² Poland	N=275 Subject selection: healthy Polish adolescents & adults Inclusion/exclusion: NA	Mean age: 29.1 (16-59) Males: n=61 Females: n=214 Race/ethnicity: NA	Challenge: 50 g lactose/400 ml water Hydrogen breath test	(83) (85) Overall: 103/275 (37.5%)			

Table 6. Prevalence of hypolactasia

Study	Number Subject Selection Inclusion/Exclusion	Subject Characteristics	Diagnostic Methods	Prevalence of Hypolactasia
Asymptomati	ic at baseline			
Newcomer, 1967 ¹⁸ US	N=100 Subject selection: Healthy Caucasians Exclusion: Intolerance to milk and/or GI symptoms	Mean age: 38.5 (20-63) Males mean age: 37 (20-63) Females mean age: 40 (21-62) Males: n=50 Females: n=50	Biopsy	Overall (≤0.5 U): 6% (95% Cl 1.3%-10.3%)
		Race/ethnicity: Caucasians		
Asymptomati	ic and symptomatic at baseline			
Ferguson, 1984 ⁵⁰ UK	N=406 Subject selection: 1) retrospective evaluation of White, adult subjects who had had a jejunal biopsy performed (n=150) 2) non White British (n=20) 3) investigated because of diarrhea after gastric surgery (n=36) 4) subjects with irritable bowel syndrome (n=200) Inclusion/exclusion: For the 150 White British sample only those	Mean age: NA Males: NA Females: NA Race/ethnicity: "White" British, and non White British (Indian, Chinese, Black, Arab)	Biopsy	Groups: White British adults without GI disease: 7/150 (4.7%) Non White British: 15/20 (75%) Diarrhea after gastric surgery: 3/36 (8%) IBS group: 16/200 (8%)
Lebenthal, 1981 ⁵¹ USA	that had no significant intestinal disease; all had normal histopathic jejunal biopsy N=156 Subject selection: in a case- controlled study, White children (n=95) with recurrent abdominal pain, plus 61 age- and race- matched Controls who had undergone diagnostic intestinal biopsies primarily for chronic diarrhea Inclusion: diagnosis of recurrent abdominal pain	Mean age: NA (6-14) Males: NA Females: NA Race/ethnicity: White	Biopsy	Overall: 24/87 (27.6%) Subgroups White children: 8/26 (31%) Controls: 16/61 (26.4%)

Table 6. Prevalence of hypolactasia (continued)

Study	Number Subject Selection Inclusion/Exclusion	Subject Characteristics	Diagnostic Methods	Prevalence of Hypolactasia
Welsh, 1970 ⁵³ USA	N=250 Sample: Intestinal specimens from patients without celiac	Mean age: NA (2-81) Males: n=169 Females: n=81	Biopsy	Overall (duodenojejunal): 85/250 (34%) Overall (isolated lactase deficiency (Billroth II procedures)): 9/250 (3.6%)
	sprue. Inclusion/exclusion: NA	Race/ethnicity White: n=209 Black: n=39 American Indian: n=2		
Symptomatio	at baseline			
Pfefferkorn	N=224 (patients with IBD	Mean age (IBS): 12.7	Biopsy	Overall: NA
2002 ⁵² US	n=112, patients with chronic abdominal pain n=112) Sample: retrospective and descriptive analysis of pediatric	Mean age (controls): 12.4 (1.9- 18.7) Males: n=60 Females: n=52		Subgroups IBS: 45/112 (40%) Chronic abdominal pain: 34/112 (30%) P=0.16
	and adolescent patients with IBS were compared to a random sample of age- and gender-matched controls who were being evaluated for abdominal pain	Race/ethnicity White: n=103 Black: n=9		Among 112 with IBD Whites: 38/103 (37%) African Americans: 7/9 (78%)
	Inclusion/exclusion:			

Table 7. Prevalence of adult-type hypolactasia genotype

Author, Year Country	Number Subject Selection Inclusion/Exclusion	Subject Characteristics	Diagnostic Methods		Prevalence of	Hypolactasia	a
	nd symptomatic at baseline)					
Almon, 2007 ⁵⁵	N=1,082	Mean age: (children were	Blood genotyping	Overall (C/C):	117/1082 (10.8%	6)	
Sweden	Subject selection:	aged either 9 or 15; adults		Subgroups			
	randomly selected children (n=690), and	were born between 1920- 1932) Males: NA		Genotype	e C/C	C/T n/N (%)	T/T
	elderly, nonrandomly selected subjects (n=392)	Females: NA		Children	97/690 (14)	274/690 (40)	319/690 (46)
	Inclusion/exclusion: NA	Race/ethnicity: Swedes ("Caucasians," "non-		Adults	20/392 (5)	166/392 (42)	206/392 (53)
		Caucasians")		Caucasians	61/635 (10)	259/635 (41)	307/635 (48)
				Non Caucasi	ians 36/55 (65)	15/55 (27)	4/55 (7)
Anthoni, 2007 ¹⁵⁸	N=1,900		Blood genotyping	Overall: 342/1,900 (18%)			
Finland	Subject selection: Finnish Males: NA			Subgroups			
	adults attending lab investigations in primary health clinic	Females: NA		Genotype		History of C complaints	
				C/C	341/1900 (18)	<u>n/N (%)</u> 84/348 (24) <0.05
	Inclusion/exclusion: NA			C/T	901/1900 (47)	148/348 (4	
					658/1900 (35)	116/349 (3	,
				Total	1900 (100)	348 (100)	,
Ennattah,	N=234	Mean age: NA (18.3-20.6)	Blood genotyping	-	40/234 (17.1%)	010(100)	
2004 ⁵⁷ Finland	Subject selection: Finnish army male recruits and	Males: n=234 Females: n=0					
	men of similar age who had postponed their military service not related to health	Race/ethnicity: Finns					
	Inclusion/exclusion: NA						

Author, Year Country	Number Subject Selection Inclusion/Exclusion	Subject Characteristics	Diagnostic Methods		Prevalence	of Hypolactas	sia
Ennattah,	N=564	Overall mean age: 70 (62-	Blood genotyping	Overall:			
2005 ²⁹ Finland	Subject selection: cross- sectional, cohort study of	85) Mean age (pop-based		Genotype	C/C	C/T n/N (%)	T/T
	population-based women (n=453), women with	cohort): 69 (62-78) Males: n=0			81/453 (17.9)	212/453 (46.8)	160/453 (35.3)
	osteoporotic fractures	Females: n=564					
	(n=52), and a control group of women without osteoporosis (n=59)	Race/ethnicity: Finns					
	Inclusion/exclusion: Historical lactose intolerance (n=72)						
Gugatschka,	N=239	Mean age: 61 (50-85)	Blood genotyping	Overall:			
2007 ⁹¹ Austria	Subject selection: Men from a population based	Males: n=239 Females: n=0		Genotype	C/C	C/T n/N (%)	T/T
	cohort were invited into	Race/ethnicity: Austrians			65/239 (27)	131/239 (55)	43/239 (18)
	study				(27)	(55)	(10)
	Exclusion: liver or kidney disease, primary hyperparathyroidism, long- term use of corticosteroids, other possible causes of secondary osteoporosis, consumption of bone-active meds, severe nicotine or alcohol abuse	M	Disciplination	0			
Lehtimäki, 2006 ⁵⁹	N=3596 (in 1980)	Mean age: 10.5 (3-18) (1980)	Blood genotyping	<u>Overall (2002):</u>	C/C	C/T	T/T
Finland	Subject selection:	Males: n=1,015 (2002)		Genotype	0/0	n/N (%)	1/1
	prospective, cross- sectional cohort study of	Females: n=1,250 (2002)			399/2265	1106/2265	760/2265
	randomly selected Finnish children (n=3,596) in 1980, with reexamination in 1983, 1986, and 2001 (after a 21-year followup period)	Race/ethnicity: Finns			(17.6)	(48.9)	(33.6)
	Inclusion/exclusion: NA						

Table 7. Prevalence of adult-type hypolactasia genotype (continued)

Author, Year Country	Number Subject Selection Inclusion/Exclusion	Subject Characteristics	Diagnostic Methods		Prevale	ence of Hy	/polactas	ia
Piepoli, 2007 ⁶⁰	N=254 (there were also	Mean age: 31.9 (1-73)	Blood genotyping	Overall:				
taly (Sardinia and Apulia)	124 subjects with colorectal cancer, but not	Males: n=194 Females: n=60		C/C		C/T n/N (%)		T/T
	reported)	Race/ethnicity: Italians		214/254	(84)	37/254 (14	.6)	3/254 (1)
	Subject selection: two different healthy populations were randomly collected: unrelated Apulians and Sardinians							
	Inclusion/exclusion: NA							
Schirru, 2007 ⁴⁵	N=383	Mean age: NA (range 3-19)	Blood genotyping	Overall: 344	/383 (89.8%	6)		
performed in 392 pat		Males: n=184 Females: n=208		Subgroups	3, 4	5, 6	7	8
		(Number of females, males,		Age	3, 4	•	(%)	0
	C/T-13910 variant were	and age range are from the original cohort of 392 subjects)			31/35	39/43	40/45	35/39
	performed in 392 patients in Cagliari, Italy			C/C	(89)	(91)	(89)	(90)
	Exclusion: celiac disease,	Race/ethnicity: Sardinians		Age	9	10, 11	12-14	15-19
	milk allergy, Crohn's			, (go		n/N		
	disease			C/C	42/45 (93)	56/62 (90)	59/66 (89)	42/47 (90)
Symptomatic at	baseline				~ /			
Rasinperä, 2004 ⁶¹	N=329	Mean age: 8.5 (0.1-20.2)	Blood genotyping	Overall (C/C): 108/329	(32.8%)		
inland	Subject selection:	Africans: 6.9 (0.1-15.6) Finns: 9 (0.6-20.2)		Subgroups Race	C/C		C/T	T/T
iniana	Children undergoing	other Whites) 6.9 (1.9-10.9)		Race	0/0		N (%)	1/1
	upper GI endoscopy because of abdominal	Males: n=162		Finns	37/252		37/252	78/252
	complaints	Africans: n=31			(14.7)		54.4)	(31.0)
		Finns: n=125 other Whites: n=6		African	62/65		3/65	0/65
	Exclusion: children receiving chemotherapy,	Females: n=167		s Other	<u>(95.4)</u> 9/12		(4.6) 2/12	(0)
	with GI anomalies, or	Africans: n=34		Whites	9/12 (75.0)		2/12 16.7)	(8.3)
	villous height to crypt depth ratio of < 2:1	Finns: n=127 other Whites: n=6 Race/ethnicity: Africans (n=65); Finns (n=252); other Whites (n=12)					,	

Table 7. Prevalence of adult-type hypolactasia genotype (continued)

Key Question 2. What are the health outcomes of dairy exclusion diets?

Association Between GI Symptoms and Dairy Exclusion Diets

We identified no studies that addressed the long-term impact (>1 month) of dairy exclusion diets on GI symptoms in the general population, vegans, or those diagnosed with LI or LM. Studies that reported symptoms in patients with milk allergies, IBS, or other diseases were beyond the scope of our review. In Key Questions 3 and 4 we report short-term GI outcomes from blinded RCTs among subjects with diagnosed LI or controls fed short-term diets containing varying doses of lactose or lactose free diets. We found low levels of indirect evidence that populations susceptible to LI avoid dairy consumption, presumably in an effort to reduce dairy induced GI symptoms. Postmenopausal Austrian women with TT genotype (lactase persistence) had lower odds of aversion to milk consumption than women with C/C genotype.^{68,69} Among children who avoided milk, those diagnosed with LI had much greater odds of milk related symptoms.⁷⁶

Association Between Milk Intake With Genetic Polymorphism, Lactose Intolerance, or Malabsorption

As noted in Key Question 1, results from genetic association tests consistently reported decreased consumption of milk (often on the order of twofold lower) in adults with the C/C genotype compared to those with at least one T allele.^{56,57,59,61,91} These differences were smaller in healthy children.⁵⁹ The relative differences in calcium intake from all dairy and overall calcium intake were smaller than the differences in milk consumption.^{29,57,59,91} All of these studies were from populations in Finland with generally high dairy consumption, except for one study in Austrian men where milk consumption was low in all men.⁹¹ The Finnish Cardiovascular Risk in Young Finns Study demonstrated that those with C/C genotype had lower than recommended calcium intake among young women (crude OR 1.91, 95 percent CI 1.12; 3.23) and men (crude OR 2.00, 95 percent CI 1.36; 2.95).⁷⁰ Young women with C/C genotype had a 524 percent increase in odds of following a lactose free diet (OR 6.24, 95 percent CI 3.46; 11.24).⁷⁰ Young men with C/C genotype had a 144 percent relative increase in odds of a lactose free diet when compared to those with T/T genotype (OR 2.44, 95 percent CI 1.22; 4.87).⁷⁰

Children and adults with self reported symptoms of milk intolerance and diagnosed LM reported (or were assumed to be consuming) lactose free or low lactose diets.^{59,65-67} The association was more consistent for women.^{68,69} The association may diminish with aging.^{71,72} The American prospective "Project EAT: Eating Among Teens" study reported that adolescents with self-perceived lactose intolerance reported decreased dietary calcium intake during the transition to young adulthood.⁷³

Association Between Dairy Exclusion Diets and Bone Health

We identified 55 publications of observational studies of 223,336 subjects (Appendix Table D1) that examined the association between lactose intake or factors associated with low lactose

intake (i.e., diagnosis of LI/LM or biopsy or genetic test association for lactase nonpersistence in the absence of specific documentation of the amount of lactose intake) on bone health including clinical (fracture) and intermediate outcomes (osteoporosis, bone mineral density, and content). The absence of specific documentation of the amount of lactose consumed over long periods of time hampered synthesis so indirect associations between bone outcomes and proxy variables for lower lactose consumption were assessed. We identified seven RCTs of 1,207 children, and two RCTs of adult women^{62,63} that demonstrated causal effect of lactose intake on bone health. African American women were enrolled in one study.⁶⁴

Sample sizes varied from a minimum of 19 to a maximum of 77,761 subjects, average = $4,06140,61\pm12,451$ subjects. We identified 13 observational studies of 9,577 children or adolescents with an average sample size of $737\pm1,146$ subjects. $^{59,70,73,76,89,95-99,159-161}$

Adult men and women (N = 80,726) were examined in 11 publications with an average sample size of $7,339\pm14,826$ subjects.^{5,65,67,83,88,90,92,94,100,162,163} Adult men (N=751) were examined in three publications with an average sample size of 250 ± 24 .^{57,66,91}

The majority of the studies included women. We identified 28 publications of 132,282 women with an average sample size of $4,724\pm14,707$.^{29,64,68,69,71,72,77-82,84-87,93,164-174}

The majority of the studies (N=32) were cross-sectional evaluations that included on average 1,364 subjects. From 55 publications identified, 14 studies were prospective design, seven were case-control studies, one was a meta-analysis of the individual subject data, and one was a prospective observation of the placebo arm in an RCT. The majority of the studies were sponsored by grants from nonprofit resources, 29 studies enrolled an average of $5,929\pm15,418$ subjects. Few (N=7) studies reported combined support from industry and grants, and one study was supported by industry alone. A large proportion of the studies (18/55) did not provide any information about funding sources.

U.S. studies represented 27 percent of all included studies (15/55) and enrolled an average of 7,324±19,795subjects. Studies from North European countries constituted 30 percent of the publications (seven from Austria, ten from Finland, and one from Sweden). Studies from the United Kingdom represented 6 percent of all eligible (3/55) but had larger sample sizes averaging around 25,475±20,363. Asian populations were examined in five studies; two were conducted in Taiwan, one in Hong Kong, one in China, and one in Japan. African American women were enrolled in one study.⁶⁴ Other publications either did not report race or ethnical distribution of the subjects or enrolled predominately Caucasians.

Lactose metabolism was addressed in 29 publications.^{5,29,57,59,64-69,71,72,88,91,92,94,96,98-100,159,162,164-170} The wide variety of definitions of milk intolerance and absence of the gold standard to diagnose LI hampered synthesis of evidence. Authors defined self reported symptoms as "perceived milk intolerance"⁹⁹ or relied on clinical diagnosis that was made based on a positive hydrogen LI test and self reported symptoms after dairy consumption.^{66,91,92,100,168} Authors assessed symptoms during or after oral LI tests in few studies.^{5,64,166,167}

Trained interviewers who were blinded to the results of oral LI tests assessed symptoms in one study.⁷² Two studies used blood glucose examination after oral lactose intake to diagnose malabsorption.^{162,170} Several studies obtained a hydrogen breath test after oral lactose intake without evaluating the symptoms of intolerance.^{71,98,164,165,169}

One early study defined LI as positive oral lactose tolerance tests, positive glucose tolerance tests, and jejunal biopsy with impaired lactase activity.⁹⁴ The remaining 23 publications evaluated the outcomes among populations with different dairy intake but unknown lactose

metabolism.^{76-87,89,90,93,95,97,160,163,171-174} Randomized trials examined the effects of increased dairy administration in populations with baseline low lactose intake.

We synthesized the evidence of the association between lactose diet and metabolism on clinical (fracture) and intermediate outcomes (osteoporosis, bone mineral density [BMD], and content) in children and adults. We provided the methodological characteristics of the studies when differences in results could be contributed to external or internal validity of the studies.

Association Between Lactose Intake and Metabolism and Bone Fractures

A low level of inconsistent evidence was available from observational studies that low milk consumers had fractures more often than higher milk consumers (Table 8). There are no data according to race. Observational studies with different quality provided low level evidence that childhood milk avoidance was associated with increased risk of bone fractures. Adults with C/C genotype, symptoms of milk intolerance, or diagnosed LM had reduced lactose intake and increased odds of bone fracture. One large cohort reported that vegans had an increased relative risk of fractures. The effects of lactose free or low lactose diet were more evident in women.

Diet

We found a low level of evidence that children who avoid milk intake had increased odds of bone fractures (Table 8).

The association between lactose intake and bone fracture was examined in 13 publications.⁷⁶⁻ ⁸⁸ The Oxford cohort of the European Prospective Investigation into Cancer and Nutrition (EPIC-Oxford) compared risk of fracture among vegans and dairy consumers (Table 9).⁹⁰

Children. Low levels of evidence from two industry sponsored studies of prepubertal children from New Zealand found a significant association between lactose free diets and increased odds of bone fractures.^{76,89} Prepubertal children with a history of long-term milk avoidance had greater than a threefold increase in odds of the annual incidence of distal forearm fracture (age adjusted odds ratio 3.59, 95 percent CI 1.77; 7.29).⁷⁶ Age adjusted odds of history of any fracture were four times higher (OR 4.13, 95 percent CI 1.61; 10.56) among children with lactose free diets when compared to the general population.⁸⁹

Adults. We found a low level of inconsistent evidence in three studies of 44,552 adults that those with low lifetime or childhood milk intake had increased odds of any or osteoporotic fracture.^{80,83,88} The largest meta-analyses of individual data from 39,563 adults, participants in the European Vertebral Osteoporosis Study (EVOS/EPOS), the Canadian Multicentre Osteoporosis Study (CaMos), the Dubbo Osteoporosis Epidemiology Study (DOES), the Rotterdam Study, the Sheffield Study, and a cohort from Gothenburg, demonstrated a borderline nonsignificant 10 percent increase in relative risk of osteoporotic fracture in those who consume less than one glass of milk per day (multivariate adjusted RR 1.10, 95 percent CI 1.00; 1.21).⁸⁸

Women. Low level evidence from nine publications of 111,485 adult women suggested an inconsistent increase in risk of fracture in association with low dairy intake.^{77-79,81,82,84-87}

Variability in definitions of lactose intake and types of fracture contributed to inconsistency in the results of the studies. All studies found increased odds of fracture in women with lower dairy intake; however, only five reported a significant association. For instance, an American study of 5,398 college alumnae, 2,622 former college athletes, and 2,776 non-athletes found a 92 percent increase in multivariate adjusted odds of the first fracture after 40 years of age in low milk consumers when compared to the rest of the population (OR 1.92, 95 percent CI 1.15;3.16).⁷⁹ The third National Health and Nutritional Examination Survey demonstrated that older women with dairy intake of less versus more than two servings per day had greater crude odds of osteoporotic fracture.⁸⁵ The European Mediterranean Osteoporosis Study showed that women with low lifetime intake of milk had 46 percent increased relative risk of hip fracture (RR 1.46, 95 percent CI 1.21; 1.76).⁸²

In contrast, the Nurses' Health Study of 77,761 women who had never used calcium supplements did not detect a significant association between milk or dairy calcium intake and risk of hip fracture at 12 years of followup.⁸⁴ Moreover, the same study reported a 93 percent increase in relative risk of hip fracture among women with dairy calcium intake of >550 mg/day versus <175 mg/day (multivariate adjusted RR 1.93, 95 percent CI 1.09; 3.42). Elderly female participants in the Study of Osteoporotic Fractures, who rarely or never consumed dairy calcium during their adolescence, had a 77 percent increase in relative risk of fractured proximal humerus (multivariate adjusted RR 1.77, 95 percent CI 1.12; 2.80) with no differences in risk of fractured distal forearm.⁷⁷ Three studies did not find a significant association between lifetime^{81,87} or adolescent milk intake⁷⁸ and odds of bone fracture.

Men. One meta-analysis of individual data from 15,825 male participants in the EVOS/EPOS, CaMos, DOES, Rotterdam Study, and Sheffield Study, and a cohort from Gothenburg, did not detect a significant association between any osteoporotic or hip fracture in men.⁸⁸

Type of fracture. Low lactose intake was associated with a history of any fracture in prepubertal children and elderly women (Figure 3).^{80,86,87,89} The association between low lactose intake and risk of hip fracture was significant in two studies of seven that examined this relationship (Figure 4).^{78,79,81-84,88}

Osteoporotic fractures were not associated with lactose intake in the three studies that examined the relationship (Figure 5). 85,86,88

Dairy calcium intake. Evidence from published studies did not suggest a significant association between dairy calcium intake and bone fractures. Low calcium intake was not associated with fracture in 50 prepubertal children (Appendix Table D3 and Figure 6),⁸⁹ 960 Italian women,⁸¹ or 4,342 adults from the National Health and Nutrition Examination Survey (NHANES) I Epidemiologic Follow-Up Study cohort.¹⁷⁴

Vegan diet. We found one study, the Oxford cohort of the European Prospective Investigation into Cancer and Nutrition (EPIC-Oxford), that compared relative risk of bone fracture among vegan vegetarians (lactose free diet) with meat and dairy consumers (Table 10).⁹⁰ Multivariate adjusted relative risk of incident fracture of bones other than the digits or ribs was 30 percent higher in vegan adults (RR 1.30, 95 percent 1.02; 1.66) but not significant in women or men separately.

Genetic Polymorphism

A single nucleotide polymorphism of the LCT gene at chromosome 2q21-22 in association with fractures was examined in five publications.^{29,65,68,69,91}

Children. We did not find studies that examined bone fractures in children with genetic polymorphism.

Women. Evidence of the association between bone fracture and genetic polymorphism from three studies of 895 postmenopausal women was inconsistent in direction and effect size (Table 11).^{29,68,69}

A cross sectional Austrian study demonstrated that women with TT genotype had reduced crude odds of fracture (OR 0.26, 95 percent CI 0.13; 0.54).⁶⁸ Another smaller prospective Austrian study, however, did not find a significant association between genetic polymorphism with interim vertebral or nonvertebral bone fractures.⁶⁹ In contrast, a Finnish study reported greater crude odds of any and nonvertebral fractures in women with TT genotype when compared to C/C genotype.²⁹ The authors did discuss why their results showed negative association between C/C genotype and bone fractures. They did not calculate odds ratios but compared fractures in three categories of genotype (TT, C/C, and TC). Authors reported a nonsignificant p value from χ^2 tests, and concluded no differences in fractures in relation to genetic pattern.²⁹

Adults. One population-based study "Vantaa 85+" of 601 Finnish elderly found that those with C/C genotype had a fourfold increase in crude odds of hip (OR 4.22, 95 percent CI 2.16; 8.26) and nearly threefold increase in crude odds of wrist fracture (OR 2.82, 95 percent CI 1.42; 5.59) when compared to TT genotype.⁶⁵

Men. The Austrian Study Group on Normative Values on Bone Metabolism did not find a significant association between genetic polymorphism and bone fracture in elderly men.⁹¹

Lactose Intolerance

We synthesized the evidence with the exact definitions of lactose intolerance that were obtained by the primary investigators in the studies.

Children. Children who avoided drinking cow's milk because of perceived milk intolerance did not have higher rates of fracture when compared to those milk avoiders who did not report symptoms of intolerance (Table 12).⁸⁹

Adults. Austrian men and women with self reported symptoms of lactose intolerance during the hydrogen breath test had twofold increased crude odds of any fracture (OR 1.96, 95 percent CI 1.11; 3.48).⁹² Estonian men and women with self reported milk intolerance had increased crude odds of osteoporotic fracture (OR 2.69, 95 percent CI 1.25; 5.78).⁶⁷

Women. Finnish postmenopausal women with lactose intolerance did not have greater risk of any, vertebral, or nonvertebral fracture.²⁹

Lactose Malabsorption

We synthesized the evidence of the association between LM that was diagnosed with objective breath hydrogen or blood glucose test and bone fractures (Table 12). As noted above, while we did not have information on dairy intake, we assumed that individuals with documented LM have lower dairy intake than absorbers.

Adults. Austrian adults with positive hydrogen breath test had an increase in crude odds of any fracture when compared to lactose absorbers (OR 2.63, 95 percent CI 1.52; 4.54).⁹² Adults with severe LI ($\Delta H_2 > 60$ ppm) had greater than threefold increase in crude odds of vertebral fractures when compared to lactose absorbers (OR 3.62, 95 percent CI 1.93; 6.79).⁹²

Women. We found a low level of evidence that women with LM may have increased risk of bone fractures (Table 8).^{164,167,170}

The Finnish Kuopio Osteoporosis Risk Factor and Prevention Study demonstrated that women with positive versus negative lactose tolerance test had 33 percent greater odds of any fracture (multivariate adjusted OR 1.33, 95 percent C 1.08; 1.64) after adjustment for age, body mass index (BMI), number of chronic health disorders, and menopausal and smoking status.¹⁶⁷ Smaller case control studies of women failed to detect significant associations. One Finnish study of 18 elderly women with spinal fragility fractures, 28 elderly women with hip fractures, and 35 population controls did not find differences in crude odds of fracture when women with positive blood glucose tests were compared to those with negative tests.¹⁷⁰ Elderly female malabsorbers from New Zealand did not have greater age adjusted odds of fracture when compared to those with negative breath hydrogen tests.¹⁶⁴

Association Between Lactose Intake and Metabolism with Osteoporosis

Studies examined different populations, used different definitions of impaired lactose metabolism, and evaluated osteoporosis at different bone sites and with varying fracture definitions. Adults with lactose free or low lactose diets had osteopenia more often (Table 13).

Adults. Two studies addressed the odds of osteoporosis in association with lactose intake and reported different results, depending on ethnicity of the subjects and definitions of exposure. The study of Asian adults in Taiwan did not find a significant association between low milk intake and odds of osteoporosis.¹⁶³ The U.S. study reported a significant increase in odds of osteoporosis in adults with LI or LM.⁹⁴

Women. Postmenopausal Taiwanese women with lactose free diets had a fourfold increase in adjusted odds of femoral neck when compared to nonvegan vegetarians (multivariate adjusted OR 3.94, 95 percent CI 1.21; 12.82).⁹³ Italian adults with symptoms of LI and positive hydrogen test an increase in crude odds of osteopenia.⁵ Women with different genetic polymorphism had the same odds of osteoporosis.^{29,69}

Two small studies totaling 124 women examined crude odds of osteoporosis by LI and LM status.^{168,169} An Austrian study reported a large significant increase in crude odds of idiopathic osteoporosis among malabsorbers (OR 36.56, 95 percent CI 8.02; 166.69) and those with milk intolerance (OR 32.31, 95 percent CI 6.97; 149.75).¹⁶⁸ In contrast, an Italian study of postmenopausal women did not find a significant association between osteoporosis and lactose intolerance or malabsorption.¹⁶⁹

The magnitude and significance of the association varied, depending on definitions of exposure. Studies did not analyze all levels of exposure, including milk and dairy calcium intake, genetic polymorphism, perceived milk intolerance, and positive tests for lactose maldigestion. To address the issue of correlated definitions of exposure, we analyzed, when possible, the odds of lactose free diet in children and adults with genetic polymorphism or lactose malabsorption.

Association Between Genetic Polymorphism, Milk Intake, or Self Reported Lactose Intolerance

Available evidence suggested that children and adults with self reported symptoms of milk intolerance and diagnosed LM reported lactose free or low lactose diets. Adults with C/C genotype reported reduced milk intake. The association was more consistent for women. The association may diminish with aging.

We identified five publications that examined genetic polymorphism in association with lactose intake.^{59,65-67,70} One study of children and adolescence, the Cardiovascular Risk in Young Finns Study, found that dietary intake of milk and milk products was significantly lower for girls with the C/C.⁵⁹ The same study did not report significant difference in milk intake among boys (Appendix Table D4). During the transition to young adulthood, however, both genders with C/C genotype did not drink milk (OR 1.86, 95 percent CI 1.34; 2.59 among women and 2.00, 95 percent CI 1.36; 2.95 among men).⁷⁰ The odds of following a low lactose or milk free diet at 24-39 years of age were also significantly higher in those with C/C genotype (OR 6.24, 95 percent CI 3.46; 11.24 in females and 2.44, 95 percent CI 1.22; 4.87 in males).⁷⁰

Among adults, one study of Austrian men reported that milk tolerance and consumption were higher in those with TT genetic polymorphism compared to T/C or C/C types.⁶⁶ Two studies of adults also reported that those with TT type had greater odds of using milk products (OR 2.06, 95 percent CI 1.38; 3.06)⁶⁵ and greater daily milk intake.⁶⁷

Two studies demonstrated smaller odds of positive tests for lactose malabsorption in adults with T/T when compared to C/C genotypes (Figure 7). 66,69

The odds of self reported symptoms of lactose intolerance were higher in women with C/C genetic polymorphism (Appendix Table D5).^{68,69} Men with different genotypes, however, had the same frequency of milk related clinical symptoms.^{57,66,91}

Studies demonstrated that children and adults diagnosed with LM had clinical symptoms more often than controls (Appendix Table D5). Adult malabsorbers reported symptoms of LI more often when compared to absorbers (OR 107.98, 95 percent CI 6.34; 1838.99).⁵ The association was dose response shaped with a greater than threefold increase in odds of symptomatic LI in adults with moderate (OR 3.58, 95 percent CI 1.43; 9.00) and with a six fold increase in those with severe LM (Δ H₂ >60ppm) when compared to lactose absorbers (OR 6.22, 95 percent CI 2.87; 13.51).⁹² Postmenopausal lactose malabsorbers had milk-related clinical symptoms more often; however, the results did not achieve statistical significance.^{71,72}

Summary. Observational studies with different quality provided low level evidence that childhood milk avoidance may be associated with increased risk of bone fractures. Selected adult populations with C/C genotype, symptoms of milk intolerance, or diagnosed LM and reduced lactose intake may have increased odds of bone fracture. One large cohort reported that vegan vegetarians had increased relative risk of fractures. The effects of lactose free or low lactose diet were more evident in women.

Association Between Lactose Intake and Metabolism and Bone Mineral Content or Density

We summarize here the results from seven RCTs in children,¹⁰¹⁻¹⁰⁷ two RCTs of women,^{62,63} and 28 observational studies reporting bone mineral density or content.^{5,57,66-69,71,72,76,91-93,95-}

The studies suggest that children and adults with lactose free or low lactose diets may have reduced bone mineral content (BMC) and bone mineral density (BMD). The actual differences, however, varied across the studies, depending on the populations, definitions of exposure, time of followup, and measured bones (Table 8).

Diet.

Children. We found a moderate level of evidence from RCTs that increased lactose intake resulted in improved BMC of lumbar spine and femoral neck in prepubertal children with low

baseline milk intake (Table 14). Dairy intervention with 1,794 or 1,067 mg calcium per day for 12 months resulted in significant increases in total body BMC in boys and girls from Hong Kong (Figure 8).¹⁰¹ This open label trial included 344 boys and girls 10.0 ± 3 years of age with very low baseline milk intake of 35.6 percent of the recommended daily calcium consumption.¹⁰¹ One RCT that included prepubertal children with very low baseline milk intake of 30.8 percent from that recommended also reported a significant increase in total body BMC after dairy administration that provided 1,200 mg calcium per day.¹⁰² The effect, however, was not significant at 18 months of followup.¹⁰² The U.S.¹⁰³ and British¹⁰⁴ RCTs that included only girls consuming half the recommended daily calcium did not demonstrate significant improvement in total body BMC.

The same pattern was seen in BMC of femoral neck. Children with very low baseline calcium intake (36 percent from the recommended) experienced significant increase in BMC.¹⁰¹ Children that consumed half of the recommended calcium did not have a noticeable increase in BMC (Figure 9).^{106,107} The effects of dairy interventions on total hip BMC were significant in all three RCTs that examined the association (Figure 10).

Design, population gender, and baseline milk intake could explain study inconsistencies in increased lumbar spine BMC. Lumbar spine BMC was increased in three RCTs,^{101,102,105} while two trials did not report significant changes in this outcome^{106,107} (Figure 11). Children from Hong Kong with very low baseline calcium intake had the greatest increase in lumbar spine BMC.¹⁰¹ This evidence suggests that dairy intervention increased lumbar spine BMC in girls¹⁰⁵ but not in boys¹⁰⁶ because trials did not differ by country (both trials were conducted in Switzerland), baseline milk intake, and design (both trials were double blinded). Neither absolute levels of BMC nor changes from baseline in BMC or BMD differed in boys after dairy intervention (1,607 mg calcium/day) when compared to placebo (747 mg calcium/day) (Appendix Table D6).¹⁰⁶

The improvement in BMD was less evident. Dairy interventions did not increase BMD in girls in two RCTs that reported absolute levels of the outcome.^{103,105} Dairy interventions increased BMD from baseline in one RCT of Finnish girls,¹⁰⁷ while British girls¹⁰⁴ and children from New Zealand¹⁰² or Hong Kong¹⁰¹ did not have significant changes in BMD (Table 15).

In contrast with RCTs, observational studies (Table 16) reported that children with very low milk intake had reduced BMD compared to the reference population.^{76,96,97} Long term milk avoiders had lower BMC.^{76,95-97} Studies did not address all confounding factors.

Adults. A low level of evidence in one study suggested that low milk consumers (<4dL/day) had decreased BMD when compared to high milk consumers (>4dL/day).⁶⁷

Women. Inconsistent evidence of the association between low lactose diets and bone outcomes were limited to two RCTs^{62,63} and two observational studies.^{93,171} Dairy intervention resulted in a short term increase (6 months) in total spine BMD in young women with high adherence to their diet.⁶² Intention to treat analysis did not detect a significant improvement in BMD (Table 17). Dairy intervention reduced age related decline over a 3-year period in vertebral bone mineral density in pre-menopausal women.⁶³ Asian women that followed a lactose free vegan diet had the same BMD as milk consumers (Appendix Table D7).^{93,171}

Lactose intolerance. We found low levels of evidence that children and adults with self reported milk intolerance (assumed low dairy intake) had reduced BMC or BMD (Table 8). American children⁹⁸ and adolescent girls⁹⁹ with LI had an inconsistent reduction in BMC (Table 16). Adults with self reported milk intolerance had a consistent reduction in BMD^{5,67,100} and BMC.⁵ A small observation of 58 postmenopausal Italian women, however, did not report a

significant difference in BMD in those with symptoms of LI when compared to healthy asymptomatic milk consumers.¹⁶⁹

Lactose malabsorption. We found low levels of evidence that, when compared to absorbers, children with diagnosed LM (and therefore assumed to be have low dairy intake) had lower BMC.⁹⁹ LM in women was associated with inconsistent reduction in BMD^{72,166,167,169} with no differences in BMC.⁷¹ The studies of adults did not find a difference in either BMD^{5,92,162} or in BMC⁵ in malabsorbers compared to the general population.

Genetic polymorphism. We found low levels of evidence that women with C/C genotype had lower BMD when compared to TT genotype. 68,69

Bone outcomes did not differ by genotype in $adults^{67}$ or in men.⁵⁷ Bone density did not differ by genotype in either gender (Appendix Table D8). However, one prospective Cardiovascular Risk in Young Finns study demonstrated that at 12 years of followup young men with C/C genotype tended to have greater bone loss when compared to those with T/T genotype (bone mineral density in lumbar spine p=0.081).¹⁶¹

Table 8. Association between lactose intolerance and bone outcomes

Exposure	Number of Studies/Patients	Bone Mineral Density (BMD) or Content (BMC)	Level of Evidence	Number of Studies/Patients	Fractures, Osteoporosis or Osteopenia	Level of Evidence
Children						
Diet	7 RCTs/1,207 children (mean age range 7-11 years old) Chan, 1995 ¹⁰³ Bonjour, 1997 ¹⁰⁵ Cadogan, 1997 ¹⁰⁴ Lau, 2004 ¹⁰¹ Gibbons, 2004 ¹⁰² Chevalley, 2005 ¹⁰⁶ Cheng, 2005 ¹⁰⁷	Inconsistent increase in BMC of lumbar spine and femoral neck at 12, and 18 months after increased dairy intake. Results did not persist at 24 months of followup	Moderate	2 /100, New Zealand Black, 2002 ⁷⁶ Goulding, 2004 ⁸⁹	Milk avoiders had increase in adjusted odds by 259 (OR 3.59, 95% CI 1.77; 7.29)- 313% (OR 4.13, 95% CI 1.61; 10.56)	Low
	4/940 Parsons, 1997 ⁹⁵ Du, 2002 ⁹⁶ Black, 2002 ⁷⁶ Rockell, 2005 ⁹⁷	BMC Inconsistent reduction in BMC among milk avoiders	Low			
	3/745 Du, 2002 ⁹⁶ Black, 2002 ⁷⁶ Rockell, 2005 ⁹⁷	BMD Consistent reduction in milk avoiders	Low			
Dairy Ca++	1/152 Vatanparast, 2005 ¹⁶⁰	For every additional 1 mg Ca++ for boys, 0.017 g increase in total body BMC NS for girls	Low	Goulding, 2004 ⁸⁹	NS	Low
Lactose malabsorption	1/291 Matlik, 2007 ⁹⁹	Inconsistent reduction in BMC	Low			
Lactose intolerance	2/310 Stallings, 1994 ⁹⁸ Matlik, 2007 ⁹⁹	Inconsistent reduction in BMC	Low ^{1/50}	Goulding, 2004 ⁸⁹	NS among those milk avoiders with perceived LI vs. no symptoms of LI	Low
Genotype	1/358 19168163	During the transition to young adulthood men but not women with C/C genotype tended to have greater bone loss	Low 1/50			

Table 8. Association between lactose intolerance and bone outcomes (continued)

Exposure	Number of Studies/Patients	Bone Mineral Density (BMD) or Content (BMC)	Level of Evidence	Number of Studies/Patients	Fractures, Osteoporosis or Osteopenia	Level of Evidence
Adult women						
Diet	2 RCTs/496 adult women (mean age range 28-35 years old) Woo, 2007 ⁶² Baran, 1990 ⁶³	Short term increase (6 months) in total spine BMD in young women with high adherence to increased lactose diet. Reduced decline in vertebral BMD in pre-menopausal women.	Low	9/111,485 Kelsey, 1992 ⁷⁷ Nieves, 1992 ⁷⁸ Wyshak, 1989 ⁷⁹ Tavani, 1995 ⁸¹ Johnell, 1995 ⁸² Feskanich, 1997 ⁸⁴ Turner, 1998 ⁸⁵ Johansson, 2004 ⁸⁷ Kalkwarf, 2003 ⁸⁶	Inconsistent evidence that low lifetime milk intake is associated with increased odds of fracture	Low
Dairy Ca++				1/960 Tavani, 1995 ⁸¹	NS	Low
Vegan diet	2/443 Lau, 1998 ¹⁷¹	BMD in Asian women	Low	1/ 26, 749 Appleby, 2007 ⁹⁰	NS	Low
	Chiu, 1997 ⁹³	NS		1/258 Chiu, 1997 ⁹³	Osteopenia Increased in adjusted odds by 294% (OR 3.94, 95% CI 1.21; 12.82)	Low
Lactose malabsorption	1/80 Goulding, 1999 ⁷¹	BMC NS	Low	3/11761 Honkanen, 1997 ¹⁶⁷ Wheadon, 1991 ¹⁶⁴ Harma, 1988 ¹⁷⁰	Inconsistent increase in crude and adjusted odds	Low
	4/13,748 Honkanen, 1997 ¹⁶⁷ Honkanen, 1996 ¹⁶⁶ Corazza, 1995 ¹⁶⁹ Horowitz, 1987 ⁷²	BMD Inconsistent reduction	Low	2/124 Finkenstedt, 1986 ¹⁶⁸ Corazza, 1995 ¹⁶⁹	Osteoporosis Inconsistent increase in crude odds	Low
Lactose intolerance	1/58 Corazza, 1995 ¹⁶⁹	BMD NS	Low	1/564 Enattah, 2005 ²⁹	NS	Low
				2/124 Finkenstedt, 1986 ¹⁶⁸ Corazza, 1995 ¹⁶⁹	Osteoporosis Inconsistent increase in crude odds	Low
Genetic polymorphism	2/331 Obermayer-Pietsch, 2004 ⁶⁸ Obermayer-Pietsch, 2007 ⁶⁹	BMD Consistent reduction among individuals with C/C genotype	Low	3/895 Obermayer-Pietsch, 2004 ⁶⁸ Obermayer-Pietsch,	Inconsistent evidence that women with C/C genotype had	Low

Table 8. Association between lactose intolerance and bone outcomes (continued)

Exposure	Number of Studies/Patients	Bone Mineral Density (BMD) or Content (BMC)	Level of Evidence	Number of Studies/Patients	Fractures, Osteoporosis or Osteopenia	Level of Evidence
				2007 ⁶⁹ Enattah, 2005 ²⁹ 2/637	increased crude odds of fracture Osteoporosis	Low
				Enattah, 2005 ²⁹ Obermayer-Pietsch, 2007 ⁶⁹	NS	LOW
Adults						
Diet	1/367 Kull, 2009 ⁶⁷	BMD Significant reduction in low milk consumers	Low	3/44,552 Cumming, 1994 ⁸⁰ Fujiwara, 1997 ⁸³ Kanis, 2005 ⁸⁸	Inconsistent increase in odds of lifetime or osteoporotic fracture in those with low lifetime or childhood milk intake	Low
				1/404 Shaw, 1993 ¹⁶³	Osteoporosis NS in those with low milk intake	Low
Dairy Ca++				1/4342 Looker, 1993 ¹⁷⁴	NS	Low
Vegan Diet				1/34,696 Appleby, 2007 ⁹⁰	Increase in adjusted relative risk by 30% (RR 1.30, 95% Cl 1.02; 1.66)	Low
Lactose malabsorption	1/103 Di Stefano, 2002 ⁵	BMC NS	Low	1/218 Kudlacek, 2002 ⁹²	Increase in crude odds of overall factures by 163% (OR 2.63, 95% CI 1.52; 4.54) and crude odds of verterbral fracture by 262% (OR 3.62, 95% CI 1.93; 6.79) in those with severe LM	Low
	3/350 Di Stefano, 2002 ⁵ Alhava, 1977 ¹⁶² Kudlacek, 2002 ⁹²	BMD NS	Low	1/103 Di Stefano, 2002 ⁵	Osteopenia Increase in crude odds by 677 (OR 7.77, 95% CI 2.20; 27.44)-959 (OR	

Table 8. Association between lactose intolerance and bone outcomes (continued)

Exposure	Number of Studies/Patients	Bone Mineral Density (BMD) or Content (BMC)	Level of Evidence	Number of Studies/Patients	Fractures, Osteoporosis or Osteopenia	Level of Evidence
					10.59, 95% CI 2.66; 42.20) in LM with LI symptoms	
Lactose ntolerance	1/103 Di Stefano, 2002 ⁵	Reduction in BMC	Low	2/585 Kudlacek, 2002 ⁹² Kull, 2009 ⁶⁷	Increased in crude odds by 96% (OR 1.96 95% CI 1.11; 3.48)169% (OR 2.69, 95% CI 1.25; 5.78)	Low
	3/536 DiStefano, 2002 ⁵ Kull, 2009 ⁶⁷ Segal, 2003 ¹⁰⁰	BMD Consistent reduction	Low	Birge, 1967 ⁹⁴	Osteoporosis Increase in crude odds by 656% (OR 7.56, 95% CI 1.30; 43.98)	Low
Genetic polymorphism	1/367 Kull, 2009 ⁶⁷	BMD NS	Low 1/32	Enattah, 2005 ⁶⁵	Elderly with C/C genotype had 322% increase in crude odds (OR 4.22, 95% Cl 2.17; 8.33)	Low
Adult males			1/601			
Diet			1/001	1/15,825 Kanis, 2005 ⁸⁸	NS	Low
				1/404 Shaw, 1993 ¹⁶³	Osteoporosis NS in men with low milk intake	Low
Vegan diet				1/7,947 Appleby, 2007 ⁹⁰	NS	Low
Genetic oolymorphism	1/234 Enattah, 2004 ⁵⁷	BMC NS	Low	1/239 Gugatschka, 2007 ⁹¹	NS	Low
	1/234 Enattah, 2004 ⁵⁷	BMD NS	Low			

Table 9. Association between low lactose diets and bone fractures

Study	Comparison	Outcome	Estimate	Mean 95% CI)
Black, 2002 ⁷⁶ Country: New Zealand Prepubertal children with a history of long-term milk avoidance	Milk avoiders vs. general population	Annual incidence of distal forearm fracture	Age adjusted OR	3.59 (1.77; 7.29)
Ca++ intake difference in comparison groups: NR/NR				
Goulding, 2004 ⁸⁹ Country: New Zealand	Family members avoiding milk vs. not	History of fracture	Crude OR	1.33 (0.30; 5.88)
Prepubertal children with a history of long-term milk avoidance Ca++ intake difference in	Milk avoiders 0-13 years old vs. general population	-	Age adjusted OR	4.13 (1.61; 10.56)
comparison groups: NR/NR Johnell, 1995 ⁸² Country: Sweden	Low lifetime intake of milk vs. above the low	Hip fracture	Adjusted for age, center, BMI RR	1.46 (1.21; 1.76)
Women Ca++ intake difference in comparison groups: NR/Y	Milk intake >5 glasses/day vs. never or sometimes	-	Adjusted for age, center, BMI RR	0.77 (0.66; 0.89)
Tavani, 1995 ⁸¹ Country: Italy	Milk intake (drinks/week) >7 vs.	Hip fracture	Adjusted for age, education, smoking status, total alcohol consumption, and	1.00 (0.60; 1.60)
Postmenopausal women Ca++ intake difference in	Cheese intake, portions/week 4-6 vs. <4	-	estrogen replacement therapy OR	1.20 (0.80; 1.70)
comparison groups: NR/NR	Cheese intake (portions/week) 4-6 vs. >6	-		1.00 (0.70; 1.50)
Fujiwara, 1997 ⁸³ Country: Japan Adults Ca++ intake difference in	Milk intake >5/week vs. <1/week	Hip fracture	Adjusted for age, sex, BMI, alcohol intake, for women-parity RR	0.54 (0.25; 1.07)
comparison groups: NR/NR Kalkwarf, 2003 ⁸⁶	Child milk intake <1	Lifetime fracture	Adjusted for age and weight OR	2.02 (1.13; 3.59)
Country: USA	serving/week vs. >I serving/day	Osteoporotic fracture		2.25 (1.26; 4.00)
Ion-Hispanic, white women	Adolescent milk intake: <1	Lifetime fracture	-	1.49 (0.90; 2.46)
Ca++ intake difference in	serving/week vs. >I serving/day	Osteoporotic fracture	_	1.29 (0.75; 2.19)
omparison groups: NR/NR	Childhood and adolescence	Lifetime fracture	_	1.60 (1.17; 2.18)
	≤1/week vs. >1/week	Osteoporotic fracture		1.19 (0.83; 1.70)
Kanis, 2005 ⁸⁸ Country: UK	Low milk intake (<1 glass/day) vs. >1 glass/day	Osteoporotic fracture in males	Adjusted for current time, current age, milk intake and milk intake times	1.11 (0.90; 1.36)
Adults Ca++ intake difference in		Osteoporotic fracture in females	current age RR	1.09 (0.98; 1.22)
comparison groups: NR/NR		Hip fracture in males	-	1.50 (0.89; 2.54)

Table 9. Association between low lactose diets and bone fractures (continued)

Study	Comparison	Outcome	Estimate	Mean 95% CI)
		Hip fracture in females		1.09 (0.82; 1.44)
		Osteoporotic fracture in all ages	Adjusted for current time, current age, milk intake and milk intake times current age, and BMD RR	1.06 (0.95; 1.19)
			Adjusted for the same variables as above but not BMD RR	1.10 (1.00; 1.21)
		Hip fracture in all ages	Adjusted for current time, current age, milk intake and milk intake times current age, and BMD RR	1.10 (0.83; 1.47)
			Adjusted for the same variables as above but not BMD RR	1.17 (0.91; 1.50)
Johansson, 2004 ⁸⁷ Country: UK Elderly women Ca++ intake difference in comparison groups: NR/NR	Intake of milk (score 0–5) from never, occasional, and 1-2, 3-4, to 5 glasses/day	Fracture	Crude RR	0.91 (0.78; 1.07)
Cumming, 1994 ⁸⁰ Country: Australia Elderly women and men	11.5 units of dairy products/week vs. 0 units at age 20	Fracture	Adjusted for age and sex OR	3.20 (1.30; 7.70)
a++ intake difference in omparison groups: NR/NR	11.5 units of dairy products/week vs. 0 units at age 50	-		1.70 (0.70; 4.20)
	11.5 units of dairy products/week vs. 0 units at current age	-		2.10 (1.00; 4.70)
eskanich, 1997 ⁸⁴	2-6 glasses of milk/week vs. <1	Hip Fractures	Adjusted for age; body mass index;	1.36 (0.86; 2.16)
Country: USA	2-6 glasses of milk/week vs. <1	Forearm fractures	menopausal status and use of	1.04 (0.88; 1.23)
Viddle aged women Ca++ intake difference in	Dairy calcium intake >550/day vs.<175	Hip fractures	 postmenopausal estrogen; cigarette smoking; amount of vigorous activity; 	1.93 (1.09; 3.42)
comparison groups: NR/NR	Dairy calcium intake >550/day vs.<175	Forearm fractures	use of thyroid hormone medication and thiazide diuretics; and alcohol, caffeine,	1.07 (0.89; 1.30)
	Milk consumption during teenage years 2-6 glasses/ week vs. <1 glass/week	Hip fractures	and total energy intakes. RR	0.88 (0.56; 1.38)
	Milk consumption during teenage years >3 glasses/day vs. <1 glass/week	-	Adjusted for questionnaire time period, age; body mass index; menopausal status and use of postmenopausal	0.53 (0.25; 1.16)
	Milk consumption during teenage years 2-6 glasses/ week vs. <1 glass/week	Forearm fractures	hormones; cigarette smoking; and adult (1980) milk consumption. RR	1.01 (0.84; 1.21)
	Milk consumption during teenage years >3 glasses/day vs. <1 glass/week	-		0.96 (0.76; 1.25)

Table 9. Association between low lactose diets and bone fractures (continued)

Study	Comparison	Outcome	Estimate	Mean 95% CI)
Kelsey, 1992''	Calcium intake from milk in	Fracture of distal forearm	Adjusted for age, poor visual acuity,	1.13 (0.81; 1.59)
Country: USA	adolescence: rarely or never	Fracture of proximal	number of falls in the year before	1.77 (1.12; 2.80)
Older women	vs. all others	humerus	baseline, frequent walking, recent	
Ca++ intake difference in comparison groups: NR/NR	Dietary Ca++ in year before baseline > vs. <5,000 mg/week	Fracture of distal forearm	decline in health status, insulin- dependent diabetes mellitus,	1.01 (0.78; 1.30)
	Dietary Ca++ in year before baseline > vs. <5,000 mg/week	Fracture of proximal humerus	 indicators of neuromuscular weakness RR 	0.95 (0.65; 1.37)
Turner, 1998 ⁸⁵ Country: USA Older women Ca++ intake difference in comparison groups: NR/NR	Dairy intake < vs. >2 servings/day	Osteoporotic fracture	Crude OR	65.66 (35.11; 122.80)
Nieves, 1992 ⁷⁸ Country: USA	Milk intake in adolescence, >7 glasses/week vs. none	Hip fracture	Matching by age and hospital, adjusted for BMI OR	1.10 (0.63; 1.94)
Middle aged women Ca++ intake difference in comparison groups: NR/NR	Ca++mg/day during the last year >1,000 vs. <400	-	Matching for hospital and age and the following potential confounders: Quetelet index, estrogen use, and presence of chronic disease OR	1.24 (0.59; 2.63)
Wyshak, 1989 ⁷⁹ Country: USA Women Ca++ intake difference in comparison groups: NR/NR	Low milk diet vs. not	First fracture after 40 years of age	Adjusted for current consumption of nonalcoholic carbonated beverages; current consumption of alcoholic beverages; age; current dietary restrictions, smoking history; pregnancy history; currently exercising regularly; and use of hormones for menopausal symptoms OR	1.92 (1.15; 3.16)

Figure 3. Association between milk intake and history of any fracture

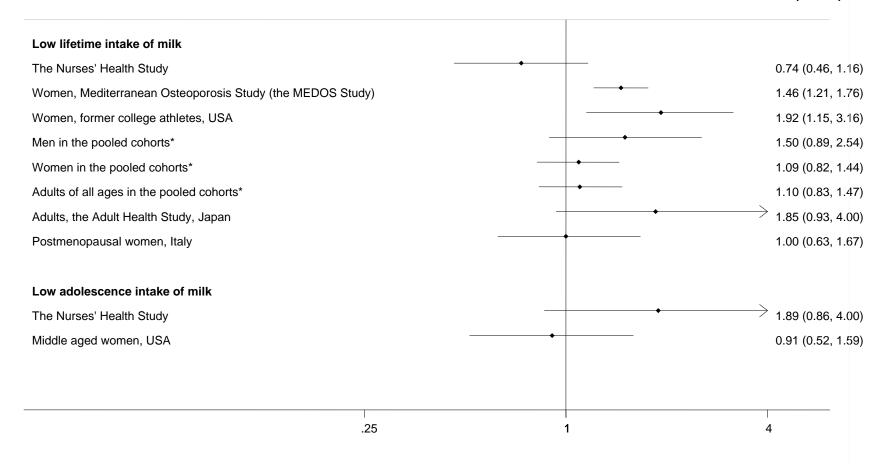
Study

ES (95% CI)

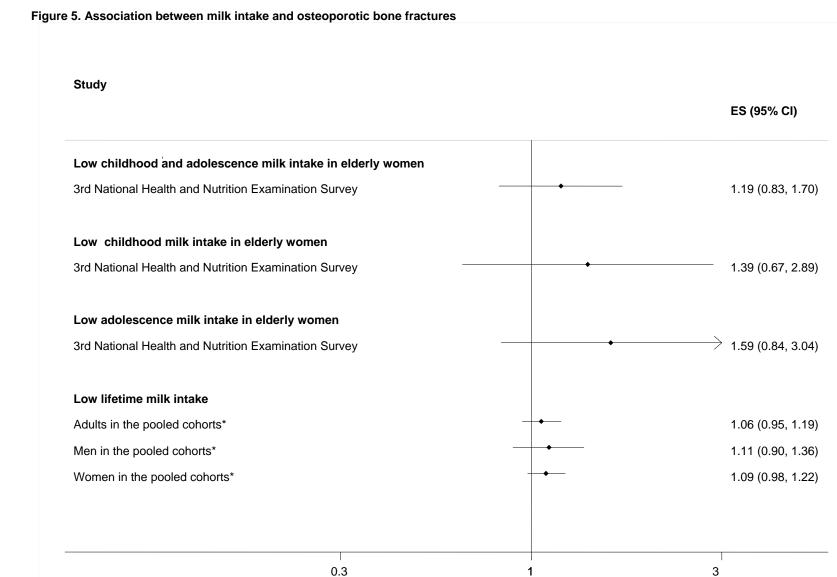
Lactose free diet		
Prepubertal children, New Zealand	•	4.13 (1.61, 10.56
Low childhood and adolescence milk intake		
Women, 3d National Health and Nutrition Examination Survey		1.60 (1.17, 2.18)
Low adolescence milk intake		
Women, 3d National Health and Nutrition Examination Survey	+	2.07 (1.27, 3.37)
Elderly women and men, Australia	•	3.20 (1.30, 7.70)
Low childhood milk intake		
Women, 3d National Health and Nutrition Examination Survey		1.72 (0.84, 3.54)
Low lifetime milk intake		
Elderly women and men, Australia	•	2.10 (1.00, 4.70)
0.1	1	10.6

Study

ES (95% CI)



* The European Vertebral Osteoporosis Study (EVOS/EPOS study), the Canadian Multicentre Osteoporosis Study (CaMos), the Dubbo Osteoporosis Epidemiology Study (DOES), the Rotterdam Study, the Sheffield Study and a cohort from Gothenburg.



*The European Vertebral Osteoporosis Study (EVOS/EPOS study), the Canadian Multicentre Osteoporosis Study (CaMos), the Dubbo Osteoporosis Epidemiology Study (DOES), the Rotterdam Study, the Sheffield Study and a cohort from Gothenburg

Figure 6. Association between dairy calcium intake (mg/day) and bone fractures

Study Comparison groups of daily Ca++ intake	Relative measure of the association (95% Cl)
History of fracture in prepubertal children with a history of long-term	milk avoidance
<300 vs. >300 mg/day	1.26 (0.34, 4.65
Hip fracture in the NHANES I Epidemiologic Followup Study	
<400 vs. >1,000 mg/day in men	0.51 (0.20, 1.10
<400 vs. >1,000 mg/day in women	• 0.91 (0.50, 1.60
<400 vs. >1,000 mg/day in late menopausal women	0.73 (0.30, 1.60
Hip fracture in postmenopausal women, Italy	
>1,026 vs. <443 mg/day ⁻	1.20 (0.80, 2.00
.2	1 5

Table 10. Association between vegan diet (lactose free) and incident fracture of bones other than the digits or ribs, results from the Oxford cohort of the European Prospective Investigation into Cancer and Nutrition (EPIC-Oxford)⁹⁰

Comparison	Estimate	Mean (95%CI)
Vegan men vs. meat eaters: men	Adjusted for age RR	1.30 (0.85; 2.00)
Vegan women vs. meat eaters women		1.28 (0.95; 1.72)
Vegan adults vs. meat eaters: adults		1.37 (1.07; 1.74)
Vegan men vs. meat eaters: men	Adjusted for age, smoking, alcohol consumption,	1.19 (0.76; 1.85)
Vegan women vs. meat eaters women	body mass index, exercise, physical activity at	1.21 (0.89; 1.64)
Vegan adults vs. meat eaters adults	work, marital status and for women parity and use of hormone replacement therapy RR	1.30 (1.02; 1.66)
Vegan men vs. meat eaters men	Adjusted for age, smoking, alcohol consumption,	1.20 (0.73; 1.98)
Vegan women vs. meat eaters women	body mass index, exercise, physical activity at	1.05 (0.76; 1.44)
Vegan adults vs. meat eaters adults	work, marital status and for women parity and use of hormone replacement therapy, energy and calcium intake RR	1.15 (0.89; 1.49)
Vegan men consuming at least 525 mg/day calcium vs. meat eaters	Adjusted for age, smoking, alcohol consumption, body mass index, exercise, physical activity at	0.80 (0.42; 1.51)
Vegan women consuming at least 525 mg/day calcium vs. meat eaters	work, marital status and for women parity and use of hormone replacement therapy RR	0.96 (0.61; 1.51)
Vegan adults consuming at least 525 mg/day calcium vs. meat eaters		1.00 (0.69; 1.44)

Table 11. Association between genetic polymorphism and bone fractures

Study	Comparison	Outcome	Estimate	Mean (95% CI)
Gugatschka, 2007 ⁹¹	T/T vs. C/T	Fractures (number)	Crude mean difference	-0.03 (-0.58; 0.52)
Country: Austria	T/T vs. C/C			0.28 (-0.32; 0.88)
Elderly male				
Ca++ intake difference in				
comparison groups: -21/Y				
Obermayer-Pietsch, 200468	T/T vs. C/C	Bone fracture incidence	Crude OR	0.26 (0.13; 0.54)
Country: Austria	T/C vs. C/C			0.37 (0.19; 0.71)
Postmenopausal women	T/T vs. TC			0.71 (0.39; 1.27)
Ca++ intake difference in				
comparison groups: 0.55/Y				
Gugatschka, 2007 ⁹¹	C/T vs. C/C	Fractures (number)	Crude mean difference	0.31 (-0.27; 0.89)
Country: Austria				
Elderly male				
Ca++ intake difference in				
comparison groups: 14/N				
Obermayer-Pietsch, 200769	T/T vs. C/C	Interim nonvertebral bone	Crude OR	0.76 (0.14; 4.06)
Country: Austria		fractures	_	
Postmenopausal women	T/T vs. C/C	Interim vertebral fractures		1.59 (0.14; 18.36)
Ca++ intake difference in				
comparison groups: 349/Y				
Enattah, 2005 ⁶⁵	T/T vs. C/C	Fracture of hip	_ Crude OR	0.24 (0.12; 0.46)
Country: Finland		Fracture of wrist	_	0.36 (0.18; 0.70)
Elderly	C/T vs. C/C	Fracture of hip	_	0.30 (0.17; 0.56)
Ca++ intake difference in		Fracture of wrist		0.43 (0.23; 0.81)
comparison groups: NR/NR	T/T vs. C/T	Fracture of hip		0.78 (0.45; 1.36)
		Fracture of wrist	_	0.83 (0.49; 1.40)
Enattah, 2005 ²⁹	T/T vs. C/C	History of any fracture	Crude OR	2.12 (1.05; 4.27)
Country: Finland		Vertebral	_	3.31 (0.40; 27.61)
Postmenopausal women		Nonvertebral	—	4.14 (2.06; 8.31)
Ca++ intake difference in				
comparison groups: NR/NR				

Table 12. Association between lactose intolerance or malabsorption and bone fractures

Study	Comparison	Outcome	Estimate	Mean (95% CI)
Symptomatic lactose intolera	ance			· · ·
Goulding, 2004 ⁸⁹ Country: New Zealand Prepubertal children with a history of long-term milk avoidance	Symptoms to cow milk vs. none	History of fracture	Crude OR	1.45 (0.44; 4.78)
Ca++ intake difference in comparison groups: NR/NR				
Enattah, 2005 ²⁹	Lactose intolerance vs. none	History of any fracture	Crude OR	1.63 (0.88; 3.01)
Country: Finland		Vertebral	_	2.45 (0.74; 8.18)
Postmenopausal women Ca++ intake difference in comparison groups: NR/NR		Nonvertebral		1.51 (0.79; 2.88)
Kudlacek, 2002 ⁹² Country: Austria Adults Ca++ intake difference in comparison groups: NR/NR	Self reported symptoms of LI vs. none	Fracture	Crude OR	1.96 (1.11; 3.48)
Kull, 2009 ⁶⁷ Country: Estonia Adults Ca++ intake difference in comparison groups: NR/NR	Self-reported LI vs. none	Fracture occurring after the age of 25	Crude OR	2.69 (1.25; 5.78)
Diagnosed with objective tes	sts lactose malabsorption			
Honkanen, 1997 ¹⁶⁷ Country: Finland Perimenopausal women	Positive vs. negative lactose tolerance test	A fracture since age of 15 Any fracture Wrist, radius	Crude OR	1.39 (1.18; 1.63) 1.33 (1.09; 1.62) 1.05 (0.69; 1.59)
Ca++ intake difference in		Any fracture	Adjusted for age, BMI, number of	1.33 (1.08; 1.64)
comparison groups: -280/Y		Wrist	chronic health disorders, menopausal	1.04 (0.67; 1.60)
		Nonwrist	status (postmenopausal/other), and smoking status OR	1.21 (0.81; 1.80)
Wheadon, 1991 ¹⁶⁴ Country: New Zealand	Malabsorbers vs. none (age matched controls)	History of fracture	Age matched OR	0.90 (0.21; 3.82)
Elderly New Zealand women with hip fractures	Malabsorbers vs. none (young controls)	_	Crude OR	11.00 (2.88; 41.99)
Ca++ intake difference in comparison groups: 317/N	Malabsorbers vs. none (all controls)	-	Crude OR	4.69 (1.45; 15.20)
Kudlacek, 2002 ⁹² Country: Austria	Moderate lactose malabsorption vs. none	All fractures Vertebral fractures/patient	Crude mean difference	0.24 (-0.03; 0.51) -0.17 (-0.34; 0.00)
Adults	Severe lactose malabsorption	All fractures		0.25 (0.02; 0.48)

Table 12. Association between lactose intolerance or malabsorption and bone fractures (continued)

Study	Comparison	Outcome	Estimate	Mean (95% CI)
Ca++ intake difference in	vs. none	Vertebral fractures/patient		0.30 (0.03; 0.57)
comparison groups: NR/NR	Severe lactose malabsorption	All fractures	_	0.01 (-0.31; 0.33)
	vs. moderate	Vertebral fractures/patient	-	0.47(0.20;0.74)
	Lactose malabsorption vs. none	Overall fractures	Crude OR	2.63 (1.52; 4.54)
	Moderate lactose malabsorption vs. none	Vertebral fracture per individual	-	0.28 (0.09; 0.87)
	Severe lactose malabsorption vs. none	Verterbral fracture per individual	-	3.62 (1.93; 6.79)
	Severe lactose malabsorption vs. moderate	Verterbral fracture per individual	-	12.77 (4.12; 39.57)
Harma, 1988 ¹⁷⁰ Country: Finland	LM (positive blood glucose test) vs. none	Spinal fracture	Age and sex matching OR	0.80 (0.18; 3.55)
Elderly women Ca++ intake difference in comparison groups: NR/NR	LM (positive blood glucose test) vs. none	Hip fracture	-	1.60 (0.50; 5.13)

Table 13. Association between low lactose diets, lactose intolerance or malabsorption, and osteoporosis

Study	Comparison	Outcome	Estimate	Mean (95% CI)
Osteopenia				
		Lumbar		5.63 (1.52; 20.86)
Country: Italy	absorption	Femoral neck	_	3.41 (1.03; 11.28)
Adults		Lumbar	—	10.59 (2.66; 42.20)
	symptoms vs. absorbers	Femoral neck	_	7.77 (2.20;27.44)
		Lumbar	_	1.96 (0.37; 10.47)
	symptoms vs. absorbers	Femoral neck	_	0.44 (0.05; 4.16)
		Lumbar	—	5.41 (1.32; 22.21)
	symptoms vs. lactose malabsorption without symptoms	Femoral neck	_	17.65 (2.10; 148.65)
	Long-term vegan vegetarian practice vs. non	Lumbar spine		1.70 (0.86; 3.38)
Country: Taiwan	long-term vegan and nonvegan vegetarians		_ physical activity, calcium, protein,	
postmenopausal Taiwanese women	Long-term vegan vegetarian practice vs. short -term vegan and nonvegan vegetarians	Femoral neck	and kcal	3.94 (1.21; 12.82)
Osteoporosis				
Birge, 1967 ⁹⁴ Country: USA Adults 50 years or over	History of milk intolerance	Osteoporosis	Crude OR	7.56 (1.30; 43.98)
	Milk intake > vs.<2times/week: women	Osteoporosis		2.32 (0.69; 7.80)
Country: Taiwan Adults	Milk intake > vs.<2times/week: men			1.97 (0.65; 6.06)
	T/T vs. C/C	Osteoporosis		0.41 (0.14; 1.19)
Country: Finland	C/T vs. C/C	- '		0.82 (0.29; 2.32)
Postmenopausal women	T/T vs. C/T	-		0.51 (0.22; 1.17)
Obermayer-Pietsch, 2007 ⁶⁹ Country: Austria Postmenopausal women	T/T vs. C/C	Osteoporosis	Crude OR	0.58 (0.14; 2.38)
Finkenstedt, 1986 ¹⁶⁸ Country: Austria Women	LI vs. none	Osteoporosis	Crude OR	32.31 (6.97; 149.75)
Birge, 1967 ⁹⁴	Positive vs. negative lactose tolerance test	Osteoporosis	Crude OR	24.43 (1.27; 469.52)
Country: USA				
Adults 50 years or over				
Finkenstedt, 1986 ¹⁶⁸ Country: Austria Women	LM vs. none	Osteoporosis	Crude OR	36.56 (8.02; 166.69)
Corazza, 1995 ¹⁶⁹		Osteoporosis	Crude OR	
Country: Italy postmenopausal women	LI (clinical diagnosis) vs. none	-		2.04 (0.71; 5.86)

Bold = statistically significant

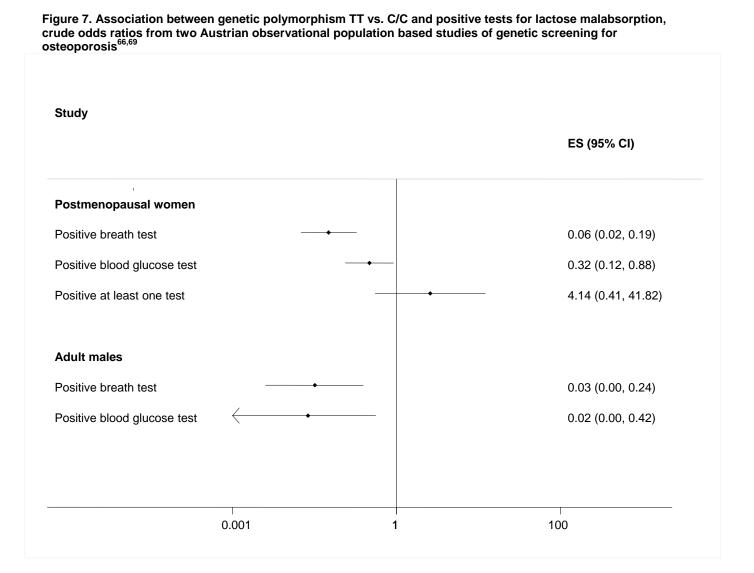


Table 14. Bone health outcomes in children and adolescents with low lactose diets (results from randomized controlled clinical trials of dairy products)

Skeletal Site	% Recommended Daily Values of Ca++ in Control Group with Low Lactose Diet / Months of Followup	Ca++mg/Day in Active vs. Control Group	Outcome Mean ± SD in Active Group	Outcome Mean ± SD In Control Group with Low Lactose Diet	Mean Difference (95% CI)
Bone Mineral Content (BMC)					
Total body BMC					
Chan, 1995 ¹⁰³	56.0 / 12	1,068 vs. 463	1,695.00±317.00	1617.00±152.00	78.00 (-62.65; 218.65
Country: USA					
Masking: Open label					
Sample: 48					
Gender: 48 females					
Age: 11±1					
Cadogan, 1997 ¹⁰⁴	54.1 / 18	1,125 vs. 703	428.00±88.00	391.00±107.00	37.00 (-5.41; 79.41)
Country: UK					
Masking: Open label					
Sample: 82					
Gender: 82 females					
Age: 12.2 years±3					
Lau, 2004 ¹⁰¹	35.6 / 12	1,794 vs. 463	1,143.80±146.10	1,058.10±152.00	85.70 (54.19; 117.21)
Country: Hong Kong	35.6 / 12	1,067 vs. 463	1,092.50±153.30	1,058.10±152.00	34.40 (2.14; 66.66)
Masking: Open label	35.6 / 18	1,794 vs. 463	1,218.00±146.10	1,147.40±152.00	70.60 (39.09; 102.11)
Sample: 344	35.6 / 18	1,067 vs. 463	1,185.40±153.30	1,147.40±152.00	38.00 (5.74; 70.26)
Gender: 181 males/143 females					
Age: 10.0 years±3	00.0 / 40	4 000 400	4 004 00 00 00	1 000 00 00 00	44.00 (0.70, 40.07)
Gibbons, 2004 ¹⁰²	30.8 / 12	1,200 vs.400	1,394.00±23.00	1,383.00±29.00	11.00 (2.73; 19.27)
Country: New Zealand	30.8 / 18	1,200 vs.400	1,428.00±23.00	1,429.00±29.00	-1.00 (-9.27; 7.27)
Masking: The children were blinded to the study					
product					
Sample: 154 Gender: 75 males/79 females					
Age: 9.4 years±1 Total hip BMC					
Lau, 2004 ¹⁰¹	35.6 / 12	1,794 vs. 463	17.50±3.07	16.10±2.64	1.40 (0.80; 2.01)
Country: Hong Kong	35.6 / 12	1,067 vs. 463	16.60±2.46	16.10±2.64	0.50 (-0.04; 1.04)
Masking: Open label	35.6 / 18	1,794 vs. 463	18.97±3.07	17.92±2.69	1.05 (0.44; 1.66)
Sample: 344					
Gender: 181 males/143 females Age: 10.0 years±3	35.6 / 18	1,067 vs. 463	18.62±2.46	17.92±2.69	0.70 (0.16; 1.25)

Table 14. Bone health outcomes in children and adolescents with low lactose diets (results from randomized controlled clinical trials of dairy products) (continued)

Skeletal Site	% Recommended Daily Values of Ca++ in Control Group with Low Lactose Diet / Months of Followup	Ca++mg/Day in Active vs. Control Group	Outcome Mean ± SD in Active Group	Outcome Mean ± SD In Control Group with Low Lactose Diet	Mean Difference (95% CI)
Gibbons, 2004 ¹⁰² Country: New Zealand	30.8 / 12	1,200 vs.400	19.10±0.40	19.00±0.50	0.10 (-0.04; 0.24)
Masking: The children were blinded to the study					
product					
Sample: 154					
Gender: 75 males/79 females					
Age: 9.4 years±1					
Total femur BMC					
Cheng, 2005 ¹⁰⁷	51.6 / 24	1,680 vs.671	25.90±3.20	26.20±3.90	-0.30 (-1.30; 0.70)
Country: Finland		,			- (,)
Masking: DB					
Sample: 195					
Gender: 196 females					
Age: 11.3 years±7					
Femoral shaft BMC					
Bonjour, 1997 ¹⁰⁵	87.9 / 12	1,723 vs.879	0.89±0.06	0.65±0.07	0.24 (0.22; 0.26)
Country: Switzerland	74.7 / 12	1,607 vs. 747	4.50±2.20	4.00±0.21	0.50 (0.10; 0.90)
Masking: DB					
Sample: 149					
Gender: 149 females					
Age: 7.9 years±06					
Femoral neck BMC					
Lau, 2004 ¹⁰¹	35.6 / 12	1,794 vs. 463	1.81±0.27	1.71±0.26	0.10 (0.04; 0.16)
Country: Hong Kong	35.6 / 12	1,067 vs. 463	1.76±0.27	1.71±0.26	0.05 (-0.01; 0.11)
Masking: Open label	35.6 / 18	1,794 vs. 463	1.92±0.27	1.81±0.26	0.11 (0.05; 0.17)
Sample: 344	35.6 / 18	1,067 vs. 463	1.85±0.27	1.81±0.26	0.04 (-0.02; 0.10)
Gender: 181 males/143 females					. ,
Age: 10.0 years±3					
Chevalley, 2005 ¹⁰⁶	74.7 / 12	1,607 vs. 747	1.59±0.18	1.64±0.22	-0.05 (-0.10; 0.00)
Country: Switzerland					
Masking: DB					
Sample: 235					
Gender: 235 males					
Age: 7.4 years±4					

Table 14. Bone health outcomes in children and adolescents with low lactose diets (results from randomized controlled clinical trials of dairy products) (continued)

Skeletal Site	% Recommended Daily Values of Ca++ in Control Group with Low Lactose Diet / Months of Followup	Ca++mg/Day in Active vs. Control Group	Outcome Mean ± SD in Active Group	Outcome Mean ± SD In Control Group with Low Lactose Diet	Mean Difference (95% CI)
Cheng, 2005 ¹⁰⁷ Country: Finland Masking: DB Sample: 195 Gender: 196 females	51.6 / 24	1,680 vs.671	3.99±0.40	3.95±0.05	0.04 (-0.04; 0.12)
Age: 11.3 years±7					
Lumbar spine BMC	07.0 / 40	4 700 070	4 70 0 00	4 00 0 40	
Bonjour, 1997 ¹⁰⁵ Country: Switzerland Masking: DB Sample: 149 Gender: 149 females Age: 7.9 years±0.6	87.9 / 12	1,723 vs.879	1.78±0.20	1.30±0.18	0.48 (0.42; 0.54)
Lau, 2004 ¹⁰¹	35.6 / 12	1,794 vs. 463	27.47±4.06	26.29±4.13	1.18 (0.31; 2.05)
Country: Hong Kong	35.6 / 12	1,067 vs. 463	27.71±5.07	26.29±4.13	1.42 (0.44; 2.40)
Masking: Open label	35.6 / 18	1,794 vs. 463	31.65±4.06	28.81±4.13	2.84 (1.97; 3.71)
Sample: 344 Gender: 181 males/143 females Age: 10.0 years±3	35.6 / 18	1,067 vs. 463	30.60±5.07	28.81±4.13	1.79 (0.81; 2.77)
Gibbons, 2004 ¹⁰²	30.8 / 12	1,200 vs.400	28.80±1.00	27.40±1.00	1.40 (1.08; 1.72)
Country: New Zealand Masking: The children were blinded to the study product Sample: 154 Gender: 75 Males/79 Females Age: 9.4 years±1	30.8 / 18	1,200 vs.400	28.50±1.00	28.80±1.00	-0.30 (-0.62; 0.02)
Chevalley, 2005 ¹⁰⁶ Country: Switzerland Masking: DB Sample: 235 Gender: 235 males Age: 7.4 years±4	74.7 / 12	1,607 vs. 747	1.97±0.80	1.99±0.81	-0.02 (-0.23; 0.19)
Cheng, 2005 ¹⁰⁷ Country: Finland Masking: DB Sample: 195 Gender: 196 females Age: 11.3 years±7	51.6 / 24	1,680 vs.671	34.20±5.60	34.00±5.60	0.20 (-1.37; 1.77)

Table 14. Bone health outcomes in children and adolescents with low lactose diets (results from randomized controlled clinical trials of dairy products) (continued)

Skeletal Site	% Recommended Daily Values of Ca++ in Control Group with Low Lactose Diet / Months of Followup	Ca++mg/Day in Active vs. Control Group	Outcome Mean ± SD in Active Group	Outcome Mean ± SD In Control Group with Low Lactose Diet	Mean Difference (95% Cl)
Bone Mineral Density (BMD)					
Femoral trochanter BMD					
Bonjour, 1997 ¹⁰⁵	87.9 / 12	1,726 vs.879	530.00±59.33	514.00±58.24	16.00 (-2.88; 34.88)
Country: Switzerland					
Masking: DB					
Sample: 149					
Gender: 149 females					
Age: 7.9 years±0.6					
Femoral neck	BMD				
Bonjour, 1997 ¹⁰⁵	67.6 / 12	1,725 vs.879	656.00±81.58	635.00±65.52	21.00 (-2.76; 44.76)
Country: Switzerland					
Masking: DB					
Sample: 149					
Gender: 149 females					
Age: 7.9 years±0.6					
Femoral diaphysis	BMD				
Bonjour, 1997 ¹⁰⁵	87.9 / 12	1,727 vs.879	1098.00±96.41	1077.00±87.36	21.00 (-8.54; 50.54)
Country: Switzerland					
Masking: DB					
Sample: 149					
Gender: 149 females					
Age: 7.9 years±0.6					
Lumbar spine	BMD				
Chan, 1995 ¹⁰³	56.0 / 12	1,069 vs. 463	0.77±0.09	0.75±0.08	0.02 (-0.02; 0.07)
Country: USA					
Masking: Open label					
Sample: 48					
Gender: 48 females					
Age: 11±1					

Bold- statistically significant difference at 95% confidence level

Figure 8. Bone mineral content from RCTs of dairy product use in children and adolescents with low lactose diets. Total body

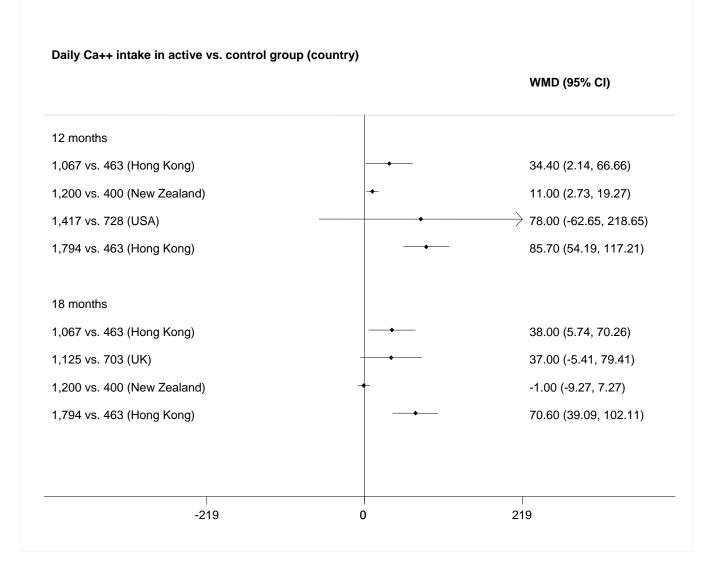
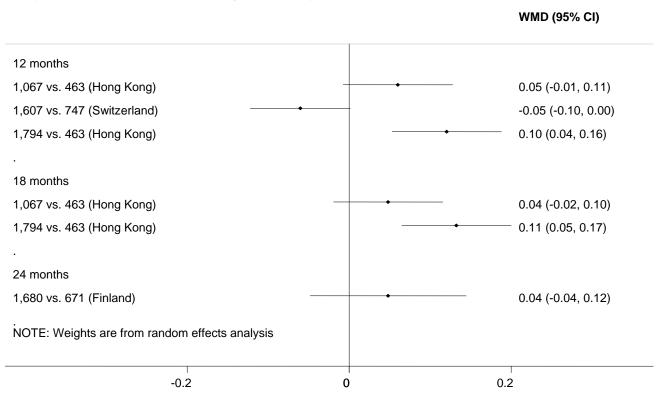


Figure 9. Bone mineral content from RCTs of dairy product use in children and adolescents with low lactose diets. Femoral neck



Daily Ca++ intake in active vs. control group (country)

diets. Total hip

Figure 10. Bone mineral content from RCTs of dairy product use in children and adolescents with low lactose

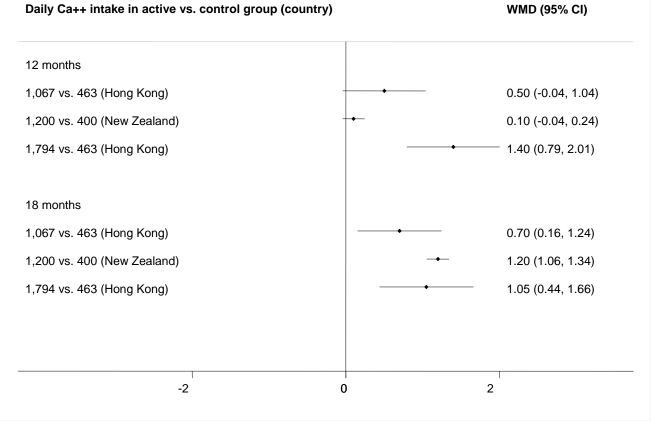


Figure 11. Bone mineral content from RCTs of dairy product use in children and adolescents with low lactose diets. Lumbar spine

		WMD (95% CI)
12 months		
1,067 vs. 463 (Hong Kong)	· · · · · · · · · · · · · · · · · · ·	1.42 (0.44, 2.40)
1,200 vs. 400 (New Zealand)	_	1.40 (1.08, 1.72)
1,607 vs. 747 (Switzerland)	-	-0.02 (-0.23, 0.19)
1,723 vs. 879mg/day (Switzerland)	+	0.48 (0.42, 0.54)
1,794 vs. 463 (Hong Kong)		1.18 (0.31, 2.05)
18 months		
1,067 vs. 463 (Hong Kong)	· · · · · · · · · · · · · · · · · · ·	1.79 (0.81, 2.77)
1,200 vs. 400 (New Zealand)		-0.30 (-0.62, 0.02
1,794 vs. 463 (Hong Kong)		• 2.84 (1.97, 3.71)
24 months		
1,680 vs. 671 (Finland)		0.20 (-1.37, 1.77)
-4	0	4

Study Sample	Outcome	Active, Mean STD	Control, Mean STD	Mean Difference (95% Cl)
Gibbons, 2004 ¹⁰²	Bone mineral density, total body	9.40±8.60	8.90±9.84	0.50 (-2.41; 3.41)
74	Bone mineral density, lumbar spine	16.30±16.34	16.80±18.78	-0.50 (-6.05; 5.05)
	Bone mineral density, hip	14.00±16.34	12.40±17.89	1.60 (-3.81; 7.01)
	Bone mineral density, Trochanter	15.80±18.93	14.90±19.68	0.90 (-5.20; 7.00)
	Bone mineral density, femoral neck	15.40±16.34	15.30±15.21	0.10 (-4.90; 5.10)
	Lumbar spine L1-L4 volumetric density	54.30±55.92	60.50±65.29	-6.20 (-25.36; 12.96)
Cadogan, 1997 ¹⁰⁴ 44	Bone mineral density, lumbar spine	17.90±6.80	16.20±6.70	1.70 (-1.23; 4.63)
Cheng, 2005 ¹⁰⁷	Bone mineral density	38.10±1.40	35.00±1.40	3.10 (2.54; 3.66)
48	Bone mineral density in femoral neck (g)	26.50±1.40	22.40±1.50	4.10 (3.52; 4.68)
	Bone mineral content total femur (g)	36.90±1.60	33.60±1.60	3.30 (2.66; 3.94)
	Bone mineral density, spine L2-4 (g)	52.40±2.20	47.00±2.20	5.40 (4.52; 6.28)
	Bone cross-sectional area, radius (mm2)	26.20±2.00	21.30±2.00	4.90 (4.10; 5.70)
	Bone mineral content radius (mg/mm)	25.90±1.90	22.20±2.00	3.70 (2.92; 4.48)
	Volumetric bone mineral density, radius (mg/cm3)	3.07±1.50	1.99±1.50	1.08 (0.48; 1.68)
	Bone mineral density, tibia (mg/mm)	25.20±1.00	22.70±1.00	2.50 (2.10; 2.90)
	Volumetric bone mineral density, tibia (mg/cm3)	8.30±0.60	7.76±0.60	0.54 (0.30; 0.78)
Lau, 2004 ¹⁰¹	Bone mineral content, total hip	24.42±11.40	22.77±11.60	1.65 (-1.39; 4.69)
100	Bone mineral density, total hip	7.28±4.10	6.34±4.20	0.94 (-0.16; 2.04)
	Bone mineral content, femoral neck	10.01±11.40	10.64±12.04	-0.63 (-3.72; 2.46)
	Bone mineral density, femoral neck	6.16±4.60	5.40±4.75	0.76 (-0.47; 1.99)
	Bone mineral content, spine	20.88±9.40	19.23±9.39	1.65 (-0.83; 4.13)
	Bone mineral density, spine	8.05±5.20	7.01±5.30	1.04 (-0.35; 2.43)
	Bone mineral content, total body	17.02±6.50	16.88±6.63	0.14 (-1.59; 1.87)
	Bone mineral density, total body	3.06±2.60	2.39±2.65	0.67 (-0.02; 1.36)
	Bone mineral content, total hip	25.89±12.02	22.77±11.60	3.12 (0.01; 6.23)
	Bone mineral density, total hip	7.41±4.24	6.34±4.20	1.07 (-0.04; 2.18)
	Bone mineral content, femoral neck	13.16±12.22	10.64±12.04	2.52 (-0.67; 5.71)
	Bone mineral density, femoral neck	6.48±4.95	5.40±4.75	1.08 (-0.20; 2.36)
	Bone mineral content, spine	21.51±9.70	19.23±9.39	2.28 (-0.23; 4.79)
	Bone mineral density, spine	8.37±5.45	7.01±5.30	1.36 (-0.06; 2.78)
	Bone mineral content, total body	18.46±6.77	16.88±6.63	1.58 (-0.18; 3.34)
	Bone mineral density, total body	2.87±2.73	2.39±2.65	0.48 (-0.23; 1.19)

 Table 15. Percent change in osteodensitometric values after administration of dairy products in children consuming low lactose diets (RCTs)

Bold- statistically significant differences at 95% confidence level

Table 16. Association between lactose intake and metabolism and BMC

Study Difference in Daily Ca++ Intake in Comparison Groups Low lactose diets	Comparison	Outcome	Estimate	Mean Difference (95% CI)
Vatanparast, 2005 ¹⁶⁰ Country: Canada	Calcium intake by mg/d, increment 1mg/day	Total-body BMC in boys	Adjusted for height, body mass, physical activity, intake	0.02 (0.00; 0.03)
Children and adolescents Ca++ intake difference in comparison groups: NR/NR	Calcium intake by mg/d, increment 1mg/day	Total-body BMC in girls	of calcium, and intake of vegetables and fruit	NS
Parsons, 1997 ⁹⁵ Country: The Netherlands	Vegan type diet vs. regular diet in girls	BMC, total body	Adjusted for bone area, weight, height, percent body	-2.54 (-4.58; -0.50)
Adolescents	Vegan type diet vs. regular diet in	BMC, Total body	lean, age, and puberty	-3.42 (-5.58; -1.26)
Ca++ intake difference in	boys	BMC, Spine L1–L4	_	-8.53 (-12.98; -4.08)
comparison groups: -488/Y		BMC, Femoral neck	_	-8.00 (-13.45; -2.55)
		BMC, Trochanter	_	-3.54 (-9.69; 2.61)
		BMC, Radius 33%	_	-6.79 (-10.24; -3.34)
	Vegan type diet vs. regular diet in	BMC, Spine L1–L4	_	-4.97 (-9.28; -0.66)
	girls	BMC, Femoral neck	_	-8.15 (-12.80; -3.50)
		BMC, Trochanter	_	-5.84 (-10.62; -1.06)
		BMC, Radius 33%	_	-5.55 (-8.76; -2.34)
Rockell, 2005 ⁹⁷ Country: New Zealand	Milk avoiders, at 2 years of followup vs. baseline	Total body BMC (g)	Crude	235.00 (216.00; 273.00)
Prepubertal children with a	Baseline vs. reference population	Total body BMC (kg)	_	-0.44 (-0.76; -0.12)
Country: New Zealand Prepubertal children with a history of long-term milk avoidance	At 2 years of followup vs. reference population	Total body BMC (kg)	Age adjusted	-0.19 (-0.50; 0.12)
Ca++ intake difference in	Baseline vs. reference population	UD radius BMC	Crude	-0.30 (-0.57; -0.03)
comparison groups: 182/Y		33% radius BMC	_	-0.27 (-0.61; 0.07)
		Lumbar spine (L2–4) BMC	_	-0.16 (-0.43; 0.11)
		Femoral neck BMC	_	-0.59 (-1.04; -0.14)
		Hip trochanter BMC	_	-0.68 (-1.43; 0.07)
	At 2 years of followup vs.	UD radius BMC	Age adjusted	-0.31 (-0.58; -0.04)
	reference population	33% radius BMC		-0.05 (-0.34; 0.24)
		Lumbar spine (L2–4) BMC	_	0.02 (-0.25; 0.29)
		Femoral neck BMC	_	0.08 (-0.22; 0.38)
		Hip trochanter BMC	_	0.58 (0.28; 0.88)
Black, 2002 ⁷⁶ Country: New Zealand Prepubertal children with a history of long-term milk avoidance Ca++ intake difference in comparison groups: NR/NR	Age adjusted z scores in milk avoiders vs. reference healthy children	Total-body BMC (g)	Age adjusted	-0.45 (-0.90; 0.00)

Study Difference in Daily Ca++ Intake in Comparison Groups	Comparison	Outcome	Estimate	Mean Difference (95% C
Du, 2002 ⁹⁶ Country: China	Increase in milk intake by 1 g/day	BMC at distal one-third ulna	Adjusted for physical activity, body weight, age,	0.0002 (0.0001; 0.0003)
Adolescent Girls Ca++ intake difference in		BMC at distal one-third radius	and socio-economic status regression coefficient	0.0003 (0.0002; 0.0004)
comparison groups: NR/NR		BMC at distal one-tenth ulna		0.0003 (0.0002; 0.0004)
		BMC at distal one-tenth radius	_	0.0004 (0.0002; 0.0006)
	No milk consumers vs. Low milk group (<22±18 g/day)	BMC (g/cm); distal one- third radius	Crude	-0.03 (-0.06; 0.00)
		BMC (g/cm); distal one- third ulna	_	0.00 (-0.03; 0.02)
		BMC (g/cm); distal one- tenth radius	_	-0.07 (-0.12; -0.02)
		BMC (g/cm); distal one- tenth ulna		-0.03 (-0.05; 0.00)
	No milk consumers vs. High milk group (>128±165 g/day)	BMC (g/cm); distal one- third radius	Crude	-0.02 (-0.05; 0.01)
		BMC (g/cm); distal one- third ulna	_	-0.01 (-0.03; 0.02)
		BMC (g/cm); distal one- tenth radius	_	-0.04 (-0.08; 0.00)
		BMC (g/cm); distal one- tenth ulna	_	-0.02 (-0.05; 0.00)
	Low milk group (<22±18 g/day) vs. High milk group (>128±165	BMC (g/cm); distal one- third radius	Crude	0.00 (-0.03; 0.04)
	g/day)	BMC (g/cm); distal one- third ulna	_	0.00 (-0.03; 0.02)
		BMC (g/cm); distal one- tenth radius	_	0.02 (-0.03; 0.08)
		BMC (g/cm); distal one- tenth ulna	_	0.00 (-0.03; 0.03)
Genetic polymorphism				
Enattah, 2004 ⁵⁷	T/T vs. C/C	Lumbar spine BMC (g)	Crude	2.10 (-44.69; 48.89)
Country: Finland		Femoral neck BMC (g)		0.00 (-3.75; 3.75)
Young men		Trochanter BMC (g)		0.10 (-15.18; 15.38)
Ca++ intake difference in		Total hip BMC (g)		2.40 (-25.98; 30.78)
mparison groups: NR/NR	C/T vs. C/C	Lumbar spine BMC (g) Femoral neck BMC (g)	Crude	<u>1.20 (-42.87; 45.27)</u> -0.20 (-4.26; 3.86)

Table 16. Association between lactose intake and metabolism and BMC (continued)

Study Difference in Daily Ca++ Intake in Comparison Groups	Comparison	Outcome	Estimate	Mean Difference (95% CI)
		Total hip BMC (g)		0.50 (-28.80;2 9.80)
	T/T vs. C/T	Lumbar spine BMC (g)	Crude	0.90 (-40.78; 42.58)
		Femoral neck BMC (g)		0.20 (-4.05; 4.45)
		Trochanter BMC (g)		0.20 (-14.23; 14.63)
		Total hip BMC (g)		1.90 (-23.08; 26.88)
actose intolerance				
Stallings, 1994 ⁹⁸ Country: USA	Lactose intolerance vs. none	BMC, g/cm adjusted for body size in LI subjects	Crude regression coefficient	0.00006 (0.00001; 0.00011)
Prepubertal children Ca++ intake difference in comparison groups: -383/Y	Lactose intolerance vs. none	BMC, g/cm	Crude	-0.01 (-0.08; 0.05)
Di Stefano, 2002^5	Lactose intolerance vs. none	BMC (g): Lumbar spine	Crude	-2.80 (-5.42; -0.18)
Country: Italy	Lactose intolerance vs. none	BMC (g): Femoral neck		-1.60 (-2.11; -1.09)
Adults	Lactose intolerance vs. none	Divic (g): 1 emotal neck		-1.00 (-2.11, -1.03)
Ca++ intake difference in comparison groups: -240/Y				
Aatlik, 2007 ⁹⁹ Country: USA	Perceived Lactose intolerance vs.	Total body BMC, g	Adjusted for location	-69.65 (-147.74; 8.45)
0- to 13-Year-Old	none	Spine (L2–L4) BMC, g	(California or Indiana),	-2.52 (-4.39; -0.64)
emale Adolescents		Total hip BMC, g	race/ethnic group (Asian,	-0.95 (-2.05; 0.15)
emale Adolescents a++ intake difference in omparison groups: 168/Y		Femoral neck BMC, g	 Hispanic, or non-Hispanic white), and age (years), BMI and Tanner score 	-0.14 (-0.30; 0.02)
		Total body BMC, g	Crude	-95.00 (-214.68; 24.68)
		Spine (L2–L4) BMC, g		-3.15 (-5.39; -0.91)
		Total hip BMC, g		-1.17 (-2.77; 0.43)
		Femoral neck BMC, g		-0.17 (-0.39; 0.05)
actose malabsorption		÷		
Di Stefano, 2002⁵	Lactose malabsorption vs. none	BMC (g): Lumbar spine	Crude	-0.50 (-2.11; 1.11)
Country: Italy Adults Ca++ intake difference in comparison groups: -54/Y		BMC (g): Femoral neck		0.00 (-0.39; 0.39)
Matlik, 2007 ⁹⁹ Country: USA I0- to 13-year-old emale adolescents Ca++ intake difference in	Lactose malabsorption vs. none	Total body BMC, g,	adjusted for location, race/ethnic group, and age. Diet models were also adjusted for weight, , BMI and Tanner score	30.88 (45.07; 106.82)
comparison groups: 9/N		Spine (L2–L4) BMC, g		-0.12 (-1.94; 1.71)
-		Total hip BMĆ, g		0.21 (0.83; 1.26)
		Femoral neck BMC, g		0.08 (0.08; 0.23)

Table 16. Association between lactose intake and metabolism and BMC (continued)

Study Difference in Daily Ca++ Intake in Comparison Groups	Comparison	Outcome	Estimate	Mean Difference (95% CI)
		Total body BMC, g	Crude	-98.00 (-209.82; 13.82)
		Spine (L2–L4) BMC, g	_	-0.79 (-2.94; 1.36)
		Total hip BMC, g		-0.95 (-2.37; 0.47)
		Femoral neck BMC, g	_	-0.18 (-0.38; 0.02)
Goulding, 1999 ⁷¹	Malabsorbers vs. absorbers at	BMC, g/cm ² ultradistal	Adjusted for age, body	0.02 (-0.04; 0.00)
Country: New Zealand	baseline	radius	weight, menopausal status,	
Middle age and older women		BMC, g/cm ² 33% radius	calcium intake regression	0.01 (-0.04; 0.02)
Ca++ intake difference in		BMC, g/cm ² , L2-4	coefficient	-0.04 (-0.05; 0.12)
comparison groups: NR/NR		BMC, g/cm ² , neck of femur		0.02 (-0.08; 0.04)
		BMC, g/cm ² , trochanter		0.01(-0.08;0.06)
		BMC, g/cm ²		0.00 (-0.05; 0.04)
		Total body mineral content	_	-59.60 (-67.50; 186.70)
		(g)	_	
	Malabsorbers vs. absorbers at	BMC, g/cm ² ultradistal	_	0.00230 (-0.00700; 0.00200)
	baseline at 12 months of followup	radius	_	
		BMC, g/cm ² 33% radius	_	0.00180 (-0.00900; 0.00500)
		BMC, g/cm ² , L2-4	_	0.00540 (-0.02300; 0.01300)
		BMC, g/cm ² , neck of femur	_	-0.00150 (-0.01400; 0.01700)
		BMC, g/cm ² , trochanter	_	-0.00320 (-0.01900; 0.02600)
		BMC, g/cm ²		0.00040 (-0.01000; 0.00900)

Table 16. Association between lactose intake and metabolism and BMC (continued)

Bold - statistically significant

Table 17. Effect of increased dairy intake on bone health in young⁶² and pre-menopausal⁶³ women consuming low lactose diets (results from individual RCTs)

Study	Outcome	Ca++mg/day in Active vs. Control Group	Outcome Mean ± STD in Active	Outcome Mean ± STD in Control	Comments
Woo, 2007 ⁶² Country: China	Outcome: BMD Total spine; % change from baseline	1,446 vs. 446 (45% of recommended daily	1.49±NR	1.20±NR	Total spine BMD was significantly higher at 6 months
Masking: Open label Sample: 441	Outcome: BMD, Total hip; % change from baseline	values)	0.25±NR	0.25±NR	in the milk group using per protocol analysis; otherwise no
Gender: Female Age: 28±8	Outcome: BMD, whole body; % change from baseline		0.60±NR	0.75±NR	significant differences between the milk and control groups for both intention-to-treat and per protocol analyses
Baran, 1990 ⁶³ Country: USA Masking: Open label Sample: 59 Gender: Female Age: 35.7-37	Outcome: BMD, vertebral ; % change from baseline	962 vs.892 (89% of recommended daily values)	-0.40±0.90	-2.90±0.80	The vertebral bone density in women consuming increased calcium did not change over the 3-year period (p>0.05). In contrast, the vertebral bone density in the control women declined (P< 0.001) and was significantly lower than that in the supplemented group at 30 and 36 months.

Key Question 3: What amount of daily lactose intake is tolerable in subjects with diagnosed lactose intolerance?

Optimally, studies of this question would employ the following methodology.

- 1. A large, randomly recruited group of subjects with a wide range of age and ethnicity would be tested for lactose malabsorption (the assumption being that subjects who do not malabsorb lactose cannot be lactose intolerant).
- 2. The lactose malabsorbers would undergo double-blind testing with a maximal physiological dose of lactose (50 grams) or an identical placebo to identify which subjects had appreciably more symptoms with lactose than the placebo. This study would identify subjects for further study with lower, more physiological dosages of lactose.
- 3. Subjects with lactose intolerance would then be tested in double-blind fashion with a range of doses of lactose or identical placebo in an attempt to determine at what dosage lactose symptoms convert from tolerable to intolerable. To simulate a true life situation, the lactose would be administered with meals throughout the day. The subjects would provide a global assessment of their symptoms as well as a daily severity assessment of various symptoms on a numerical scale. The dose of lactose that induced a global rating of unacceptable ("intolerable"), or a significant increase in symptom score relative to the rating of the placebo, would be determined. The numerical scoring system would be converted to biological relevance, i.e., what difference in symptom score differentiates "tolerable" versus "intolerable."
- 4. Lastly, data would be analyzed to determine if the tolerable dose of lactose in malabsorbers is influenced by age and ethnicity.

Characteristics of Included Studies

Twenty-eight randomized (to treatment order), crossover, trials were included (Appendix Table D9).^{108-115,117-135} Nearly all trials reported utilizing a double blinded approach, but three studies were single blinded or did not attempt to mask the tastes of the test preparations.^{115,130,131} Trial populations ranged between six and 150 subjects. Women constituted 55 percent of the subjects (n=22 studies). The mean age of subjects was 37 years of age with a range between 10 and 77 (n=20 studies). Seven trials included children or adolescents, four exclusively.^{109,114,120,123,126,127,135} One trial enrolled elderly subjects (mean age 77 years).¹¹⁶ Within the 20 studies reporting race or ethnicity, 34 percent of subjects were white, 30 percent Hispanic, 20 percent black, 8 percent Asian, and 7 percent other.^{109-116,118,120,123,126-131,133-135} One study was exclusively American Indians.¹²⁰ Fifteen studies were conducted in the United States, ^{109-111,113,114,116,118-120,125-127,130,131,135} eight in Europe, ^{108,112,121-124,132,134} three in Latin America, ^{128,129,133} one in Asia,¹¹⁷ and one in Australia.¹¹⁵ Sixteen studies utilized commercial lactase products or hydrolyzed milk,^{108-111,113-115,121-125,128,130,133,135} two used milk products with lactose removed by ultrafiltration or chromatographically, ^{112,134} and three assessed nonlactose solutions.^{116,126,127} An unclear or unreported method of lactose removal was noted in two trials.^{129,132} One trial involved probiotics,¹¹⁷ one was a colonic adaptation study,¹¹⁸ and three trials assessed varying levels of daily lactose (added to water or in sugar packets to be added to breakfast).^{119,120,131} In 11 studies, abdominal symptoms compatible with malabsorption of lactose prior to study entry were not required for study participation (based solely on biochemical diagnosis) or subjects were not reported to experience symptoms following ingestion of lactose.

Lactose malabsorption was diagnosed following lactose tolerance tests by the hydrogen breath test in 13 of the studies,¹⁰⁸⁻¹²⁰ and blood glucose test in 11 studies.¹²¹⁻¹³¹ Diagnosis based on urinary galactose concentration was reported in one study¹³² and biochemical method of diagnosis was not reported in three trials.¹³³⁻¹³⁵ Half of the trials included lactose digesting controls.^{110-113,116,120,122,125-129,133,135}

Overview of Findings

Existing studies do not fulfill the ideal criteria described above. The vast majority of studies of LI have been small (<30 subjects). While age and ethnicity of the subjects is often provided, tolerance to lactose of these subgroups of subjects has not been studied. While subjects are routinely tested for LM, only a few studies have then tested the intolerant subjects in blinded fashion with increasing doses of lactose administered throughout the day to determine the daily tolerable dosage of lactose. Most studies have utilized a single dose of lactose and a lactose free control administered in water or milk without food, frequently in not totally blinded fashion (i.e., the taste of low lactose milk differs from milk). The statistical rating of symptoms is rarely related to biological significance. The probability that a given dose of lactose induces more symptoms than the control treatment has been assessed by standard statistical tests of the differences between group means. No attention has been paid to the possibility of outliers, i.e., selected subjects who consistently might be particularly sensitive to lactose induced symptoms. In contrast to the massive amount of data on LM and ethnicity, published data do not allow one to determine if the daily tolerable dose of lactose in lactose malabsorbers differs by age and ethnicity. Thus, it can be stated, a priori, that it is not possible to provide reliable answers to many of the questions raised in this section of the report. Results were heterogeneous in terms of patient populations, interventions, assessment methods, and outcome definitions, thus precluding pooling. We provide a description of the individual studies and their results stratified by key study design characteristics of interest.

Experimental Studies of the Tolerance of Individual Subjects to Lactose

A wide variety of methodologies have been employed to assess the ability of subjects to tolerate lactose. The vast majority of studies initially dosed a group of volunteers with a high (30 grams to 50 grams) dose of lactose, and the subjects were classified as malabsorbers or absorbers based on breath H_2 measurements or blood glucose rise. In addition, the malabsorbing subjects were characterized as being lactose tolerant or intolerant based on the reporting of appreciable (variable from one study to the next) symptoms reported during this testing. A blinded control was virtually never employed during this portion of the study; thus, it is possible that some of the subjects categorized as lactose intolerant might have had similar symptoms following ingestion of a lactose free control solution.

In some studies only the lactose intolerant individuals were then tested in some sort of blinded fashion with a dosage or dosages of lactose, while in other studies both the lactose tolerant and the intolerant subjects were tested. The lactose free or lactose reduced milks that served as the controls usually were produced by prehydrolysis of milk with lactase, a process that produces a milk sweeter than that of conventional milk (glucose and galactose released from lactose is sweeter than lactose). Some studies did not blind for this taste difference, while other studies employed a

variety of methods to disguise this taste difference, including the addition of an artificial sweetener to milk, chocolate, and commercial lactose free dietary supplements. A sizable variability of the response of malabsorbers to the placebo was observed in various studies, ranging from nil in some studies to very appreciable in others. In addition, there was large inter-study variability in the response of the absorbers/lactose tolerant to the lactose containing or lactose free treatments. A striking example of the potential for nonlactose induced symptoms in this testing was provided by the study of Haverberg, et al.,¹²⁶ in which 32 percent of lactose absorbers reported symptoms after ingestion of 480 ml of lactose free milk. A further example of the potential importance for taste blinding was the study of Reasoner, et al.,¹²⁵ in which the addition of 0.2 percent glucose to milk reduced the symptomatic response to milk. Presumably this low concentration of glucose induced its effect via an influence of the taste of the milk rather than lactose digestion/absorption. Some studies have administered lactose (or low lactose controls) with meals, while most studies have employed a single dose of milk or control ingested without food (usually in the morning after arising). The former is more physiological, while the latter eliminated the confounding effect of other food on symptom response.

Studies Using a Range of Dosages of Lactose

The study of Hertzler and Savaiano¹¹⁸ provided the literature's most optimistic appraisal of the daily dosage of lactose that is tolerable by lactose intolerant subjects. Eighteen healthy young adult subjects with self diagnosed LI were demonstrated to be lactose malabsorbers. In a randomized, double blind crossover study, subjects received either sucrose or lactose for a 10-day period with a 2-day washout between feeding of the opposite sugar. The initial daily dosage of the sugar (lactose or sucrose) was 42 grams in evenly divided doses with meals, and this dose was incrementally increased to 70 grams/day over the 10-day period. Comparison of the daily symptom records showed no statistically significant difference between the sucrose and lactose feeding periods for any dosage of the sugars. Thus, subjects had negligible symptoms at the initiation of lactose feeding (42 grams per day) and by the end of the 10-day period, were tolerating 70 grams (almost 1.5 quarts of milk) per day. If the results of this study of 18 self diagnosed lactose intolerant subjects could be extrapolated to the universe of lactose intolerant individuals, LI would not represent an appreciable clinical problem, provided lactose was routinely ingested in divided doses with meals. The investigators attributed the apparent extraordinary tolerance to lactose at the end of the feeding period to adaptation of the colonic flora towards bacteria that ferment lactose via nongas producing pathways. Lactose ingestion was associated with a nonsignificantly greater flatus and diarrhea severity score on virtually each of the 10 days of the study, and a statistical analysis of the sum of the 10-day records, if provided, may have demonstrated a significant (but small) increase in symptoms with lactose.

Stephenson et al.,¹³¹ studied 14 healthy young adult subjects who were intolerant to a 50 gram dose of lactose. The subjects were then fed increasing dosages of lactose in water or in milk, with tolerance to lactose defined as two or less mild symptoms following lactose ingestion. All subjects tolerated the 15 gram dose, the vast majority tolerated 30 grams, while only 5/14 tolerated a 50 gram or greater dosage. Thus, 30 grams was the usual tolerable dose. Subjects were not blinded nor were the dosages of lactose randomly assigned.

Newcomer et. al.¹²⁰ randomly fed 59 Native American lactose malabsorbers (three children and 56 adults) dosages of lactose ranging from 0-18 grams with a sweet roll and 8 ounces of Ensure® to disguise the difference in tastes of the test meals. Any symptom greater than slight was

considered an appreciable problem. There was no significant correlation between the dosage of lactose and the frequency of appreciable symptoms up to a dosage of 18 grams of lactose. Jones, et al.¹³⁰ fed variable doses of lactose in the form of milk or lactose reduced milk with breakfast to 16 lactose malabsorbers. Symptoms were comparable for 7.5 grams and 15 grams lactose dosages, but a significant increase in symptoms was observed with 30 grams. In a second study in this paper (15 subjects) symptoms were similar for placebo and milks containing 10 grams of lactose; however, symptoms increased significantly (p<0.05) when lactose dosage was increased to 25 grams. No effort was made to disguise the taste of the milk. This study shows that up to 15 grams of milk is tolerated by an unselected group of lactose malabsorbers, whereas 25 (or 30 grams) yields a statistically significant increase in symptoms.

In a study by Cavalli-Sforza, et al.¹²² 40 adult lactose malabsorbers were randomly fed four different doses of lactose, each test period lasting 4 days. Dosages were 125, 250, 500, and 1,000 ml/day of milk or lactose hydrolyzed milk. A significant positive correlation between increasing dosage and symptoms was observed with milk. The percentage of subjects reporting symptoms with the 125 ml, 250 ml, 500 ml, 1,000 ml dosages were about 30 percent, 45 percent, 55 percent, and 65 percent, respectively. The symptomatic response to low lactase milk was about 10 percent less at each dosage. Symptoms seldom were severe. This study suggests that the frequency of mild symptoms increases with increasing dosage of lactose over the range of 125 ml of milk (6 grams of lactose) to 1,000 ml of milk (50 grams of lactose), with no clear-cut threshold for tolerance versus intolerance. Given the sizable percentage reporting symptoms with lactose hydrolyzed milk, lactose was only partially responsible for this symptom response.

Hertzler et al.¹¹⁹ fed 13 healthy adult lactose malabsorbers varying dosages of lactose (0 to 20 grams) in water without other food. Authors masked taste differences with aspartame. A statistically significant increase in symptoms was observed when the dose of lactose reached 20 grams, although mean symptom severity score was less than "slight." Results suggest that the ability of lactose malabsorbers to ingest lactose without detectable symptoms occurs between a 12 gram and 20 gram dosage of lactose when the sugar is administered in water without other food.

Two studies of adolescents investigated the response to 240 and 480 ml of lactose-containing and lactose-free milk. Haverberg, et al.¹²⁶ studied 43 lactose absorbers and 67 malabsorbers where the flavors were disguised with chocolate. There was no significant difference in symptomatic response of malabsorbers and absorbers to the 240 ml (12 grams lactose) dose nor was the response of malabsorbers to the two types significantly different. These comparisons showed greater differences for the 480 ml dosages. It was calculated for the lactose malabsorbers that the lactose content of 240 ml and 480 ml of milk might have induced symptoms in 5 percent and 24 percent of the subjects, respectively. The majority of the symptoms reported after milk ingestion by these subjects (particularly with the 240 ml milk dosage) were caused by factors other than LI. Kwon et al.,¹²⁷ using similar methodology to that of Haverberg et al.,¹²⁶ studied 45 malabsorbers and 42 absorbers. With the 240 ml dosage of milk, a higher percentage of absorbers (19 percent) had symptoms with the lactose containing milk than did malabsorbers (9 percent). However, with 480 ml of milk, a greater percentage of malabsorbers (27 percent) had symptoms versus absorbers (17 percent) and a greater percentage of the lactose malabsorbers had symptoms with the lactose containing (27 percent) than with the lactose free milk (16 percent). Statistical significance was not computed. This study showed that lactose malabsorbers tolerate the lactose content (11 grams) of 240 ml of milk, but a percentage of these subjects (about 16 percent) apparently experience lactose induced symptoms from a 22 gram dose of lactose (480 ml of milk).

Lybeck-Sorenson et al.¹³⁴ tested 35 well nourished Latin American malabsorbers with 250 ml or 500 ml of lactose-containing and a low lactose milk from which 86 percent of the lactose had been removed. The products were said to be similar in taste and consistency. Doses of lactose fed (with a light breakfast) were 1.6 grams (250 ml, lactose- reduced milk), 3.2 grams (500 ml, lactose reduced milk), 11.3 grams (250 ml milk), 22.5 grams (500 ml milk), and 50 grams (lactose tolerance test). The respective median symptom scores for these lactose loads were 0.3, 0.2, 0.5, 1.1, and 6.1, with a maximal score of 12. No significant increase in symptoms was noted between conventional and low lactose milk at the 250 ml dosage, while a significant increase was noted with the 500 ml dosage, although symptoms tended to be slight (score 1.1 out of 12). When the lactose dosage was increased to 50 grams (1,000 ml of milk), symptoms became appreciable (score 6.1 out of 12), although there was no control for this phase of the study. This study demonstrates that 11.3 grams of lactose was tolerated, 22.5 grams yielded mild symptoms, and 50 grams was clearly intolerable.

Lisker et al.¹²⁹ studied 97 lactose malabsorbing, healthy adult Mexican subjects. The subjects received 250 ml of milks containing 0 grams, 12.5 grams, and 37.5 grams of lactose, with taste difference disguised with chocolate. Compared to the lactose free preparation, the 12.5 gram dose induced a highly significant increase in symptoms (16 percent were severe) and the 37.5 gram dose resulted in very severe symptoms in 71 percent of subjects. This is the only study using multiple dosages of lactose in which appreciable symptoms were observed with 12 grams of lactose.

Vesa et al.¹¹² tested 39 lactose malabsorbers with 250 ml of lactose free milk to which lactose was added in quantities of 0, 0.5, 1.5, and 7 grams. Symptoms were not significantly different for the various doses, showing that malabsorbers can tolerate small amounts of lactose (7 grams), such as might be used in coffee or cereal.

The above studies involving the feeding of incremental dosages of lactose to determine the amount of lactose tolerated by lactose intolerant subjects were all carried out with adult subjects, and no data were provided to correlate tolerance with age or ethnicity. All but one of the studies assessed tolerance to a single dose of lactose (frequently without food) and thus provided no data on the daily dosage of lactose that might be tolerated, assuming tolerance is improved if lactose intake is distributed throughout the day with meals. The one study that investigated symptoms when lactose was ingested for 1 week with each of the three meals showed that up to 70 grams of lactose/day could be tolerated without appreciable symptoms.¹¹⁸ The results of single feeding studies generally demonstrated that a 12 gram dose of lactose (one cup of milk) produces negligible symptoms with intolerance occurring at dosage ranging between 20 and 50 grams of lactose.

Studies Comparing Symptoms Resulting from the Ingestion of One Dosage of Lactose Versus that of a Lactose Reduced or Lactose Free Treatment

Adult and adolescent studies: Evaluating daily dosage of approximately 12 grams of lactose (250 ml of milk). Suarez et al.¹¹³ recruited 30 subjects who self reported extreme intolerance to milk. Nine of these subjects were demonstrated to be lactose absorbers via breath testing. This finding, which was observed in other studies, demonstrates the tendency of subjects to misdiagnose themselves as lactose intolerant. For 1-week periods, the lactose malabsorbers ingested 250 ml/day of conventional milk with their usual breakfast and during another week they receive 250/ml of lactose hydrolyzed milk, the taste difference masked with an artificial sweetener.

There were no statistically significant differences in symptoms (gas, flatulence, abdominal discomfort, bloating) between the two testing periods. A surprising finding of this study was that symptoms were trivial during both testing periods, despite the pre-study perception of the subjects that lactose induced severe symptoms.

The finding of negligible symptoms with 12 grams of lactose was also observed by Rorick et al.¹¹⁶ in a study of 87 healthy elderly subjects (mean age 77). Either 240 ml of milk or 240 ml of lactose free milk (taste disguised with chocolate) was fed to 64 lactose absorbers and 23 lactose malabsorbers without food. The percentage of subjects with symptoms was similar (about 70 percent) for the absorbers and the malabsorbers. The percentage of subjects reporting symptoms to lactose-containing but not lactose-free milk (i.e., "lactose intolerance") was actually higher for the lactose absorbers versus the malabsorbers.

Paige et al.¹³⁵ studied 22 African American adolescent malabsorbers. Subjects received three 240 ml treatments: whole milk (12 grams of lactose), 50 percent lactose hydrolyzed milk (6 grams of lactose), and 90 percent lactose hydrolyzed milk (1.2 grams of lactose). Symptoms were reported by 3/22 subjects after ingestion of conventional milk, but two of these three subjects also had symptoms after ingestion of the 90 percent hydrolyzed milk. Thus, 1/22 subjects may have had symptoms attributable to LI.

In contrast, several groups have reported appreciable symptoms after ingestion of approximately 12 grams of lactose. Johnson, et al.¹¹⁴ fed 315 ml of milk (about 15 grams of lactose) or lactose free milk (taste difference disguised with artificial sweetener) to 45 lactose malabsorbing, young adult African Americans. Symptoms were reported by 100 percent of subjects with the lactose containing milk; however, 33 percent had symptoms with lactose free milk as well. Thus, 67 percent of this group of African American subjects appeared to have symptoms attributable to lactose, although the severity of symptoms was not studied. Brand et al.¹¹⁵ compared the symptomatic response of six lactose absorbers to conventional milk with that of lactose reduced milk with no blinding for taste differences. Five subjects had at least one symptom of flatulence, diarrhea, or cramps with conventional milks, whereas no subjects reported symptoms with 95 percent hydrolyzed milk. Symptom severity was recorded but not presented, other than that mild to moderate diarrhea was reported by three of the six subjects. Reasoner et al.¹²⁵ studied nine milk intolerant individuals (defined as responding to a 50 gram lactose challenge with a positive breath test and appreciable symptoms). While multiple milks were tested, the three types pertinent to this study were conventional skim milk, conventional skim milk with added glucose (0.2 percent), and low lactose milk (approximately 80 percent lactose hydrolyzed). Taste differences were not disguised. The average scores for pain and gas were statistically significantly higher ("moderate") for untreated skim milk versus the lactose hydrolyzed milk where symptoms were slight. No significant difference was observed for flatulence. Of interest, symptoms with the skim milk containing 0.2 percent glucose, added to simulate the taste of the hydrolyzed milk, induced less symptoms than did the skim milk. Although not analyzed statistically, differences between this milk and lactose hydrolyzed milk appeared to be insignificant.

Daily dosage of 18 to 25 grams of lactose (350 ml to 500 ml of milk). Suarez et al.¹¹¹ studied the symptoms of 32 lactose malabsorbers when they ingested 240 ml of milk or lactose free milk with breakfast and dinner for 1-week periods (24 grams of lactose daily x 7 days with lactose-containing milk). Differences in milk flavors were disguised with artificial sweetener. While each of the symptoms was scored higher during the lactose ingestion period, none of the difference reached statistical significance. Mean symptom scores for gas, bloating, abdominal pain, and diarrhea were trivial with both types of milk. Of interest, symptoms during both the 24 gram

lactose and the zero lactose test periods were significantly higher if, prior to testing, the subjects deemed themselves to be lactose intolerant.

Vesa et al.¹³² studied 30 Estonian malabsorbers. Subjects ingested 200 ml of conventional or lactose free milk twice daily (with breakfast and before lunch) for 2-day test periods (about 20 grams of lactose daily). No significant differences in symptoms were observed between the periods when subjects ingested lactose-containing versus lactose free milk.

Lin et al.¹¹⁷ fed 400 ml of milk (20 grams of lactose) to 20 healthy malabsorbers with a placebo or one of four different commercial beta-galactosidase preparations. The numerical ratings of symptoms of gas, "stomach" pain, and diarrhea were significantly less when each of the betagalactosidase preparations was ingested with milk compared to milk ingested with placebo. However, the symptoms seemingly were relatively minor with a severity score, out of a maximum of 40, being 7.85 for gas and only 1.55 and 1.20 for "stomach pain" and diarrhea, respectively.

Montalto et al.¹⁰⁸ studied 30 lactose malabsorbers who ingested 400 ml of milk (about 20 grams of lactose). The treatments consisted of conventional milk, milk pretreated with lactase, and milk taken 5 minutes after ingestion of a commercial beta-galactosidase preparation. The treatments were not blinded. Symptoms were significantly (p<0.001) higher for tests in which the milk was ingested without pretreatment with lactase. The mean overall symptom severity score when conventional milk was ingested without lactase was about 4, apparently out of a maximum of 12.

Rosado et al.¹³³ studied 25 Mexican malabsorbers who ingested 360 ml of milk (18 grams of lactose) with and without pretreatment of the milk with a commercial beta-galactosidase. The study was not blinded. Symptoms were observed in 12 of 25 subjects with untreated milk and four of 12 with enzyme treated milk, and the median symptom grade in the 12 subjects ingesting untreated milk was "major." A sizable reduction (p<0.01, paired t test) was observed in severity score with beta-galactosidase treated milk.

Rask Pedersen et al.¹²⁴ studied 11 Danes with lactose malabsorption. Subjects received 500 ml of milk (25 grams of lactose) or lactose hydrolyzed milk without other food, apparently with no blinding for taste differences. Symptoms of diarrhea and flatulence were severe in 5/12 with milk and only 1/12 with lactose hydrolyzed milk, and statistical analysis showed the reduction in symptoms was significant (p<0.02).

Summary of results with 18-25 grams of lactose. The results of studies performed with 18 to 25 grams of lactose ranged from excellent tolerance by malabsorbers^{111,132} to a high frequency of appreciable intolerance symptoms.^{108,124,133} The two studies^{111,132} in which tolerance was observed supplied lactose in divided doses with meals, while studies that showed appreciable intolerance supplied lactose as a single dose without food. These few observations suggest that a daily dose of 18 to 25 grams of lactose may be tolerable to lactose malabsorbers if lactose intake is distributed throughout the day with meals.

Lactose dosage greater than 25 grams/day. Suarez et al¹¹⁰ enrolled 62 women, 31 lactose absorbers and 31 lactose malabsorbers, in a study to determine the tolerance to a diet that supplied 1,300 mg of calcium per day in the form of dairy products. To this end, for 1-week periods, each day the subjects ingested 480 ml of milk (240 ml at breakfast, 240 ml at dinner), 240 ml of yogurt at lunch, and 56 grams of hard cheese. One week the subjects ingested conventional products that had a total lactose content of 34 grams, and in another week the lactose in the milk and yogurt prehydrolyzed via treatment with beta-galactosidase (this diet contained 2 grams of lactose per day). Subjects rated symptoms twice daily on a zero to five scale. Perception of rectal gas, frequency of gas passages, bloating, and frequency of bowel movements all were significantly (p

<0.05) greater when the lactose malabsorbers ingested the lactose rich diet. However, the mean symptom score seldom exceeded "slight." No significant differences were observed between the two treatment weeks by the lactose absorbers. Despite the higher symptom severity scores recorded during the high lactose week, when queried as to the week they perceived their symptoms were greater, 15 identified the high lactose week, eight the low lactose week, and eight noted no difference (p = 0.21). Two-thirds of the malabsorbers felt that the symptoms during the high lactose week were less severe than they anticipated. A roughly equal percentage (about 50 percent) of lactose absorbers and malabsorbers indicated a willingness to obtain their calcium via the lactose rich diet, and conversely about 50 percent in each group indicated that they would prefer to obtain their daily calcium requirement via ingestion of calcium tablets. This study suggests that if dairy products are supplied as two cups of milk (distributed throughout the day), yogurt, and hard cheese, LI is not a major impediment to the daily ingestion of 34 grams of lactose.

Cheng et al.¹²⁸ studied 15 Chilean penitentiary inmates who were lactose malabsorbers. For 30 days the subjects ingested a baseline diet which included 500 ml of low lactose milk taken twice daily at 8:30 am and 4:30 pm. On three occasions on weeks 2, 3, and 4 of this regimen, conventional milk sweetened with 5 percent sucrose was substituted for the low lactose milk. A marked increase in the frequency and severity of abdominal pain, diarrhea, distension, and flatulence (p < 0.001 for each symptom) was observed on the days that conventional milk was substituted for the low lactose milk. No such increase in symptoms was observed in lactose absorbers. Although probably not perfectly blinded, this study indicated that in subjects ingesting a diet low in lactose, 50 grams of lactose in two divided doses during the day yields severe intolerance symptoms.

Xeno et al.¹²¹ dosed lactose malabsorbers with 100 grams of lactose in water, with a placebo or tablet, or a tablet containing beta-galactosidase. Symptoms were rated on a zero to four scale. While symptoms appeared to be more severe during the placebo phase of the study, no statistical analysis of the results was performed. Severe symptoms with the placebo were reported for abdominal cramping (3/8), bloating (1/8), flatulence (2/8), and diarrhea (2/8), and 2/8 reported vomiting. No severe symptoms were reported when beta-galctosidase was ingested. While the marked intolerance to 100 grams of lactose taken as a single dose was not unexpected, this study was unique in its use of such a large dose of lactose.

The studies testing the tolerance of lactose malabsorbing subjects to a single dose of lactose yielded discordant results. Multiple studies showed no appreciable increase in symptoms with the 12 gram dose, while others showed appreciable symptoms. The explanation for this discrepancy is not clear. When the dosage of lactose was increased to 18 to 25 grams, once again, the finding of intolerance varied between studies. However, the difference in tolerance observed in these studies could be explained by the better tolerance of lactose if the ingestion of this sugar was distributed throughout the day as opposed to ingestion of lactose as a single dose without food.

Studies in children. The tolerance of children to a given dose of lactose might differ from that of adults because of differing physiology in children and/or the greater dosage/kg of body weight.

Gremse et al.¹⁰⁹ studied the effect of lactose on unexplained abdominal pain in 30 children (mean age 11.4 ± 2.5) lactose malabsorbers. The subjects were provided with 250 ml of regular or lactose hydrolyzed milk (taste disguised with artificial sweetener) for 2-week periods. Their abdominal pain scores increased from 4.1 on lactose free milk to 7.5 on lactose containing milk, a difference with a p value of 0. 021. No significant differences were observed for flatulence, diarrhea, or bloating. The mean pain score observed with milk (7.5) appeared to be trivial, given a maximal possible score of 54. Only 5/30 subjects appear to have had an appreciable increase in

pain with introduction of lactose, and four of these subjects had the highest pain scores on the lactose free diet. Thus, the pain of these subjects was aggravated, but not solely caused, by lactose.

Nielsen et al,¹²³ studied the tolerance of nine lactose malabsorbing children (mean age 10, range 9-16) via the feeding of 500 ml of conventional or lactose hydrolyzed milk, with no effort to disguise taste differences. Symptoms of abdominal pain, flatulence, and diarrhea were very significantly greater after ingestion of the nonhydrolyzed milk. Thus, clear-cut LI to a 25 gram dose of lactose was observed in these nine children. On a lactose dosage per kg body weight basis, the 25 gram dose to 10 year olds was roughly equivalent to a 50 gram dose for middle age adult subjects.

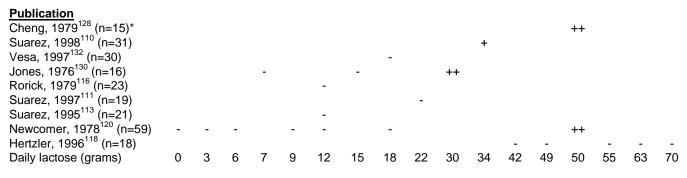
Summary.

What amount of daily lactose intake is tolerable in subjects with diagnosed lactose intolerance? How does this differ by age and ethnicity? What are the diagnostic standards used? A number of problems arose when we attempted to answer these seemingly straightforward questions via a review of the existing literature.

- 1. Patients enrolled in the studies did not have "diagnosed lactose intolerance." The standard approach to the classification of patients enrolled in studies of intolerance was the demonstration via hydrogen breath testing or blood glucose measurements that the subject incompletely absorbed a sizable dosage of lactose (30 to 50 grams). While most studies recorded symptoms with this dosage of lactose, this information was seldom used in the selection of study subjects. Thus, the vast majority of the studies investigated subjects with proven LM, not proven LI.
- 2. Although very seldom discussed in the literature, tests for LM are not 100 percent accurate. Most studies used H₂ breath testing to identify lactose malabsorbers. It is known that this test has an appreciable, but not well defined, false negative rate, i.e., subjects with LM do not generate a diagnostic rise in breath H₂. The incidence of false positives, i.e., production of the H₂ in the small bowel with complete absorption of lactose, is not known. Thus, some patients were incorrectly classified as lactose malabsorbers or absorbers.
- 3. The taste of conventional milk and lactose hydrolyzed milk differ. Many studies did not disguise this taste difference.
- 4. Lactose was administered in a variety of ways in the intolerance tests. Most studies fed lactose in water or milk as a single does in the fasting state upon arising in the morning. The daily tolerable dose of lactose appears to be greater if lactose intake is distributed throughout the day and taken with meals.
- 5. The response to lactose is primarily subjective symptoms i.e., abdominal discomfort, gas, bloating the severity of which the subjects rated on numerical scales. The finding of a statistically significant increase in symptoms with the lactose containing product versus the low lactase product was considered to provide evidence of intolerance. However, the biological significance of changes in numerical rating seldom was investigated. Only one study attempted to evaluate the association between the symptom score and the global assessment of symptom severity. In this study, the majority of a group of subjects who had a significant increase in symptom score when high and low lactose test periods were compared did not clearly identify the high lactose period as being particularly symptomatic.
- 6. Some data supports the belief that the routine ingestion of lactose increases the quantity of lactose that is tolerable. Very few studies provided data on lactose ingestion by subjects prior to enrollment in controlled trials.

With the above problems in mind, the literature on this question can be summarized as follows: As shown in Figure 12, the majority of studies indicate that subjects with "lactose intolerance" can ingest 12 grams of lactose as a single dose (particularly if taken with food) with no or minor symptoms. In contrast, when lactose/milk is administered as a single test dose without other nutrients, dosages of 12 grams may be symptomatic (Figure 13). As the dose is increased above 12 grams, intolerance becomes more prominent, with single doses of 24 grams usually yielding appreciable symptoms. There is some evidence that if 24 grams of lactose are distributed throughout the day, many lactose malabsorbers will tolerate this dosage. Lactose in a dose of 50 grams induces symptoms in the vast majority of subjects. While the literature is laden with studies of the relationship of ethnicity to lactose malabsorption, no studies made it possible to determine if lactose malabsorbers of differing ethnicities have differing tolerance to lactose. Likewise, there was no data on the relationship of age or sex to the quantity of lactose that can be tolerated by lactose intolerant subjects.

Figure 12. Symptomatic response[#] of adult lactose malabsorbers to lactose ingested with nutrients other than milk



[#] Symptoms indicated by: - no or trivial symptoms; + minor symptoms; ++ severe symptoms
 * n indicates number of lactose malabsorbing subjects studied

Figure 13. Symptomatic response[#] of adult lactose malabsorbers to lactose ingested without nutrients other than milk

117

Publication Rosado, 1984 ¹³³ (n=25)* Kwon, 1980 ¹²⁷ (n=45) Cavalli-Sforza, 1987 ¹²² (n=40)					_			-	-				+			Ŧ		+				
Reasoner, 1981^{125} (n=9)					÷			-								•			+	++		
Rask Pedersen, 1982 ¹²⁴ (n=17)															+							
Lybeck Sorensen, 1983 ¹³⁴ (n=35)		-	-				-								-	+					++	
Johnson, 1993 ¹¹⁴ (n=45)												+										
Jones, 1976 ¹³⁰ (n=17)						-											+				++	
Xenos, 1998 ¹²¹ (n=8)																						++
Montalto, 2005 ¹⁰⁸ (n=20)														++								
Hertzler, 1996 ¹¹⁸ (n=13)	-	-		-										++								
Stephenson, <u>1</u> 974 ¹³¹ (n-19)										-									+		++	
Brand, 1991 ¹¹⁵ (n=26)											+											
Daily lactose (grams)	0	2	3	6	8	10	12	13	14	15	16	17	19	20	23	24	25	29	30	49	50	100

[#] Symptoms indicated by: - no or trivial symptoms; + minor symptoms; ++ severe symptoms
 * n indicates number of lactose malabsorbing subjects studied

Key Question 4. What strategies are effective in managing individuals with diagnosed lactose intolerance?

The details of our search strategy are presented in the methods section and in Figure 2. A total of 37 unique randomized studies (26 on lactase/lactose hydrolyzed milk supplements, lactose reduced milk, eight on probiotics, two on incremental lactose dose for colonic adaptation, and one on other agents) met inclusion criteria.¹⁰⁸⁻¹⁴⁷ The quality of the studies was low, with almost no study reporting adequate allocation concealment. Generally, studies had small sample sizes and reporting of symptoms was variable or not reported: composite scores of four to five symptoms or individual symptoms such as abdominal pain, diarrhea, bloating, and flatulence were reported, either as means or proportion. Many studies enrolled individuals who did not have a prior diagnosis of LI or did not have a prior history of LI like symptoms.

We focused our results on strategies grouped in the following categories, discussed below:

- Commercially available lactase/lactose hydrolyzed milk or nonlactose solutions and other dietary strategies
- Prebiotics and probiotics
- Incremental lactose for colonic adaptation
- Other strategies

Commercially Available Lactase/Lactose Hydrolyzed Milk, or Nonlactose Solutions

Characteristics of included studies. There was one study representing two trials that tested lactase supplements Lactodigest, DairyEase, and Lactaid, ¹³⁶ while the remaining 25 studies reported on lactose reduced or hydrolyzed milk by adding a lactase enzyme such as beta-galactosidase to the milk. Studies enrolled between six and 150 subjects. Women constituted 56 percent of the subjects (n=23 studies). The mean age of subjects was 37 years of age, with a range between 10 and 77 (n=19 studies). Six trials included children or adolescents.^{109,114,123,126,127,135} One trial enrolled elderly subjects (mean age 77 years).¹¹⁶ Within the 19 studies reporting race or ethnicity, 40 percent of subjects were white, 30 percent Hispanic, 20 percent black, and 9 percent Asian.^{109-116,123,126-130,133-135,137} Nineteen studies utilized commercial lactase products or hydrolyzed milk,^{108-111,113-115,121-125,128,133,135,136} two used milk products with lactose removed by ultrafiltration or chromatographically, ^{112,134} and five assessed nonlactose solutions.^{116,126,127,137,138} Unclear or unreported methods of lactose removal were noted in two trials^{129,132} Subjects in 18 studies reported abdominal symptoms compatible with malabsorption of lactose prior to study entry.^{108-114,121,123-125,128,130,132,134,136-138} Abdominal symptoms were not required for study participation (based solely on biochemical diagnosis) or subjects were not reported to experience symptoms following ingestion of lactose in ten studies.^{115,116,122,126,127,129,130,132,134,136-136} LM was diagnosed following lactose tolerance tests by the hydrogen breath test in 11 of the studies^{108,-116,136} and blood glucose test in 13 studies^{121-130,137,138} Diagnosis based on urinary galactose concentration was reported in one study¹³² and biochemical method of diagnosis was not reported in three trials.¹³³⁻¹³⁵ Over half of the trials included lactose digesting controls.^{110-113,116,122,125-129,133,135,137}

Among the 18 studies that enrolled symptomatic subjects at baseline, 13 utilized lactose doses greater than 12 grams, comparable to one cup of milk.^{108,110,111,114,121,123-125,128,130,132,134,136,137}

Hydrolyzed lactose doses typically ranged from zero to two grams per dose. In most of the studies, the lactose dose was consumed in a single serving. In six trials, the lactose dose was administered over multiple intervals per day for at least part of the study.^{110,111,122,125,128,132}

Results. We found insufficient evidence that lactose reduced solution/milk, with lactose content of 0-2 grams, is effective in reducing symptoms among individuals with LI. Seven studies, representing nine comparisons that enrolled individuals who had symptoms compatible with LI reported inconsistent results that lactose reduced preparations reduced overall symptom scores compared to controls. None of the four studies reported a significant improvement in overall symptoms compared to control preparations of up to 12 grams of lactose. However, as noted in key question 3, doses of 12 grams of lactose or less are well tolerated and produce minimal to no symptoms. When compared to controls given greater than 12 grams of lactose, only two out of five trials reported statistically significant reductions in overall symptoms with lactose reduced/ hydrolyzed milk. Results for individual symptoms of abdominal pain, diarrhea, flatulence, and bloating were also inconsistent.

For all included studies, regardless of symptom history, information from 16 (19 comparisons), mostly low quality, trials was insufficient to determine the effect of hydrolyzed milk, lactase, or non lactose preparations in reducing GI symptoms compared to lactose controls. Some studies did report substantial reductions (improvement from moderate and severe to mild or none, or an absolute reduction of at least 50 percent) in abdominal pain/cramping^{109,112,123,125,134} and diarrhea¹³⁶ with use of lactose reduced solution/milk, with lactose content of 0-2 grams, compared to a lactose dose of 12 grams or more. However, even in studies where symptoms were reduced, statistically significant reductions were not consistently observed among all symptoms reported, or only a subset of symptoms was reported. For example, the overall symptom score was significantly reduced by 60 percent with 591 milliliters of lactose reduced milk containing 7.5 grams of lactose compared to a similar amount of milk with 30 grams of lactose,¹³⁰ and by 13 percent with low lactose skim milk with 0.8-6.5 grams of lactose compared to skim milk with 6.1-49 grams of lactose,¹²² but the subjects in both studies were not symptomatic at enrollment, and improvement in individual symptoms was not provided. Mean and total symptom scores were also reduced, from 3.7 to 0.36 with 70 percent hydrolyzed milk compared to placebo with 20 grams of lactose,¹⁰⁸ but subjects were also not symptomatic at enrollment, and improvement in individual symptoms was not provided. One study reported a score of 46 for skim milk with 11.3 grams of lactose which was reduced to a score of 17 with low lactose milk with 3.2 grams of lactose, but the difference was not statistically significant.¹³⁴ Similar reductions were seen in summed scores for abdominal pain from 43 with milk containing 25 grams of lactose to one with lactose hydrolyzed milk containing 1.25 grams of lactose¹²³ and a mean score for abdominal pain from 7.5 with milk containing 12 grams of lactose to 4.1 with milk containing lactase,¹⁰⁹ both in children. Again, neither study required subjects to be symptomatic at baseline. One study showed a statistically significant reduction in abdominal pain from moderate to none or mild with low lactose milk containing 2.9 grams of lactose compared to skim milk containing 28.5 grams of lactose.¹²⁵ One trial found a significantly greater percentage of subjects reporting abdominal pain and bloating compared to the 0.5 grams and 1.5 grams doses, respectively.¹¹² Compared to placebo, use of lactase supplement Lactodigest, DairyEase, or Lactaid in doses of two to four capsules/tablets when taken with 400 ml of 2 percent milk containing 20 grams of lactose reduced overall symptom scores in subjects not symptomatic at enrollment. Of greater clinical relevance to management of patients with symptoms compatible with LI who wish to consume doses of lactose beyond the minimally tolerable dose, these products were found not to reduce symptoms when administered with a dose of 50 grams of lactose in

subjects who had symptoms compatible with LI.¹³⁶ Generally, studies had small sample sizes and reporting of symptoms was variable: composite scores of four to five symptoms or individual symptoms such as abdominal pain, diarrhea, bloating, and flatulence were reported, either as means or proportion, making pooling estimates difficult.

Prebiotics and Probiotics

Characteristics of included studies. Eight randomized trials were included; (Appendix Table D9) seven crossover^{117,139-141,143-145} and one parallel group design.¹⁴² The trials were generally small, enrolling between nine and 28 subjects (Table 18). Among the five studies reporting gender, women constituted 34 percent of the subjects.¹³⁹⁻¹⁴³ Two studies enrolled only male subjects.^{142,143} Subjects were typically young to middle-aged adults (between 18 and 45 years old), and only one study enrolled subjects older than 60 years of age.¹⁴⁴ Half of the studies reported race or ethnicity. White subjects comprised two trials,^{140,141} one study evaluated black African immigrants to France,¹⁴² and one trial was conducted in Taiwan Chinese.¹¹⁷ Five of the studies were conducted in the United States,^{139,140,143-145} two in France,^{141,142} and one in Taiwan.¹¹⁷ Five trials assessed probiotic test products, prepared by adding strains of lactobacillus acidophilus, lactobacillus bulgaricus, or bifidobacterium longum to milk prior to consumption.^{117,139,140,144,145} Four studies evaluated yogurt products.^{141,143,145} LM was diagnosed by the hydrogen breath test in all studies.

Results. We found insufficient evidence to determine the effectiveness of yogurt or probiotics to improve lactose intolerance symptoms (Table 19). The inclusion criteria and the studied type of vogurt and probiotics were variable-results either did not show a difference in symptom score, or reported clinically insignificant differences, mostly in the symptoms that are of low clinical relevance, such as flatulence. Only one study noted that the enrolled subjects reported symptoms compatible with malabsorption of lactose prior to study entry¹⁴⁴ and reported no difference in symptom score in groups given milk or acidophilus milk (symptom score of 40 in both groups). In the remaining studies, study entry was based solely on breath hydrogen tests, and subjects were not reported to experience symptoms following ingestion of lactose. Lactose doses in the control tests were between 10 and 20 grams. Overall symptom score was reduced from 12.5 with 2 percent milk containing 20 grams of lactose to 2.8 with the same milk formulation but with added lactobacillus at 10^9 cfu/ml.¹¹⁷ Similar improvements were seen with the addition of lactobacillus at 10^8 cfu/ml (overall score 3.9) and lactoacidolphilus at 10^9 cfu/ml (overall score 6.5), but not with lactoacidolphilus at 10⁸ cfu/ml. Overall symptom scores improved from fairly strong to mild with 400 ml of bulgofilus milk (Ofilus bacteria+L. bulgaircus) compared to control (lactulose 10 grams in 250 ml water), both with 18 grams of lactose.¹⁴¹ Reductions in other symptoms such as abdominal pain and diarrhea were either not reported, not significantly different, or of low clinical significance or relevance. The inclusion criteria were variable, the type, source, and concentration of yogurt and probiotics studied were variable, and no two studies studied the same agent. Based on these findings we found insufficient evidence for the use of yogurt or probiotics for lactose intolerance.

Incremental Lactose for Colonic Adaptation

We found insufficient evidence to support the role of incremental doses of lactose for lactose intolerance symptoms (Table 19). Two studies met our inclusion criteria.^{118,146} In the first one, 20 healthy volunteers with LM on hydrogen breath testing were randomized to receive either dextrose

or lactose in a blinded fashion for 10 days and crossed over for days 12 through 21. The dose of lactose and dextrose was 0.6 grams/kg body weight per day, increased by 0.2 grams/kg/day to a maximum of 1 gram/kg/day (approximately 42 to 70 grams of lactose per day for an average 70 kg adult). Subjects were also given lactose challenge doses of 0.35 grams/kg on days 11 and 22. The authors found that symptoms of flatulence after the lactose challenge decreased by 50 percent after lactose feeding compared to dextrose feeding, while symptoms of abdominal pain and diarrhea did not differ. These results suggest that colonic adaptation may occur, but there is no appreciable decrease in clinically relevant symptoms of abdominal pain and diarrhea. Though subjects were lactose malabsorbers at baseline, average symptom scores were 1 (scale 0-5) even with the highest doses of lactose (70 grams), and very similar to scores were seen with sucrose. The second study evaluated colonic adaptation to lactose compared to sucrose in a double blinded fashion. The study enrolled 46 healthy volunteers in France, 21 males, 25 females, all of Asian origin, with a mean age of 33 (range 20-47 years) that were lactose malabsorbing by hydrogen breath testing. Subjects were fed their regular diet and underwent hydrogen breath testing and symptom evaluation on days 1 and 14. For the 13 days in between, subjects were fed either 34grams of lactose or sucrose in a double blind fashion. The overall clinical score improved from 42 to 20 in the group randomized to lactose, as did the individual mean scores for pain, flatulence, bloating and borborygmi, but similar improvements were seen with sucrose (overall score improvement from 42 to 24), suggesting a placebo response.

Other Strategies

We found insufficient evidence regarding rifaximin for treatment of lactose intolerance. A single small study met inclusion criteria¹⁴⁷ and showed reduction in symptom score after rifaximin treatment compared to placebo and similar to a lactose free control. The study enrolled 40 patients with lactose malabsorption on hydrogen breath test, 16 were randomized to 10-day treatment with rifaximin 800 mg/day, 16 to a 40-day lactose free diet, while eight were given 10 days of placebo. On a scale of 0-4, compared to baseline, there was reduced abdominal pain (2.0 versus 1.0), diarrhea (1.3 versus 0.2), bloating (2.5 versus 1.6), and distention (2.4 versus 1.5) at day 40 for the rifaximin group. Similar decreases were seen for the lactose free group. The clinical significance of the change in score is not clear.

Studies on Management Strategies in Subjects with IBS and LM/LI

We found insufficient evidence that low lactose diet or probiotics were effective in reducing symptoms of lactose intolerance among subjects with IBS and LM/LI. Four small, double blinded, trials assessed management strategies in subjects with IBS and LI/LM with conflicting results.^{144,175-177} A British study of 23 IBS subjects identified with lactose malabsorption based on the hydrogen breath test found patients with LI were not distinguishable from other IBS subjects based on GI symptoms, and treatment with a low lactose diet led to disappointing results.¹⁷⁵ They concluded there was no real advantage to segregating IBS subjects with LI from other IBS subjects. In contrast, a Dutch study investigating the prevalence of lactose malabsorption in 70 IBS patients found statistically significant improvement in GI symptoms in 17 IBS subjects identified to have LM following 6 weeks of treatment with a low lactose diet.¹⁷⁶ They concluded that LM should be excluded prior to a diagnosis of IBS. A Mexican study of 12 IBS subjects, eight of whom were noted to be lactase nonpersistent, found that IBS symptoms appeared to be

independent of LM following 3 months of treatment with hydrolyzed milk or placebo.¹⁷⁷ An American study by Newcomer assessed whether unfermented acidophilus milk was beneficial in relieving symptoms in subjects with lactase deficiency or IBS.¹⁴⁴ Sixty one subjects with IBS who were lactase sufficient and 18 lactase deficient (based on the hydrogen breath test) subjects each received lactobacillus acidophilus milk or regular milk for 2 week intervals each. Within the lactase deficient group, symptoms were not significantly reduced during the acidophilus milk period compared to the regular milk period. In subjects with IBS, acidophilus milk did not relieve their symptoms. These studies are summarized in Table 19, section F.

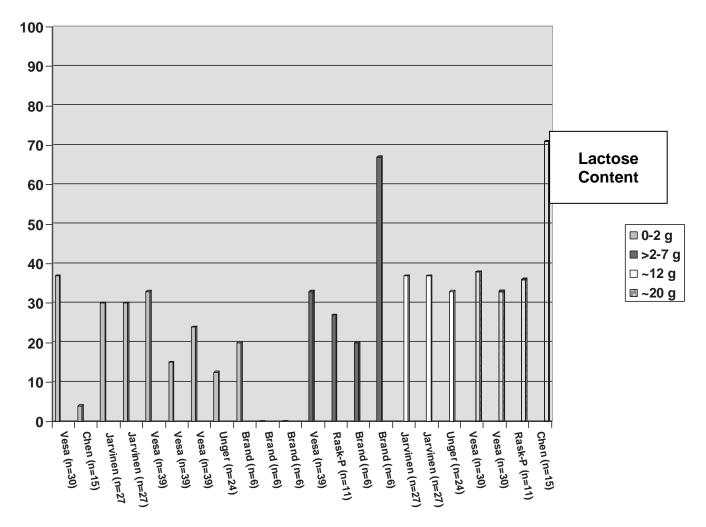


Figure 14. Percentage of subjects reporting abdominal pain

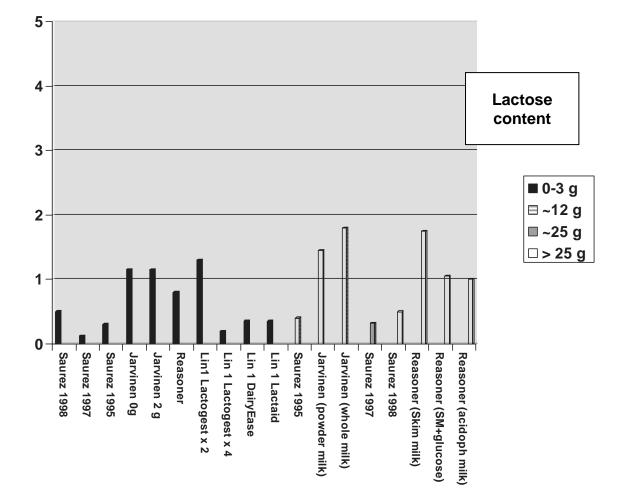


Figure 15. Abdominal pain based on symptom scores (0 = none, 1 = mild, 3 = moderate, 5 = severe)

Table 18. Summary of study characteristics for blinded LI treatment studies

Characteristic	Range (Number of Subjects, Percent, or Mean)	Number of Studies Reporting			
A. Commercially-available lactase/lactose hydrolyzed milk, or nonla					
Total number of studies	6 to 150	28 (26 publications)			
Studies with lactose tolerant controls (number of controls)	5 to 64	14			
Studies in which subjects were not noted to be symptomatic at baseline	6 to 150	10			
or symptoms were not required for study inclusion or unclear					
Studies with children (range)	9 to 150	6 (4 exclusive)			
Mean age (range)	37 (10 to 77)	19			
Gender, female – mean % (range)	56 (0 to 93)	23			
Race/ethnicity, White - mean % (range)	40 (0 to 100)	19 (1 exclusive)			
Race/ethnicity, Hispanic* - mean % (range)	30 (0 to 100)	19 (3 exclusive)			
Race/ethnicity, Black - mean % (range)	20 (0 to 100)	19 (2 exclusive)			
Race/ethnicity, Asian - mean % (range)	9 (0 to 100)	19 (1 exclusive)			
Studies conducted in the United States	11 to 110	15			
Diagnosis, hydrogen breath test	11 stud				
Diagnosis, blood sugar test	13 stud				
Diagnosis, urinary galactose test	1 stud 24 stud	*			
Noted as "double-blind" studies (some studies noted that it may not be possible mask flavors of tests)	24 Slut	lies			
Single blind studies	4 stud	ies			
Multi-dose studies (test products administered more than one time/day)	6 stud				
B. Prebiotic/probiotic studies					
Total number of studies	9 to 28	8			
Studies with lactose tolerant controls (number of controls)	10	1			
Studies in which subjects were not noted to be symptomatic at	9 to 28	7			
baseline or symptoms were not required for study inclusion	0 10 20	,			
Age range of subjects	18 to 69	7			
Gender, female - mean % (range)	34 (0 to 73)	5			
	(2 exclusively male)	C C			
Race/ethnicity, White - mean % (range)	45 (0 to 100)	4 (2 exclusive)			
Race/ethnicity, black - mean % (range)	24 (0 to 100)	4 (1 exclusive)			
Race/ethnicity, Asian - mean % (range)	30 (0 to 100)	4 (1 exclusive)			
Number of studies conducted in the United States	9 to 28	5			
Diagnosis, hydrogen breath test	All stud				
Noted as "double blind" studies (some studies noted that it may not be	5 stud				
possible to mask flavors of tests)	0.000				
Single blind or blinding unclear studies	3 stud	ies			
D and E. Colonic adaptation and incremental lactose load studies/st					
Total number of studies	13 to 59	4			
Studies with lactose tolerant controls (number of controls)	19	1			
Studies in which subjects were not noted to be symptomatic at	All stud	lies			
baseline or symptoms were not required for study inclusion					
Age range of subjects	23 (19 to 32)	3			
Gender, female - mean % (range)	46 (25 to 54)	4			
Race/ethnicity, Non-white - mean % (range)	51 (29 to 90)	2			
Race/ethnicity, Non-white - mean /o (range)	Asian 70% in one trial	2			
Race/ethnicity, White - mean % (range)	49 (10 to 71)	2			
American Indian	59 (1 exc	lusive)			
Number of studies conducted in the United States	All stud				
Diagnosis, hydrogen breath test	3 stud				
Diagnosis, blood sugar test	1 study				
Noted as "double blind" studies (some studies noted that it may not be	2 stud				
possible to mask flavors of tests)					
Single blind or blinding unclear studies	2 stud	ies			

*Subjects could be of any race

I. Studies that reported subjects with symptoms at baseline in addition to LI by biochemical testing

Study (n) / Interventions	Lactose Content / Day	Overall Symptom Score	Number of Subjects Reporting Symptoms	Abdominal Pain/Cramps	Abdominal Bloating	Flatulence	Borborygmi (o <i>r other</i>)	Diarrhea
A. Commercially-available la			or nonlactose	solutions				
A1. Studies with doses of lac	ctose >12 g pe							
Montalto, 2005 ¹⁰⁸					s: 0=absent to	3=severe for bloa	ating, abdominal	pain,
(n=30)	× 700/	flatulence, diar			ND	ND	ND	ND
Test A –enzyme (3,000 UI),	≥70%	0.36 ± 0.55	Not	NR	NR	NR	NR	NR
added 10 hours prior to consumption	hydrolyzed	p<0.001 vs.	Reported					
consumption		pbo p=0.03 vs. TB	(NR)					
Test B-enzyme (6,000 UI)	≥70%	p=0.03 vs. TB 0.96 ± 0.85	NR	NR	NR	NR	NR	NR
(TB), add 5 minutes prior	hydrolyzed	p<0.001 vs.						
(12), ddd o mindtoo phor	nyaroryzou	plaider va.						
Placebo (pbo)	20 g	3.77 ± 0.79	NR	NR	NR	NR	NR	NR
Saurez, 1998 ¹¹⁰	2		everity of syn	nptoms, (Mean ±	SEM), ranked o	on a continuous s	cale from 0=no s	symptoms to
Maldigesters (n=31)						ted for flatus and		, , , , , , , , , , , , , , , , , , , ,
Baseline		NR	NR	0.2 ± 0.1	0.4 ± 0.1	0.5 ± 0.1	NR	0.02 ± 0.02 f
						10.6 ± 2.0 f		
Lactose hydrolyzed products (LH)	2 g	NR	NR	0.5 ± 0.2	1.0 ± 0.3	0.8 ± 0.2 10.7 ± 1.3 <i>f</i>	NR	0.11 ± 0.08 f
Conventional dairy products	34 g	NR	NR	0.5 ± 0.2	1.1 ± 0.2	1.3 ± 0.2	NR	0.17 ± 0.09 f
conventional daily products	0+ g			0.0 ± 0.2	1.1 ± 0.2	p<0.05 vs. LH		0.17 ± 0.007
						$17.1 \pm 2.1 f$		
						p<0.05 vs. LH		
Digesters (n=31)						•		
Baseline		NR	NR	0.1 ± 0.03	0.3 ± 0.1	0.4 ± 0.1 13.7 ± 1.9 <i>f</i>	NR	0.07 ± 0.05
Lactose hydrolyzed products	2 g	NR	NR	0.1 ± 0.05	0.3 ± 0.1	0.4 ± 0.1	NR	0.07 ± 0.04
	-					12.8 ± 1.5 f		
Conventional dairy products	34 g	NR	NR	0.1 ± 0.04	0.3 ± 0.1	0.4 ± 0.1	NR	0.07 ± 0.01
						14.7 ± 1.9 f		
Xenos, 1998 ¹²¹ (n=8)		Subjects report over 24 hours	ing symptom	s based on rating	gs (0=none to 4	=severe) after co	nsumption of eac	ch lactose dose
β-D-galactosidase 100 u/ml +	-	NR	NR	1: 1 subject	1: 3	1: 2	2: 1	0: 8
100 g lactose dissolved in				2: 1	2: 2	2: 1	3: 2	
water						3: 1	4: 1	
Placebo + 100 g lactose	100 g	NR	NR	1: 1	1: 1	2: 2	1: 1	1: 1
dissolved in water				2: 1	2: 2	3: 4	2: 2	2: 1
				3: 1	3: 1	4: 2	3: 3	3: 4
				4: 3	4: 1		4: 2	4: 2

Study (n) / Interventions	Lactose Content / Day	Overall Symptom Score	Number of Subjects Reporting Symptoms	Abdominal Pain/Cramps	Abdominal Bloating	Flatulence	Borborygmi (o <i>r other</i>)	Diarrhea
Saurez, 1997 ¹¹¹		Mean symptor	n severity scor	es (± SEM) ranke	ed scale on a sc	ale as follows: 0	=none; 1=trivial;	2=mild;
Lactase-nonpersistent, describe	ed as						y "f" (episodes p	
severely LI (n=19)		for flatus and			-			
Lactose hydrolyzed milk	0 g	NR	NR	~ 0.12 ± 0.05	~ 0.14 ± 0.05	~ 0.78 ± 0.1 ~9.8 ± 1.4 f	~ 0.27 ± 0.09	~ 0.1 ± 0.09 f
Milk	23.6 g	NR	NR	~ 0.32 ± 0.1	~ 0.27 ± 0.09	~ 1 ± 0.1 ~14.4 ± 2 <i>f</i>	~ 0.6 ± 0.1	$\sim 0.2 \pm 0.09 f$
Lactase-nonpersistent who deni	ied LI (n=13)							
Lactose hydrolyzed milk	0 g	NR	NR	~ 0.05 ± 0.01	~ 0.05 ± 0.002	~ 0.3 ± 0.09 ~5.7 ± 1.9 f	~ 0.07 ± 0.02	~ 0.05 f
Milk	23.6 g	NR	NR	$\sim 0.09 \pm 0.09$	~ 0.23 ± 0.1	~ 0.57 ± 0.09 ~8 ± 1.3 f	~ 0.18 ± 0.07	~ 0.05 f
Vesa, 1997¹³² (<i>n</i> =30)		Percentage of	subjects who	experienced sym	ptoms after cor	sumption of eac	ch lactose dose o	over 2 days
Lactose-free, fat-free milk	0 g	NR	NR	37	40	63	NR	NR
Fat-free milk	19.6 g	NR	NR	38	45	79	NR	NR
	x 2 days				p<0.05 vs. MFP	p<0.01 vs. MFP		
High-fat milk	19.6 g x 2 days	NR	NR	33	33	70 p<0.05 vs.	NR	NR
Milk-free period (MFP)	-	NR	NR	27	19	MFP 41	NR	NR
Johnson, 1993 ¹¹⁴ (<i>n</i> =45)			ymptoms (abdo		-	ce, borborygmi,	nausea, vomiting	
Lactose hydrolyzed milk	0 g	NR	15 (33%)	NR	NR	NR	NR	NR
Milk	16.4 g	NR	30 (67%) only milk 15 (33%) both	NR	NR	NR	NR	NR
Lin, Study 2, 1993 ¹³⁶ (n=11)				sed as the sum o 4 and 8 hours a		ating symptoms	from 1 (none) to	5 (worst ever
L 50 g in water plus Lactodigest (2 capsules)	-	NR	NR	2.5	4.4	5.4	3.5 cramps	3.4
L 50 g in water plus DairyEase (2 capsules)	-	NR	NR	3.4	4.6	5.6	3.0 cramps	2.6
L 50 g in water plus Lactaid (2 capsules)	-	NR	NR	3.1	5.2	6.1	3.3 cramps	3.2
L 50 g in water plus Lactodigest (4 capsules)	-	NR	NR	3.2	4.0	4.7	3.3 cramps	2.5

Study (n) / Interventions	Lactose Content / Day	Overall Symptom Score	Number of Subjects Reporting Symptoms	Abdominal Pain/Cramps	Abdominal Bloating	Flatulence	Borborygmi (o <i>r other</i>)	Diarrhea
Lactose (L) 50 g in water plus placebo	50 g	NR	NR	3.0	4.1	4.8	2.7 cramps	2.9
Nielsen, 1984 ¹²³ (n=9 children)							ng the 24 test peri if symptoms were	
Lactose hydrolyzed milk (LHM)	1.25 g	NR	NR	1	NR	15	2	NR
Milk	25 g	NR	NR	43 p<0.01 vs. LHM	NR	37	37 p<0.01 vs. LHM	NR
Cheng, 1979¹²⁸ Intolerants n=15		The incidence	and severity of	symptoms				
Lactose hydrolyzed skim milk	0.5- 1.25 g	NR	NR	279 none 9 mild 2 severe	251 none 32 mild 7 severe	252 none 25 mild 13 severe	NR	283 none 2 mild 5 severe
Skim milk	25 g	NR	NR	12 none 12 mild 18 severe	2 none 2 mild 38 severe	3 none 4 mild 35 severe	NR	6 none 13 mild 23 severe
Tolerants n=16								
Lactose hydrolyzed skim milk	0.5- 1.25 g	NR	NR	324 none 4 mild 4 severe	304 none 20 mild 8 severe	311 none 12 mild 9 severe	NR	329 none 2 mild 1 severe
Skim milk	25 g	NR	NR	46 none 1 mild 1 severe	40 none 7 mild 1 severe	42 none 5 mild 1 severe	NR	47 none 1 mild 0 severe
A2. Studies with doses of lac	tose <12 a pe	r dose/test						
Gremse, 2003 ¹⁰⁹ (<i>n</i> =30 children)	<u></u>	Severity of ea		s graded from 0 y study and ave			individual sympto	m scores (±x)
Milk + lactase	-	NR	NR	4.1 ± 1.4 p=0.021 vs. M	0.9 ± 0.4	3.3 ± 2.6	NR	2.4 ± 1.1
Milk (M)	12 g	NR	NR	7.5 ± 2.7	1.4 ± 0.7	5.1 ± 2.8	NR	2.5 ± 1.1
Järvinen, 2003 ¹³⁸ (<i>n</i> =27)		Subjects repo	rting symptoms	during 8 hours	after consuming	g chocolate san	nples	
Chocolate sample consisting of lactose-free milk powder.	0 g	NR	19 (70%)	8 (30%)	16 (59%)	19 (70%)	9 (33%)	NR
Chocolate sample consisting of low-lactose milk powder	2 g	NR	22 (81%)	8 (30%)	17 (63%)	18 (67%)	10 (37%)	NR
Chocolate sample consisting of whole milk powder	12 g	NR	23 (85%)	10 (37%)	19 (70%)	21 (78%)	9 (33%)	NR
Chocolate sample consisting of fresh whole milk	12 g	NR	25 (93%) p=0.21 across groups	10 (37%) p=0.88	19 (70%) p=0.80	22 (81%) p=0.48	11 (41%) p=0.93	NR

Study (n) / Interventions	Lactose Content / Day	Overall Symptom Score	Number of Subjects Reporting Symptoms	Abdominal Pain/Cramps	Abdominal Bloating	Flatulence	Borborygmi (o <i>r other</i>)	Diarrhea
							a questionnaire would be a questionnaire would be a second strain of the first 3	
					8 hours had ela			
Chocolate sample consisting of lactose-free milk powder	0 g	13.5 (15.8) Sum of all symptoms	NA	2.3 ± 5.2	4.6 ± 5.5	4.4 ± 4.6	1.3 ± 2.3	NR
Chocolate sample consisting of low-lactose milk powder	2 g	16.6 ± 15.8	NA	2.3 ± 4.5	5.6 ± 6.3	5.1 ± 5.8	1.9 ± 3.2	NR
Chocolate sample consisting of whole milk powder	12 g	17.5 ± 18.6	NA	2.9 ± 5.5	5.3 ± 5.7	5.2 ± 5.4	2.1 ± 3.8	NR
Chocolate sample consisting of fresh whole milk	12 g	19.5 ± 20.8 p=0.59 across groups	NA	3.6 ± 6.6 p=0.85	5.0 ± 5.7 p=0.93	6.0 ± 6.4 p=0.75	3.4 ± 5.8 p=0.43	NR
Vesa, 1996 ¹¹² Maldigesters (n=39) Note: not a reported at the 3 hour period)	all subjects		f test. Sympto	m score represe			either 3 hours or d on 0=none to 40	
Percentage of subjects who reported daily or almost daily symptoms before the study		NR	NR	14	16	47	8	17
Lactose-free milk	0 g	7.7 ± 2.3	NR	15 (3 h) 33 (1 d)	22 (3 h) 44 (1 d)	19 (3 h) 51 (1 d)	10 (3 h) 18 (1 d)	NR
Lactose free milk plus 0.5 g lactose	0.5 g	5.1 ± 3.7	NR	12 (3 h) 15 (1 d) p<0.05 vs. 0 g	7 (3 h) p<0.05 vs. 0 g 28 (1 d)	19 (3 h) 49 (1 d)	16 (3 h) 28 (1 d)	NR
Lactose free milk plus 1.5 g lactose	1.5 g	4.1 ± 4.9	NR	18 (3 h) 24 (1 d)	19 (3 h) 26 (1 d) p<0.05 vs. 0 g	23 (3 h) 47 (1 d)	13 (3 h) 13 (1 d)	NR
Lactose free milk plus 7 g lactose	7 g	6.2 ± 4.6	NR	21 (3 h) 33 (1 d)	26 (3 h) 38 (1 d)	35 (3 h) 51 (1 d)	13 (3 h) 23 (1 d)	NR
Digesters (n=15) Percentage of subjects who reported daily or almost daily symptoms before the study			NR	0	7	27	7	0
Lactose free milk	0 g	2 ± 1	NR	8 (3 h) 13 (1 d)	0 both time points	0 (3 h) 40 (1 d)	8 (3 h) 13 (1 d)	NR
Lactose free milk plus 0.5 g lactose	0.5 g	2.7 ± 1.2	NR	8 (3 h) 13 (1 d)	0 both time points	10 (3 h) 47 (1 d)	8 (3 h) 20 (1 d)	NR
Lactose free milk plus 1.5 g lactose	1.5 g	3.8 ± 1.3	NR	0 (3 h) 7 (1 d)	0 both time points	0 (3 h) 53 (1 d)	8 (3 h) 20 (1 d)	NR

Study (n) / Interventions	Lactose Content / Day	Overall Symptom Score	Number of Subjects Reporting Symptoms	Abdominal Pain/Cramps	Abdominal Bloating	Flatulence	Borborygmi (o <i>r other</i>)	Diarrhea
Lactose-free milk plus 7 g lactose	7 g	1.1 ± 2	NR	0 (3 h) 7 (1 d)	0 (3 h) 7 (1 d)	0 (3 h) 40 (1 d)	0 (3 h) 7 (1 d)	NR
Saurez, 1995 ¹¹³ Malabsorbers (n=21)				inal symptoms o es per day report			± SEM), based on	0=none to
Lactose hydrolyzed low fat milk	<0.5 g	NR	NR	0.3 ± 0.1	0.5 ± 0.1	0.9 ± 0.1 7.6 ± 1.2 f	NR	0.3 ± 0.1 f
Low-fat milk	12.1 g	NR	NR	0.4 ± 0.1	0.6 ± 0.1	1.1 ± 0.1 10.1 ± 1.5 <i>f</i>	NR	0.1 ± 0.0 f
Absorbers (n=9)								
Lactose hydrolyzed low fat milk	<0.5 g	NR	NR	0.4 ± 0.2	0.5 ± 0.2	1.2 ± 0.2 8.4 ± 1.9 <i>f</i>	NR	0.2 ± 0.1 f
Low fat milk	12.1 g	NR	NR	0.6 ± 0.2	0.6 ± 0.2	0.9 ± 0.2 11.8 ± 2.3 <i>f</i>	NR	0.3 ± 0.2 f

A3. Studies with doses of lactose >12 g and ≤12.5 g per dose/test

Lybeck Sørensen, 1983 ¹³⁴ (<i>n</i> =35)		accordingly: 0=n	Frequency of symptoms in percent following milk ingestion over 8 hours. Symptoms were ranked accordingly: 0=no symptoms; 1=slight; 2=moderate; 3=severe. The total symptom score was calculated as the sum of the score for each person.							
Low lactose milk, 250 ml	1.6 g	26 Median = 0.47	At least ≥1 moderate or severe symptom 6	18	29	18 cramps	6			
Low lactose milk, 500 ml	3.2 g	17 p<0.05 vs. SM 500 ml Median = 0.35	3 p<0.05 vs. SM 500 ml	14 p<0.05 vs. SM 500 ml	20 p <0.05 vs. SM 500 ml	3 <i>cramps</i> p<0.05 vs. SM 500 ml	9			
Skim milk (SM), 250 ml	11.3 g	46 Median = 0.67			49	12 cramps	15			
Skim milk, 500 ml	22.5 g	46 Median = 1.14	31	49	51	26 cramps	14			
Rask Pedersen, 1982 ¹²⁴ (n=11)		the following, 0=	ng symptoms. On a 24 hour o none; 1=mild/moderate; 2=so ols; severe= ≥4 liquid/soft st	evere. For diarr						
Low lactose milk	3.75 g	NR	NR 8 none 3 mild/mod 0 severe	NR	6 none 4 mild/mod 0 severe	Combined with flatulence	8 none 2 mild/mod 1 severe			
Milk	25 g	NR	NR 7 none 2 mild/mod 2 severe	NR	1 none 5 mild/mod 5 severe	Combined with flatulence	4 none 2 mild/mod 5 severe			

Study (n) / Interventions	Lactose Content / Day	Overall Symptom Score	Number of Subjects Reporting Symptoms	Abdominal Pain/Cramps	Abdominal Bloating	Flatulence	Borborygmi (o <i>r other</i>)	Diarrhea
Reasoner, 1981 ¹²⁵				ne occurrence and 6=moderate; 0.67·		ymptoms experier	nced after each te	est meal:
Milk intolerant group (n=9) Low lactose milk	~2.9 g	0-0.33=none to NR	NR	0.16	0.23	0.40	0.11	NR
	~2.9 g	INIK	NK	p<0.05 vs. SM	0.23	p <0.05 vs. SM	nausea	INIK
Skim milk (SM)	~28.5 g	NR	NR	0.35	0.26	0.57	0.04 nausea	NR
Skim milk plus glucose	~28.5 g	NR	NR	0.21	0.31	0.45	0.05 nausea	NR
Sweet acidophilus milk	~28.5 g	NR	NR	0.20	0.40	0.50	0.03 nausea	NR
Milk tolerant group (n=5)								
Low lactose milk	~2.9 g	NR	NR	No symptoms reported	0.06	0.32 p <0.04 vs. SM	No symptoms	NR
Skim milk (SM)	~28.5 g	NR	NR	_	0.12	0.51	reported	NR
Skim milk plus glucose	~28.5 g	NR	NR	_	0.06	0.25 p <0.01 vs. SM		NR
Sweet acidophilus milk	~28.5 g	NR	NR		none	0.31 p <0.03 vs. SM		NR
Jnger, 1981¹⁷⁸ Malabsorbers (n=24)		Subjects repor	rting symptom	s during 24 hours	after consum	ption		
Lactose-free chocolate dairy drink, 240 ml		NR	3 (12.5%)	NR	NR	NR	NR	NR
_actose free chocolate dairy drink, 480 ml		NR	2 (8)	NR	NR	NR	NR	NR
actose containing chocolate dairy drink, 240 ml	10.8 g	NR	8 (33)	NR	NR	NR	NR	NR
actose containing chocolate dairy drink, 480 ml Absorbers (n=75)	21.6 g	NR	10 (42)	NR	NR	NR	NR	NR
Lactose free chocolate dairy drink, 240 ml		NR	unclear	NR	NR	NR	NR	NR
actose free chocolate dairy drink, 480 ml		NR	unclear	NR	NR	NR	NR	NR
actose containing chocolate dairy drink, 240 ml	10.8 g	NR	unclear	NR	NR	NR	NR	NR
actose containing chocolate dairy drink, 480 ml	21.6 g	NR	unclear	NR	NR	NR	NR	NR

Study (n) / Interventions	Lactose Content / Day	Overall Symptom Score	Number of Subjects Reporting Symptoms	Abdominal Pain/Cramps	Abdominal Bloating	Flatulence	Borborygmi (o <i>r other</i>)	Diarrhea
Jones, 1976, Part II ¹³⁰		Symptoms sco	ores and subje	cts reporting sym	ptoms of bloati	ng, gas, diarrhe	a and cramps usi	ng scale: 0=no
(n=17)		symptoms, 1=	mild, 2=modera	ate, 3=severe, su	mmed			
Aqueous lactose 250 ml	25 g	46	13 (76.5%)	NR	NR	NR	NR	NR
Regular skim milk 500 ml	25 g	45	15 (88.2%)	NR	NR	NR	NR	NR
Regular whole milk 500 ml	25 g	39	12 (70.6%)	NR	NR	NR	NR	NR
60% reduced skim milk 500 ml	10 g	14	6 (35.3%)	NR	NR	NR	NR	NR
60% reduced lactose whole milk 500 ml	10 g	9	7 (41.2%)	NR	NR	NR	NR	NR
Placebo 250 ml (saccharin, lemon juice water)	0 g	9	6 (35.3%)	NR	NR	NR	NR	NR

II. Studies in which subjects were not noted to be symptomatic at baseline or symptoms were not required for study inclusion (based on biochemical measures only)

Study (n) / Interventions	Lactose Content/ Day	Overall Symptom Score	Number of Subjects Reporting Symptoms	Abdominal Pain/Cramps	Abdominal Bloating	Flatulence	Borborygmi (or other)	Diarrhea
Lin, Study 1, 1993 ¹³⁶		Symptom scores	, expressed a	s the mean of the	sum of scores	rating symptoms	s (gas, stomach	pain and/or
(n=20)		cramps and diar	rhea) from 0 (I	none) to 5 (severe)	for each hour	from baseline to	8 hr after the ch	allenge.
Low fat milk plus Lactodigest (2	20 g	4.75	NR	1.30	NR	2.95 p<0.05	NR	0.25 p <0.05
capsules)		p<0.05 vs. pbo				vs. pbo		vs. pbo
Low fat milk plus DairyEase (2	20 g	2.75	NR	0.35	NR	2.25 p<0.05	NR	0.15 p <0.05
capsules)	-	p<0.05 vs. pbo				vs. pbo		vs. pbo
Low fat milk plus Lactaid (2	20 g	2.60	NR	0.35	NR	2.10 p<0.05	NR	0.15 p <0.05
capsules)	Ū.	p<0.05 vs. pbo				vs. pbo		vs. pbo
Low fat milk plus Lactodigest (4	20 g	1.25	NR	0.20 p< 0.05 vs.	NR	1.0 p <0.05	NR	0.05 p <0.05
capsules)		p<0.05 vs. pbo,		pbo		vs. pbo		vs. pbo
. ,		Lactodigest		·				•
Low fat milk plus placebo (pbo)	20 g	10.45	NR	1.55	NR	7.85	NR	1.30
Brand, 1991 ¹¹⁵ (<i>n</i> =6)		Number of subje	cts who repor	ted specific symp	toms over 4 ho	urs after consun	nption	
95% lactose reduced milk	<0.25 g	NR	At least ≥1 symptom 0	0	NR	0	NR	0
80% lactose reduced milk (Cotee)	1 g	NR	1	1	NR	1	NR	0
80% lactose reduced milk (Balance)	1 g	NR	1	0	NR	1	NR	0

Study (n) / Interventions	Lactose Content/ Day	Overall Symptom Score	Number of Subjects Reporting Symptoms	Abdominal Pain/Cramps	Abdominal Bloating	Flatulence	Borborygmi (or other)	Diarrhea
50% lactose reduced milk	2.4 g	NR	1	1	NR	0	NR	1
Whole milk	4.8 g	NR	5	4	NR	3	NR	3
Cavalli-Sforza, 1987¹²² <i>Malabsorbers (n=40)</i>		pain) during the severe=3 in inte	e 24 hours after ensity. A total fo		nilk test. Sympto	oms were rated om 0 to 12.	ılence, bloating, c none=0, mild=1, r	noderate=2, c
Low lactose skim milk (all quantities) Number of tests: 159	0.8-6.5	p<0.05 vs. SM for absence of symp	; >4: 6.3% ymptoms: 35.2% or presence/ otoms; p<0.05	NR	NR	NR	NR	NR
Skim milk (SM) (all quantities) Number of tests: 156	6.1-49	0: 51.3%; 1: 15.4 3: 9%; 4: 1.9%; :	. SM for intensity of symptoms 51.3%; 1: 15.4%; 2: 16%; 9%; 4: 1.9%; >4: 6.4% verall % with symptoms: 48.7%		NR	NR	NR	NR
Low lactose whole milk (all quantities) Number of tests: 160	0.6-5	0: 62.5%; 1: 16.9%; 2: 11.2%; 3: 3.8%; 4: 3.8%; >4: 1.8% Overall % with symptoms: 37.5% p ns vs. whole milk		NR	NR	NR	NR	NR
Whole milk (all quantities) Number of tests: 151	6.4-51	0: 51%; 1: 17.2%; 2: 20.5%; 3: 4.0%; 4: 4.6%; >4: 2.7% Overall % with symptoms: 49%		NR	NR	NR	NR	NR
Absorbers (n=31))								
Low- lactose skim milk (all quantities) Number of tests: 118	0.8-6.5	0: 71.2%; 1: 5.19 3: 8.5%; 4: 3.4% Overall % with s p ns vs. SM		NR	NR	NR	NR	NR
Skim milk (SM) (all quantities) Number of tests: 122	6.1-49	0: 75.4%; 1: 10.7 3: 3.3%; 4: 1.6% Overall % with s		NR	NR	NR	NR	NR
Low lactose whole milk (all quantities) Number of tests: 118	0.6-5	0: 78%; 1: 4.1%; 3: 0.9%; 4: 1.7%): 78%; 1: 4.1%; 2: 12.6%; 3: 0.9%; 4: 1.7%; >4: 2.7% Dverall % with symptoms: 22%		NR	NR	NR	NR
Whole milk (all quantities) Number of tests: 118	6.4-51	0: 77.2%; 1: 5.9 3: 2.6%; 4: 1.7% Overall % with s	%; 2: 6.8%; ; >4: 5.9% ymptoms: 22.8%		NR	NR	NR	NR
Malabsorbers (n=40)				ymptoms based				
Low lactose skim milk 125 ml	0.81 g	NR	8/40 (20%)	NR	NR	NR	NR	NR
Low lactose skim milk 250 ml	1.6 g	NR	11/40 (27.5%)	NR	NR	NR	NR	NR

Study (n) / Interventions	Lactose Content/ Day	Overall Symptom Score	Number of Subjects Reporting Symptoms	Abdominal Pain/Cramps	Abdominal Bloating	Flatulence	Borborygmi (or other)	Diarrhea
Low lactose skim milk 500 ml	3.25 g	NR	18/40 (45%)	NR	NR	NR	NR	NR
Low lactose skim milk 1000 ml	6.5 g	NR	18/36 (50%) p <0.025 across groups	NR	NR	NR	NR	NR
Skim milk 125 ml	6.4 g	NR	13/40 (32.5%)	NR	NR	NR	NR	NR
Skim milk 250 ml	12.75 g	NR	18/40 (45%)	NR	NR	NR	NR	NR
Skim milk 500 ml	25.5 g	NR	19/39 (48.7%)	NR	NR	NR	NR	NR
Skim milk 1000 ml	51 g	NR	23/34 (67.6%) p <0.05 across groups	NR	NR	NR	NR	NR
Low lactose whole milk 125 ml	0.63 g	NR	8/40 (20%)	NR	NR	NR	NR	NR
Low lactose whole milk 250 ml	1.25 g	NR	12/40 (30%)	NR	NR	NR	NR	NR
Low lactose whole milk 500 ml	2.5 g	NR	17/40 (42.5%)	NR	NR	NR	NR	NR
Low lactose whole milk 1,000 ml	5 g	NR	21/37 (56.8%) p <0.01 across groups	NR	NR	NR	NR	NR
Whole milk 125 ml	6.1 g	NR	12/38 (31.6%)	NR	NR	NR	NR	NR
Whole milk 250 ml	12.3 g	NR	17/38 (44.7%)	NR	NR	NR	NR	NR
Whole milk 500 ml	24.5 g	NR	21/37 (56.8%)	NR	NR	NR	NR	NR
Whole milk 1,000 ml	49 g	NR	23/36 (63.9%) p <0.05 across groups	NR	NR	NR	NR	NR
Absorbers (n=31)								
Low lactose skim milk 125 ml	0.81 g	NR	7/31 (22.6%)	NR	NR	NR	NR	NR

Study (n) / Interventions	Lactose Content/ Day	Overall Symptom Score	Number of Subjects Reporting Symptoms	Abdominal Pain/Cramps	Abdominal Bloating	Flatulence	Borborygmi (or other)	Diarrhea
Low lactose skim milk 250 ml	1.6 g	NR	8/31 (25.8%)	NR	NR	NR	NR	NR
Low lactose skim milk 500 ml	3.25 g	NR	8/28 (27.6%)	NR	NR	NR	NR	NR
Low lactose skim milk 1000 ml	6.5 g	NR	9/25 (36%) ns (not significant) across groups	NR	NR	NR	NR	NR
Skim milk 125 ml	6.4 g	NR	4/31 (12.9%)	NR	NR	NR	NR	NR
Skim milk 250 ml	12.75 g	NR	5/31 (16.1%)	NR	NR	NR	NR	NR
Skim milk 500 ml	25.5 g	NR	9/31 (29%)	NR	NR	NR	NR	NR
Skim milk 1,000 ml	51 g	NR	10/27 (37%) ns across groups	NR	NR	NR	NR	NR
Low lactose whole milk 125 ml	0.63 g	NR	3/31 (9.7%)	NR	NR	NR	NR	NR
Low lactose whole milk 250 ml	1.25 g	NR	4/30 (13.3%)	NR	NR	NR	NR	NR
Low lactose whole milk 500 ml	2.5 g	NR	9/29 (31%)	NR	NR	NR	NR	NR
Low lactose whole milk 1,000 ml	5 g	NR	8/26 (30.8%) ns across groups	NR	NR	NR	NR	NR
Whole milk 125 ml	6.1 g	NR	2/31 (6.5%)	NR	NR	NR	NR	NR
Whole milk 250 ml	12.3 g	NR	7/31 (22.6%)	NR	NR	NR	NR	NR
Whole milk 500 ml	24.5 g	NR	8/29 (27.6%)	NR	NR	NR	NR	NR
Whole milk 1,000 ml	49 g	NR	9/25 (36%) ns across groups	NR	NR	NR	NR	NR

Study (n) / Interventions	Lactose Content/ Day	Overall Symptom Score	Number of Subjects Reporting Symptoms	Abdominal Pain/Cramps	Abdominal Bloating	Flatulence	Borborygmi (<i>or other</i>)	Diarrhea
Rosado, 1984¹³³ Malabsorbers (n=25)		abdominal cra was always ma	ing symptoms. mps, gas/flatule rked a 3. Total p	nce, vomiting, an	d/or diarrhea), ()=absent to 3=se	r absence of 4 syr evere, except for nent periods. A so	diarrhea which
		minor symptom	ns, ≥4 = major.					
Lactose prehydrolyzed milk	18 g	NR	24 none 1 minor 0 major	NR	NR	NR	NR	NR
Milk plus Lactaid	18 g	NR	21 none 4 minor 0 major	NR	NR	NR	NR	NR
Milk	18 g	NR	13 none 5 minor 7 major	NR	NR	NR	NR	NR
Absorbers (n=25)								
Lactose prehydrolyzed milk	18 g	NR	24 none 0 minor 1 major	NR	NR	NR	NR	NR
Milk plus Lactaid	18 g	NR	22 none 2 minor 1 major	NR	NR	NR	NR	NR
Milk	18 g	NR	22 none 2 minor 1 major	NR	NR	NR	NR	NR
Haverberg, 1980 ¹²⁶		Number of sub		I symptoms duri	ing 24 hours afte	er consumption	Occurrence of d	iarrhea.
Malabsorbers (n=67)							ve response of int	
Lactose free chocolate dairy drink, 240 ml		NR	12 (18%)	NR	NR	NR	NR	NR
Lactose free chocolate dairy drink, 480 ml		NR	15 (22)	NR	NR	NR	NR	NR
Lactose containing chocolate dairy drink, 240 ml	10.8 g	NR	19 (28)	NR	NR	NR	NR	NR
Lactose containing chocolate dairy drink, 480 ml	21.6 g	NR	26 (39)	NR	NR	NR	NR	NR
Absorbers (n=43)								
Lactose-free chocolate dairy drink, 240 ml		NR	7 (16)	NR	NR	NR	NR	NR
Lactose-free chocolate dairy drink, 480 ml		NR	14 (32)	NR	NR	NR	NR	NR
Lactose containing chocolate dairy drink, 240 ml	10.8 g	NR	7 (16)	NR	NR	NR	NR	NR

Study (n) / Interventions	Lactose Content/ Day	Overall Symptom Score	Number of Subjects Reporting Symptoms	Abdominal Pain/Cramps	Abdominal Bloating	Flatulence	Borborygmi (or other)	Diarrhea
Lactose-containing chocolate dairy drink, 480 ml	21.6 g	NR	8 (19)	NR	NR	NR	NR	NR
Kwon, 1980 ¹²⁷ Malabsorbers (n=45 adolescents		-	jects reporting C	I symptoms duri	-	er consumption		
Lactose free chocolate dairy drink, 240 ml		NR	12 (27%)	NR	NR	NR	NR	NR
Lactose free chocolate dairy drink, 480 ml		NR	7 (16)	NR	NR	NR	NR	NR
Lactose containing chocolate dairy drink, 240 ml	10.8 g	NR	4 (9)	NR	NR	NR	NR	NR
Lactose containing chocolate dairy drink, 480 ml	21.6 g	NR	12 (27)	NR	NR	NR	NR	NR
Absorbers (n=42 adolescents)								
Lactose free chocolate dairy drink, 240 ml		NR	7 (17)	NR	NR	NR	NR	NR
Lactose free chocolate dairy drink, 480 ml		NR	7 (17)	NR	NR	NR	NR	NR
Lactose-containing chocolate dairy drink, 240 ml	10.8 g	NR	8 (19)	NR	NR	NR	NR	NR
Lactose containing chocolate dairy drink, 480 ml	21.6 g	NR	7 (17)	NR	NR	NR	NR	NR
Rorick, 1979 ¹¹⁶ Malabsorbers (n=23)	5	symptoms is ba	ased on only the	ntolerance to test subjects who re ould be intoleran	ported sympton	ns, 7 in the mala		
Intolerant to only lactose free chocolate dairy drink		NR	2	1 mild <i>cramps</i>	4, 3 mild 1 moderate,	6, 3 mild 3 moderate	NA	0
Intolerant to only lactose containing chocolate dairy drink	10.8 g	NR	0	1 mild <i>cramps</i>	2, both mild	5, 3 mild 2 moderate	NA	0
Intolerant to both test drinks	0 to 10.8 g	NR	5	Not applicable (NA)	NA	NA	NA	NA
Tolerant to both test drinks	0 to 10.8 g	NR	16	NA	NA	NA	NA	NA
Absorbers (n=64)								
Intolerant to only lactose free chocolate dairy drink		NR	6	1 mild <i>cramps</i>	5, 4 mild 1 severe	8, 5 mild 1 moderate 2 severe	NA	1 modera
Intolerant to only lactose containing chocolate dairy drink	10.8 g	NR	7	1 mild cramps	6, 5 mild 1 moderate	10, 7 mild 2 moderate 1 severe	NA	3 mild
Intolerant to both test drinks	0 to 10.8 g	NR	5	NA	NA	NA	NA	NA

Study (n) / Interventions	Lactose Content/ Day	Overall Symptom Score	Number of Subjects Reporting Symptoms	Abdominal Pain/Cramps	Abdominal Bloating	Flatulence	Borborygmi (or other)	Diarrhea
Tolerant to both test drinks	0 to 10.8 g	NR	46	NA	NA	NA	NA	NA
Lisker, 1978 ¹²⁹ Lactase-deficient subjects (n=97)		marked. Sympt	oms were score	d as severe if dia	rrhea was prese	ent or if a cumul	f mild; 2+ if mode ative rating of oth - was considered	ner symptor
Lactose free milk	0 g	NR	1 mild 96 absent	NR	NR	NR	NR	NR
Regular milk	12.5 g	NR	16 severe 20 mild 61 absent	NR	NR	NR	NR	NR
Regular milk plus additional 25 g lactose	37.5 g	NR	69 severe 12 mild 16 absent	NR	NR	NR	NR	NR
Lactase -sufficient subjects (n=53)							
Lactose free milk	0 g	NR	53 absent	NR	NR	NR	NR	NR
Regular milk	12.5 g	NR	1 severe 1 mild 51 absent	NR	NR	NR	NR	NR
Regular milk plus additional 25 g lactose	37.5 g	NR	2 severe 2 mild 49 absent	NR	NR	NR	NR	NR
Paige, 1975¹³⁵ Lactose malabsorbers (n=22)		mentioned wer		jects were not sp			Symptoms volun ed any symptoms	
90% hydrolyzed milk	1.2 g	NR	3	NR	NR	NR	NR	NR
50% hydrolyzed milk	6 g	NR	0 (<i>n</i> =18)	NR	NR	NR	NR	NR
Whole milk	12 g	NR	3	NR	NR	NR	NR	NR
Lactose absorbers (n=10)								
90% hydrolyzed milk	1.2 g	NR	0	NR	NR	NR	NR	NR
50% hydrolyzed milk	6 g	NR	0	NR	NR	NR	NR	NR
Whole milk	12 g	NR	0	NR	NR	NR	NR	NR
(n=16)	Subjects ı 3=severe,		•	-		-	mptoms, 1=mild, 2	2=moderate
Regular skim milk 591.5 ml	30 g	35	15 (93.8%)	NR	NR	NR	NR	NR
50% lactose reduced skim milk 591.5 ml	15 g	17	12 (75%)	NR	NR	NR	NR	NR
75% lactose reduced skim milk 591.5 ml	7.5 g	13	5 (31.3%)	NR	NR	NR	NR	NR

B. Prebiotics or probiotics

I. Studies that reported subjects with symptoms at baseline in addition to lactose intolerance by testing

Study (n) / Interventions	Lactose Content/ Day	Overall Symptom Score	Number of Subjects Reporting Symptoms	Abdominal Pain/Cramps	Abdominal Bloating	Flatulence	Borborygmi (or other)	Diarrhea
Newcomer, 1983 ¹⁴⁴ (n=18)	Mean sym from grap		er 10wk for diar	rrhea + pain + ga	s + borborygmi	, averaged and o	compared to cont	rol. (extracted
1. 720 ml 2% milk	NR	40	NR	NR	NR	NR	NR	NR
2. 720 ml 2% unfermented acidophilus milk with LA at cell concentration 10 ⁶ cfu/ml	NR	40	NR	NR	NR	NR	NR	NR

II. Studies in which subjects were not noted to be symptomatic at baseline or symptoms were not required for study inclusion (based on biochemical measures only)

Study (n) / Interventions	Lactose Content/ Day	Overall Symptom Score	Number of Subjects Reporting Symptoms	Abdominal Pain/Cramps	Abdominal Bloating	Flatulence	Borborygmi (or other)	Diarrhea
Lin, 1998 ¹¹⁷	Mean sym	ptom score ov	er 8 hours, 0-5	from none to sev	vere for abdomir	nal pain, gas and	diarrhea averag	jed and
(n=20)	compared	to control.						
1. 400 ml milk with LA at cell concentration 10 ⁸ cfu/ml	20 g	9.8	NR	NR	NR	NR	NR	NR
2. 400 ml milk with LA at cell concentration 10 ⁹ cfu/ml	20 g	6.5 (p<.05)	NR	NR	NR	NR	NR	NR
3. 400 ml of milk with LB at 10 ⁸ cfu/ml	20 g	3.9 (p<.05)	NR	NR	NR	NR	NR	NR
4. 400 ml of milk with L.B at 10 ⁹ cfu/ml	20 g	2.8 (p<.05)	NR	NR	NR	NR	NR	NR
2% milk	20 g	12.5	NR	NR	NR	NR	NR	NR
Mustapha, 1997 ¹³⁹ (n=11)) on a 0-5 (none t ed 24 hours after		for each hour fr	om hour 1 to hou	ır 8 following
Control	15 g	NR	NR	NR	7.44 ± 1.8	9.93 ± 1.73	7.81 ± 2.06	2.69 ± 0.76
ATC 4356 milk (highest B-gal activity)	15 g	NR	NR	NR	5.31 ± 1.18	7.80 ± 1.18	6.71 ± 1.55	1.62 ± 0.63
B Milk	15 g	NR	NR	NR	5.16 ± 1.2	8.68 ± 1.41	6.48 ± 1.22	0.46 ± 0.27 (p<0.05 vs. control)
N1 Milk (lowest B-gal activity)	15 g	NR	NR	NR	5.15 ± 1.39	6.87 ± 1.65 (p<0.05 vs. control)	6.98 ± 2.10	1.08 ± 0.71 (p<0.05 vs. control)
E Milk	15 g	NR	NR	NR	4.57 ± 1.64 (p<0.05 vs. control)	8.40 ± 1.75	5.99 ±1.33	1.31 ± 0.6

Study (n) / Interventions	Lactose Content/ Day	Overall Symptom Score	Number of Subjects Reporting Symptoms	Abdominal Pain/Cramps	Abdominal Bloating	Flatulence	Borborygmi (or other)	Diarrhea
Jiang, 1996 ¹⁴⁰	Mean rank	ed scale of sy	nptoms (± SEM) for abdominal	pain, flatulence,	borborygmi, dia	arrhea and meteo	oism: 0=none,
(n=15)	1=slight, 2	emild, 3=mode	rate, 4=modera	itely severe, 5= s	evere summed	for hours 1-8. fla	atus frequency: r	nean number
	of gas pas	sages over 8 h	ours					
1. 400 ml 2% milk with B.longum B6 from m-MRS broth containing lactose	NR	NR	NR	5.6 ± 1.8	6.0 ± 1.8	7.0 ± 1.7	8.8 ± 2.2	1.8 ± 0.6
2.400 ml 2% milk with B.longum B6 from Sanofi biomed as a concentrated frozen culture	NR	NR	NR	3.8 ±1.5	7.3 ± 2.0	13.2 ± 2.1	8.3 ± 1.7	2.7 ± 1.0
3. 400 ml of bifidus milk with B.longum ATC/C 15708 from m- MRS broth containing lactose	NR	NR	NR	4.4 ± 2.0	6.1 ± 2.6	11.8 ± 2.0	9.6 ± 1.9	2.2 ± 0.6
One meal 400 ml of 2% milk	NR	NR	NR	7 ± 1.8	6.1 ± 2.2	9.2 ± 1.9	9.7 ± 2.0	1.7 ± 0.5
Vesa, 1996 ¹⁴¹							core: 0=none, 1=	
(n=15, results on 14 reported)							ost intervention	
Control: Lactulose 10gm in 250 ml water	18 g	3±0.95	NR	0.42 ±0.19	1.33 ± 0.41	1±0.37	NR	0.25 ± 0.25
1. Ofilus (Yoplait, France; has <i>L. acidophilus and bifidobacterium</i>) 320 ml	18 g	1.58±0.76	NR	0.25±0.25	0.58 ± 0.26	0.5±0.36	NR	0.25 ± 0.18
2. Bulgofilus (ofilus bacteria + L. bulgaricus) 400 ml	18 g	1.17 ± 0.59 (p<0.05)	NR	0	0.42 ± 0.29 (p<0.05)	0.5±0.34	NR	0.25 ± 0.13
3. Yoplait yogurt 500 ml	18 g	2.17±0.95	NR	0.25±0.18	0.92 ± 0.48	0.5±0.36	NR	0.33 ± 0.19
Lerebours, 1989 ¹⁴²	Subjects r	eporting symp	toms. No subje	cts reported dia	rrhea, pain or fla	atulence		
(n=16, only 2 with symptoms of LI)	-			·				
125 g 3x/day of yogurt	18 g	NR	0/8	0	NR	0	NR	0
125 g 3x/day of fermented then pasteurized milk	18 g	NR	0/8	0	NR	0	NR	0
Martini, 1987 ¹⁴³	Subjects r	eporting gastro	ointestinal distr	ess symptoms a	fter consuming	milk and variou	is yogurts.	
(n=16)	-						-	
Unflavored yogurt 455 g	20 g	NR	0/8	0/8	NR	NR	NR	NR
Strawberry flavored yogurt 465 g	20 g	NR	0/9	0/9	NR	NR	NR	NR
Ice milk 410 g	20 g	NR	0/9	0/9	NR	NR	NR	NR
Ice cream 400 g	20 g	NR	0/9	0/9	NR	NR	NR	NR
Unflavored yogurt FY-1 410 g	20 g	NR	0/8	0/8	NR	NR	NR	NR
Unflavored yogurt FY-2 410 g	20 g	NR	0/8	0/8	NR	NR	NR	NR
Unflavored yogurt FY-3 410 g	20 g	NR	0/8	0/8	NR	NR	NR	NR
Whole milk 415 g	20 g	NR	3/8 (38%)	3/8 (38%)	NR	NR	NR	NR

Study (n) / Interventions	Lactose Content/ Day	Overall Symptom Score	Number of Subjects Reporting Symptoms	Abdominal Pain/Cramps	Abdominal Bloating	Flatulence	Borborygmi (or other)	Diarrhea
Savaiano, 1984 ¹⁴⁵	Subjects r	eported sympt	oms after cons	umption of 2 type	es of yogurt (re	gular and paster	urized) and 3 type	s of milk
(n=9)	(regular, s	weet acidophi	us and butterm	ilk). Scale not re	ported.			
Yogurt 500 gm	20 g	NR	NR	0	NR	0	NR	0
410 g milk	20 g	NR	NR	1	NR	3	NR	1
420 g sweet acidophilus milk	20 g	NR	NR	0	NR	4	NR	3
465 g cultured milk (buttermilk)	20 g	NR	NR	4	NR	8	NR	2
500 g pasteurized yogurt	20 g	NR	NR	0	NR	0	NR	0

C. Other therapies

Study (n) / Interventions	Lactose Content/ Day	Overall Symptom Score	Number of Subjects Reporting Symptoms	Abdominal Pain/Cramps	Abdominal Bloating	Flatulence	Borborygmi (or other)	Diarrhea
Cappello 2005 ¹⁴⁷	Symptom	s score referre	ed to the 5 days	preceding each	evaluation and s	cored as: 0=ab	sent; 1=mild (aw	areness of a
	symptom	but easily tole	rated); 2=moder	ate; 3=severe; a	nd 4=very severe	e at baseline (b)), 10 and 40 days	(d).
Rifaximin x 10 days (n=14)	NA	NR	NR	2.0 ± 1.1 b	2.5 ± 1 b	NR	2.4 ± 1.1 b	1.3 ± 1.7 b
				0.6 ± 0.7 10d	1.6 ± 0.9 10d		1.4 ± 0.9 10d	0.4 10d
				1 ± 1.2 40d	1.6 ± 0.9 40d		1.5 ± 1.2 40d	0.2 ± 0.6 40d
				p <0.05 vs. b	*p <0.05 vs. b		p <0.05 vs. b	p <0.05 vs. b
				at 10 and 40d	at 10 and 40d		at 10 and 40d	at 40d
Placebo x 10 days (n=5)	NA	NR	NR	1.0 ± 1.4 b	2.8 ± 1.0 b	NR	1.6 ± 1.3 b	1.3 ± 1.7 b
				1.0 ± 1.4 10d	2.7 ± 0.5 10d		1.5 ± 1.0 10d	1.4 ± 0.9 10d
				0.7 ± 0.9 40d	2.7 ± 1.2 40d		1.7 ± 1.7 40d	1.0 ± 0.9 40d
Lactose-free diet x 40 days	0 g	NR	NR		2.5 ± 1.1 b	NR	1.8 ± 1.6 b	2.2 b
(n=13)	-			1.3 ± 1.0 b	1.9 ± 1.3		1.2 ± 1.4	1.0 ± 0.9
				0.7 ± 1.0 10d	10d		10 d	10d
				0.5 ± 0.7 40d	1.8 ± 1.2		1.5 ± 1.1	0.7 ± 1.1
				p <0.05 vs. b	40d		40d*	40d
				at 10 and 40d	p <0.05 vs. b		p <0.05 vs. b	p <0.05 vs. b
					at 10 and 40d		at 10 and 40d	at 10 and 40d

D. Colonic adaptation studies

Study (n) / Interventions	Lactose Content/ Day	Overall Symptom Score	Number of Subjects Reporting Symptoms	Abdominal Pain/Cramp s	Abdominal Bloating	Flatulence	Borborygmi (or other)	Diarrhea
Hertzler, 1996 ¹¹⁸		Symptoms ratir	ng after lactose	(L) or dextrose	feeding periods	s (mean ± SEM)	. The maximum p	ossible
(n=20)		score for any in	dividual sympt	om would be 40) (a "5" rating ea	ach hour for 8 h	ours).	
Dextrose: 0.6 g ∙ kg body wt ⁻¹ ∙ (increased by 0.2-g/kg every othe		NR	NR	2.3 ± 0.9	NR	8.1 ± 1.6	Flatulence frequency	1.4 ± 0.6
maximum of $1.0 \text{ g} \cdot \text{kg}^{-1} \cdot \text{d}^{-1}$.						p=0.25 vs. L	<i>(n=6)</i> 23 ± 2.8 p=0.028 vs. L	
_actose: 0.6 g • kg body wt ⁻¹ • d ncreased by 0.2-g/kg every othe maximum of 1.0 g • kg ⁻¹ • d ⁻¹ .		NR	NR	2.6 ± 0.9	NR	4.5 ± 1.0	11 ± 2.6	1.6 ± 0.6
Briet , 1997 ¹⁴⁶ /n=46)		distension, and	graded each s	ymptom₅as abs	ent = 0, mild = $\frac{1}{2}$	1, moderate = 2,	nus, flatulence, a , or severe = 3. Tl ch symptom (ran	he total
Sucrose 17 g plus 50 g aspartan aste) twice daily (34 g sucrose t days (days 2 to 14).		24.2 ± 12.8	NR	NR	NR	NR	NR	NR
Lactose 17 g plus 50 g aspartam aste) twice daily (34 g lactose to days (days 2 to 14).		20.2 ± 13.9 p=ns between groups	NR	NR	NR	NR	NR	NR

E. Incremental lactose load studies or studies examining different levels of lactose

Study (n) / Interventions	Lactose Content/ Day	Overall Symptom Score	Number of Subjects Reporting Symptoms	Abdominal Pain/Cramps	Abdominal Bloating	Flatulence	Borborygmi (or other)	Diarrhea
Hertzler, 1996 ¹¹⁹		Symptoms rati	ng (mean ± SEM	I) after lactose (I)	L) or dextrose f	eeding periods	. The maximum p	oossible
(n=13)		score for any i	ndividual sympt	tom would be 40	(a "5" rating ea	ich hour for 8 h	nours).	
Lactose (dissolved in 240 ml water)	0 g	NR	NR	1.7 ± 0.8	NR	3.4 ± 1.0	Flatulence frequency 4.0 ± 1.3	1.1 ± 0.9
Lactose	2 g	NR	NR	1.7 ± 0.9	NR	3.8 ± 1.4	4.3 ± 1.8	1.0 ± 0.8
Lactose	6 g	NR	NR	1.2 ± 0.5	NR	1.9 ± 0.9	5.1 ± 0.6	0.2 ± 0.2
Lactose	12 g	NR	NR	3.4 ± 0.8	NR	3.5 ± 1.3	4.6 ± 1.1	1.2 ± 0.9
Lactose	20 g	NR	NR	5.3 ± 1.8	NR	6.6 ± 1.8	9.0 ± 2.6	1.8 ± 1.2
			•	M) after lactose (nost symptoms).		eeding periods	s. Treatments we	re ranked 1
Lactose (dissolved in 240 ml water)	0 g	NR	NR	2.4 ± 0.3	NR	2.7 ± 0.3	Flatulence frequency 2.7 ± 0.6	2.9 ± 0.2

Study (n) / Interventions	Lactose Content/ Day	Overall Symptom Score	Number of Subjects Reporting Symptoms	Abdominal Pain/Cramps	Abdominal Bloating	Flatulence	Borborygmi (or other)	Diarrhea
Lactose	2 g	NR	NR	2.5 ± 0.2	NR	3.0 ± 0.3	2.5 ± 0.4	2.9 ± 0.2
Lactose	6 g	NR	NR	2.4 ± 0.2	NR	1.9 ± 0.2	2.4 ± 0.3	2.7 ± 0.2
				p≤0.05 for 0-		p≤0.05 vs. 2,		
				6 g vs. 12 and 20 g		12, 20 g		
Lactose	12 g	NR	NR	3.8 ± 0.3	NR	3.2 ± 0.4	3.2 ± 0.4	2.5 ± 0.2
Lactose	20 g	NR	NR	3.9 ± 0.3	NR	4.2 ± 0.3	4.3 ± 0.3	3.5 ± 0.3
	C C					p≤0.05 vs. all	p≤0.05 vs. all	
						other	other	
						treatments	treatments	
Newcomer, 1978 ¹²⁰	Number of s	ubjects reporting	ng symptoms. A	subject was co	nsidered to hav	ve a positive sy	mptomatic respo	onse if he/s
(n=59)	had ≥1 loose	e stools or had a	a grade 2+ or hi	gher in at least o	ne of the follo	wing symptoms	: abdominal cran	nps/pain,
	bloating or g	gas, borborygm	i, flatulence. 1+	=slight; 2+=mild;	3+=moderate;	4+=severe.		
Breakfast 1	0 g	NR	56 ≤+1	NR	NR	NR	NR	0
			3 ≥+2					
			(1 +3)					
Breakfast 2	3 g	NR	57 ≤+1	NR	NR	NR	NR	1
	-		2 ≥+2					
			(1 +4)					
Breakfast 3	6 g	NR	53 ≤+1	NR	NR	NR	NR	2
			6 ≥+2					
			(1 +4)					
Breakfast 4	9 g	NR	52 ≤+1	NR	NR	NR	NR	2
			7 ≥+2					
			(1 +3,					
			1 +4)					
Breakfast 5	12 g	NR	56 ≤+1	NR	NR	NR	NR	1
			3 ≥+2					
			(1 +4)					
Breakfast 6	18 g	NR	56 ≤+1	NR	NR	NR	NR	1
			3 ≥+2					
			(1 +3,					
			1 +4)					
Stephenson, 1974 ¹³¹				gas, bloating and	l cramps accor	rding to scale: 1	=mild, 2=modera	ate, 3= sev
(n=16 LI subjects that got	summed for	the 4 symptom	S					
symptoms with 50 g lactose in water test dose)								
Lactose in water	15 g	NR	7%	NR	NR	NR	NR	NR
Lactose in water	30 g	NR	58%	NR	NR	NR	NR	NR
Lactose in water	50 g	NR	14%	NR	NR	NR	NR	NR

Study (n) / Interventions	Lactose Content/ Day	Overall Symptom Score	Number of Subjects Reporting Symptoms	Abdominal Pain/Cramps	Abdominal Bloating	Flatulence	Borborygmi (or other)	Diarrhea
Lactose in milk	30 g	NR	66%	NR	NR	NR	NR	NR
Lactose in milk	50 g	NR	7%	NR	NR	NR	NR	NR
Lactose in water	100 g	NR	14%	NR	NR	NR	NR	NR
Lactose in water	150 g	NR	7%	NR	NR	NR	NR	NR
Lactose in water	200 g	NR	0	NR	NR	NR	NR	NR
Lactose in milk	100 g	NR	7%	NR	NR	NR	NR	NR
Lactose in milk	150 g	NR	0	NR	NR	NR	NR	NR
Lactose in milk	200 g	NR	0	NR	NR	NR	NR	NR
Stephenson, 1974 ¹³¹	Subjects rep	porting symptor	ns of diarrhea, g	gas, bloating and	d cramps accor	ding to scale: 1	=mild, 2=modera	ate, 3= severe

Subjects reporting symptoms of diarrhea, gas, bloating and cramps according to scale: 1=mild, 2=moderate, 3= severe summed for the 4 symptoms

(n=19 lactose tolerant subjects that did not get symptoms with

50	g	lactose	in	water test dose)
		•		

Lactose in water	15 g	NR	0	NR	NR	NR	NR	NR
Lactose in water	30 g	NR	5%	NR	NR	NR	NR	NR
Lactose in water	50 g	NR	16%	NR	NR	NR	NR	NR
Lactose in milk	15 g	NR	0	NR	NR	NR	NR	NR
Lactose in milk	30 g	NR	13%	NR	NR	NR	NR	NR
Lactose in milk	50 g	NR	6%	NR	NR	NR	NR	NR
Lactose in water	100 g	NR	21%	NR	NR	NR	NR	NR
Lactose in water	150 g	NR	32%	NR	NR	NR	NR	NR
Lactose in water	200 g	NR	26%	NR	NR	NR	NR	NR
Lactose in milk	100 g	NR	31%	NR	NR	NR	NR	NR
Lactose in milk	150 g	NR	31%	NR	NR	NR	NR	NR
Lactose in milk	200 g	NR	19%	NR	NR	NR	NR	NR

F. Studies with IBS subjects

Study (n) / Interventions	Lactose Content/ Day	Overall Symptom Score	Number of Subjects Reporting Symptoms	Abdominal Pain/Cramps	Abdominal Bloating	Flatulence	Borborygmi (or other)	Diarrhea
Parker, 2001 ¹⁷⁵ (n=33 IBS subjects, only 23 c weeks of low lactose diet. 7 o improving on the diet were do placebo-controlled challenges	of 9 of subjects ouble-blind,	defecate, cons symptom, exce	istency of feces ept urgency, was	, flatulence, hea	dache, abdomi to 4, with 0 bei	nal distension and ng no symptom	oowel movements and general well- is and 4 being mo	being. Each
Lactose challenges	0 to 15 g						owed worsening s vorsening sympton	

Study (n) / Interventions	Lactose Content/ Day	Overall Symptom Score	Number of Subjects Reporting Symptoms	Abdominal Pain/Cramps	Abdominal Bloating	Flatulence	Borborygmi (or other)	Diarrhea
Böhmer, 1996 ¹⁷⁶				score of 18. Subj				
(n=70 IBS subjects total)		diarrhea, mucu maximum.	s, incomplete e	evacuation) from	0=no complain	ts, 1=mild; 2=n	noderate; and 3 a	is severe. A
Lactose malabsorbers based on I	hydrogen brea	th test (n=17)						
Baseline score	19.1	13.6						
3 weeks after lactose restricted diet	<9 g	7.3 (p<0.001 vs. baseline						
6 weeks after lactose restricted diet	<9 g	4.2 (p<0.001 vs. baseline						
Lactose absorbers based on hydr	rogen breath t	est (n=53)						
Baseline score	19.1	13.1						
3 weeks after lactose restricted diet	<9 g	11.6						
6 weeks after lactose restricted diet	<9 g	11.8						
Lisker, 1989 ¹⁷⁷ (n=12, 8 were lactose nonpersiste hydrogen breath test)	ent based on	abdominal dist	ension, and flat			•		
Placebo or hydrolyzed milk				ndependent of lact				
Newcomer, 1983¹⁴⁴ (n=89 total)		Scored as follo	wing: 0=no tro	al pain/cramps, ga uble; 1=slight tro was yes/no, # sto	uble; 2=mild; 3			
Lactase deficient group (n=18)		· · ·						
Unaltered milk	NR, mean 1½ glasses/d			nce in symptoms d y with both acidolp				
Acidolphilus milk	NR, mean 1½ glasses/d							
IBS group (n=61)	<u> </u>							
Unaltered milk	NR, mean 1½ glasses/d	Symptoms were	not helped by th	ne ingestion of aci	dophilus milk.			
Acidolphilus milk	NR, mean 1½ glasses/d	_						

Chapter 4. Discussion

Summary and Discussion

Our evidence synthesis has the following major conclusions: (1) Reliable estimates of U.S. prevalence rates for LI are not currently available, though there is some evidence that the magnitude of LI will be very low in young children and remain low into adult ages for most populations of Northern European descent. For African American, Hispanic, Asian, and American Indian populations the rates of LI will likely be higher in late childhood and adulthood. (2) Evidence regarding the effect of dairy exclusion diets on long-term GI and bone health outcomes is relatively sparse in quantity and low in quality. The evidence does not strongly indicate that dairy free diets are independently associated with poor long-term bone health outcomes, and there is no direct information on long-term GI outcomes among individuals consuming dairy free diets. However, results from genetic association tests consistently reported decreased consumption of milk in adults with the C/C genotype compared to those with at least one T allele, suggesting that individuals with lactase nonpersistence avoid milk presumably to reduce dairy induced GI symptoms. (3) The majority of symptomatic individuals diagnosed with LI can likely tolerate up to 12 grams (equivalent of 1 cup of milk) at a given setting with minimal to no symptoms, especially if consumed with other foods. (4) Although reduced lactose consumption is logical and a biologically plausible treatment plan, evidence was insufficient to determine if lactose reduced milk products result in clinically important improvements in GI symptoms in individuals diagnosed with LI who wish to consume doses of lactose that exceed 12 grams per serving. There was also insufficient evidence on the effects of other treatment options, including probiotics and incremental lactose loads.

Our findings have important research and clinical implications. With regard to LI prevalence estimates, most of the identified research assessed subjective symptoms in an unblinded fashion, an inability of individuals to fully absorb lactose, irrespective of symptoms or lactase nonpersistence. Data available tended to be from highly selected populations and not likely representative of the overall U.S. population. Racial and ethnic variation was clearly present, but the variation in symptoms reported following a challenge does not seem as extreme as the racial and ethnic variation seen in lactose malabsorption and prevalence of hypolactasia. This is likely due in part to the fact the GI symptoms are commonly caused by factors unrelated to LI, so the effects due to lactose are likely attenuated by symptoms caused by nonlactose factors. Also, many people who malabsorb lactose do not report symptoms. Additional genetic association studies may provide a useful method to assess LI in epidemiologic studies. Dietary history assessing dairy consumption and symptoms linked to results from testing for the lactase gene might obviate the need for blinding of lactose intake.

Dietary lactose intake and supplemental calcium consumption were recorded in a few observational studies. We found inconsistent increased risk of bone fracture in populations with documented or assumed low lactose intake. Poor documentation of dietary intake may contribute to inconsistency in results of observational studies. A recently published systematic review of the association between vitamin D and dietary calcium also found that inconsistent dietary analysis hampered synthesis of evidence.¹⁷⁹ The authors could not find consistent evidence that increased dietary or supplemental vitamin D and calcium intake improves bone health. Because the major

Appendixes and evidence tables cited in this report are available at http://www.ahrq.gov/downloads/pub/evidence/pdf/lactoseint/lactint.pdf.

long-term health concern of dairy exclusion diets beyond GI symptoms is the potential for intake of calcium below recommended dietary levels, future research is needed to accurately assess long-term bone health outcomes in populations that consume dairy free diets. We found that dairy interventions in healthy children with low baseline milk intake may result in short but not long-term improvement of bone mineral content and density. Adults with lactose free or low lactose diet may have increased risk of bone fractures. Low and inconsistent evidence suggested that adults with milk intolerance and malabsorption had greater odds of fractures and worse bone outcomes. Adult women with low childhood and lifetime milk intake, LM, and C/C genotype had greater risk of osteoporosis and fractures. However, studies did not find significant association with lactose metabolism and bone health in men. There was little data on African Americans. Additional information would be important because African Americans have a higher prevalence of LI, likely lower consumption of dairy products, yet have lower rates of bone health outcomes of interest for this report. Children with low baseline calcium consumption may benefit from increased lactose intake. It is not clear if increased milk consumption in healthy adult women with low childhood and lifetime milk intake, LM, or C/C genotype reduces the risk of osteoporosis and fractures.

Our findings can aid patients and practitioners in clinical management of individuals diagnosed with LI. The preponderance of evidence indicates individuals diagnosed with LI can be informed that they can ingest 12 grams of lactose (one cup of milk) as a single dose (particularly if taken with food) with no or minor symptoms. Therefore, most individuals diagnosed (either self or clinically), can consume a sufficient amount of dairy products each day to meet minimum recommendations without incurring GI symptoms. However, as the dose is increased above 12 grams, these individuals can be informed that intolerance becomes more prominent, with single doses of 24 grams usually yielding appreciable symptoms. There is some evidence that if 24 grams of lactose is distributed throughout the day, many lactose malabsorbers will tolerate this dosage. Lactose in a dose of 50 grams induces symptoms in the vast majority of subjects. No studies assessed if lactose malabsorbers of differing ethnicities have differing tolerance to lactose. There was no data on the relationship of age or sex to the quantity of lactose that can be tolerated.

Advice regarding additional management strategies is hampered from the lack of study uniformity in design and methodology. For individuals with LI who wish to consume more than 12 grams of lactose at an individual sitting, there is insufficient evidence of clinically relevant reductions in overall symptoms and abdominal pain and diarrhea with consumption of lactose reduced milk (to content of 0-2 grams). However, we caution that the criterion of being symptomatic at baseline was found only in a few studies, and not all of the enrolled subjects may have actually been lactose intolerant. This greatly reduces the applicability of these studies to the clinical management of individuals with LI as well and limits the comparison of findings across studies. Most studies had an 8-hour recording period, and it is difficult to generalize these findings to individuals with chronic relapsing remitting problems with a constellation of symptoms. Individuals can be informed that while some studies indicated that treatments provided a statistical benefit, symptomatic improvement generally went from none to mild or slight, and the clinical significance for many individuals may be low. There is little information on the effect of these interventions on diarrhea and abdominal pain.

Key Question 5: What are the future research needs for understanding and managing lactose intolerance?

Key Question 1

In order to accurately assess the population prevalence of lactose, future studies will need to be derived from population based samples that include adequate distributions across ages and ethnic variation in order to map the effects of these important factors. Effort will also need to be made to account for possible placebo effects in reporting symptoms. The best mechanisms available for accounting for placebo effects would be to conduct blinded challenges with and without lactose and to assign the difference in reported symptoms and the true prevalence due to the lactose challenge. Additional work on what constitutes a meaningful challenge dose should also be conducted. For the research to be clinically meaningful, research on LI should take into account the prevalence of symptoms that might be expected following doses of lactose that would be consumed during a normal diet as compared to extreme doses of lactose that are comparable to getting a recommended daily intake of calcium from a one-time consumption of milk.

Key Question 2

We were unable to identify long-term studies that assess the impact of dairy exclusion diets on GI symptoms, especially if blinding individuals to dairy exclusion. Studies evaluating individuals diagnosed with IBS and gluten intolerance are needed. Future research should investigate the association between dietary calcium and patient outcomes in patients with LI and lactose free diets. The target populations for investigational research should include children, elderly, gender and ethnic subgroups, and patients with genetic polymorphism. The sources of dietary calcium from nondairy products and from nutritional supplements should be examined separately and in interaction with other dietary patterns (food synergy).¹⁴⁸⁻¹⁵⁰ Despite the widespread perception that low intake of dairy products and associated low vitamin D and calcium intake can lead to poor health outcomes, bone health in patients with LI is unknown. Length and doses of dairy products, probiotics, and plant calcium sources, as well as patient adherence to the recommended treatment regimes, may modify the association and should be examined in future research. Future research should prioritize patient outcomes, including bone fractures and intermediate outcomes of bone density and mineral content. Other health outcomes, including obesity, diabetes, cardiovascular diseases, and cancer, should be examined in treated and untreated lactose intolerant patients in comparison with the general population. In children with LI, incidence of infection and allergic diseases should be evaluated in long-term observational studies and in randomized controlled clinical trials of available treatment options.

Key Question 3

Future research needs to examine if lactose malabsorbers of differing ethnicities have differing tolerance to lactose. Additionally, blinded RCTs should enroll and provide outcomes among subjects according to age and gender to determine if the quantity of lactose that can be tolerated by lactose intolerant subjects varies by these characteristics. Reporting of outcomes in a standardized

validated fashion and determining clinically significant as well as statistically significant differences are needed.

Key Question 4

Few studies have tested the hypotheses that incremental lactose loads for colonic adaptation is beneficial. Furthermore, studies that have examined different products to prevent LM used a wide variety of patients, interventions, comparisons, and outcomes. Pooling results is difficult, and determining generalized estimates of clinically relevant effect sizes was generally not feasible. Future research is needed employing standardized interventions with blinded controls and reported validated outcomes in a standardized fashion.

In summary, while probiotics, lactose reduced milks, and lactase supplements hold great promise and high public acceptance, evidence of efficacy and effectiveness in specific populations is lacking. Rigorous scientific data to support their use is lacking, and there is also a dearth of information on their safety. Probiotics are generally considered effective and safe. Using the approach, "they can't hurt and may help" is potentially erroneous as safety and efficacy, particularly long-term use, are not known.

The connection between bench and bedside application needs to be made. A large body of literature exists on physiological and experimental measurement of LM, but few studies evaluate the symptomatic response of agents. Also, the correlation between measurement of hydrogen breath excretion, colonic bacterial fermentation, and lactase activity and other physiological measurements with symptomatic improvement needs to be studied and reported.

Need for blinded randomized clinical studies. LI is well recognized by the medical and lay community and is often blamed for being the cause of diarrhea, abdominal pain, bloating, and flatulence. Patients self diagnose the condition and drastically reduce or stop their intake of lactose or use supplements to help digest lactose. This has the variable effect of reducing or alleviating symptoms. However, given the subjective nature of symptoms and the large placebo effect of any dietary manipulation, it is unclear if the response is a 'placebo effect' or due to use of supplements. The literature on efficacy of hydrolyzed milk, probiotics, and supplements to help digest lactose is fraught with this problem. Rigorous double blinded placebo controlled studies are required to demonstrate efficacy, and larger long-term studies demonstrating effectiveness are needed. There also needs to be rigorous long-term safety data of these agents. Outcomes reported in a standardized validated fashion and that determine clinically significant as well as statistically significant differences are needed.

References and Included Studies

(Note that this set of references is different from those in Appendix D and the numbers are different.)

- Kanis JA. Assessment of fracture risk and its application to screening for postmenopausal osteoporosis: synopsis of a WHO report. WHO Study Group. Osteoporos Int 1994 Nov; 4(6):368-81.
- Kanis JA, McCloskey EV, Johansson H, et al. A reference standard for the description of osteoporosis. Bone 2008 Mar; 42(3):467-75.
- Kanis JA, Melton LJ, 3rd, Christiansen C, et al. The diagnosis of osteoporosis. J Bone Miner Res 1994 Aug; 9(8):1137-41.
- Kanis JA, Gluer CC. An update on the diagnosis and assessment of osteoporosis with densitometry. Committee of Scientific Advisors, International Osteoporosis Foundation. Osteoporos Int 2000; 11(3):192-202.
- Di Stefano M, Veneto G, Malservisi S, et al. Lactose malabsorption and intolerance and peak bone mass. Gastroenterology 2002 Jun; 122(7):1793-9.
- Looker AC, Wahner HW, Dunn WL, et al. Updated data on proximal femur bone mineral levels of US adults. Osteoporos Int 1998; 8(5):468-89.
- Ahmad M, Flatz G. Prevalence of primary adult lactose malabsorption in Pakistan. Hum Hered 1984; 34(2):69-75.
- Beyerlein L, Pohl D, Delco F, et al. Correlation between symptoms developed after the oral ingestion of 50 g lactose and results of hydrogen breath testing for lactose intolerance. Aliment Pharmacol Ther 2008 Apr; 27(8):659-65.
- Bolin TD, Morrison RM, Steel JE, et al. Lactose intolerance in Australia. Med J Aust 1970 Jun 27; 1(26):1289-92.
- Bujanover Y, Katz A, Peled Y, et al. Lactose malabsorption in Israeli children. Isr J Med Sci 1985 Jan; 21(1):32-5.
- Burgio GR, Flatz G, Barbera C, et al. Prevalence of primary adult lactose malabsorption and awareness of milk intolerance in Italy. Am J Clin Nutr 1984 Jan; 39(1):100-4.
- Farup PG, Monsbakken KW, Vandvik PO. Lactose malabsorption in a population with irritable bowel syndrome: prevalence and symptoms. A case-control study. Scand J Gastroenterol 2004 Jul; 39(7):645-9.
- Garza C, Scrimshaw NS. Relationship of lactose intolerance to milk intolerance in young children. Am J Clin Nutr 1976 Feb; 29(2):192-6.
- Hermans MM, Brummer RJ, Ruijgers AM, et al. The relationship between lactose tolerance test results and symptoms of lactose intolerance. Am J Gastroenterol 1997 Jun; 92(6):981-4.
- Ladas SD, Katsiyiannaki-Latoufi E, Raptis SA. Lactose maldigestion and milk intolerance in healthy Greek schoolchildren. Am J Clin Nutr 1991 Mar; 53(3):676-80.
- Leis R, Tojo R, Pavon P, et al. Prevalence of lactose malabsorption in Galicia. J Pediatr Gastroenterol Nutr 1997 Sep; 25(3):296-300.

- Maggi R, Sayagues B, Fernandez A, et al. Lactose malabsorption and intolerance in Uruguayan population by breath hydrogen test (H2). J Pediatr Gastroenterol Nutr 1987 May-Jun; 6(3):373-6.
- Newcomer AD, McGill DB. Disaccharidase activity in the small intestine: prevalence of lactase deficiency in 100 healthy subjects. Gastroenterology 1967 Dec; 53(6):881-9.
- Rosado JL, Gonzalez C, Valencia ME, et al. Lactose maldigestion and milk intolerance: a study in rural and urban Mexico using physiological doses of milk. J Nutr 1994 Jul; 124(7):1052-9.
- Seakins JM, Elliott RB, Quested CM, et al. Lactose malabsorption in Polynesian and white children in the south west Pacific studied by breath hydrogen technique. Br Med J (Clin Res Ed) 1987 Oct 10; 295(6603):876-8.
- Segal I, Gagjee PP, Essop AR, et al. Lactase deficiency in the South African black population. Am J Clin Nutr 1983 Dec; 38(6):901-5.
- 22. Socha J, Ksiazyk J, Flatz G, et al. Prevalence of primary adult lactose malabsorption in Poland. Ann Hum Biol 1984 Jul-Aug; 11(4):311-6.
- Ting CW, Hwang B, Wu TC. Developmental changes of lactose malabsorption in normal Chinese children: a study using breath hydrogen test with a physiological dose of lactose. J Pediatr Gastroenterol Nutr 1988 Nov-Dec; 7(6):848-51.
- 24. Vernia P, Marinaro V, Argnani F, et al. Self-reported milk intolerance in irritable bowel syndrome: what should we believe? Clin Nutr 2004 Oct; 23(5):996-1000.
- 25. Wang YG, Yan YS, Xu JJ, et al. Prevalence of primary adult lactose malabsorption in three populations of northern China. Hum Genet 1984; 67(1):103-6.
- Woteki CE, Weser E, Young EA. Lactose malabsorption in Mexican-American adults. Am J Clin Nutr 1977 Apr; 30(4):470-5.
- 27. Woteki CE, Weser E, Young EA. Lactose malabsorption in Mexican-American children. Am J Clin Nutr 1976 Jan; 29(1):19-24.
- Yang Y, He M, Cui H, et al. The prevalence of lactase deficiency and lactose intolerance in Chinese children of different ages. Chin Med J (Engl) 2000 Dec; 113(12):1129-32.
- Enattah N, Pekkarinen T, Valimaki MJ, et al. Genetically defined adult-type hypolactasia and self-reported lactose intolerance as risk factors of osteoporosis in Finnish postmenopausal women. Eur J Clin Nutr 2005 Oct; 59(10):1105-11.
- Johnson JD, Simoons FJ, Hurwitz R, et al. Lactose malabsorption among adult Indians of the Great Basin and American Southwest. Am J Clin Nutr 1978 Mar; 31(3):381-7.
- Johnson RC, Cole RE, Ahern FM, et al. Reported lactose tolerance of members of various racial/ethnic groups in Hawaii and Asia. Behav Genet 1980 Jul; 10(4):377-85.

- Kokkonen J, Tikkanen S, Savilahti E. Residual intestinal disease after milk allergy in infancy. J Pediatr Gastroenterol Nutr 2001 Feb; 32(2):156-61.
- Paajanen L, Korpela R, Tuure T, et al. Cow milk is not responsible for most gastrointestinal immune-like syndromes--evidence from a population-based study. Am J Clin Nutr 2005 Dec; 82(6):1327-35.
- Saberi-Firoozi M, Khademolhosseini F, Mehrabani D, et al. Subjective lactose intolerance in apparently healthy adults in southern Iran: Is it related to irritable bowel syndrome? Indian J Med Sci 2007 Nov; 61(11):591-7.
- Nicklas TA, Qu H, Hughes SO, et al. Prevalence of selfreported lactose intolerance in a multi-ethnic sample of adults. Nutrition Today 2009; 44(5):222-7.
- Barr RG, Levine MD, Watkins JB. Recurrent abdominal pain of childhood due to lactose intolerance. N Engl J Med 1979 Jun 28; 300(26):1449-52.
- Bayoumi RA, Flatz SD, Kuhnau W, et al. Beja and Nilotes: nomadic pastoralist groups in the Sudan with opposite distributions of the adult lactase phenotypes. Am J Phys Anthropol 1982 Jun; 58(2):173-8.
- Bayoumi RA, Saha N, Salih AS, et al. Distribution of the lactase phenotypes in the population of the Democratic Republic of the Sudan. Hum Genet 1981; 57(3):279-81.
- Carroccio A, Montalto G, Cavera G, et al. Lactose intolerance and self-reported milk intolerance: relationship with lactose maldigestion and nutrient intake. Lactase Deficiency Study Group. J Am Coll Nutr 1998 Dec; 17(6):631-6.
- 40. Czeizel A, Flatz G, Flatz SD. Prevalence of primary adult lactose malabsorption in Hungary. Hum Genet 1983; 64(4):398-401.
- Debrot KF. Lactose absorption and consumption in Curacao schoolchildren. Am J Clin Nutr 1990 Oct; 52(4):682-4.
- 42. Newcomer AD, McGill DB. Irritable bowel syndrome. Role of lactase deficiency. Mayo Clin Proc 1983 May; 58(5):339-41.
- Ramirez FC, Lee K, Graham DY. All lactase preparations are not the same: results of a prospective, randomized, placebo-controlled trial. Am J Gastroenterol 1994 Apr; 89(4):566-70.
- 44. Rao DR, Bello H, Warren AP, et al. Prevalence of lactose maldigestion. Influence and interaction of age, race, and sex. Dig Dis Sci 1994 Jul; 39(7):1519-24.
- Schirru E, Corona V, Usai-Satta P, et al. Decline of lactase activity and c/t-13910 variant in Sardinian childhood. J Pediatr Gastroenterol Nutr 2007 Oct; 45(4):503-6.
- Tadesse K, Yuen RC, Leung DT. Late-onset hypolactasia in Hong Kong school children. Ann Trop Paediatr 1991; 11(3):289-92.
- Tolliver BA, Herrera JL, DiPalma JA. Evaluation of patients who meet clinical criteria for irritable bowel syndrome. Am J Gastroenterol 1994 Feb; 89(2):176-8.
- Webster RB, DiPalma JA, Gremse DA. Lactose maldigestion and recurrent abdominal pain in children. Dig Dis Sci 1995 Jul; 40(7):1506-10.
- Scrimshaw NS, Murray EB. The acceptability of milk and milk products in populations with a high prevalence of lactose intolerance. Am J Clin Nutr 1988 Oct; 48(4 Suppl):1079-159.

- Ferguson A, MacDonald DM, Brydon WG. Prevalence of lactase deficiency in British adults. Gut 1984 Feb; 25(2):163-7.
- 51. Lebenthal E, Rossi TM, Nord KS, et al. Recurrent abdominal pain and lactose absorption in children. Pediatrics 1981 Jun; 67(6):828-32.
- 52. Pfefferkorn MD, Fitzgerald JF, Croffie JM, et al. Lactase deficiency: not more common in pediatric patients with inflammatory bowel disease than in patients with chronic abdominal pain. J Pediatr Gastroenterol Nutr 2002 Sep; 35(3):339-43.
- Welsh JD. Isolated lactase deficiency in humans: report on 100 patients. Medicine (Baltimore) 1970 Jul; 49(4):257-77.
- 54. Swallow DM. Genetics of lactase persistence and lactose intolerance. Annu Rev Genet 2003; 37:197-219.
- 55. Almon R, Engfeldt P, Tysk C, et al. Prevalence and trends in adult-type hypolactasia in different age cohorts in Central Sweden diagnosed by genotyping for the adulttype hypolactasia-linked LCT -13910C > T mutation. Scand J Gastroenterol 2007 Feb; 42(2):165-70.
- 56. Anthoni S, Elg P, Haahtela T, et al. Should milk-specific IgE antibodies be measured in adults in primary care? Scand J Prim Health Care 2008; 26(4):197-202.
- 57. Enattah N, Valimaki VV, Valimaki MJ, et al. Molecularly defined lactose malabsorption, peak bone mass and bone turnover rate in young finnish men. Calcif Tissue Int 2004 Dec; 75(6):488-93.
- Gugatschka M, Hoeller A, Fahrleitner-Pammer A, et al. Calcium supply, bone mineral density and genetically defined lactose maldigestion in a cohort of elderly men. J Endocrinol Invest 2007 Jan; 30(1):46-51.
- 59. Lehtimaki T, Hemminki J, Rontu R, et al. The effects of adult-type hypolactasia on body height growth and dietary calcium intake from childhood into young adulthood: a 21-year follow-up study--the Cardiovascular Risk in Young Finns Study. Pediatrics 2006 Oct; 118(4):1553-9.
- Piepoli A, Schirru E, Mastrorilli A, et al. Genotyping of the lactase-phlorizin hydrolase c/t-13910 polymorphism by means of a new rapid denaturing high-performance liquid chromatography-based assay in healthy subjects and colorectal cancer patients. J Biomol Screen 2007 Aug; 12(5):733-9.
- 61. Rasinpera H, Savilahti E, Enattah NS, et al. A genetic test which can be used to diagnose adult-type hypolactasia in children. Gut 2004 Nov; 53(11):1571-6.
- 62. Woo J, Lau W, Xu L, et al. Milk supplementation and bone health in young adult chinese women. J Womens Health (Larchmt) 2007 Jun; 16(5):692-702.
- Baran D, Sorensen A, Grimes J, et al. Dietary modification with dairy products for preventing vertebral bone loss in premenopausal women: a three-year prospective study. J Clin Endocrinol Metab 1990 Jan; 70(1):264-70.
- 64. Buchowski MS, Semenya J, Johnson AO. Dietary calcium intake in lactose maldigesting intolerant and tolerant African-American women. J Am Coll Nutr 2002 Feb; 21(1):47-54.
- Enattah NS, Sulkava R, Halonen P, et al. Genetic variant of lactase-persistent C/T-13910 is associated with bone fractures in very old age. J Am Geriatr Soc 2005 Jan; 53(1):79-82.

- Gugatschka M, Dobnig H, Fahrleitner-Pammer A, et al. Molecularly-defined lactose malabsorption, milk consumption and anthropometric differences in adult males. QJM 2005 Dec; 98(12):857-63.
- 67. Kull M, Kallikorm R, Lember M. Impact of molecularly defined hypolactasia, self-perceived milk intolerance and milk consumption on bone mineral density in a population sample in Northern Europe. Scand J Gastroenterol 2009; 44(4):415-21.
- Obermayer-Pietsch BM, Bonelli CM, Walter DE, et al. Genetic predisposition for adult lactose intolerance and relation to diet, bone density, and bone fractures. J Bone Miner Res 2004 Jan; 19(1):42-7.
- Obermayer-Pietsch BM, Gugatschka M, Reitter S, et al. Adult-type hypolactasia and calcium availability: decreased calcium intake or impaired calcium absorption? Osteoporos Int 2007 Apr; 18(4):445-51.
- Laaksonen MM, Mikkila V, Rasanen L, et al. Genetic lactase non-persistence, consumption of milk products and intakes of milk nutrients in Finns from childhood to young adulthood. Br J Nutr 2009 Jul; 102(1):8-17.
- 71. Goulding A, Taylor RW, Keil D, et al. Lactose malabsorption and rate of bone loss in older women. Age Ageing 1999 Mar; 28(2):175-80.
- 72. Horowitz M, Wishart J, Mundy L, et al. Lactose and calcium absorption in postmenopausal osteoporosis. Arch Intern Med 1987 Mar; 147(3):534-6.
- Larson NI, Neumark-Sztainer D, Harnack L, et al. Calcium and dairy intake: Longitudinal trends during the transition to young adulthood and correlates of calcium intake. J Nutr Educ Behav 2009 Jul-Aug; 41(4):254-60.
- 74. Bohmer CJ, Tuynman HA. The effect of a lactoserestricted diet in patients with a positive lactose tolerance test, earlier diagnosed as irritable bowel syndrome: a 5year follow-up study. Eur J Gastroenterol Hepatol 2001 Aug; 13(8):941-4.
- 75. Vernia P, Ricciardi MR, Frandina C, et al. Lactose malabsorption and irritable bowel syndrome. Effect of a long-term lactose-free diet. Ital J Gastroenterol 1995 Apr; 27(3):117-21.
- Black RE, Williams SM, Jones IE, et al. Children who avoid drinking cow milk have low dietary calcium intakes and poor bone health. Am J Clin Nutr 2002 Sep; 76(3):675-80.
- 77. Kelsey JL, Browner WS, Seeley DG, et al. Risk factors for fractures of the distal forearm and proximal humerus. The Study of Osteoporotic Fractures Research Group. Am J Epidemiol 1992 Mar 1; 135(5):477-89.
- Nieves JW, Grisso JA, Kelsey JL. A case-control study of hip fracture: evaluation of selected dietary variables and teenage physical activity. Osteoporos Int 1992 May; 2(3):122-7.
- 79. Wyshak G, Frisch RE, Albright TE, et al. Nonalcoholic carbonated beverage consumption and bone fractures among women former college athletes. J Orthop Res 1989; 7(1):91-9.
- Cumming RG, Klineberg RJ. Case-control study of risk factors for hip fractures in the elderly. Am J Epidemiol 1994 Mar 1; 139(5):493-503.
- Tavani A, Negri E, La Vecchia C. Calcium, dairy products, and the risk of hip fracture in women in northern Italy. Epidemiology 1995 Sep; 6(5):554-7.

- Johnell O, Gullberg B, Kanis JA, et al. Risk factors for hip fracture in European women: the MEDOS Study. Mediterranean Osteoporosis Study. J Bone Miner Res 1995 Nov; 10(11):1802-15.
- Fujiwara S, Kasagi F, Yamada M, et al. Risk factors for hip fracture in a Japanese cohort. J Bone Miner Res 1997 Jul; 12(7):998-1004.
- Feskanich D, Willett WC, Stampfer MJ, et al. Milk, dietary calcium, and bone fractures in women: a 12-year prospective study. Am J Public Health 1997 Jun; 87(6):992-7.
- Turner LW, Wang MQ, Fu Q. Risk factors for hip fracture among southern older women. South Med J 1998 Jun; 91(6):533-40.
- Kalkwarf HJ, Khoury JC, Lanphear BP. Milk intake during childhood and adolescence, adult bone density, and osteoporotic fractures in US women. Am J Clin Nutr 2003 Jan; 77(1):257-65.
- Johansson H, Oden A, Johnell O, et al. Optimization of BMD measurements to identify high risk groups for treatment--a test analysis. J Bone Miner Res 2004 Jun; 19(6):906-13.
- Kanis JA, Johansson H, Oden A, et al. A meta-analysis of milk intake and fracture risk: low utility for case finding. Osteoporos Int 2005 Jul; 16(7):799-804.
- Goulding A, Rockell JE, Black RE, et al. Children who avoid drinking cow's milk are at increased risk for prepubertal bone fractures. J Am Diet Assoc 2004 Feb; 104(2):250-3.
- Appleby P, Roddam A, Allen N, et al. Comparative fracture risk in vegetarians and nonvegetarians in EPIC-Oxford. Eur J Clin Nutr 2007 Dec; 61(12):1400-6.
- Gugatschka M, Hoeller A, Fahrleitner-Pammer A, et al. Calcium supply, bone mineral density and genetically defined lactose maldigestion in a cohort of elderly men. J Endocrinol Invest 2007 Jan; 30(1):46-51.
- Kudlacek S, Freudenthaler O, Weissboeck H, et al. Lactose intolerance: a risk factor for reduced bone mineral density and vertebral fractures? J Gastroenterol 2002; 37(12):1014-9.
- Chiu JF, Lan SJ, Yang CY, et al. Long-term vegetarian diet and bone mineral density in postmenopausal Taiwanese women. Calcif Tissue Int 1997 Mar; 60(3):245-9.
- Birge SJ, Jr., Keutmann HT, Cuatrecasas P, et al. Osteoporosis, intestinal lactase deficiency and low dietary calcium intake. N Engl J Med 1967 Feb 23; 276(8):445-8.
- 95. Parsons TJ, van Dusseldorp M, van der Vliet M, et al. Reduced bone mass in Dutch adolescents fed a macrobiotic diet in early life. J Bone Miner Res 1997 Sep; 12(9):1486-94.
- Du XQ, Greenfield H, Fraser DR, et al. Milk consumption and bone mineral content in Chinese adolescent girls. Bone 2002 Mar; 30(3):521-8.
- 97. Rockell JE, Williams SM, Taylor RW, et al. Two-year changes in bone and body composition in young children with a history of prolonged milk avoidance. Osteoporos Int 2005 Sep; 16(9):1016-23.
- Stallings VA, Oddleifson NW, Negrini BY, et al. Bone mineral content and dietary calcium intake in children prescribed a low-lactose diet. J Pediatr Gastroenterol Nutr 1994 May; 18(4):440-5.

- Matlik L, Savaiano D, McCabe G, et al. Perceived milk intolerance is related to bone mineral content in 10- to 13year-old female adolescents. Pediatrics 2007 Sep; 120(3):e669-77.
- 100. Segal E, Dvorkin L, Lavy A, et al. Bone density in axial and appendicular skeleton in patients with lactose intolerance: influence of calcium intake and vitamin D status. J Am Coll Nutr 2003 Jun; 22(3):201-7.
- 101. Lau EM, Lynn H, Chan YH, et al. Benefits of milk powder supplementation on bone accretion in Chinese children. Osteoporos Int 2004 Aug; 15(8):654-8.
- 102. Gibbons MJ, Gilchrist NL, Frampton C, et al. The effects of a high calcium dairy food on bone health in prepubertal children in New Zealand. Asia Pac J Clin Nutr 2004; 13(4):341-7.
- Chan GM, Hoffman K, McMurry M. Effects of dairy products on bone and body composition in pubertal girls. J Pediatr 1995 Apr; 126(4):551-6.
- Cadogan J, Eastell R, Jones N, et al. Milk intake and bone mineral acquisition in adolescent girls: randomised, controlled intervention trial. BMJ 1997 Nov 15; 315(7118):1255-60.
- 105. Bonjour JP, Carrie AL, Ferrari S, et al. Calcium-enriched foods and bone mass growth in prepubertal girls: a randomized, double-blind, placebo-controlled trial. J Clin Invest 1997 Mar 15; 99(6):1287-94.
- 106. Chevalley T, Bonjour JP, Ferrari S, et al. Skeletal site selectivity in the effects of calcium supplementation on areal bone mineral density gain: a randomized, doubleblind, placebo-controlled trial in prepubertal boys. J Clin Endocrinol Metab 2005 Jun; 90(6):3342-9.
- 107. Cheng S, Lyytikainen A, Kroger H, et al. Effects of calcium, dairy product, and vitamin D supplementation on bone mass accrual and body composition in 10-12-y-old girls: a 2-y randomized trial. Am J Clin Nutr 2005 Nov; 82(5):1115-26; quiz 47-8.
- Montalto M, Nucera G, Santoro L, et al. Effect of exogenous beta-galactosidase in patients with lactose malabsorption and intolerance: a crossover double-blind placebo-controlled study. Eur J Clin Nutr 2005 Apr; 59(4):489-93.
- 109. Gremse DA, Greer AS, Vacik J, et al. Abdominal pain associated with lactose ingestion in children with lactose intolerance. Clin Pediatr (Phila) 2003 May; 42(4):341-5.
- 110. Suarez FL, Adshead J, Furne JK, et al. Lactose maldigestion is not an impediment to the intake of 1500 mg calcium daily as dairy products. Am J Clin Nutr 1998 Nov; 68(5):1118-22.
- 111. Suarez FL, Savaiano D, Arbisi P, et al. Tolerance to the daily ingestion of two cups of milk by individuals claiming lactose intolerance. Am J Clin Nutr 1997 May; 65(5):1502-6.
- Vesa TH, Korpela RA, Sahi T. Tolerance to small amounts of lactose in lactose maldigesters. Am J Clin Nutr 1996 Aug; 64(2):197-201.
- 113. Suarez FL, Savaiano DA, Levitt MD. A comparison of symptoms after the consumption of milk or lactosehydrolyzed milk by people with self-reported severe lactose intolerance. N Engl J Med 1995 Jul 6; 333(1):1-4.

- 114. Johnson AO, Semenya JG, Buchowski MS, et al. Correlation of lactose maldigestion, lactose intolerance, and milk intolerance. Am J Clin Nutr 1993 Mar; 57(3):399-401.
- 115. Brand JC, Holt S. Relative effectiveness of milks with reduced amounts of lactose in alleviating milk intolerance. Am J Clin Nutr 1991 Jul; 54(1):148-51.
- 116. Rorick MH, Scrimshaw NS. Comparative tolerance of elderly from differing ethnic backgrounds to lactosecontaining and lactose-free dairy drinks: a double-blind study. J Gerontol 1979 Mar; 34(2):191-6.
- 117. Lin MY, Yen CL, Chen SH. Management of lactose maldigestion by consuming milk containing lactobacilli. Dig Dis Sci 1998 Jan; 43(1):133-7.
- 118. Hertzler SR, Savaiano DA. Colonic adaptation to daily lactose feeding in lactose maldigesters reduces lactose intolerance. Am J Clin Nutr 1996 Aug; 64(2):232-6.
- 119. Hertzler SR, Huynh BC, Savaiano DA. How much lactose is low lactose? J Am Diet Assoc 1996 Mar; 96(3):243-6.
- Newcomer AD, McGill DB, Thomas PJ, et al. Tolerance to lactose among lactase-deficient American Indians. Gastroenterology 1978 Jan; 74(1):44-6.
- 121. Xenos K, Kyroudis S, Anagnostidis A, et al. Treatment of lactose intolerance with exogenous beta-D-galactosidase in pellet form. Eur J Drug Metab Pharmacokinet 1998 Apr-Jun; 23(2):350-5.
- 122. Cavalli-Sforza LT, Strata A. Double-blind study on the tolerance of four types of milk in lactose malabsorbers and absorbers. Hum Nutr Clin Nutr 1987 Jan; 41(1):19-30.
- 123. Nielsen OH, Schiotz PO, Rasmussen SN, et al. Calcium absorption and acceptance of low-lactose milk among children with primary lactase deficiency. J Pediatr Gastroenterol Nutr 1984 Mar; 3(2):219-23.
- 124. Rask Pedersen E, Jensen BH, Jensen HJ, et al. Lactose malabsorption and tolerance of lactose-hydrolyzed milk. A double-blind controlled crossover study. Scand J Gastroenterol 1982 Oct; 17(7):861-4.
- Reasoner J, Maculan TP, Rand AG, et al. Clinical studies with low-lactose milk. Am J Clin Nutr 1981 Jan; 34(1):54-60.
- 126. Haverberg L, Kwon PH, Scrimshaw NS. Comparative tolerance of adolescents of differing ethic backgrounds to lactose-containing and lactose-free dairy drinks. I. Initial experience with a double-blind procedure. Am J Clin Nutr 1980 Jan; 33(1):17-21.
- 127. Kwon PH, Jr., Rorick MH, Scrimshaw NS. Comparative tolerance of adolescents of differing ethnic backgrounds to lactose-containing and lactose-free dairy drinks. II. Improvement of a double-blind test. Am J Clin Nutr 1980 Jan; 33(1):22-6.
- Cheng AH, Brunser O, Espinoza J, et al. Long-term acceptance of low-lactose milk. Am J Clin Nutr 1979 Oct; 32(10):1989-93.
- Lisker R, Aguilar L. Double blind study of milk lactose intolerance. Gastroenterology 1978 Jun; 74(6):1283-5.
- Jones DV, Latham MC, Kosikowski FV, et al. Symptom response to lactose-reduced milk in lactose-intolerant adults. Am J Clin Nutr 1976 Jun; 29(6):633-8.

- Stephenson LS, Latham MC. Lactose intolerance and milk consumption: the relation of tolerance to symptoms. Am J Clin Nutr 1974 Mar; 27(3):296-303.
- Vesa TH, Lember M, Korpela R. Milk fat does not affect the symptoms of lactose intolerance. Eur J Clin Nutr 1997 Sep; 51(9):633-6.
- 133. Rosado JL, Solomons NW, Lisker R, et al. Enzyme replacement therapy for primary adult lactase deficiency. Effective reduction of lactose malabsorption and milk intolerance by direct addition of beta-galactosidase to milk at mealtime. Gastroenterology 1984 Nov; 87(5):1072-82.
- 134. Lybeck Sorensen K, Vergara Meersohn M, Sonne J, et al. A new type of low-lactose milk. Tolerance by lactose malabsorbers and evaluation of protein nutritional value. Scand J Gastroenterol 1983 Nov; 18(8):1063-8.
- Paige DM, Bayless TM, Huang SS, et al. Lactose hydrolyzed milk. Am J Clin Nutr 1975 Aug; 28(8):818-22.
- 136. Lin MY, Dipalma JA, Martini MC, et al. Comparative effects of exogenous lactase (beta-galactosidase) preparations on in vivo lactose digestion. Dig Dis Sci 1993 Nov; 38(11):2022-7.
- Unger M, Scrimshaw NS. Comparative tolerance of adolescents of differing ethnic backgrounds to alctosecontaining and lactose-free dairy drinks. I. Initial experience with a double-blind procedure. Nutr Res 1981; 1(3):227-33.
- 138. Jarvinen RM, Loukaskorpi M, Uusitupa MI. Tolerance of symptomatic lactose malabsorbers to lactose in milk chocolate. Eur J Clin Nutr 2003 May; 57(5):701-5.
- 139. Mustapha A, Jiang T, Savaiano DA. Improvement of lactose digestion by humans following ingestion of unfermented acidophilus milk: influence of bile sensitivity, lactose transport, and acid tolerance of Lactobacillus acidophilus. J Dairy Sci 1997 Aug; 80(8):1537-45.
- 140. Jiang T, Mustapha A, Savaiano DA. Improvement of lactose digestion in humans by ingestion of unfermented milk containing Bifidobacterium longum. J Dairy Sci 1996 May; 79(5):750-7.
- 141. Vesa TH, Marteau P, Zidi S, et al. Digestion and tolerance of lactose from yoghurt and different semi-solid fermented dairy products containing Lactobacillus acidophilus and bifidobacteria in lactose maldigesters--is bacterial lactase important? Eur J Clin Nutr 1996 Nov; 50(11):730-3.
- 142. Lerebours E, N'Djitoyap Ndam C, Lavoine A, et al. Yogurt and fermented-then-pasteurized milk: effects of short-term and long-term ingestion on lactose absorption and mucosal lactase activity in lactase-deficient subjects. Am J Clin Nutr 1989 May; 49(5):823-7.
- 143. Martini MC, Smith DE, Savaiano DA. Lactose digestion from flavored and frozen yogurts, ice milk, and ice cream by lactase-deficient persons. Am J Clin Nutr 1987 Oct; 46(4):636-40.
- 144. Newcomer AD, Park HS, O'Brien PC, et al. Response of patients with irritable bowel syndrome and lactase deficiency using unfermented acidophilus milk. Am J Clin Nutr 1983 Aug; 38(2):257-63.

- 145. Savaiano DA, AbouElAnouar A, Smith DE, et al. Lactose malabsorption from yogurt, pasteurized yogurt, sweet acidophilus milk, and cultured milk in lactase-deficient individuals. Am J Clin Nutr 1984 Dec; 40(6):1219-23.
- 146. Briet F, Pochart P, Marteau P, et al. Improved clinical tolerance to chronic lactose ingestion in subjects with lactose intolerance: a placebo effect? Gut 1997 Nov; 41(5):632-5.
- 147. Cappello G, Marzio L. Rifaximin in patients with lactose intolerance. Dig Liver Dis 2005 May; 37(5):316-9.
- Jacobs DR, Jr., Gross MD, Tapsell LC. Food synergy: an operational concept for understanding nutrition. Am J Clin Nutr 2009 May; 89(5):1543S-8S.
- Jacobs DR, Jr., Tapsell LC. Food, not nutrients, is the fundamental unit in nutrition. Nutr Rev 2007 Oct; 65(10):439-50.
- 150. Jacobs DR, Jr., Steffen LM. Nutrients, foods, and dietary patterns as exposures in research: a framework for food synergy. Am J Clin Nutr 2003 Sep; 78(3 Suppl):508S-13S.
- 151. Perman JA, Modler S, Olson AC. Role of pH in production of hydrogen from carbohydrates by colonic bacterial flora. Studies in vivo and in vitro. J Clin Invest 1981 Mar; 67(3):643-50.
- 152. Stata Corporation. Stata base reference manual. Release 10. ed. College Station, TX: Stata Corporation; 2007.
- 153. SAS Institute. SAS version 9.1.3. [Chicago, Ill.: SAS Institute Inc.; 2008: 6 CD-ROMs.
- 154. Review Manager (RevMan) [computer program]. Version 5.0. Copenhagen: The Nordic Cochrane Centre, The Cochrane Collaboration; 2008.
- 155. Landau DA, Goldberg A, Levi Z, et al. The prevalence of gastrointestinal diseases in Israeli adolescents and its association with body mass index, gender, and Jewish ethnicity. J Clin Gastroenterol 2008 Sep; 42(8):903-9.
- 156. Montes RG, Saavedra JM, Perman JA. Relationship between methane production and breath hydrogen excretion in lactose-malabsorbing individuals. Dig Dis Sci 1993 Mar; 38(3):445-8.
- 157. Bolin TD, Davis AE. Lactose intolerance in Australianborn Chinese. Australas Ann Med 1970 Feb; 19(1):40-1.
- 158. Anthoni SR, Rasinpera HA, Kotamies AJ, et al. Molecularly defined adult-type hypolactasia among working age people with reference to milk consumption and gastrointestinal symptoms. World J Gastroenterol 2007 Feb 28; 13(8):1230-5.
- Infante D, Tormo R. Risk of inadequate bone mineralization in diseases involving long-term suppression of dairy products. J Pediatr Gastroenterol Nutr 2000 Mar; 30(3):310-3.
- 160. Vatanparast H, Baxter-Jones A, Faulkner RA, et al. Positive effects of vegetable and fruit consumption and calcium intake on bone mineral accrual in boys during growth from childhood to adolescence: the University of Saskatchewan Pediatric Bone Mineral Accrual Study. Am J Clin Nutr 2005 Sep; 82(3):700-6.
- 161. Laaksonen MM, Impivaara O, Sievanen H, et al. Associations of genetic lactase non-persistence and sex with bone loss in young adulthood. Bone 2009 May; 44(5):1003-9.

- Alhava EM, Jussila J, Karjalainen P, et al. Lactose malabsorption and bone mineral content. Acta Med Scand 1977; 201(4):281-3.
- Shaw CK. An epidemiologic study of osteoporosis in Taiwan. Ann Epidemiol 1993 May; 3(3):264-71.
- 164. Wheadon M, Goulding A, Barbezat GO, et al. Lactose malabsorption and calcium intake as risk factors for osteoporosis in elderly New Zealand women. N Z Med J 1991 Oct 9; 104(921):417-9.
- 165. Vigorita VJ, Lane M, Suda MK, et al. Differences between lactase deficient and non-lactase deficient women with spinal osteoporosis. Clin Orthop Relat Res 1987 Feb; (215):248-53.
- 166. Honkanen R, Pulkkinen P, Jarvinen R, et al. Does lactose intolerance predispose to low bone density? A populationbased study of perimenopausal Finnish women. Bone 1996 Jul; 19(1):23-8.
- 167. Honkanen R, Kroger H, Alhava E, et al. Lactose intolerance associated with fractures of weight-bearing bones in Finnish women aged 38-57 years. Bone 1997 Dec; 21(6):473-7.
- 168. Finkenstedt G, Skrabal F, Gasser RW, et al. Lactose absorption, milk consumption, and fasting blood glucose concentrations in women with idiopathic osteoporosis. Br Med J (Clin Res Ed) 1986 Jan 18; 292(6514):161-2.
- 169. Corazza GR, Benati G, Di Sario A, et al. Lactose intolerance and bone mass in postmenopausal Italian women. Br J Nutr 1995 Mar; 73(3):479-87.
- Harma M, Alhava E. Is lactose malabsorption a risk factor in fractures of the elderly? Ann Chir Gynaecol 1988; 77(5-6):180-3.
- 171. Lau EM, Kwok T, Woo J, et al. Bone mineral density in Chinese elderly female vegetarians, vegans, lactovegetarians and omnivores. Eur J Clin Nutr 1998 Jan; 52(1):60-4.

- 172. Bauer DC, Browner WS, Cauley JA, et al. Factors associated with appendicular bone mass in older women. The Study of Osteoporotic Fractures Research Group. Ann Intern Med 1993 May 1; 118(9):657-65.
- 173. Soroko S, Holbrook TL, Edelstein S, et al. Lifetime milk consumption and bone mineral density in older women. Am J Public Health 1994 Aug; 84(8):1319-22.
- 174. Looker AC, Harris TB, Madans JH, et al. Dietary calcium and hip fracture risk: the NHANES I Epidemiologic Follow-Up Study. Osteoporos Int 1993 Jul; 3(4):177-84.
- 175. Parker TJ, Woolner JT, Prevost AT, et al. Irritable bowel syndrome: is the search for lactose intolerance justified? Eur J Gastroenterol Hepatol 2001 Mar; 13(3):219-25.
- 176. Bohmer CJ, Tuynman HA. The clinical relevance of lactose malabsorption in irritable bowel syndrome. Eur J Gastroenterol Hepatol 1996 Oct; 8(10):1013-6.
- 177. Lisker R, Solomons NW, Perez Briceno R, et al. Lactase and placebo in the management of the irritable bowel syndrome: a double-blind, cross-over study. Am J Gastroenterol 1989 Jul; 84(7):756-62.
- 178. Unger M, Scrimshaw NS. Comparative tolerance of adults of differing ethnic backgrounds to lactose-free and lactose-containing dairy drinks. Nutr Res Vol 1; 1981: 227-33.
- 179. Chung M, United States. Agency for Healthcare Research and Quality., Tufts-New England Medical Center. Evidence-based Practice Center. Vitamin D and calcium : a systematic review of health outcomes. Rockville, MD: Agency for Healthcare Research and Quality; 2009.

List of Acronyms and Abbreviations

AHRQ	Agency for Healthcare Research and Quality
BMC	Bone mineral content
BMD	Bone mineral density
BMI	Body mass index
CaMos	Canadian Multicentre Osteoporosis Study
CH_4	Methane
CI	Confidence interval
Co_2	Carbon dioxide
DOES	Dubbo Osteoporosis Epidemiology Study
EPC	Evidence-based Practice Center
EPIC	European Prospective Investigation into Cancer and Nutrition
EPOS	European Prospective Osteoporosis Study
EVOS	European Vertebral Osteoporosis Study
g	Gram
ĞI	Gastrointestinal
GRADE	Grades of Recommendation Assessment, Development, and Evaluation
H_2	Hydrogen gas
IBS	Irritable bowel syndrome
kg	Kilogram
L	Liter
LCT	Lactase gene
LI	Lactose intolerance
LM	Lactose malabsorption
mg	Milligram
ml	Milliliter
NHANES	National Health and Nutrition Examination Survey
NIH	National Institutes of Health
OMAR	Office of Medical Applications of Research
OR	Odds ratio
ppm	Parts per million
RCT	Randomized controlled trial
SNP	Single nucleotide polymorphism
TEP	Technical Expert Panel

Appendix A. Technical Expert Panel Members and Affiliation

TEP Member	Affiliation
Melvin Heyman, MD	School of Medicine University of California San Francisco, California
Jay Perman, MD	College of Medicine Chandler Medical Center Lexington, Kentucky
Frederick Suchy, MD	Pediatric Gastroenterology Mount Sinai Hospital New York, New York

Appendix B. Search Strings

Q1

Database: Ovid MEDLINE(R) Search Strategy:

- _____
- 1 lactose intoleran*.mp. or exp Lactose Intolerance/ (2726)
- 2 milk intoleran*.mp. (286)
- 3 lactose malabsor*.mp. (493)
- 4 exp Lactase/ or lactase deficien*.mp. (961)
- 5 prevalen*.mp. or exp Prevalence/ (325492)
- 6 exp Population/ or population.mp. (682952)
- 7 exp Lactose Tolerance Test/ (313)
- 8 4 or 1 or 3 or 7 or 2 (3490)
- 9 6 or 5 (914652)
- 10 8 and 9 (515)
- 11 exp Cohort Studies/ (694867)
- 12 11 or 5 (980226)
- 13 8 and 12 (424)
- 14 limit 13 to (english language and humans) (365)
- 15 remove duplicates from 14 (362)

Q2

Database: Ovid MEDLINE(R) Search Strategy:

- 1 exp Lactose Intolerance/dh [Diet Therapy] (185)
- 2 limit 1 to english language (131)
- 3 exp epidemiologic studies/ (1121620)
- 4 3 and 2 (12)
- 5 (lactose restricted or lactose free).mp. (242)
- 6 dairy exclusion.mp. (0)
- 7 dairy free.mp. (9)
- 8 7 or 5 (251)
- 9 8 and 3 (36)
- 10 limit 9 to english language (28)
- 11 4 or 10 (35)

- 1 exp lactose/df (9)
- 2 hypolactas\$.mp. (181)
- 3 (lactose adj2 free).mp. [mp=title, original title, abstract, name of substance word, subject heading word] (273)
- 4 (dairy adj2 free).mp. [mp=title, original title, abstract, name of substance word, subject heading word] (42)
- 5 (dairy adj2 exclu\$).mp. (12)
- 6 low lactose.mp. (123)
- 7 limited lactose.mp. (2)
- 8 (lactose adj2 restrict\$).mp. (38)
- 9 (dairy adj2 restrict\$).mp. (19)
- 10 exp Lactose Intolerance/ (2478)
- 11 1 or 2 or 3 or 4 or 5 or 6 or 7 or 8 or 9 or 10 (2902)
- 12 exp Diet/ (144995)
- 13 dh.fs. (29635)
- 14 diet\$.mp. (372626)
- 15 13 or 12 or 14 (405928)
- 16 11 and 15 (933)
- 17 exp Bone Density/ (28018)
- 18 exp "Bone and Bones"/ (382334)
- 19 exp Osteoporosis/ (33396)
- 20 exp Fractures, Bone/ (108442)
- 21 exp Bone Diseases/ (318865)
- 22 21 or 18 or 19 or 17 or 20 (653576)
- 23 22 and 16 (51)
- 24 exp Treatment Outcome/ (371740)
- 25 "Outcome and Process Assessment (Health Care)"/ (16843)
- 26 outcome\$.mp. (801020)
- 27 25 or 24 or 26 (813119)
- 28 27 and 16 (45)
- 29 ep.fs. (828160)
- 30 exp Epidemiologic Studies/ (1087836)
- 31 exp Epidemiologic Methods/ (2978476)
- 32 30 or 31 or 29 (3265926)
- 33 32 and 16 (290)
- 34 33 or 28 or 23 (341)
- 35 limit 34 to (english language and humans) (298)
- 36 limit 35 to journal article (293)
- 37 limit 35 to (case reports or comment or editorial or letter or "review") (66)
- 38 36 not 37 (232)

MEDLINE® via Pubmed

Search "Diet, Vegetarian" [Mesh] AND calcium Limits: Humans, Journal Article, English	158
Search "Diet, Vegetarian" [Mesh] AND relative risk AND dairy Limits: Humans, Journal Article, English, All Adult: 19+ years, Preschool Child: 2-5 years, Child: 6-12 years, Adolescent: 13-18 years	20
Search "Diet, Vegetarian" [Mesh] AND relative risk Limits: Humans, Journal Article, English, All Adult: 19+ years, Preschool Child: 2-5 years, Child: 6-12 years, Adolescent: 13-18 years	
Search "Diet, Vegetarian" [Mesh] AND lactose Limits: Humans, Journal Article, English, All Adult: 19+ years, Preschool Child: 2-5 years, Child: 6-12 years, Adolescent: 13-18 years	4
Search "Diet, Vegetarian" [Mesh] AND lactose free Limits: Humans, Journal Article, English, All Adult: 19+ years, Preschool Child: 2-5 years, Child: 6-12 years, Adolescent: 13-18 years	0
Search "Diet, Vegetarian" [Mesh] AND cancer Limits: Humans, Journal Article, English, All Adult: 19+ years, Preschool Child: 2-5 years, Child: 6-12 years, Adolescent: 13-18 years	156
Search "Diet, Vegetarian"[Mesh] AND bone Limits: Humans, Journal Article, English, All Adult: 19+ years, Preschool Child: 2-5 years, Child: 6-12 years, Adolescent: 13-18 years	46
Search avoidance AND "Calcium, Dietary"[Mesh] AND "Dairy Products"[Mesh] Limits: Humans, Journal Article, English	8
Search intolerance AND "Calcium, Dietary" [Mesh] AND "Dairy Products" [Mesh] Limits: Humans, Journal Article, English	35
Search "Calcium, Dietary" [Mesh] AND "Dairy Products" [Mesh] Limits: Humans, Journal Article, English	517
Search "Calcium, Dietary"[Mesh] AND relative risk AND lactose intolerance Limits: Humans, Journal Article, English	22

Scirus

1-10 of 23 hits for"Lactose-free diet" (fracture)

Q3

Database: Ovid MEDLINE(R) Search Strategy:

- 1 exp epidemiologic studies/ (1121620)
- 2 exp lactose intolerance/ (2583)
- 3 exp Lactose Tolerance Test/ (329)
- 4 3 and 2 (268)
- 5 1 and 4 (19)
- 6 limit 5 to english language (18)
- 7 exp lactose/ad (469)
- 8 7 and 2 (117)
- 9 8 and 1 (13)
- 10 limit 9 to english language (13)
- 11 6 or 10 (27)
- 12 lactose intake.mp. (63)
- 13 1 and 12 and 2 (8)
- 14 limit 13 to english language (6)
- 15 11 or 14 (30)

Q4

Database: Ovid MEDLINE(R) Search Strategy:

- 1 exp epidemiologic studies/ (1121620)
- 2 exp Lactose Intolerance/dh, su, dt, th [Diet Therapy, Surgery, Drug Therapy, Therapy] (413)
- 3 1 and 2 (20)
- 4 limit 3 to english language (16)
- 5 exp lactose intolerance/ (2583)
- 6 limit 5 to "therapy (optimized)" (114)
- 7 1 and 6 (11)
- 8 limit 7 to english language (11)
- 9 4 or 8 (24)

MEDLINE® via Pubmed

"Probiotics" [Mesh] AND "lac	ctose intolerance"	Limits: Humans,	Journal Article, English	45
probiotics				

Search lactose-free AND "lactose intolerance" Limits: Humans, Journal Article, English 55

Q5

Database: Ovid MEDLINE(R) Search Strategy:

```
_____
   exp Lactose Intolerance/ (2583)
1
2
   td.fs. (203594)
3
   1 and 2 (4)
   from 3 keep 1(1)
4
   future research.mp. (21817)
5
   research need$.mp. (2549)
6
7
   trend$.mp. (147898)
8
   1 and 5 (2)
9
   6 and 1 (0)
10 1 and 7 (14)
11 8 or 4 or 10 (17)
12 from 11 keep 1-2,11-13 (5)
13 further investigation.mp. (26459)
14 1 and 13 (6)
15 from 14 keep 2,4-5 (3)
16 12 or 15 (7)
17 understanding.mp. (243623)
18 1 and 17 (14)
19 from 18 keep 1,3 (2)
20 from 18 keep 1,3,6-11,13 (9)
```

21 19 or 16 or 20 (16)

The broader preliminary literature search in MEDLINE® via Pubmed can be summarized as follows:

	Number identified
"Lactose Intolerance"[Mesh]	2461
"Lactose Intolerance"[Mesh] NOT review NOT comment Limits: Humans, Journal Article, English	1355
"Lactose Intolerance"[Mesh] AND "Epidemiologic Studies"[Mesh] Limits: Humans, English	122
"Lactose Intolerance" [Mesh] Limits: Humans, Randomized Controlled Trial, English	84

Additionally, the Cochrane Central Register of Controlled Trials (CENTRAL) was searched using the terms "lactose OR lactase", which yielded 792 references.

Appendix C. List of Excluded Studies

- 1. Lactase deficiency. N Engl J Med 1965 Nov 11; 273(20):1108-9. Not relevant to key questions
- 2. Synthetic foods and deficiency states. Lancet 1965 Nov 6; 2(7419):937-8. *Not relevant to key questions*
- 3. Primary intestinal lactase deficiency. Nutr Rev 1967 Sep; 25(9):265-70. Not relevant to key questions
- 4. Recurrent abdominal pain. Pediatrics 1970 Dec; 46(6):968-75. Not relevant to key questions
- 5. Correspondence re iron fortified formulas. Pediatrics 1971 Jul; 48(1):152-6 passim. *Not relevant to key questions*
- 6. Background information on lactose and milk intolerance. A statement of the Food and Nutrition Board Division of Biology and Agriculture, National Research Council. Nutr Rev 1972 Aug; 30(8):175-6. *Review*
- 7. Lactose intolerance in Greeks. Lancet 1973 Feb 17; 1(7799):367-8. Not relevant to key *questions*
- 8. American Academy of Pediatrics Committee on Nutrition. Should milk drinking by children be discouraged? Pediatrics 1974 Apr; 53(4):576-82. *Not relevant to key questions*
- 9. Editorial: Lactase deficiency. Lancet 1975 Nov 8; 2(7941):910-1. Editorial
- 10. Editorial: When does lactose malabsorption matter in adults? Br Med J 1975 May 17; 2(5967):351-2. *Editorial*
- 11. Soy-based formulas for infants. Med Lett Drugs Ther 1976 Nov 19; 18(24):104. Not relevant to key questions
- 12. The lactose intolerance test and milk consumption. Nutr Rev 1976 Oct; 34(10):302-4. Not relevant to key questions
- 13. Clinical case presentation: diarrhea following tube feeding. JPEN J Parenter Enteral Nutr 1978; 2(1):41-2. *Not relevant to key questions*
- 14. From the NIH: Recurrent abdominal pain in a healthy school-aged child can be lactose intolerance. JAMA 1979 Dec 14; 242(24):2670. *Not relevant to key questions*
- 15. Metabolic bone disease as a result of lactase deficiency. Nutr Rev 1979 Mar; 37(3):72-3. *Comment*
- Efficacy and indications of ursodeoxycholic acid treatment for dissolving gallstones. A multicenter double-blind trial. Tokyo Cooperative Gallstone Study Group. Gastroenterology Vol 78; 1980: 542-8. Not lactose intolerance study
- 17. Treatment of lactose intolerance. Med Lett Drugs Ther 1981 Jul 24; 23(15):67-8. *Not relevant to key questions*
- 18. Soy-protein formulas: recommendations for use in infant feeding. Pediatrics 1983 Sep; 72(3):359-63. *Not relevant to key questions*
- Nonpharmacological approaches to the control of high blood pressure. Final report of the Subcommittee on Nonpharmacological Therapy of the 1984 Joint National Committee on Detection, Evaluation, and Treatment of High Blood Pressure. Hypertension 1986 May; 8(5):444-67. *Guideline*
- 20. American Academy of Pediatrics Committee on Nutrition: Practical significance of lactose intolerance in children: supplement. Pediatrics 1990 Oct; 86(4):643-4. *Not relevant to key questions*

- 21. Evaluation of an algorithm for the treatment of persistent diarrhoea: a multicentre study. International Working Group on Persistent Diarrhoea. Bulletin of the World Health Organization 1996; 74(5):479-89. *Not relevant to key questions*
- 22. More lactose in your life? Health News 1999 Jan 5; 5(1):6. Not relevant to key questions
- 23. Milk: got proof? We assess the evidence behind the dairy industry's ads and critics' claims. Consum Rep 2001 Sep; 66(9):62-3. *Not relevant to key questions*
- 24. Information from your family doctor. Lactose intolerance. Am Fam Physician 2002 May 1; 65(9):1855-6. *Not relevant to key questions*
- 25. Probiotics: using bacteria to improve health. Harv Health Lett 2002 Mar; 27(5):1-3. Not relevant to key questions
- 26. Why milk matters: questions and answers for professionals. Nutr Clin Care 2003 Oct-Dec; 6(3):140-2. *Review*
- 27. Got milk? No thanks! Up to 20% of Americans believe they're lactose intolerant. Just how intolerant varies with the person and the food. Harv Health Lett 2003 Dec; 29(2):6-7. *Not relevant to key questions*
- 28. Position of the American Dietetic Association and Dietitians of Canada: vegetarian diets. Can J Diet Pract Res 2003 Summer; 64(2):62-81. *Guideline*
- 29. Asthma inhalers may pose risks in the milk-allergic child. Child Health Alert 2005 Jan; 23:1-2. *Not relevant to key questions*
- 30. Lactose intolerance in children and adolescents. Child Health Alert 2006 Oct; 24:3. Not relevant to key questions
- 31. I love milk, but I notice that as I get older I seem to tolerate it less--experiencing gas and bloating. Is this normal? Mayo Clin Womens Healthsource 2006 May; 10(5):10. Not relevant to key questions
- 32. Aalberts JS, Weegels PL, van der Heijden L, et al. Calcium supplementation: effect on blood pressure and urinary mineral excretion in normotensive male lactoovovegetarians and omnivores. Am J Clin Nutr 1988 Jul; 48(1):131-8. *Not eligible outcomes*
- Abate G, Taormina F, Brillante C, et al. [The effects of the carbocalcitonin + arginine-lysine-lactose combination in senile involutional osteoporosis]. Minerva medica Vol 85; 1994: 253-9. Not lactose intolerance study
- 34. Abbas H. A genetic study of lactose digestion in Pakistani families. Indian J Med Sci 1984 Jul; 38(7):129-33. *Not relevant to key questions*
- 35. Abbas H. Primary adult hypolactasia. J Pak Med Assoc 1985 Feb; 35(2):55-7. Not relevant to key questions
- 36. Abbas H, Ahmad M. Persistence of high intestinal lactase activity in Pakistan. Hum Genet 1983; 64(3):277-8. *Not relevant to key questions*
- 37. Abbott WG, Tasman-Jones C. Incidence of acquired primary hypolactasia in three New Zealand racial groups. N Z Med J 1985 Apr 10; 98(776):228-9. *Not relevant to key questions*
- 38. Abdo-Bassols F, Lifshitz F, Del Castillo ED, et al. Transient lactose intolerance in premature infants. Pediatrics 1971 Nov; 48(5):816-21. *Not relevant to key questions*
- 39. Abdulla M. Public health/clinical significance of inorganic chemical elements. Experientia Suppl 1983; 44:339-55. *Not eligible outcomes*
- 40. Abdulla M, Andersson I, Asp NG, et al. Nutrient intake and health status of vegans. Chemical analyses of diets using the duplicate portion sampling technique. Am J Clin Nutr 1981 Nov; 34(11):2464-77. Not relevant to key questions

- 41. Abelow BJ, Holford TR, Insogna KL. Cross-cultural association between dietary animal protein and hip fracture: a hypothesis. Calcif Tissue Int 1992 Jan; 50(1):14-8. *Secondary data analysis*
- 42. Abraham G, Varsha P, Mathew M, et al. Malnutrition and nutritional therapy of chronic kidney disease in developing countries: the Asian perspective. Adv Ren Replace Ther 2003 Jul; 10(3):213-21. *Review*
- 43. Abraham JM, Levin B, Oberholzer VG, et al. Glucose-galactose malabsorption. Arch Dis Child 1967 Dec; 42(226):592-7. *Not relevant to key questions*
- 44. Abramowitz A, Granot E, Tamir I, et al. Two-hour lactose breath hydrogen test. J Pediatr Gastroenterol Nutr 1986 Jan; 5(1):130-3. *Not relevant to key questions*
- 45. Abrams SA, Griffin IJ, Davila PM. Calcium and zinc absorption from lactose-containing and lactose-free infant formulas. The American journal of clinical nutrition Vol 76; 2002: 442-6. *Not lactose intolerance*
- 46. Acheson KJ, Ravussin E, Schoeller DA, et al. Two-week stimulation or blockade of the sympathetic nervous system in man: influence on body weight, body composition, and twenty four-hour energy expenditure. Metabolism: clinical and experimental Vol 37; 1988: 91-8. *Not lactose intolerance study*
- 47. Acosta PB. Availability of essential amino acids and nitrogen in vegan diets. Am J Clin Nutr 1988 Sep; 48(3 Suppl):868-74. *Review*
- 48. Addolorato G, Marsigli L, Capristo E, et al. Anxiety and depression: a common feature of health care seeking patients with irritable bowel syndrome and food allergy. Hepato-Gastroenterology 1998 Sep-Oct; 45(23):1559-64. *No prevalence data*
- 49. Afzal N, Thomson M. Diarrhoea and gastroenteritis in the infant and young child. J Fam Health Care 2002; 12(6):146-50. *Review*
- 50. Agampodi SB, Agampodi TC, Piyaseeli UK. Breastfeeding practices in a public health field practice area in Sri Lanka: a survival analysis. Int Breastfeed J 2007; 2:13. *Not relevant to key questions*
- 51. Agarwal MM, Khandelwal N, Mandal AK, et al. Factors affecting bone mineral density in patients with prostate carcinoma before and after orchidectomy. Cancer 2005 May 15; 103(10):2042-52. *Not eligible target population*
- 52. Agarwal MM, Rana SV, Mandal AK, et al. Lactose intolerance in prostate cancer patients: incidence and associated factors. Scandinavian Journal of Gastroenterology 2008 Mar; 43(3):270-6. *No prevalence data*
- 53. Aggett PJ, More J, Thorn JM, et al. Evaluation of the trace metal supplements for a synthetic low lactose diet. Arch Dis Child 1983 Jun; 58(6):433-7. *Not relevant to key questions*
- 54. Agte V, Chiplonkar S, Joshi N, et al. Apparent absorption of copper and zinc from composite vegetarian diets in young Indian men. Ann Nutr Metab 1994; 38(1):13-9. *Not relevant to key questions*
- 55. Aguilo A, Tauler P, Fuentespina E, et al. Antioxidant diet supplementation influences blood iron status in endurance athletes. International journal of sport nutrition and exercise metabolism Vol 14; 2004: 147-60. *Not lactose intolerance study*
- 56. Agustina R, Lukito W, Firmansyah A, et al. The effect of early nutritional supplementation with a mixture of probiotic, prebiotic, fiber and micronutrients in infants with acute diarrhea in Indonesia. Asia Pacific journal of clinical nutrition Vol 16; 2007: 435-42. *Not lactose intolerance study*

- 57. Ahlskog JE, Muenter MD, Bailey PA, et al. Parkinson's disease monotherapy with controlledrelease MK-458 (PHNO): double-blind study and comparison to carbidopa/levodopa. Clinical neuropharmacology Vol 14; 1991: 214-27. *Not lactose intolerance study*
- 58. Aires CP, Tabchoury CM, Del BCAA, et al. Cariogenicity of sweetners containing lactose in situ study in root dentine (AADR Abstract Annual Meeting March 7-10 2001). Journal of Dental Research Vol 80; 2001: 119 (Abs No 665). *Not lactose intolerance study*
- 59. Aires CP, Tabchoury CP, Del BCAA, et al. Effect of a lactose-containing sweetener on root dentine demineralization in situ. Caries research Vol 36; 2002: 167-9. *Not lactose intolerance study*
- 60. Alarcon P, Montoya R, Perez F, et al. Clinical trial of home available, mixed diets versus a lactose-free, soy-protein formula for the dietary management of acute childhood diarrhea. Journal of pediatric gastroenterology and nutrition Vol 12; 1991: 224-32. *Not lactose intolerance study*
- 61. Albani S, Avanzini MA, Plebani A, et al. Diagnostic value of a lymphocyte stimulation test in cow milk protein intolerance. Ann Allergy 1989 Dec; 63(6 Pt 1):489-92. *Not relevant to key questions*
- 62. Alexander D, Ball MJ, Mann J. Nutrient intake and haematological status of vegetarians and age-sex matched omnivores. Eur J Clin Nutr 1994 Aug; 48(8):538-46. *Not relevant to key questions*
- 63. Alexander FW. Chronic diarrhoea of unknown cause with response to steroids. Proc R Soc Med 1973 Nov; 66(11):1067-8. *Not relevant to key questions*
- 64. Alford SC. Lactose intolerance in Asians. Nature 1969 Feb 8; 221(5180):562-3. *Not relevant to key questions*
- 65. Alfven G. One hundred cases of recurrent abdominal pain in children: diagnostic procedures and criteria for a psychosomatic diagnosis.[erratum appears in Acta Paediatr. 2003 May;92(5):641]. Acta Paediatrica 2003; 92(1):43-9. *No prevalence data*
- 66. Al-Habbal MJ, Al-Habbal Z, Huwez FU. A double-blind controlled clinical trial of mastic and placebo in the treatment of duodenal ulcer. Clin Exp Pharmacol Physiol Vol 11; 1984: 541-4. *Not lactose intolerance study*
- 67. Allan SJ, Kavanagh GM, Herd RM, et al. The effect of inositol supplements on the psoriasis of patients taking lithium: a randomized, placebo-controlled trial. The British journal of dermatology Vol 150; 2004: 966-9. *Not lactose intolerance study*
- 68. Allen UD, McLeod K, Wang EE. Cow's milk versus soy-based formula in mild and moderate diarrhea: a randomized, controlled trial. Acta paediatrica (Oslo, Norway : 1992) Vol 83; 1994: 183-7. *Not relevant to key questions*
- 69. Alm L. Effect of fermentation on lactose, glucose, and galactose content in milk and suitability of fermented milk products for lactose intolerant individuals. J Dairy Sci 1982 Mar; 65(3):346-52. *Not relevant to key questions*
- 70. Almeida JA, Kim R, Stoita A, et al. Lactose malabsorption in the elderly: role of small intestinal bacterial overgrowth. Scandinavian Journal of Gastroenterology 2008; 43(2):146-54. *Ineligible number of subjects*
- 71. Almendingen K, Trygg K, Hofstad B, et al. Results from two repeated 5 day dietary records with a 1 y interval among patients with colorectal polyps. European journal of clinical nutrition Vol 55; 2001: 374-9. *Not lactose intolerance study*
- 72. Almy TP. Editorial: Evolution, lactase levels, and global hunger. N Engl J Med 1975 May 29; 292(22):1183-4. *Editorial*

- 73. Alpers DH, Gerber JE. Monosaccharide inhibition of human intestinal lactase. J Lab Clin Med 1971 Aug; 78(2):265-74. *Not relevant to key questions*
- 74. Al-Sanae H, Saldanha W, Sugathan TN, et al. Comparison of lactose intolerance in healthy Kuwaiti and Asian volunteers. Medical Principles & Practice 2003 Jul-Sep; 12(3):160-3. *Ineligible number of subjects*
- 75. Alvarez-Coca J, Perez-Miranda M, Iritia M, et al. Usefulness of urinary galactose for diagnosis of hypolactasia. J Clin Gastroenterol 1996 Jul; 23(1):79-80. Not relevant to key questions
- 76. Alves MN, Ferrari-Auarek WM, Pinto KM, et al. Effects of caffeine and tryptophan on rectal temperature, metabolism, total exercise time, rate of perceived exertion and heart rate. Brazilian journal of medical and biological research = Revista brasileira de pesquisas médicas e biológicas / Sociedade Brasileira de Biofísica ... [et al.] Vol 28; 1995: 705-9. Not lactose intolerance study
- 77. Alzate H, Gonzalez H, Guzman J. Lactose intolerance in South American Indians. Am J Clin Nutr 1969 Feb; 22(2):122-3. *Not relevant to key questions*
- 78. Ambroszkiewicz J, Klemarczyk W, Gajewska J, et al. Serum concentration of biochemical bone turnover markers in vegetarian children. Adv Med Sci 2007; 52:279-82. *Not eligible exposure*
- 79. Ameen VZ, Powell GK. Quantitative fecal carbohydrate excretion in premature infants. The American journal of clinical nutrition Vol 49; 1989: 1238-42. *Not lactose intolerance study*
- 80. Ameen VZ, Shivpuri C, King RC. Total fecal carbohydrate (CHO) and short chain fatty acid (SCFA) excretion in prematures fed 100% lactose (L) vs 50% lactose plus 50% glucose polymers (GP). Pediatric Research Vol 23; 1988: 297a. *Not lactose intolerance study*
- 81. Anand AN, Seshadri S. A quantitative model for prediction of iron bioavailability from Indian meals: an experimental study. Int J Food Sci Nutr 1995 Nov; 46(4):335-42. *Not eligible outcomes*
- 82. Anderson B, Vullo C. Did malaria select for primary adult lactase deficiency? Gut 1994 Oct; 35(10):1487-9. *Not relevant to key questions*
- 83. Anderson TW, Reid DB. A double-blind trial of vitamin E in angina pectoris. The American journal of clinical nutrition Vol 27; 1974: 1174-8. *Not lactose intolerance study*
- 84. Andersson DE, Nygren A. Four cases of long-standing diarrhoea and colic pains cured by fructose-free diet--a pathogenetic discussion. Acta Med Scand 1978; 203(1-2):87-92. *Not relevant to key questions*
- 85. Andersson-Wenckert I, Blomquist HK, Fredrikzon B. Oral health in coeliac disease and cow's milk protein intolerance. Swed Dent J 1984; 8(1):9-14. *Not relevant to key questions*
- 86. Andiran F, Dayi S, Mete E. Cows milk consumption in constipation and anal fissure in infants and young children. J Paediatr Child Health 2003 Jul; 39(5):329-31. *Not relevant to key questions*
- 87. Andrews BF, Cook LN. Low birth-weight infants fed a new carbohydrate-free formula with different sugars. I. Growth and clinical course. The American journal of clinical nutrition Vol 22; 1969: 845-50. *Not lactose intolerance study*
- 88. Angelides AG, Davidson M. Lactose intolerance and diarrhea: are they related? Pediatr Ann 1985 Jan; 14(1):62-3, 6-7, 70-1 passim. *Not relevant to key questions*
- 89. Anh NT, Thuc TK, Welsh JD. Lactose malabsorption in adult Vietnamese. Am J Clin Nutr 1977 Apr; 30(4):468-9. Not relevant to key questions

- 90. Anonymous. Intal compound for asthma. Drug & Therapeutics Bulletin Vol 6; 1968: 37-8. *Not lactose intolerance study*
- 91. Ansari Z, Malik AS, Dutta AK, et al. Prevalence of sugar intolerance in diarrhoea of infancy and childhood. Indian Pediatrics 1979 Oct; 16(10):879-85. *No prevalence data*
- 92. Anslow JA, Balm TK, Hooper JW, et al. Minimization of gastric damage with enteric-coated aspirin granules compared to buffered aspirin. Pharmacology Vol 30; 1985: 40-4. *Not lactose intolerance study*
- 93. Anthoni S, Elg P, Haahtela T, et al. Should milk-specific IgE antibodies be measured in adults in primary care? Scandinavian Journal of Primary Health Care 2008 Dec; 26(4):197-202. *No prevalence data*
- 94. Antia FP. Lactase deficiency a realistic approach. J Assoc Physicians India 1979 Feb; 27(2):152-4. *Not relevant to key questions*
- 95. Antonowicz I, Reddy V, Khaw KT, et al. Lactase deficiency in patients with cystic fibrosis. Pediatrics 1968 Sep; 42(3):492-500. *Not relevant to key questions*
- 96. Arashima S, Matsuda I, Sato N, et al. Intestinal disaccharidase activity in an infant with lactose intolerance. Helv Paediatr Acta 1971 Jun; 26(2):215-9. *Not relevant to key questions*
- 97. Araya M, Baiocchi N, Espinoza J, et al. Persistent diarrhoea in the community. Characteristics and risk factors. Acta Paediatr Scand 1991 Feb; 80(2):181-9. *Not relevant to key questions*
- 98. Ariyoshi Y, Ota K, Taguchi T, et al. [Anti-emetic effect and safety of ondansetron tablet in double-blind comparison with placebo]. Gan to kagaku ryoho. Cancer & chemotherapy Vol 19; 1992: 2057-70. *Not lactose intolerance study*
- 99. Arlettaz A, Portier H, Lecoq AM, et al. Effects of short-term prednisolone intake during submaximal exercise. Medicine and science in sports and exercise Vol 39; 2007: 1672-8. *Not lactose intolerance study*
- 100. Armitstead J, Kelly D, Walker-Smith J. Evaluation of infant feeding in acute gastroenteritis. Journal of pediatric gastroenterology and nutrition Vol 8; 1989: 240-4. *Not relevant to key questions*
- 101. Arnold AJ, Simpson JG, Jones HE, et al. Suppression of histamine-induced pruritus by hydroxyzine and various neuroleptics. Journal of the American Academy of Dermatology Vol 1; 1979: 509-12. *Not lactose intolerance study*
- 102. Aro A, Pelkonen R, Leino U. Glucose and insulin responses to meals containing milk, lactose, glucose or fructose in subjects with non-insulin-dependent diabetes. Diabète & métabolisme Vol 13; 1987: 603-6. *Not relevant to key questions*
- 103. Arola H. The strip test for hypolactasia also works without ethanol. Scand J Gastroenterol 1988 Sep; 23(7):851-5. *Not relevant to key questions*
- 104. Arola H, Koivula T, Jokela H, et al. Simple urinary test for lactose malabsorption. Lancet 1982 Sep 4; 2(8297):524-5. *Not relevant to key questions*
- 105. Arola H, Koivula T, Jokela H, et al. Comparison of indirect diagnostic methods for hypolactasia. Scand J Gastroenterol 1988 Apr; 23(3):351-7. *Not relevant to key questions*
- 106. Arola H, Koivula T, Jokela H, et al. Strip test is reliable in common prevalences of hypolactasia. Scandinavian Journal of Gastroenterology 1987 May; 22(4):509-12. *No prevalence data*
- 107. Arola H, Sillanaukee P, Aine E, et al. Galactitol is not a cause of senile cataract. Graefes Arch Clin Exp Ophthalmol 1992; 230(3):240-2. *Not relevant to key questions*

- 108. Arrigoni E, Marteau P, Briet F, et al. Tolerance and absorption of lactose from milk and yogurt during short-bowel syndrome in humans. Am J Clin Nutr 1994 Dec; 60(6):926-9. *Not relevant to key questions*
- 109. Arthur AB, Clayton BE, Cottom DG, et al. Importance of disaccharide intolerance in the treatment of coeliac disease. Lancet 1966 Jan 22; 1(7430):172-4. *Not relevant to key questions*
- 110. Arunachalam K, Gill HS, Chandra RK. Enhancement of natural immune function by dietary consumption of Bifidobacterium lactis (HN019). European journal of clinical nutrition 2000 Mar; 54(3):263-7. *Not relevant to key questions*
- 111. Arvanitakis C, Chen GH, Folscroft J, et al. Lactase deficiency--a comparative study of diagnostic methods. American Journal of Clinical Nutrition 1977 Oct; 30(10):1597-602. *Ineligible number of subjects*
- 112. Ashraf H, Ahmed S, Fuchs GJ, et al. Persistent diarrhoea: associated infection and response to a low lactose diet. Journal of tropical pediatrics 2002 Jun; 48(3):142-8. *Not relevant to key questions*
- 113. Asmawi MZ, Seppo L, Vapaatalo H, et al. Hypolactasia & lactose intolerance among three ethnic groups in Malaysia. Indian Journal of Medical Research 2006 Dec; 124(6):697-704. *Not eligible test for lactose malabsorption*
- 114. Asp NG. Human small-intestinal -galactosidases. Separation and characterization of three forms of an acid -galactosidase. Biochem J 1971 Jan; 121(2):299-308. *Not relevant to key questions*
- 115. Asp NG, Berg NO, Dahlqvist A, et al. The activity of three different small-intestinal galactosidases in adults with and without lactase deficiency. Scand J Gastroenterol 1971; 6(8):755-62. Not relevant to key questions
- 116. Asp NG, Dahlqvist A. Multiplicity of intestinal beta-galactosidases. Contribution of each enzyme to the total lactase activity in normal and lactose-intolerant patients. Acta Paediatr Scand 1971 May; 60(3):364-5. *Not relevant to key questions*
- 117. Asp NG, Dahlqvist A. Human small intestine -galactosidases: specific assay of three different enzymes. Anal Biochem 1972 Jun; 47(2):527-38. *Not relevant to key questions*
- 118. Asp NG, Dahlqvist A. Intestinal beta-galactosidases in adult low lactase activity and in congenital lactase deficiency. Enzyme 1974; 18(1):84-102. *Not relevant to key questions*
- 119. Asp NG, Dahlqvist A, Koldovsky O. Human small-intestinal beta-galactosidases. Separation and characterization of one lactase and one hetero beta-galactosidase. Biochem J 1969 Sep; 114(2):351-9. *Not relevant to key questions*
- 120. Asp NG, Dahlqvist A, Kuitunen P, et al. Complete deficiency of brush-border lactase in congenital lactose malabsorption. Lancet 1973 Aug 11; 2(7824):329-30. *Not relevant to key questions*
- 121. Atkins D, Briss PA, Eccles M, et al. Systems for grading the quality of evidence and the strength of recommendations II: pilot study of a new system. BMC Health Serv Res 2005 Mar 23; 5(1):25. *Not relevant to key questions*
- 122. Atkins D, Eccles M, Flottorp S, et al. Systems for grading the quality of evidence and the strength of recommendations I: critical appraisal of existing approaches The GRADE Working Group. BMC Health Serv Res 2004 Dec 22; 4(1):38. *Not relevant to key questions*
- 123. Auld G, Boushey CJ, Bock MA, et al. Perspectives on intake of calcium-rich foods among Asian, Hispanic, and white preadolescent and adolescent females. J Nutr Educ Behav 2002 Sep-Oct; 34(5):242-51. *Not eligible outcomes*

- 124. Auricchio S. Lactase deficiency phenotype has not been selected by malaria.[comment]. Italian Journal of Gastroenterology & Hepatology 1998 Oct; 30(5):494-5. *No prevalence data*
- 125. Aurisicchio LN, Pitchumoni CS. Lactose intolerance. Recognizing the link between diet and discomfort. Postgraduate Medicine 1994 1994 Jan; 95(1):113-6. *Not original research*
- 126. Avni EF, Van Gansbeke D, Rodesch P, et al. Sonographic demonstration of malabsorption in neonates. J Ultrasound Med 1986 Feb; 5(2):85-7. *Not relevant to key questions*
- 127. Aziz EM. Neonatal pneumatosis intestinalis associated with milk intolerance. Am J Dis Child 1973 Apr; 125(4):560-2. *Not relevant to key questions*
- 128. Babb RR. Coffee, sugars, and chronic diarrhea. Why a dietary history is important. Postgrad Med 1984 Jun; 75(8):82, 6-7. Not relevant to key questions
- 129. Baer D. Lactase deficiency and yogurt. Soc Biol 1970 Jun; 17(2):143. Not relevant to key questions
- 130. Bahk YW, Ahn GS. Lactose intolerance in the Koreans. Mod Med Asia 1977 Mar; 13(3):7-8. *Not relevant to key questions*
- 131. Bahna SL. Cow's milk allergy versus cow milk intolerance. Annals of Allergy, Asthma, & Immunology 2002 Dec; 89(6 Suppl 1):56-60. *No prevalence data*
- 132. Bain HW. Chronic vague abdominal pain in children. Pediatr Clin North Am 1974 Nov; 21(4):991-1000. Not relevant to key questions
- 133. Bakan R, Birmingham CL, Aeberhardt L, et al. Dietary zinc intake of vegetarian and nonvegetarian patients with anorexia nervosa. Int J Eat Disord 1993 Mar; 13(2):229-33. *Not relevant to key questions*
- 134. Bakken AF. Letter: Intestinal lactase deficiency as a factor in the diarrhea of light-treated jaundiced infants. N Engl J Med 1976 Mar 11; 294(11):615. *Not relevant to key questions*
- 135. Bakken AF. Temproary intestinal lactase deficiency in light-treated jaundiced infants. Acta Paediatr Scand 1977 Jan; 66(1):91-6. *Not relevant to key questions*
- 136. Bakken AF. The application of the "Lojda" method for intestinal lactase in intestinal biopsies from jaundiced newborn infants. Histochemistry 1977 Mar 4; 51(2-3):253-5. *Not relevant to key questions*
- 137. Bakken AF, Motzfeldt C. Intestinal lactase deficiency in newborns with cystic fibrosis-dietary consequences. Monogr Paediatr 1979; 10:5-7. *Not relevant to key questions*
- 138. Bakry F, Sunoto, Hendardji H, et al. The severity of lactose intolerance in Indonesian children. Paediatr Indones 1973 Jul-Aug; 13(7):185-90. *Not relevant to key questions*
- 139. Balanza E, Taboada G. The frequency of lactase phenotypes in Aymara children. J Med Genet 1985 Apr; 22(2):128-30. *Not relevant to key questions*
- 140. Ball D, Maughan RJ. Blood and urine acid-base status of premenopausal omnivorous and vegetarian women. Br J Nutr 1997 Nov; 78(5):683-93. *Not eligible outcomes*
- 141. Balslev I, Kramhoft J, Backer OG. Lactose malabsorption before and after truncal and selective vagotomy. Scand J Gastroenterol Suppl 1971; 9:71-4. *Not relevant to key questions*
- 142. Bampoe V, Sapsford RJ, Avigad S, et al. Lactase degradation by human enteric bacteria. Lancet 1979 Jul 21; 2(8134):125-7. Not relevant to key questions
- 143. Banai J, Surjan L, Szanto I, et al. Jejunoscopic lactose provocation. Gastroenterol Jpn 1984 Apr; 19(2):127-30. *Not relevant to key questions*
- 144. Bandera EV, Kushi LH, Moore DF, et al. Consumption of animal foods and endometrial cancer risk: a systematic literature review and meta-analysis. Cancer Causes Control 2007 Nov; 18(9):967-88. *Not eligible outcomes*

- 145. Barbeau A, Mars H, Botez MI, et al. Amantadine-HCl (Symmetrel) in the management of Parkinson's disease: a double-blind cross-over study. Canadian Medical Association journal Vol 105; 1971: 42-6 passim. *Not lactose intolerance study*
- 146. Barillas C, Solomons NW. Effective reduction of lactose maldigestion in preschool children by direct addition of beta-galactosidases to milk at mealtime. Pediatrics 1987 May; 79(5):766-72. Not relevant to key questions
- 147. Barillas-Mury C, Solomons NW. Test-retest reproducibility of hydrogen breath test for lactose maldigestion in preschool children. J Pediatr Gastroenterol Nutr 1987 Mar-Apr; 6(2):281-5. Not relevant to key questions
- 148. Barnes GL. Management of sugar intolerance in children. N Z Med J 1976 Mar 10; 83(559):149-51. *Not relevant to key questions*
- 149. Barnes GL, Doyle LW, Hewson PH, et al. A randomised trial of oral gammaglobulin in lowbirth-weight infants infected with rotavirus. Lancet Vol 1; 1982: 1371-3. *Not lactose intolerance study*
- 150. Baron ML. Assisting families in making appropriate feeding choices: cow's milk protein allergy versus lactose intolerance. Pediatr Nurs 2000 Sep-Oct; 26(5):516-20. *Not relevant to key questions*
- 151. Barr RG, Hanley J, Patterson DK, et al. Breath hydrogen excretion in normal newborn infants in response to usual feeding patterns: evidence for "functional lactase insufficiency" beyond the first month of life. Journal of Pediatrics 1984 Apr; 104(4):527-33. *Ineligible number of subjects*
- 152. Barr RG, Kushner DC. Roentgenographic observation of gas-fluid levels in the colon of children with abdominal pain and malabsorption of lactose. Can Med Assoc J 1985 May 15; 132(10):1158-60. *Not relevant to key questions*
- 153. Barr RG, Watkins JB, Perman JA. Mucosal function and breath hydrogen excretion: comparative studies in the clinical evaluation of children with nonspecific abdominal complaints. Pediatrics 1981 Oct; 68(4):526-33. *Not relevant to key questions*
- 154. Barr RG, Wooldridge J, Hanley J. Effects of formula change on intestinal hydrogen production and crying and fussing behavior. J Dev Behav Pediatr 1991 Aug; 12(4):248-53. *Not relevant to key questions*
- 155. Barrett-Connor E, Chang JC, Edelstein SL. Coffee-associated osteoporosis offset by daily milk consumption. The Rancho Bernardo Study. Jama 1994 Jan 26; 271(4):280-3. *Not eligible outcomes*
- 156. Barrie H. Lactose malabsorption. Dev Med Child Neurol 1977 Jun; 19(3):402-3. Not relevant to key questions
- 157. Barsotti G, Morelli E, Cupisti A, et al. A low-nitrogen low-phosphorus Vegan diet for patients with chronic renal failure. Nephron 1996; 74(2):390-4. *Not eligible target population*
- 158. Bartholomew C, Pong OY. Lactose intolerance in East Indians of Trinidad. Trop Geogr Med 1976 Dec; 28(4):336-8. *Not relevant to key questions*
- 159. Bartlett K, Dobson JV, Eastham E. A new method for the detection of hydrogen in breath and its application to acquired and inborn sugar malabsorption. Clin Chim Acta 1980 Dec 8; 108(2):189-94. *Not relevant to key questions*

- 160. Bartrop RW, Hull D. Transient lactose intolerance in infancy. Arch Dis Child 1973 Dec; 48(12):963-6. *Not relevant to key questions*
- 161. Basford RL, Henry JB. Lactose intolerance in the adult. Postgrad Med 1967 Jan; 41(1):A70-7. Not relevant to key questions
- 162. Basran GS, Darbyshire JH, Nunn AJ, et al. Inhaled lactose-free sodium cromoglycate powder in the treatment of recurrent asthma. British journal of diseases of the chest Vol 78; 1984: 254-60. Not lactose intolerance study
- 163. Bassindale T, Cowan DA, Dale S, et al. Effects of oral administration of androstenedione on plasma androgens in young women using hormonal contraception. The Journal of clinical endocrinology and metabolism Vol 89; 2004: 6030-8. *Not lactose intolerance study*
- 164. Batar I. Study of the efficacy of combined ColpoCleaner and Diflucan therapy. Magyar Noorvosok Lapja Vol 65; 2002: 41-4. *Not lactose intolerance study*
- 165. Bates CJ, Evans PH, Allison G, et al. Biochemical indices and neuromuscular function tests in rural Gambian schoolchildren given a riboflavin, or multivitamin plus iron, supplement. The British journal of nutrition Vol 72; 1994: 601-10. *Not lactose intolerance study*
- 166. Bayar N, Böke B, Turan E, et al. Efficacy of amitriptyline in the treatment of subjective tinnitus. The Journal of otolaryngology Vol 30; 2001: 300-3. *Not lactose intolerance study*
- 167. Bayless TM. Recognition of lactose intolerance. Hosp Pract 1976 Oct; 11(10):97-102. Not relevant to key questions
- 168. Bayless TM. Lactose intolerance in the adolescent. J Adolesc Health Care 1982 Aug; 3(1):65-8. Not relevant to key questions
- 169. Bayless TM, Huang SS. Inadequate intestinal digestion of lactose. Am J Clin Nutr 1969 Mar; 22(3):250-6. *Not relevant to key questions*
- 170. Bayless TM, Huang SS. Recurrent abdominal pain due to milk and lactose intolerance in school-aged children. Pediatrics 1971 Jun; 47(6):1029-32. *Not relevant to key questions*
- 171. Bayless TM, Paige DM. Lactose intolerance. Curr Concepts Nutr 1979; 8:79-90. Not relevant to key questions
- 172. Bayless TM, Paige DM, Ferry GD. Lactose intolerance and milk drinking habits. Gastroenterology 1971 Apr; 60(4):605-8. *Not relevant to key questions*
- 173. Bayless TM, Partin JS, Rosensweig NS. Absence of milk antibodies in milk intolerance in adults. JAMA 1967 Jul 3; 201(1):128. *Not relevant to key questions*
- 174. Bayless TM, Rosensweig NS. A racial difference in incidence of lactase deficiency. A survey of milk intolerance and lactase deficiency in healthy adult males. JAMA 1966 Sep 19; 197(12):968-72. *Not relevant to key questions*
- 175. Bayless TM, Rosensweig NS, Christopher N, et al. Milk intolerance and lactose tolerance tests. Gastroenterology 1968 Mar; 54(3):475-7. *Not relevant to key questions*
- 176. Bayless TM, Rothfeld B, Massa C, et al. Lactose and milk intolerance: clinical implications. N Engl J Med 1975 May 29; 292(22):1156-9. *Not eligible test for lactose malabsorption*
- 177. Beal D, Gillis JS. Methylphenidate hydrochloride and judgmental behavior in hyperkinetic children. Curr Ther Res, Clin Exp Vol 26; 1979: 931-9. *Not lactose intolerance study*
- 178. Beau JP, Fontaine O, Garenne M. Management of malnourished children with acute diarrhoea and sugar intolerance. J Trop Pediatr 1989 Dec; 35(6):281-4. *Not relevant to key questions*
- 179. Beau JP, Fontaine O, Garenne M. Management of malnourished children with acute diarrhoea and sugar intolerance. J Trop Pediatr 1990 Apr; 36(2):86-9. *Not relevant to key questions*

- 180. Beck IT, Da Costa LR, Beck M. Sugar absorption by small bowel biopsy samples from patients with primary lactase deficiency and with adult celiac disease. Am J Dig Dis 1976 Nov; 21(11):946-52. *Not relevant to key questions*
- 181. Bedine MS, Bayless TM. Intolerance of small amounts of lactose by individuals with low lactase levels. Gastroenterology 1973 Nov; 65(5):735-43. *Not relevant to key questions*
- 182. Beeken WL. Remediable defects in Crohn disease: a prospective study of 63 patients. Archives of Internal Medicine 1975 May; 135(5):686-90. *No prevalence data*
- 183. Beeken WL, Kanich RE. Microbial flora of the upper small bowel in Crohn's disease. Gastroenterology 1973 Sep; 65(3):390-7. *Not relevant to key questions*
- 184. Beilin LJ, Burke V. Vegetarian diet components, protein and blood pressure: which nutrients are important? Clin Exp Pharmacol Physiol 1995 Mar; 22(3):195-8. *Review*
- 185. Bell RR, Draper HH, Bergan JG. Sucrose, lactose, and glucose tolerance in northern Alaskan Eskimos. Am J Clin Nutr 1973 Nov; 26(11):1185-90. *Not relevant to key questions*
- 186. Bellati U, Liberati M. [Experience regarding the use of arginine-lysine-lactose treatment in menopausal osteoporosis]. Minerva medica Vol 85; 1994: 327-32. *Not lactose intolerance study*
- 187. Benetos A, Xiao YY, Cuche JL, et al. Arterial effects of salt restriction in hypertensive patients. A 9-week, randomized, double-blind, crossover study. Journal of hypertension Vol 10; 1992: 355-60. Not lactose intolerance study
- 188. Bengtsson U, Knutson TW, Knutson L, et al. Increased levels of hyaluronan and albumin after intestinal challenge in adult patients with cow's milk intolerance. Clinical and experimental allergy : journal of the British Society for Allergy and Clinical Immunology Vol 26; 1996: 96-103. *Not relevant to key questions*
- 189. Ben-Yoseph Y, Momoi T, Baylerian MS, et al. Km defect in neuraminidase of dysmorphic type sialidosis with and without beta-galactosidase deficiency. Clin Chim Acta 1982 Aug 18; 123(3):233-40. *Not relevant to key questions*
- 190. Berezin S, Bhole A, Wu TC, et al. Abdominal distention associated with lactose malabsorption in a premature infant. N Y State J Med 1985 May; 85(5):227. *Not relevant to key questions*
- 191. Berezin S, Schwarz SM, Glassman M, et al. Gastrointestinal milk intolerance of infancy.[see comment]. American Journal of Diseases of Children 1989 Mar; 143(3):361-2. *Ineligible number of subjects*
- 192. Berg A, Eriksson M, Barany F, et al. Hydrogen concentration in expired air analyzed with a new hydrogen sensor, plasma glucose rise, and symptoms of lactose intolerance after oral administration of 100 gram lactose. Scand J Gastroenterol 1985 Sep; 20(7):814-22. *Not relevant to key questions*
- 193. Berg NO, Borulf S, Jakobsson I, et al. How to approach the child suspected of malabsorption. Experience from a prospective investigation of suspected malabsorption in children 1968-1976 in Malmo. Acta Paediatr Scand 1978 Jul; 67(4):403-11. Not relevant to key questions
- 194. Berg NO, Dahlqvist A, Lindberg T. A boy with severe infantile gastrogen lactose intolerance and acquired lactase deficiency. Acta Paediatrica Scandinavica 1979 Sep; 68(5):751-8. *Ineligible number of subjects*
- 195. Berg SB. Think before you drink milk. Dent Assist 1986 Jul-Aug; 55(4):21-2. Comment
- 196. Bergoz R, Griessen M, Infante F, et al. Significance of duodenal disaccharidases. A comparative study of duodenal and jejunal values. Digestion 1981; 22(2):108-12. *Not relevant to key questions*

- 197. Berkey CS, Rockett HR, Willett WC, et al. Milk, dairy fat, dietary calcium, and weight gain: a longitudinal study of adolescents. Arch Pediatr Adolesc Med 2005 Jun; 159(6):543-50. *Not eligible outcomes*
- 198. Berlin CM, Jr., Tinker DE. Kwashiorker in a child in central Pennsylvania. A seven-year follow-up. American Journal of Diseases of Children 1982 Sep; 136(9):822-4. *Not relevant to key questions*
- 199. Bernardes-Silva CF, Pereira AC, de Fatima Alves da Mota G, et al. Lactase persistence/nonpersistence variants, C/T_13910 and G/A_22018, as a diagnostic tool for lactose intolerance in IBS patients. Clin Chim Acta 2007 Nov-Dec; 386(1-2):7-11. *Not relevant to key questions*
- 200. Bernhardt MK, Southard KA, Batterson KD, et al. The effect of preemptive and/or postoperative ibuprofen therapy for orthodontic pain. American journal of orthodontics and dentofacial orthopedics : official publication of the American Association of Orthodontists, its constituent societies, and the American Board of Orthodontics Vol 120; 2001: 20-7. *Not lactose intolerance study*
- 201. Bernier GM, Gunderman JR, Ruymann FB. Kappa-chain deficiency. Blood 1972 Dec; 40(6):795-805. *Not relevant to key questions*
- 202. Bernstein CN, Ament M, Artinian L, et al. Milk tolerance in adults with ulcerative colitis. Am J Gastroenterol 1994 Jun; 89(6):872-7. *Not relevant to key questions*
- 203. Bernstein JA, Bernstein DI, Stauder T, et al. A cross-sectional survey of sensitization to Aspergillus oryzae-derived lactase in pharmaceutical workers. Journal of Allergy & Clinical Immunology 1999 Jun; 103(6):1153-7. *No prevalence data*
- 204. Berry GT, Nissim I, Gibson JB, et al. Quantitative assessment of whole body galactose metabolism in galactosemic patients. European journal of pediatrics 1997 Aug; 156(Suppl 1):S43-9. *Not relevant to key questions*
- 205. Besigye E, Kajubi SK. Experience with a radiological method of diagnosing lactase deficiency. East Afr Med J 1969 Oct; 46(10):564-71. *Not relevant to key questions*
- 206. Bhan MK, Arora NK, Ghai OP, et al. Lactose and milk intolerance in recurrent abdominal pain of childhood. Indian J Pediatr 1982 Mar-Apr; 49(397):199-202. *Not relevant to key questions*
- 207. Bhan MK, Arora NK, Khoshoo V, et al. Comparison of a lactose-free cereal-based formula and cow's milk in infants and children with acute gastroenteritis. Journal of pediatric gastroenterology and nutrition Vol 7; 1988: 208-13. *Not relevant to key questions*
- 208. Bhatia BD, Banerjee D, Agarwal DK, et al. Dietary intakes of urban and rural pregnant, lactating and non-pregnant, non-lactating vegetarian women of Varanasi. Indian J Med Res 1981 Nov; 74:680-7. *Not eligible outcomes*
- 209. Bhatnagar R, Sharma YR, Vajpayee RB, et al. Does milk have a cataractogenic effect? Weighing of clinical evidence. Digestive Diseases & Sciences 1989 Nov; 34(11):1745-50. *No prevalence data*
- 210. Bhatnagar S, Bhan MK, Singh KD, et al. Efficacy of milk-based diets in persistent diarrhea: a randomized, controlled trial. Pediatrics Vol 98; 1996: 1122-6. *Not relevant to key questions*
- 211. Bhattacharya RD, Patel TS, Pandya CB. Reference values of urinary electrolyte excretion in respect of a vegetarian diet. A chronobiological study. Panminerva Med 1985 Apr-Jun; 27(2):83-7. Not eligible outcomes
- 212. Bhttacharyya AK, Chaudhuri AD, Chatterjee S, et al. Milk intolerance in irritable colon syndrome. Bull Calcutta Sch Trop Med 1971 Jul; 19(3):55-6. *Not relevant to key questions*

- 213. Bhutta ZA, Nizami SQ, Isani Z. Lactose intolerance in persistent diarrhoea during childhood: the role of a traditional rice-lentil (Khitchri) and yogurt diet in nutritional management. J Pak Med Assoc 1997 Jan; 47(1):20-4. *Not relevant to key questions*
- 214. Bianchi Porro G, Parente F, Sangaletti O. Lactose intolerance in adults with chronic unspecific abdominal complaints. Hepato-Gastroenterology 1983 Dec; 30(6):254-7. *Not population based study*
- 215. Bianchi Porro G, Petrillo M, Parente F, et al. Recurrent abdominal pain and lactose intolerance. Br Med J (Clin Res Ed) 1981 Aug 15; 283(6289):501. *Not relevant to key questions*
- 216. Biar J. Milk intolerance. J Med Liban 1969; 22(1):66-71. Not relevant to key questions
- 217. Biddulph J. Standardized management of diarrhoea in young children. Paediatr Indones 1971 Sep-Oct; 11(5):37-46. *Not relevant to key questions*
- 218. Bilir S. Acquired disaccharide intolerance in children with malnutrition. Am J Clin Nutr 1972 Jul; 25(7):664-71. *Not relevant to key questions*
- 219. Biller JA, King S, Rosenthal A, et al. Efficacy of lactase-treated milk for lactose-intolerant pediatric patients. J Pediatr 1987 Jul; 111(1):91-4. *Not relevant to key questions*
- 220. Binder HJ. The pathophysiology of diarrhea. Hosp Pract (Off Ed) 1984 Oct; 19(10):107-13, 16-8. *Not lactose intolerance study*
- 221. Binder JH, Gryboski JD, Thayer WR, Jr., et al. Intolerance to milk in ulcerative colitis. A preliminary report. Am J Dig Dis 1966 Nov; 11(11):858-64. *Not relevant to key questions*
- 222. Binnington HB, Keating JP, Ternberg JL. Proceedings: Gastroschisis. Arch Surg 1974 Apr; 108(4):455-9. Not relevant to key questions
- 223. Binns J, Stevens HNE, McEwen J, et al. The tolerability of multiple oral doses of Pulsincapregistered trade mark capsules in healthy volunteers. Journal of Controlled Release. Vol 38; 1996: 151-8. *Not lactose intolerance study*
- 224. Birch EE, Castan~eda YS, Wheaton DH, et al. Visual maturation of term infants fed longchain polyunsaturated fatty acid-supplemented or control formula for 12 months. American Journal of Clinical Nutrition Vol 81; 2005: 871-9. *Not lactose intolerance study*
- 225. Bircher J, Haemmerli UP, Williams R. Lactulose in the treatment of portal-systemic encephalopathy. Report of a symposium. Gastroenterology Vol 58; 1970: 595-7. *Not lactose intolerance study*
- 226. Birkhed D, Fuchs G. Influence of sugar content in soft bread on pH of human dental plaque. Acta Odontologica Scandinavica Vol 33; 1975: 59-66. *Not lactose intolerance study*
- 227. Birkhed D, Imfeld T, Edwardsson S. pH changes in human dental plaque from lactose and milk before and after adaptation. Caries-Res Vol 27; 1993: 43-50. *Not lactose intolerance study*
- 228. Birlouez-Aragon I, Ravelontseheno L, Villate-Cathelineau B, et al. Disturbed galactose metabolism in elderly and diabetic humans is associated with cataract formation. J Nutr 1993 Aug; 123(8):1370-6. *Not relevant to key questions*
- 229. Biskup H, Heine WE, Wutzke KD. Gastric emptying and intestinal transit time of high- and low caloric formulas. Aktuelle Ernahrungsmedizin Vol 24; 1999: 238-41. *Not lactose intolerance study*
- 230. Bjarnason I. Intestinal permeability. Gut 1994 Jan; 35(1 Suppl):S18-22. Not relevant to key questions

- 231. Blair J, Fitzgerald JF. Non-specific infantile diarrhea. J Indiana State Med Assoc 1973 Sep; 65(9):791-3. *Not relevant to key questions*
- 232. Blair J, Fitzgerald JF. Treatment of nonspecific diarrhea in infants. Clin Pediatr (Phila) 1974 Apr; 13(4):333-4. *Not relevant to key questions*
- 233. Blaney DJ, Cook CH. Topical use of tetracycline in the treatment of acne: a double-blind study comparing topical and oral tetracycline therapy and placebo. Archives of dermatology Vol 112; 1976: 971-3. *Not lactose intolerance study*
- 234. Blankenship RM, Greenburg BR, Lucas RN, et al. Familial sea-blue histiocytes with acid phosphatemia. A syndrome resembling Gaucher disease: the Lewis variant. JAMA 1973 Jul 2; 225(1):54-6. *Not eligible target population*
- 235. Blass EM. Milk-induced hypoalgesia in human newborns. Pediatrics Vol 99; 1997: 825-9. *Not relevant to key questions*
- 236. Blum AL, Haemmerli UP, Lorenz-Meyer H. Is phlorizin or its aglycon the inhibitor of intestinal glucose transport? A study in normal and lactase deficient man. Eur J Clin Invest 1975 Jun 12; 5(3):285-8. *Not relevant to key questions*
- 237. Blumenthal I, Kelleher J, Littlewood JM. Recurrent abdominal pain and lactose intolerance in childhood. Br Med J (Clin Res Ed) 1981 Jun 20; 282(6281):2013-4. *Not relevant to key questions*
- 238. Bode JC. [Lactose enemas plus placebo tablets vs neomycin tablets plus starch enemas in acute portal systemic encephalopathy A double-blind randomized contolled study]. Zeitschrift für Gastroenterologie Vol 19; 1981: 744. *Not lactose intolerance study*
- 239. Bode S, Gudmand-Hoyer E. Incidence and clinical significance of lactose malabsorption in adult coeliac disease. Scand J Gastroenterol 1988 May; 23(4):484-8. *Not relevant to key questions*
- 240. Bodlaj G, Stocher M, Hufnagl P, et al. Genotyping of the lactase-phlorizin hydrolase -13910 polymorphism by LightCycler PCR and implications for the diagnosis of lactose intolerance. Clin Chem 2006 Jan; 52(1):148-51. *Not relevant to key questions*
- 241. Boellner SW, Beard AG, Panos TC. Impairment of intestinal hydrolysis of lactose in newborn infants. Pediatrics 1965 Oct; 36(4):542-50. *Not relevant to key questions*
- 242. Boey CC. Lactase deficiency among Malaysian children with recurrent abdominal pain. Journal of Paediatrics & Child Health 2001 Apr; 37(2):157-60. *Ineligible number of subjects*
- 243. Bohmer CJ, Tuynman HA. The clinical relevance of lactose malabsorption in irritable bowel syndrome. European Journal of Gastroenterology & Hepatology 1996 Oct; 8(10):1013-6. *Ineligible number of subjects*
- 244. Bojarski C, Epple HJ, Kirstein FW, et al. Patients with dyspepsia benefit from eradication of Helicobacter pylori if other organic causes for dyspepsia were carefully ruled out. Zeitschrift für Gastroenterologie Vol 38; 2000: 211-9. *Not lactose intolerance study*
- 245. Bolin TD. Use of oral sodium cromoglycate in persistent diarrhoea. Gut Vol 21; 1980: 848-50. *Not lactose intolerance study*
- 246. Bolin TD, Crane GG, Davis AE. Lactose intolerance in various ethnic groups in South-East Asia. Australas Ann Med 1968 Nov; 17(4):300-6. *Not relevant to key questions*
- 247. Bolin TD, Davis AE. Asian lactose intolerance and its relation to intake of lactose. Nature 1969 Apr 26; 222(5191):382-3. Not relevant to key questions
- 248. Bolin TD, Davis AE. Lactose intolerance in Australian-born Chinese. Australas Ann Med 1970 Feb; 19(1):40-1. Not relevant to key questions
- 249. Bolin TD, Davis AE. Primary lactase deficiency: genetic or acquired? Gastroenterology 1972

Feb; 62(2):355-7. Not relevant to key questions

- 250. Bolin TD, Davis AE, Duncombe VM. A prospective study of persistent diarrhoea. Australian & New Zealand Journal of Medicine 1982 Feb; 12(1):22-6. *No prevalence data*
- 251. Bolin TD, Davis AE, Levey J, et al. Aboriginal health on Mornington Island, 1972. Med J Aust 1975 Feb 22; 1(3 Suppl):29-31. *Not relevant to key questions*
- 252. Bolin TD, Davis AE, Seah CS, et al. Lactose intolerance in Singapore. Gastroenterology 1970 Jul; 59(1):76-84. *Not relevant to key questions*
- 253. Bond JH, Levitt MD. Quantitative measurement of lactose absorption. Gastroenterology 1976 Jun; 70(6):1058-62. *Not relevant to key questions*
- 254. Bondesson E, Asking L, Borgström L, et al. In vitro and in vivo aspects of quantifying intrapulmonary deposition of a dry powder radioaerosol. International journal of pharmaceutics Vol 232; 2002: 149-56. *Not lactose intolerance study*
- 255. Bondesson E, Bengtsson T, Borgström L, et al. Dose delivery late in the breath can increase dry powder aerosol penetration into the lungs. Journal of aerosol medicine : the official journal of the International Society for Aerosols in Medicine Vol 18; 2005: 23-33. *Not lactose intolerance study*
- 256. Boner AL, Niero E, Grigolini C, et al. Inhibition of exercise-induced asthma by three forms of sodium cromoglycate. European journal of respiratory diseases Vol 66; 1985: 21-4. *Not lactose intolerance study*
- 257. Bongers ME, de LF, Reitsma JB, et al. The clinical effect of a new infant formula in term infants with constipation: a double-blind, randomized cross-over trial. Nutrition journal Vol 6; 2007: 8. *Not lactose intolerance*
- 258. Booth IW. Dietary management of acute diarrhoea in childhood. Lancet 1993 Apr 17; 341(8851):996-7. *Not relevant to key questions*

- 259. Borg M, Phillips AD, Smith MW, et al. Enteric disease in early childhood inhibits microvillus expression by potential stem cells. Clin Sci (Lond) 1993 Apr; 84(4):377-9. Not relevant to key questions
- 260. Born P, Sekatcheva M, Rosch T, et al. Carbohydrate malabsorption in clinical routine: a prospective observational study. Hepato-Gastroenterology 2006 Sep-Oct; 53(71):673-7. *Ineligible number of subjects*
- 261. Bosch S, Kalde S, Kuhlbusch R, et al. Treatment of lactose intolerance with a new aspergillus lactose preparation. Aktuelle Ernahrungsmedizin Klinik Und Praxis. Vol 20; 1995: 310-5. *Not relevant to key questions*
- 262. Bose DP, Welsh JD. Lactose malabsorption in Oklahoma Indians. Am J Clin Nutr 1973 Dec; 26(12):1320-2. *Ineligible number of subjects*
- 263. Bott C, Rudolph MW, Schneider AR, et al. In vivo evaluation of a novel pH- and time-based multiunit colonic drug delivery system. Alimentary pharmacology & therapeutics Vol 20; 2004: 347-53. *Not lactose intolerance study*
- 264. Boudraa G, Benbouabdellah M, Hachelaf W, et al. Effect of feeding yogurt versus milk in children with acute diarrhea and carbohydrate malabsorption. Journal of pediatric gastroenterology and nutrition Vol 33; 2001: 307-13. *Not relevant to key questions*
- 265. Boudraa G, Touhami M, Pochart P, et al. Effect of feeding yogurt versus milk in children with persistent diarrhea. Journal of pediatric gastroenterology and nutrition Vol 11; 1990: 509-12. *Not relevant to key questions*
- 266. Boudraa GBM, Soltana R, Touhami M. Effets compares du yaourt et du lait, au cours des diarrhees prolongees du nourrisson et de l'enfant, avec malabsorption ou intolerance au lactose. Arch Fr Pediatr Vol 49; 1992: 583-. *Not relevant to key questions*
- 267. Bourlioux P, Bouley C, Ashwell M. New aspects of the functionalities of probiotics. Forum Nutr 2003; 56:355-6. *Not relevant to key questions*
- 268. Bowen J, Noakes M, Trenerry C, et al. Energy intake, ghrelin, and cholecystokinin after different carbohydrate and protein preloads in overweight men. The Journal of clinical endocrinology and metabolism Vol 91; 2006: 1477-83. *Not lactose intolerance study*
- 269. Bowie MD. Effect of lactose-induced diarrhoea on absorption of nitrogen and fat. Arch Dis Child 1975 May; 50(5):363-6. *Not relevant to key questions*
- 270. Bowie MD, Hill ID, Mann MD. Response of severe infantile diarrhoea to soya-based feeds. South African medical journal = Suid-Afrikaanse tydskrif vir geneeskunde Vol 73; 1988: 343-5. *Not relevant to key questions*
- 271. Boyd LD, Palmer C, Dwyer JT. Managing oral health related nutrition issues of high risk infants and children. J Clin Pediatr Dent 1998 Fall; 23(1):31-6. *Not relevant to key questions*
- 272. Bozzani A, Penagini R, Velio P, et al. Lactose malabsorption and intolerance in Italians. Clinical implications. Dig Dis Sci 1986 Dec; 31(12):1313-6. *Not relevant to key questions*
- 273. Bradfield RB, Jelliffe DB, Ifekwunigwe A. Letter: Milk intolerance and mainutrition. Lancet 1975 Aug 16; 2(7929):325. *Not relevant to key questions*
- 274. Braham R, Dawson B, Goodman C. The effect of glucosamine supplementation on people experiencing regular knee pain. British journal of sports medicine Vol 37; 2003: 45-9; discussion 9. *Not lactose intolerance study*
- 275. Brand J, Mitchell JD. Faecal fat losses and cow's milk lactose. Lancet 1980 Jan 26; 1(8161):207. *Not relevant to key questions*
- 276. Brand JC, Darnton-Hill I. Lactase deficiency in Australian school children. Medical Journal of Australia 1986 Oct 6; 145(7):318-22. *Ineligible number of subjects*

- 277. Brand JC, Darnton-Hill I, Gracey MS, et al. Lactose malabsorption in Australian Aboriginal children. American Journal of Clinical Nutrition 1985 Mar; 41(3):620-2. *Ineligible number of subjects*
- 278. Brand JC, Gracey MS, Spargo RM, et al. Lactose malabsorption in Australian Aborigines. Am J Clin Nutr 1983 Mar; 37(3):449-52. *Not relevant to key questions*
- 279. Brand JC, Miller JJ, Vorbach EA, et al. A trial of lactose hydrolysed milk in Australian Aboriginal children. Med J Aust 1977 Nov 26; 2(4 Suppl):10-3. *Not relevant to key questions*
- 280. Brasseur D, Mandelbaum I, Vis HL. Effects of an episode of severe malnutrition and age on lactose absorption by recovered infants and children. Am J Clin Nutr 1980 Feb; 33(2):177-9. *Not relevant to key questions*
- 281. Brink EJ, van BEC, Dekker PR, et al. Urinary excretion of magnesium and calcium as an index of absorption is not affected by lactose intake in healthy adults. The British journal of nutrition Vol 69; 1993: 863-70. *Not eligible target population*
- 282. Brockis JG, Levitt AJ, Cruthers SM. The effects of vegetable and animal protein diets on calcium, urate and oxalate excretion. Br J Urol 1982 Dec; 54(6):590-3. *Not eligible outcomes*
- 283. Bronsky E, Bucholtz GA, Busse WW, et al. Comparison of inhaled albuterol powder and aerosol in asthma. The Journal of allergy and clinical immunology Vol 79; 1987: 741-7. *Not lactose intolerance study*
- 284. Broom J, Jones K. Causes and prevention of diarrhoea in patients receiving enteral nutritional support. J Hum Nutr 1981 Apr; 35(2):123-7. *Not relevant to key questions*
- 285. Brouwers FM, Van Der Werf S, Bleijenberg G, et al. The effect of a polynutrient supplement on fatigue and physical activity of patients with chronic fatigue syndrome: a double-blind randomized controlled trial. QJM 2002 Oct; 95(10):677-83. *Not lactose intolerance*
- 286. Brown KH. Dietary management of acute diarrheal disease: contemporary scientific issues. Journal of Nutrition 1994 Aug; 124(8 Suppl):1455S-60S. *Not original research*
- 287. Brown KH, Black RE, Parry L. The effect of diarrhea on incidence of lactose malabsorption among Bangladeshi children. Am J Clin Nutr 1980 Oct; 33(10):2226-7. Not relevant to key questions
- 288. Brown KH, Gastañaduy AS, Saavedra JM, et al. Effect of continued oral feeding on clinical and nutritional outcomes of acute diarrhea in children. The Journal of pediatrics Vol 112; 1988: 191-200. *Not lactose intolerance study*
- 289. Brown KH, Khatun M, Parry L, et al. Nutritional consequences of low dose milk supplements consumed by lactose-malabsorbing children. American Journal of Clinical Nutrition 1980 May; 33(5):1054-63. *Ineligible number of subjects*
- 290. Brown KH, Parry L, Khatun M, et al. Lactose malabsorption in Bangladeshi village children: relation with age, history of recent diarrhea, nutritional status, and breast feeding. American Journal of Clinical Nutrition 1979 Sep; 32(9):1962-9. *Not eligible test for lactose malabsorption*
- 291. Brown KH, Peerson JM, Fontaine O. Use of nonhuman milks in the dietary management of young children with acute diarrhea: a meta-analysis of clinical trials. Pediatrics 1994 Jan; 93(1):17-27. *Not relevant to key questions*
- 292. Brown KH, Perez F, Gastañaduy AS. Clinical trial of modified whole milk, lactosehydrolyzed whole milk, or cereal-milk mixtures for the dietary management of acute childhood diarrhea. Journal of pediatric gastroenterology and nutrition Vol 12; 1991: 340-50. *Not relevant to key questions*

- 293. Brown KH, Perez F, Peerson JM, et al. Effect of dietary fiber (soy polysaccharide) on the severity, duration, and nutritional outcome of acute, watery diarrhea in children. Pediatrics Vol 92; 1993: 241-7. *Not lactose intolerance study*
- 294. Brown PT, Bergan JG. The dietary status of "new" vegetarians. J Am Diet Assoc 1975 Nov; 67(5):455-9. *Not eligible outcomes*
- 295. Brown RS, Di SPT, Beaver WT, et al. The administration of folic acid to institutionalized epileptic adults with phenytoin-induced gingival hyperplasia. A double-blind, randomized, placebo-controlled, parallel study. Oral surgery, oral medicine, and oral pathology Vol 71; 1991: 565-8. *Not lactose intolerance study*
- 296. Bruening K, Kemp FW, Simone N, et al. Dietary calcium intakes of urban children at risk of lead poisoning. Environ Health Perspect 1999 Jun; 107(6):431-5. *Not eligible target population*
- 297. Brummer RJ, Karibe M, Stockbrugger RW. Lactose malabsorption. Optimalization of investigational methods. Scandinavian Journal of Gastroenterology Supplement 1993; 200:65-9. *No prevalence data*
- 298. Brunser O, Araya M, Espinoza J, et al. [Trial of milk with low-lactose contents in acute diarrhea]. Rev Chil Pediatr Vol 61; 1990: 94-9. *Not English language*
- 299. Bryant GD, Chu YK, Lovitt R. Incidence and aetiology of lactose intolerance. Med J Aust 1970 Jun 27; 1(26):1285-8. *Not relevant to key questions*
- 300. Buchanan GR, Martin V, Levine PH, et al. The effects of "anti-platelet" drugs on bleeding time and platelet aggregation in normal human subjects. American journal of clinical pathology Vol 68; 1977: 355-9. *Not lactose intolerance study*
- 301. Buchman AL, Moukarzel AA, Bhuta S, et al. Parenteral nutrition is associated with intestinal morphologic and functional changes in humans. Jpen: Journal of Parenteral & Enteral Nutrition Vol 19; 1995: 453-60. *Not relevant to key questions*
- 302. Bueno MA. Protriptyline: relationship between plasma concentrations and the clinical effect in depressed male patients. <ORIGINAL> PROTRIPTILINA: RELACION ENTRE LAS CONCENTRACIONES PLASMATICAS Y EL EFECTO CLINICO EN PACIENTES HOMBRES DEPRIMIDOS. Revcolombpsiquiatr Vol 5; 1976: 431-8. *Not lactose intolerance study*
- 303. Buhac I, Balint JA. Practical therapeutics. Diarrhea and constipation. Am Fam Physician 1975 Nov; 12(5):149-59. *Not relevant to key questions*
- 304. Bujanover Y, Schwartz G, Milbauer B, et al. Lactose malabsorption is not a cause of diarrhea during phototherapy. J Pediatr Gastroenterol Nutr 1985 Apr; 4(2):196-8. *Not relevant to key questions*
- 305. Bulhoes AC, Goldani HA, Oliveira FS, et al. Correlation between lactose absorption and the C/T-13910 and G/A-22018 mutations of the lactase-phlorizin hydrolase (LCT) gene in adult-type hypolactasia. Braz J Med Biol Res 2007 Nov; 40(11):1441-6. *Not relevant to key questions*
- 306. Bull NL, Barber SA. Food and nutrient intakes of vegetarians in Britain. Hum Nutr Appl Nutr 1984 Aug; 38(4):288-93. *Not relevant to key questions*
- 307. Buller HA, Grand RJ. Lactose intolerance. Annual Review of Medicine 1990; 41:141-8. Not original research
- 308. Buning C, Genschel J, Jurga J, et al. Introducing genetic testing for adult-type hypolactasia. Digestion 2005; 71(4):245-50. *Not relevant to key questions*

- 309. Buning C, Ockenga J, Kruger S, et al. The C/C(-13910) and G/G(-22018) genotypes for adult-type hypolactasia are not associated with inflammatory bowel disease. Scandinavian Journal of Gastroenterology 2003 May; 38(5):538-42. *No prevalence data*
- 310. Burger J, Kirchner M, Bramanti B, et al. Absence of the lactase-persistence-associated allele in early Neolithic Europeans. Proc Natl Acad Sci U S A 2007 Mar 6; 104(10):3736-41. *Not eligible target population*
- 311. Burgin-Wolff A, Bertele RM, Berger R, et al. A reliable screening test for childhood celiac disease: fluorescent immunosorbent test for gliadin antibodies. A prospective multicenter study. Journal of Pediatrics 1983 May; 102(5):655-60. No prevalence data
- 312. Burke V. Gastrointestinal symptoms and cow's milk allergy. Aust Paediatr J 1972 Oct; 8(5):231-2. *Not relevant to key questions*
- 313. Bursey RF. Burning issues. A guide for patients. Lactose intolerance. Can J Gastroenterol 1999 Mar; 13(2):107. *Not relevant to key questions*
- 314. Burton BK, Ben-Yoseph Y, Nadler HL. Lactosyl ceramidosis: deficient activity of neutral beta-galactosidase in liver and cultivated fibroblasts? Clin Chim Acta 1978 Sep 15; 88(3):483-93. Not relevant to key questions
- 315. Busk HE, Dahlerup B, Lytzen T, et al. The incidence of lactose malabsorption in ulcerative colitis. Scandinavian Journal of Gastroenterology 1975; 10(3):263-5. *No prevalence data*
- 316. Buttery JE, Ratnaike RN. Can ethanol be omitted from the lactose absorption test? Clin Biochem 1995 Dec; 28(6):599-601. *Not relevant to key questions*
- 317. Buttery JE, Ratnaike RN, Chamberlain BR. A visual screening method for lactose maldigestion. Ann Clin Biochem 1994 Nov; 31 (Pt 6):566-7. *Not relevant to key questions*
- 318. Bye A, Kaasa S, Ose T, et al. The influence of low fat, low lactose diet on diarrhoea during pelvic radiotherapy. Clin-Nutr Vol 11; 1992: 147-53. *Not relevant to key questions*
- 319. Bye A, Ose T, Kaasa S. The effect of a low fat, low lactose diet on nutritional status during pelvic radiotherapy. Clin-Nutr Vol 12; 1993: 89-95. *Not relevant to key questions*
- 320. Bye A, Ose T, Kaasa S. Quality of life during pelvic radiotherapy. Acta obstetricia et gynecologica Scandinavica Vol 74; 1995: 147-52. *Not eligible target population*
- 321. Bye A, Ose T, Kaasa S. Food choice and nutrient intake among patients on a low-fat, lowlactose diet: Experience from a prospective randomized study. Journal of Human Nutrition & Dietetics Vol 12; 1999: 273-85. *Not eligible target population*
- 322. Bye A, Ose T, Sundfor K, et al. Effect of low-lactose/low-fat diet during pelvic radiotherapy [abstract]. Clin-Nutr Vol 10; 1991: 12-3. *Not relevant to key questions*
- 323. Bye A, Tropé C, Loge JH, et al. Health-related quality of life and occurrence of intestinal side effects after pelvic radiotherapy--evaluation of long-term effects of diagnosis and treatment. Acta oncologica (Stockholm, Sweden) Vol 39; 2000: 173-80. *Not eligible target population*
- 324. Bye C, Clubley M, Peck AW. Drowsiness, impaired performance and tricyclic antidepressants drugs. British journal of clinical pharmacology Vol 6; 1978: 155-62. *Not lactose intolerance study*
- 325. Bye CE, Claridge R, Peck AW, et al. Evidence for tolerance to the central nervous effects of the histamine antagonist, triprolidine, in man. Eur J Clin Pharmacol Vol 12; 1977: 181-6. *Not lactose intolerance study*
- 326. Bye CE, Clubley M, Henson T, et al. Changes in the human light reflex as a measure of the anticholinergic effects of drugs. A comparison with other measures. European journal of clinical pharmacology Vol 15; 1979: 21-5. *Not lactose intolerance study*

- 327. Byers KG, Savaiano DA. The myth of increased lactose intolerance in African-Americans. J Am Coll Nutr 2005 Dec; 24(6 Suppl):569S-73S. *Review*
- 328. Caballero B, Solomons NW, Torun B. Fecal reducing substances and breath hydrogen excretion as indicators of carbohydrate malabsorption. J Pediatr Gastroenterol Nutr 1983; 2(3):487-90. *Not relevant to key questions*
- 329. Caballero B, Solomons NW, Torun B, et al. Calcium metabolism in children recovering from severe protein-energy malnutrition. Journal of pediatric gastroenterology and nutrition Vol 5; 1986: 740-5. *Not lactose intolerance study*
- 330. Cade JE, Burley VJ, Greenwood DC. The UK Women's Cohort Study: comparison of vegetarians, fish-eaters and meat-eaters. Public Health Nutr 2004 Oct; 7(7):871-8. *Not eligible outcomes*
- 331. Caldwell EF, Mayor LR, Thomas MG, et al. Diet and the frequency of the alanine:glyoxylate aminotransferase Pro11Leu polymorphism in different human populations. Hum Genet 2004 Nov; 115(6):504-9. *Not relevant to key questions*
- 332. Caldwell JL, Prazinko BF, Rowe T, et al. Improving daytime sleep with temazepam as a countermeasure for shift lag. Aviation, space, and environmental medicine Vol 74; 2003: 153-63. *Not lactose intolerance study*
- 333. Calkins BM, Whittaker DJ, Nair PP, et al. Diet, nutrition intake, and metabolism in populations at high and low risk for colon cancer. Nutrient intake. Am J Clin Nutr 1984 Oct; 40(4 Suppl):896-905. Not eligible outcomes
- 334. Calloway DH, Chenoweth WL. Utilization of nutrients in milk- and wheat-based diets by men with adequate and reduced abilities to absorb lactose. I. Energy and nitrogen. Am J Clin Nutr 1973 Sep; 26(9):939-51. *Not relevant to key questions*
- 335. Calloway DH, Murphy EL, Bauer D. Determination of lactose intolerance by breath analysis. Am J Dig Dis 1969 Nov; 14(11):811-5. *Not relevant to key questions*
- 336. Cammà C, Fiorello F, Tinè F, et al. Lactitol in treatment of chronic hepatic encephalopathy. A meta-analysis. Digestive diseases and sciences Vol 38; 1993: 916-22. *Not lactose intolerance study*
- 337. Campbell AK, Waud JP, Matthews SB. The molecular basis of lactose intolerance. Sci Prog 2005; 88(Pt 3):157-202. *Not relevant to key questions*
- 338. Candan S, Sapci T, Turkmen M, et al. Sucralfate in accelerating post-tonsillectomy wound healing. Marmara Medical Journal Vol 10; 1997: 79-83. *Not lactose intolerance study*
- 339. Capano G, Guandalini S, Guarino A, et al. Enteric infections, cow's milk intolerance and parenteral infections in 118 consecutive cases of acute diarrhoea in children. Eur J Pediatr 1984 Sep; 142(4):281-5. *Not relevant to key questions*
- 340. Capel LH, McKelvie P. Disodium cromoglycate in hayfever. Lancet Vol 1; 1971: 575-6. *Not lactose intolerance study*
- 341. Cappello G, Spezzaferro M, Grossi L, et al. Peppermint oil (Mintoil) in the treatment of irritable bowel syndrome: a prospective double blind placebo-controlled randomized trial. Dig Liver Dis 2007 Jun; 39(6):530-6. *Not lactose intolerance*
- 342. Capristo E, Mingrone G, Addolorato G, et al. Effect of a vegetable-protein-rich polymeric diet treatment on body composition and energy metabolism in inactive Crohn's disease. Eur J Gastroenterol Hepatol 2000 Jan; 12(1):5-11. *Not relevant to key questions*
- 343. Cardinal BJ, Engels HJ. Ginseng does not enhance psychological well-being in healthy, young adults: results of a double-blind, placebo-controlled, randomized clinical trial. Journal of the American Dietetic Association Vol 101; 2001: 655-60. *Not lactose intolerance study*

- 344. Carey WB. "Colic"--primary excessive crying as an infant-environment interaction. Pediatric clinics of North America 1984 Oct; 31(5):993-1005. *Review*
- 345. Carlson SJ, Rogers RR, Lombard KA. Effect of a lactase preparation on lactose content and osmolality of preterm and term infant formulas. JPEN J Parenter Enteral Nutr 1991 Sep-Oct; 15(5):564-6. *Not relevant to key questions*
- 346. Carpentier G, D'Hondt F, Molla AM, et al. Lactose intolerance following measles. Lancet 1970 Oct 3; 2(7675):725-6. *Not relevant to key questions*
- 347. Carrera E, Nesheim MC, Crompton DW. Lactose maldigestion in Ascaris-infected preschool children. American Journal of Clinical Nutrition 1984 Feb; 39(2):255-64. *Ineligible number of subjects*
- 348. Carrier J, Fernandez-Bolanos M, Robillard R, et al. Effects of caffeine are more marked on daytime recovery sleep than on nocturnal sleep. Neuropsychopharmacology : official publication of the American College of Neuropsychopharmacology Vol 32; 2007: 964-72. *Not lactose intolerance study*
- 349. Carroccio A, Montalto G, Custro N, et al. Evidence of very delayed clinical reactions to cow's milk in cow's milk-intolerant patients. Allergy 2000 Jun; 55(6):574-9. *Not lactose intolerance*
- 350. Carroccio A, Scalici C, Maresi E, et al. Chronic constipation and food intolerance: a model of proctitis causing constipation. Scandinavian Journal of Gastroenterology 2005 Jan; 40(1):33-42. *Ineligible number of subjects*
- 351. Carter JP, Furman T, Hutcheson HR. Preeclampsia and reproductive performance in a community of vegans. South Med J 1987 Jun; 80(6):692-7. *Not relevant to key questions*
- 352. Casaburi R, Briggs DD, Jr., Donohue JF, et al. The spirometric efficacy of once-daily dosing with tiotropium in stable COPD: A 13-week multicenter trial. Chest Vol 118; 2000: 1294-302. *Not lactose intolerance study*
- 353. Casellas F, Malagelada JR. Applicability of short hydrogen breath test for screening of lactose malabsorption. Dig Dis Sci 2003 Jul; 48(7):1333-8. *Not relevant to key questions*
- 354. Caskey DA, Payne-Bose D, Welsh JD, et al. Effects of age on lactose malabsorption in Oklahoma Native Americans as determined by breath H2 analysis. Am J Dig Dis 1977 Feb; 22(2):113-6. *Not relevant to key questions*
- 355. Caspary WF. Breath tests. Clin Gastroenterol 1978 May; 7(2):351-74. Not relevant to key questions
- 356. Caspary WF. Diarrhoea associated with carbohydrate malabsorption. Clin Gastroenterol 1986 Jul; 15(3):631-55. *Not relevant to key questions*
- 357. Castiglia PT. Lactose intolerance. J Pediatr Health Care 1994 Jan-Feb; 8(1):36-8. Not relevant to key questions
- 358. Castillo-Durán C, Perales CG, Hertrampf ED, et al. Effect of zinc supplementation on development and growth of Chilean infants. The Journal of pediatrics Vol 138; 2001: 229-35. *Not lactose intolerance study*
- 359. Castillo-Duran C, Solomons NW. Studies on the bioavailability of zinc in humans. IX. Interaction of beef-zinc with iron, calcium and lactose. Nutrition Research Vol 11; 1991: 429-38. Not lactose intolerance study
- 360. Castillo-Duran C, Venegas G, Villalobos JC, et al. Trace mineral balance in acute diarrhea of infants. Association to etiological agents and lactose content of formula. Nutrition Research Vol 18; 1998: 799-808. *Not relevant to key questions*

- 361. Cavaliere H, Medeiros-Neto G. The anorectic effect of increasing doses of L-tryptophan in obese patients. Eating and weight disorders : EWD Vol 2; 1997: 211-5. *Not lactose intolerance study*
- 362. Cavalli-Sforza LT, Menozzi P, Strata A. A model and program for study of a tolerance curve: application to lactose absorption tests. Int J Biomed Comput 1983 Jan; 14(1):31-41. *Not relevant to key questions*
- 363. Cavalli-Sforza LT, Strata A, Barone A, et al. Primary adult lactose malabsorption in Italy: regional differences in prevalence and relationship to lactose intolerance and milk consumption. American Journal of Clinical Nutrition 1987 Apr; 45(4):748-54. *Not eligible test for lactose malabsorption*
- 364. Ceriani R, Zuccato E, Fontana M, et al. Lactose malabsorption and recurrent abdominal pain in Italian children. J Pediatr Gastroenterol Nutr 1988 Nov-Dec; 7(6):852-7. *Not relevant to key questions*
- 365. Ceuterick C, Martin JJ. Diagnostic role of skin or conjunctival biopsies in neurological disorders. An update. J Neurol Sci 1984 Aug; 65(2):179-91. *Not relevant to key questions*
- 366. Chakrabarti AK, Johnson SC, Samantray SK, et al. Osteomalacia, myopathy and basilar impression. J Neurol Sci 1974 Oct; 23(2):227-35. *Not eligible target population*
- 367. Chalfin D, Holt PR. Lactase deficiency in ulcerative colitis, regional enteritis, and viral hepatitis. Am J Dig Dis 1967 Jan; 12(1):81-7. *Not relevant to key questions*
- 368. Challacombe DN, Richardson JM, Edkins S. Anaerobic bacteria and deconjugated bile salts in the upper small intestine of infants with gastrointestinal disorders. Acta Paediatr Scand 1974 Jul; 63(4):581-7. *Not relevant to key questions*
- 369. Chan GM, McMurry M, Westover K, et al. Effects of increased dietary calcium intake upon the calcium and bone mineral status of lactating adolescent and adult women. Am J Clin Nutr 1987 Aug; 46(2):319-23. *Not eligible outcomes*
- 370. Chandra RK, Pawa RR, Ghai OP. Sugar intolerance in malnourished infants and children. Br Med J 1968 Dec 7; 4(5631):611-3. *Not relevant to key questions*
- 371. Chandra RK, Pawa RR, Ghai OP. Disaccharide intolerance in the aetiology of chronic and-or recurrent diarrhoea in young children. Indian J Med Res 1969 Apr; 57(4):713-7. *Not relevant to key questions*
- 372. Chandra RK, Singh G, Shridhara B. Effect of feeding whey hydrolysate, soy and conventional cow milk formulas on incidence of atopic disease in high risk infants. Annals of allergy Vol 63; 1989: 102-6. *Not relevant to key questions*
- 373. Chandrasekaran R, Kumar V, Moorthy B. Combined lactose-D-xylose tolerance test in infancy. Digestion 1976; 14(3):281-4. *Not relevant to key questions*
- 374. Chang MH, Hsu HY, Chen CJ, et al. Lactose malabsorption and small-intestinal lactase in normal Chinese children. J Pediatr Gastroenterol Nutr 1987 May-Jun; 6(3):369-72. Not relevant to key questions
- 375. Chao CK, Sibley E. PCR-RFLP genotyping assay for a lactase persistence polymorphism upstream of the lactase-phlorizin hydrolase gene. Genet Test 2004 Summer; 8(2):190-3. *Not relevant to key questions*
- 376. Charney M, McCracken RD. Intestinal lactase deficiency in adult nonhuman primates: implications for selection pressures in man. Soc Biol 1971 Dec; 18(4):416-21. *Not relevant to key questions*

- 377. Cheetham PS. An explanation for variations in the clinical and biochemical symptoms of lysosomal-enzyme deficiency diseases such as GM1 gangliosidosis [proceedings]. Biochem Soc Trans 1979 Oct; 7(5):980-2. *Not relevant to key questions*
- 378. Cheetham PS, Dance NE, Robinson D. A benign deficiency of typeB beta-galactosidase in human liver. Clin Chim Acta 1978 Feb 1; 83(1-2):67-74. *Not relevant to key questions*
- 379. Chen F, Cole P, Mi Z, et al. Dietary trace elements and esophageal cancer mortality in Shanxi, China. Epidemiology 1992 Sep; 3(5):402-6. *Not eligible outcomes*
- 380. Chen ST, Domala Z. Milk tolerance among malnourished school children in Malaysia. Asia Pac J Public Health 1989; 3(4):274-7. *Not relevant to key questions*
- 381. Cherry FF, Cooper MD, Stewart RA, et al. Cow versus soy formulas. Comparative evaluation in normal infants. Am J Dis Child 1968 Jun; 115(6):677-92. *Not relevant to key questions*
- 382. Chesta J, Antezana C. [Effects of neomycin on intestinal digestion, absorption and fermentation of carbohydrates in patients with liver cirrhosis: evidence for an alternative therapeutic mechanism in hepatic encephalopathy]. Revista médica de Chile Vol 122; 1994: 365-71. Not lactose intolerance study
- 383. Chiang BL, Sheih YH, Wang LH, et al. Enhancing immunity by dietary consumption of a probiotic lactic acid bacterium (Bifidobacterium lactis HN019): optimization and definition of cellular immune responses. European journal of clinical nutrition Vol 54; 2000: 849-55. *Not relevant to key questions*
- 384. Chilson BD, Knickrehm ME. Nutrient intake of college students under two systems of board charges--a la carte vs. contract. J Am Diet Assoc 1973 Nov; 63(5):543-5. *Not eligible outcomes*
- 385. Chintu C, Simukoko RB, Snook CR. Lactose tolerance tests in normal healthy Zambian children--a preliminary report. J Trop Med Hyg 1978 Feb-Mar; 81(2-3):46-7. *Not relevant to key questions*
- 386. Cho E, Smith-Warner SA, Spiegelman D, et al. Dairy foods, calcium, and colorectal cancer: a pooled analysis of 10 cohort studies. J Natl Cancer Inst 2004 Jul 7; 96(13):1015-22. *Not eligible outcomes*
- 387. Cho YW, Oh SY, Han HC, et al. Comparative bronchodilatory activity of cetiedil citrate monohydrate, theophylline, orciprenaline and placebo in adult asthmatics. International journal of clinical pharmacology and biopharmacy Vol 16; 1978: 402-7. *Not lactose intolerance study*
- 388. Choi YK, Johlin FC, Jr., Summers RW, et al. Fructose intolerance: an under-recognized problem. American Journal of Gastroenterology 2003 Jun; 98(6):1348-53. *No prevalence data*
- 389. Choy EH, Scott DL, Kingsley GH, et al. Control of rheumatoid arthritis by oral tolerance. Arthritis and rheumatism Vol 44; 2001: 1993-7. *Not lactose intolerance study*
- 390. Christensen MF. Prevalence of lactose intolerance in children with recurrent abdominal pain. Archives of Disease in Childhood 1978 Aug; 53(8):693. *Not original research*
- 391. Christensen MF. Prevalence of lactose intolerance in children with recurrent abdominal pain. Pediatrics 1980 Mar; 65(3):681-2. *No prevalence data*
- 392. Christman NT, Hamilton LH. A new chromatographic instrument for measuring trace concentrations of breath-hydrogen. J Chromatogr 1982 May 14; 229(2):259-65. *Not relevant to key questions*

- 393. Christomanou H, Jaffe S, Martinius J, et al. Biochemical, genetic, psychometric, and neuropsychological studies in heterozygotes of a family with globoid cell leucodystrophy (Krabbe's disease). Hum Genet 1981; 58(2):179-83. *Not relevant to key questions*
- 394. Christopher NL, Bayless TM. Role of the small bowel and colon in lactose-induced diarrhea. Gastroenterology 1971 May; 60(5):845-52. *Not relevant to key questions*
- 395. Chua CP. A rational approach to infant feeding in the management of sugar intolerance associated with infantile enteritis. Med J Malaysia 1975 Dec; 30(2):98-101. *Not relevant to key questions*
- 396. Chua KL, Seah CS. Lactose intolerance: hereditary or acquired? Effect of prolonged milk feeding. Singapore Med J 1973 Mar; 14(1):29-33. *Not relevant to key questions*
- 397. Chugh JC, Dhatt PS, Singh H, et al. Disaccharide intolerance & ICC. VII. Effect of steroid therapy on lactosuria. Indian Pediatr 1987 Feb; 24(2):163-5. *Not relevant to key questions*
- 398. Chung CM, Kong YF. No evidence of lactase deficiency related to phototherapy of jaundiced infants. N Engl J Med 1976 Dec 23; 295(26):1483. *Not relevant to key questions*
- 399. Chung MH, McGill DB. Lactase deficiency in Orientals. Gastroenterology 1968 Feb; 54(2):225-6. *Not relevant to key questions*
- 400. Cicco R, Holzman IR, Brown DR, et al. Glucose polymer tolerance in premature infants. Pediatrics 1981 Apr; 67(4):498-501. *Not relevant to key questions*
- 401. Ciclitira PJ, Machell RJ, Farthing JG, et al. Double-blind controlled trial of cimetidine in the healing of gastric ulcer. Gut Vol 20; 1979: 730-4. *Not lactose intolerance study*
- 402. Cirla AM, Sforza N, Roffi GP, et al. Preseasonal intranasal immunotherapy in birch-alder allergic rhinitis. A double-blind study. Allergy Vol 51; 1996: 299-305. *Not lactose intolerance study*
- 403. Clarke AD, Podmore DA. The enzymatic determination of lactic acid in faeces in glycosidase deficiency. Clin Chim Acta 1966 Jun; 13(6):725-30. *Not relevant to key questions*
- 404. Clemente YF, Tapia CC, Comino AL, et al. [Lactose-free formula versus adapted formula in acute infantile diarrhea]. Anales españoles de pediatría Vol 39; 1993: 309-12. *Not English language*
- 405. Cline MJ, Williams HE, Smith LH, Jr. Lactose intolerance. Calif Med 1967 Oct; 107(4):350-4. Not relevant to key questions
- 406. Clubley M, Bye CE, Henson T, et al. A technique for studying the effects of drugs on human sweat gland activity. Eur J Clin Pharmacol Vol 14; 1978: 221-6. *Not lactose intolerance study*
- 407. Cochet B, Jung A, Griessen M, et al. Effects of lactose on intestinal calcium absorption in normal and lactase-deficient subjects. Gastroenterology 1983 May; 84(5 Pt 1):935-40. *Not eligible outcomes*
- 408. Cochran M, Nordin BE. Panhypopituitarism, testicular atrophy, alactasia, corticosteroidinduced osteoporosis and systemic lupus erythematosus induced by methoin. Proc R Soc Med 1968 Jul; 61(7):656. *Not eligible target population*

- 409. Coda BA, Mackie A, Hill HF. Influence of alprazolam on opioid analgesia and side effects during steady-state morphine infusions. Pain Vol 50; 1992: 309-16. *Not lactose intolerance study*
- 410. Coello-Ramirez P, Gutierres-Topete G, Lifshitz F. Pneumatosis intestinalis. Am J Dis Child 1970 Jul; 120(1):3-9. *Not relevant to key questions*
- 411. Coello-Ramirez P, Larrosa-Haro A. Gastrointestinal occult hemorrhage and gastroduodenitis in cow's milk protein intolerance. J Pediatr Gastroenterol Nutr 1984 Mar; 3(2):215-8. *Not relevant to key questions*
- 412. Coello-Ramirez P, Lifshitz F. Enteric microflora and carbohydrate intolerance in infants with diarrhea. Pediatrics 1972 Feb; 49(2):233-42. *Not relevant to key questions*
- 413. Cohen L. Lactase deficiency: helping patients cope. J Pract Nurs 1991 Dec; 41(4):59-61. Not relevant to key questions
- 414. Cohen MB, Mezoff AG, Laney DW, et al. Use of a single solution for oral rehydration and maintenance therapy of infants with diarrhea and mild to moderate dehydration. Pediatrics Vol 95; 1995: 639-45. *Not relevant to key questions*
- 415. Cole ET, Scott RA, Connor AL, et al. Enteric coated HPMC capsules designed to achieve intestinal targeting. International journal of pharmaceutics Vol 231; 2002: 83-95. *Not lactose intolerance study*
- 416. Collomp K, Le PB, Portier H, et al. Effects of acute salbutamol intake during a Wingate test. International journal of sports medicine Vol 26; 2005: 513-7. *Not lactose intolerance study*
- 417. Colomina MJ, Puig L, Godet C, et al. Prevalence of asymptomatic cardiac valve anomalies in idiopathic scoliosis. Pediatric Cardiology 2002 Jul-Aug; 23(4):426-9. *No prevalence data*
- 418. Colton T, Gosselin RE, Smith RP. The tolerance of coffee drinkers to caffeine. Clinical pharmacology and therapeutics Vol 9; 1968: 31-9. *Not lactose intolerance study*
- 419. Condon JR, Nassim JR, Millard FJ, et al. Calcium and phosphorus metabolism in relation to lactose tolerance. Lancet 1970 May 16; 1(7655):1027-9. *Not eligible outcomes*
- 420. Condon JR, Westerholm P, Tanner NC. Lactose malabsorption and postgastrectomy milk intolerance, dumping, and diarrhoea. Gut 1969 Apr; 10(4):311-4. *Not eligible target population*
- 421. Conley ME, Anolik R. The baby who refused to walk. Hospital Practice (Office Edition) 1981 Dec; 16(12):109. *Ineligible number of subjects*
- 422. Cook GC. Jejunal disaccharidiases in Uganda. East Afr Med J 1966 Nov; 43(11):554-7. Not relevant to key questions
- 423. Cook GC. Malabsorption. Br Med J 1967 Mar 11; 1(5540):613-7. Not relevant to key questions
- 424. Cook GC. Lactase activity in newborn and infant Baganda. Br Med J 1967 Mar 4; 1(5539):527-30. *Not relevant to key questions*

- 425. Cook GC. Defects of sugar absorption. Some observations on racial lactase deficiency. Proc R Soc Med 1968 Nov; 61(11 Part 1):1102-4. *Not relevant to key questions*
- 426. Cook GC. Some factors influencing absorption rates of the digestion products of protein and carbohydrate from the proximal jejunum of man and their possible nutritional implications. Gut 1974 Mar; 15(3):239-45. *Not relevant to key questions*
- 427. Cook GC. Serum cholesterol concentration in Arabs in Riyadh Saudi Arabia, and its relation to adult hypolactasia. Trop Geogr Med 1976 Dec; 28(4):339-42. *Not relevant to key questions*
- 428. Cook GC. Breath hydrogen concentrations after oral lactose and lactulose in tropical malabsorption and adult hypolactasia. Trans R Soc Trop Med Hyg 1978; 72(3):277-81. *Not relevant to key questions*
- 429. Cook GC. Intestinal lactase status of adults in Papua New Guinea. Ann Hum Biol 1979 Jan-Feb; 6(1):55-8. *Not relevant to key questions*
- 430. Cook GC, Dahlqvist A. Jejunal hetero-beta-galactosidase activities in Ugandans with lactase deficiency. Gastroenterology 1968 Sep; 55(3):328-32. *Not relevant to key questions*
- 431. Cook GC, Howells GR. Lactosuria in the African with lactase deficiency. Am J Dig Dis 1968 Jul; 13(7):634-7. *Not relevant to key questions*
- 432. Cook GC, Kajubi SK. Tribal incidence of lactase deficiency in Uganda. Lancet 1966 Apr 2; 1(7440):725-9. *Not relevant to key questions*
- 433. Cook GC, Lakin A, Whitehead RG. Absorption of lactose and its digestion products i the normal and malnourished Ugandan. Gut 1967 Dec; 8(6):622-7. *Not relevant to key questions*
- 434. Cook GC, Lee FD. The jejunum after kwashiorkor. Lancet 1966 Dec 10; 2(7476):1263-7. Not relevant to key questions
- 435. Cooke WT. Common problems of malabsorption. Practitioner 1976 Jun; 216(1296):637-41. *Not relevant to key questions*
- 436. Cooke WT, Asquith P, Ruck N, et al. Rickets, growth, and alkaline phosphatase in urban adolescents. Br Med J 1974 May 11; 2(5914):293-7. *Not eligible target population*
- 437. Cooper BT. Lactase deficiency and lactose malabsorption. Dig Dis 1986; 4(2):72-82. Not relevant to key questions
- 438. Cooper GS, Busby MG, Fairchild AP. Measurement of lactose consumption reliability and comparison of two methods. Annals of Epidemiology Vol 5; 1995: 473-7. *Not eligible outcomes*
- 439. Corazza GR, Benati G, Sorge M, et al. beta-Galactosidase from Aspergillus niger in adult lactose malabsorption: a double-blind crossover study. Aliment Pharmacol Ther 1992 Feb; 6(1):61-6. *Not relevant to key questions*
- 440. Corazza GR, Ginaldi L, Furia N, et al. The impact of HIV infection on lactose absorptive capacity. Journal of Infection 1997 Jul; 35(1):31-5. *Ineligible number of subjects*
- 441. Corazza GR, Sorge M, Strocchi A, et al. Methodology of the H2 breath test. II. Importance of the test duration in the diagnosis of carbohydrate malabsorption. Ital J Gastroenterol 1990 Oct; 22(5):303-5. *Not relevant to key questions*
- 442. Cordano A, Grahma GG. Copper deficiency complicating severe chronic intestinal malabsorption. Pediatrics 1966 Oct; 38(4):596-604. *Not eligible target population*
- 443. Coremans G, Geypens B, Vos R, et al. Influence of continuous isobaric rectal distension on gastric emptying and small bowel transit in young healthy women. Neurogastroenterology and motility : the official journal of the European Gastrointestinal Motility Society Vol 16; 2004: 107-11. *Not lactose intolerance*

- 444. Coremans G, Vos R, Margaritis V, et al. Small doses of the unabsorbable substance polyethylene glycol 3350 accelerate oro-caecal transit, but slow gastric emptying in healthy subjects. Digestive and liver disease : official journal of the Italian Society of Gastroenterology and the Italian Association for the Study of the Liver Vol 37; 2005: 97-101. *Not lactose intolerance*
- 445. Corkey C, Mindorff C, Levison H, et al. Comparison of three different preparations of disodium cromoglycate in the prevention of exercise-induced bronchospasm: a double-blind study. The American review of respiratory disease Vol 125; 1982: 623-6. *Not lactose intolerance study*
- 446. Costongs GM, Bos LP, Engels LG, et al. A new method for chemical analysis of faeces. Clin Chim Acta 1985 Aug 30; 150(3):197-203. *Not relevant to key questions*
- 447. Cox JA, Elliott FG. Primary adult lactose intolerance in the Kivu Lake area: Rwanda and the Bushi. Am J Dig Dis 1974 Aug; 19(8):714-24. *Not relevant to key questions*
- 448. Coyne MJ, Rodriguez H. Carbohydrate malabsorption in black and Hispanic dialysis patients. Am J Gastroenterol 1986 Aug; 81(8):662-5. *Not relevant to key questions*
- 449. Craig O. The radiology of small bowel lesions. Postgrad Med J 1970 Jan; 46(531):44-51. Not relevant to key questions
- 450. Craig RP. The quantitative evaluation of the use of oral proteolytic enzymes in the treatment of sprained ankles. Injury Vol 6; 1975: 313-6. *Not lactose intolerance study*
- 451. Cramer DW, Xu H, Sahi T. Adult hypolactasia, milk consumption, and age-specific fertility. American Journal of Epidemiology 1994 Feb 1; 139(3):282-9. *Not original research*
- 452. Crawford MA. Lactase deficiency. Nature 1969 Aug 16; 223(5207):742. Not relevant to key questions
- 453. Creagan ET, Moertel CG, O'Fallon JR, et al. Failure of high-dose vitamin C (ascorbic acid) therapy to benefit patients with advanced cancer. A controlled trial. The New England journal of medicine Vol 301; 1979: 687-90. *Not lactose intolerance study*
- 454. Crisp J, Ostrander C, Giannini A, et al. Cromolyn sodium therapy for chronic perennial asthma. A double-blind study of 40 children. JAMA : the journal of the American Medical Association Vol 229; 1974: 787-9. *Not lactose intolerance study*
- 455. Crittenden RG, Bennett LE. Cow's milk allergy: a complex disorder. J Am Coll Nutr 2005 Dec; 24(6 Suppl):582S-91S. *Not eligible target population*
- 456. Croagh C, Shepherd SJ, Berryman M, et al. Pilot study on the effect of reducing dietary FODMAP intake on bowel function in patients without a colon. Inflammatory Bowel Diseases 2007 Dec; 13(12):1522-8. *Ineligible number of subjects*
- 457. Cuddenec Y, Delbruck H, Flatz G. Distribution of the adult lactase phenotypes--lactose absorber and malabsorber--in a group of 131 army recruits. Gastroenterol Clin Biol 1982 Oct; 6(10):776-9. *Not relevant to key questions*
- 458. Curtis JA, Kooh SW, Fraser D, et al. Nutritional rickets in vegetarian children. Can Med Assoc J 1983 Jan 15; 128(2):150-2. *Not eligible target population*
- 459. Cuvelier A, Muir JF, Benhamou D, et al. Dry powder ipratropium bromide is as safe and effective as metered-dose inhaler formulation: a cumulative dose-response study in chronic obstructive pulmonary disease patients. Respiratory care Vol 47; 2002: 159-66. *Not lactose intolerance study*
- 460. Czernichow B, Cui SW, Goldstein L, et al. Delayed effects of protracted or single yoghurt and saccharomyces boulaardii ingestion on lactose absorption in a lactase deficiency Chinese population [abstract]. Clin-Nutr Vol 12; 1993: 45. *Not relevant to key questions*

- 461. Czerwenka H, Maly J, Quatember R, et al. [Clinical and test psychological studies with a geriatric agent]. Wiener medizinische Wochenschrift (1946) Vol 120; 1970: 217-24. *Not lactose intolerance study*
- 462. Dady IM, Thomas AG, Miller V, et al. Inflammatory bowel disease in infancy: an increasing problem? Journal of Pediatric Gastroenterology & Nutrition 1996 Dec; 23(5):569-76. *Ineligible number of subjects*
- 463. Dagan R, Gorodischer R, Moses S, et al. Lactose-free formulae for infantile diarrhoea. Lancet Vol 1; 1980: 207. *Not relevant to key questions*
- 464. Dagnelie PC, van Staveren WA. Macrobiotic nutrition and child health: results of a population-based, mixed-longitudinal cohort study in The Netherlands. Am J Clin Nutr 1994 May; 59(5 Suppl):1187S-96S. Not eligible outcomes
- 465. Dagnelie PC, van Staveren WA, Roos AH, et al. Nutrients and contaminants in human milk from mothers on macrobiotic and omnivorous diets. Eur J Clin Nutr 1992 May; 46(5):355-66. *Not relevant to key questions*
- 466. Dagnelie PC, Vergote FJ, van Staveren WA, et al. High prevalence of rickets in infants on macrobiotic diets. Am J Clin Nutr 1990 Feb; 51(2):202-8. *Not eligible target population*
- 467. Dahlqvist A. Sugar malabsorption. Scand J Clin Lab Invest Suppl 1967; 100:96. Not relevant to key questions
- 468. Dahlqvist A. Assay of intestinal disaccharidases. Enzymol Biol Clin (Basel) 1970; 11(1):52-66. Not relevant to key questions
- 469. Dahlqvist A. The role of enzymes in the digestive tract. Prog Clin Biol Res 1981; 77:883-91. *Not relevant to key questions*
- 470. Dahlqvist A, Asp NG. Accurate assay of low intestinal lactase activity with a fluorometric method. Anal Biochem 1971 Dec; 44(2):654-7. *Not relevant to key questions*
- 471. Dahlqvist A, Hammond JB, Crane RK, et al. Intestinal lactase deficiency and lactose intolerance in adults. Preliminary report. Gastroenterology 1968 Apr; 54(4):Suppl:807-10. *Not relevant to key questions*
- 472. Dahlqvist A, Lindberg T, Meeuwisse G, et al. Intestinal dipeptidases and disaccharidases in children with malabsorption. Acta Paediatr Scand 1970 Nov; 59(6):621-30. *Not relevant to key questions*
- 473. Dahlstrom KA, Danielsson L, Kalin M, et al. Chronic non-specific diarrhea of infancy successfully treated with trimethoprim-sulfamethoxazole. Scandinavian journal of gastroenterology 1989 Jun; 24(5):589-92. *Not relevant to key questions*
- 474. Dahlström KA, Danielsson L, Kalin M, et al. Chronic non-specific diarrhea of infancy successfully treated with trimethoprim-sulfamethoxazole. Scandinavian journal of gastroenterology Vol 24; 1989: 589-92. *Not relevant to key questions*
- 475. Danchaivijitr A, Nakornchai S, Thaweeboon B, et al. The effect of different milk formulas on dental plaque pH. International journal of paediatric dentistry / the British Paedodontic Society [and] the International Association of Dentistry for Children Vol 16; 2006: 192-8. *Not eligible outcomes*
- 476. Dandona P, Mohiuddin J, Weerakoon JW, et al. Persistence of parathyroid hypersecretion after vitamin D treatment in Asian vegetarians. J Clin Endocrinol Metab 1984 Sep; 59(3):535-7. *Not eligible outcomes*
- 477. Danovitch SH. Gastrointestinal function after forty. Am Fam Physician 1984 Feb; 29(2):205-10. *Not relevant to key questions*

- 478. Darling P, Lepage G, Tremblay P, et al. Protein quality and quantity in preterm infants receiving the same energy intake. American journal of diseases of children (1960) Vol 139; 1985: 186-90. *Not relevant to key questions*
- 479. Davey GK, Spencer EA, Appleby PN, et al. EPIC-Oxford: lifestyle characteristics and nutrient intakes in a cohort of 33 883 meat-eaters and 31 546 non meat-eaters in the UK. Public Health Nutr 2003 May; 6(3):259-69. *Not eligible outcomes*
- 480. Davidson GP. Lactase deficiency. Diagnosis and management. Med J Aust 1984 Sep 29; 141(7):442-4. *Not relevant to key questions*
- 481. Davidson GP. Cow's milk protein intolerance: diagnosis and management. Aust Fam Physician 1986 Feb; 15(2):204, 7. Not relevant to key questions
- 482. Davidson GP, Goodwin D, Robb TA. Incidence and duration of lactose malabsorption in children hospitalized with acute enteritis: study in a well-nourished urban population. J Pediatr 1984 Oct; 105(4):587-90. *Not relevant to key questions*
- 483. Davidson GP, Robb TA. Value of breath hydrogen analysis in management of diarrheal illness in childhood: comparison with duodenal biopsy. J Pediatr Gastroenterol Nutr 1985 Jun; 4(3):381-7. *Not relevant to key questions*
- 484. Davie I, Masson AH. An assessment of the analgesic efficacy of oral pentazocine. British journal of anaesthesia Vol 42; 1970: 169-73. *Not lactose intolerance study*
- 485. Davis AE. Irritable colon syndrome and lactose intolerance. Aust N Z J Med 1971 Nov; 1(4):420-1. *Not relevant to key questions*
- 486. Davis AE. Alactasia. Med J Aust 1972 Aug 19; 2(8):431-2. Not relevant to key questions
- 487. Davis AE, Bolin T. Lactose intolerance in asians. Nature 1967 Dec 23; 216(5121):1244-5. *Not relevant to key questions*
- 488. Davis AE, Bolin TD. Lactose intolerance in Asians. Gut 1969 Jan; 10(1):78. Not relevant to key questions
- 489. Davis FA, Stefoski D, Rush J. Orally administered 4-aminopyridine improves clinical signs in multiple sclerosis. Annals of neurology Vol 27; 1990: 186-92. *Not lactose intolerance study*
- 490. Davis JW, Novotny R, Ross PD, et al. Anthropometric, lifestyle and menstrual factors influencing size-adjusted bone mineral content in a multiethnic population of premenopausal women. J Nutr 1996 Dec; 126(12):2968-76. *Not eligible outcomes*
- 491. Dawson B, Trapp RG. Basic & Clinical Biostatistics (LANGE Basic Science). 3rd ed. New York: Lange Medical Books-McGraw-Hill; 2004. *Custom 3*
- 492. D'Azzo A, Hoogeveen A, Reuser AJ, et al. Molecular defect in combined beta-galactosidase and neuraminidase deficiency in man. Proc Natl Acad Sci U S A 1982 Aug; 79(15):4535-9. *Not relevant to key questions*
- 493. de Gast-Bakker DA, van Vliet I, Alles M, et al. Intestinal permeability and lactase activity in premature infants receiving enteral IGF-I supplementation, a randomized controlled trial. Pediatric research Vol 55; 2004: 99. *Not relevant to key questions*
- 494. De Giorgio R, Barbara G, Stanghellini V, et al. Diagnosis and therapy of irritable bowel syndrome. Aliment Pharmacol Ther 2004 Jul; 20 Suppl 2:10-22. *Not relevant to key questions*
- 495. De Haan P, Lerk CF. The megaloporous system: A novel principle for zero-order drug delivery I. In vitro and in vivo performance. International Journal of Pharmaceutics Vol 31; 1986: 15-24. Not lactose intolerance study
- 496. De Preter V, Geboes K, Verbrugghe K, et al. The in vivo use of the stable isotope-labelled

biomarkers lactose-[15N]ureide and [2H4]tyrosine to assess the effects of pro- and prebiotics on the intestinal flora of healthy human volunteers. The British journal of nutrition Vol 92; 2004: 439-46. *Not lactose intolerance*

- 497. De Preter V, Vanhoutte T, Huys G, et al. Effect of lactulose and Saccharomyces boulardii administration on the colonic urea-nitrogen metabolism and the bifidobacteria concentration in healthy human subjects. Alimentary pharmacology & therapeutics Vol 23; 2006: 963-74. *Not lactose intolerance*
- 498. De Ritis F, Balestrieri GG, Ruggiero G, et al. High incidence of lactase activity deficiency in small bowel of adults in the Naples area. Pol Arch Med Wewn 1970 Apr-May; 4(4):539-42. *Not relevant to key questions*
- 499. De Ritis F, Balestrieri GG, Ruggiero G, et al. High frequency of lactase activity deficiency in small bowel of adults in the Neapolitan area. Enzymol Biol Clin (Basel) 1970; 11(3):263-7. *Not relevant to key questions*
- 500. de Villiers FP. A standardized milk tolerance test. J Clin Gastroenterol 1987 Jun; 9(3):320-3. *Not relevant to key questions*
- 501. de Villiers FP. Relationship between milk lactose tolerance and body mass in teenage Tswana schoolchildren. South African Medical Journal Suid-Afrikaanse Tydskrif Vir Geneeskunde 1988 Nov 19; 74(10):499-501. *Ineligible number of subjects*
- 502. de Villiers FP. The effect of lactose maldigestion on the stools of young Tswana children. J Trop Pediatr 1995 Feb; 41(1):54-6. *Not relevant to key questions*
- 503. de Vizia B, Poggi V, Conenna R, et al. Iron absorption and iron deficiency in infants and children with gastrointestinal diseases. Journal of Pediatric Gastroenterology & Nutrition 1992 Jan; 14(1):21-6. *No prevalence data*
- 504. de Vrese M, Schrezenmeir J. Probiotics, prebiotics, and synbiotics. Adv Biochem Eng Biotechnol 2008; 111:1-66. *Not relevant to key questions*
- 505. de Vrese M, Stegelmann A, Richter B, et al. Probiotics--compensation for lactase insufficiency. Am J Clin Nutr 2001 Feb; 73(2 Suppl):421S-9S. *Not relevant to key questions*
- 506. De Vries HA, Adams GM. Electromyographic comparison of single doses of exercise and meprobamate as to effects on muscular relaxation. American journal of physical medicine Vol 51; 1972: 130-41. *Not lactose intolerance study*
- 507. de Vries TW, Wierdsma N, van Ede J, et al. Dieting in children referred to the paediatric outpatient clinic. European journal of pediatrics 2001 Oct; 160(10):595-8. *Not relevant to key questions*
- 508. Dearlove J, Dearlove B, Pearl K, et al. Dietary lactose and the child with abdominal pain. Br Med J (Clin Res Ed) 1983 Jun 18; 286(6382):1936. *Not relevant to key questions*

- 509. Dearlove J, Dearlove B, Pearl K, et al. A measure of aggression among working-class youths. Br-Med-J-Clin-Res-Ed Vol 286; 1983: 1936. *Not relevant to key questions*
- 510. Debongnie JC, Newcomer AD, McGill DB, et al. Absorption of nutrients in lactase deficiency. Dig Dis Sci 1979 Mar; 24(3):225-31. *Not relevant to key questions*
- 511. Degenhardt DP, Hodgkinson R. Ethaverine in the treatment of angina pectoris. British Heart Journal Vol 16; 1954: 142-6. *Not lactose intolerance study*
- 512. DeGrandpre RJ, Bickel WK, Higgins ST. Emergent equivalence relations between interoceptive (drug) and exteroceptive (visual) stimuli. Journal of the experimental analysis of behavior Vol 58; 1992: 9-18. *Not lactose intolerance study*
- 513. Dehkordi N, Rao DR, Warren AP, et al. Lactose malabsorption as influenced by chocolate milk, skim milk, sucrose, whole milk, and lactic cultures. J Am Diet Assoc 1995 Apr; 95(4):484-6. *Not relevant to key questions*
- 514. Demetree JW, Safer LF, Artis WM. The effect of zinc on the sebum secretion rate. Acta dermato-venereologica Vol 60; 1980: 166-69. *Not lactose intolerance study*
- 515. Den Tandt WR, Hooghwinkel GJ. Brain lysosomal enzymes in generalized gangliosidosis and metachromatic leukodystrophy. Acta Neurol (Napoli) 1980 Feb; 2(1):10-4. *Not relevant to key questions*
- 516. Densupsoontorn N, Jirapinyo P, Thamonsiri N, et al. Lactose intolerance in Thai adults. J Med Assoc Thai 2004 Dec; 87(12):1501-5. *Not relevant to key questions*
- 517. Dent CE, Gupta MM. Plasma 25-hydroxyvitamin-D-levels during pregnancy in Caucasians and in vegetarian and non-vegetarian Asians. Lancet 1975 Nov 29; 2(7944):1057-60. *Not eligible outcomes*
- 518. Dent CE, Round JM, Rowe DJ, et al. Effect of chapattis and ultraviolet irradiation on nutritional rickets in an Indian immigrant. Lancet 1973 Jun 9; 1(7815):1282-4. *Not eligible target population*
- 519. Dent CE, Smith R. Nutritional osteomalacia. Q J Med 1969 Apr; 38(150):195-209. Not eligible target population
- 520. Desai AB, Gandhi RA, Vani GB. Lactose intolerance. Indian Pediatr 1969 Jul; 6(7):457-62. Not relevant to key questions
- 521. Desai HG. Editorial: Intestinal disaccharidases. J Assoc Physicians India 1974 Dec; 22(12):918-20. *Editorial*
- 522. Desai HG, Antia FP. Lactose load and abdominal symptoms: should milk be withdrawn from healthy subjects with low lactase levels? Gastroenterology 1973 Jan; 64(1):136-8. *Not relevant to key questions*
- 523. Desai HG, Chitre AV, Jeejeebhoy KN. Lactose loading. A simple test for detecting intestinal lactase. Evaluation of different methods. Gastroenterologia 1967; 108(4):177-88. *Not relevant to key questions*

- 524. Desai HG, Gupte UV, Pradhan AG, et al. Incidence of lactase deficiency in control subjects from India. Role of hereditary factors. Indian J Med Sci 1970 Nov; 24(11):729-36. *Not relevant to key questions*
- 525. Desai HG, Pereira E, Jeejeebhoy KN. Disaccharidases in jejunal and ileal mucosa in Indian subjects. Indian J Med Sci 1969 Oct; 23(10):538-42. *Not relevant to key questions*
- 526. Deutschmann HA, Weger M, Weger W, et al. Search for occult secondary osteoporosis: impact of identified possible risk factors on bone mineral density. Journal of Internal Medicine 2002 Nov; 252(5):389-97. *No prevalence data*
- 527. Dewit O, Boudraa G, Touhami M, et al. Breath hydrogen test and stools characteristics after ingestion of milk and yogurt in malnourished children with chronic diarrhoea and lactase deficiency. J Trop Pediatr 1987 Aug; 33(4):177-80. *Not relevant to key questions*
- 528. Dhatt PS, Aggarwal RK, Saini AS, et al. Disaccharide intolerence and Indian childhood cirrhosis. IV. Relationship of melituria to lactose administration. Indian Pediatr 1982 Jul; 19(7):583-9. *Not relevant to key questions*
- 529. Dhonukshe-Rutten RA, van Dusseldorp M, Schneede J, et al. Low bone mineral density and bone mineral content are associated with low cobalamin status in adolescents. Eur J Nutr 2005 Sep; 44(6):341-7. *Not eligible exposure*
- 530. Dhume RR, Dhume RA. A comparative study of the driving effects of dextroamphetamine and yogic meditation on muscle control for the performance of balance on balance board. Indian journal of physiology and pharmacology Vol 35; 1991: 191-4. *Not lactose intolerance study*
- 531. Di Camillo M, Marinaro V, Argnani F, et al. Hydrogen breath test for diagnosis of lactose malabsorption: the importance of timing and the number of breath samples. Canadian Journal of Gastroenterology 2006 Apr; 20(4):265-8. *No prevalence data*
- 532. Di Nola F, Soranzo ML, Bosio G, et al. [Pharmacokinetic and clinical research on a new antibiotic combination (amoxicillin and flucloxacillin in equivalent-weight dose)]. Minerva medica Vol 68; 1977: 917-28. *Not lactose intolerance study*
- 533. Di Stefano M, Miceli E, Mazzocchi S, et al. Visceral hypersensitivity and intolerance symptoms in lactose malabsorption. Neurogastroenterol Motil 2007 Nov; 19(11):887-95. *Not relevant to key questions*
- 534. Di Stefano M, Missanelli A, Miceli E, et al. Hydrogen breath test in the diagnosis of lactose malabsorption: accuracy of new versus conventional criteria. J Lab Clin Med 2004 Dec; 144(6):313-8. *Not relevant to key questions*
- 535. Di Stefano M, Veneto G, Malservisi S, et al. Lactose malabsorption and intolerance in the elderly. Scandinavian Journal of Gastroenterology 2001 Dec; 36(12):1274-8. *Ineligible number of subjects*

- 536. Diamond S. Double-blind study of metaxalone; use as skeletal-muscle relaxant. JAMA : the journal of the American Medical Association Vol 195; 1966: 479-80. *Not lactose intolerance study*
- 537. Díaz S, Croxatto HB, Pavez M, et al. Clinical assessment of treatments for prolonged bleeding in users of Norplant implants. Contraception Vol 42; 1990: 97-109. *Not lactose intolerance study*
- 538. Díaz-Sánchez V, Antúnez O, Vargas L, et al. Absorption of oral ethinylestradiol is delayed by its eutectic mixture with cholesterol. Contraception Vol 43; 1991: 45-53. *Not lactose intolerance study*
- 539. Diestelhorst M, Grunthal S, Süverkrüp R. Dry Drops: a new preservative-free drug delivery system. Graefe's archive for clinical and experimental ophthalmology = Albrecht von Graefes Archiv für klinische und experimentelle Ophthalmologie Vol 237; 1999: 394-8. *Not lactose intolerance study*
- 540. Dill JE, Levy M, Wells RF, et al. Lactase deficiency in Mexican-American males. Am J Clin Nutr 1972 Sep; 25(9):869-70. *Not relevant to key questions*
- 541. Dinnerstein AJ, Halm J. Modification of placebo effects by means of drugs: effects of aspirin and placebos on self-rated moods. Journal of abnormal psychology Vol 75; 1970: 308-14. *Not lactose intolerance study*
- 542. DiPalma JA, Collins MS. Enzyme replacement for lactose malabsorption using a beta-Dgalactosidase. J Clin Gastroenterol 1989 Jun; 11(3):290-3. Not relevant to key questions
- 543. DiPalma JA, Narvaez RM. Prediction of lactose malabsorption in referral patients. Dig Dis Sci 1988 Mar; 33(3):303-7. *Not relevant to key questions*
- 544. Dissanayake AS, Truelove SC, Whitehead R. Jejunal mucosal recovery in coeliac disease in relation to the degree of adherence to a gluten-free diet. The Quarterly journal of medicine Vol 43; 1974: 161-85. *Not relevant to key questions*
- 545. Donaldson RM, Jr. The muddle of diets for gastrointestinal disorders. JAMA 1973 Sep 3; 225(10):1243. *Not relevant to key questions*
- 546. Donovan GK, Torres-Pinedo R. Chronic diarrhea and soy formulas. Inhibition of diarrhea by lactose. American journal of diseases of children (1960) Vol 141; 1987: 1069-71. *Not relevant to key questions*
- 547. Donovan UM, Gibson RS. Dietary intakes of adolescent females consuming vegetarian, semivegetarian, and omnivorous diets. J Adolesc Health 1996 Apr; 18(4):292-300. Not relevant to key questions
- 548. Doron S, Gorbach SL. Probiotics: their role in the treatment and prevention of disease. Expert Rev Anti Infect Ther 2006 Apr; 4(2):261-75. *Not relevant to key questions*
- 549. Dossetor JF, Whittle HC. Protein-losing enteropathy and malabsorption in acute measles enteritis. Br Med J 1975 Jun 14; 2(5971):592-3. *Not relevant to key questions*
- 550. Douwes AC, Fernandes J, Degenhart HJ. Improved accuracy of lactose tolerance test in children, using expired H2 measurement. Arch Dis Child 1978 Dec; 53(12):939-42. *Not relevant to key questions*
- 551. Douwes AC, Fernandes J, Jongbloed AA. Diagnostic value of sucrose tolerance test in children evaluated by breath hydrogen measurement. Acta Paediatr Scand 1980 Jan; 69(1):79-82. *Not relevant to key questions*
- 552. Douwes AC, Oosterkamp RF, Fernandes J, et al. Sugar malabsorption in healthy neonates estimated by breath hydrogen. Arch Dis Child 1980 Jul; 55(7):512-5. *Not relevant to key questions*

- 553. Douwes AC, Schaap C, van der Klei-van Moorsel JM. Hydrogen breath test in schoolchildren. Arch Dis Child 1985 Apr; 60(4):333-7. *Not relevant to key questions*
- 554. Doxiadis S, Papageorgiadis G. Lactose intolerance in Greeks. Lancet 1973 Feb 3; 1(7797):271. *Not relevant to key questions*
- 555. Drapeau C, Hamel-Hébert I, Robillard R, et al. Challenging sleep in aging: the effects of 200 mg of caffeine during the evening in young and middle-aged moderate caffeine consumers. Journal of sleep research Vol 15; 2006: 133-41. *Not lactose intolerance study*
- 556. Drewitt PN, Butterworth KR, Springall CD, et al. Toxicity threshold of quinine hydrochloride following low-level repeated dosing in healthy volunteers. Food and chemical toxicology : an international journal published for the British Industrial Biological Research Association Vol 31; 1993: 235-45. *Not lactose intolerance study*
- 557. Drube HC, Hansen HT, Klein UE, et al. Disaccharidase activity of the jejunal mucosa in normal subjects and patients after partial gastrectomy. Ger Med Mon 1967 Sep; 12(9):418-21. *Not relevant to key questions*
- 558. Duan LP, Braden B, Clement T, et al. Clinical evaluation of a miniaturized desktop breath hydrogen analyzer. Z Gastroenterol 1994 Oct; 32(10):575-8. *Not relevant to key questions*
- 559. Dufourmentel C, Pailheret JP, Raulo Y. [Double-blind trial of a new therapeutic agent with wound healing properties]. Annales de chirurgie plastique Vol 19; 1974: 139-46. *Not lactose intolerance study*
- 560. Dughera L, Elia C, Navino M, et al. Effects of symbiotic preparations on constipated irritable bowel syndrome symptoms. Acta Bio-Medica de l Ateneo Parmense 2007 Aug; 78(2):111-6. *No prevalence data*
- 561. Duncan A, Park RP, Lee FD, et al. A retrospective assessment of the clinical value of jejunal disaccharidase analysis. Scand J Gastroenterol 1994 Dec; 29(12):1111-6. *Not relevant to key questions*
- 562. Duncan IW, Scott EM. Lactose intolerance in Alaskan Indians and Eskimos. Am J Clin Nutr 1972 Sep; 25(9):867-8. *Not relevant to key questions*
- 563. Dupont C, Moreno JL, Barau E, et al. Effect of diosmectite on intestinal permeability changes in acute diarrhea: a double-blind placebo-controlled trial. Journal of pediatric gastroenterology and nutrition Vol 14; 1992: 413-9. *Not eligible target population*

- 564. Duteil L, Queille C, Poncet M, et al. Processing and statistical analysis of laser Doppler data applied to the assessment of systemic anti-inflammatory drugs. Journal of dermatological science Vol 2; 1991: 376-82. *Not lactose intolerance study*
- 565. Dwyer JT. Health aspects of vegetarian diets. Am J Clin Nutr 1988 Sep; 48(3 Suppl):712-38. *Review*
- 566. Dwyer JT, Dietz WH, Jr., Hass G, et al. Risk of nutritional rickets among vegetarian children. Am J Dis Child 1979 Feb; 133(2):134-40. *Not eligible outcomes*
- 567. Eaglstein WH, Feinstein RJ, Halprin KM, et al. Systemic antibiotic therapy of secondary infected dermatitis. Archives of dermatology Vol 113; 1977: 1378-9. *Not lactose intolerance study*
- 568. Eastham EJ, Walker WA. Effect of cow's milk on the gastrointestinal tract: a persistent dilemma for the pediatrician. Pediatrics 1977 Oct; 60(4):477-81. *Not relevant to key questions*
- 569. Easton CJ, Bauer LO. Beneficial effects of thiamine on recognition memory and P300 in abstinent cocaine-dependent patients. Psychiatry research Vol 70; 1997: 165-74. *Not lactose intolerance study*
- 570. Eastwood MA, Walton BA, Brydon WG, et al. Faecal weight, constituents, colonic motility, and lactose tolerance in the irritable bowel syndrome. Digestion 1984; 30(1):7-12. *Not relevant to key questions*
- 571. Ebbesen F, Edelsten D, Hertel J. Gut transit time and lactose malabsorption during phototherapy. II. A study using raw milk from the mothers of the infants. Acta Paediatr Scand 1980 Jan; 69(1):69-71. *Not relevant to key questions*
- 572. Ebbesen F, Edelsten D, Hertel J. Gut transit time and lactose malabsorption during phototherapy. I. A study using lactose-free human mature milk. Acta Paediatr Scand 1980 Jan; 69(1):65-8. *Not relevant to key questions*
- 573. Ebrahim S. The use of numbers needed to treat derived from systematic reviews and metaanalysis. Caveats and pitfalls. Eval Health Prof 2001 Jun; 24(2):152-64. *Not relevant to key questions*
- 574. Eddington ND, Ashraf M, Augsburger LL, et al. Identification of formulation and manufacturing variables that influence in vitro dissolution and in vivo bioavailability of propranolol hydrochloride tablets. Pharm Dev Technol Vol 3; 1998: 535-47. *Not lactose intolerance study*
- 575. Edwards AM, Chambers A. Comparison of a lactose-free formulation of sodium cromoglycate and sodium cromoglycate plus lactose in the treatment of asthma. Current medical research and opinion Vol 11; 1989: 283-92. *Not lactose intolerance study*
- 576. Eerikainen S, Leino J, Harjula M, et al. Use of a hard gelatin capsule as a rectal dosage form. S.T.P. Pharma Pratiques. Vol 6; 1996: 435-40. *Not lactose intolerance study*
- 577. Egarter C, Eppel W, Vogel S, et al. A pilot study of hormone replacement therapy with tibolone in women with mastopathic breasts. Maturitas Vol 40; 2001: 165-71. *Not lactose intolerance study*
- 578. Egger M, Smith GD, Altman DG. Systematic Reviews in Health Care. London: NetLibrary, Inc. BMJ Books; 2001. *Custom 3*
- 579. Eichenberger JR, Hadorn B, Schmidt BJ. A semi-elemental diet with low osmolarity and high content of hydrolyzed lactalbumin in the treatment of acute diarrhea in malnourished children. Arquivos de gastroenterologia Vol 21; 1984: 130-5. *Not relevant to key questions*
- 580. Elbary AA, El-laithy HM, Tadros MI. Promising ternary dry powder inhaler formulations of cromolyn sodium: formulation and in vitro-in vivo evaluation. Archives of pharmacal

research Vol 30; 2007: 785-92. Not lactose intolerance study

- 581. el-Ebrashy N, Shaheen MH, Wasfi AA, et al. Side effects of IV fructose load in diabetics. J Egypt Med Assoc 1974; 57(9-10):406-14. *Not relevant to key questions*
- 582. Eley B. Metabolic complications of antiretroviral therapy in HIV-infected children. Expert Opinion On Drug Metabolism & Toxicology 2008 Jan; 4(1):37-49. *Not original research*
- 583. Ellestad-Sayed JJ, Haworth JC. Disaccharide consumption and malabsorption in Canadian Indians. Am J Clin Nutr 1977 May; 30(5):698-703. *Not relevant to key questions*
- 584. Ellestad-Sayed JJ, Haworth JC, Hildes JA. Disaccharide malabsorption and dietary patterns in two Canadian Eskimo communities. Am J Clin Nutr 1978 Aug; 31(8):1473-8. *Ineligible number of subjects*
- 585. Ellestad-Sayed JJ, Levitt MD, Bond JH. Milk intolerance in Manitoba Indian school children. American Journal of Clinical Nutrition 1980 Oct; 33(10):2198-201. *No prevalence data*
- 586. Elliott RB, Maxwell GM. Predominance of lactase of small molecular size in duodenal and jejunal mucosa of Australian aboriginal children. Aust J Exp Biol Med Sci 1966 Dec; 44(6):709-13. *Not relevant to key questions*
- 587. Elliott RB, Maxwell GM, Vawser N. Lactose maldigestion in Australian Aboriginal children. Med J Aust 1967 Jan 14; 1(2):46-9. *Not relevant to key questions*
- 588. Ellis FR, Holesh S, Ellis JW. Incidence of osteoporosis in vegetarians and omnivores. Am J Clin Nutr 1972 Jun; 25(6):555-8. *Not target population*
- 589. Elwood PC, Pickering JE, Hughes J, et al. Milk drinking, ischaemic heart disease and ischaemic stroke II. Evidence from cohort studies. Eur J Clin Nutr 2004 May; 58(5):718-24. *Not eligible outcomes*
- 590. Emberlin JC, Lewis RA. A double blind, placebo-controlled cross over trial of cellulose powder by nasal provocation with Der p1 and Der f1. Current medical research and opinion Vol 23; 2007: 2423-31. *Not lactose intolerance study*
- 591. Enattah NS, Jensen TG, Nielsen M, et al. Independent introduction of two lactase-persistence alleles into human populations reflects different history of adaptation to milk culture. American Journal of Human Genetics 2008 Jan; 82(1):57-72. *Ineligible number of subjects*
- 592. Enattah NS, Sahi T, Savilahti E, et al. Identification of a variant associated with adult-type hypolactasia. Nature Genetics 2002 Feb; 30(2):233-7. *No prevalence data*
- 593. Enattah NS, Trudeau A, Pimenoff V, et al. Evidence of still-ongoing convergence evolution of the lactase persistence T-13910 alleles in humans. Am J Hum Genet 2007 Sep; 81(3):615-25. *Not relevant to key questions*
- 594. Enck P, Kremer A, Kuhlbusch R, et al. Prevalence of lactose malabsorption among patients with functional bowel disorders. Zeitschrift fur Gastroenterologie 1990 May; 28(5):239-41. *Ineligible number of subjects*
- 595. Engels HJ, Fahlman MM, Wirth JC. Effects of ginseng on secretory IgA, performance, and recovery from interval exercise. Medicine and science in sports and exercise Vol 35; 2003: 690-6. *Not lactose intolerance study*
- 596. Englert DM, Guillory JA. For want of lactase. Am J Nurs 1986 Aug; 86(8):902-6. Not relevant to key questions
- 597. Epstein E, Ugel AR. Effects of topical mechlorethamine on skin lesions of psoriasis. Archives of dermatology Vol 102; 1970: 504-6. *Not lactose intolerance study*
- 598. Erasmus HD, Ludwig-Auser HM, Paterson PG, et al. Enhanced weight gain in preterm infants receiving lactase-treated feeds: a randomized, double-blind, controlled trial. The Journal of pediatrics Vol 141; 2002: 532-7. *Not eligible target population*

- 599. Ercan N, Nuttall FQ, Gannon MC, et al. Effects of glucose, galactose, and lactose ingestion on the plasma glucose and insulin response in persons with non-insulin-dependent diabetes mellitus. Metab. Clin. Exp. Vol 42; 1993: 1560-7. *Not relevant to key questions*
- 600. Erinoso HO, Hoare S, Spencer S, et al. Is cow's milk suitable for the dietary supplementation of rural Gambian children? 1. Prevalence of lactose maldigestion. Annals of Tropical Paediatrics 1992; 12(4):359-65. *Subjects less than 4 years old*
- 601. Escoboza PM, Fernandes MI, Peres LC, et al. Adult-type hypolactasia: clinical, morphologic and functional characteristics in Brazilian patients at a university hospital. Journal of Pediatric Gastroenterology & Nutrition 2004 Oct; 39(4):361-5. *Not population based study*
- 602. Eto Y, Owada M, Kitagawa T, et al. Neurochemical abnormality in I-cell disease: chemical analysis and a possible importance of beta-galactosidase deficiency. J Neurochem 1979 Feb; 32(2):397-405. *Not relevant to key questions*
- 603. Evans R. Therapeutic diets for children. Nursing (Lond) 1980 Apr; (12):527-30. Not relevant to key questions
- 604. Evans WO, Witt NF. The interaction of high altitude and psychotropic drug action. Psychopharmacologia Vol 10; 1966: 184-8. *Not lactose intolerance study*

- 605. Ewe K, Ueberschaer B, Press AG, et al. Effect of lactose, lactulose and bisacodyl on gastrointestinal transit studied by metal detector. Alimentary pharmacology & therapeutics Vol 9; 1995: 69-73. *Not relevant to key questions*
- 606. Fagundes-Neto U, Scaletsky IC. The gut at war: the consequences of enteropathogenic Escherichia coli infection as a factor of diarrhea and malnutrition. Sao Paulo medical journal = Revista paulista de medicina 2000 Jan 6; 118(1):21-9. *Review*
- 607. Fagundes-Neto U, Viaro T, Lifshitz F. Tolerance to glucose polymers in malnourished infants with diarrhea and disaccharide intolerance. Am J Clin Nutr 1985 Feb; 41(2):228-34. *Not relevant to key questions*
- 608. Fahr K, Nutzenadel W. Lactose-free diet by acute enteritis in infants. Monatsschrift fur Kinderheilkunde Vol 124; 1976: 389-90. *Not relevant to key questions*
- 609. Faiz S, Panunti B, Andrews S. The epidemic of vitamin D deficiency. Journal of the Louisiana State Medical Society 2007 Jan-Feb; 159(1):17-20; quiz *Ineligible number of subjects*
- 610. Fajardo O, Naim HY, Lacey SW. The polymorphic expression of lactase in adults is regulated at the messenger RNA level.[see comment]. Gastroenterology 1994 May; 106(5):1233-41. *Ineligible number of subjects*
- 611. Falcoz C, Oliver R, McDowall JE, et al. Bioavailability of orally administered micronised fluticasone propionate. Clinical pharmacokinetics Vol 39; 2000: 9-15. *Not lactose intolerance study*
- 612. Farnworth ER. The evidence to support health claims for probiotics. J Nutr 2008 Jun; 138(6):1250S-4S. *Not relevant to key questions*
- 613. Fayad IM, Hashem M, Hussein A, et al. Comparison of soy-based formulas with lactose and with sucrose in the treatment of acute diarrhea in infants. Archives of pediatrics & adolescent medicine Vol 153; 1999: 675-80. *Not relevant to key questions*
- 614. Fehily AM, Coles RJ, Evans WD, et al. Factors affecting bone density in young adults. Am J Clin Nutr 1992 Sep; 56(3):579-86. *Not eligible outcomes*
- 615. Feigenberg M, Sotman JW. A toddler with a malabsorption syndrome. Am J Nurs 1975 Jun; 75(6):978-9. *Not relevant to key questions*
- 616. Feitelson M, Fitz P, Rovezzi-Carroll S, et al. Enteral nutrition practices: similarities and differences between dietitians and physicians in Connecticut. Journal of the American Dietetic Association 1987 Oct; 87(10):1363-8. *Not relevant to key questions*
- 617. Ferencík M, Ebringer L, Mikes Z, et al. [Successful modification of human intestinal microflora with oral administration of lactic acid bacteria]. Bratislavské lekárske listy Vol 100; 1999: 238-45. *Not English language*
- 618. Ferguson A, Downie WW. Gastrointestinal amyloidosis in psoriatic arthritis. Ann Rheum Dis 1968 May; 27(3):245-8. *Not relevant to key questions*

- 619. Fernandes J, Vos CE, Douwes AC, et al. Respiratory hydrogen excretion as a parameter for lactose malabsorption in children. Am J Clin Nutr 1978 Apr; 31(4):597-602. *Not relevant to key questions*
- 620. Fernandez-Banares F, Rosinach M, Esteve M, et al. Sugar malabsorption in functional abdominal bloating: a pilot study on the long-term effect of dietary treatment. Clin Nutr 2006 Oct; 25(5):824-31. *Not relevant to key questions*
- 621. Ferrara M, Coppola L, Coppola A, et al. Iron deficiency in childhood and adolescence: retrospective review. Hematology 2006 Jun; 11(3):183-6. *No prevalence data*
- 622. Ferrari AM, Montano A, Ferolla MC, et al. [Acute diarrheal disease. Refeeding with a low lactose milk.]. Arch. Pediatr. Uruguay Vol 58; 1987: 221-3. *Not English language*
- 623. Ferris B, Green OC. Pregnanediol excretion by newly born infants. Am J Dis Child 1968 Jun; 115(6):693-7. *Not relevant to key questions*
- 624. Ficicioglu C, Thomas N, Yager C, et al. Duarte (DG) galactosemia: a pilot study of biochemical and neurodevelopmental assessment in children detected by newborn screening. Molecular Genetics & Metabolism 2008 Dec; 95(4):206-12. *Not relevant to key questions*
- 625. Fiddes PJ, Baume P. Disaccharidase deficiency in regional enteritis. Australas Ann Med 1967 Nov; 16(4):339-42. *Not relevant to key questions*
- 626. Fielding JF. The half-hour lactose "tolerance" test in adults. Ir Med J 1980 Jan; 73(1):21-2. *Not relevant to key questions*
- 627. Fielding JF. The value of a second oral lactose tolerance test in detecting hypolactasia. Ir J Med Sci 1981 Jul; 150(7):210-2. *Not relevant to key questions*
- 628. Fielding JF, Baynes S, Fottrell PJ. The lactose tolerance test and intestinal lactase activity. Ir J Med Sci 1983 May; 152(5):196-8. *Not relevant to key questions*
- 629. Fielding JF, Harrington MG, Fottrell PF. The incidence of primary hypolactasia amongst native Irish. Ir J Med Sci 1981 Sep; 150(9):276-7. Not relevant to key questions
- 630. Fielding JF, Harrington MG, Fottrell PF. Hypolactasia and the irritable bowel syndrome in Ireland. Ir Med J 1982 Oct; 75(10):377-8. *Not relevant to key questions*
- 631. Fields JZ, Turk A, Durkin M, et al. Increased gastrointestinal symptoms in chronic alcoholics. American Journal of Gastroenterology 1994 Mar; 89(3):382-6. *No prevalence data*
- 632. Figueroa RB, Melgar E, Jo N, et al. Intestinal lactase deficiency in an apparently normal Peruvian population. Am J Dig Dis 1971 Oct; 16(10):881-9. *Not relevant to key questions*
- 633. Filippski GK, Tsaplin I, Voznenko AA. [Urinary lactose determination]. Klinicheskaia laboratornaia diagnostika; 1994: 40. *Not English language*
- 634. Filippvski GK, Klimov L. [Glycoprotein hexoses in feces of infants with lactose intolerance]. Klinicheskaia laboratornaia diagnostika; 1995: 20-1. *Not English language*
- 635. Finch PJ, Ang L, Colston KW, et al. Blunted seasonal variation in serum 25-hydroxy vitamin D and increased risk of osteomalacia in vegetarian London Asians. Eur J Clin Nutr 1992 Jul; 46(7):509-15. Not eligible target population
- 636. Fine A, Willoughby E, McDonald GS, et al. A family with intolerance to lactose and cold milk. Ir J Med Sci 1968 Jul; 7(7):321-6. *Not relevant to key questions*
- 637. Finley DA, Dewey KG, Lonnerdal B, et al. Food choices of vegetarians and nonvegetarians during pregnancy and lactation. J Am Diet Assoc 1985 Jun; 85(6):678-85. *Not relevant to key questions*
- 638. Finley DA, Lonnerdal B, Dewey KG, et al. Inorganic constituents of breast milk from vegetarian and nonvegetarian women: relationships with each other and with organic

constituents. J Nutr 1985 Jun; 115(6):772-81. Not relevant to key questions

- 639. Fiocchi A, Restani P, Leo G, et al. Clinical tolerance to lactose in children with cow's milk allergy. Pediatrics 2003 Aug; 112(2):359-62. *Not relevant to key questions*
- 640. Fischer TJ, Guilfoile TD, Kesarwala HH, et al. Adverse pulmonary responses to aspirin and acetaminophen in chronic childhood asthma. Pediatrics Vol 71; 1983: 313-8. *Not lactose intolerance study*
- 641. Fischer-Rasmussen W, Kjaer SK, Dahl C, et al. Ginger treatment of hyperemesis gravidarum. European journal of obstetrics, gynecology, and reproductive biology Vol 38; 1991: 19-24. *Not lactose intolerance study*
- 642. Fisher M. Vegan pregnancy. Midwifery Today Int Midwife 1999 Winter; (52):30-3. Not eligible outcomes
- 643. Fisher SE, Markowitz J, Lifshitz F. Food intolerance in childhood. Compr Ther 1984 May; 10(5):5-11. *Not relevant to key questions*
- 644. Flasch H, Asmussen B, Heinz N. [Enhanced bioavailability of digoxin from silica matrix formulations (author's transl)]. Arzneimittel-Forschung Vol 28; 1978: 326-30. *Not lactose intolerance study*
- 645. Flaten MA, Simonsen T, Olsen H. Drug-related information generates placebo and nocebo responses that modify the drug response. Psychosomatic Medicine Vol 61; 1999: 250-5. *Not lactose intolerance study*
- 646. Flaten MA, Simonsen T, Zahlsen K, et al. Stimulant and relaxant drugs combined with stimulant and relaxant information: a study of active placebo. Psychopharmacology Vol 176; 2004: 426-34. *Not lactose intolerance study*
- 647. Flatz G. Ethnic differences in reactions to drugs and xenobiotics. Problems perceived in Asia. Prog Clin Biol Res 1986; 214:55-7. *Not relevant to key questions*
- 648. Flatz G, Bernsau I, Behrens A. Lactose absorption and malabsorption in healthy German children: improved phenotypic resolution by simultaneous determination of breath hydrogen and carbon dioxide. Eur J Pediatr 1982 Jul; 138(4):304-6. *Not relevant to key questions*
- 649. Flatz G, Henze HJ, Palabiyikoglu E, et al. Distribution of the adult lactase phenotypes in Turkey. Trop Geogr Med 1986 Sep; 38(3):255-8. *Not relevant to key questions*
- 650. Flatz G, Howell JN, Doench J, et al. Distribution of physiological adult lactase phenotypes, lactose absorber and malabsorber, in Germany. Hum Genet 1982; 62(2):152-7. *Not relevant to key questions*
- 651. Flatz G, Kuhnau W, Naftali D. Breath hydrogen test for lactose absorption capacity: importance of timing of hydrogen excretion and of high fasting hydrogen concentration. Am J Clin Nutr 1984 May; 39(5):752-5. *Not relevant to key questions*
- 652. Flatz G, Lie GH. Effect of acetylsalicylic acid on symptoms and hydrogen excretion in the disaccharide tolerance test with lactose or lactulose. Am J Clin Nutr 1982 Feb; 35(2):273-6. *Not relevant to key questions*
- 653. Flatz G, Rotthauwe HW. Evidence against nutritional adaption of tolerance to lactose. Humangenetik 1971; 13(2):118-25. *Not relevant to key questions*
- 654. Flatz G, Rotthauwe HW. Lactose nutrition and natural selection. Lancet 1973 Jul 14; 2(7820):76-7. *Comment*
- 655. Flatz G, Rotthauwe HW. The human lactase polymorphism: physiology and genetics of lactose absorption and malabsorption. Prog Med Genet 1977; 2:205-49. *Not relevant to key questions*
- 656. Flatz G, Saengudom C. Lactose tolerance in Asians: a family study. Nature 1969 Nov 29;

224(5222):915-6. Not relevant to key questions

- 657. Flatz G, Saengudom C, Sanguanbhokhai T. Lactose intolerance in Thailand. Nature 1969 Feb 22; 221(5182):758-9. *Not relevant to key questions*
- 658. Flatz G, Schildge C, Sekou H. Distribution of adult lactase phenotypes in the Tuareg of Niger. Am J Hum Genet 1986 Apr; 38(4):515-9. *Not relevant to key questions*
- 659. Fleming SC. Evaluation of a hand-held hydrogen monitor in the diagnosis of intestinal lactase deficiency. Ann Clin Biochem 1990 Sep; 27 (Pt 5):499-500. *Not relevant to key questions*
- 660. Fluge G, Aksnes L. Influence of cow's milk proteins and gluten on human duodenal mucosa in organ culture. J Pediatr Gastroenterol Nutr 1990 Nov; 11(4):481-8. *Not relevant to key questions*
- 661. Flynn MA, Irvin W, Krause G. The effect of folate and cobalamin on osteoarthritic hands. J. Am. Coll. Nutr. Vol 13; 1994: 351-6. *Not lactose intolerance study*
- 662. Forget P, Lombet J, Grandfils C, et al. Lactase insufficiency revisited. J Pediatr Gastroenterol Nutr 1985 Dec; 4(6):868-72. *Not relevant to key questions*
- 663. Förster H, Mehnert H, Beck J. [The effect of various orally administered carbohydrates on the blood sugar level]. Klinische Wochenschrift Vol 45; 1967: 50-1. *Not lactose intolerance study*

- 664. Fortner BR, Danziger RE, Rabinowitz PS, et al. The effect of ascorbic acid on cutaneous and nasal response to histamine and allergen. The Journal of allergy and clinical immunology Vol 69; 1982: 484-8. *Not lactose intolerance study*
- 665. Fosbrooke AD, Wharton BA. "Added lactose" and "added sucrose" cow's milk formulae in nutrition of low birthweight babies. Archives of disease in childhood Vol 50; 1975: 409-18. *Not relevant to key questions*
- 666. Foster DN. A proposed mechanism for acquired lactose tolerance in adults with hypolactasia. East Afr Med J 1974 Jan; 51(1):26-32. *Not relevant to key questions*
- 667. Fowkes FG, Ferguson A. Self-diagnosed irritable bowel syndrome and milk intolerance in white and non-white doctors. Scott Med J 1981 Jan; 26(1):41-4. *Not relevant to key questions*
- 668. Fowler W. Studies in non-gonococcal urethritis therapy. The long-term value of tetracycline. The British journal of venereal diseases Vol 46; 1970: 464-8. *Not lactose intolerance study*
- 669. Fox R, Leen CL, Dunbar EM, et al. Acute gastroenteritis in infants under 6 months old. Arch Dis Child 1990 Sep; 65(9):936-8. *Not relevant to key questions*
- 670. Fox ZR, Brickman HF, Beaudry PH, et al. Response to disodium cromoglycate in children with chronic asthma. Canadian Medical Association journal Vol 106; 1972: 975-9. *Not lactose intolerance study*
- 671. Fradkin A, Yahav J, Zemer D, et al. Colchicine-induced lactose malabsorption in patients with familial Mediterranean fever. Israel Journal of Medical Sciences 1995 Oct; 31(10):616-20. *Ineligible number of subjects*
- 672. Fraser NG, Murray D, Alexander JO. Structure and function of the small intestine in dermatitis herpetiformis. Br J Dermatol 1967 Oct; 79(10):509-18. *Not relevant to key questions*
- 673. Fratello F, Curcio G, Ferrara M, et al. Can an inert sleeping pill affect sleep? Effects on polysomnographic, behavioral and subjective measures. Psychopharmacology Vol 181; 2005: 761-70. *Not lactose intolerance study*
- 674. Freedman DJ, Tacket CO, Delehanty A, et al. Milk immunoglobulin with specific activity against purified colonization factor antigens can protect against oral challenge with enterotoxigenic Escherichia coli. The Journal of infectious diseases Vol 177; 1998: 662-7. *Not relevant to key questions*
- 675. Freeland-Graves J. Mineral adequacy of vegetarian diets. Am J Clin Nutr 1988 Sep; 48(3 Suppl):859-62. *Review*
- 676. Freeland-Graves JH, Bodzy PW, Eppright MA. Zinc status of vegetarians. J Am Diet Assoc 1980 Dec; 77(6):655-61. *Not eligible outcomes*
- 677. Freeman HJ. Gene therapy for lactose intolerance. Can J Gastroenterol 1999 Apr; 13(3):209-10. *Not relevant to key questions*

- 678. Freiburghaus AU, Schmitz J, Schindler M, et al. Protein patterns of brush-border fragments in congenital lactose malabsorption and in specific hypolactasia of the adult. N Engl J Med 1976 May 6; 294(19):1030-2. *Not relevant to key questions*
- 679. French AB, Cook HB, Pollard HM. Nutritional problems after gastrointestinal surgery. Med Clin North Am 1969 Nov; 53(6):1389-402. *Not eligible target population*
- 680. Friedland N. "Normal" lactose tolerance test. Arch Intern Med 1965 Dec; 116(6):886-8. Not relevant to key questions
- 681. Friedman LS. By the way, doctor. There seem to be many products, such as stool softeners, to help with constipation. But are there any remedies for loose, poorly formed stools--a problem my husband has? The first suggestion is always to eat more fiber, but that hasn't helped my husband. Harv Health Lett 2004 Feb; 29(4):8. *Not relevant to key questions*
- 682. Fries JH. Food allergy: current concerns. Ann Allergy 1981 May; 46(5):260-3. Not relevant to key questions
- 683. Frissora CL, Koch KL. Symptom overlap and comorbidity of irritable bowel syndrome with other conditions. Current Gastroenterology Reports 2005 Aug; 7(4):264-71. *No prevalence data*
- 684. Frith PA, Ruffin RE, Juniper EF, et al. Inhibition of allergen-induced asthma by three forms of sodium cromoglycate. Clinical allergy Vol 11; 1981: 67-77. *Not lactose intolerance study*
- 685. Frostell G. Effects of mouth rinses with sucrose, glucose, fructose, lactose, sorbitol and Lycasin on the pH of dental plaque. Odontologisk revy Vol 24; 1973: 217-26. *Not lactose intolerance study*
- 686. Fry AC, Kraemer WJ, Stone MH, et al. Endocrine and performance responses to high volume training and amino acid supplementation in elite junior weightlifters. International journal of sport nutrition Vol 3; 1993: 306-22. *Not lactose intolerance study*
- 687. Fryburg DA. N(G)-monomethyl-L-arginine inhibits the blood flow but not the insulin- like response of forearm muscle to IGF-I. Possible role of nitric oxide in muscle protein synthesis. Journal of Clinical Investigation Vol 97; 1996: 1319-28. *Not lactose intolerance study*
- 688. Fukuda M, Hirota M, Sato S. Bone lesions and dental caries after gastrectomy--evaluation of milk intolerance and operative procedure. Jpn J Surg 1986 Jan; 16(1):36-41. *Not eligible target population*
- 689. Fukuda M, Shibata H, Hatakeyama K, et al. Difference in calcium metabolism following Billroth-I and Billroth-II procedures for gastric and duodenal ulcers. Jpn J Surg 1979 Dec; 9(4):295-303. *Not eligible target population*
- 690. Fukuda M, Tamura T. A controlled clinical trial of adrenochrome monoaminoguanidine methansulfonate in diabetic retinopathy. Jpn J Clin Ophthal Vol 32; 1978: 1470-4. *Not lactose intolerance study*

- 691. Fukuda Y, et al. [Evaluation of the Antitussive Effect of Perocan: A Double-Blind Comparison with Lactose Placebo]. Rinsho to Kenkyu (The Japanese Journal of Clinical and Experimental Medicine) Vol 50; 1973: 882-92. *Not lactose intolerance study*
- 692. Fulton JR, Hutton CW, Stitt KR. Preschool vegetarian children. Dietary and anthropometric data. J Am Diet Assoc 1980 Apr; 76(4):360-5. *Not relevant to key questions*
- 693. Fung WP, Kho KM. The importance of milk intolerance in patients presenting with chronic (nervous) diarrhoea. Aust N Z J Med 1971 Nov; 1(4):374-6. *Not relevant to key questions*
- 694. Furuya T, Suzuki Y. GM1-Gangliosidosis: a molecular abnormality of acid betagalactosidase in fibroblasts. J Inherit Metab Dis 1984; 7(3):145-6. *Not relevant to key questions*
- 695. Fusch C, Skopnik H, Wirth S, et al. Double-blind, randomised, placebo-controlled study to evaluate the nutritional efficacy of Omneo 1. Final study results. Pediatrika Vol 21; 2001: 49-54. *Not relevant to key questions*
- 696. Gaab MR, Rode CP, Schakel EH, et al. [Effect of the Ca antagonist nimodipine on global and regional cerebrovascular circulation]. Klinische Wochenschrift Vol 63; 1985: 8-15. *Not lactose intolerance study*
- 697. Gabr M, El-Beheiry F, Soliman AA, et al. Lactose tolerance in normal Egyptian infants and children and in protein calorie malnutrition. Gaz Egypt Paediatr Assoc 1977 Jan; 26(1):27-33. *Not relevant to key questions*
- 698. Gaeini AA, Rahnama N, Hamedinia MR. Effects of vitamin E supplementation on oxidative stress at rest and after exercise to exhaustion in athletic students. The Journal of sports medicine and physical fitness Vol 46; 2006: 458-61. *Not lactose intolerance study*
- 699. Gaffney PT, Buttenshaw RL, Thomas MJ, et al. Faster assay of H2 in breath by dedicated instruments compared with conventional gas chromatography. Clin Chem 1986 Sep; 32(9):1784-8. *Not relevant to key questions*
- 700. Gallagher CR, Molleson AL, Caldwell JH. Lactose intolerance and fermented dairy products. J Am Diet Assoc 1974 Oct; 65(4):418-9. *Not relevant to key questions*
- 701. Gannage MH, Abikaram G, Nasr F, et al. Osteomalacia secondary to celiac disease, primary hyperparathyroidism, and Graves' disease. Am J Med Sci 1998 Feb; 315(2):136-9. *Not eligible target population*
- 702. Gao KP, Mitsui T, Fujiki K, et al. Effect of lactase preparations in asymptomatic individuals with lactase deficiency--gastric digestion of lactose and breath hydrogen analysis. Nagoya J Med Sci 2002 May; 65(1-2):21-8. *Not relevant to key questions*
- 703. Gao X, Wilde PE, Lichtenstein AH, et al. Meeting adequate intake for dietary calcium without dairy foods in adolescents aged 9 to 18 years (National Health and Nutrition Examination Survey 2001-2002). Journal of the American Dietetic Association 2006 Nov; 106(11):1759-65. Not relevant to key questions
- 704. Gaón D, Chekherdemian M, Harwicz R, et al. [Effect of cimetidine on lactose activity in patients with duodenal ulcer]. Acta gastroenterologica Latinoamericana Vol 11; 1981: 285-90. *Not English language*
- 705. Gaón D, Doweck Y, Gómez ZA, et al. [Lactose digestion by milk fermented with Lactobacillus acidophilus and Lactobacillus casei of human origin]. Medicina Vol 55; 1995: 237-42. Not English language
- 706. Garcia-Paredes J, Truelove SC. Disaccharidase levels in the small intestine in patients with diarrhoea following vagotomy and pyloroplasty. Gut 1971 Feb; 12(2):107-9. *Not relevant to key questions*

- 707. Gardiner AJ, Tarlow MJ, Sutherland IT, et al. Lactose malabsorption during gastroenteritis, assessed by the hydrogen breath test. Arch Dis Child 1981 May; 56(5):364-7. *Not relevant to key questions*
- 708. Gearhart HL, Bose DP, Smith CA, et al. Determination of lactose malabsorption by breath analysis with gas chromatography. Anal Chem 1976 Feb; 48(2):393-8. *Not relevant to key questions*
- 709. Geboes KP, Luypaerts A, Rutgeerts P, et al. Inulin is an ideal substrate for a hydrogen breath test to measure the orocaecal transit time. Alimentary pharmacology & therapeutics Vol 18; 2003: 721-9. *Not lactose intolerance*
- 710. Gendrel D, Dupont C, Richard-Lenoble D, et al. Feeding lactose-intolerant children with a powdered fermented milk. Journal of Pediatric Gastroenterology & Nutrition 1990 Jan; 10(1):44-6. *Ineligible number of subjects*
- 711. Gendrel D, Dupont C, Richard-Lenoble D, et al. Milk lactose malabsorption in Gabon measured by the breath hydrogen test. Journal of Pediatric Gastroenterology & Nutrition 1989 May; 8(4):545-7. *Ineligible number of subjects*
- 712. Gendrel D, Richard-Lenoble D, Kombila M, et al. Influence of intestinal parasitism on lactose absorption in well-nourished African children. Am J Trop Med Hyg 1992 Feb; 46(2):137-40. Not relevant to key questions
- 713. Gerasimidis K, McGrogan P, Hassan K, et al. Dietary modifications, nutritional supplements and alternative medicine in paediatric patients with inflammatory bowel disease. Alimentary Pharmacology & Therapeutics 2008 Jan 15; 27(2):155-65. *Not relevant to key questions*
- 714. Gerstenfeld TS, Wing DA. Rectal misoprostol versus intravenous oxytocin for the prevention of postpartum hemorrhage after vaginal delivery. American journal of obstetrics and gynecology Vol 185; 2001: 878-82. *Not lactose intolerance study*
- 715. Ghadirian P, Shatenstein B, Verdy M, et al. The influence of dairy products on plasma uric acid in women. European journal of epidemiology 1995 Jun; 11(3):275-81. *Not relevant to key questions*
- 716. Ghahremani GG, Bowie JD. Volvulus of the splenic flexure: report of a case. Dis Colon Rectum 1974 Jan-Feb; 17(1):100-2. *Not relevant to key questions*

- 717. Ghai OP, Bhan MK, Arora NK, et al. Practical implication of milk intolerance in diarrhea. Indian Pediatr 1982 Jan; 19(1):89-93. *Not relevant to key questions*
- 718. Ghai OP, Kumar L, Kumar V. Disaccharide intolerance in malnutrition. Indian Pediatr 1969 Jun; 6(6):364-73. *Not relevant to key questions*
- 719. Ghoshal UC, Abraham P, Bhatt C, et al. Epidemiological and clinical profile of irritable bowel syndrome in India: report of the Indian Society of Gastroenterology Task Force.[see comment]. Indian Journal of Gastroenterology 2008 Jan-Feb; 27(1):22-8. *No prevalence data*
- 720. Gibbons IS. Disaccharides and cystic fibrosis of the pancreas. Arch Dis Child 1969 Feb; 44(233):63-8. *Not relevant to key questions*
- 721. Gibbs SE, D'Esposito M. A functional MRI study of the effects of bromocriptine, a dopamine receptor agonist, on component processes of working memory. Psychopharmacology Vol 180; 2005: 644-53. *Not lactose intolerance study*
- 722. Gibney SF, Munroe V, Nurse GT, et al. Lactose absorption in a Western Massim population. Ann Hum Biol 1981 Sep-Oct; 8(5):477-80. *Not relevant to key questions*
- 723. Gibson G. Human evolution: thrifty genes and the dairy queen. Curr Biol 2007 Apr 17; 17(8):R295-6. *Not relevant to key questions*
- 724. Gibson JB, Berry GT, Palmieri MJ, et al. Sugar nucleotide concentrations in red blood cells of patients on protein- and lactose-limited diets: effect of galactose supplementation. American Journal of Clinical Nutrition 1996 May; 63(5):704-8. *Not relevant to key questions*
- 725. Gibson RS, Donovan UM, Heath AL. Dietary strategies to improve the iron and zinc nutriture of young women following a vegetarian diet. Plant Foods Hum Nutr 1997; 51(1):1-16. *Not relevant to key questions*
- 726. Gilat T. Lactase--an adaptable enzyme? Gastroenterology 1971 Feb; 60(2):346-7. *Not relevant to key questions*
- 727. Gilat T. Lactase deficiency: the world pattern today. Isr J Med Sci 1979 Apr; 15(4):369-73. *Not relevant to key questions*
- 728. Gilat T, Benaroya Y, Gelman-Malachi E, et al. Genetics of primary adult lactase deficiency. Gastroenterology 1973 Apr; 64(4):562-8. *Not relevant to key questions*
- 729. Gilat T, Dolizky F, Gelman-Malachi E, et al. Lactase in childhood--a non-adaptable enzyme. Scand J Gastroenterol 1974; 9(4):395-8. *Not relevant to key questions*
- 730. Gilat T, Kuhn R, Gelman E, et al. Lactase deficiency in Jewish communities in Israel. Am J Dig Dis 1970 Oct; 15(10):895-904. *Not relevant to key questions*
- 731. Gilat T, Malachi EG, Shochet SB. Lactose tolerance in an Arab population. Am J Dig Dis 1971 Mar; 16(3):203-6. *Not relevant to key questions*
- 732. Gilat T, Russo S, Gelman-Malachi E, et al. Lactase in man: a nonadaptable enzyme. Gastroenterology 1972 Jun; 62(6):1125-7. *Not relevant to key questions*
- 733. Gill HS, Guarner F. Probiotics and human health: a clinical perspective. Postgrad Med J 2004 Sep; 80(947):516-26. *Review*
- 734. Gill HS, Rutherfurd KJ, Cross ML. Dietary probiotic supplementation enhances natural killer cell activity in the elderly: an investigation of age-related immunological changes. Journal of clinical immunology Vol 21; 2001: 264-71. *Not relevant to key questions*
- 735. Gilliland SE, Kim HS. Effect of viable starter culture bacteria in yogurt on lactose utilization in humans. J Dairy Sci 1984 Jan; 67(1):1-6. *Not relevant to key questions*
- 736. Giovannetti S, Barsotti G, Gretz N, et al. Treatment and prevention of uremic osteodystrophy. Contrib Nephrol 1989; 72:66-72. *Not eligible target population*
- 737. Gismondo MR, Drago L, Lombardi A. Review of probiotics available to modify

gastrointestinal flora. Int J Antimicrob Agents 1999 Aug; 12(4):287-92. Not relevant to key questions

- 738. Glinghammar B, Venturi M, Rowland IR, et al. Shift from a dairy product-rich to a dairy product-free diet: influence on cytotoxicity and genotoxicity of fecal water--potential risk factors for colon cancer. American Journal of Clinical Nutrition 1997 Nov; 66(5):1277-82. *Not eligible outcomes*
- 739. Godard C, Bustos M, Muñoz M, et al. Value of a chicken-based formula for refeeding of children with protracted diarrhea and malnutrition in a developing country. Journal of pediatric gastroenterology and nutrition Vol 9; 1989: 473-80. *Not relevant to key questions*
- 740. Godfrey S, Konig P. Inhibition of exercise induced asthma by different pharmacological pathways. Thorax Vol 31; 1976: 137-43. *Not lactose intolerance study*
- 741. Godfrey S, Silverman M. Demonstration by placebo response in asthma by means of exercise testing. Journal of psychosomatic research Vol 17; 1973: 293-7. *Not lactose intolerance study*
- 742. Godfrey S, Zeidifard E, Brown K, et al. The possible site of action of sodium cromoglycate assessed by exercise challenge. Clinical science and molecular medicine Vol 46; 1974: 265-72. *Not lactose intolerance study*
- 743. Goepp JG, Katz S, Cuervo E, et al. Comparison of two regimens of feeding and oral electrolyte solutions in infants with diarrhea. Journal of pediatric gastroenterology and nutrition Vol 24; 1997: 374-9. *Not relevant to key questions*
- 744. Goldberg D. A psychiatric study of patients with diseases of the small intestine. Gut 1970 Jun; 11(6):459-65. *Not relevant to key questions*
- 745. Goldberg DP. A one-year survey of the prevalence of psychiatric illness in patients with disease of the small intestine. Gut 1968 Dec; 9(6):725. *No prevalence data*
- 746. Goldberg JP, Folta SC, Must A. Milk: can a "good" food be so bad? Pediatrics 2002 Oct; 110(4):826-32. *Comment*

- 747. Goldfarb AH, Bloomer RJ, McKenzie MJ. Combined antioxidant treatment effects on blood oxidative stress after eccentric exercise. Medicine and science in sports and exercise Vol 37; 2005: 234-9. *Not lactose intolerance study*
- 748. Goldin BR. Health benefits of probiotics. Br J Nutr 1998 Oct; 80(4):S203-7. Not relevant to key questions
- 749. Goldstein R, Braverman D, Stankiewicz H. Carbohydrate malabsorption and the effect of dietary restriction on symptoms of irritable bowel syndrome and functional bowel complaints. Isr Med Assoc J 2000 Aug; 2(8):583-7. *Not relevant to key questions*
- 750. Gonzalez A, Neri M, Campollo O, et al. Treatment of acute portalsystemic encephalopathy (PSE) grades III and IV with sodium benzoate and lactose [AASLD abstract]. Hepatology Vol 16; 1992: 249a. *Not lactose intolerance study*
- 751. Gonzalez A, Neri M, Campollo O, et al. Treatment of acute portalsystemic encephalopathy (PSE) grades III and IV with sodium benzoate and lactose [IASL abstract]. Hepatology Vol 19; 1994: 67i. *Not lactose intolerance study*
- 752. Gonzalez de la Reguera I, Subira ML, Oehling A. The role of sensitizing proteins in milk allergy. Allergol Immunopathol (Madr) 1978 May-Jun; 6(3):225-30. *Not relevant to key questions*
- 753. Goodchild CS, Robinson A, Nadeson R. Antinociceptive properties of neurosteroids IV: pilot study demonstrating the analgesic effects of alphadolone administered orally to humans. British journal of anaesthesia Vol 86; 2001: 528-34. *Not lactose intolerance study*
- 754. Goodlin RC. Letter: Maternal nutrition. Obstet Gynecol 1974 Jan; 43(1):157-9. Not relevant to key questions
- 755. Goossens D, Jonkers D, Stobberingh E, et al. Probiotics in gastroenterology: indications and future perspectives. Scandinavian Journal of Gastroenterology - Supplement 2003; (239):15-23. No prevalence data
- 756. Gorbach SL, Neale G, Levitan R, et al. Alterations in human intestinal microflora during experimental diarrhoea. Gut 1970 Jan; 11(1):1-6. *Not relevant to key questions*
- 757. Gorduza EV, Indrei LL, Gorduza VM. Nutrigenomics in postgenomic era. Revista medicochirurgicala a Societatii de Medici si Naturalisti din Iasi 2008 Jan-Mar; 112(1):152-64. *Review*
- 758. Gounder DS, Pullon HW, Ockelford PA, et al. Clinical manifestations of the thrombocytopenia and absent radii (TAR) syndrome. Aust N Z J Med 1989 Oct; 19(5):479-82. Not eligible target population
- 759. Gozalo RF, Colas SC, Senent SC, et al. Long-term modification on histamine-induced bronchoconstriction by disodium cromoglycate and ketotifen versus placebo. Allergy Vol 40; 1985: 242-9. *Not lactose intolerance study*
- 760. Gracey M. Some paediatric problems of Australian Aborigines. Paediatr Indones 1973 Jan; 13(1):1-10. *Not relevant to key questions*

- 761. Graham GG. Letter: Protein advisory group's recommendations deplored. Pediatrics 1975 Feb; 55(2):295-6. *Not relevant to key questions*
- 762. Graham GG, Baertl JM, Cordano A, et al. Lactose-free, medium-chain triglyceride formulas in severe malnutrition. Am J Dis Child 1973 Sep; 126(3):330-5. *Not relevant to key questions*
- 763. Grange AO, Santosham M, Ayodele AK, et al. Evaluation of a maize-cowpea-palm oil diet for the dietary management of Nigerian children with acute, watery diarrhea. Acta paediatrica (Oslo, Norway : 1992) Vol 83; 1994: 825-32. *Not relevant to key questions*
- 764. Granot E, Simcha A, Tamir I, et al. Lactose breath hydrogen analysis in infants with congenital heart disease. Isr J Med Sci 1987 Nov; 23(11):1158-60. *Not relevant to key questions*
- 765. Grant JD, Bezerra JA, Thompson SH, et al. Assessment of lactose absorption by measurement of urinary galactose. Gastroenterology 1989 Oct; 97(4):895-9. *Not relevant to key questions*
- 766. Grases F, Costa-Bauza A, Prieto RM. Renal lithiasis and nutrition. Nutr J 2006; 5:23. Review
- 767. Gravelle IH, Marsden RT. Radiological assessment of hypolactasia in ulcerative colitis. Br J Radiol 1969 Jun; 42(498):416-8. *Not relevant to key questions*
- 768. Gray GM. Malabsorption of carbohydrate. Fed Proc 1967 Sep; 26(5):1415-9. Not relevant to key questions
- 769. Gray GM. Congenital and adult intestinal lactase deficiency. N Engl J Med 1976 May 6; 294(19):1057-8. Not relevant to key questions
- 770. Gray GM. Absorption and malabsorption of dietary carbohydrate. Curr Concepts Nutr 1980; 9:43-53. *Not relevant to key questions*
- 771. Gray GM, Conklin KA, Townley RR. Sucrase-isomaltase deficiency. Absence of an inactive enzyme variant. N Engl J Med 1976 Apr 1; 294(14):750-3. *Not relevant to key questions*
- 772. Gray GM, Santiago NA. Intestinal beta-galactosidases. I. Separation and characterization of three enzymes in normal human intestine. Journal of Clinical Investigation 1969 Apr; 48(4):716-28. No prevalence data
- 773. Gray GM, Santiago NA, Colver EH, et al. Intestinal beta-galactosidases. II. Biochemical alteration in human lactase deficiency. Journal of Clinical Investigation 1969 Apr; 48(4):729-35. *Ineligible number of subjects*
- 774. Gray GM, Walter WM, Jr., Colver EH. Persistent deficiency of intestinal lactase in apparently cured tropical sprue. Gastroenterology 1968 Apr; 54(4):552-8. *Not relevant to key questions*
- 775. Grazioli B, Matera G, Laratta C, et al. Giardia lamblia infection in patients with irritable bowel syndrome and dyspepsia: a prospective study. World Journal of Gastroenterology 2006 Mar 28; 12(12):1941-4. *No prevalence data*

- 776. Green TJ, Issenman RM, Jacobson K. Patients' diets and preferences in a pediatric population with inflammatory bowel disease. Canadian Journal of Gastroenterology 1998 Nov-Dec; 12(8):544-9. Not relevant to key questions
- 777. Gregorio GV, Rogacion JM, Gabriel EP, et al. Nutritional intervention in acute diarrhea: is a lactose-free formula essential? Southeast Asian Journal of Tropical Medicine & Public Health 1992 Jun; 23(2):235-45. *No prevalence data*
- 778. Gremse DA, Nguyenduc GH, Sacks AI, et al. Irritable bowel syndrome and lactose maldigestion in recurrent abdominal pain in childhood. South Med J 1999 Aug; 92(8):778-81. *Not relevant to key questions*
- 779. Gribbin M, Walker-Smith J, Wood C. Delayed recovery following acute gastroenteritis. Acta Paediatrica Belgica 1976 Jul-Sep; 29(3):167-76. *No prevalence data*
- 780. Griessen M, Cochet B, Infante F, et al. Calcium absorption from milk in lactase-deficient subjects. Am J Clin Nutr 1989 Feb; 49(2):377-84. *Not eligible outcomes*
- 781. Griffin MP, Hansen JW. Can the elimination of lactose from formula improve feeding tolerance in premature infants?[see comment]. Journal of Pediatrics 1999 Nov; 135(5):587-92. No prevalence data
- 782. Grimbacher B, Peters T, Peter HH. Lactose-intolerance may induce severe chronic eczema. Int Arch Allergy Immunol 1997 Aug; 113(4):516-8. *Not relevant to key questions*
- 783. Groothuis JR, Berman S, Chapman J. Effect of carbohydrate ingested on outcome in infants with mild gastroenteritis. Journal of Pediatrics 1986 Jun; 108(6):903-6. *No prevalence data*
- 784. Gross MD. Effect of sucrose on hyperkinetic children. Pediatrics Vol 74; 1984: 876-8. *Not lactose intolerance study*
- 785. Guarner F, Perdigon G, Corthier G, et al. Should yoghurt cultures be considered probiotic? Br J Nutr 2005 Jun; 93(6):783-6. *Not relevant to key questions*
- 786. Gudmand-Hoyer E. Lactose malabsorption in patients operated upon for peptic ulcer. Scand J Gastroenterol 1969; 4(8):705-11. *Not relevant to key questions*
- 787. Gudmand-Hoyer E. The clinical significance of disaccharide maldigestion. American Journal of Clinical Nutrition 1994 Mar; 59(3 Suppl):735S-41S. *Not original research*
- 788. Gudmand-Hoyer E, Asp NG, Skovbjerg H, et al. Lactose malabsorption after bypass operation for obesity. Scand J Gastroenterol 1978; 13(6):641-7. *Not relevant to key questions*
- 789. Gudmand-Hoyer E, Dahlqvist A, Jarnum S. Specific small-intestinal lactase deficiency in adults. Scand J Gastroenterol 1969; 4(4):377-86. *Not relevant to key questions*
- 790. Gudmand-Hoyer E, Dahlqvist A, Jarnum S. The clinical significance of lactose malabsorption. Am J Gastroenterol 1970 May; 53(5):460-73. *Not relevant to key questions*
- 791. Gudmand-Hoyer E, Folke K. Radiological detection of lactose malabsorption. Scand J Gastroenterol 1970; 5(7):565-71. Not relevant to key questions
- 792. Gudmand-Hoyer E, Jarnum S. Diagnosis of lactose malabsorption. Gastroenterology 1968 Feb; 54(2):323-4. *Not relevant to key questions*
- 793. Gudmand-Hoyer E, Jarnum S. Milk intolerance following gastric surgery. Scand J Gastroenterol 1969; 4(2):127-32. *Not relevant to key questions*
- 794. Gudmand-Hoyer E, Jarnum S. Incidence and clinical significance of lactose malabsorption in ulcerative colitis and Crohn's disease. Gut 1970 Apr; 11(4):338-43. *Not relevant to key questions*
- 795. Gudmand-Hoyer E, Riis P, Wulff HR. The significance of lactose malabsorption in the irritable colon syndrome. Scand J Gastroenterol 1973; 8(3):273-8. *Not relevant to key questions*

- 796. Gudmand-Hoyer E, Simony K. Individual sensitivity to lactose in lactose malabsorption. Am J Dig Dis 1977 Mar; 22(3):177-81. *Not relevant to key questions*
- 797. Gudmand-Hoyer E, Skovbjerg H. Disaccharide digestion and maldigestion. Scandinavian Journal of Gastroenterology Supplement 1996; 216:111-21. *Not original research*
- 798. Gudmand-Hoyer E, Soeberg B. Disaccharidase activity in the small intestinal mucosa in cases with acute enteritis. Scand J Gastroenterol 1974; 9(4):405-9. *Not relevant to key questions*
- 799. Guevara G, Jiminez R, Kranz P, et al. Lactase enzyme-treated cow's milk based formula does not alter course of acute diarrheal illness in babies. Pediatric Research Vol 31/4; 1992: 107a. *Not relevant to key questions*
- 800. Guiheneuc P, Ginet J, Grolleau JY, et al. [Study of the effects of isaxonine on retrograde axon degeneration induced by vincristine in man (author's transl)]. La Nouvelle presse médicale Vol 11; 1982: 1257-61. *Not lactose intolerance study*
- 801. Gulati VK, Desai S, Khatri PK, et al. Aqueous penetration of orally administered ciprofloxacin in humans. International Ophthalmology Vol 18; 1994: 221-4. *Not lactose intolerance study*
- 802. Gulick EE, Johnson S. Infant health of mothers with multiple sclerosis. Western Journal of Nursing Research 2004 Oct; 26(6):632-49. *No prevalence data*
- 803. Gumand-Hoyer E, Simony K. [Individual sensitivity to lactose in lactose malabsorption]. Ugeskrift for laeger Vol 137; 1975: 2064-8. *Not English language*
- 804. Gunn TR, Stunzner D. A comparative trial of casein or whey-predominant formulae in healthy infants. The New Zealand medical journal Vol 99; 1986: 843-6. *Not relevant to key questions*
- 805. Gunther S, Patterson RE, Kristal AR, et al. Demographic and health-related correlates of herbal and specialty supplement use. Journal of the American Dietetic Association 2004 Jan; 104(1):27-34. *No prevalence data*
- 806. Gupta D, Ghoshal UC, Misra A, et al. Lactose intolerance in patients with irritable bowel syndrome from northern India: a case-control study. J Gastroenterol Hepatol 2007 Dec; 22(12):2261-5. *Not relevant to key questions*
- 807. Gupta I, Gupta V, Parihar A, et al. Effects of Boswellia serrata gum resin in patients with bronchial asthma: results of a double-blind, placebo-controlled, 6-week clinical study. European journal of medical research Vol 3; 1998: 511-4. *Not lactose intolerance study*
- 808. Gupta MM, Round JM, Stamp TC. Spontaneous cure of vitamin-D deficiency in Asians during summer in Britain. Lancet 1974 Apr 6; 1(7858):586-8. *Not eligible outcomes*
- 809. Gupta PS, Misra RC, Ramachandran KA, et al. Lactose intolerance in adults. J Assoc Physicians India 1970 Sep; 18(9):765-8. *Not relevant to key questions*
- 810. Gupta PS, Misra RC, Sacheti CK, et al. Lactase activity in irritable colon syndrome. J Assoc Physicians India 1971 Jul; 19(7):507-10. *Not relevant to key questions*
- 811. Gupta PS, Misra RC, Sarin GS, et al. Intestinal disaccharidases activity in normal adult population in tropics. J Trop Med Hyg 1971 Oct; 74(10):225-9. *Not relevant to key questions*
- 812. Gupta R, Gupta S. Dietary management of lactose intolerance--lactase treated milk versus soya milk. Indian J Med Sci 1993 Jan; 47(1):1-7. *Not relevant to key questions*
- 813. Gupta RC, Sarin GS, Misra RC, et al. Intestinal disaccharidases in intestinal tuberculosis. J Indian Med Assoc 1975 May 16; 64(10):262-4. *Not relevant to key questions*
- 814. Gupta SK, Chong SK, Fitzgerald JF. Disaccharidase activities in children: normal values and comparison based on symptoms and histologic changes. J Pediatr Gastroenterol Nutr 1999 Mar; 28(3):246-51. *Not relevant to key questions*

- 815. Gupta SK, Gupta RC, Seth AK, et al. Reversal of fluorosis in children. Acta paediatrica Japonica; Overseas edition Vol 38; 1996: 513-9. *Not lactose intolerance study*
- 816. Gwee KA, Graham JC, McKendrick MW, et al. Psychometric scores and persistence of irritable bowel after infectious diarrhoea.[see comment]. Lancet 1996 Jan 20; 347(8995):150-3. No prevalence data
- 817. Habte D, Sterky G, Hjalmarsson B. Lactose malabsorption in Ethiopian children. Acta Paediatr Scand 1973 Nov; 62(6):649-54. *Not relevant to key questions*
- 818. Hackett PH, Rennie D, Levine HD. The incidence, importance, and prophylaxis of acute mountain sickness. Lancet Vol 2; 1976: 1149-55. *Not lactose intolerance study*
- 819. Haderstorfer B, Psycholgin D, Whitehead WE, et al. Intestinal gas production from bacterial fermentation of undigested carbohydrate in irritable bowel syndrome. Am J Gastroenterol 1989 Apr; 84(4):375-8. *Not relevant to key questions*
- 820. Haffejee IE. Persistent diarrhoea following gastroenteritis. Journal of diarrhoeal diseases research 1990 Dec; 8(4):143-6. *Not relevant to key questions*

- 821. Haffejee IE. Cow's milk-based formula, human milk, and soya feeds in acute infantile diarrhea: a therapeutic trial. Journal of pediatric gastroenterology and nutrition Vol 10; 1990: 193-8. Not relevant to key questions
- 822. Haider T, Husain Q. Concanavalin A layered calcium alginate-starch beads immobilized beta galactosidase as a therapeutic agent for lactose intolerant patients. Int J Pharm 2008 Jul 9; 359(1-2):1-6. *Not relevant to key questions*
- 823. Hajek P, Belcher M. Improved CO monitors for validating smoking abstinence by expired-air carbon monoxide levels. British Journal of Addiction 1991 Aug; 86(8):1029-30. *No prevalence data*
- 824. Hakala P, Karvetti RL. Weight reduction on lactovegetarian and mixed diets. Changes in weight, nutrient intake, skinfold thicknesses and blood pressure. Eur J Clin Nutr 1989 Jun; 43(6):421-30. Not relevant to key questions
- 825. Halimun EM, Sunoto, Suharjono. Sugar intolerance in post neonatal surgery. Paediatr Indones 1973 Nov; 13(11):289-92. *Not relevant to key questions*
- 826. Hall RT, Callenbach JC, Sheehan MB, et al. Comparison of calcium- and phosphorussupplemented soy isolate formula with whey-predominant premature formula in very low birth weight infants. J Pediatr Gastroenterol Nutr Vol 3; 1984: 571-6. *Not eligible target population*
- 827. Halliday R, Callaway E, Lannon R. The effects of clonidine and yohimbine on human information processing. Psychopharmacology Vol 99; 1989: 563-6. *Not lactose intolerance study*
- 828. Halpern GM, Prindiville T, Blankenburg M, et al. Treatment of irritable bowel syndrome with Lacteol Fort: a randomized, double-blind, cross-over trial. The American journal of gastroenterology Vol 91; 1996: 1579-85. *Not relevant to key questions*
- 829. Halpern GM, Van de Water J, Delabroise AM, et al. Comparative uptake of calcium from milk and a calcium-rich mineral water in lactose intolerant adults: implications for treatment of osteoporosis. Am J Prev Med 1991 Nov-Dec; 7(6):379-83. *Not eligible outcomes*
- 830. Halpin TC, Byrne WJ, Ament ME. Colitis, persistent diarrhea, and soy protein intolerance. Journal of Pediatrics 1977 Sep; 91(3):404-7. *No prevalence data*
- 831. Halsas M, Hietala J, Veski P, et al. Morning versus evening dosing of ibuprofen using conventional and time-controlled release formulations. International Journal of Pharmaceutics Vol 189; 1999: 179-85. *Not lactose intolerance study*
- 832. Hamer S, Collinson G. Achieving Evidence-based Practice: A Handbook for Practitioners. 2nd ed. New York: Bailliere Tindall Elsevier; 2005. *Custom 3*
- 833. Hamilton I, Hill A, Bose B, et al. Small intestinal permeability in pediatric clinical practice. J Pediatr Gastroenterol Nutr 1987 Sep-Oct; 6(5):697-701. *Not relevant to key questions*

- 834. Hamilton M, Bush M, Bye C, et al. A comparison of triprolidine and cyclizine on histamine (H1) antagonism, subjective effects and performance tests in man. British journal of clinical pharmacology Vol 13; 1982: 441-4. *Not lactose intolerance study*
- 835. Hamilton MJ, Smith PR, Peck AW. Effects of bupropion, nomifensine and dexamphetamine on performance, subjective feelings, autonomic variables and electroencephalogram in healthy volunteers. British journal of clinical pharmacology Vol 15; 1983: 367-74. *Not lactose intolerance study*
- 836. Hamilton-Miller JM. Probiotics and prebiotics in the elderly. Postgrad Med J 2004 Aug; 80(946):447-51. *Not relevant to key questions*
- 837. Hamm LR, Sorrells SC, Harding JP, et al. Additional investigations fail to alter the diagnosis of irritable bowel syndrome in subjects fulfilling the Rome criteria. Am J Gastroenterol 1999 May; 94(5):1279-82. *Not relevant to key questions*
- 838. Hammer HF, Petritsch W, Pristautz H, et al. Evaluation of the pathogenesis of flatulence and abdominal cramps in patients with lactose malabsorption. Wien Klin Wochenschr 1996; 108(6):175-9. *Not relevant to key questions*
- 839. Hammer HF, Petritsch W, Pristautz H, et al. Assessment of the influence of hydrogen nonexcretion on the usefulness of the hydrogen breath test and lactose tolerance test. Wiener Klinische Wochenschrift 1996; 108(5):137-41. *Ineligible number of subjects*
- 840. Hanafy MM, Seddik Y, El-Khateeb S, et al. Lactose absorption in protein-calorie malnutrition. Gaz Egypt Paediatr Assoc 1973 Oct; 21(4):9-13. *Not relevant to key questions*
- 841. Hanger HC, Smart EJ, Merrilees MJ, et al. The prevalence of malnutrition in elderly hip fracture patients. New Zealand Medical Journal 1999 Mar 26; 112(1084):88-90. *Letter*
- 842. Hannington E. Preliminary report on tyramine headache. British medical journal Vol 2; 1967: 550-1. *Not lactose intolerance study*
- 843. Harland BF, Peterson M. Nutritional status of lacto-ovo vegetarian Trappist monks. J Am Diet Assoc 1978 Mar; 72(3):259-64. *Not relevant to key questions*
- 844. Harland BF, Smith SA, Howard MP, et al. Nutritional status and phytate:zinc and phytate x calcium:zinc dietary molar ratios of lacto-ovo vegetarian Trappist monks: 10 years later. J Am Diet Assoc 1988 Dec; 88(12):1562-6. *Not target population*
- 845. Harms HK, Bertele-Harms RM, Bruer-Kleis D. Enzyme-substitution therapy with the yeast Saccharomyces cerevisiae in congenital sucrase-isomaltase deficiency. N Engl J Med 1987 May 21; 316(21):1306-9. *Not relevant to key questions*
- 846. Harris RP, Helfand M, Woolf SH, et al. Current methods of the US Preventive Services Task Force: a review of the process. Am J Prev Med 2001 Apr; 20(3 Suppl):21-35. *Not relevant to key questions*

- 847. Harrison GG, Graver EJ, Vargas M, et al. Growth and adiposity of term infants fed wheypredominant or casein-predominant formulas or human milk. Journal of pediatric gastroenterology and nutrition Vol 6; 1987: 739-47. *Not relevant to key questions*
- 848. Harrison M. Letter: Sugar malabsorption in cow's milk protein intolerance. Lancet 1974 Mar 2; 1(7853):360-1. *Not relevant to key questions*
- 849. Harrison M, Kilby A, Walker-Smith JA, et al. Cows' milk protein intolerance: a possible association with gastroenteritis, lactose intolerance, and IgA deficiency. Br Med J 1976 Jun 19; 1(6024):1501-4. *Not relevant to key questions*
- 850. Harrison M, Walker-Smith JA. Reinvestigation of lactose intolerant children: lack of correlation between continuing lactose intolerance and small intestinal morphology, disaccharidase activity, and lactose tolerance tests. Gut 1977 Jan; 18(1):48-52. *Not relevant to key questions*
- 851. Harrison V, Fawcus S, Jordaan E. Magnesium supplementation and perinatal hypoxia: outcome of a parallel group randomised trial in pregnancy. BJOG : an international journal of obstetrics and gynaecology Vol 114; 2007: 994-1002. *Not lactose intolerance study*
- 852. Hart J, Hill HM, Bye CE, et al. The effects of low doses of amylobarbitone sodium and diazepam on human performance. British journal of clinical pharmacology Vol 3; 1976: 289-98. *Not lactose intolerance study*
- 853. Harvey CB, Hollox EJ, Poulter M, et al. Lactase haplotype frequencies in Caucasians: association with the lactase persistence/non-persistence polymorphism. Ann Hum Genet 1998 May; 62(Pt 3):215-23. *Not relevant to key questions*
- 854. Harvey-Berino J, Gold BC, Lauber R, et al. The impact of calcium and dairy product consumption on weight loss. Obesity research 2005 Oct; 13(10):1720-6. *Not relevant to key questions*
- 855. Harzer G, Dieterich I, Haug M. Effects of the diet on the composition of human milk. Ann Nutr Metab Vol 28; 1984: 231-9. *Not relevant to key questions*
- 856. Harzer K. The two human lactosylceramidases and their respective enzyme activity deficiency diseases: inhibition studies using p-nitrophenyl-beta-D-galactoside. Hum Genet 1978 Apr 24; 41(3):341-5. *Not relevant to key questions*
- 857. Hass CJ, Collins MA, Juncos JL. Resistance training with creatine monohydrate improves upper-body strength in patients with Parkinson disease: a randomized trial. Neurorehabilitation and neural repair Vol 21; 2007: 107-15. *Not lactose intolerance study*
- 858. Hassan NA, al-Ani MR, Lafta AM, et al. Value of breath hydrogen test in detection of hypolactasia in patients with chronic diarrhoea. J Chromatogr 1990 Aug 24; 530(1):102-7. *Not relevant to key questions*
- 859. Hastings K, Hilker DM. An investigation of milk-drinking habits of University of Hawaii students as a possible indication of lactose intolerance. Hawaii Med J 1976 Jul; 35(7):197-9. *Not relevant to key questions*
- 860. Havala S, Dwyer J. Position of the American Dietetic Association: vegetarian diets. J Am Diet Assoc 1993 Nov; 93(11):1317-9. *Guideline*
- 861. He M, Antoine JM, Yang Y, et al. [Influence of live flora on lactose digestion in male adult lactose-malabsorbers after dairy products intake]. Wei sheng yan jiu = Journal of hygiene research Vol 33; 2004: 603-5. *Not English language*
- 862. He T, Priebe MG, Harmsen HJ, et al. Colonic fermentation may play a role in lactose intolerance in humans. J Nutr 2006 Jan; 136(1):58-63. *Not relevant to key questions*
- 863. He T, Priebe MG, Vonk RJ, et al. Identification of bacteria with beta-galactosidase activity in

faeces from lactase non-persistent subjects. FEMS Microbiol Ecol 2005 Nov 1; 54(3):463-9. *Not relevant to key questions*

- 864. He T, Priebe MG, Welling GW, et al. Effect of lactose on oro-cecal transit in lactose digesters and maldigesters. Eur J Clin Invest 2006 Oct; 36(10):737-42. *Not relevant to key questions*
- 865. He T, Priebe MG, Zhong Y, et al. Effects of yogurt and bifidobacteria supplementation on the colonic microbiota in lactose-intolerant subjects. Journal of Applied Microbiology 2008 Feb; 104(2):595-604. *Ineligible number of subjects*
- 866. He T, Roelofsen H, Alvarez-Llamas G, et al. Differential analysis of protein expression of Bifidobacterium grown on different carbohydrates. J Microbiol Methods 2007 May; 69(2):364-70. Not relevant to key questions
- 867. Heather DJ, Howell L, Montana M, et al. Effect of a bulk-forming cathartic on diarrhea in tube-fed patients. Heart Lung 1991 Jul; 20(4):409-13. *Not relevant to key questions*
- 868. Heckmann SM, Hujoel P, Habiger S, et al. Zinc gluconate in the treatment of dysgeusia--a randomized clinical trial. Journal of dental research Vol 84; 2005: 35-8. *Not lactose intolerance study*
- 869. Heiss H. [Clinical and experimental contribution on the question of the lactogenic effect of Galega officinalis]. Wiener medizinische Wochenschrift (1946) Vol 118; 1968: 546-8. *Not English language*
- 870. Heizer WD. Normal and abnormal intestinal absorption by humans. Environmental Health Perspectives 1979 Dec; 33:101-6. *No prevalence data*
- 871. Hendrickse RG, Wooldridge MA, Russell A. Lactulose in baby milks causing diarrhoea simulating lactose intolerance. Br Med J 1977 May 7; 1(6070):1194-5. *Not relevant to key questions*
- 872. Henriksson R, Franzén L, Sandström K, et al. Effects of active addition of bacterial cultures in fermented milk to patients with chronic bowel discomfort following irradiation. Supportive care in cancer : official journal of the Multinational Association of Supportive Care in Cancer Vol 3; 1995: 81-3. *Not eligible target population*
- 873. Heresbach D, Flourie B, Briet F, et al. Effect of colonic fermentation on respiratory gas exchanges measured in the postabsorptive state. American Journal of Clinical Nutrition Vol 62; 1995: 973-8. *Not relevant to key questions*
- 874. Hermann J, Arquitt A, Stoecker B. Effects of chromium supplementation on plasma lipids, apolipoproteins, and glucose in elderly subjects. Nutr Res Vol 14; 1994: 671-4. *Not relevant to key questions*
- 875. Hernandez-Rauda R, Martinez-Garcia S. Osteoporosis-related life habits and knowledge about osteoporosis among women in El Salvador: a cross-sectional study. BMC Musculoskelet Disord 2004 Aug 26; 5:29. *Not eligible outcomes*
- 876. Hernell O, West C. Do we need personalized recommendations for infants at risk of developing disease? Nestle Nutrition Workshop Series Paediatric Programme 2008; 62:239-49; discussion 49-52. *Not original research*
- 877. Herrera JA, Arevalo-Herrera M, Herrera S. Prevention of preeclampsia by linoleic acid and calcium supplementation: a randomized controlled trial. Obstetrics and gynecology Vol 91; 1998: 585-90. *Not lactose intolerance study*
- 878. Herrera JA, Arévalo-Herrera M, Shahabuddin AK, et al. Calcium and conjugated linoleic acid reduces pregnancy-induced hypertension and decreases intracellular calcium in lymphocytes. American journal of hypertension : journal of the American Society of Hypertension Vol 19; 2006: 381-7. *Not lactose intolerance study*

- 879. Herskovic T. Protein malnutrition and the small intestine. Am J Clin Nutr 1969 Mar; 22(3):300-4. *Not relevant to key questions*
- 880. Hertzler SR, Clancy S. Kefir improves lactose digestion and tolerance in adult lactose maldigesters. Journal of Parenteral and Enteral Nutrition Vol 27; 2003: S26-s7. *Not relevant to key questions*
- 881. Hertzler SR, Clancy SM. Kefir improves lactose digestion and tolerance in adults with lactose maldigestion. J Am Diet Assoc 2003 May; 103(5):582-7. *Not relevant to key questions*
- 882. Hertzler SR, Savaiano DA, Levitt MD. Fecal hydrogen production and consumption measurements. Response to daily lactose ingestion by lactose maldigesters. Dig Dis Sci 1997 Feb; 42(2):348-53. Not relevant to key questions
- 883. Hessels J, Eidhof HH, Steggink J, et al. Assessment of hypolactasia and site-specific intestinal permeability by differential sugar absorption of raffinose, lactose, sucrose and mannitol. Clin Chem Lab Med 2003 Aug; 41(8):1056-63. *Not relevant to key questions*
- 884. Heubi J, Karasov R, Reisinger K, et al. Randomized multicenter trial documenting the efficacy and safety of a lactose-free and a lactose-containing formula for term infants. Journal of the American Dietetic Association Vol 100; 2000: 212-7. *Not relevant to key questions*
- 885. Hewson P, Oberklaid F, Menahem S. Infant colic, distress, and crying. Clin Pediatr (Phila) 1987 Feb; 26(2):69-76. *Not relevant to key questions*
- 886. Heyman M. Effect of lactic acid bacteria on diarrheal diseases. J Am Coll Nutr 2000 Apr; 19(2 Suppl):137S-46S. *Not relevant to key questions*

- 887. Heyman MB. Lactose intolerance in infants, children, and adolescents. Pediatrics 2006 Sep; 118(3):1279-86. *Review*
- 888. Hicks SM, Walker AF, Gallagher J, et al. The significance of "nonsignificance" in randomized controlled studies: a discussion inspired by a double-blinded study on St. John's wort (Hypericum perforatum L.) for premenstrual symptoms. Journal of alternative and complementary medicine (New York, N.Y.) Vol 10; 2004: 925-32. *Not lactose intolerance study*
- 889. Hiele M. Georges Brohee Prize 1988-1989. Assimilation of nutritional carbohydrates: influence of hydrolysis. Acta Gastroenterol Belg 1991 Jan-Feb; 54(1):3-11. *Not relevant to key questions*
- 890. Hiele M, Ghoos Y, Rutgeerts P, et al. 13CO2 breath test using naturally 13C-enriched lactose for detection of lactase deficiency in patients with gastrointestinal symptoms. Journal of Laboratory & Clinical Medicine 1988 Aug; 112(2):193-200. *Ineligible number of subjects*
- 891. Higgins EA, Chiles WD, McKenzie JM, et al. Effects of altitude and two decongestantantihistamine preparations on physiological functions and performance. Aviation, space, and environmental medicine Vol 50; 1979: 154-8. *Not lactose intolerance study*
- 892. Higgins ST, Roll JM, Bickel WK. Alcohol pretreatment increases preference for cocaine over monetary reinforcement. Psychopharmacology Vol 123; 1996: 1-8. *Not lactose intolerance study*
- 893. Higham MA, Sharara AM, Magee RP, et al. Determination of the minimum dose of lactose that can be sensed during inhalation [abstract]. European Respiratory Journal. Supplement. Vol 8; 1995: 97s. *Not lactose intolerance study*
- 894. Higham MA, Sharara AM, Magee RP, et al. Determination of the minimum dose of lactose drug carrier that can be sensed during inhalation. British journal of clinical pharmacology Vol 40; 1995: 281-2. *Not lactose intolerance study*
- 895. Hijazi S, El-Khateeb M, Abdulatif D. Lactose malabsorption in Jordanian infants and young children. Acta Paediatr Scand 1981 Sep; 70(5):759-60. *Not relevant to key questions*
- 896. Hijazi SS, Abulaban A, Ammarin Z, et al. Distribution of adult lactase phenotypes in Bedouins and in urban and agricultural populations of Jordan. Trop Geogr Med 1983 Jun; 35(2):157-61. Not relevant to key questions
- 897. Hilb A. Metabolic study on a patient with nutritional vitamin D deficiency. J Hum Nutr 1977 Oct; 31(5):359-61. *Not eligible target population*
- 898. Hildebrandt J, Herrmann U. [Selective proximal vagotomy with and without pyloroplasty in uncomplicated chronic duodenal ulcer. Results of a randomized clinical study 5 and 10 years following surgery]. Zentralblatt für Chirurgie Vol 117; 1992: 36-40. *Not lactose intolerance study*

- 899. Hildebrandt J, Lauschke G, Wolff H, et al. [Selective proximal vagotomy with and without pyloroplasty--results of a randomized clinical study of duodenal ulcer 5 and 8 years after surgery]. Zentralblatt für Chirurgie Vol 113; 1988: 827-36. *Not lactose intolerance study*
- 900. Hill AM, Coates AM, Buckley JD, et al. Can EGCG reduce abdominal fat in obese subjects? Journal of the American College of Nutrition Vol 26; 2007: 396s-402s. *Not lactose intolerance study*
- 901. Hines C, Jr. Milk intolerance--mimic of the irritable bowel syndrome. J La State Med Soc 1977 May; 129(5):125-7. *Not relevant to key questions*
- 902. Hirota N, Sone Y, Tokura H. Effect of post-prandial posture on orocecal transit time and digestion of milk lactose in humans. Journal of physiological anthropology and applied human science Vol 23; 2004: 75-80. *Not lactose intolerance*
- 903. Hirota T, Nara M, Ohguri M, et al. Effect of diet and lifestyle on bone mass in Asian young women. Am J Clin Nutr 1992 Jun; 55(6):1168-73. *Not eligible outcomes*
- 904. Hirschhorn N, Molla A, Molla AM. Reversible jejunal disaccharidase deficiency in cholera and other acute diarrheal diseases. Johns Hopkins Med J 1969 Dec; 125(6):291-300. *Not relevant to key questions*
- 905. Hjelt K, Paerregaard A, Krasilnikoff PA. Giardiasis causing chronic diarrhoea in suburban Copenhagen: incidence, physical growth, clinical symptoms and small intestinal abnormality. Acta Paediatrica 1992 Nov; 81(11):881-6. *Ineligible number of subjects*
- 906. Hjelt K, Paerregaard A, Petersen W, et al. Rapid versus gradual refeeding in acute gastroenteritis in childhood: energy intake and weight gain. Journal of pediatric gastroenterology and nutrition Vol 8; 1989: 75-80. *Not relevant to key questions*
- 907. Ho MW, Povey S, Swallow D. Lactase polymorphism in adult British natives: estimating allele frequencies by enzyme assays in autopsy samples. Am J Hum Genet 1982 Jul; 34(4):650-7. *Not relevant to key questions*
- 908. Hobbs SH. Attitudes, practices, and beliefs of individuals consuming a raw foods diet. Explore (NY) 2005 Jul; 1(4):272-7. *Not relevant to key questions*
- 909. Hodgson JM, Puddey IB, Beilin LJ, et al. Effects of isoflavonoids on blood pressure in subjects with high-normal ambulatory blood pressure levels: a randomized controlled trial. Am J Hypertens 1999 Jan; 12(1 Pt 1):47-53. *Not eligible target population*
- 910. Hoeksema HL, De Wit J, Westerveld A. The genetic defect in the various types of human beta-galactosidase deficiency. Hum Genet 1980 Feb; 53(2):241-7. *Not relevant to key questions*
- 911. Hoeksema HL, van Diggelen OP, Galjaard H. Intergenic complementation after fusion of fibroblasts from different patients with beta-galactosidase deficiency. Biochim Biophys Acta 1979 Jan 12; 566(1):72-9. *Not relevant to key questions*

- 912. Hoffman JJ. A double-blind crossover clinical trial of an OTC diuretic in the treatment of premenstrual tension and weight gain. Curr-Ther-Res,-Clin-Exp Vol 26; 1979: 575-80. *Not lactose intolerance study*
- 913. Hogarth FW. Should zinc be added to textured vegetable protein? J Hum Nutr 1981 Oct; 35(5):379-82. *Comment*
- 914. Hogenauer C, Hammer HF, Mellitzer K, et al. Evaluation of a new DNA test compared with the lactose hydrogen breath test for the diagnosis of lactase non-persistence. Eur J Gastroenterol Hepatol 2005 Mar; 17(3):371-6. *Not relevant to key questions*
- 915. Hoghton MA, Mittal NK, Sandhu BK, et al. Effects of immediate modified feeding on infantile gastroenteritis. The British journal of general practice : the journal of the Royal College of General Practitioners Vol 46; 1996: 173-5. *Not relevant to key questions*
- 916. Hohenauer L. [Dietary treatment of acute gastroenteritis in infants]. Monatsschrift Kinderheilkunde : Organ der Deutschen Gesellschaft für Kinderheilkunde Vol 131; 1983: 729-32. Not English language
- 917. Holtug K, Clausen MR, Hove H, et al. The colon in carbohydrate malabsorption: short-chain fatty acids, pH, and osmotic diarrhoea. Scand J Gastroenterol 1992 Jul; 27(7):545-52. *Not relevant to key questions*
- 918. Holzel A. Defects of sugar absorption. Sugar malabsorption and sugar intolerance in childhood. Proc R Soc Med 1968 Nov; 61(11 Part 1):1095-9. *Not relevant to key questions*
- 919. Holzel A. Malabsorption. Midwife Health Visit Community Nurse 1978 Mar; 14(3):79-81. *Not relevant to key questions*
- 920. Hongladarom GC, Russell M. An ethnic difference--lactose intolerance. Nurs Outlook 1976 Dec; 24(12):764-5. *Not relevant to key questions*
- 921. Honkanen O, Nordberg M, Eerikainen S, et al. Bioavailability of metoclopramide from orally and rectally administered novel hydroxypropyl methylcellulose capsules containing different diluents: A comparison with corresponding gelatine capsules. S.T.P. Pharma Sciences Vol 12; 2002: 299-307. *Not lactose intolerance study*
- 922. Honkanen O, Seppa H, Eerikainen S, et al. Bioavailability of ibuprofen from orally and rectally administered hydroxypropyl methyl cellulose capsules compared to corresponding gelatine capsules. S.T.P. Pharma Sciences Vol 11; 2001: 181-5. *Not lactose intolerance study*
- 923. Hoogeveen A, d'Azzo A, Brossmer R, et al. Correction of combined betagalactosidase/neuraminidase deficiency in human fibroblasts. Biochem Biophys Res Commun 1981 Nov 16; 103(1):292-300. *Not relevant to key questions*
- 924. Hoogeveen AT, Verheijen FW, d'Azzo A, et al. Genetic heterogeneity in human neuraminidase deficiency. Nature 1980 Jun 12; 285(5765):500-2. *Not relevant to key questions*
- 925. Hoogeveen AT, Verheijen FW, Galjaard H. The relation between human lysosomal betagalactosidase and its protective protein. J Biol Chem 1983 Oct 25; 258(20):12143-6. Not relevant to key questions
- 926. Horak F, Matthes H. The protective action of fluocortin butylester (FCB) in the nasal antigen provocation test: a controlled double-blind, crossover study. Annals of allergy Vol 48; 1982: 305-8. Not lactose intolerance study
- 927. Horsmans Y, Solbreux PM, Daenens C, et al. Lactulose improves psychometric testing in cirrhotic patients with subclinical encephalopathy. Alimentary pharmacology & therapeutics Vol 11; 1997: 165-70. *Not lactose intolerance study*
- 928. Horton GE, Wruble LD. Lactose intolerance syndrome mimicking milk--allergy and/or

functional bowel disorders: four cases. Ann Allergy 1966 Dec; 24(12):698-704. Not relevant to key questions

- 929. Hosny M, Eldin SG, Hosny H. Combined lidocaine 1% and hydroxypropyl methylcellulose 2.25% as a single anesthetic/viscoelastic agent in phacoemulsification. Journal of cataract and refractive surgery Vol 28; 2002: 834-6. *Not lactose intolerance study*
- 930. Host A, Husby S, Osterballe O. A prospective study of cow's milk allergy in exclusively breast-fed infants. Incidence, pathogenetic role of early inadvertent exposure to cow's milk formula, and characterization of bovine milk protein in human milk. Acta Paediatrica Scandinavica 1988 Sep; 77(5):663-70. *Ineligible number of subjects*
- 931. Hove H, Nordgaard-Andersen I, Mortensen PB. Effect of lactic acid bacteria on the intestinal production of lactate and short-chain fatty acids, and the absorption of lactose. Am J Clin Nutr 1994 Jan; 59(1):74-9. *Not relevant to key questions*
- 932. Hove H, Norgaard H, Mortensen PB. Lactic acid bacteria and the human gastrointestinal tract. Eur J Clin Nutr 1999 May; 53(5):339-50. *Not relevant to key questions*
- 933. Howard FM, O'Halloran ET, Creagh A. Diarrhoea: after rehydration, what next? Human Nutrition Applied Nutrition 1985 Feb; 39(1):53-61. *Not relevant to key questions*
- 934. Howell JN, Mellmann J, Ehlers P, et al. Intestinal disaccharidase activities and activity ratios in a group of 60 adult German subjects. Hepatogastroenterology 1980 Jun; 27(3):208-12. *Not relevant to key questions*
- 935. Howell JN, Schockenhoff T, Flatz G. Population screening for the human adult lactase phenotypes with a multiple breath version of the breath hydrogen test. Hum Genet 1981; 57(3):276-8. *Not relevant to key questions*
- 936. Howell JN, Von der Fecht R, Flatz G. Hydrogen breath test for lactose tolerance adapted to population screening. Clin Chim Acta 1980 Apr 25; 103(2):229-31. *Not relevant to key questions*

- 937. Hrboticky N, Leiter LA, Anderson GH. Effects of L-tryptophan on short term food intake in lean men. Nutr Res Vol 5; 1985: 595-607. *Not lactose intolerance study*
- 938. Hrboticky N, Leiter LA, Anderson GH. Menstrual cycle effects on the metabolism of tryptophan loads. The American journal of clinical nutrition Vol 50; 1989: 46-52. *Not lactose intolerance study*
- 939. Hu JF, Zhao XH, Jia JB, et al. Dietary calcium and bone density among middle-aged and elderly women in China. Am J Clin Nutr 1993 Aug; 58(2):219-27. *Not eligible outcomes*
- 940. Huang SS, Bayless TM. Lactose intolerance in healthy children. N Engl J Med 1967 Jun 8; 276(23):1283-7. *Not relevant to key questions*
- 941. Huang SS, Bayless TM. Milk and lactose intolerance in healthy Orientals. Science 1968 Apr 5; 160(823):83-4. *Not relevant to key questions*
- 942. Huempel M, Wendt H, Dogs G, et al. Intraindividual comparison of pharmacokinetic parameters of d norgestrel, lynestrenol and cyproterone acetate in 6 women. Contraception Vol 16; 1977: 199-215. *Not lactose intolerance study*
- 943. Huncharek M, Muscat J, Kupelnick B. Impact of dairy products and dietary calcium on bonemineral content in children: results of a meta-analysis. Bone 2008 Aug; 43(2):312-21. *Not relevant to key questions*
- 944. Hunt IF, Murphy NJ, Henderson C, et al. Bone mineral content in postmenopausal women: comparison of omnivores and vegetarians. Am J Clin Nutr 1989 Sep; 50(3):517-23. *Not eligible outcomes*
- 945. Hunt JR, Matthys LA, Johnson LK. Zinc absorption, mineral balance, and blood lipids in women consuming controlled lactoovovegetarian and omnivorous diets for 8 wk. Am J Clin Nutr 1998 Mar; 67(3):421-30. *Not relevant to key questions*
- 946. Hunt T, Geetha R, Warga E. The bioavailability of desogestrel/ethinyl estradiol tablets relative to the oral solution. Clinical Drug Investigation Vol 15; 1998: 507-14. *Not lactose intolerance study*
- 947. Hurlemann R, Matusch A, Hawellek B, et al. Emotion-induced retrograde amnesia varies as a function of noradrenergic-glucocorticoid activity. Psychopharmacology Vol 194; 2007: 261-9. *Not lactose intolerance study*
- 948. Hursh LM. Milk has something for every body? JAMA 1975 May 5; 232(5):539-40. Comment
- 949. Hussein L, Ezzilarab A. The frequency distribution of lactose malabsorption among adult populations from the eastern and western Egyptian deserts. Biochemical Genetics 1994 Oct; 32(9-10):331-42. *No prevalence data*
- 950. Hussein L, Flatz SD, Kuhnau W, et al. Distribution of human adult lactose phenotypes in Egypt. Human Heredity 1982; 32(2):94-9. *Not eligible test for lactose malabsorption*
- 951. Hutt MS. Epidemiology of chronic intestinal disease in middle Africa. Isr J Med Sci 1979 Apr; 15(4):314-7. *Not relevant to key questions*

- 952. Hyams JS, Krause PJ, Gleason PA. Lactose malabsorption following rotavirus infection in young children. J Pediatr 1981 Dec; 99(6):916-8. *Not relevant to key questions*
- 953. Hyams JS, Stafford RJ, Grand RJ, et al. Correlation of lactose breath hydrogen test, intestinal morphology, and lactase activity in young children. J Pediatr 1980 Oct; 97(4):609-12. *Not relevant to key questions*
- 954. Hyams JS, Treem WR, Justinich CJ, et al. Characterization of symptoms in children with recurrent abdominal pain: resemblance to irritable bowel syndrome.[see comment]. Journal of Pediatric Gastroenterology & Nutrition 1995 Feb; 20(2):209-14. *No prevalence data*
- 955. Hyman FC, Collins WE, Taylor HL, et al. Instrument flight performance under the influence of certain combinations of antiemetic drugs. Aviation, space, and environmental medicine Vol 59; 1988: 533-9. *Not lactose intolerance study*
- 956. Hyo S, Fujieda S, Kawada R, et al. The efficacy of short-term administration of 3 antihistamines vs placebo under natural exposure to Japanese cedar pollen. Annals of allergy, asthma & immunology : official publication of the American College of Allergy, Asthma, & Immunology Vol 94; 2005: 457-64. *Not lactose intolerance study*
- 957. Iancu T, Elian E. The intestinal microvillus. Ultrastructural variability in coeliac disease and cow's milk intolerance. Acta Paediatr Scand 1976 Jan; 65(1):65-73. *Not relevant to key questions*
- 958. Ibrahim SA, O'Sullivan DJ. Use of chemical mutagenesis for the isolation of food grade betagalactosidase overproducing mutants of bifidobacteria, lactobacilli and Streptococcus thermophilus. J Dairy Sci 2000 May; 83(5):923-30. *Not relevant to key questions*
- 959. Imokawa S, Satou A, Taniguchi M, et al. [Amlexanox has an acute bronchodilator effect in patients with aspirin-induced asthma (AIA)]. Nihon Ky?bu Shikkan Gakkai zasshi Vol 31; 1993: 976-82. *Not lactose intolerance study*
- 960. Imtiaz F, Savilahti E, Sarnesto A, et al. The T/G 13915 variant upstream of the lactase gene (LCT) is the founder allele of lactase persistence in an urban Saudi population. Journal of Medical Genetics 2007 Oct; 44(10):e89. *Subjects less than 4 years old*
- 961. Ingram CJ, Elamin MF, Mulcare CA, et al. A novel polymorphism associated with lactose tolerance in Africa: multiple causes for lactase persistence? Human Genetics 2007 Feb; 120(6):779-88. *No prevalence data*
- 962. Ingram CJ, Mulcare CA, Itan Y, et al. Lactose digestion and the evolutionary genetics of lactase persistence. Hum Genet 2009 Jan; 124(6):579-91. *Not relevant to key questions*
- 963. Inui K, Wenger DA. Biochemical, immunological, and structural studies on a sphingolipid activator protein (SAP-1). Arch Biochem Biophys 1984 Sep; 233(2):556-64. *Not relevant to key questions*

- 964. Iqbal TH, Wood GM, Lewis KO, et al. Prevalence of primary lactase deficiency in adult residents of west Birmingham. BMJ 1993 May 15; 306(6888):1303. *Not population based study*
- 965. Isbell RG, Carlson HC, Hoffman HN, 2nd. Roentgenologic-pathologic correlation in malabsorption syndromes. Am J Roentgenol Radium Ther Nucl Med 1969 Sep; 107(1):158-69. Not relevant to key questions
- 966. Ish-Horowicz M, Korman SH, Shapiro M, et al. Asymptomatic giardiasis in children. Pediatric Infectious Disease Journal 1989 Nov; 8(11):773-9. *No prevalence data*
- 967. Ishimori A. Safety experience with sucralfate in Japan. Journal of clinical gastroenterology Vol 3; 1981: 169-73. *Not lactose intolerance study*
- 968. Isokoski M, Jussila J, Sarna S. A simple screening method for lactose malabsorption. Gastroenterology 1972 Jan; 62(1):28-32. *Not relevant to key questions*
- 969. Isokoski M, Sahi T, Villako K, et al. Epidemiology and genetics of lactose malabsorption. Ann Clin Res 1981 Jun; 13(3):164-8. *Not relevant to key questions*
- 970. Isselbacher KJ. Malabsorption syndromes including disease of pancreatic and biliary origin. Curr Concepts Nutr 1980; 9:93-104. *Not relevant to key questions*
- 971. Itoh H, Naito T, Takeyama M. Effects of histamine H<inf>2</inf>-receptor antagonists on human plasma levels of calcitonin gene-related peptide, substance P and vasoactive intestinal peptide. Journal of Pharmacy & Pharmacology Vol 54; 2002: 1559-63. *Not lactose intolerance study*
- 972. Iyngkaran N, Davis K, Robinson MJ, et al. Cows' milk protein-sensitive enteropathy: an important contributing cause of secondary sugar intolerance in young infants with acute infective enteritis. Arch Dis Child 1979 Jan; 54(1):39-43. *Not relevant to key questions*
- 973. Iyngkaran N, Yadav M, Boey CG, et al. Effect of continued feeding of cows' milk on asymptomatic infants with milk protein sensitive enteropathy. Archives of Disease in Childhood 1988 Aug; 63(8):911-5. *Subjects less than 4 years old*
- 974. Jackson AA, Golden MH. The human rumen. Lancet 1978 Oct 7; 2(8093):764-7. Not relevant to key questions
- 975. Jackson KA, Savaiano DA. Lactose maldigestion, calcium intake and osteoporosis in African-, Asian-, and Hispanic-Americans. J Am Coll Nutr 2001 Apr; 20(2 Suppl):198S-207S. *review*
- 976. Jackson RT, Latham MC. Lactose and milk intolerance in Tanzania. East Afr Med J 1978 Jul; 55(7):298-302. *Not relevant to key questions*
- 977. Jackson RT, Latham MC. Lactose malabsorption among Masai children of East Africa. Am J Clin Nutr 1979 Apr; 32(4):779-82. *Not relevant to key questions*
- 978. Jacobsen ST, Hull CK, Crawford AH. Nutritional rickets. Journal of pediatric orthopedics 1986 Nov-Dec; 6(6):713-6. *Not eligible target population*

- 979. Jahn HU, Ullrich R, Schneider T, et al. Immunological and trophical effects of Saccharomyces boulardii on the small intestine in healthy human volunteers. Digestion 1996; 57(2):95-104. *Ineligible number of subjects*
- 980. James JA, Clark C, Ward PS. Screening Rastafarian children for nutritional rickets. Br Med J (Clin Res Ed) 1985 Mar 23; 290(6472):899-900. *Not eligible outcomes*
- 981. James JE. The influence of user status and anxious disposition on the hypertensive effects of caffeine. International journal of psychophysiology : official journal of the International Organization of Psychophysiology Vol 10; 1990: 171-9. *Not lactose intolerance study*
- 982. James WP. Intestinal absorption in protein-calorie malnutrition. Lancet Vol 1; 1968: 333-5. *Not relevant to key questions*
- 983. James WP. Sugar absorption and intestinal motility in children when malnourished and after treatment. Clin Sci 1970 Aug; 39(2):305-18. *Not relevant to key questions*
- 984. James WP. Comparison of three methods used in assessment of carbohydrate absorption in malnourished children. Arch Dis Child 1972 Aug; 47(254):531-6. *Not relevant to key questions*
- 985. Jamison JR, Davies NJ. Chiropractic management of cow's milk protein intolerance in infants with sleep dysfunction syndrome: a therapeutic trial. Journal of Manipulative & Physiological Therapeutics 2006 Jul-Aug; 29(6):469-74. *Not relevant to key questions*
- 986. Janas LM, Picciano MF, Hatch TF. Indices of protein metabolism in term infants fed either human milk or formulas with reduced protein concentration and various whey/casein ratios. The Journal of pediatrics Vol 110; 1987: 838-48. *Not relevant to key questions*
- 987. Janelle KC, Barr SI. Nutrient intakes and eating behavior scores of vegetarian and nonvegetarian women. J Am Diet Assoc 1995 Feb; 95(2):180-6, 9, quiz 7-8. *Not relevant to key questions*
- 988. Janket SJ, Manson JE, Sesso H, et al. A prospective study of sugar intake and risk of type 2 diabetes in women. Diabetes care Vol 26; 2003: 1008-15. *Not lactose intolerance study*
- 989. Jardini L, Findlay R, Burgi E, et al. Auditory changes associated with moderate blood salicylate levels. Rheumatology and rehabilitation Vol 17; 1978: 233-6. *Not lactose intolerance study*
- 990. Jarnum S, Kristensen M. Lactose malabsorption and lactose-induced enteric loss of protein in regional enteritis. Nucl Med (Stuttg) 1967:223-9. *Not relevant to key questions*
- 991. Jarrett EC, Holman GH. Lactose absorption in the premature infant. Archives of Disease in Childhood Vol 41; 1966: 525-7. *Not relevant to key questions*
- 992. Jarvela I, Enattah NS, Kokkonen J, et al. Assignment of the locus for congenital lactase deficiency to 2q21, in the vicinity of but separate from the lactase-phlorizin hydrolase gene. Am J Hum Genet 1998 Oct; 63(4):1078-85. *Not relevant to key questions*
- 993. Jarvela IE. Molecular genetics of adult-type hypolactasia. Annals of Medicine 2005; 37(3):179-85. *No prevalence data*
- 994. Jarvis JK, Miller GD. Overcoming the barrier of lactose intolerance to reduce health disparities. J Natl Med Assoc 2002 Feb; 94(2):55-66. *Review*
- 995. Jasani MK, Downie WW, Samuels BM, et al. Ibuprofen in rheumatoid arthritis. Clinical study of analgesic and anti-inflammatory activity. Annals of the rheumatic diseases Vol 27; 1968: 457-62. *Not lactose intolerance study*
- 996. Jeans WD. An evaluation of radiological signs in small bowel examinations in children. Clin Radiol 1972 Jan; 23(1):78-86. *Not relevant to key questions*
- 997. Jelliffe DB. Intolerance to lactose in mother's milk? Lancet 1972 Oct 7; 2(7780):760. Not

relevant to key questions

- 998. Jenista JA, Chapman D. Medical problems of foreign-born adopted children. Am J Dis Child 1987 Mar; 141(3):298-302. *Not relevant to key questions*
- 999. Jenkins C, Breslin AB, Marlin GE. The role of alpha and beta adrenoceptors in airway hyperresponsiveness to histamine. The Journal of allergy and clinical immunology Vol 75; 1985: 364-72. *Not lactose intolerance study*
- 1000. Jenkins T, Gibney SF, Nurse GT, et al. Persistent high intestinal lactase activity in Papua New Guinea. Lactose absorption curves in two populations. Ann Hum Biol 1981 Sep-Oct; 8(5):447-51. Not relevant to key questions
- 1001. Jenkins T, Lehmann H, Nurse GT. Public health and genetic constitution of the San ("Bushmen"): carbohydrate metabolism and acetylator status of the Kung of Tsumkwe in the North-western Kalahari. Br Med J 1974 Apr 6; 2(5909):23-6. Not relevant to key questions
- 1002. Jenkins T, Nurse GT. Biomedical studies on the desert dwelling huntergatherers of Southern Africa. Prog Med Genet 1976; 1:211-81. *Not relevant to key questions*
- 1003. Jennings W, Rowland R, Hecker R, et al. The significance of lowered jejunal disaccharidase levels. Aust N Z J Med 1976 Dec; 6(6):556-60. Not relevant to key questions
- 1004. Jersky J, Kinsley RH. Lactose deficiency in the South African Bantu. S Afr Med J 1967 Dec 16; 41(46):1194-6. *Not relevant to key questions*
- 1005. Jewell DP, Truelove SC. Circulating antibodies to cow's milk proteins in ulcerative colitis. Gut 1972 Oct; 13(10):796-801. *Not relevant to key questions*
- 1006. Jiang TA, Ye RY. Studies on small intestinal mucosal morphology lactase activity and lactose hydrolysis rate in childhood with diarrhea. Chin Med J (Engl) 1991 Jun; 104(6):476-9. Not relevant to key questions
- 1007. Johansson G, Callmer E, Gustafsson JA. Validity of repeated dietary measurements in a dietary intervention study. Eur J Clin Nutr 1992 Oct; 46(10):717-28. *Not eligible outcomes*

- 1008. Johansson G, Holmen A, Persson L, et al. Long-term effects of a change from a mixed diet to a lacto-vegetarian diet on human urinary and faecal mutagenic activity. Mutagenesis 1998 Mar; 13(2):167-71. *Not relevant to key questions*
- 1009. Johansson G, Holmen A, Persson L, et al. The effect of a shift from a mixed diet to a lactovegetarian diet on human urinary and fecal mutagenic activity. Carcinogenesis 1992 Feb; 13(2):153-7. *Not eligible outcomes*
- 1010. Johnson AO, Semenya JG, Buchowski MS, et al. Adaptation of lactose maldigesters to continued milk intakes. Am J Clin Nutr 1993 Dec; 58(6):879-81. *Not relevant to key questions*
- 1011. Johnson JD, Simoons FJ, Hurwitz R, et al. Lactose malabsorption among the Pima indians of Arizona. Gastroenterology 1977 Dec; 73(6):1299-304. *Not eligible test for lactose malabsorption*
- 1012. Johnson RC, Ayau EP, Ching CA, et al. Environmental influences on lactose tolerance. Behav Genet 1987 Jul; 17(4):313-30. *Not relevant to key questions*
- 1013. Johnson RC, Bowman KS, Schwitters SY, et al. Ethnic, familial, and environmental influences on lactose tolerance. Hum Biol 1984 May; 56(2):307-16. *Not relevant to key questions*
- 1014. Johnson RC, Cole RE, Ahern FM. Genetic interpretation of racial/ethnic differences in lactose absorption and tolerance: a review. Hum Biol 1981 Feb; 53(1):1-13. *Not relevant to key questions*
- 1015. Johnson RC, Schwitters SY, Cole RE, et al. A family study of lactose tolerance. Behav Genet 1981 Jul; 11(4):369-72. *Not relevant to key questions*
- 1016. Johnson RM, Brummett R, Schleuning A. Use of alprazolam for relief of tinnitus. A double-blind study. Archives of otolaryngology--head & neck surgery Vol 119; 1993: 842-5. *Not lactose intolerance study*
- 1017. Johnston PK. Getting enough to grow on. Am J Nurs 1984 Mar; 84(3):336-9. Comment
- 1018. Jones DV, Latham MC. Lactose intolerance in young children and their parents. Am J Clin Nutr 1974 Jun; 27(6):547-9. *Not relevant to key questions*
- 1019. Jones DV, Latham MC. The implications of lactose intolerance in children. J Trop Pediatr Environ Child Health 1974 Oct; 20(5):261-71. *Not relevant to key questions*
- 1020. Jones VA, McLaughlan P, Shorthouse M, et al. Food intolerance: a major factor in the pathogenesis of irritable bowel syndrome. Lancet 1982 Nov 20; 2(8308):1115-7. *Not relevant to key questions*
- 1021. Jonkers D, Stockbrugger R. Review article: Probiotics in gastrointestinal and liver diseases. Aliment Pharmacol Ther 2007 Dec; 26 Suppl 2:133-48. *Not relevant to key questions*
- 1022. Jonsson B, Gardsell P, Johnell O, et al. Life-style and different fracture prevalence: a crosssectional comparative population-based study. Calcif Tissue Int 1993 Jun; 52(6):425-33. *Not eligible outcomes*

- 1023. Joos G, Vincken W, Aumann J, et al. Comparison of the bronchodilator effect of fenoterolipratropium bromide delivered as lactose powder capsule to metered dose inhaler in asthma [abstract]. European Respiratory Journal. Supplement. Vol 8; 1995: 426s. Not lactose intolerance study
- 1024. Joseph F, Jr., Rosenberg AJ. Low breath hydrogen production in post-diarrheic infants. Acta Paediatr Scand 1991 Aug-Sep; 80(8-9):792-4. *Not relevant to key questions*
- 1025. Josephson RV, Rupp JW, Chambers JF. Needs assessment of enteral nutrition support products. Journal of the American Dietetic Association 1985 Nov; 85(11):1485-7. *Not relevant to key questions*
- 1026. Juambeltz JC, Kula K, Perman J. Nursing caries and lactose intolerance. Journal of Dentistry for Children 1993 Nov-Dec; 60(4):377-84. *No prevalence data*
- 1027. Jung AL, Carr SL. A soy protein formula and a milk-based formula. A comparative evaluation in milk-tolerant infants showed no significant nutritional differences. Clin Pediatr (Phila) 1977 Nov; 16(11):982-5. *Not relevant to key questions*
- 1028. Jussila J. Milk intolerance and lactose malabsorption in hospital patients and young servicemen in Finland. Ann Clin Res 1969 Nov; 1(3):199-207. *Not relevant to key questions*
- 1029. Jussila J. The lactose tolerance test with intravenous administration of ethanol. Ann Clin Res 1969 May; 1(1):50-6. *Not relevant to key questions*
- 1030. Jussila J. Diagnosis of lactose malabsorption by the lactose tolerance test with peroral ethanol administration. Scand J Gastroenterol 1969; 4(4):361-8. *Not relevant to key questions*
- 1031. Jussila J, Isokoski M, Launiala K. Prevalence of lactose malabsorption in a Finnish rural population. Scandinavian Journal of Gastroenterology 1970; 5(1):49-56. *Not eligible test for lactose malabsorption*
- 1032. Jussila J, Launiala K, Gorbatow O. Lactase deficiency and a lactose-free diet in patients with "unspecific abdominal complaints". Acta Med Scand 1969 Sep; 186(3):217-22. *Not relevant to key questions*
- 1033. Jussila J, Mattila MJ, Takki S. Drug absorption during lactose-induced intestinal symptoms in patients with selective lactose malabsorption. Ann Med Exp Biol Fenn 1970; 48(1):33-7. *Not relevant to key questions*
- 1034. Jussila J, Sivula A, Salmi HJ. Effect of ulcer surgery on disaccharidase activities of the small bowel and on lactose absorption. Scandinavian Journal of Gastroenterology 1972; 7(4):315-20. No prevalence data
- 1035. Jutzy RV. Clinical studies of Norpace (Part IV). Angiology 1975 Jan; 26(1 Pt 2):138-9. Not relevant to key questions
- 1036. Kagaya M, Iwata M, Toda Y, et al. Circadian rhythm of breath hydrogen in young women. J Gastroenterol 1998 Aug; 33(4):472-6. *Not relevant to key questions*

- 1037. Kahn A, Francois G, Sottiaux M, et al. Sleep characteristics in milk-intolerant infants. Sleep 1988 Jun; 11(3):291-7. *Not relevant to key questions*
- 1038. Kahn A, Mozin MJ, Rebuffat E, et al. Milk intolerance in children with persistent sleeplessness: a prospective double-blind crossover evaluation.[see comment]. Pediatrics 1989 Oct; 84(4):595-603. *Ineligible number of subjects*
- 1039. Kahn HA, Sempos CT. Statistical Methods in Epidemiology (Monographs in Epidemiology and Biostatistics). USA: Oxford University Press; 1989. *Custom 3*
- 1040. Kailasapathy K, Chin J. Survival and therapeutic potential of probiotic organisms with reference to Lactobacillus acidophilus and Bifidobacterium spp. Immunol Cell Biol 2000 Feb; 78(1):80-8. *Not relevant to key questions*
- 1041. Kalis B. [Assessment by transcutaneous PO2 measurement of the treatment of venous ulcers with naftidrofuryl]. Journal Des Maladies Vasculaires Vol 9; 1984: 133-6. *Not lactose intolerance study*
- 1042. Kaminski M, Boal R. An effect of ascorbic acid on delayed-onset muscle soreness. Pain Vol 50; 1992: 317-21. *Not lactose intolerance study*
- 1043. Kammann J, Dornbach G, Vollenberg C, et al. [Controlled clinical study of two viscoelastic substances]. Fortschritte der Ophthalmologie : Zeitschrift der Deutschen Ophthalmologischen Gesellschaft Vol 88; 1991: 438-41. *Not lactose intolerance study*
- 1044. Kanabar D. Infantile colic. J Fam Health Care 2004; 14(2):suppl 1-2. *Review*
- 1045. Kanabar D, Randhawa M, Clayton P. Improvement of symptoms in infant colic following reduction of lactose load with lactase. J Hum Nutr Diet 2001 Oct; 14(5):359-63. *Not eligible target population*
- 1046. Kanaghinis T, Hatzioannou J, Deliargyris N, et al. Primary lactase deficiency in Greek adults. Am J Dig Dis 1974 Nov; 19(11):1021-7. *Not relevant to key questions*
- 1047. Kaplan NM. Non-drug treatment of hypertension. Ann Intern Med 1985 Mar; 102(3):359-73. *Not eligible target population*
- 1048. Kaplan NM. Dietary aspects of the treatment of hypertension. Annu Rev Public Health 1986; 7:503-19. *Not eligible target population*
- 1049. Kar P, Tandon RK. Lactose intolerance in Nagaland. Indian J Med Res 1985 Sep; 82:254-6. *Not relevant to key questions*
- 1050. Karhu M, Kuikka J, Kauppinen T, et al. Pulmonary deposition of lactose carriers used in inhalation powders. International journal of pharmaceutics Vol 196; 2000: 95-103. *Not lactose intolerance study*
- 1051. Karlowski TR, Chalmers TC, Frenkel LD, et al. Ascorbic acid for the common cold. A prophylactic and therapeutic trial. JAMA : the journal of the American Medical Association Vol 231; 1975: 1038-42. *Not lactose intolerance study*
- 1052. Karofsky PS. Infantile colic. J Fam Pract 1984 Jul; 19(1):107-8, 11-2, 14 passim. Not relevant to key questions

- 1053. Kasper H, Kuhn HA. The small-intestinal function in ulcerative colitis. Am J Proctol 1970 Aug; 21(4):253-7. *Not relevant to key questions*
- 1054. Katch VL, Moorehead CP, Becque MD, et al. Reduced short-term thermic effects of a meal in obese adolescent girls. European journal of applied physiology and occupational physiology Vol 65; 1992: 535-40. *Not lactose intolerance study*
- 1055. Kato T, Okada S, Yutaka T, et al. beta-Galactosidase deficient-type mucolipidosis: a complementation study of neuraminidase in somatic cell hybrids. Biochem Biophys Res Commun 1979 Nov 14; 91(1):114-7. *Not relevant to key questions*
- 1056. Kato T, Okada S, Yutaka T, et al. Induction of beta-galactosidase in beta-galactosidasealpha-neuraminidase deficiency: effects of leupeptin and sucrose. Biochem Int 1983 Feb; 6(2):267-73. Not relevant to key questions
- 1057. Katz AJ, Falchuk ZM. Definitive diagnosis of gluten-sensitive enteropathy. Use of an in vitro organ culture model. Gastroenterology 1978 Oct; 75(4):695-700. *Not relevant to key questions*
- 1058. Kaur K, Mahmood S, Mahmood A. Hypolactasia as a molecular basis of lactose intolerance. Indian Journal of Biochemistry & Biophysics 2006 Oct; 43(5):267-74. *No prevalence data*
- 1059. Kay CD, Morrison JD. The effects of ingestion of 60 mg pyridostigmine bromide on contrast sensitivity in man. Human toxicology Vol 7; 1988: 347-52. *Not lactose intolerance study*
- 1060. Keet MP, Moodie AD, Wittmann W, et al. Kwashiorkor: a prospective ten-year follow-up study. S Afr Med J 1971 Dec 25; 45(49):1427-49. *Not eligible target population*
- 1061. Kefenie H, Berhane R. Lactose tolerance test in 193 subjects in Ethiopia. Ethiop Med J 1987 Apr; 25(2):65-9. *Not relevant to key questions*
- 1062. Kelsay JL, Frazier CW, Prather ES, et al. Impact of variation in carbohydrate intake on mineral utilization by vegetarians. Am J Clin Nutr 1988 Sep; 48(3 Suppl):875-9. *Not relevant to key questions*
- 1063. Kemp JP, Hill MR, Vaughan LM, et al. Pilot study of bronchodilator response to inhaled albuterol delivered by metered-dose inhaler and a novel dry powder inhaler. Annals of allergy, asthma & immunology : official publication of the American College of Allergy, Asthma, & Immunology Vol 79; 1997: 322-6. *Not lactose intolerance study*
- 1064. Keohane PP, Attrill H, Jones BJ, et al. The roles of lactose and clostridium difficile in the pathogenesis of enteral feeding associated diarrhoea. Clin-Nutr Vol 1; 1983: 259-64. *Not relevant to key questions*
- 1065. Kerber M, Oberkanins C, Kriegshauser G, et al. Hydrogen breath testing versus LCT genotyping for the diagnosis of lactose intolerance: a matter of age? Clin Chim Acta 2007 Aug; 383(1-2):91-6. *Not relevant to key questions*

- 1066. Kerr FA, Szabadi E. Comparison of the effects of chronic administration of ciclazindol and desipramine on pupillary responses to tyramine, methoxamine and pilocarpine in healthy volunteers. British journal of clinical pharmacology Vol 19; 1985: 639-47. *Not lactose intolerance study*
- 1067. Keshavarzian A, Iber FL, Dangleis MD, et al. Intestinal-transit and lactose intolerance in chronic alcoholics. Am J Clin Nutr 1986 Jul; 44(1):70-6. *Not relevant to key questions*
- 1068. Keusch GT. Subclinical malabsorption in Thailand. I. Intestinal absorption in Thai children. Am J Clin Nutr 1972 Oct; 25(10):1062-6. *Not relevant to key questions*
- 1069. Keusch GT, Plaut AG, Troncale FJ. Subclinical malabsorption in Thailand. II. Intestinal absorption in American military and Peace Corps personnel. Am J Clin Nutr 1972 Oct; 25(10):1067-79. *Not relevant to key questions*
- 1070. Keusch GT, Troncale FJ, Miller LH, et al. Acquired lactose malabsorption in Thai children. Pediatrics 1969 Apr; 43(4):540-5. *Not relevant to key questions*
- 1071. Keusch GT, Troncale FJ, Thavaramara B, et al. Lactase deficiency in Thailand: effect of prolonged lactose feeding. Am J Clin Nutr 1969 May; 22(5):638-41. *Not relevant to key questions*
- 1072. Khan NA, McAlister FA, Rabkin SW, et al. The 2006 Canadian Hypertension Education Program recommendations for the management of hypertension: Part II - Therapy. Canadian Journal of Cardiology 2006 May 15; 22(7):583-93. *Not relevant to key questions*
- 1073. Khoshoo V, Bhan MK, Arora NK, et al. Leucocyte migration inhibition in cow's milk protein intolerance. Acta Paediatr Scand 1986 Mar; 75(2):308-12. *Not relevant to key questions*
- 1074. Kien CL, Liechty EA. Effects of lactose intake on nutrient absorption and nutritional status in premature infants (PI). Pediatric Research Vol 25; 1989: 117a. *Not relevant to key questions*
- 1075. Kien CL, Liechty EA, Mullett MD. Contribution of low-molecular-weight compounds to the fecal excretion of carbohydrate energy in premature infants. Gastroenterology Vol 99; 1990: 165-74. *Not relevant to key questions*
- 1076. Kien CL, Liechty EA, Mullett MD. Effects of lactose intake on nutritional status in premature infants. Journal of Pediatrics Vol 116; 1990: 446-9. *Not relevant to key questions*
- 1077. Kien CL, Liechty EA, Myerberg DZ, et al. Dietary carbohydrate assimilation in the premature infant: evidence for a nutritionally significant bacterial ecosystem in the colon. The American journal of clinical nutrition Vol 46; 1987: 456-60. *Not relevant to key questions*
- 1078. Kien CL, Liechty EA, Myerberg DZ, et al. Effects in premature infants of normalizing breath H2 concentrations with CO2: increased H2 concentration and reduced interaliquot variation. J Pediatr Gastroenterol Nutr 1987 Mar-Apr; 6(2):286-9. *Not relevant to key questions*

- 1079. Kien CL, McClead RE, Cordero L. Effects of lactose intake on lactose digestion and colonic fermentation in preterm infants. The Journal of pediatrics Vol 133; 1998: 401-5. *Not relevant to key questions*
- 1080. Kien CL, Sumners JE, Stetina JS, et al. A method for assessing carbohydrate energy absorption and its application to premature infants. The American journal of clinical nutrition Vol 36; 1982: 910-6. *Not relevant to key questions*
- 1081. Kies CV. Mineral utilization of vegetarians: impact of variation in fat intake. Am J Clin Nutr 1988 Sep; 48(3 Suppl):884-7. *Not eligible target population*
- 1082. Kikuchi K, Matahira Y. Oral N-acetylglucosamine supplementation improves skin conditions of female volunteers: Clinical evaluation by a microscopic three-dimensional skin surface analyzer. Journal of Applied Cosmetology Vol 20; 2002: 143-52. *Not lactose intolerance study*
- 1083. Kim HS, Gilliland SE. Lactobacillus acidophilus as a dietary adjunct for milk to aid lactose digestion in humans. J Dairy Sci 1983 May; 66(5):959-66. *Not relevant to key questions*
- 1084. King F. Intolerance to lactose in mother's milk? Lancet 1972 Aug 12; 2(7772):335. Not relevant to key questions
- 1085. King T. Comparison of symptoms after the consumption of milk or lactose-hydrolysed milk by people with self-reported severe lactose intolerance. Clin Nutr 1996 Apr; 15(2):97-8. *Not relevant to key questions*
- 1086. Kingfisher CP, Millard AV. "Milk makes me sick but my body needs it": conflict and contradiction in the establishment of authoritative knowledge. Med Anthropol Q 1998 Dec; 12(4):447-66. *Not relevant to key questions*
- 1087. Kirkpatrick C, Buck H, Ellis S. Assessment of adrenal suppression from two new dry powder inhaler formulations of budesonide delivered by Clickhaler compared with the Pulmicort Turbuhaler. Journal of aerosol medicine : the official journal of the International Society for Aerosols in Medicine Vol 16; 2003: 31-6. *Not lactose intolerance study*
- 1088. Kirschner BS, DeFavaro MV, Jensen W. Lactose malabsorption in children and adolescents with inflammatory bowel disease. Gastroenterology 1981 Nov; 81(5):829-32. *No prevalence data*
- 1089. Kirsner JB. Clinical observations on malabsorption. Med Clin North Am 1969 Sep; 53(5):1169-94. *Not relevant to key questions*
- 1090. Klauser AG, Voderholzer WA, Schindlbeck NE, et al. Functional diagnostic work-up in patients with irritable bowel syndrome. Zeitschrift fur Gastroenterologie 1996 May; 34(5):273-8. *Not population based study*
- 1091. Kleerekoper M, Peterson E, Nelson D, et al. Identification of women at risk for developing postmenopausal osteoporosis with vertebral fractures: role of history and single photon absorptiometry. Bone Miner 1989 Sep; 7(2):171-86. *Not eligible outcomes*

- 1092. Kleessen B, Sykura B, Zunft H, et al. Effects of insulin and lactose on fecal microflora, microbial activity, and bowel habit in elderly constipated persons. American Journal of Clinical Nutrition Vol 65; 1997: 1397-402. *Not relevant to key questions*
- 1093. Klein UE, Walpurger G. Biochemical and enzyme-cytochemical findings in the human small intestinal mucosa in malabsorption syndromes. Digestion 1971; 4(4):205-15. *Not relevant to key questions*
- 1094. Klesges RC, Harmon-Clayton K, Ward KD, et al. Predictors of milk consumption in a population of 17- to 35-year-old military personnel. J Am Diet Assoc 1999 Jul; 99(7):821-6; quiz 7-8. *Not relevant to key questions*
- 1095. Kline AH, Assemi M. Lactose intolerance with lactosuria. Tex Med 1968 Jul; 64(7):36-9. *Not relevant to key questions*
- 1096. Klorman R, Brumaghim JT, Salzman LF, et al. Effects of methylphenidate on processing negativities in patients with attention-deficit hyperactivity disorder. Psychophysiology Vol 27; 1990: 328-37. *Not lactose intolerance study*
- 1097. Klotz AP, Lubos MC. Gastrointestinal symptoms and intestinal lactase deficiencies--a word of caution. Am J Dig Dis 1967 Apr; 12(4):421-3. *Not relevant to key questions*
- 1098. Klug RM. AIDS beyond the hospital. 2. Children with AIDS. Am J Nurs 1986 Oct; 86(10):1126-32. Not relevant to key questions
- 1099. Kneepkens CM, Hoekstra JH. Malabsorption of carbohydrates. Nestle Nutr Workshop Ser Pediatr Program 2005; 56:57-69; discussion -71. *Not relevant to key questions*
- 1100. Knodell RG, Tate MA, Akl BF, et al. Vitamin C prophylaxis for posttransfusion hepatitis: lack of effect in a controlled trial. The American journal of clinical nutrition Vol 34; 1981: 20-3. *Not lactose intolerance study*
- 1101. Knopp RH, Brandt K, Arky RA. Effects of aspartame in young persons during weight reduction. Journal of toxicology and environmental health Vol 2; 1976: 417-28. *Not lactose intolerance study*
- 1102. Knudsen KB, Welsh JD, Kronenberg RS, et al. Effect of a nonlactose diet on human intestinal disaccharidase activity. Am J Dig Dis 1968 Jul; 13(7):593-7. *Not relevant to key questions*
- 1103. Kobayashi A, Kawai S, Obe Y, et al. Effects of dietary lactose and lactase preparation on the intestinal absorption of calcium and magnesium in normal infants. The American journal of clinical nutrition Vol 28; 1975: 681-3. *Not eligible target population*
- 1104. Kochhar R, Mehta SK, Goenka MK, et al. Lactose intolerance in idiopathic ulcerative colitis in north Indians. Indian J Med Res 1993 Apr; 98:79-82. *Not relevant to key questions*
- 1105. Kocian J, Skala I, Bakos K. Calcium absorption from milk and lactose-free milk in healthy subjects and patients with lactose intolerance. Digestion 1973 Nov; 9(4):317-24. *Not eligible outcomes*

- 1106. Kocian J, Vulterinova M, Bejblova O, et al. Influence of lactose intolerance on the bones of patients after partial gastrectomy. Digestion 1973; 8(4):324-35. *Not eligible target population*
- 1107. Koetse HA, Klaassen D, van der Molen AR, et al. Combined LDI/SAT test to evaluate intestinal lactose digestion and mucosa permeability. Eur J Clin Invest 2006 Oct; 36(10):730-6. Not relevant to key questions
- 1108. Koetse HA, Vonk RJ, Gonera-De Jong GB, et al. Low lactase activity in a small-bowel biopsy specimen: should dietary lactose intake be restricted in children with small intestinal mucosal damage? Scand J Gastroenterol 2006 Jan; 41(1):37-41. *Not relevant to key questions*
- 1109. Kohlenberg-Mueller K, Raschka L. Calcium balance in young adults on a vegan and lactovegetarian diet. J Bone Miner Metab 2003; 21(1):28-33. *not eligible outcomes*
- 1110. Kokke FT, van ERM, van OFM, et al. [A new biscuit free of cow's milk, chicken egg protein, lactose and gluten for children with food hypersensitivity]. Nederlands tijdschrift voor geneeskunde Vol 138; 1994: 2549-52. *Not English language*
- 1111. Kokkonen J, Haapalahti M, Tikkanen S, et al. Gastrointestinal complaints and diagnosis in children: a population-based study. Acta Paediatr 2004 Jul; 93(7):880-6. *Not relevant to key questions*
- 1112. Kokkonen J, Mottonen M, Karttunen TJ, et al. Mucosal pathology of the upper gastrointestinal tract associated with intensive chemotherapy in children: vitamin A supplements do not prevent lesions. Pediatric Hematology & Oncology 2002 Apr-May; 19(3):181-92. *Ineligible number of subjects*
- 1113. Kokkonen J, Simila S. Cow's milk intolerance with melena. Eur J Pediatr 1980 Dec; 135(2):189-94. *Not relevant to key questions*
- 1114. Kolars JC, Levitt MD, Aouji M, et al. Yogurt--an autodigesting source of lactose. N Engl J Med 1984 Jan 5; 310(1):1-3. *Not relevant to key questions*
- 1115. Koller WC, Block GA, Ahlskog JE, et al. Effect of MK-458 (HPMC) in Parkinson's disease previously untreated with dopaminergic drugs. A double-blind, placebo-controlled multicenter study. Clinical neuropharmacology Vol 14; 1991: 322-9. *Not lactose intolerance study*
- 1116. Kondo T, Liu F, Toda Y. Milk is a useful test meal for measurement of small bowel transit time. J Gastroenterol 1994 Dec; 29(6):715-20. *Not relevant to key questions*
- 1117. Konstantynowicz J, Nguyen TV, Kaczmarski M, et al. Fractures during growth: potential role of a milk-free diet. Osteoporos Int 2007 Dec; 18(12):1601-7. *Not relevant to key questions*
- 1118. Kopp-Hoolihan L. Prophylactic and therapeutic uses of probiotics: a review. Journal of the American Dietetic Association 2001 Feb; 101(2):229-38; quiz 39-41. *Not original research*

- 1119. Kordansky D, Adkinson NF, Jr., Norman PS, et al. Asthma improved by nonsteroidal antiinflammatory drugs. Annals of Internal Medicine Vol 88; 1978: 508-11. *Not lactose intolerance study*
- 1120. Kordansky DW, Rosenthal RR, Norman PS. The effect of vitamin C on antigen-induced bronchospasm. The Journal of allergy and clinical immunology Vol 63; 1979: 61-4. *Not lactose intolerance study*
- 1121. Korede O. Effect of supplementation with water-soluble vitamins on erythrocyte alanine aminotransferase activity of healthy adolescents. Annals of nutrition & metabolism Vol 35; 1991: 77-81. *Not lactose intolerance study*
- 1122. Koskinen S. Long-term follow-up of health in blood donors with primary selective IgA deficiency. Journal of Clinical Immunology 1996 May; 16(3):165-70. *No prevalence data*
- 1123. Kosnai I, Kuitunen P, Savilahti E, et al. Mast cells and eosinophils in the jejunal mucosa of patients with intestinal cow's milk allergy and celiac disease of childhood. J Pediatr Gastroenterol Nutr 1984 Jun; 3(3):368-72. *Not relevant to key questions*
- 1124. Kosonen H, Rimpela A, Rauma AL, et al. Consumption of special diet among Finnish adolescents in 1979-2001: repeated national cross-sectional surveys. Sozial- und Praventivmedizin 2005; 50(3):142-50. *No prevalence data*
- 1125. Kowalski R. Lactose intolerance how widespread? Nurs Care 1977 May; 10(5):30, 4. Not relevant to key questions
- 1126. Kozlov AI. Hypolactasia in the indigenous populations of northern Russia. Int J Circumpolar Health 1998 Jan; 57(1):18-21. Not relevant to key questions
- 1127. Krasilnikoff PA, Gudman-Hoyer E, Moltke HH. Diagnostic value of disaccharide tolerance tests in children. Acta Paediatr Scand 1975 Sep; 64(5):693-8. *Not relevant to key questions*
- 1128. Krawczyk M, Wolska M, Schwartz S, et al. Concordance of genetic and breath tests for lactose intolerance in a tertiary referral centre. Journal of Gastrointestinal & Liver Diseases 2008 Jun; 17(2):135-9. *Ineligible number of subjects*
- 1129. Kresse H, von Figura K, Klein U, et al. Enzymic diagnosis of the genetic mucopolysaccharide storage disorders. Methods Enzymol 1982; 83:559-72. *Not relevant to key questions*
- 1130. Kretchmer N. Lactose and lactase. Sci Am 1972 Oct; 227(4):71-8. Not relevant to key questions
- 1131. Kretchmer N. The geography and biology of lactose digestion and malabsorption. Postgrad Med J 1977; 53 Suppl 2:65-72. *Not relevant to key questions*
- 1132. Kretchmer N, Ransome-Kuti O. Lactose intolerance: an international problem. Proc Inst Med Chic 1970 Nov; 28(6):213-7. *Not relevant to key questions*
- 1133. Kretchmer N, Ransome-Kuti O, Hurwitz R, et al. Intestinal absorption of lactose in Nigerian ethnic groups. Lancet 1971 Aug 21; 2(7721):392-5. *Not relevant to key questions*

- 1134. Kretchmer N, Sunshine P. Intestinal disaccharidase deficiency in the sea lion. Gastroenterology 1967 Jul; 53(1):123-9. *Not relevant to key questions*
- 1135. Krishnaswamy K, Prasad MP, Krishna TP, et al. A case study of nutrient intervention of oral precancerous lesions in India. European journal of cancer. Part B, Oral oncology Vol 31b; 1995: 41-8. *Not lactose intolerance study*
- 1136. Kristinsson JO, Valdimarsson O, Steingrimsdottir L, et al. Relation between calcium intake, grip strength and bone mineral density in the forearms of girls aged 13 and 15. J Intern Med 1994 Oct; 236(4):385-90. *Not eligible exposure*
- 1137. Kromhout D. Epidemiology of cardiovascular diseases in Europe. Public Health Nutr 2001 Apr; 4(2B):441-57. *Review*
- 1138. Kromhout D. Diet and cardiovascular diseases. J Nutr Health Aging 2001; 5(3):144-9. *Review*
- 1139. Kudoh A, Ishihara H, Matsuki A. Effect of carbamazepine on pain scores of unipolar depressed patients with chronic pain: a trial of off-on-off-on design. The Clinical journal of pain Vol 14; 1998: 61-5. *Not lactose intolerance study*
- 1140. Kudoh T, Wenger DA. Diagnosis of metachromatic leukodystrophy, Krabbe disease, and Farber disease after uptake of fatty acid-labeled cerebroside sulfate into cultured skin fibroblasts. J Clin Invest 1982 Jul; 70(1):89-97. *Not relevant to key questions*
- 1141. Kuitunen P, Kosnai I, Savilahti E. Morphometric study of the jejunal mucosa in various childhood enteropathies with special reference to intraepithelial lymphocytes. Journal of Pediatric Gastroenterology & Nutrition 1982; 1(4):525-31. *Ineligible number of subjects*
- 1142. Kukuruzovic RH, Brewster DR. Milk formulas in acute gastroenteritis and malnutrition: a randomized trial. J Paediatr Child Health 2002 Dec; 38(6):571-7. *Not eligible target population*
- 1143. Kulaputana O, Thanakomsirichot S, Anomasiri W. Ginseng supplementation does not change lactate threshold and physical performances in physically active Thai men. Journal of the Medical Association of Thailand = Chotmaihet thangphaet Vol 90; 2007: 1172-9. *Not lactose intolerance study*
- 1144. Kullisaar T, Songisepp E, Mikelsaar M, et al. Antioxidative probiotic fermented goats' milk decreases oxidative stress-mediated atherogenicity in human subjects. British Journal of Nutrition Vol 90; 2003: 449-56. *Not relevant to key questions*
- 1145. Kulski JK, Hartmann PE, Martin JD, et al. Effects of bromocriptine mesylate on the composition of the mammary secretion in non-breast-feeding women. Obstetrics and gynecology Vol 52; 1978: 38-42. *Not lactose intolerance study*
- 1146. Kumar V, Chandrasekaran R, Bhaskar R. Carbohydrate intolerance associated with acute gastroenteritis. A prospective study of 90 well-nourished indian infants. Clinical Pediatrics 1977 Dec; 16(12):1123-7. *No prevalence data*

- 1147. Kuokkanen M, Butzow R, Rasinpera H, et al. Lactase persistence and ovarian carcinoma risk in Finland, Poland and Sweden. International Journal of Cancer 2005 Oct 20; 117(1):90-4. No prevalence data
- 1148. Kuokkanen M, Kokkonen J, Enattah NS, et al. Mutations in the translated region of the lactase gene (LCT) underlie congenital lactase deficiency. Am J Hum Genet 2006 Feb; 78(2):339-44. *Not relevant to key questions*
- 1149. Kuokkanen M, Myllyniemi M, Vauhkonen M, et al. A biopsy-based quick test in the diagnosis of duodenal hypolactasia in upper gastrointestinal endoscopy. Endoscopy 2006 Jul; 38(7):708-12. Not relevant to key questions
- 1150. Kuriyama M, Ariga T, Ando S, et al. Urinary sialyloligosaccharides in adult type sialidosis: occurrence of two positional isomers. Jpn J Exp Med 1981 Apr; 51(2):129-32. Not relevant to key questions
- 1151. Kuriyama M, Someya F, Yamada T, et al. Radioassay method of neuraminidase towards N-acetylneuraminosyl hexasaccharides. Clin Chim Acta 1982 Feb 26; 119(1-2):73-80. *Not relevant to key questions*
- 1152. Kwinta P, Mitkowska Z, Kruczek P, et al. [Influence of the lactose free and lactose containing diet on prevalence of gram-negative sepsis and feeding intolerance in very low birth weight infants: double-blind randomized trial]. Przegla?d lekarski Vol 59; 2002: 63-6. *Not English language*
- 1153. Kwok T, Woo J, Kwan M. Does low lactose milk powder improve the nutritional intake and nutritional status of frail older Chinese people living in nursing homes? Journal of Nutrition, Health & Aging 2001; 5(1):17-21. *Ineligible number of subjects*
- 1154. Kwok TC, Chan TY, Woo J. Relationship of urinary sodium/potassium excretion and calcium intake to blood pressure and prevalence of hypertension among older Chinese vegetarians. Eur J Clin Nutr 2003 Feb; 57(2):299-304. *not eligible outcomes*
- 1155. Labayen I, Forga L, Gonzalez A, et al. Relationship between lactose digestion, gastrointestinal transit time and symptoms in lactose malabsorbers after dairy consumption. Aliment Pharmacol Ther 2001 Apr; 15(4):543-9. *Not relevant to key questions*
- 1156. Lacassie Y, Weinberg R, Monckeberg F. Poor predictability of lactose malabsorption from clinical symptoms for Chilean populations. Am J Clin Nutr 1978 May; 31(5):799-804. *Not relevant to key questions*
- 1157. Ladas S, Papanikos J, Arapakis G. Lactose malabsorption in Greek adults: correlation of small bowel transit time with the severity of lactose intolerance. Gut 1982 Nov; 23(11):968-73. *No prevalence data*
- 1158. Ladas SD, Grammenos I, Tassios PS, et al. Low-dose lactose, fructose and sorbitol malabsorption and intolerance does not often coexist in normal adults [abstract]. Gut Vol 45; 1999: A290. *Not relevant to key questions*
- 1159. Ladas SD, Grammenos I, Tassios PS, et al. Coincidental malabsorption of lactose, fructose, and sorbitol ingested at low doses is not common in normal adults. Dig Dis Sci 2000 Dec; 45(12):2357-62. *Not relevant to key questions*
- 1160. Ladas SD, Haritos DN, Raptis SA. Honey may have a laxative effect on normal subjects because of incomplete fructose absorption. The American journal of clinical nutrition Vol 62; 1995: 1212-5. *Not relevant to key questions*
- 1161. Lader M. Comparison of amphetamine sulphate and caffeine citrate in man. Psychopharmacologia Vol 14; 1969: 83-94. *Not lactose intolerance study*
- 1162. Lagarde D, Chappuis B, Billaud PF, et al. Evaluation of pharmacological aids on physical

performance after a transmeridian flight. Medicine and science in sports and exercise Vol 33; 2001: 628-34. *Not lactose intolerance study*

- 1163. Lamberg-Allardt C, Karkkainen M, Seppanen R, et al. Low serum 25-hydroxyvitamin D concentrations and secondary hyperparathyroidism in middle-aged white strict vegetarians. Am J Clin Nutr 1993 Nov; 58(5):684-9. *Not eligible target population*
- 1164. Lami F, Callegari C, Tatali M, et al. Efficacy of addition of exogenous lactase to milk in adult lactase deficiency. Am J Gastroenterol 1988 Oct; 83(10):1145-9. *Not relevant to key questions*
- 1165. Langlais PJ, Mair RG, Whalen PJ, et al. Memory effect of DL-threo-3,4dihydroxyphenylserine (DOPS) in human Korsakoff's disease. Psychopharmacology Vol 95; 1988: 250-4. Not lactose intolerance study
- 1166. Lanng C, Mortensen D, Friis M, et al. Gastrointestinal dysfunction in a community sample of subjects with symptoms of irritable bowel syndrome. Digestion 2003; 67(1-2):14-9. *No prevalence data*
- 1167. Lanzkowsky P, Karayalcin G, Miller F, et al. Disaccharidase values in iron-deficient infants. J Pediatr 1981 Oct; 99(4):605-8. *Not relevant to key questions*
- 1168. Larsson CL, Johansson GK. Dietary intake and nutritional status of young vegans and omnivores in Sweden. Am J Clin Nutr 2002 Jul; 76(1):100-6. *Not relevant to key questions*
- 1169. Larsson CL, Johansson GK. Young Swedish vegans have different sources of nutrients than young omnivores. J Am Diet Assoc 2005 Sep; 105(9):1438-41. *Not relevant to key questions*
- 1170. Larsson SC, Orsini N, Wolk A. Milk, milk products and lactose intake and ovarian cancer risk: a meta-analysis of epidemiological studies. Int J Cancer 2006 Jan 15; 118(2):431-41. *Not eligible outcomes*
- 1171. Launiala K. The mechanism of diarrhoea in congenital disaccharide malabsorption. Acta Paediatr Scand 1968 Sep; 57(5):425-32. *Not relevant to key questions*
- 1172. Launiala K, Kuitunen P, Visakorpi JK. Disaccharidases and histology of duodenal mucosa in congenital lactose malabsorption. Acta Paediatr Scand 1966 May; 55(3):257-63. *Not relevant to key questions*
- 1173. Launiala K, Sahi T, Isokoski M, et al. Lactose malabsorption in school-children. Acta Paediatr Scand 1971 May; 60(3):365-6. *Not relevant to key questions*
- 1174. Lawlor-Smith C, Lawlor-Smith L. Lactose intolerance. Breastfeed Rev 1998 May; 6(1):29-30. *Review*
- 1175. Lawriw B, I, Barbee JG. Effect of diazepam upon verbal recall associated with simple picture recognition. Psychol Rep Vol 60; 1987: 1139-49. *Not lactose intolerance study*
- 1176. Laws HF, 2nd. Effect of lactase on infantile colic.[comment]. Journal of Pediatrics 1991 Jun; 118(6):993-4. *No prevalence data*
- 1177. Leahy SC, Higgins DG, Fitzgerald GF, et al. Getting better with bifidobacteria. J Appl Microbiol 2005; 98(6):1303-15. *Not relevant to key questions*
- 1178. Lebenthal E. Lactose malabsorption and milk consumption in infants and children. Am J Dis Child 1979 Jan; 133(1):21-3. *Not relevant to key questions*
- 1179. Lebenthal E. Impact of digestion and absorption in the weaning period on infant feeding practices. Pediatrics 1985 Jan; 75(1 Pt 2):207-13. *Not relevant to key questions*
- 1180. Lebenthal E, Antonowicz I, Shwachman H. Correlation of lactase activity, lactose tolerance and milk consumption in different age groups. Am J Clin Nutr 1975 Jun; 28(6):595-600. *Not relevant to key questions*

- 1181. Lebenthal E, Tsuboi K, Kretchmer N. Characterization of human intestinal lactase and hetero-beta-galactosidases of infants and adults. Gastroenterology 1974 Dec; 67(6):1107-13. *Not relevant to key questions*
- 1182. Leblanc JC, Yoon H, Kombadjian A, et al. Nutritional intakes of vegetarian populations in France. Eur J Clin Nutr 2000 May; 54(5):443-9. *Not relevant to key questions*
- 1183. Lechin F, Van Der Dijs B, Bentolila A, et al. Antidiarrheal effects of dihydroergotamine. J Clin Pharmacol 1977 May-Jun; 17(5-6):339-49. *Not relevant to key questions*
- 1184. Ledochowski M, Murr C, Lass-Florl C, et al. Increased serum amylase and lipase in fructose malabsorbers. Clin Chim Acta 2001 Sep 25; 311(2):119-23. *Not relevant to key questions*
- 1185. Ledochowski M, Sperner-Unterweger B, Fuchs D. Lactose malabsorption is associated with early signs of mental depression in females: a preliminary report. Dig Dis Sci 1998 Nov; 43(11):2513-7. *Not relevant to key questions*
- 1186. Lee CK. Disaccharidase deficiency and malabsorption of carbohydrates. Singapore Med J 1984 Feb; 25(1):6-13. *Not relevant to key questions*
- 1187. Lee CM, Hardy CM. Cocoa feeding and human lactose intolerance. Am J Clin Nutr 1989 May; 49(5):840-4. *Not relevant to key questions*
- 1188. Lee JH, Griffiths WJ, Zantout I, et al. Adequacy of endoscopic biopsy specimens for disaccharidase assays. Am J Dig Dis 1978 Dec; 23(12):1129-31. Not relevant to key questions

- 1189. Lee MF, Krasinski SD. Human adult-onset lactase decline: an update. Nutr Rev 1998 Jan; 56(1 Pt 1):1-8. *Review*
- 1190. Lee WS, Boey CC. Chronic diarrhoea in infants and young children: causes, clinical features and outcome. Journal of Paediatrics & Child Health 1999 Jun; 35(3):260-3. *Ineligible number of subjects*
- 1191. Leese PT, White KD, Frampton M, et al. Absence of increased fecal blood loss in adult volunteers after oral administration of conventional tablets and osmotic tablets of albuterol. Curr Ther Res Clin Exp Vol 48; 1990: 440-50. *Not lactose intolerance study*
- 1192. Leffler DA, Dennis M, Hyett B, et al. Etiologies and predictors of diagnosis in nonresponsive celiac disease. Clin Gastroenterol Hepatol 2007 Apr; 5(4):445-50. *Not relevant to key questions*
- 1193. Lehtimaki T, Hutri-Kahonen N, Kahonen M, et al. Adult-type hypolactasia is not a predisposing factor for the early functional and structural changes of atherosclerosis: the Cardiovascular Risk in Young Finns Study. Clinical science 2008 Nov; 115(9):265-71. *Not relevant to key questions*
- 1194. Lehtniemi A, Lindholm R. [The effect of Lactobacillus products on lactose intolerance]. Duodecim; lääketieteellinen aikakauskirja Vol 111; 1995: 1027-31. *Not English language*
- 1195. Lehtniemi A, Lindholm RK. Alleviation of symptoms of lactase-deficient patients during lactose challenge after administration of enteric coated lactobacilli- preparation.[abstract]. Scand J of Gastroenterol Vol 30; 1995: 114. *Not relevant to key questions*
- 1196. Leichter J. Lactose tolerance in a Jewish population. Am J Dig Dis 1971 Dec; 16(12):1123-6. Not relevant to key questions
- 1197. Leichter J. Lactose tolerance in a Slavic population. Am J Dig Dis 1972 Jan; 17(1):73-6. *Not relevant to key questions*
- 1198. Leichter J. Comparison of whole milk and skim milk with aqueous lactose solution in lactose tolerance testing. Am J Clin Nutr 1973 Apr; 26(4):393-6. *Not relevant to key questions*
- 1199. Leichter J, Lee M. Lactose intolerance in Canadian West Coast Indians. Am J Dig Dis 1971 Sep; 16(9):809-13. *Not relevant to key questions*
- 1200. Leino J, Honkanen O, Kokkonen M, et al. Evaluation of hard gelatin capsules as a rectal dosage form for a freely water-soluble model drug, metoclopramide hydrochloride. S.T.P Pharma Sciences Vol 13; 2003: 141-5. *Not lactose intolerance study*
- 1201. Leitzmann C. Vegetarian diets: what are the advantages? Forum Nutr 2005; (57):147-56. *Review*
- 1202. Leitzmann P, Heine W, Wutzke KD, et al. Blood glucose, gastric emptying and oro-coecal transit time after a conventional breakfast vs. a Kollath breakfast. Zeitschrift fur Ernahrungswissenschaft Vol 37; 1998: 31-7. *Not lactose intolerance study*

- 1203. Lembcke B, Fölsch UR, Caspary WF, et al. Influence of metronidazole on the breath hydrogen response and symptoms in acarbose-induced malabsorption of sucrose. Digestion Vol 25; 1982: 186-93. *Not relevant to key questions*
- 1204. Lembcke B, Kraus B, Lankisch PG. Small intestinal function in chronic relapsing pancreatitis. Hepato-Gastroenterology 1985 Jun; 32(3):149-51. *Ineligible number of subjects*
- 1205. Lembcke B, Schneider H, Lankisch PG. Is the assay of disaccharidase activity in small bowel mucosal biopsy relevant for clinical gastroenterologists? Klin Wochenschr 1989 Jun 1; 67(11):568-75. Not relevant to key questions
- 1206. Lember M, Tamm A, Piirsoo A, et al. Lactose malabsorption in Khants in western Siberia. Scandinavian Journal of Gastroenterology 1995 Mar; 30(3):225-7. *Ineligible number of subjects*
- 1207. Lemire I, Cartier A, Malo JL, et al. Effect of sodium cromoglycate on histamine inhalation tests. The Journal of allergy and clinical immunology Vol 73; 1984: 234-9. *Not lactose intolerance study*
- 1208. Lerch MM, Rieband HC, Feldberg W, et al. Concordance of indirect methods for the detection of lactose malabsorption in diabetic and nondiabetic subjects. Digestion 1991; 48(2):81-8. No prevalence data
- 1209. Lerebours E, N'Djitoyap C, Lavoine A, et al. [Absorption of lactose and intestinal lactosic activities after acute and chronic intake of yoghourt in subjects with lactasis deficiency]. Gastroenterologie Clinique et Biologique Vol 11; 1987: 24a. *Not relevant to key questions*
- 1210. Leslie J, MacLean WC, Jr., Graham GG. Effect of an episode of severe malnutrition and age on lactose absorption by recovered infants and children. Am J Clin Nutr 1979 May; 32(5):971-4. *Not relevant to key questions*
- 1211. Leung SS, Lee RH, Sung RY, et al. Growth and nutrition of Chinese vegetarian children in Hong Kong. J Paediatr Child Health 2001 Jun; 37(3):247-53. *not eligible outcomes*
- 1212. Leveille GA. United States food and nutrition issues--roles of dairy foods. J Dairy Sci 1979 Oct; 62(10):1665-72. *Not relevant to key questions*
- 1213. Levenson DI, Bockman RS. A review of calcium preparations. Nutr Rev 1994 Jul; 52(7):221-32. *Review*
- 1214. Levin B, Abraham JM, Burgess EA, et al. Congenital lactose malabsorption. Arch Dis Child 1970 Apr; 45(240):173-7. *Not relevant to key questions*
- 1215. Levin N, Rattan J, Gilat T. Mineral intake and blood levels in vegetarians. Isr J Med Sci 1986 Feb; 22(2):105-8. *Not relevant to key questions*
- 1216. Levitt MD. Intestinal gas. Postgrad Med 1975 Jan; 57(1):77-81. Not relevant to key questions
- 1217. Levitt MD, Donaldson RM. Use of respiratory hydrogen (H2) excretion to detect carbohydrate malabsorption. J Lab Clin Med 1970 Jun; 75(6):937-45. *Not relevant to key questions*

- 1218. Levri KM, Ketvertis K, Deramo M, et al. Do probiotics reduce adult lactose intolerance? A systematic review. J Fam Pract 2005 Jul; 54(7):613-20. *Review*
- 1219. Lewindon PJ, Robb TA, Moore DJ, et al. Bowel dysfunction in cystic fibrosis: importance of breath testing. Journal of Paediatrics & Child Health 1998 Feb; 34(1):79-82. *No prevalence data*
- 1220. Lewinsky RH, Jensen TG, Moller J, et al. T-13910 DNA variant associated with lactase persistence interacts with Oct-1 and stimulates lactase promoter activity in vitro. Hum Mol Genet 2005 Dec 15; 14(24):3945-53. *Not relevant to key questions*
- 1221. Lewith G, Brown PK, Tyrell DA. Controlled study of the effects of a homoeopathic dilution of influenza vaccine on antibody titres in man. Complementary medical research Vol 3; 1989: 22-4. *Not lactose intolerance study*
- 1222. Liebman WM. Recurrent abdominal pain in children: lactose and sucrose intolerance, a prospective study. Pediatrics 1979 Jul; 64(1):43-5. *Ineligible number of subjects*
- 1223. Liebman WM. Infantile colic. Association with lactose and milk intolerance. JAMA 1981 Feb 20; 245(7):732-3. *Not relevant to key questions*
- 1224. Lifschitz CH, Abrams SA. Addition of rice cereal to formula does not impair mineral bioavailability. Journal of pediatric gastroenterology and nutrition Vol 26; 1998: 175-8. *Not eligible target population*
- 1225. Lifschitz CH, Bautista A, Gopalakrishna GS, et al. Absorption and tolerance of lactose in infants recovering from severe diarrhea. J Pediatr Gastroenterol Nutr 1985 Dec; 4(6):942-8. *Not relevant to key questions*
- 1226. Lifschitz CH, Smith EO, Garza C. Delayed complete functional lactase sufficiency in breast-fed infants. J Pediatr Gastroenterol Nutr 1983; 2(3):478-82. *Not relevant to key questions*
- 1227. Lifshitz F. Carbohydrate problems in paediatric gastroenterology. Clin Gastroenterol 1977 May; 6(2):415-29. *Not relevant to key questions*
- 1228. Lifshitz F, Coello-Ramirez P, Contreras-Gutierrez ML. The response of infants to carbohydrate oral loads after recovery from diarrhea. J Pediatr 1971 Oct; 79(4):612-7. Not relevant to key questions
- 1229. Lifshitz F, Coello-Ramirez P, Gutierrez-Topete G, et al. Carbohydrate intolerance in infants with diarrhea. J Pediatr 1971 Nov; 79(5):760-7. *Not relevant to key questions*
- 1230. Lifshitz F, Fagundes-Neto U, Ferreira VC, et al. The response to dietary treatment of patients with chronic post-infectious diarrhea and lactose intolerance. Journal of the American College of Nutrition 1990 Jun; 9(3):231-40. *Ineligible number of subjects*
- 1231. Lim E, Ali ZA, Attaran R, et al. Evaluating routine diuretics after coronary surgery: a prospective randomized controlled trial. The Annals of thoracic surgery Vol 73; 2002: 153-5. *Not lactose intolerance study*

- 1232. Lin CL, Fang TC, Gueng MK. Vascular dilatory functions of ovo-lactovegetarians compared with omnivores. Atherosclerosis 2001 Sep; 158(1):247-51. *Not relevant to key questions*
- 1233. Lin LH, See M, Wang NK. Breath hydrogen test for assessment of lactose malabsorption following rotavirus gastroenteritis. J Formos Med Assoc 1990 Dec; 89(12):1072-6. *Not relevant to key questions*
- 1234. Lin MY, Savaiano D, Harlander S. Influence of nonfermented dairy products containing bacterial starter cultures on lactose maldigestion in humans. J Dairy Sci 1991 Jan; 74(1):87-95. Not relevant to key questions
- 1235. Lingström P, Birkhed D. Effect of buccal administration of a lactose-containing nitroglycerin tablet (Suscard) on plaque pH. Scandinavian journal of dental research Vol 102; 1994: 324-8. Not lactose intolerance study
- 1236. Liong MT. Probiotics: a critical review of their potential role as antihypertensives, immune modulators, hypocholesterolemics, and perimenopausal treatments. Nutr Rev 2007 Jul; 65(7):316-28. *Not relevant to key questions*
- 1237. Lisker R, Aguilar L, Lares I, et al. Double blind study of milk lactose intolerance in a group of rural and urban children. Am J Clin Nutr 1980 May; 33(5):1049-53. *Not relevant to key questions*
- 1238. Lisker R, Aguilar L, Zavala C. Intestinal lactase deficiency and milk drinking capacity in the adult. Am J Clin Nutr 1978 Sep; 31(9):1499-503. *Not relevant to key questions*
- 1239. Lisker R, Amador A, Meza-Calix A. Intestinal lactase deficiency and milk drinking habits. Rev Invest Clin 1976 Apr-Jun; 28(02):109-12. *Not relevant to key questions*
- 1240. Lisker R, Cervantes G, Pérez-Briceño R, et al. Lack of relationship between lactose absorption and senile cataracts. Annals of ophthalmology Vol 20; 1988: 436-8. *Not relevant to key questions*
- 1241. Lisker R, Gonzalez B, Daltabuit M. Recessive inheritance of the adult type of intestinal lactase deficiency. Am J Hum Genet 1975 Sep; 27(5):662-4. *Not relevant to key questions*
- 1242. Lisker R, Lopez HG, Mora MA, et al. Correlation in the diagnosis of intestinal lactase deficiency between the radiological method and the lactose tolerance test. Rev Invest Clin 1975 Jan-Mar; 27(1):1-5. *Not relevant to key questions*
- 1243. Lisker R, Lopez-Habib G, Daltabuit M, et al. Lactase deficiency in a rural area of Mexico. Am J Clin Nutr 1974 Jul; 27(7):756-9. *Not relevant to key questions*
- 1244. Lisker R, Moreno-Terrazas O. [Double blind study of milk lactose intolerance in a group of rural children]. Revista de Investigacion Clinica Vol 32; 1980: 363-8. *Not relevant to key questions*
- 1245. Lisker R, Solomons NW, Perez Briceno R, et al. Lactase and placebo in the management of the irritable bowel syndrome: a double-blind, cross-over study. American Journal of Gastroenterology 1989 Jul; 84(7):756-62. *Ineligible number of subjects*

- 1246. Littman A. Isolated lactase deficit in the adult: a present view. JAMA 1966 Mar 14; 195(11):954-5. *Not relevant to key questions*
- 1247. Littman A, Cady AB, Rhodes J. Lactase and other disaccharidase deficiencies in a hospital population. Isr J Med Sci 1968 Jan-Feb; 4(1):110-6. *Not relevant to key questions*
- 1248. Liu HY, Tsao MU, Moore B, et al. Bovine milk protein-induced intestinal malabsorption of lactose and fat in infants. Gastroenterology 1968 Jan; 54(1):27-34. *Not relevant to key questions*
- 1249. Lloyd B, Halter RJ, Kuchan MJ, et al. Formula tolerance in postbreastfed and exclusively formula-fed infants. Pediatrics Vol 103; 1999: E7. *Not relevant to key questions*
- 1250. Lloyd T, Schaeffer JM, Walker MA, et al. Urinary hormonal concentrations and spinal bone densities of premenopausal vegetarian and nonvegetarian women. Am J Clin Nutr 1991 Dec; 54(6):1005-10. *not eligible exposure*
- 1251. Lloyd-Still J. Gastroenteritis with secondary disaccharide intolerance. An outbreak in a premature unit. Acta Paediatr Scand 1969 Mar; 58(2):147-50. Not relevant to key questions
- 1252. Lobley RW, Burrows PC, Warwick R, et al. Simultaneous assessment of intestinal permeability and lactose tolerance with orally administered raffinose, lactose and L-arabinose. Clin Sci (Lond) 1990 Aug; 79(2):175-83. *Not relevant to key questions*
- 1253. Lojda Z. Suitability of the azocoupling reaction with 1-naphthyl-beta-D-glucoside for the histochemical demonstration of lactase (lactase-beta-glucosidase complex) in human enterobiopsies. Histochemistry 1975 Jun 9; 43(4):349-53. *Not relevant to key questions*
- 1254. London DR, Cuatrecasas P, Birge SJ, Jr., et al. Metabolism of lactose by intestinal mucosa from normal and lactase-deficient subjects. Br Med J 1967 Mar 4; 1(5539):524-6. *Not relevant to key questions*
- 1255. Longmore J, Szabadi E, Bradshaw CM. Comparison of the effects of binodaline and amitriptyline on peripheral autonomic functions in healthy volunteers. British journal of clinical pharmacology Vol 19; 1985: 295-300. *Not lactose intolerance study*
- 1256. Lopez-Gonzalez MA, Moliner-Peiro F, Alfaro-Garcia J, et al. Sulpiride plus hydroxyzine decrease tinnitus perception. Auris, nasus, larynx Vol 34; 2007: 23-7. *Not lactose intolerance study*
- 1257. Lopez-Gonzalez MA, Santiago AM, Esteban-Ortega F. Sulpiride and melatonin decrease tinnitus perception modulating the auditolimbic dopaminergic pathway. The Journal of otolaryngology Vol 36; 2007: 213-9. *Not lactose intolerance study*
- 1258. Lorenz-Meyer H, Blum AL, Haemmerli HP, et al. A second enzyme defect in acquired lactase deficiency: lack of small-intestinal phlorizin-hydrolase. Eur J Clin Invest 1972 Aug; 2(5):326-31. *Not relevant to key questions*
- 1259. Loriaux SM, Deijen JB, Orlebeke JF, et al. The effects of nicotinic acid and xanthinol nicotinate on human memory in different categories of age. A double blind study. Psychopharmacology Vol 87; 1985: 390-5. *Not lactose intolerance study*
- 1260. Lorist MM, Snel J. Caffeine effects on perceptual and motor processes. Electroencephalography and clinical neurophysiology Vol 102; 1997: 401-13. *Not lactose intolerance study*
- 1261. Lorist MM, Snel J, Kok A. Influence of caffeine on information processing stages in well rested and fatigued subjects. Psychopharmacology Vol 113; 1994: 411-21. *Not lactose intolerance study*
- 1262. Lorist MM, Snel J, Kok A, et al. Acute effects of caffeine on selective attention and visual search processes. Psychophysiology Vol 33; 1996: 354-61. *Not lactose intolerance study*

- 1263. Lovelace HY, Barr SI. Diagnosis, symptoms, and calcium intakes of individuals with self-reported lactose intolerance. J Am Coll Nutr 2005 Feb; 24(1):51-7. *Not relevant to key questions*
- 1264. Low-Beer TS. Chronic diarrhoea: diagnosis, mechanisms and treatment. Ir J Med Sci 1973 May; 142(3 Suppl):67-73. *Not relevant to key questions*
- 1265. Lowe JC, Garrison RL, Reichman AJ, et al. Effectiveness and safety of T3 (Triiodothyronine) therapy for euthyroid fibromyalgia: A double-blind placebo-controlled response-driven crossover study. Clinical Bulletin of Myofascial Therapy Vol 2; 1997: 31-57. *Not lactose intolerance study*
- 1266. Lowe JC, Reichman AJ, Yellin J. The process of change during T3 treatment for euthyroid fibromyalgia: A double-blind placebo-controlled crossover study. Clinical Bulletin of Myofascial Therapy Vol 2; 1997: 91-124. *Not lactose intolerance study*
- 1267. Lozano JM, Cespedes JA. Lactose vs. lactose free regimen in children with acute diarrhoea: a randomized controlled trial. Archivos Latinoamericanos de Nutricion 1994 Mar; 44(1):6-11. Not relevant to key questions
- 1268. Lubos MC, Gerrard JW, Buchan DJ. Disaccharidase activities in milk-sensitive and celiac patients. J Pediatr 1967 Mar; 70(3):325-31. *Not relevant to key questions*
- 1269. Lucassen PL, Assendelft WJ, Gubbels JW, et al. Effectiveness of treatments for infantile colic: systematic review. Bmj Vol 316; 1998. *Not relevant to key questions*
- 1270. Ludan AC. Current management of acute diarrheas in the Philippines. J Singapore Paediatr Soc 1987; 29 Suppl 1:153-8. *Not relevant to key questions*
- 1271. Ludvigsson JF. Effect of gastroenteritis during pregnancy on neonatal outcome. European Journal of Clinical Microbiology & Infectious Diseases 2001 Dec; 20(12):843-9. *No prevalence data*
- 1272. Luke B. Lactose intolerance during pregnancy: significance and solutions. MCN Am J Matern Child Nurs 1977 Mar-Apr; 2(2):93-6. *Not relevant to key questions*

- 1273. Lund-Hansen T, Hoyer PE, Andersen H. A quantitative cytochemical assay of betagalactosidase in single cultured human skin fibroblasts. Histochemistry 1984; 81(4):321-30. *Not relevant to key questions*
- 1274. Lundquist G, Hedenstedt S. Jejunal transposition in stomach surgery: indications and results. Acta Chirurgica Scandinavica Supplementum 1975; 457:1-83. *No prevalence data*
- 1275. Luyken R. Studies on milk intolerance. A review of literature for Latin America. Paediatr Indones 1971 Nov-Dec; 11(6):233-50. Not relevant to key questions
- 1276. Luyken R. Medical research in Kenya. III. Nutrition. Trop Geogr Med 1977 Jun; 29(2):S25-30. Not relevant to key questions
- 1277. Luyken R, Luyken-Koning FW. Lactose intolerance in Kenya. Proc Nutr Soc 1972 May; 31(1):6A. *Not relevant to key questions*
- 1278. Luyken R, Luyken-Koning FW, Immikhuizen MJ. Lactose intolerance in Surinam. Trop Geogr Med 1971 Mar; 23(1):54-8. *Not relevant to key questions*
- 1279. Lyytikainen A, Lamberg-Allardt C, Kannas L, et al. Food consumption and nutrient intakes with a special focus on milk product consumption in early pubertal girls in Central Finland. Public health nutrition 2005 May; 8(3):284-9. *Not relevant to key questions*
- 1280. Macdonald MJ, Horowitz R, Duncan TG. Use of the lactose-ethanol tolerance test in diabetes. Am J Med Sci 1975 Mar-Apr; 269(2):193-9. *Not relevant to key questions*
- 1281. Machiels F, De Maeseneer M, Van Snick A, et al. A rare cause of rickets in a young child. J Belge Radiol 1995 Oct; 78(5):276-7. *Case Reports*
- 1282. MacLean WC, Jr., Graham GC. Evaluation of a low-lactose nutritional supplement in malnourished children. J Am Diet Assoc 1975 Dec; 67(6):558-64. *Not relevant to key questions*
- 1283. MacPhee IT, Sircus W, Farmer ED, et al. Use of steroids in treatment of aphthous ulceration. British medical journal Vol 2; 1968: 147-9. *Not lactose intolerance study*
- 1284. Madsen PO, Pedersen JF, Knuth OE. Endocrine treatment of cancer of the prostate. Wisconsin medical journal Vol 69; 1970: 177-81. *Not lactose intolerance study*
- 1285. Madzarovova N. Activity of intestinal disaccharidases. Rev Czech Med 1969; 15(4):212-34. *Review*
- 1286. Maesen FP, Smeets JJ, Sledsens TJ, et al. Tiotropium bromide, a new long-acting antimuscarinic bronchodilator: a pharmacodynamic study in patients with chronic obstructive pulmonary disease (COPD). Dutch Study Group. The European respiratory journal : official journal of the European Society for Clinical Respiratory Physiology Vol 8; 1995: 1506-13. *Not lactose intolerance study*
- 1287. Maffei HV, Daher SR, Moreira FL. Carbohydrate malabsorption in infants with diarrhea: diagnostic and evolutive aspects. Arq Gastroenterol 1984 Jul-Sep; 21(3):136-42. *Not relevant to key questions*
- 1288. Maffei HV, Metz G, Bampoe V, et al. Lactose intolerance, detected by the hydrogen breath test, in infants and children with chronic diarrhoea. Arch Dis Child 1977 Oct; 52(10):766-71. *Not relevant to key questions*
- 1289. Mahé S, Marteau P, Huneau JF, et al. Intestinal nitrogen and electrolyte movements following fermented milk ingestion in man. The British journal of nutrition Vol 71; 1994: 169-80. *Not eligible target population*
- 1290. Maki KC, Davidson MH, Malik KC, et al. Cholesterol lowering with high-viscosity hydroxypropylmethylcellulose. The American journal of cardiology Vol 84; 1999: 1198-203. *Not lactose intolerance study*

- 1291. Maldonado J, Gil A, Narbona E, et al. Special formulas in infant nutrition: a review. Early Hum Dev 1998 Dec; 53 Suppl:S23-32. *Not relevant to key questions*
- 1292. Malik GM, Khuroo MS, Ahmed SZ. Incidence of lactose intolerance in Kashmir. J Assoc Physicians India 1977 Sep; 25(9):623-5. Not relevant to key questions
- 1293. Mallinson CN. Effect of pancreatic insufficiency and intestinal lactase deficiency on the gastric emptying of starch and lactose. Gut 1968 Dec; 9(6):737. *Not relevant to key questions*
- 1294. Maluenda C, Phillips AD, Briddon A, et al. Quantitative analysis of small intestinal mucosa in cow's milk-sensitive enteropathy. J Pediatr Gastroenterol Nutr 1984 Jun; 3(3):349-56. Not relevant to key questions
- 1295. Mandell HN. Lactose intolerance--a case of bovine revenge? Med Times 1978 Apr; 106(4):71-7. *Not relevant to key questions*
- 1296. Mann MD, Hill ID, Bowie MD. Absorption and retention in acute diarrhoea. European journal of clinical nutrition Vol 44; 1990: 629-35. *Not relevant to key questions*
- 1297. Marangella M, Bianco O, Martini C, et al. Effect of animal and vegetable protein intake on oxalate excretion in idiopathic calcium stone disease. Br J Urol 1989 Apr; 63(4):348-51. *Not eligible target population*
- 1298. Mardirossian G, Cooper SA. Comparison of the analgesic efficacy of flurbiprofen and aspirin for postsurgical dental pain. Journal of oral and maxillofacial surgery : official journal of the American Association of Oral and Maxillofacial Surgeons Vol 43; 1985: 106-9. *Not lactose intolerance study*
- 1299. Margetts BM, Beilin LJ, Vandongen R, et al. Vegetarian diet in mild hypertension: a randomised controlled trial. Br Med J (Clin Res Ed) 1986 Dec 6; 293(6560):1468-71. *Not eligible outcomes*
- 1300. Marien P, Molla AM, Eggermont E. Coeliac disease in childhood. Problems in differential diagnosis. Acta Gastroenterol Belg 1986 Jul-Aug; 49(4):387-92. *Not relevant to key questions*
- 1301. Marino DD, King JC. Nutritional concerns during adolescence. Pediatr Clin North Am 1980 Feb; 27(1):125-39. *Review*
- 1302. Mark LC. Letter: Avoiding the pain of veinpuncture. N Engl J Med 1976 Mar 11; 294(11):614. *Not relevant to key questions*
- 1303. Marrs DC. Milk drinking by the elderly of three races. J Am Diet Assoc 1978 May; 72(5):495-8. *Not relevant to key questions*
- 1304. Marsh AA, Finger EC, Buzas B, et al. Impaired recognition of fear facial expressions in 5-HTTLPR S-polymorphism carriers following tryptophan depletion. Psychopharmacology Vol 189; 2006: 387-94. *Not lactose intolerance study*
- 1305. Marsh AG, Ford DL, Christensen DK. Metabolic response of adolescent girls to a lactoovo-vegetarian diet. J Am Diet Assoc 1967 Nov; 51(5):441-6. *Not eligible outcomes*
- 1306. Marsh AG, Sanchez TV, Midkelsen O, et al. Cortical bone density of adult lacto-ovovegetarian and omnivorous women. J Am Diet Assoc 1980 Feb; 76(2):148-51. *Not target population*
- 1307. Marteau P, Boutron-Ruault MC. Nutritional advantages of probiotics and prebiotics. Br J Nutr 2002 May; 87 Suppl 2:S153-7. *Not relevant to key questions*
- 1308. Marteau P, Flourie B, Pochart P, et al. Effect of the microbial lactase (EC 3.2.1.23) activity in yoghurt on the intestinal absorption of lactose: An in vivo study in lactase-deficient humans. British Journal of Nutrition Vol 64; 1990: 71-9. *Not relevant to key questions*
- 1309. Marteau P, Messing B, Arrigoni E, et al. Do patients with short-bowel syndrome need a lactose-free diet? Nutrition 1997 Jan; 13(1):13-6. *Not relevant to key questions*

- 1310. Marteau P, Seksik P, Jian R. Probiotics and intestinal health effects: a clinical perspective. Br J Nutr 2002 Sep; 88 Suppl 1:S51-7. *Not relevant to key questions*
- 1311. Marteau PR. Probiotics in clinical conditions. Clin Rev Allergy Immunol 2002 Jun; 22(3):255-73. Not relevant to key questions
- 1312. Martini MC, Bollweg GL, Levitt MD, et al. Lactose digestion by yogurt beta-galactosidase: influence of pH and microbial cell integrity. Am J Clin Nutr 1987 Feb; 45(2):432-6. *Not relevant to key questions*
- 1313. Martini MC, Kukielka D, Savaiano DA. Lactose digestion from yogurt: influence of a meal and additional lactose. Am J Clin Nutr 1991 May; 53(5):1253-8. *Not relevant to key questions*
- 1314. Martini MC, Lerebours EC, Lin WJ, et al. Strains and species of lactic acid bacteria in fermented milks (yogurts): effect on in vivo lactose digestion. Am J Clin Nutr Vol 54; 1991: 1041-6. *Not relevant to key questions*
- 1315. Martini MC, Savaiano DA. Reduced intolerance symptoms from lactose consumed during a meal. Am J Clin Nutr 1988 Jan; 47(1):57-60. *Not relevant to key questions*
- 1316. Marvel ME, Bertino JS. Comparative effects of an elemental and a complex enteral feeding formulation on the absorption of phenytoin suspension. JPEN. Journal of parenteral and enteral nutrition Vol 15; 1991: 316-8. *Not relevant to key questions*
- 1317. Mascart-Lemone F, Van Pachterbeek T, Duchateau J, et al. Serum IgA anti-gliadin antibodies (monomeric versus dimeric) in childhood coeliac disease. Acta Gastroenterol Belg 1986 Jul-Aug; 49(4):415-22. *Not relevant to key questions*
- 1318. Mascolo R, Saltzman JR. Lactose intolerance and irritable bowel syndrome. Nutrition Reviews 1998 Oct; 56(10):306-8. *Not original research*
- 1319. Massler M. Geriatric nutrition. I: Osteoporosis. Calcif Tissue Int 1979 Sep; 42(3):252-4. *Comment*
- 1320. Mathur GP, Gandhi KK, Mathur S, et al. Lactobacillus therapy. Indian Pediatr 1991 Feb; 28(2):199-204. *Not relevant to key questions*
- 1321. Matsumura T, Kuroume T, Amada K. Close relationship between lactose intolerance and allergy to milk protein. J Asthma Res 1971 Sep; 9(1):13-29. *Not relevant to key questions*
- 1322. Mattar R, Monteiro Mdo S, Villares CA, et al. Single nucleotide polymorphism C/T(-13910), located upstream of the lactase gene, associated with adult-type hypolactasia: validation for clinical practice. Clin Biochem 2008 May; 41(7-8):628-30. *Not relevant to key questions*
- 1323. Matthews SB, Waud JP, Roberts AG, et al. Systemic lactose intolerance: a new perspective on an old problem. Postgrad Med J 2005 Mar; 81(953):167-73. *Not relevant to key questions*
- 1324. Mattila MJ, Palva E, Seppälä T, et al. Actions and interactions with alcohol of drugs on psychomotor skills: comparison of diazepam and gamma-hydroxybutyric acid. Archives internationales de pharmacodynamie et de thérapie Vol 234; 1978: 236-46. *Not lactose intolerance study*
- 1325. Maulén-Radován I, Brown KH, Acosta MA, et al. Comparison of a rice-based, mixed diet versus a lactose-free, soy-protein isolate formula for young children with acute diarrhea. The Journal of pediatrics Vol 125; 1994: 699-706. *Not relevant to key questions*
- 1326. Mavromichalis J, Brueton MJ, McNeish AS, et al. Evaluation of the intraepithelial lymphocyte count in the jejunum in childhood enteropathies. Gut 1976 Aug; 17(8):600-3. *Not relevant to key questions*
- 1327. Max MB, Schafer SC, Culnane M, et al. Amitriptyline, but not lorazepam, relieves

postherpetic neuralgia. Neurology Vol 38; 1988: 1427-32. Not lactose intolerance study

- 1328. Maxwell GM, Elliott RB. Nutritional state of Australian aboriginal children. Am J Clin Nutr 1969 Jun; 22(6):716-24. *Not relevant to key questions*
- 1329. Maxwell JD, McKiddie MT, Ferguson A, et al. Plasma insulin response to oral carbohydrate in patients with glucose and lactose malabsorption. Gut 1970 Nov; 11(11):962-5. *Not relevant to key questions*
- 1330. May DC, Jarboe CH, Ellenburg DT, et al. The effects of erythromycin on theophylline elimination in normal males. Journal of clinical pharmacology Vol 22; 1982: 125-30. *Not lactose intolerance study*
- 1331. Mayer PJ, Beeken WL. The role of urinary indican as a predictor of bacterial colonization in the human jejunum. Am J Dig Dis 1975 Nov; 20(11):1003-9. *Not relevant to key questions*
- 1332. Mayne AJ, Brown GA, Sule D, et al. Postnatal development of disaccharidase activities in jejunal fluid of preterm neonates. Gut 1986 Nov; 27(11):1357-61. *Ineligible number of subjects*
- 1333. McBean LD, Miller GD. Allaying fears and fallacies about lactose intolerance. Journal of the American Dietetic Association 1998 Jun; 98(6):671-6. *Not original research*
- 1334. McCarthy OR. The prevention of exercise induced asthma. British journal of diseases of the chest Vol 66; 1972: 133-40. *Not lactose intolerance study*
- 1335. McCarty MF. A moderately low phosphate intake may provide health benefits analogous to those conferred by UV light a further advantage of vegan diets. Med Hypotheses 2003 Nov-Dec; 61(5-6):543-60. *Not eligible exposure*
- 1336. McCarty MF. Sub-optimal taurine status may promote platelet hyperaggregability in vegetarians. Med Hypotheses 2004; 63(3):426-33. *Not relevant to key questions*
- 1337. McClean P, Lynch AB, Dodge JA. Comparison of three regimens in the management of acute gastroenteritis in infants. Alimentary pharmacology & therapeutics Vol 4; 1990: 457-64. *Not relevant to key questions*
- 1338. McClure RJ, Newell SJ. Randomized controlled study of digestive enzyme activity following trophic feeding. Acta Paediatrica 2002; 91(3):292-6. *No prevalence data*
- 1339. McConnell EA. Myths & facts ... about lactose intolerance. Nursing 1999 Mar; 29(3):71. Not relevant to key questions
- 1340. McCracken RD. Adult lactose tolerance. JAMA 1970 Sep 28; 213(13):2257-60. Not relevant to key questions
- 1341. McCracken RD. Origins and implications of the distribution of adult lactase deficiency in human populations. J Trop Pediatr Environ Child Health 1971 Mar; 17(1):7-10. Not relevant to key questions
- 1342. McDonagh TJ. Lactose intolerance: a newly recognized cause of gastrointestinal symptoms seen in the practice of occupational medicine. J Occup Med 1969 Feb; 11(2):57-64. *Not relevant to key questions*
- 1343. McDonald GS, Willoughby E, Weir DG. The incidence of lactase deficiency following partial gastrectomy. Ir J Med Sci 1969 Oct; 8(10):481-8. *Not relevant to key questions*
- 1344. McDonald GS, Willoughby E, Weir DG, et al. Milk intolerance in clinical practice. J Ir Med Assoc 1966 Dec; 59(354):179-83. *Not relevant to key questions*
- 1345. McDonough FE, Hitchins AD, Wong NP, et al. Modification of sweet acidophilus milk to improve utilization by lactose-intolerant persons. Am J Clin Nutr 1987 Mar; 45(3):570-4. *Not relevant to key questions*
- 1346. McGee T. For parents. Planning a vegetarian diet. Diabetes Self Manag 2002 Jul-Aug;

19(4):53-4, 6, 9. Parent education

- 1347. McGill CR, Fulgoni VL, 3rd, DiRienzo D, et al. Contribution of dairy products to dietary potassium intake in the United States population. Journal of the American College of Nutrition 2008 Feb; 27(1):44-50. *Not relevant to key questions*
- 1348. McGill DB, Newcomer AD. Comparison of venous and capillary blood samples in lactose tolerance testing. Gastroenterology 1967 Sep; 53(3):371-4. *Not relevant to key questions*
- 1349. McGrath PJ, Feldman W. Clinical approach to recurrent abdominal pain in children. J Dev Behav Pediatr 1986 Feb; 7(1):56-63. *Not relevant to key questions*
- 1350. McGrath PJ, Goodman JT, Firestone P, et al. Recurrent abdominal pain: a psychogenic disorder? Arch Dis Child 1983 Nov; 58(11):888-90. *Not relevant to key questions*
- 1351. McIntyre BA, Philp RB, Inwood MJ. Effect of ibuprofen on platelet function in normal subjects and hemophiliac patients. Clinical pharmacology and therapeutics Vol 24; 1978: 616-21. *Not lactose intolerance study*
- 1352. McMahan S, South C, Crespin S. Lactose intolerance. Strategies for symptom management. Adv Nurse Pract 2002 Jun; 10(6):71-4. *Not relevant to key questions*
- 1353. McMahon FG, Vargas R, Leese P, et al. Controlled-release dosage forms and gastrointestinal blood loss: Four clinical studies. Int. J. Pharm. Vol 91; 1993: 75-84. *Not lactose intolerance study*
- 1354. McMichael HB. The irrelevancies of disaccharidase assays. Acta Hepatogastroenterol (Stuttg) 1972 Jul-Aug; 19(4):281-90. *Not relevant to key questions*
- 1355. McMichael HB, Webb J, Dawson AM. Jejunal disaccharidases and some observations on the cause of lactase deficiency. Br Med J 1966 Oct 29; 2(5521):1037-41. *Not relevant to key questions*
- 1356. McMichael HB, Webb J, Dawson AM. The absorption of maltose and lactose in man. Clin Sci 1967 Aug; 33(1):135-45. *Not relevant to key questions*
- 1357. McNair A, Olsen J. Disaccharidase activity in chronic renal failure. Acta Med Scand 1974 Jan-Feb; 195(1-2):93-6. *Not relevant to key questions*
- 1358. McNeill AD, Owen LA, Belcher M, et al. Abstinence from smoking and expired-air carbon monoxide levels: lactose intolerance as a possible source of error. Am J Public Health 1990 Sep; 80(9):1114-5. *Not relevant to key questions*
- 1359. McNeish AS, Sweet EM. Lactose intolerance in childhood coeliac disease. Assessment of its incidence and importance. Arch Dis Child 1968 Aug; 43(230):433-7. *Not relevant to key questions*
- 1360. Meador KJ, Nichols ME, Franke P, et al. Evidence for a central cholinergic effect of highdose thiamine. Annals of neurology Vol 34; 1993: 724-6. *Not lactose intolerance study*
- 1361. Medow MS, Glassman MS, Schwarz SM, et al. Respiratory methane excretion in children with lactose intolerance. Dig Dis Sci 1993 Feb; 38(2):328-32. *Not relevant to key questions*

- 1362. Medow MS, Thek KD, Newman LJ, et al. Beta-galactosidase tablets in the treatment of lactose intolerance in pediatrics. Am J Dis Child 1990 Nov; 144(11):1261-4. *Not relevant to key questions*
- 1363. Meeusen R, Piacentini MF, Van DES, et al. Exercise performance is not influenced by a 5-HT reuptake inhibitor. International journal of sports medicine Vol 22; 2001: 329-36. *Not lactose intolerance study*
- 1364. Mehuys E, Remon JP, Korst A, et al. Human bioavailability of propranolol from a matrixin-cylinder system with a HPMC-Gelucire core. Journal of controlled release : official journal of the Controlled Release Society Vol 107; 2005: 523-36. *Not lactose intolerance study*
- 1365. Meloni G, Ogana A, Mannazzu MC, et al. High prevalence of lactose absorbers in patients with presenile cataract from northern Sardinia. British Journal of Ophthalmology 1995 Jul; 79(7):709. *No prevalence data*
- 1366. Meloni GF, Colombo C, La Vecchia C, et al. High prevalence of lactose absorbers in Northern Sardinian patients with type 1 and type 2 diabetes mellitus. American Journal of Clinical Nutrition 2001 Mar; 73(3):582-5. *No prevalence data*
- 1367. Meloni GF, Colombo C, La Vecchia C, et al. Lactose absorption in patients with ovarian cancer. Am J Epidemiol 1999 Jul 15; 150(2):183-6. *Not eligible target population*
- 1368. Meloni T, Colombo C, Ogana A, et al. Lactose absorption in patients with glucose 6phosphate dehydrogenase deficiency with and without favism. Gut 1996 Aug; 39(2):210-3. *Ineligible number of subjects*
- 1369. Meloni T, Colombo C, Ruggiu G, et al. Primary lactase deficiency and past malarial endemicity in Sardinia.[see comment]. Italian Journal of Gastroenterology & Hepatology 1998 Oct; 30(5):490-3. *Ineligible number of subjects*
- 1370. Mendis BL, Wijesiriwardena BC, Sheriff MH, et al. Irritable bowel syndrome. Ceylon Medical Journal 1982 Dec; 27(4):171-81. *No prevalence data*
- 1371. Menon MPS, Sharma VC, Shivpuri DN. Effect of cromolyn sodium (DSCG) on allergen induced asthma. Indjchest Disallied Sci Vol 18; 1976: 83-9. *Not lactose intolerance study*
- 1372. Meretoja J. Inherited syndrome with corneal snowflake dystrophy, oculocutaneous pigmentary disturbances, pseudoexfoliation and malabsorption. Statistical data of some symptoms. Ophthalmic Research 1987; 19(5):245-54. *No prevalence data*
- 1373. Mermelstein NH. Food allergies and other food sensitivities. ASDC J Dent Child 1986 Jul-Aug; 53(4):296-9. *Not relevant to key questions*
- 1374. Meshitsuka K. Intranasal administration of antihistamine for nasal allergy. Otolaryngology (Tokyo) Vol 54; 1982: 213-7. *Not lactose intolerance study*
- 1375. Messina V, Mangels AR. Considerations in planning vegan diets: children. J Am Diet Assoc 2001 Jun; 101(6):661-9. *Review*

- 1376. Messina V, Melina V, Mangels AR. A new food guide for North American vegetarians. Can J Diet Pract Res 2003 Summer; 64(2):82-6. *Not relevant to key questions*
- 1377. Metalidis C, Knockaert DC, Bobbaers H, et al. Involuntary weight loss. Does a negative baseline evaluation provide adequate reassurance? European Journal of Internal Medicine 2008 Jul; 19(5):345-9. *No prevalence data*
- 1378. Metneki J, Czeizel A, Flatz SD, et al. A study of lactose absorption capacity in twins. Hum Genet 1984; 67(3):296-300. *Not relevant to key questions*
- 1379. Metz G, Blendis LM, Jenkins DJ. Letter: H2 breath test for lactase deficiency. N Engl J Med 1976 Mar 25; 294(13):730. *Not relevant to key questions*
- 1380. Metz G, Jenkins DJ, Peters TJ, et al. Breath hydrogen as a diagnostic method for hypolactasia. Lancet 1975 May 24; 1(7917):1155-7. *Not relevant to key questions*
- 1381. Metz GL, Blendis LM, Jenkins JA. Proceedings: Alveolar H2 in the diagnosis of carbohydrate malabsorption. Gut 1975 May; 16(5):398. Not relevant to key questions
- 1382. Miadonna A, Cottini M, Candiani C, et al. Modulation of allergen-induced nasal symptoms and mediator release by treatment with N-acetyl-aspartyl-glutamate (ZY15106). European journal of clinical pharmacology Vol 46; 1994: 127-31. *Not lactose intolerance study*
- 1383. Miadonna A, Milazzo N, Salmaso C, et al. N-acetyl-aspartyl-glutamic acid inhibits cellular recruitment and mediator release during the late allergen-induced nasal reaction. European journal of clinical pharmacology Vol 54; 1998: 515-20. *Not lactose intolerance study*
- 1384. Micallef J, Gavaudan G, Burle B, et al. A study of a topiramate pre-treatment on the effects induced by a subanaesthetic dose of ketamine on human reaction time. Neuroscience letters Vol 369; 2004: 99-103. *Not lactose intolerance study*
- 1385. Michaelsson K, Holmberg L, Ljunghall S, et al. Effect of prefracture versus postfracture dietary assessment on hip fracture risk estimates. Int J Epidemiol 1996 Apr; 25(2):403-10. not eligible outcomes
- 1386. Miettinen P, Pasanen P, Lahtinen J, et al. The long-term outcome after negative appendix operation. Annales Chirurgiae et Gynaecologiae 1995; 84(3):267-70. *No prevalence data*
- 1387. Mihatsch WA, von SP, Fahnenstich H, et al. Randomized, multicenter trial of two different formulas for very early enteral feeding advancement in extremely-low-birth-weight infants. Journal of pediatric gastroenterology and nutrition Vol 33; 2001: 155-9. *Not relevant to key questions*
- 1388. Milla PJ, Moynahan EJ. Acrodermatitis enteropathica with lactose intolerance. Proc R Soc Med 1972 Jul; 65(7):600-1. *Not relevant to key questions*

- 1389. Miller JJ, McVeagh P, Fleet GH, et al. Effect of yeast lactase enzyme on "colic" in infants fed human milk. J Pediatr 1990 Aug; 117(2 Pt 1):261-3. *Not relevant to key questions*
- 1390. Miller TL, Orav EJ, Martin SR, et al. Malnutrition and carbohydrate malabsorption in children with vertically transmitted human immunodeficiency virus 1 infection. Gastroenterology 1991 May; 100(5 Pt 1):1296-302. *Not relevant to key questions*
- 1391. Milne MD. Hereditary disorders of intestinal transport. Biomembranes 1974; 4B(0):961-1013. *Not relevant to key questions*
- 1392. Minami R, Wagatsuma K, Ishikawa Y, et al. Complementation analysis of betagalactosidase deficiency by means of histochemical method. Tohoku J Exp Med 1985 Jun; 146(2):181-7. *Not relevant to key questions*
- 1393. Minenna MF, Palieri A, Panella C, et al. Gastro-oesophageal reflux disease and lactose malabsorption: Casual comorbidity or neglected association? Digestive & Liver Disease 2006 Jun; 38(6):437-8. *Not original research*
- 1394. Minoia C, Apostoli P, Maranelli G, et al. Urinary chromium levels in subjects living in two north Italy regions. Sci Total Environ 1988 Jun 1; 71(3):527-31. *Not relevant to key questions*
- 1395. Mishkin B, Yalovsky M, Mishkin S. Increased prevalence of lactose malabsorption in Crohn's disease patients at low risk for lactose malabsorption based on ethnic origin. American Journal of Gastroenterology 1997 Jul; 92(7):1148-53. *No prevalence data*
- 1396. Mishkin D, Sablauskas L, Yalovsky M, et al. Fructose and sorbitol malabsorption in ambulatory patients with functional dyspepsia: comparison with lactose maldigestion/malabsorption. Digestive Diseases & Sciences 1997 Dec; 42(12):2591-8. *No prevalence data*
- 1397. Mishkin S. Dairy sensitivity, lactose malabsorption, and elimination diets in inflammatory bowel disease. American Journal of Clinical Nutrition 1997 Feb; 65(2):564-7. *Not original research*
- 1398. Misra S, Sabui TK, Basu S, et al. A prospective study of rotavirus diarrhea in children under 1 year of age. Clinical Pediatrics 2007 Oct; 46(8):683-8. *Ineligible number of subjects*
- 1399. Missmer SA, Smith-Warner SA, Spiegelman D, et al. Meat and dairy food consumption and breast cancer: a pooled analysis of cohort studies. Int J Epidemiol 2002 Feb; 31(1):78-85. *Not eligible outcomes*
- 1400. Mitchell JD, Brand J, Halbisch J. Weight-gain inhibition by lactose in Australian Aboriginal children. A controlled trial of normal and lactose hydrolysed milk. Lancet 1977 Mar 5; 1(8010):500-2. Not relevant to key questions
- 1401. Mitchell KJ, Bayless TM, Paige DM, et al. Intolerance of eight ounces of milk in healthy lactose-intolerant teen-agers. Pediatrics 1975 Nov; 56(5):718-21. *Ineligible number of subjects*

- 1402. Mittal SK, Mital HS, Dwivedi KK, et al. Lactose malabsorption in irritable colon syndrome. J Assoc Physicians India 1981 Sep; 29(9):751-6. *Not relevant to key questions*
- 1403. Mittal SK, Mittal HS, Dwivvedi KK, et al. Lactose malabsorption in healthy adults. J Assoc Physicians India 1979 Feb; 27(2):95-8. *Not relevant to key questions*
- 1404. Mobassaleh M, Montgomery RK, Biller JA, et al. Development of carbohydrate absorption in the fetus and neonate. Pediatrics 1985 Jan; 75(1 Pt 2):160-6. *Not relevant to key questions*
- 1405. Mokhtar NA, Ghaly IM. Lactose intolerance, a cause of recurrent diarrhea in Kuwait. Gazette of the Egyptian Paediatric Association 1974 Apr; 22(2):113-8. *Subjects less than 4 years old*
- 1406. Mombelli B, Gismondo MR. The use of probiotics in medical practice. Int J Antimicrob Agents 2000 Dec; 16(4):531-6. *Not relevant to key questions*
- 1407. Montalto M, Curigliano V, Santoro L, et al. Management and treatment of lactose malabsorption. World J Gastroenterol 2006 Jan 14; 12(2):187-91. *Not relevant to key questions*
- 1408. Montalto M, Gallo A, Santoro L, et al. Low-dose lactose in drugs neither increases breath hydrogen excretion nor causes gastrointestinal symptoms. Aliment Pharmacol Ther 2008 Oct 15; 28(8):1003-12. *Not relevant to key questions*
- 1409. Montaño GML, Orea M. [Frequency of urticaria and angioedema induced by food additives]. Revista alergia México Vol 36; 1989: 15-8. *Not relevant to key questions*
- 1410. Montes RG, Bayless TM, Saavedra JM, et al. Effect of milks inoculated with Lactobacillus acidophilus or a yogurt starter culture in lactose-maldigesting children. J Dairy Sci 1995 Aug; 78(8):1657-64. Not relevant to key questions
- 1411. Montes RG, Perman JA. Lactose intolerance. Pinpointing the source of nonspecific gastrointestinal symptoms. Postgraduate Medicine 1991 Jun; 89(8):175-8. *No prevalence data*
- 1412. Moodie PM. Medical aspects of Aboriginal health. Aust Fam Physician 1977 Oct; 6(10):1309-17. *Not relevant to key questions*
- 1413. Moore DJ, Robb TA, Davidson GP. Breath hydrogen response to milk containing lactose in colicky and noncolicky infants.[see comment]. Journal of Pediatrics 1988 Dec; 113(6):979-84. No prevalence data
- 1414. Moore LG, Cymerman A, Huang SY, et al. Propranolol does not impair exercise oxygen uptake in normal men at high altitude. Journal of applied physiology (Bethesda, Md. : 1985) Vol 61; 1986: 1935-41. *Not lactose intolerance study*
- 1415. Moore TJ, McKnight JA. Dietary factors and blood pressure regulation. Endocrinol Metab Clin North Am 1995 Sep; 24(3):643-55. *Review*

- 1416. Morales C, Peñarrocha M, Bagán JV, et al. Immunological study of Melkersson-Rosenthal syndrome. Lack of response to food additive challenge. Clinical and experimental allergy : journal of the British Society for Allergy and Clinical Immunology Vol 25; 1995: 260-4. *Not lactose intolerance study*
- 1417. Morley D, Woodland M, Cuthbertson WF. Controlled trial of pyrimethamine in pregnant women in an african village. Bmj Vol 1; 1964: 667-8. *Not lactose intolerance study*
- 1418. Morrison WJ, Christopher NL, Bayless TM, et al. Low lactase levels: evaluation of the radiologic diagnosis. Radiology 1974 Jun; 111(3):513-8. *Not relevant to key questions*
- 1419. Moscato G, Rossi G, Dellabianca A, et al. Local immunotherapy by inhalation of a powder extract in asthma due to house dust mite Dermatophagoides pteronyssinus: a double-blind comparison with parenteral immunotherapy. Journal of investigational allergology & clinical immunology : official organ of the International Association of Asthmology (INTERASMA) and Sociedad Latinoamericana de Alergia e Inmunología Vol 1; 1991: 383-94. *Not lactose intolerance study*
- 1420. Moskovitz M, Curtis C, Gavaler J. Does oral enzyme replacement therapy reverse intestinal lactose malabsorption? Am J Gastroenterol 1987 Jul; 82(7):632-5. *Not relevant to key questions*
- 1421. Mota-Hernandez F, Gordillo-Paniagua G, Muñoz-Arizpe R, et al. Prednisone versus placebo in membranoproliferative glomerulonephritis: long-term clinicopathological correlations. The International journal of pediatric nephrology Vol 6; 1985: 25-8. *Not lactose intolerance study*
- 1422. Mottes M, Belpinati F, Milani M, et al. Genetic testing for adult-type hypolactasia in Italian families. Clin Chem Lab Med 2008; 46(7):980-4. *Not relevant to key questions*
- 1423. Motulsky AG. Human genetic variation and nutrition. Am J Clin Nutr 1987 May; 45(5 Suppl):1108-13. *Not relevant to key questions*
- 1424. Moukarzel AA, Lesicka H, Ament ME. Irritable bowel syndrome and nonspecific diarrhea in infancy and childhood--relationship with juice carbohydrate malabsorption. Clinical Pediatrics 2002 Apr; 41(3):145-50. *Ineligible number of subjects*
- 1425. Moya M, Cortés E, Juste M, et al. [Absorptive pattern of individual fatty acids and total fat in full term babies. Its stability in the absence of lactose]. Anales españoles de pediatría Vol 48; 1998: 515-21. *Not relevant to key questions*
- 1426. Moya M, Cortes E, Vento M, et al. Impaired absorption of calcium in term babies on lactose free formula (LFF) with vitamin D repletion [abstract]. Pediatric Research Vol 28; 1990: 309. *Not relevant to key questions*

- 1427. Moya M, Lifschitz C, Ameen V, et al. A metabolic balance study in term infants fed lactose-containing or lactose-free formula. Acta Paediatrica 1999 Nov; 88(11):1211-5. *Ineligible number of subjects*
- 1428. Moynahan EJ, Barnes PM. Zinc deficiency and a synthetic diet for lactose intolerance. Lancet 1973 Mar 24; 1(7804):676-7. *Not relevant to key questions*
- 1429. Moynihan P. Dietary therapy in chronically sick children: dental health considerations. Quintessence Int 2006 Jun; 37(6):444-8. *Not relevant to key questions*
- 1430. Moynihan PJ, Wright WG, Walton AG. A comparison of the relative acidogenic potential of infant milk and soya infant formula: a plaque pH study. International journal of paediatric dentistry / the British Paedodontic Society [and] the International Association of Dentistry for Children Vol 6; 1996: 177-81. *Not eligible outcomes*
- 1431. Mueller OT, Shows TB. Human beta-galactosidase and alpha-neuraminidase deficient mucolipidosis: genetic complementation analysis of the neuraminidase deficiency. Hum Genet 1982; 60(2):158-62. *Not relevant to key questions*
- 1432. Mujika I, Chatard JC, Lacoste L, et al. Creatine supplementation does not improve sprint performance in competitive swimmers. Medicine and science in sports and exercise Vol 28; 1996: 1435-41. *Not lactose intolerance study*
- 1433. Munck LK, Kjeldsen J, Philipsen E, et al. Incomplete remission with short-term prednisolone treatment in collagenous colitis: a randomized study. Scandinavian journal of gastroenterology Vol 38; 2003: 606-10. *Not lactose intolerance study*
- 1434. Munir M. Protracted diarrhea in infants and young children. A clinical evaluation with special reference to the role of infection. Paediatr Indones 1982 May-Jun; 22(5-6):89-98. *Not relevant to key questions*
- 1435. Munir M. Determinants of chronic diarrhea in infants in Manado. Paediatr Indones 1985 Jan-Feb; 25(1-2):22-32. *Not relevant to key questions*
- 1436. Munir M. Infantile diarrhoea: breast and bottle feeding compared with special reference to their clinical role. Paediatrica Indonesiana 1985 May-Jun; 25(5-6):100-6. *No prevalence data*
- 1437. Murphy MS, Sood M, Johnson T. Use of the lactose H2 breath test to monitor mucosal healing in coeliac disease. Acta Paediatr 2002; 91(2):141-4. *Not relevant to key questions*
- 1438. Murphy S, Khaw KT, May H, et al. Milk consumption and bone mineral density in middle aged and elderly women. Bmj 1994 Apr 9; 308(6934):939-41. *not eligible outcomes*
- 1439. Murray RD, Boutton TW, Klein PD, et al. Comparative absorption of [13C]glucose and [13C]lactose by premature infants. Am J Clin Nutr 1990 Jan; 51(1):59-66. *Not relevant to key questions*
- 1440. Murtagh J. Test for lactose intolerance. Aust Fam Physician 1993 Jul; 22(7):1272. Not relevant to key questions

- 1441. Murthy MS, Haworth JC. Intestinal lactase deficiency among east Indians. An adaptive rather than a genetically inherited phenomenon? Am J Gastroenterol 1970 Mar; 53(3):246-51. *Not relevant to key questions*
- 1442. Mustadjab I, Munir M. Lactose intolerance in pateints with gastroenteritis between 0--2 years of age. Paediatr Indones 1976 Nov-Dec; 16(11-12):415-29. *Not relevant to key questions*
- 1443. Mutalik S, Naha A, Usha AN, et al. Preparation, in vitro, preclinical and clinical evaluations of once daily sustained release tablets of aceclofenac. Archives of pharmacal research Vol 30; 2007: 222-34. *Not lactose intolerance study*
- 1444. Mutch PB. Food guides for the vegetarian. Am J Clin Nutr 1988 Sep; 48(3 Suppl):913-9. *Review*
- 1445. Myers VH, Champagne CM. Nutritional effects on blood pressure. Curr Opin Lipidol 2007 Feb; 18(1):20-4. *Not relevant to key questions*
- 1446. Myles S, Bouzekri N, Haverfield E, et al. Genetic evidence in support of a shared Eurasian-North African dairying origin. Hum Genet 2005 Jun; 117(1):34-42. *Not relevant to key questions*
- 1447. Myo K, Bolin TD, Khin Mar O, et al. Ineffectiveness of breath methane excretion as a diagnostic test for lactose malabsorption. Journal of Pediatric Gastroenterology & Nutrition 1999 May; 28(5):474-9. No prevalence data
- 1448. Nacey KA. Infant colic. J Emerg Nurs 1993 Feb; 19(1):65-6. Not relevant to key questions
- 1449. Nadasdi M. Tolerance of a milk-based formula by infants. Clin Ther 1992 Mar-Apr; 14(2):242-6. *Not relevant to key questions*
- 1450. Nadasdi M. Tolerance of a soy formula by infants and children. Clin Ther 1992 Mar-Apr; 14(2):236-41. *Not relevant to key questions*
- 1451. Nagano T, Itoh H, Hayashi T, et al. Effect of pilocarpine on levels of substance P and alpha-calcitonin gene-related peptide in human saliva. Pharmacy & Pharmacology Communications Vol 5; 1999: 571-4. *Not lactose intolerance study*
- 1452. Nagy L, Mozsik G, Garamszegi M, et al. Lactose-poor milk in adult lactose intolerance. Acta Med Hung 1983; 40(4):239-45. *Not relevant to key questions*
- 1453. Nagy L, Tapsonyi Z, Mozsik G, et al. Efficacy testing of beta-galactosidase with H2 breath test in patients with carbohydrate malabsorption. Acta Med Hung 1987; 44(1):31-42. *Not relevant to key questions*
- 1454. Nahum LH. Lactose deficiency and the "irritable-colon syndrome". Conn Med 1966 Mar; 30(3):153-4. *Not relevant to key questions*
- 1455. Naidoo BT, Chunterpurshad I, Mahyoodeen AB, et al. The use of a soy isolate based formula in the treatment of infantile diarrhoea. J Int Med Res 1981; 9(3):232-5. *Not relevant to key questions*

- 1456. Nakade S, Komaba J, Ohno T, et al. Bioequivalence study of two limaprost alfadex 5 microg tablets in healthy subjects: moisture-resistant tablet (dextran formulation) versus standard tablet (lactose formulation). International journal of clinical pharmacology and therapeutics Vol 46; 2008: 42-7. *Not lactose intolerance study*
- 1457. Nakamoto K, Watanabe S, Kudo H, et al. Nutritional characteristics of middle-aged Japanese vegetarians. J Atheroscler Thromb 2008 Jun; 15(3):122-9. *Not relevant to key questions*
- 1458. Nakamura K, Takahashi H, Shimai S, et al. Effects of immersion in tepid bath water on recovery from fatigue after submaximal exercise in man. Ergonomics Vol 39; 1996: 257-66. *Not lactose intolerance study*
- 1459. Nakate T, Yoshida H, Ohike A, et al. Formulation development of inhalation powders for FK888 with carrier lactose using Spinhaler and its absorption in healthy volunteers. Journal of controlled release : official journal of the Controlled Release Society Vol 97; 2004: 19-29. *Not lactose intolerance study*
- 1460. Nandi NA, Parham ES. Milk drinking by the lactose intolerant. Comparison of Caucasian and Oriental adults. J Am Diet Assoc 1972 Sep; 61(3):258-61. *Not relevant to key questions*
- 1461. Nanji AA, Denardi FG. Primary adult lactose intolerance protects against development of inflammatory bowel disease. Medical Hypotheses 1986 Jan; 19(1):1-6. *No prevalence data*
- 1462. Nasrallah SM. Lactose intolerance in the Lebanese population and in "Mediterranean lymphoma". American Journal of Clinical Nutrition 1979 Oct; 32(10):1994-6. *Ineligible number of subjects*
- 1463. Neale G. Defects of sugar absorption. The diagnosis, incidence and significance of disaccharidase deficiency in adults. Proc R Soc Med 1968 Nov; 61(11 Part 1):1099-102. Not relevant to key questions
- 1464. Neale G. The geographical incidence of lactase deficiency. Pathol Microbiol (Basel) 1973; 39(3):238-47. *Not relevant to key questions*
- 1465. Neaverson MA. The clinical significance of lactose intolerance. Aust Fam Physician 1980 Oct; 9(10):747-50. *Not relevant to key questions*
- 1466. Nedkova-Bratanova N. Radiologic changes of the small intestine in combined enzymic deficiency (gluten intolerance and lactase deficiency). Digestion 1968; 1(1):43-51. *Not relevant to key questions*
- 1467. Nei M, Saitou N. Genetic relationship of human populations and ethnic differences in reaction to drugs and food. Prog Clin Biol Res 1986; 214:21-37. *Not relevant to key questions*
- 1468. Nelson CD, Waggoner DD, Donnell GN, et al. Verbal dyspraxia in treated galactosemia. Pediatrics 1991 Aug; 88(2):346-50. *Not relevant to key questions*

- 1469. Neumeister A, Hu XZ, Luckenbaugh DA, et al. Differential effects of 5-HTTLPR genotypes on the behavioral and neural responses to tryptophan depletion in patients with major depression and controls. Archives of general psychiatry Vol 63; 2006: 978-86. *Not lactose intolerance study*
- 1470. Neumeister A, Nugent AC, Waldeck T, et al. Neural and behavioral responses to tryptophan depletion in unmedicated patients with remitted major depressive disorder and controls. Archives of general psychiatry Vol 61; 2004: 765-73. *Not lactose intolerance study*
- 1471. New SA. Do vegetarians have a normal bone mass? Osteoporos Int 2004 Sep; 15(9):679-88. *Review*
- 1472. New SA, Bolton-Smith C, Grubb DA, et al. Nutritional influences on bone mineral density: a cross-sectional study in premenopausal women. Am J Clin Nutr 1997 Jun; 65(6):1831-9. *not eligible outcomes*
- 1473. Newcomer AD. Disaccharidase deficiencies. Mayo Clin Proc 1973 Sep; 48(9):648-52. Not relevant to key questions
- 1474. Newcomer AD. Lactase deficiency. J Med Soc N J 1980 Feb; 77(2):127-8. Not relevant to key questions
- 1475. Newcomer AD, Gordon H, Thomas PJ, et al. Family studies of lactase deficiency in the American Indian. Gastroenterology 1977 Nov; 73(5):985-8. *Not relevant to key questions*
- 1476. Newcomer AD, Hodgson SF, McGill DB, et al. Lactase deficiency: prevalence in osteoporosis. Annals of Internal Medicine 1978 Aug; 89(2):218-20. *Ineligible number of subjects*
- 1477. Newcomer AD, McGill DB. Incidence of lactase deficiency in ulcerative colitis. Gastroenterology 1967 Dec; 53(6):890-3. *Not relevant to key questions*
- 1478. Newcomer AD, McGill DB, Thomas PJ, et al. Prospective comparison of indirect methods for detecting lactase deficiency. New England Journal of Medicine 1975 Dec 11; 293(24):1232-6. *Ineligible number of subjects*
- 1479. Newcomer AD, Thomas PJ, McGill DB, et al. Lactase deficiency: a common genetic trait of the American Indian. Gastroenterology 1977 Feb; 72(2):234-7. *Not relevant to key questions*
- 1480. Newman S, Malik S, Hirst R, et al. Lung deposition of salbutamol in healthy human subjects from the MAGhaler dry powder inhaler. Respiratory medicine Vol 96; 2002: 1026-32. Not lactose intolerance study
- 1481. Ngan P, Wilson S, Shanfeld J, et al. The effect of ibuprofen on the level of discomfort in patients undergoing orthodontic treatment. American journal of orthodontics and dentofacial orthopedics : official publication of the American Association of Orthodontists, its constituent societies, and the American Board of Orthodontics Vol 106; 1994: 88-95. *Not lactose intolerance study*

- 1482. Nguyen KN, Welsh JD, Manion CV, et al. Effect of fiber on breath hydrogen response and symptoms after oral lactose in lactose malabsorbers. Am J Clin Nutr 1982 Jun; 35(6):1347-51. *Not relevant to key questions*
- 1483. Nguyen MT. Effect of cow milk on pulmonary function in atopic asthmatic patients. Annals of Allergy, Asthma, & Immunology 1997 Jul; 79(1):62-4. *No prevalence data*
- 1484. Nicolaescu T, Stoiculescu P, Bittman E, et al. Chronic dysenzymatic enteropathy; its relationship to chronic functional colopathy. Rom Med Rev 1970 Oct-Dec; 14(4):18-23. *Review*
- 1485. Nielsen FH, Milne DB, Gallagher S, et al. Moderate magnesium deprivation results in calcium retention and altered potassium and phosphorus excretion by postmenopausal women. Magnesium research : official organ of the International Society for the Development of Research on Magnesium Vol 20; 2007: 19-31. *Not lactose intolerance study*
- 1486. Nielsen FH, Penland JG. Boron supplementation of peri-menopausal women affects boron metabolism and indices associated with macromineral metabolism, hormonal status and immune function. Journal of Trace Elements in Experimental Medicine Vol 12; 1999: 251-61. Not lactose intolerance study
- 1487. Nilsson M, Stenberg M, Frid AH, et al. Glycemia and insulinemia in healthy subjects after lactose-equivalent meals of milk and other food proteins: the role of plasma amino acids and incretins. Am J Clin Nutr Vol 80; 2004: 1246-53. *Not relevant to key questions*
- 1488. Nilsson TK, Johansson CA. A novel method for diagnosis of adult hypolactasia by genotyping of the -13910 C/T polymorphism with Pyrosequencing technology. Scand J Gastroenterol 2004 Mar; 39(3):287-90. *Not relevant to key questions*
- 1489. Nilsson TK, Olsson LA. Simultaneous genotyping of the three lactose tolerance-linked polymorphisms LCT -13907C>G, LCT -13910C>T and LCT -13915T>G with Pyrosequencing technology. Clin Chem Lab Med 2008; 46(1):80-4. *Not relevant to key questions*
- 1490. Nin F, Fukui T, Sakai K, et al. Effects of bromazepam (Lexotan(Reg.trademark)) as a premedicant in the preoperative night. Hiroshima J. Anesth. Vol 16; 1980: 29-34. *Not lactose intolerance study*
- 1491. Nizami SQ, Bhutta ZA, Molla AM. Efficacy of traditional rice-lentil-yogurt diet, lactose free milk protein-based formula and soy protein formula in management of secondary lactose intolerance with acute childhood diarrhoea. Journal of Tropical Pediatrics 1996 Jun; 42(3):133-7. *Ineligible number of subjects*
- 1492. Nordio S, Lamedica GM, Berio A, et al. Disaccharidase activities of duodenal mucosa in children. (Normal subjects, coeliac DISEASE, malnutrition, cystic fibrosis of pancreas, other chronic enteropathies). Ann Paediatr 1966; 206(4):287-312. *Review*

- 1493. Nordstrom C, Dahlqvist A. Quantitative distribution of some enzymes along the villi and crypts of human small intestine. Scand J Gastroenterol 1973; 8(5):406-16. *Not relevant to key questions*
- 1494. Northrop-Clewes CA, Lunn PG, Downes RM. Lactose maldigestion in breast-feeding Gambian infants. J Pediatr Gastroenterol Nutr 1997 Mar; 24(3):257-63. *Not relevant to key questions*
- 1495. Nose O, Iida Y, Kai H, et al. Breath hydrogen test for detecting lactose malabsorption in infants and children. Prevalence of lactose malabsorption in Japanese children and adults. Archives of Disease in Childhood 1979 Jun; 54(6):436-40. *Ineligible number of subjects*
- 1496. Nurse GT, Jenkins T. Letter: Lactose intolerance in San populations. Br Med J 1974 Sep 28; 3(5934):809. *Not relevant to key questions*
- 1497. Nurse GT, Jenkins T. Health and the Hunter-Gatherer. Biomedical studies on the hunting and gathering populations of Southern Africa. Monogr Hum Genet 1977; 8:1-126. *Not relevant to key questions*
- 1498. Nyulasi IB, Metz G. Methods of introducing nasoenteric feeding. A prospective randomized study. Medical Journal of Australia 1984 Oct 13; 141(8):496-8. *Not relevant to key questions*
- 1499. Oberlander TF, Barr RG, Young SN, et al. Short-term effects of feed composition on sleeping and crying in newborns. Pediatrics Vol 90; 1992: 733-40. *Not relevant to key questions*
- 1500. Ochs HD, Ament ME, Davis SD. Giardiasis with malabsorption in X-linked agammaglobulinemia. N Engl J Med 1972 Aug 17; 287(7):341-2. *Not relevant to key questions*
- 1501. Ochs HD, Ament ME, Davis SD. Structure and function of the gastrointestinal tract in primary immunodeficiency syndromes (IDS) and in granulocyte dysfunction. Birth Defects Orig Artic Ser 1975; 11(1):199-207. *Not relevant to key questions*
- 1502. O'Connell S, Walsh G. Physicochemical characteristics of commercial lactases relevant to their application in the alleviation of lactose intolerance. Appl Biochem Biotechnol 2006 Aug; 134(2):179-91. *Not relevant to key questions*
- 1503. Ohler J, Grinspoon L, Shader R, et al. Behavioral correlates of the guessing game. Side effects and double-blind studies. Archives of general psychiatry Vol 15; 1966: 279-87. *Not lactose intolerance study*
- 1504. Ohura T, Kobayashi K, Tazawa Y, et al. Clinical pictures of 75 patients with neonatal intrahepatic cholestasis caused by citrin deficiency (NICCD). Journal of inherited metabolic disease 2007 Apr; 30(2):139-44. *Not relevant to key questions*
- 1505. Ojantakanen S, Hannula AM, Marvola M. Bioavailability of ibuprofen from hard gelatin capsules containing sodium bicarbonate, lactose or dicalcium phosphate. Acta Pharmaceutica Fennica Vol 99; 1990: 119-27. *Not lactose intolerance study*

- 1506. Ojetti V, Gabrielli M, Migneco A, et al. Regression of lactose malabsorption in coeliac patients after receiving a gluten-free diet. Scandinavian journal of gastroenterology 2008; 43(2):174-7. *Not relevant to key questions*
- 1507. Ojetti V, La Mura R, Zocco MA, et al. Quick test: a new test for the diagnosis of duodenal hypolactasia. Dig Dis Sci 2008 Jun; 53(6):1589-92. *Not relevant to key questions*
- 1508. Ojetti V, Nucera G, Migneco A, et al. High prevalence of celiac disease in patients with lactose intolerance. Digestion 2005; 71(2):106-10. *No prevalence data*
- 1509. Okada S, Kato T, Miura S, et al. Hypersialyloligosacchariduria in mucolipidoses: a method for diagnosis. Clin Chim Acta 1978 Jun; 86(2):159-67. *Not relevant to key questions*
- 1510. Okada S, Kato T, Yabuuchi H, et al. The complementation of beta-galactosidase in fused cells of mucolipidosis II with another variants of beta-galactosidase deficiency using new single cell enzyme assay. Biochem Biophys Res Commun 1979 May 28; 88(2):559-62. *Not relevant to key questions*
- 1511. O'Keefe SJ, Adam JK. Primary lactose intolerance in Zulu adults. S Afr Med J 1983 May 14; 63(20):778-80. *Not relevant to key questions*
- 1512. O'Keefe SJ, Adam JK, Cakata E, et al. Nutritional support of malnourished lactose intolerant African patients. Gut 1984 Sep; 25(9):942-7. *Not relevant to key questions*
- 1513. O'Keefe SJ, O'Keefe EA, Burke E, et al. Milk-induced malabsorption in malnourished African patients. Am J Clin Nutr 1991 Jul; 54(1):130-5. *Not relevant to key questions*
- 1514. O'Keefe SJ, Young GO, Rund J. Milk tolerance and the malnourished African. Eur J Clin Nutr 1990 Jul; 44(7):499-504. *Not relevant to key questions*
- 1515. Olafsdottir E, Aksnes L, Fluge G, et al. Faecal calprotectin levels in infants with infantile colic, healthy infants, children with inflammatory bowel disease, children with recurrent abdominal pain and healthy children. Acta Paediatrica 2002; 91(1):45-50. *Ineligible number of subjects*
- 1516. Olatunbosun DA, Adadevoh BK. Lactose intolerance in Nigerian children. Acta Paediatr Scand 1972 Nov; 61(6):715-9. *Not relevant to key questions*
- 1517. Olatunbosun DA, Adadevoh BK. Plasma insulin response to oral lactose and glucosegalactose in patients with lactose intolerance. Ghana Med J 1973 Dec; 12(4):370-4. *Not relevant to key questions*
- 1518. Olatunbosun DA, Kwaku Adadevoh B. Lactase deficiency in Nigerians. Am J Dig Dis 1971 Oct; 16(10):909-14. *Not relevant to key questions*
- 1519. Olden KW. Diagnosis of irritable bowel syndrome. Gastroenterology 2002 May; 122(6):1701-14. *Not original research*
- 1520. Olds LC, Sibley E. Lactase persistence DNA variant enhances lactase promoter activity in vitro: functional role as a cis regulatory element. Hum Mol Genet 2003 Sep 15; 12(18):2333-40. *Not relevant to key questions*
- 1521. Oliver MF. Thrombosis and oestrogens. Lancet Vol 2; 1967: 510-1. *Not lactose intolerance study*
- 1522. Olives JP, Mundelengolo JM, Le TO, et al. Diarrhees aigues communes du nourrisson: faut-il avoir peur du lactose? Arch Fr Pediatr Vol 45; 1988: 591-. *Not relevant to key questions*
- 1523. Olsen WA. Carbohydrate digestion and absorption. Clinically significant abnormalities. Postgrad Med 1972 Apr; 51(4):149-52. *Not relevant to key questions*
- 1524. O'Malley BW, Li D, McQuone SJ, et al. Combination nonviral interleukin-2 gene immunotherapy for head and neck cancer: from bench top to bedside. The Laryngoscope Vol

115; 2005: 391-404. Not lactose intolerance study

- 1525. Onbasi K, Gunsar F, Sin AZ, et al. Common variable immunodeficiency (CVID) presenting with malabsorption due to giardiasis. Turkish Journal of Gastroenterology 2005 Jun; 16(2):111-3. *No prevalence data*
- 1526. Onwulata CI, Rao DR, Vankineni P. Relative efficiency of yogurt, sweet acidophilus milk, hydrolyzed-lactose milk, and a commercial lactase tablet in alleviating lactose maldigestion. Am J Clin Nutr 1989 Jun; 49(6):1233-7. *Not relevant to key questions*
- 1527. Ooms ME, Lips P, Van Lingen A, et al. Determinants of bone mineral density and risk factors for osteoporosis in healthy elderly women. J Bone Miner Res 1993 Jun; 8(6):669-75. *not eligible exposure*
- 1528. Orrego F, Quintana C. Darwin's illness: a final diagnosis. Notes Rec R Soc Lond 2007 Jan 22; 61(1):23-9. *Not relevant to key questions*
- 1529. Orris L, Shalita AR, Sibulkin D, et al. Oral zinc therapy of acne. Absorption and clinical effect. Archives of dermatology Vol 114; 1978: 1018-20. *Not lactose intolerance study*
- 1530. Osterlund P, Ruotsalainen T, Peuhkuri K, et al. Lactose intolerance associated with adjuvant 5-fluorouracil-based chemotherapy for colorectal cancer. Clin Gastroenterol Hepatol 2004 Aug; 2(8):696-703. *Not eligible target population*
- 1531. Osterwalder P, Bircher AJ, Wuthrich B. Cow's milk allergy as delayed-type reaction. Allergologie Vol 21; 1998: 73-7. *Not relevant to key questions*
- 1532. Osvaath P, Kerese I, Szendrey A. Use of chestnut in the feeding of infants allergic to cow's milk or intolerant to lactose. Allergol Immunopathol (Madr) 1976 Nov-Dec; 4(6):413-8. *Not relevant to key questions*
- 1533. Outila TA, Karkkainen MU, Seppanen RH, et al. Dietary intake of vitamin D in premenopausal, healthy vegans was insufficient to maintain concentrations of serum 25-hydroxyvitamin D and intact parathyroid hormone within normal ranges during the winter in Finland. J Am Diet Assoc 2000 Apr; 100(4):434-41. *Not eligible exposure*
- 1534. Ouwehand A, Vesterlund S. Health aspects of probiotics. IDrugs 2003 Jun; 6(6):573-80. *Not relevant to key questions*

- 1535. Ouwehand AC, Salminen S, Isolauri E. Probiotics: an overview of beneficial effects. Antonie Van Leeuwenhoek 2002 Aug; 82(1-4):279-89. *Not relevant to key questions*
- 1536. Ozkaya O, Sezik M, Kaya H, et al. Placebo-controlled randomized comparison of vaginal with rectal misoprostol in the prevention of postpartum hemorrhage. The journal of obstetrics and gynaecology research Vol 31; 2005: 389-93. *Not lactose intolerance study*
- 1537. Ozmen S, Turhan NO, Seckin NC. Gardnerella-associated vaginitis: Comparison of three treatment modalities. Turkish Journal of Medical Sciences Vol 28; 1998: 171-3. *Not lactose intolerance study*
- 1538. Ozolek JA, Cook LA, Mimouni FB, et al. Bone mineralization over the first eight months of life in infants fed a lactose free formula. Pediatric Research Vol 2; 1995: 315. *Not eligible target population*
- 1539. Paajanen L, Tuure T, Poussa T, et al. No difference in symptoms during challenges with homogenized and unhomogenized cow's milk in subjects with subjective hypersensitivity to homogenized milk. The Journal of dairy research Vol 70; 2003: 175-9. *Not lactose intolerance*
- 1540. Paerregaard A, Hjelt K, Christiansen L, et al. Postenteritis enteropathy in infancy. A prospective study of 10 patients with special reference to growth pattern, long-term outcome and incidence. Acta Paediatrica Scandinavica 1990 Nov; 79(11):1045-51. *Not relevant to key questions*
- 1541. Paerregaard A, Vilien M, Krasilnikoff PA, et al. Supposed coeliac disease during childhood and its presentation 14-38 years later. Scandinavian Journal of Gastroenterology 1988 Jan; 23(1):65-70. *Ineligible number of subjects*
- 1542. Paes IC, Searl P, Rubert MW, et al. Intestinal lactase deficiency and saccharide malabsorption during oral neomycin administration. Gastroenterology 1967 Jul; 53(1):49-58. *Not relevant to key questions*
- 1543. Paganini-Hill A, Chao A, Ross RK, et al. Exercise and other factors in the prevention of hip fracture: the Leisure World study. Epidemiology 1991 Jan; 2(1):16-25. *not eligible outcomes*
- 1544. Paige DM, Bayless TM, Dellinger WS, Jr. Relationship of milk consumption to blood glucose rise in lactose intolerant individuals. Am J Clin Nutr 1975 Jul; 28(7):677-80. Not relevant to key questions
- 1545. Paige DM, Bayless TM, Ferry GD, et al. Lactose malabsorption and milk rejection in Negro children. Johns Hopkins Med J 1971 Sep; 129(3):163-9. Not relevant to key questions
- 1546. Paige DM, Bayless TM, Graham GG. Milk programs: helpful or harmful to Negro children? Am J Public Health 1972 Nov; 62(11):1486-8. *Not relevant to key questions*
- 1547. Paige DM, Bayless TM, Graham GG. Pregnancy and lactose intolerance. Am J Clin Nutr 1973 Mar; 26(3):238-40. *Not relevant to key questions*
- 1548. Paige DM, Bayless TM, Mellitis ED, et al. Lactose malabsorption in preschool black children. Am J Clin Nutr 1977 Jul; 30(7):1018-22. *Not relevant to key questions*
- 1549. Paige DM, Bayless TM, Mellits ED, et al. Effects of age and lactose tolerance on blood glucose rise with whole cow and lactose-hydrolyzed milk. J Agric Food Chem 1979 Jul-Aug; 27(4):677-80. *Not relevant to key questions*
- 1550. Paige DM, Graham GG. Etiology of lactase deficiency: another perspective. Gastroenterology 1971 Nov; 61(5):798-9. *Not relevant to key questions*
- 1551. Paige DM, Graham GG. School milk programs and Negro children: a nutritional dilemma. J Sch Health 1974 Jan; 44(1):8-10. *Not relevant to key questions*

- 1552. Paige DM, Leonardo E, Cordano A, et al. Lactose intolerance in Peruvian children: effect of age and early nutrition. Am J Clin Nutr 1972 Mar; 25(3):297-301. *Not relevant to key questions*
- 1553. Paige DM, Leonardo E, Nakashima J, et al. Response of lactose-intolerant children to different lactose levels. Am J Clin Nutr 1972 May; 25(5):467-9. Not relevant to key questions
- 1554. Paige DM, Mellits ED, Chiu FY, et al. Blood glucose rise after lactose tolerance testing in infants. Am J Clin Nutr 1978 Feb; 31(2):222-5. *Not relevant to key questions*
- 1555. Paige DM, Witter FR, Bronner YL, et al. Lactose digestion in pregnant African-Americans. Public Health Nutrition 2003 Dec; 6(8):801-7. *Secondary lactose intolerance*
- 1556. Palacios S, Castelo-Branco C, Cifuentes I, et al. Changes in bone turnover markers after calcium-enriched milk supplementation in healthy postmenopausal women: a randomized, double-blind, prospective clinical trial. Menopause (New York, N.Y.) Vol 12; 2005: 63-8. *Not lactose intolerance study*
- 1557. Palma D, Oliva CA, Taddei JA, et al. [Acute diarrhea: stool water loss in hospitalized infants and its correlation with etiologic agents and lactose content in the diet]. Arquivos de gastroenterologia Vol 34; 1997: 186-95. *Not relevant to key questions*
- 1558. Palma M, Rosado JL, López P, et al. [Lactose intolerance. Its definition, its prevalence in Mexico, and its implications in milk consumption]. Revista de investigación clínica; organo del Hospital de Enfermedades de la Nutrición Vol 48; 1996: 25-31. *Not English language*
- 1559. Pan J, Takeshita T, Morimoto K. Acute caffeine effect on repeatedly measured P300. Environmental Health & Preventive Medicine Vol 5; 2000: 13-7. *Not lactose intolerance study*
- 1560. Papadaki A, Vardavas C, Hatzis C, et al. Calcium, nutrient and food intake of Greek Orthodox Christian monks during a fasting and non-fasting week. Public Health Nutr 2008 Oct; 11(10):1022-9. *Not eligible outcomes*
- 1561. Park RH, Duncan A, Russell RI. Hypolactasia and Crohn's disease: a myth. American Journal of Gastroenterology 1990 Jun; 85(6):708-10. *Ineligible number of subjects*
- 1562. Parker TJ, Woolner JT, Prevost AT, et al. Irritable bowel syndrome: is the search for lactose intolerance justified? Eur J Gastroenterol Hepatol 2001 Mar; 13(3):219-25. *Not relevant to key questions*
- 1563. Parnes HL, Fung E, Schiffer CA. Chemotherapy-induced lactose intolerance in adults. Cancer 1994 Sep 1; 74(5):1629-33. *Ineligible number of subjects*
- 1564. Parra D, Martinez JA. Amino acid uptake from a probiotic milk in lactose intolerant subjects. Br J Nutr 2007 Oct; 98 Suppl 1:S101-4. *Not relevant to key questions*
- 1565. Parra MD, Martinez de Morentin BE, Cobo JM, et al. Acute calcium assimilation from fresh or pasteurized yoghurt depending on the lactose digestibility status. J Am Coll Nutr 2007 Jun; 26(3):288-94. *Not eligible outcomes*
- 1566. Parrott AC, Golding JF, Pethybridge RJ. The effects of single and repeated doses of oral scopolamine, cinnarizine, and placebo upon psychological performance and physiological functioning. Hum Psychopharmacol Vol 5; 1990: 207-16. *Not lactose intolerance study*
- 1567. Parry SD, Barton JR, Welfare MR. Is lactose intolerance implicated in the development of post-infectious irritable bowel syndrome or functional diarrhoea in previously asymptomatic people? European Journal of Gastroenterology & Hepatology 2002 Nov; 14(11):1225-30. *No prevalence data*
- 1568. Parsons TJ, van Dusseldorp M, Seibel MJ, et al. Are levels of bone turnover related to lower bone mass of adolescents previously fed a macrobiotic diet? Exp Clin Endocrinol

Diabetes 2001; 109(5):288-93. not eligible outcomes

- 1569. Parvez S, Malik KA, Ah Kang S, et al. Probiotics and their fermented food products are beneficial for health. Journal of Applied Microbiology 2006 Jun; 100(6):1171-85. *No prevalence data*
- 1570. Patel Y, Boyd PA, Chamberlain P, et al. Follow-up of children with isolated fetal echogenic bowel with particular reference to bowel-related symptoms. Prenatal Diagnosis 2004 Jan; 24(1):35-7. *No prevalence data*
- 1571. Patel YT, Minocha A. Lactose intolerance: diagnosis and management. Comprehensive Therapy 2000; 26(4):246-50. *Not original research*
- 1572. Patil DH, Grimble GK, Silk DB. Lactitol, a new hydrogenated lactose derivative: intestinal absorption and laxative threshold in normal human subjects. The British journal of nutrition Vol 57; 1987: 195-9. *Not relevant to key questions*
- 1573. Patrick MK. Vomiting and diarrhoea. Aust Fam Physician 1994 Oct; 23(10):1913, 6-9. *Not relevant to key questions*
- 1574. Patwari AK, Anand VK, Aneja S, et al. Persistent diarrhea: management in a diarrhea treatment unit. Indian Pediatrics 1995 Mar; 32(3):277-84. *No prevalence data*
- 1575. Paul VK, Singh M, Srivastava LM, et al. Macronutrient and energy content of breast milk of mothers delivering prematurely. Indian journal of pediatrics Vol 64; 1997: 379-82. *Not relevant to key questions*

- 1576. Pauwels S, Fiasse R, Tome G, et al. A simplified method of measuring breath hydrogen by end-expiratory sampling for diagnosis of lactose malabsorption. Acta Clin Belg 1985; 40(3):174-8. *Not relevant to key questions*
- 1577. Payne DL, Welsh JD, Manion CV, et al. Effectiveness of milk products in dietary management of lactose malabsorption. Am J Clin Nutr 1981 Dec; 34(12):2711-5. *Not relevant to key questions*
- 1578. Payne-Bose D, Welsh JD, Gearhart HL, et al. Milk and lactose-hydrolyzed milk. Am J Clin Nutr 1977 May; 30(5):695-7. *Not relevant to key questions*
- 1579. Pearson AD, Craft AW, Pledger JV, et al. Small bowel function in acute lymphoblastic leukaemia. Arch Dis Child 1984 May; 59(5):460-5. *Not relevant to key questions*
- 1580. Peck AW, Adams R, Bye C, et al. Residual effects of hypnotic drugs: evidence for individual differences on vigilance. Psychopharmacologia Vol 47; 1976: 213-6. *Not lactose intolerance study*
- 1581. Pederzini F, Faraguna D, Giglio L, et al. Development of a screening system for cystic fibrosis: meconium or blood spot trypsin assay or both? Acta Paediatrica Scandinavica 1990 Oct; 79(10):935-42. *No prevalence data*
- 1582. Pei J, Yang T, Liu Z. [Study on effect of acupoint sticker of TTS-ST93-1 in treating motion sickness]. Zhongguo Zhong xi yi jie he za zhi Zhongguo Zhongxiyi jiehe zazhi = Chinese journal of integrated traditional and Western medicine / Zhongguo Zhong xi yi jie he xue hui, Zhongguo Zhong yi yan jiu yuan zhu ban Vol 18; 1998: 464-7. *Not lactose intolerance study*
- 1583. Pelchat ML, Rozin P. The special role of nausea in the acquisition of food dislikes by humans. Appetite 1982 Dec; 3(4):341-51. *Not relevant to key questions*
- 1584. Pelletier X, Laure-Boussuge S, Donazzolo Y. Hydrogen excretion upon ingestion of dairy products in lactose-intolerant male subjects: importance of the live flora. Eur J Clin Nutr 2001 Jun; 55(6):509-12. *Not relevant to key questions*
- 1585. Pelto L, Impivaara O, Salminen S, et al. Milk hypersensitivity in young adults. European Journal of Clinical Nutrition 1999 Aug; 53(8):620-4. *No prevalence data*
- 1586. Pelto L, Salminen S, Lilius EM, et al. Milk hypersensitivity--key to poorly defined gastrointestinal symptoms in adults. Allergy 1998 Mar; 53(3):307-10. *Not relevant to key questions*
- 1587. Pena AS, Truelove SC. Hypolactasia and the irritable colon syndrome. Scand J Gastroenterol 1972; 7(5):433-8. *Not relevant to key questions*
- 1588. Pena AS, Truelove SC. Hypolactasia and ulcerative colitis. Gastroenterology 1973 Mar; 64(3):400-4. *Not relevant to key questions*
- 1589. Pena AS, Truelove SC, Lumsden K, et al. Hypolactasia and the irritable colon syndrome. Gut 1969 Dec; 10(12):1052-3. *Not relevant to key questions*

- 1590. Penny ME, Brown KH. Lactose feeding during persistent diarrhoea. Acta Paediatr Suppl 1992 Sep; 381:133-8. *Not relevant to key questions*
- 1591. Penny ME, Paredes P, Brown KH. Clinical and nutritional consequences of lactose feeding during persistent postenteritis diarrhea. Pediatrics Vol 84; 1989: 835-44. *Not relevant to key questions*
- 1592. Perlow W, Baraona E, Lieber CS. Symptomatic intestinal disaccharidase deficiency in alcoholics. Gastroenterology 1977 Apr; 72(4 Pt 1):680-4. *Not relevant to key questions*
- 1593. Perman JA, Modler S, Olson AC. Role of pH in production of hydrogen from carbohydrates by colonic bacterial flora. Studies in vivo and in vitro. J Clin Invest 1981 Mar; 67(3):643-50. *Not relevant to key questions*
- 1594. Perrin B, Malo JL, Cartier A, et al. Occupational asthma in a pharmaceutical worker exposed to hydralazine. Thorax 1990 Dec; 45(12):980-1. *Not relevant to key questions*
- 1595. Pesola GR, Hogg JE, Eissa N, et al. Hypertonic nasogastric tube feedings: do they cause diarrhea? Critical care medicine 1990 Dec; 18(12):1378-82. *Not eligible target population*
- 1596. Peters TJ, Batt RM, Heath JR, et al. The micro-assay of intestinal disaccharidases. Biochem Med 1976 Apr; 15(2):145-8. *Not relevant to key questions*
- 1597. Petrarulo M, Marangella M, Bianco O, et al. Ion-chromatographic determination of Ltartrate in urine samples. Clin Chem 1991 Jan; 37(1):90-3. *Not relevant to key questions*
- 1598. Petrella RJ, DiSilvestro MD, Hildebrand C. Effects of hyaluronate sodium on pain and physical functioning in osteoarthritis of the knee: a randomized, double-blind, placebocontrolled clinical trial. Archives of internal medicine Vol 162; 2002: 292-8. *Not lactose intolerance study*
- 1599. Pettersson R, Dahlqvist A, Hattevig G, et al. Borderline galactosemia. Acta Paediatr Scand 1980 Nov; 69(6):735-9. *Not relevant to key questions*
- 1600. Pettersson T, Wegelius O, Skrifvars B. Gastro-intestinal disturbances in patients with severe rheumatoid arthritis. Acta Med Scand 1970 Jul-Aug; 1-2(1):139-44. *Not relevant to key questions*
- 1601. Pettifor JM, Hansen JD. Letter: Lactose intolerance in San populations. Br Med J 1974 Jul 20; 3(5924):173. *Not relevant to key questions*
- 1602. Pettoello Mantovani M, Guandalini S, Ecuba P, et al. Lactose malabsorption in children with symptomatic Giardia lamblia infection: feasibility of yogurt supplementation. J Pediatr Gastroenterol Nutr 1989 Oct; 9(3):295-300. *Not relevant to key questions*
- 1603. Pettoello-Mantovani M, Guandalini S, diMartino L, et al. Prospective study of lactose absorption during cancer chemotherapy: feasibility of a yogurt-supplemented diet in lactose malabsorbers. Journal of Pediatric Gastroenterology & Nutrition 1995 Feb; 20(2):189-95. *Ineligible number of subjects*

- 1604. Peuhkuri K, Nevala R, Vapaatalo H, et al. Ibuprofen augments gastrointestinal symptoms in lactose maldigesters during a lactose tolerance test. Aliment Pharmacol Ther 1999 Sep; 13(9):1227-33. *Not relevant to key questions*
- 1605. Peuhkuri K, Poussa T, Korpela R. Comparison of a portable breath hydrogen analyser (Micro H2) with a Quintron MicroLyzer in measuring lactose maldigestion, and the evaluation of a Micro H2 for diagnosing hypolactasia. Scand J Clin Lab Invest 1998 May; 58(3):217-24. Not relevant to key questions
- 1606. Peuhkuri K, Vapaatalo H, Korpela R. Wide variations in the testing of lactose tolerance: results of a questionnaire study in Finnish health care centres. Scand J Clin Lab Invest 2000 Jul; 60(4):291-7. *Not relevant to key questions*
- 1607. Peuhkuri K, Vapaatalo H, Nevala R, et al. Influence of the pharmacological modification of gastric emptying on lactose digestion and gastrointestinal symptoms. Aliment Pharmacol Ther 1999 Jan; 13(1):81-6. *Not relevant to key questions*
- 1608. Peuhkuri K, Vapaatalo H, Nevala R, et al. Temperature of a test solution influences abdominal symptoms in lactose tolerance tests. Scand J Clin Lab Invest 2000 Feb; 60(1):75-80. *Not relevant to key questions*
- 1609. Phillips MC, Briggs GM. Milk and its role in the American diet. J Dairy Sci 1975 Nov; 58(11):1739-63. Not relevant to key questions
- 1610. Phillips SF. Relationship of diarrhea to maldigestion and malabsorption. Mayo Clin Proc 1973 Sep; 48(9):660-2. Not relevant to key questions
- 1611. Phillips T, Macdonald I, Keyser A. Some metabolic effects of ingesting galactose, before and after a high-lactose diet. Proc Nutr Soc 1978 May; 37(1):24A. *Not relevant to key questions*
- 1612. Piacentini MF, Meeusen R, Buyse L, et al. Hormonal responses during prolonged exercise are influenced by a selective DA/NA reuptake inhibitor. British journal of sports medicine Vol 38; 2004: 129-33. *Not lactose intolerance study*
- 1613. Piccirillo JF, Finnell J, Vlahiotis A, et al. Relief of idiopathic subjective tinnitus: is gabapentin effective? Archives of otolaryngology--head & neck surgery Vol 133; 2007: 390-7. Not lactose intolerance study
- 1614. Piche T, Zerbib F, Bruley DVS, et al. Modulation by colonic fermentation of LES function in humans. American Journal of Physiology - Gastrointestinal & Liver Physiology Vol 278; 2000: G578-g84. Not lactose intolerance study
- 1615. Pickett CK, Regensteiner JG, Woodard WD, et al. Progestin and estrogen reduce sleepdisordered breathing in postmenopausal women. Journal of applied physiology (Bethesda, Md. : 1985) Vol 66; 1989: 1656-61. *Not lactose intolerance study*
- 1616. Pieters JJ, van Rens R. Lactose malabsorption and milk tolerance in Kenyan school-age children. Trop Geogr Med 1973 Dec; 25(4):365-71. *Not relevant to key questions*

- 1617. Pimentel M, Kong Y, Park S. Breath testing to evaluate lactose intolerance in irritable bowel syndrome correlates with lactulose testing and may not reflect true lactose malabsorption. American Journal of Gastroenterology 2003 Dec; 98(12):2700-4. *Ineligible number of subjects*
- 1618. Piper DW. Milk in treatment of gastric disease. Am J Clin Nutr 1969 Feb; 22(2):191-5. Not relevant to key questions
- 1619. Pirk F, Skala I. Functional response of the digestive tract to the ingestion of milk in subjects suffering from lactose intolerance. Digestion 1972; 5(2):89-99. *Not relevant to key questions*
- 1620. Pirk F, Skala I, Vulterinova M. Milk intolerance after gastrectomy. Digestion 1973; 9(2):130-7. *Not relevant to key questions*
- 1621. Pironi L, Callegari C, Cornia GL, et al. Lactose malabsorption in adult patients with Crohn's disease. American Journal of Gastroenterology 1988 Nov; 83(11):1267-71. *Ineligible number of subjects*
- 1622. Pitcairn G, Lunghetti G, Ventura P, et al. A comparison of the lung deposition of salbutamol inhaled from a new dry powder inhaler, at two inhaled flow rates. Int J Pharm Vol 102; 1994: 11-8. *Not lactose intolerance study*
- 1623. Placzek M, Walker-Smith JA. Comparison of two feeding regimens following acute gastroenteritis in infancy. J Pediatr Gastroenterol Nutr 1984 Mar; 3(2):245-8. *Not relevant to key questions*
- 1624. Pochart P, Dewit O, Desjeux JF, et al. Viable starter culture, beta-galactosidase activity, and lactose in duodenum after yogurt ingestion in lactase-deficient humans. Am J Clin Nutr 1989 May; 49(5):828-31. *Not relevant to key questions*
- 1625. Pock-Steen OC. The role of gluten, milk, and other dietary proteins in chronic or intermittent dyspepsia. Clin Allergy 1973 Dec; 3(4):373-83. *Not relevant to key questions*
- 1626. Pollack RL, Mueller DH. Nutritionally speaking. Pa Dent J (Harrisb) 1983 May-Jun; 50(3):28. Not relevant to key questions
- 1627. Ponz dLM, Roncucci L, Di DP, et al. Lactose and vitamin A,E,C on prevention of relapse of adenomatous polyps of the large intestine. Tumori Vol 75; 1989: 72. *Not lactose intolerance study*
- 1628. Poon WB, Ho WL, Yeo CL. Survey on parenting practices among Chinese in Singapore. Singapore Med J 2007 Nov; 48(11):1006-11. *Not relevant to key questions*
- 1629. Popescu CM. Experimental use of prostaglandin E2 (Dinoprost) in the treatment of duodenal ulcer in humans. Prostaglandins, leukotrienes, and medicine Vol 21; 1986: 97-105. *Not lactose intolerance study*
- 1630. Portincasa P, Di Ciaula A, Vacca M, et al. Beneficial effects of oral tilactase on patients with hypolactasia. Eur J Clin Invest 2008 Nov; 38(11):835-44. *Not relevant to key questions*
- 1631. Portnoy J, Bagstad K, Kanarek H, et al. Premedication reduces the incidence of systemic reactions during inhalant rush immunotherapy with mixtures of allergenic extracts. Annals of allergy Vol 73; 1994: 409-18. *Not lactose intolerance study*
- 1632. Potter NL, Lazarus JA, Johnson JM, et al. Correlates of language impairment in children with galactosaemia. Journal of inherited metabolic disease 2008 Aug; 31(4):524-32. *Not relevant to key questions*
- 1633. Powell GK. Enterocolitis in low-birth-weight infants associated with milk and soy protein intolerance. Journal of Pediatrics 1976 May; 88(5):840-4. *Ineligible number of subjects*
- 1634. Powell ML, Weisberger M, Gural R, et al. Comparative bioavailability and

pharmacokinetics of three formulations of albuterol. Journal of pharmaceutical sciences Vol 74; 1985: 217-9. *Not lactose intolerance study*

- 1635. Preger L, Amberg JR. Sweet diarrhea. Roentgen diagnosis of disaccharidase deficiency. Am J Roentgenol Radium Ther Nucl Med 1967 Oct; 101(2):287-95. *Not relevant to key questions*
- 1636. Premchander KV, Sundaravalli N, Panchatcharam M, et al. Pattern of sugar intolerance in children following chronic or recurrent diarrhoea: a preliminary report. Indian Pediatr 1976 Mar; 13(3):177-86. *Not relevant to key questions*
- 1637. Prentice A. Diet, nutrition and the prevention of osteoporosis. Public Health Nutr 2004 Feb; 7(1A):227-43. *Review*
- 1638. Pribila BA, Hertzler SR, Martin BR, et al. Improved lactose digestion and intolerance among African-American adolescent girls fed a dairy-rich diet. J Am Diet Assoc 2000 May; 100(5):524-8; quiz 9-30. Not relevant to key questions
- 1639. Priebe MG, Wachters-Hagedoorn RE, Stellaard F, et al. Oro-cecal transit time: influence of a subsequent meal. European Journal of Clinical Investigation Vol 34; 2004: 417-21. *Not lactose intolerance study*
- 1640. Prieto L, Juyol M, Paricio A, et al. Oral challenge test with sodium metabisulfite in steroiddependent asthmatic patients. Allergologia et immunopathologia Vol 16; 1988: 393-6. *Not lactose intolerance study*
- 1641. Prieto L, Pastor A, Palop A, et al. [Rhinitis with intolerance to non-steroidal antiinflammatory agents. Report of 3 cases]. Allergologia et immunopathologia Vol 14; 1986: 147-53. Not lactose intolerance study
- 1642. Prince R, Devine A, Dick I, et al. The effects of calcium supplementation (milk powder or tablets) and exercise on bone density in postmenopausal women. J Bone Miner Res 1995 Jul; 10(7):1068-75. *not eligible outcomes*
- 1643. Prinsloo JG, Laubscher NF, Kruger H, et al. The effect of different sugars and two levels of fat intake on diarrhoea in Bantu children. South African medical journal = Suid-Afrikaanse tydskrif vir geneeskunde Vol 47; 1973: 821-8. *Not relevant to key questions*
- 1644. Prinsloo JG, Wittmann W, Pretorius PJ, et al. Effect of different sugars on diarrhoea of acute kwashiorkor. Arch Dis Child 1969 Oct; 44(237):593-9. Not relevant to key questions

- 1645. Puche RC, Feldman S. Relative importance of urinary sulfate and net acid excretion as determinants of calciuria in normal subjects. Medicina (B Aires) 1992; 52(3):220-4. *Not eligible outcomes*
- 1646. Qin LQ, Xu JY, Wang PY, et al. Milk consumption is a risk factor for prostate cancer: meta-analysis of case-control studies. Nutr Cancer 2004; 48(1):22-7. Not eligible outcomes
- 1647. Qin LQ, Xu JY, Wang PY, et al. Milk consumption is a risk factor for prostate cancer in Western countries: evidence from cohort studies. Asia Pac J Clin Nutr 2007; 16(3):467-76. *Not eligible outcomes*
- 1648. Quak SH. Lactose intolerance in Asian children. J Paediatr Child Health 1994 Apr; 30(2):91-2. *Not relevant to key questions*
- 1649. Quak SH, Low PS, Quah TC, et al. Oral refeeding following acute gastro-enteritis: a clinical trial using four refeeding regimes. Annals of tropical paediatrics Vol 9; 1989: 152-5. *Not relevant to key questions*
- 1650. Quak SH, Raman GV, Low PS, et al. Lactase insufficiency in Chinese children detected by oral milk and lactose challenge. Ann Trop Paediatr 1987 Jun; 7(2):100-3. *Not relevant to key questions*
- 1651. Quak SH, Tan SP. Use of soy-protein formulas and soyfood for feeding infants and children in Asia. American Journal of Clinical Nutrition 1998 Dec; 68(6 Suppl):1444S-6S. *No prevalence data*
- 1652. Raadal M, Coldwell SE, Kaakko T, et al. A randomized clinical trial of triazolam in 3- to 5-year-olds. Journal of dental research Vol 78; 1999: 1197-203. *Not lactose intolerance study*
- 1653. Rab SM, Baseer A. High intestinal lactase concentration in adult Pakistanis. Br Med J 1976 Feb 21; 1(6007):436. *Not relevant to key questions*
- 1654. Rachelefsky GS, Coulson A, Siegel SC, et al. Aspirin intolerance in chronic childhood asthma: Detected by oral challenge. Pediatrics Vol 56; 1975: 443-8. *Not lactose intolerance study*
- 1655. Rachlis A, Gill J, Baril JG, et al. Effectiveness of step-wise intervention plan for managing nelfinavir-associated diarrhea: a pilot study. HIV clinical trials Vol 6; 2005: 203-12. *Not lactose intolerance*
- 1656. Radomyska B. [Effectiveness of the screening programme for galactosemia. New strategy in Poland]. Medycyna wieku rozwojowego 2001 Jan-Mar; 5(1):51-8. *Not relevant to key questions*
- 1657. Rahimi AG, Delbruck H, Haeckel R, et al. Persistence of high intestinal lactase activity (lactose tolerance) in Afghanistan. Human Genetics 1976 Sep 10; 34(1):57-62. *Not eligible test for lactose malabsorption*
- 1658. Raimondi F, Indrio F, Crivaro V, et al. Neonatal hyperbilirubinemia increases intestinal protein permeability and the prevalence of cow's milk protein intolerance. Acta Paediatrica 2008 Jun; 97(6):751-3. *Ineligible number of subjects*

- 1659. Rajah R, Pettifor JM, Noormohamed M, et al. The effect of feeding four different formulae on stool weights in prolonged dehydrating infantile gastroenteritis. Journal of pediatric gastroenterology and nutrition Vol 7; 1988: 203-7. *Not relevant to key questions*
- 1660. Rana S, Bhasin DK, Gupta D, et al. Assessment of optimal dose of lactose for lactose hydrogen breath test in Indian adults. Indian J Gastroenterol 1995 Jan; 14(1):13-4. *Not relevant to key questions*
- 1661. Rana SV, Bhasin DK, Naik N. Lactose malabsorption in apparently healthy adults in northern India, assessed using lactose hydrogen breath test. Indian Journal of Gastroenterology 2004 Mar-Apr; 23(2):78. *Ineligible number of subjects*
- 1662. Rana SV, Bhasin DK, Naik N, et al. Lactose maldigestion in different age groups of north Indians. Trop Gastroenterol 2004 Jan-Mar; 25(1):18-20. *Not relevant to key questions*
- 1663. Rana SV, Bhasin DK, Vinayak VK. Prospective evaluation of lactose malabsorption by lactose hydrogen breath test in individuals infected with Entamoeba histolytica and passing cysts. British Journal of Nutrition 2004 Aug; 92(2):207-8. *Ineligible number of subjects*
- 1664. Rana SV, Bhasin DK, Vinayak VK. Lactose hydrogen breath test in Giardia lambliapositive patients. Dig Dis Sci 2005 Feb; 50(2):259-61. *Not relevant to key questions*
- 1665. Rana SV, Mandal AK, Kochhar R, et al. Lactose intolerance in different types of irritable bowel syndrome in north Indians. Tropical Gastroenterology 2001 Oct-Dec; 22(4):202-4. *Ineligible number of subjects*
- 1666. Rangecroft L, de San Lazaro C, Scott JE. A comparison of the feeding of the postoperative newborn with banked breast-milk or cow's-milk feeds. J Pediatr Surg 1978 Feb; 13(1):11-2. *Not relevant to key questions*
- 1667. Ransome OJ, Roode H. Early introduction of milk feeds in acute infantile gastro-enteritis. A controlled study. South African Medical Journal Suid-Afrikaanse Tydskrif Vir Geneeskunde 1984 Jan 28; 65(4):127-8. *Ineligible number of subjects*
- 1668. Ransome-Kuti O. Lactose intolerance--a review. Postgrad Med J 1977; 53 Suppl 2:73-87. *Not relevant to key questions*
- 1669. Ransome-Kuti O, Kretchmer N, Johnson JD, et al. A genetic study of lactose digestion in Nigerian families. Gastroenterology 1975 Mar; 68(3):431-6. *Not relevant to key questions*
- 1670. Rao RM, Reddy GP, Grim CE. Relative role of genes and environment on BP: twin studies in Madras, India. J Hum Hypertens 1993 Oct; 7(5):451-5. *Not relevant to key questions*
- 1671. Raper NR, Hill MM. Vegetarian diets. Nutr Rev 1974 Jul; 32(0):suppl 1:29-33. Comment

- 1672. Rasinpera H, Saarinen K, Pelkonen A, et al. Molecularly defined adult-type hypolactasia in school-aged children with a previous history of cow's milk allergy. World Journal of Gastroenterology 2006 Apr 14; 12(14):2264-8. *Secondary lactose intolerance*
- 1673. Rasmussen DD, Ishizuka B, Quigley ME, et al. Effects of tyrosine and tryptophan ingestion on plasma catecholamine and 3,4-dihydroxyphenylacetic acid concentrations. J Clin Endocrinol Metab Vol 57; 1983: 760-3. *Not lactose intolerance study*
- 1674. Rasmussen M, Michalsen H, Lie SO, et al. Intestinal retinol esterification and serum retinol in children with cystic fibrosis. J Pediatr Gastroenterol Nutr 1986 May-Jun; 5(3):397-403. *Not relevant to key questions*
- 1675. Rastogi M, Misra RC, Srivastava PN, et al. Intestinal disaccharidases in primary protein malnutrition in adults. Trop Geogr Med 1974 Jun; 26(2):133-6. *Not relevant to key questions*
- 1676. Ratner D, Schneeyour A, Eshel E, et al. Does milk intolerance affect seronegative arthritis in lactase-deficient women? Isr J Med Sci 1985 Jun; 21(6):532-4. *Not relevant to key questions*
- 1677. Ratner D, Shneyour A, Eshel E, et al. Elevated IgM in dietary migraine with lactase deficiency. Isr J Med Sci 1984 Aug; 20(8):717-9. *Not relevant to key questions*
- 1678. Ratner D, Shoshani E, Dubnov B. Milk protein-free diet for nonseasonal asthma and migraine in lactase-deficient patients. Isr J Med Sci 1983 Sep; 19(9):806-9. *Not relevant to key questions*
- 1679. Rautio M, Eerola E, Vaisanen-Tunkelrott ML, et al. Reclassification of Bacteroides putredinis (Weinberg et al., 1937) in a new genus Alistipes gen. nov., as Alistipes putredinis comb. nov., and description of Alistipes finegoldii sp. nov., from human sources. Syst Appl Microbiol 2003 Jun; 26(2):182-8. *Not relevant to key questions*
- 1680. Read NW, Davies RJ, Holdsworth CD, et al. Electrical assessment of functional lactase activity in conscious man. Gut 1977 Aug; 18(8):640-3. Not relevant to key questions
- 1681. Read NW, Krejs GJ, Read MG, et al. Chronic diarrhea of unknown origin. Gastroenterology 1980 Feb; 78(2):264-71. *Not relevant to key questions*
- 1682. Rebello T, Hodges RE, Smith JL. Short-term effects of various sugars on antinatriuresis and blood pressure changes in normotensive young men. The American journal of clinical nutrition Vol 38; 1983: 84-94. *Not lactose intolerance study*
- 1683. Recker RR, Heaney RP. The effect of milk supplements on calcium metabolism, bone metabolism and calcium balance. Am J Clin Nutr 1985 Feb; 41(2):254-63. *Not eligible outcomes*
- 1684. Reddy V, Bhaskaram P. Treatment of severe protein energy malnutrition. Indian Pediatr 1982 Mar; 19(3):243-8. *Not relevant to key questions*
- 1685. Reddy V, Pershad J. Lactase deficiency in Indians. Am J Clin Nutr 1972 Jan; 25(1):114-9. Not relevant to key questions
- 1686. Reed JA, Anderson JJ, Tylavsky FA, et al. Comparative changes in radial-bone density of elderly female lacto-ovovegetarians and omnivores. Am J Clin Nutr 1994 May; 59(5 Suppl):1197S-202S. Not target population
- 1687. Regan PT, DiMagno EP. The medical management of malabsorption. Mayo Clin Proc 1979 Apr; 54(4):267-74. *Not relevant to key questions*
- 1688. Register UD, Sonnenberg LM. The vegetarian diet. Scientific and practical considerations. J Am Diet Assoc 1973 Mar; 62(3):253-61. *Review*
- 1689. Rehnberg O. Antrectomy and gastroduodenostomy with or without vagotomy in peptic ulcer disease. A prospective study with a 5-year follow-up. Acta Chirurgica Scandinavica -

Supplementum 1983; 515:1-63. No prevalence data

- 1690. Rehnberg O, Olbe L. Early dumping reaction after partial gastrectomy and its relation to preoperative apomorphine testing. Acta Chirurgica Scandinavica 1985; 151(6):565-9. *No prevalence data*
- 1691. Reiner EB, 2nd, Patterson M. Intestinal disaccharidase content. South Med J 1966 Mar; 59(3):311-4. *Not relevant to key questions*
- 1692. Rejman F. Postgastrectomy syndrome. EFFECTS OF PARTIAL GASTRECTOMY
- ON BONE METABOLISM. Ann Chir Gynaecol Fenn Suppl 1970; 170:45-50. Not eligible target population
- 1693. Renaud J, Bourassa M, Douglas VI, et al. Methylphenidate and motor organization in children with ADHD [abstract]. 150th Annual Meeting of the American Psychiatric Association; 1997 May 17-22; San Diego, CA; 1997. *Not lactose intolerance study*
- 1694. Resbeut M, Marteau P, Cowen D, et al. A randomized double blind placebo controlled multicenter study of mesalazine for the prevention of acute radiation enteritis. Radiotherapy & Oncology 1997 Jul; 44(1):59-63. *Not eligible target population*
- 1695. Retta TM, Afre GM, Randall OS. Dietary management of blood pressure. J Assoc Acad Minor Phys 1994; 5(4):147-51. *Review*
- 1696. Reusser ME, DiRienzo DB, Miller GD, et al. Adequate nutrient intake can reduce cardiovascular disease risk in African Americans. J Natl Med Assoc 2003 Mar; 95(3):188-95. *Review*
- 1697. Rey J, Schmitz J, Rey F, et al. Cellular differentiation and enzymatic deficits. Lancet 1971 Jul 24; 2(7717):218. *Not relevant to key questions*
- 1698. Rhee YS, Hermann JR, Burnham K, et al. The effects of chromium and copper supplementation on mitogen-stimulated T cell proliferation in hypercholesterolaemic postmenopausal women. Clinical and experimental immunology Vol 127; 2002: 463-9. *Not lactose intolerance study*
- 1699. Rhoades RB, Leifer KN, Cohan R, et al. Suppression of histamine-induced pruritus by three antihistaminic drugs. The Journal of allergy and clinical immunology Vol 55; 1975: 180-5. *Not lactose intolerance study*
- 1700. Ribeiro JHC, Lifshitz F. Alanine-based oral rehydration therapy for infants with acute diarrhea. The Journal of pediatrics Vol 118; 1991: S86-90. *Not lactose intolerance study*
- 1701. Richards AJ, Condon JR, Mallinson CN. Lactose intolerance following extensive small intestinal resection. Br J Surg 1971 Jul; 58(7):493-4. *Not relevant to key questions*
- 1702. Rickett JW, Jackson BT. Topical ampicillin in the appendicectomy wound: report of double-blind trial. British medical journal Vol 4; 1969: 206-7. *Not lactose intolerance study*
- 1703. Ridefelt P, Hakansson LD. Lactose intolerance: lactose tolerance test versus genotyping. Scandinavian Journal of Gastroenterology 2005 Jul; 40(7):822-6. *Ineligible number of subjects*
- 1704. Rider JA. Placebo gastric analysis. The American journal of gastroenterology Vol 56; 1971: 364-70. *Not lactose intolerance study*
- 1705. Rinaldi E, Albini L, Costagliola C, et al. High frequency of lactose absorbers among adults with idiopathic senile and presenile cataract in a population with a high prevalence of primary adult lactose malabsorption. Lancet 1984 Feb 18; 1(8373):355-7. *Secondary lactose intolerance*
- 1706. Ringrose RE, Thompson JB, Welsh JD. Lactose malabsorption and steatorrhea. Am J Dig Dis 1972 Jun; 17(6):533-8. *Not relevant to key questions*

- 1707. Risch HA, Jain M, Marrett LD, et al. Dietary lactose intake, lactose intolerance, and the risk of epithelial ovarian cancer in southern Ontario (Canada). Cancer Causes Control 1994 Nov; 5(6):540-8. *Not eligible outcomes*
- 1708. Ritschel WA, Johnson RD, Young DG. Evaluation of a controlled release osmotic pump type of dosage form for chlorpheniramine maleate. Eur J Pharm Biopharm Vol 40; 1994: 122-7. *Not lactose intolerance study*
- 1709. Rittmann LS, Tennant LL, O'Brien JS. Dog GM1 gangliosidosis: characterization of the residual liver acid beta-galactosidase. Am J Hum Genet 1980 Nov; 32(6):880-9. *Not relevant to key questions*
- 1710. Ritzenthaler KL, McGuire MK, McGuire MA, et al. Consumption of conjugated linoleic acid (CLA) from CLA-enriched cheese does not alter milk fat or immunity in lactating women. Journal of Nutrition Vol 135; 2005: 422-30. *Not lactose intolerance study*
- 1711. Rizkalla SW, Luo J, Kabir M, et al. Chronic consumption of fresh but not heated yogurt improves breath-hydrogen status and short-chain fatty acid profiles: a controlled study in healthy men with or without lactose maldigestion. Am J Clin Nutr 2000 Dec; 72(6):1474-9. *Not relevant to key questions*
- 1712. Robb TA, Goodwin DA, Davidson GP. Faecal hydrogen production in vitro as an indicator for in vivo hydrogen producing capability in the breath hydrogen test. Acta Paediatr Scand 1985 Nov; 74(6):942-4. *Not relevant to key questions*
- 1713. Roberfroid MB. Prebiotics and probiotics: are they functional foods? Am J Clin Nutr 2000 Jun; 71(6 Suppl):1682S-7S; discussion 8S-90S. *Not relevant to key questions*
- 1714. Roberson CM. Lactose intolerance. Ala Nurse 2004 Dec-2005 Feb; 31(4):23-4; quiz 4. *Comment*

- 1715. Roberts SB, Hajduk CL, Howarth NC, et al. Dietary variety predicts low body mass index and inadequate macronutrient and micronutrient intakes in community-dwelling older adults. J Gerontol A Biol Sci Med Sci 2005 May; 60(5):613-21. *Not relevant to key questions*
- 1716. Robertson WG, Peacock M, Heyburn PJ, et al. Should recurrent calcium oxalate stone formers become vegetarians? Br J Urol 1979 Dec; 51(6):427-31. *Not eligible outcomes*
- 1717. Rodgers AL, Lewandowski S. Effects of 5 different diets on urinary risk factors for calcium oxalate kidney stone formation: evidence of different renal handling mechanisms in different race groups. J Urol 2002 Sep; 168(3):931-6. *Not eligible outcomes*
- 1718. Rodriguez M, Daniels B, Gunawardene S, et al. High frequency of vitamin D deficiency in ambulatory HIV-Positive patients. AIDS Research & Human Retroviruses 2009 Jan; 25(1):9-14. *No prevalence data*
- 1719. Rodriguez-Rodriguez E, Aparicio A, Perea JM, et al. [Aproximation of the diet to the Mediterranean profile and repercusion in the body weight control]. Nutricion Clinica y Dietetica Hospitalaria Vol 26; 2006: 9-17. *Not lactose intolerance study*
- 1720. Roe DA. Prediction of the cause, effects, and prevention of drug-nutrient interactions using attributes and attribute values. Drug Nutr Interact 1985; 3(4):187-9. *Not relevant to key questions*
- 1721. Roelofs RI, de AGS, Law PK, et al. Treatment of Duchenne's muscular dystrophy with penicillamine. Results of a double-blind trial. Archives of neurology Vol 36; 1979: 266-8. *Not lactose intolerance study*
- 1722. Roggero P, Offredi ML, Mosca F, et al. Lactose absorption and malabsorption in healthy Italian children: do the quantity of malabsorbed sugar and the small bowel transit time play roles in symptom production? Journal of Pediatric Gastroenterology & Nutrition 1985 Feb; 4(1):82-6. *Ineligible number of subjects*
- 1723. Rolfe RD. The role of probiotic cultures in the control of gastrointestinal health. J Nutr 2000 Feb; 130(2S Suppl):396S-402S. *Not relevant to key questions*
- 1724. Romer H, Olivero E, Gomez-rodriguez G, et al. Effect of carbohydrate composition of semi-elemental diets on the nutritional recovery of children with chronic diarrhea. Nutr Rep Int Vol 40; 1989: 843-52. *Not relevant to key questions*
- 1725. Ropert A, Cherbut C, Rozé C, et al. Colonic fermentation and proximal gastric tone in humans. Gastroenterology Vol 111; 1996: 289-96. *Not relevant to key questions*
- 1726. Rosado JL. [Importance of nutritional status in digestion capacity and lactose tolerance]. Revista de investigación clínica; organo del Hospital de Enfermedades de la Nutrición Vol 48; 1996: 45-50. Not relevant to key questions

- 1727. Rosado JL, Allen LH, Solomons NW. Milk consumption, symptom response, and lactose digestion in milk intolerance. Am J Clin Nutr 1987 Jun; 45(6):1457-60. *Not relevant to key questions*
- 1728. Rosado JL, Deodhar AD, Bourges H, et al. The effect of the digestion products of lactose (glucose and galactose) on its intraintestinal, in vivo hydrolysis by exogenous microbial beta-D-galactosidase. J Am Coll Nutr 1986; 5(3):281-90. *Not relevant to key questions*
- 1729. Rosado JL, López P, Palma M. [Poor digestion and intolerance to lactose in Mexican adults. Importance of evaluating them with regular doses of milk]. Revista de investigación clínica; organo del Hospital de Enfermedades de la Nutrición Vol 46; 1994: 203-8. *Not relevant to key questions*
- 1730. Rosado JL, Morales M, Pasquetti A. Lactose digestion and clinical tolerance to milk, lactose-prehydrolyzed milk and enzyme-added milk: a study in undernourished continuously enteral-fed patients. JPEN J Parenter Enteral Nutr 1989 Mar-Apr; 13(2):157-61. *Not relevant to key questions*
- 1731. Rosado JL, Morales M, Pasquetti A, et al. Nutritional evaluation of a lactose-hydrolyzed milk-based enteral formula diet. I. A comparative study of carbohydrate digestion and clinical tolerance. Rev Invest Clin 1988 Apr-Jun; 40(2):141-7. *Not relevant to key questions*
- 1732. Rosado JL, Solomons NW. Sensitivity and specificity of the hydrogen breath-analysis test for detecting malabsorption of physiological doses of lactose. Clin Chem 1983 Mar; 29(3):545-8. *Not relevant to key questions*
- 1733. Rosado JL, Solomons NW, Allen LH. Lactose digestion from unmodified, low-fat and lactose-hydrolyzed yogurt in adult lactose-maldigesters. Eur J Clin Nutr 1992 Jan; 46(1):61-7. Not relevant to key questions
- 1734. Rosanelli K, Hofler K. [Comparative studies on the rearing of premature infants with various milk mixtures]. Wiener Medizinische Wochenschrift Vol 115; 1965: 160-4. *Not relevant to key questions*
- 1735. Rosenberg IH, Solomons NW, Schneider RE. Malabsorption associated with diarrhea and intestinal infections. Am J Clin Nutr 1977 Aug; 30(8):1248-53. *Not relevant to key questions*
- 1736. Rosenkranz W, Hadorn B, Muller W, et al. Distribution of human adult lactase phenotypes in the population of Austria. Hum Genet 1982; 62(2):158-61. *Not relevant to key questions*
- 1737. Rosenquist CJ. Lactose-barium study as a screening test for lactase deficiency. West J Med 1975 Apr; 122(4):319. *Not relevant to key questions*
- 1738. Rosenquist CJ, Heaton JW, Jr., Friedland GW, et al. Assessment of a radiographic method for diagnosis of intestinal lactase deficiency: a prospective study. Investigative Radiology 1971 Jan-Feb; 6(1):40-3. *Ineligible number of subjects*
- 1739. Rosenquist CJ, Heaton JW, Jr., Gray GM, et al. Intestinal lactase deficiency. Diagnosis by routine upper gastrointestinal radiography. Radiology 1972 Feb; 102(2):275-7. *Not relevant to key questions*
- 1740. Rosensweig NS. Adult human milk intolerance and intestinal lactase deficiency. A review. J Dairy Sci 1969 May; 52(5):585-7. *Not relevant to key questions*
- 1741. Rosensweig NS. Adult lactase deficiency: genetic control or adaptive response? Gastroenterology 1971 Mar; 60(3):464-7. *Not relevant to key questions*
- 1742. Rosensweig NS. Lactose feeding and lactase deficiency. Am J Clin Nutr 1973 Nov; 26(11):1166-7. *Not relevant to key questions*
- 1743. Rosensweig NS. Other carbohydrate intolerances. Curr Concepts Nutr 1979; 8:91-6. Not relevant to key questions

- 1744. Rosensweig NS, Dawkins AT, Jr., Bayless TM. Lactase activity before and after acute febrile bacterial illness. Gastroenterology 1967 Jan; 52(1):50-3. Not relevant to key questions
- 1745. Rossi E, Hadorn B. Congenital enzyme deficiencies of the small intestine: molecular basis and nutritional and therapeutic implications. J Pediatr Gastroenterol Nutr 1983; 2 Suppl 1:S321-7. *Not relevant to key questions*
- 1746. Rossiter MA, Palmer T, Evans K, et al. The short-term response to a drink of milk, lactose or casein in children with apparently normal gastrointestinal tracts. The British journal of nutrition Vol 32; 1974: 605-13. *Not relevant to key questions*
- 1747. Rothman D, Habte D, Latham M. The effect of lactose on diarrhoea in the treatment of kwashiorkor. J Trop Pediatr 1980 Oct; 26(5):193-7. *Not relevant to key questions*
- 1748. Rotthauwe HW, el-Schallah MO, Flatz G. Lactose intolerance in Arabs. Humangenetik 1971; 13(4):344-6. *Not relevant to key questions*
- 1749. Rouse IL, Beilin LJ, Armstrong BK, et al. Vegetarian diet, blood pressure and cardiovascular risk. Aust N Z J Med 1984 Aug; 14(4):439-43. *Not relevant to key questions*
- 1750. Rouse IL, Beilin LJ, Mahoney DP, et al. Nutrient intake, blood pressure, serum and urinary prostaglandins and serum thromboxane B2 in a controlled trial with a lacto-ovo-vegetarian diet. J Hypertens 1986 Apr; 4(2):241-50. *Not relevant to key questions*
- 1751. Rowland I. Probiotics and benefits to human health--the evidence in favour. Environ Microbiol 1999 Oct; 1(5):375-6. *Not relevant to key questions*
- 1752. Roy P, Aubert-Jacquin C, Avart C, et al. [Benefits of a thickened infant formula with lactase activity in the management of benign digestive disorders in newborns]. Archives de pédiatrie : organe officiel de la Sociéte française de pédiatrie Vol 11; 2004: 1546-54. *Not English language*
- 1753. Roy PK, Venzon DJ, Shojamanesh H, et al. Zollinger-Ellison syndrome. Clinical presentation in 261 patients. Medicine 2000 Nov; 79(6):379-411. *No prevalence data*
- 1754. Rozen GS, Rennert G, Rennert HS, et al. Calcium intake and bone mass development among Israeli adolescent girls. J Am Coll Nutr 2001 Jun; 20(3):219-24. *Not eligible outcomes*

- 1755. Rozen P, Shafrir E. Behavior of serum free fatty acids and glucose during lactose tolerance tests. Isr J Med Sci 1968 Jan-Feb; 4(1):100-9. *Not relevant to key questions*
- 1756. Rudolf M, Arulanantham K, Greenstein RM. Unsuspected nutritional rickets. Pediatrics 1980 Jul; 66(1):72-6. *Not eligible target population*
- 1757. Rudzeviciene O, Narkeviciute I, Eidukevicius R. Lactose malabsorption in young Lithuanian children with atopic dermatitis. Acta Paediatrica 2004 Apr; 93(4):482-6. *Secondary lactose intolerance*
- 1758. Rugg GAJ, Roberts GJ, Wright WG. Effect of human milk on plaque pH in situ and enamel dissolution in vitro compared with bovine milk, lactose, and sucrose. Caries-Res Vol 19; 1985: 327-34. *Not eligible outcomes*
- 1759. Rugg-Gunn AJ, Wright WG. The effect of human milk on plaque pH and enamel dissolution compared with cow's milk, lactose and sucrose (JDR Divisional Abstract). Journal of Dental Research Vol 62; 1983: 426 (Abs 105). *Not relevant to key questions*
- 1760. Ruijter J, Lorist MM, Snel J. The influence of different doses of caffeine on visual task performance. Journal of Psychophysiology Vol 13; 1999: 37-48. *Not lactose intolerance study*
- 1761. Rumessen JJ, Gudmand-Hoyer E, Bachmann E, et al. Diagnosis of bacterial overgrowth of the small intestine. Comparison of the 14C-D-xylose breath test and jejunal cultures in 60 patients. Scand J Gastroenterol 1985 Dec; 20(10):1267-75. *Not relevant to key questions*
- 1762. Russo F, De Carne M, Buonsante A, et al. Hypolactasia and metabolic changes in postmenopausal women. Maturitas 1997 Apr; 26(3):193-202. *Ineligible number of subjects*
- 1763. Russo G, Mollica F, Mazzone D, et al. Congenital lactose intolerance of gastrogen origin associated with cataracts. Acta Paediatr Scand 1974 May; 63(3):457-60. *Not relevant to key questions*
- 1764. Rutherford PJ, Davidson DC, Matthai SM. Dietary calcium in galactosaemia. Journal of Human Nutrition & Dietetics 2002 Feb; 15(1):39-42. *Not relevant to key questions*
- 1765. Saavedra JM. Clinical applications of probiotic agents. Am J Clin Nutr 2001 Jun; 73(6):1147S-51S. *Not relevant to key questions*
- 1766. Saavedra JM, Perman JA. Current concepts in lactose malabsorption and intolerance. Annu Rev Nutr 1989; 9:475-502. *Not relevant to key questions*
- 1767. Sacerdote C, Guarrera S, Smith GD, et al. Lactase persistence and bitter taste response: instrumental variables and mendelian randomization in epidemiologic studies of dietary factors and cancer risk. Am J Epidemiol 2007 Sep 1; 166(5):576-81. *Not relevant to key questions*
- 1768. Sadre M, Ghassemi H. Milk intolerance among Iranian school children. J Trop Pediatr 1981 Dec; 27(6):312-4. *Not relevant to key questions*
- 1769. Sadre M, Karbasi K. Lactose intolerance in Iran. American Journal of Clinical Nutrition 1979 Sep; 32(9):1948-54. *Ineligible number of subjects*
- 1770. Sahi T. Lactose malabsorption in Finnish-speaking and Swedish-speaking populations in Finland. Scand J Gastroenterol 1974; 9(3):303-8. *Not relevant to key questions*
- 1771. Sahi T. The inheritance of selective adult-type lactose malabsorption. Scand J Gastroenterol Suppl 1974; 30:1-73. *Not relevant to key questions*
- 1772. Sahi T. Intestinal lactase polymorphisms and dairy foods. Hum Genet Suppl 1978; (1):115-23. *Not relevant to key questions*
- 1773. Sahi T. Genetics and epidemiology of adult-type hypolactasia. Scandinavian Journal of Gastroenterology Supplement 1994; 202:7-20. *Not original research*

- 1774. Sahi T, Isokoski M, Jussila J, et al. Population surveys of lactose malabsorption. Preliminary report. Acta Sociomed Scand 1970; 2(2):161-5. *Not relevant to key questions*
- 1775. Sahi T, Isokoski M, Jussila J, et al. Lactose malabsorption in Finnish children of school age. Acta Paediatr Scand 1972 Jan; 61(1):11-6. *Not relevant to key questions*
- 1776. Sahi T, Isokoski M, Jussila J, et al. Recessive inheritance of adult-type lactose malabsorption. Lancet 1973 Oct 13; 2(7833):823-6. *Not relevant to key questions*
- 1777. Sahi T, Jussila J, Penttila IM, et al. Serum lipids and proteins in lactose malabsorption. Am J Clin Nutr 1977 Apr; 30(4):476-81. *Not relevant to key questions*
- 1778. Sahi T, Launiala K. More evidence for the recessive inheritance of selective adult type lactose malabsorption. Gastroenterology 1977 Aug; 73(2):231-2. *Ineligible number of subjects*
- 1779. Sahi T, Launiala K. Manifestation and occurrence of selective adult-type lactose malabsorption in Finnish teenagers. A follow-up study. American Journal of Digestive Diseases 1978 Aug; 23(8):699-704. *Not original research*
- 1780. Sahi T, Launiala K, Laitinen H. Hypolactasia in a fixed cohort of young Finnish adults. A follow-up study. Scandinavian Journal of Gastroenterology 1983 Oct; 18(7):865-70. *Not original research*
- 1781. Sakuraba H, Aoyagi T, Suzuki Y. Galactosialidosis (beta-galactosidase-neuraminidase deficiency): a possible role of serine-thiol proteases in the degradation of beta-galactosidase molecules. Clin Chim Acta 1982 Nov 10; 125(3):275-82. *Not relevant to key questions*
- 1782. Sakuraba H, Suzuki Y, Fukuoka K, et al. beta-Galactosidase--neuraminidase deficiency. Deficiency of a freeze-labile neuraminidase in leukocytes and fibroblasts. J Inherit Metab Dis 1982; 5(2):79-80. *Not relevant to key questions*
- 1783. Salazar de Sousa J, da Silva A, Pereira MV, et al. Cow's milk protein-sensitive enteropathy: number and timing of biopsies for diagnosis. J Pediatr Gastroenterol Nutr 1986 Mar-Apr; 5(2):207-9. *Not relevant to key questions*

- 1784. Salazar-Lindo E, Figueroa-Quintanilla D, Caciano MI, et al. Effectiveness and safety of Lactobacillus LB in the treatment of mild acute diarrhea in children. Journal of pediatric gastroenterology and nutrition Vol 44; 2007: 571-6. *Not lactose intolerance*
- 1785. Salazar-Lindo E, Miranda-Langschwager P, Campos-Sanchez M, et al. Lactobacillus casei strain GG in the treatment of infants with acute watery diarrhea: a randomized, double-blind, placebo controlled clinical trial [ISRCTN67363048]. BMC Pediatrics 2004 Sep 2; 4:18. *No prevalence data*
- 1786. Salminen E, Karonen SL, Salminen S. Blood glucose and plasma insulin responses to fat free milk and low-lactose fat free milk in healthy human volunteers. Z Ernahrungswiss 1987 Mar; 26(1):52-5. *Not relevant to key questions*
- 1787. Salmon PR, Read AE, McCarthy CF. An isotope technique for measuring lactose absorption. Gut 1969 Aug; 10(8):685-9. *Ineligible number of subjects*
- 1788. Saltzman JR, Russell RM, Golner B, et al. A randomized trial of Lactobacillus acidophilus BG2FO4 to treat lactose intolerance. Am J Clin Nutr 1999 Jan; 69(1):140-6. *Not relevant to key questions*
- 1789. Salvioli G, Lugli R, Pradelli JM. Relationships between squalene and cholesterol in bile: Effect of ursodeoxycholic acid administration in patients with radiolucent gallstones. Metab Clin Exp Vol 33; 1984: 641-5. *Not lactose intolerance study*
- 1790. Sandberg DH. Intolerance to lactose in Negro children. Pediatrics 1970 Oct; 46(4):646. *Not relevant to key questions*
- 1791. Sanders ME, Klaenhammer TR. Invited review: the scientific basis of Lactobacillus acidophilus NCFM functionality as a probiotic. Journal of dairy science 2001 Feb; 84(2):319-31. *Review*
- 1792. Sanders SW, Tolman KG, Reitberg DP. Effect of a single dose of lactase on symptoms and expired hydrogen after lactose challenge in lactose-intolerant subjects. Clin Pharm 1992 Jun; 11(6):533-8. *Not relevant to key questions*
- 1793. Sanders T. Good nutrition for the vegetarian mother. Mod Midwife 1994 Apr; 4(4):23-6. *Not relevant to key questions*
- 1794. Sanders TA. Growth and development of British vegan children. Am J Clin Nutr 1988 Sep; 48(3 Suppl):822-5. *Not relevant to key questions*
- 1795. Sanders TA, Key TJ. Blood pressure, plasma renin activity and aldosterone concentrations in vegans and omnivore controls. Hum Nutr Appl Nutr 1987 Jun; 41(3):204-11. *Not relevant to key questions*
- 1796. Sanders TA, Purves R. An anthropometric and dietary assessment of the nutritional status of vegan preschool children. J Hum Nutr 1981 Oct; 35(5):349-57. *Not relevant to key questions*
- 1797. Sandhu BK, Isolauri E, Walker-Smith JA, et al. A multicentre study on behalf of the European Society of Paediatric Gastroenterology and Nutrition Working Group on Acute Diarrhoea. Early feeding in childhood gastroenteritis. Journal of Pediatric Gastroenterology & Nutrition 1997 May; 24(5):522-7. *No prevalence data*
- 1798. Sandler RB, Slemenda CW, LaPorte RE, et al. Postmenopausal bone density and milk consumption in childhood and adolescence. Am J Clin Nutr 1985 Aug; 42(2):270-4. *Not eligible outcomes*
- 1799. Sannolo N, Vajro P, Dioguardi G, et al. Gas chromatographic quantitation of breath hydrogen and carbon monoxide for clinical investigation in adults and in children. J Chromatogr 1983 Sep 9; 276(2):257-65. *Not relevant to key questions*

- 1800. Santosham M, Fayad IM, Hashem M, et al. A comparison of rice-based oral rehydration solution and "early feeding" for the treatment of acute diarrhea in infants. The Journal of pediatrics Vol 116; 1990: 868-75. *Not relevant to key questions*
- 1801. Santosham M, Foster S, Reid R, et al. Role of soy-based, lactose-free formula during treatment of acute diarrhea. Pediatrics Vol 76; 1985: 292-8. *Not relevant to key questions*
- 1802. Santosham M, Goepp J, Burns B, et al. Role of a soy-based lactose-free formula in the outpatient management of diarrhea. Pediatrics Vol 87; 1991: 619-22. *Not relevant to key questions*
- 1803. Sarri K, Linardakis M, Codrington C, et al. Does the periodic vegetarianism of Greek Orthodox Christians benefit blood pressure? Prev Med 2007 Apr; 44(4):341-8. *Not relevant to key questions*
- 1804. Sasaki Y, Iio M, Kameda H, et al. Measurement of 14C-lactose absorption in the diagnosis of lactase deficiency. J Lab Clin Med 1970 Nov; 76(5):824-35. *Not relevant to key questions*
- 1805. Sastre J, Lluch-Bernal M, Quirce S, et al. A double-blind, placebo-controlled oral challenge study with lyophilized larvae and antigen of the fish parasite, Anisakis simplex. Allergy Vol 55; 2000: 560-4. *Not lactose intolerance study*
- 1806. Sategna-Guidetti C, Cruto E, Capobianco P. Breath hydrogen excretion after lactose and whole milk ingestion. A prospective comparison in lactase deficiency. Journal of Clinical Gastroenterology 1989 Jun; 11(3):287-9. *Ineligible number of subjects*
- 1807. Savaiano D. Lactose intolerance: a self-fulfilling prophecy leading to osteoporosis? Nutr Rev 2003 Jun; 61(6 Pt 1):221-3. *Review*
- 1808. Savaiano DA, Boushey CJ, McCabe GP. Lactose intolerance symptoms assessed by metaanalysis: a grain of truth that leads to exaggeration. J Nutr Vol 136; 2006: 1107-13. *Not eligible outcomes*
- 1809. Savaiano DA, Kotz C. Recent advances in the management of lactose intolerance. ASDC J Dent Child 1989 May-Jun; 56(3):228-33. *Not relevant to key questions*
- 1810. Savilahti E, Launiala K, Kuitunen P. Jejunal disaccharidases in children with selective IgA deficiency. Scand J Gastroenterol 1973; 8(5):417-9. *Not relevant to key questions*
- 1811. Savilahti E, Launiala K, Kuitunen P. Congenital lactase deficiency. A clinical study on 16 patients. Archives of Disease in Childhood 1983 Apr; 58(4):246-52. *Ineligible number of subjects*

- 1812. Savilahti E, Pelkonen P, Visakorpi JK. IgA deficiency in children. A clinical study with special reference to intestinal findings. Arch Dis Child 1971 Oct; 46(249):665-70. *Not relevant to key questions*
- 1813. Savino F. Focus on infantile colic. Acta Paediatr 2007 Sep; 96(9):1259-64. Not relevant to key questions
- 1814. Sawicki W. Pharmacokinetics of verapamil and norverapamil from controlled release floating pellets in humans. European Journal of Pharmaceutics & Biopharmaceutics Vol 53; 2002: 29-35. *Not lactose intolerance study*
- 1815. Scaglione F, Ferrara F, Dugnani S, et al. Immunomodulatory effects of two extracts of Panax ginseng C.A. Meyer. Drugs under experimental and clinical research Vol 16; 1990: 537-42. Not lactose intolerance study
- 1816. Schachter EN, Brown S, Lach E, et al. Histamine blocking agents in healthy and asthmatic subjects. Chest Vol 82; 1982: 143-7. *Not lactose intolerance study*
- 1817. Schade DS, Eaton RP, George S, et al. Metabolic effects of clofibrate in insulin-dependent ketosis-prone diabetic man. Metabolism: clinical and experimental Vol 27; 1978: 461-8. *Not lactose intolerance study*
- 1818. Schaefer O. Adverse reactions to drugs and metabolic problems perceived in Northern Canadian Indians and Eskimos. Progress in Clinical & Biological Research 1986; 214:77-83. No prevalence data
- 1819. Scharff L. Recurrent abdominal pain in children: a review of psychological factors and treatment. Clinical Psychology Review 1997; 17(2):145-66. *Not original research*
- 1820. Schirru E, Corona V, Usai-Satta P, et al. Genetic testing improves the diagnosis of adult type hypolactasia in the Mediterranean population of Sardinia. European Journal of Clinical Nutrition 2007 Oct; 61(10):1220-5. *Ineligible number of subjects*
- 1821. Schlimmer P. Formoterol Turbuhaler 6 mug vs. Formoterol Aerolizer 12 mug. Atemwegsund Lungenkrankheiten Vol 26; 2000: 263-8. *Not lactose intolerance study*
- 1822. Schmidt BJ, Costa CVD, Oshiro CGS, et al. [Evaluation of a low lactose formula food in children with diahrreic syndrome]. Rev Paul Pediatr Vol 8; 1990: 91-6. *Not relevant to key questions*
- 1823. Schmidt P, Freund E, de MC, et al. Bronchodilatory response to three batches of fenoterol/ipratropium lactose based powder capsules with different fine particle fractions in asthmatic patients [abstract]. European Respiratory Journal. Supplement. Vol 9; 1996: 204s. *Not lactose intolerance study*
- 1824. Schmidt W, Schneider T, Heise W, et al. Mucosal abnormalities in microsporidiosis. AIDS 1997 Nov; 11(13):1589-94. *No prevalence data*

- 1825. Schneider RE, Corona E, Rosales F, et al. Effect of temperature on the lactose hydrolytic capacity of a lactase derived from Kluyveromyces lactis. Am J Clin Nutr 1990 Feb; 51(2):197-201. Not relevant to key questions
- 1826. Schnuth ML. You and your vegetarian patients. RDH 1994 Apr; 14(4):12-4, 6, 8 passim. *Comment*
- 1827. Schramm P. [Clinical experiences with collagenase powder on ulcers of different origin]. Aktuelle Dermatologie Vol 15; 1989: 146-9. *Not lactose intolerance study*
- 1828. Schrander JJ, Dellevoet JJ, Arends JW, et al. Small intestinal mucosa IgE plasma cells and specific anti-cow milk IgE in children with cow milk protein intolerance. Annals of Allergy 1993 May; 70(5):406-9. *Subjects less than 4 years old*
- 1829. Schrander JJ, Oudsen S, Forget PP, et al. Follow up study of cow's milk protein intolerant infants. European Journal of Pediatrics 1992 Oct; 151(10):783-5. *No prevalence data*
- 1830. Schrander JJ, Unsalan-Hooyen RW, Forget PP, et al. [51Cr]EDTA intestinal permeability in children with cow's milk intolerance. J Pediatr Gastroenterol Nutr 1990 Feb; 10(2):189-92. *Not relevant to key questions*
- 1831. Schrander JJ, van den Bogart JP, Forget PP, et al. Cow's milk protein intolerance in infants under 1 year of age: a prospective epidemiological study. European Journal of Pediatrics 1993 Aug; 152(8):640-4. Subjects less than 4 years old
- 1832. Schroeder DJ, Collins WE, Elam GW. Effects of some motion sickness suppressants on static and dynamic tracking performance. Aviation, space, and environmental medicine Vol 56; 1985: 344-50. *Not lactose intolerance study*
- 1833. Schuette SA, Yasillo NJ, Thompson CM. The effect of carbohydrates in milk on the absorption of calcium by postmenopausal women. Journal of the American College of Nutrition Vol 10; 1991: 132-9. *Not eligible outcomes*
- 1834. Schuh KJ, Schubiner H, Johanson CE. Discrimination of intranasal cocaine. Behavioural Pharmacology Vol 11; 2000: 511-5. *Not lactose intolerance study*
- 1835. Schulpis KH, Papassotiriou I, Tsakiris S. 8-hydroxy-2-desoxyguanosine serum concentrations as a marker of DNA damage in patients with classical galactosaemia. Acta Paediatrica 2006 Feb; 95(2):164-9. *Not relevant to key questions*
- 1836. Schwachman H, Lebenthal E. Letter: Lactose tolerance in children. N Engl J Med 1975 Aug 7; 293(6):305-6. *Not relevant to key questions*
- 1837. Schwartz RH, Puglese J, Schwartz DM. Use of a short course of prednisone for treating middle ear effusion. A double-blind crossover study. The Annals of otology, rhinology & laryngology. Supplement Vol 89; 1980: 296-300. *Not lactose intolerance study*

- 1838. Sciarretta G, Giacobazzi G, Verri A, et al. Hydrogen breath test quantification and clinical correlation of lactose malabsorption in adult irritable bowel syndrome and ulcerative colitis. Digestive Diseases & Sciences 1984 Dec; 29(12):1098-104. *Ineligible number of subjects*
- 1839. See MC, Birnbaum AH, Schechter CB, et al. Double-blind, placebo-controlled trial of famotidine in children with abdominal pain and dyspepsia: global and quantitative assessment. Digestive diseases and sciences Vol 46; 2001: 985-92. *Not lactose intolerance study*
- 1840. Seetharam B, Perrillo R, Alpers DH. Effect of pancreatic proteases on intestinal lactase activity. Gastroenterology 1980 Nov; 79(5 Pt 1):827-32. *Not relevant to key questions*
- 1841. Segall JJ. Hypothesis is lactose a dietary risk factor for ischaemic heart disease?[see comment][reprint in Int J Epidemiol. 2008 Dec;37(6):1204-8; discussion 1209-16; PMID: 18725363]. International Journal of Epidemiology 1980 Sep; 9(3):271-6. Not original research
- 1842. Segall JJ. Hypothesis is lactose a dietary risk factor for ischaemic heart disease? International Journal of Epidemiology 1980 Sep; 9(3):271-6. *Duplicate listing*
- 1843. Segall JJ. Dietary lactose as a possible risk factor for ischaemic heart disease: review of epidemiology.[see comment]. International Journal of Cardiology 1994 Oct; 46(3):197-207. *Not original research*
- 1844. Segall JJ. Digestive and nutritional factors may explain lower prevalence of coronary disease in indigenous peoples. BMJ 2003 Aug 23; 327(7412):449-50. *No prevalence data*
- 1845. Senewiratne B, Thambipillai S, Perera H. Intestinal lactase deficiency in Ceylon (Sri Lanka). Gastroenterology 1977 Jun; 72(6):1257-9. *Not eligible test for lactose malabsorption*
- 1846. Seppanen S, Niittynen L, Poussa T, et al. Removing lactose from milk does not delay bowel function or harden stool consistency in lactose-tolerant women. European journal of clinical nutrition 2008 Jun; 62(6):727-32. *Not relevant to key questions*
- 1847. Seppo L, Tuure T, Korpela R, et al. Can primary hypolactasia manifest itself after the age of 20 years? A two-decade follow-up study. Scandinavian Journal of Gastroenterology 2008; 43(9):1082-7. No prevalence data
- 1848. Seriki O, Adcock KJ. Lactose intolerance in infancy as a cuase for failure to thrive. West Afr Med J Niger Pract 1968 Feb; 17(1):14-6. *Not relevant to key questions*
- 1849. Sethi SK, Khuffash FA, al-Nakib W. Microbial etiology of acute gastroenteritis in hospitalized children in Kuwait. Pediatric Infectious Disease Journal 1989 Sep; 8(9):593-7. No prevalence data
- 1850. Sewell AC. Simple laboratory determination of excess oligosacchariduria. Clin Chem 1981 Feb; 27(2):243-5. *Not relevant to key questions*

- 1851. Sewell AC. The simple detection of neuraminic acid-containing urinary oligosaccharides in patients with glycoprotein storage diseases. J Inherit Metab Dis 1983; 6(4):153-7. *Not relevant to key questions*
- 1852. Sewell AC, Gehler J, Spranger J. Urinary oligosaccharide screening in patients with betagalactosidase deficiency. Eur J Pediatr 1980 May; 133(3):269-71. *Not relevant to key questions*
- 1853. Shah KA, Needham TE. Correlation of urinary excretion with in vitro dissolution using several dissolution methods for hydrochlorothiazide formulations. J Pharm Sci Vol 68; 1979: 1486-90. *Not lactose intolerance study*
- 1854. Shahani KM, Chandan RC. Nutritional and healthful aspects of cultured and culturecontaining dairy foods. J Dairy Sci 1979 Oct; 62(10):1685-94. *Not relevant to key questions*
- 1855. Shakur BH, Kemhadjian EL, Myers JD, et al. Minimum dose of inhaled lactose sensed by asthmatic patients. American Journal of Respiratory and Critical Care Medicine Vol 157; 1998: A637. Not lactose intolerance study
- 1856. Shane AL. Applications of probiotics for neonatal enteric diseases. J Perinat Neonatal Nurs 2008 Jul-Sep; 22(3):238-43. *Not relevant to key questions*
- 1857. Sharma AD. Disulfiram and low nickel diet in the management of hand eczema: a clinical study. Indian journal of dermatology, venereology and leprology Vol 72; 2006: 113-8. *Not lactose intolerance study*
- 1858. Shatin R. Evolution and lactase deficiency. Gastroenterology 1968 May; 54(5):992. Not relevant to key questions
- 1859. Shaw AD, Davies GJ. Lactose intolerance: problems in diagnosis and treatment. J Clin Gastroenterol 1999 Apr; 28(3):208-16. *Not relevant to key questions*
- 1860. Sheih YH, Chiang BL, Wang LH, et al. Systemic immunity-enhancing effects in healthy subjects following dietary consumption of the lactic acid bacterium Lactobacillus rhamnosus HN001. Journal of the American College of Nutrition Vol 20; 2001: 149-56. *Not lactose intolerance study*
- 1861. Sheppard D, Nadel JA, Boushey HA. Inhibition of sulfur dioxide-induced bronchoconstriction by disodium cromoglycate in asthmatic subjects. The American review of respiratory disease Vol 124; 1981: 257-9. *Not lactose intolerance study*
- 1862. Shermak MA, Saavedra JM, Jackson TL, et al. Effect of yogurt on symptoms and kinetics of hydrogen production in lactose-malabsorbing children. Am J Clin Nutr 1995 Nov; 62(5):1003-6. Not relevant to key questions
- 1863. Sherr HP. When diarrhea persists. Med Times 1980 Aug; 108(8):76-89. Not relevant to key questions
- 1864. Shibata Y, Yamamoto Y, Fujii M, et al. A novel method for predicting disintegration time in the mouth of rapidly disintegrating tablet by compaction analysis using TabAll. Chemical & pharmaceutical bulletin Vol 52; 2004: 1394-5. *Not lactose intolerance study*

- 1865. Shimomura Y, Maeda K, Nagasaki M, et al. Attenuated response of the serum triglyceride concentration to ingestion of a chocolate containing polydextrose and lactitol in place of sugar. Bioscience, biotechnology, and biochemistry Vol 69; 2005: 1819-23. *Not lactose intolerance study*
- 1866. Shiner M. Ultrastructural features of allergic manifestations in the small intestine of children. Scand J Gastroenterol Suppl 1981; 70:49-64. *Not relevant to key questions*
- 1867. Shishehbor F, Roche HM, Gibney MJ. The effect of acute carbohydrate load on the monophasic or biphasic nature of the postprandial lipaemic response to acute fat ingestion in human subjects. The British journal of nutrition Vol 80; 1998: 411-8. *Not lactose intolerance study*
- 1868. Shore L. Disodium cromoglycate (Rynacrom) in the treatment of nasal allergy in children. South African medical journal = Suid-Afrikaanse tydskrif vir geneeskunde Vol 46; 1972: 279-81. Not lactose intolerance study
- 1869. Shows TB, Mueller OT, Honey NK, et al. Genetic heterogeneity of I-cell disease is demonstrated by complementation of lysosomal enzyme processing mutants. Am J Med Genet 1982 Jul; 12(3):343-53. *Not relevant to key questions*
- 1870. Shrier I, Szilagyi A, Correa JA. Impact of lactose containing foods and the genetics of lactase on diseases: an analytical review of population data. Nutrition & Cancer 2008 May-Jun; 60(3):292-300. *Not original research*
- 1871. Shulman, R J, Schanler, et al. Early feeding in preterm infants increases lactase activity. Pediatric Research Vol 39; 1996: 320a. *Not eligible target population*
- 1872. Shulman RJ, Feste A, Ou C. Absorption of lactose, glucose polymers, or combination in premature infants. The Journal of pediatrics Vol 127; 1995: 626-31. *Not relevant to key questions*
- 1873. Shulman RJ, Lifschitz CH, Langston C, et al. Human milk and the rate of small intestinal mucosal recovery in protracted diarrhea. The Journal of pediatrics Vol 114; 1989: 218-24. *Not relevant to key questions*
- 1874. Shulman RJ, Schanler RJ, Lau C, et al. Early feeding, feeding tolerance, and lactase activity in preterm infants. Journal of Pediatrics 1998 Nov; 133(5):645-9. *No prevalence data*
- 1875. Shulman RJ, Wong WW, Smith EO. Influence of changes in lactase activity and smallintestinal mucosal growth on lactose digestion and absorption in preterm infants. American Journal of Clinical Nutrition 2005 Feb; 81(2):472-9. *Ineligible number of subjects*
- 1876. Shuster S, Marks J. Dermatitis herpetiformis and the coeliac syndrome. Proc R Soc Med 1969 Oct; 62(10):985-6. *Not relevant to key questions*

- 1877. Shwachman H, Lloyd-Still JD, Khaw KT, et al. Protracted diarrhea of infancy treated by intravenous alimentation. II. Studies of small intestinal biopsy results. American Journal of Diseases of Children 1973 Mar; 125(3):365-8. *Subjects less than 4 years old*
- 1878. Sicherer SH. I've always thought I was allergic to milk, but now I'm told that I have a food intolerance, not an allergy. What's the difference? Health News 2002 Jun; 8(6):12. *Not relevant to key questions*
- 1879. Siegel M, Krantz B, Lebenthal E. Effect of fat and carbohydrate composition on the gastric emptying of isocaloric feedings in premature infants. Gastroenterology Vol 89; 1985: 785-90. *Not relevant to key questions*
- 1880. Siener R, Hesse A. Influence of a mixed and a vegetarian diet on urinary magnesium excretion and concentration. Br J Nutr 1995 May; 73(5):783-90. *Not eligible outcomes*
- 1881. Sill V, Bartuschka B, Villiger B, et al. [Changes in specific airway resistance after powder inhalation of formoterol or salmeterol in moderate bronchial asthma]. Pneumologie (Stuttgart, Germany) Vol 53; 1999: 4-9. *Not lactose intolerance study*
- 1882. Silvennoinen J, Lamberg-Allardt C, Karkkainen M, et al. Dietary calcium intake and its relation to bone mineral density in patients with inflammatory bowel disease. Journal of internal medicine 1996 Nov; 240(5):285-92. *Not eligible target population*
- 1883. Silverman M, Connolly NM, Balfour-Lynn L, et al. Long-term trial of disodium cromoglycate and isoprenaline in children with asthma. British medical journal Vol 3; 1972: 378-81. Not lactose intolerance study
- 1884. Silvestre MA, Morbach CA, Brans YW, et al. A prospective randomized trial comparing continuous versus intermittent feeding methods in very low birth weight neonates. The Journal of pediatrics Vol 128; 1996: 748-52. *Not lactose intolerance study*
- 1885. Simakachorn N, Tongpenyai Y, Tongtan O, et al. Randomized, double-blind clinical trial of a lactose-free and a lactose-containing formula in dietary management of acute childhood diarrhea. Journal of the Medical Association of Thailand = Chotmaihet thangphaet Vol 87; 2004: 641-9. *Not eligible target population*
- 1886. Simila S, Kokkonen J, Kouvalainen K. Use of lactose-hydrolyzed human milk in congenital lactase deficiency. J Pediatr 1982 Oct; 101(4):584-5. *Not relevant to key questions*
- 1887. Simons FE. A comparison of beclomethasone, salmeterol, and placebo in children with asthma. Canadian Beclomethasone Dipropionate-Salmeterol Xinafoate Study Group. The New England journal of medicine Vol 337; 1997: 1659-65. *Not lactose intolerance study*
- 1888. Simoons FJ. Primary adult lactose intolerance and the milking habit: a problem in biological and cultural interrelations. I. Review of the medical research. Am J Dig Dis 1969 Dec; 14(12):819-36. *Not relevant to key questions*

- 1889. Simoons FJ. Primary adult lactose intolerance and the milking habit: a problem in biologic and cultural interrelations. II. A culture historical hypothesis. Am J Dig Dis 1970 Aug; 15(8):695-710. *Not relevant to key questions*
- 1890. Simoons FJ. Progress report. New light on ethnic differences in adult lactose intolerance. Am J Dig Dis 1973 Jul; 18(7):595-611. *Not relevant to key questions*
- 1891. Simoons FJ. The geographic hypothesis and lactose malabsorption. A weighing of the evidence. American Journal of Digestive Diseases 1978 Nov; 23(11):963-80. *Not original research*
- 1892. Simoons FJ. A geographic approach to senile cataracts: possible links with milk consumption, lactase activity, and galactose metabolism. Digestive Diseases & Sciences 1982 Mar; 27(3):257-64. *No prevalence data*
- 1893. Simoons FJ, Johnson JD, Kretchmer N. Perspective on milk-drinking and malabsorption of lactose. Pediatrics 1977 Jan; 59(1):98-108. *Not relevant to key questions*
- 1894. Sipski M, Alexander C, Guo X, et al. Cardiovascular effects of sildenafil in men with SCIs at and above T6. Topics in Spinal Cord Injury Rehabilitation Vol 8; 2003: 26-34. *Not lactose intolerance study*
- 1895. Skala I, Lamacova V. Diets in lactose intolerance. Nutr Metab 1971; 13(3):200-6. Review
- 1896. Skala I, Lamacova V, Pirk F. Lactose-free milk as a solution of problems associated with dietetic treatment of lactose intolerance. Digestion 1971; 4(6):326-32. *Not relevant to key questions*
- 1897. Skogsdal Y, Eriksson M, Schollin J. Analgesia in newborns given oral glucose. Acta paediatrica (Oslo, Norway : 1992) Vol 86; 1997: 217-20. *Not lactose intolerance study*
- 1898. Skovbjerg H, Gudmand-Hoyer E, Fenger HJ. Immunoelectrophoretic studies on human small intestinal brush border proteins--amount of lactase protein in adult-type hypolactasia. Gut 1980 May; 21(5):360-4. *Not relevant to key questions*
- 1899. Slapke J, Hummel S, Wischnewsky GG, et al. Protease inhibitor prevents bronchoconstriction in man. European journal of respiratory diseases Vol 68; 1986: 29-34. *Not lactose intolerance study*
- 1900. Smith A, Sturgess W, Rich N, et al. The effects of idazoxan on reaction times, eye movements and the mood of healthy volunteers and patients with upper respiratory tract illnesses. Journal of psychopharmacology (Oxford, England) Vol 13; 1999: 148-51. *Not lactose intolerance study*
- 1901. Smith AH, Pearce NE, Joseph JG. Major colorectal cancer aetiological hypotheses do not explain mortality trends among Maori and non-Maori New Zealanders. Int J Epidemiol 1985 Mar; 14(1):79-85. *Not eligible outcomes*
- 1902. Smith AM. Veganism and osteoporosis: a review of the current literature. Int J Nurs Pract 2006 Oct; 12(5):302-6. *Review*
- 1903. Smith GD, Ebrahim S. Mendelian randomization: prospects, potentials, and limitations. Int J Epidemiol 2004 Feb; 33(1):30-42. *Review*
- 1904. Smith TC. That villain milk. T. C. G. Smith, MB, ChB, describes the problem of milk intolerance in babies. Nurs Mirror Midwives J 1976 Apr 22; 142(17):67-8. *Not relevant to key questions*
- 1905. Smith TM, Kolars JC, Savaiano DA, et al. Absorption of calcium from milk and yogurt. American Journal of Clinical Nutrition 1985 Dec; 42(6):1197-200. *No prevalence data*
- 1906. Snook CR, Mahmoud JN, Chang WP. Lactose tolerance in adult Jordanian Arabs. Trop Geogr Med 1976 Dec; 28(4):333-5. *Not relevant to key questions*

- 1907. Soenarto Y, Suprapto, Sutrisno DS, et al. Milk lactose: the amount tolerated in post diarrheal children. J Trop Pediatr Environ Child Health 1979 Aug; 25(4):104-6. *Not relevant to key questions*
- 1908. Soeparto P, Noerasid H, Subianto, et al. Disaccharide intolerance in infants during the diarrheal stage of acute gastroenteritis. Paediatr Indones 1977 May-Jun; 17(5-6):161-7. *Not relevant to key questions*
- 1909. Soeparto P, Stobo E, Walker-Smith JA. Stool chromatography for sugar in children with diarrhoea. Gut 1970 Nov; 11(11):980. *Not relevant to key questions*
- 1910. Soeparto P, Subijanto MS, Noerasid H. Prolonged diarrhoea following acute gastro enteritis. Paediatr Indones 1982 May-Jun; 22(5-6):83-8. *Not relevant to key questions*
- 1911. Soeparto P, Subijanto MS, Satjadibrata K. Low lactose milk (L.L.M.) on refeeding infants with gastroenteritis. Paediatr Indones 1977 Mar-Apr; 17(3-4):85-94. *Not relevant to key questions*
- 1912. Solomons NW. The hydrogen breath test and gastrointestinal disorders. Compr Ther 1981 Aug; 7(8):7-15. *Not relevant to key questions*
- 1913. Solomons NW, Barillas C. The cut-off criterion for a positive hydrogen breath test in children: a reappraisal. Journal of Pediatric Gastroenterology & Nutrition 1986 Nov-Dec; 5(6):920-5. No prevalence data
- 1914. Solomons NW, Garcia-Ibanez R, Viteri FE. Reduced rate of breath hydrogen excretion with lactose tolerance tests in young children using whole milk. Am J Clin Nutr 1979 Apr; 32(4):783-6. *Not relevant to key questions*
- 1915. Solomons NW, Garcia-Ibanez R, Viteri FE. Hydrogen breath test of lactose absorption in adults: the application of physiological doses and whole cow's milk sources. Am J Clin Nutr 1980 Mar; 33(3):545-54. *Not relevant to key questions*
- 1916. Solomons NW, Garcia-Ibañez R, Viteri FE. Reduced rate of breath hydrogen excretion with lactose tolerance tests in young children using whole milk. The American journal of clinical nutrition Vol 32; 1979: 783-6. *Not relevant to key questions*
- 1917. Solomons NW, Guerrero AM, Torun B. Effective in vivo hydrolysis of milk lactose by beta-galactosidases in the presence of solid foods. Am J Clin Nutr 1985 Feb; 41(2):222-7. *Not relevant to key questions*

- 1918. Solomons NW, Guerrero AM, Torun B. Dietary manipulation of postprandial colonic lactose fermentation: II. Addition of exogenous, microbial beta-galactosidases at mealtime. Am J Clin Nutr 1985 Feb; 41(2):209-21. *Not relevant to key questions*
- 1919. Solomons NW, Guerrero AM, Torun B. Dietary manipulation of postprandial colonic lactose fermentation: I. Effect of solid foods in a meal. Am J Clin Nutr 1985 Feb; 41(2):199-208. Not relevant to key questions
- 1920. Solomons NW, Rosenthal A. Intestinal metabolism of a random-bonded polyglucose bulking agent in humans: In vitro and in vivo studies of hydrogen evolution. J. Lab. Clin. Med. Vol 105; 1985: 585-92. *Not relevant to key questions*
- 1921. Solomons NW, Torun B, Caballero B, et al. The effect of dietary lactose on the early recovery from protein-energy malnutrition. I. Clinical and anthropometric indices. Am J Clin Nutr 1984 Sep; 40(3):591-600. *Not relevant to key questions*
- 1922. Solomons NW, Viteri F, Rosenberg IH. Development of an interval sampling hydrogen (H2) breath test for carbohydrate malabsorption in children: evidence for a circadian pattern of breath H2 concentration. Pediatr Res 1978 Aug; 12(8):816-23. *Not relevant to key questions*
- 1923. Solomons NW, Viteri FE, Hamilton LH. Application of a simple gas chromatographic technique for measuring breath hydrogen. J Lab Clin Med 1977 Nov; 90(5):856-62. *Not relevant to key questions*
- 1924. Somayaji BN. Functional and metabolic effects of vagotomy and pyloroplasty. Q J Med 1970 Jul; 39(155):441-60. *Not relevant to key questions*
- 1925. Soontornchai S, Sirichakwal P, Puwastien P, et al. Lactitol tolerance in healthy Thai adults. European Journal of Nutrition 1999 Oct; 38(5):218-26. *Ineligible number of subjects*
- 1926. Southgate DA, Barrett IM. The intake and excretion of calorific constituents of milk by babies. The British journal of nutrition Vol 20; 1966: 363-72. *Not relevant to key questions*
- 1927. Sowers MF, Winterfeldt E. Lactose intolerance among Mexican Americans. Am J Clin Nutr 1975 Jul; 28(7):704-5. *Not relevant to key questions*
- 1928. Spanidou EP, Petrakis NL. Lactose intolerance in Greeks. Lancet 1972 Oct 21; 2(7782):872-3. *Not relevant to key questions*
- 1929. Sparks JW, Avery GB, Fletcher AB, et al. Parenteral galactose therapy in the glucoseintolerant premature infant. The Journal of pediatrics Vol 100; 1982: 255-9. *Not lactose intolerance study*
- 1930. Specker BL. Nutritional concerns of lactating women consuming vegetarian diets. Am J Clin Nutr 1994 May; 59(5 Suppl):1182S-6S. *Not eligible target population*
- 1931. Specker BL, Tsang RC, Ho M, et al. Effect of vegetarian diet on serum 1,25dihydroxyvitamin D concentrations during lactation. Obstet Gynecol 1987 Dec; 70(6):870-4. *Not eligible outcomes*

- 1932. Spencer J, Welbourn RB. Milk intolerance following gastric operations with special reference to lactase deficiency. Br J Surg 1968 Apr; 55(4):261-4. *Not relevant to key questions*
- 1933. Sperotto G, Barison EM, Baldacci ER, et al. Use of undiluted whole cow's milk is effective for the routine treatment of children with acute diarrhea and severe dehydration. Arq Gastroenterol Vol 35; 1998: 132-7. *Not relevant to key questions*
- 1934. Spicher T, Orgül S, Gugleta K, et al. The effect of losartan potassium on choroidal hemodynamics in healthy subjects. Journal of glaucoma Vol 11; 2002: 177-82. *Not lactose intolerance study*
- 1935. Spollett GR. Nutritional management of common gastrointestinal problems. Nurse practitioner forum 1994 Mar; 5(1):24-7. *Not relevant to key questions*
- 1936. Spoor TC, Hammer M, Belloso H. Traumatic hyphema. Failure of steroids to alter its course: a double-blind prospective study. Archives of ophthalmology Vol 98; 1980: 116-9. *Not lactose intolerance study*
- 1937. Srinivasan R, Minocha A. When to suspect lactose intolerance. Symptomatic, ethnic, and laboratory clues. Postgraduate Medicine 122-3, 1998 Sep; 104(3):109-11. *Not original research*
- 1938. St James-Roberts I. Infant crying and sleeping: helping parents to prevent and manage problems. Primary Care; Clinics in Office Practice 2008 viii; Sep; 35(3):547-67. *Review*
- 1939. Ståhlberg MR, Savilahti E. Infantile colic and feeding. Archives of disease in childhood Vol 61; 1986: 1232-3. *Not relevant to key questions*
- 1940. Stallings VA. Calcium and bone health in children: a review. Am J Ther 1997 Jul-Aug; 4(7-8):259-73. *Review*
- 1941. Stanfield JP. The diarrhoea--malnutrition circle. J Trop Pediatr Afr Child Health 1966 Dec; 12(3):53-4. *Not relevant to key questions*
- 1942. Stanley ED, Jackson GG, Dirda VA, et al. Effect of a topical interferon inducer on rhinovirus infections in volunteers. The Journal of infectious diseases Vol 133; 1976: A121-7. *Not lactose intolerance study*
- 1943. Stanton C, Gardiner G, Meehan H, et al. Market potential for probiotics. Am J Clin Nutr 2001 Feb; 73(2 Suppl):476S-83S. *Not relevant to key questions*
- 1944. Steen KH, Reeh PW, Kreysel HW. Topical acetylsalicylic, salicylic acid and indomethacin suppress pain from experimental tissue acidosis in human skin. Pain Vol 62; 1995: 339-47. *Not lactose intolerance study*
- 1945. Steen LSL, Southard KA, Law AS, et al. An evaluation of preoperative ibuprofen for treatment of pain associated with orthodontic separator placement. American journal of orthodontics and dentofacial orthopedics : official publication of the American Association of Orthodontists, its constituent societies, and the American Board of Orthodontics Vol 118; 2000: 629-35. *Not lactose intolerance study*

- 1946. Stegmann H, Kindermann W. Comparison of prolonged exercise tests at the individual anaerobic threshold and the fixed anaerobic threshold of 4 mmol.l(-1) lactate. International journal of sports medicine Vol 3; 1982: 105-10. *Not lactose intolerance study*
- 1947. Stemmermann GN, Nomura A, Chyou PH. The influence of dairy and nondairy calcium on subsite large-bowel cancer risk. Dis Colon Rectum 1990 Mar; 33(3):190-4. *Not eligible exposure*
- 1948. Stenström B. Oral contraception using a sequential method. A clinical investigation. Acta obstetricia et gynecologica Scandinavica Vol 47; 1968: 443-50. *Not lactose intolerance study*
- 1949. Stephenson LS. Helminth parasites, a major factor in malnutrition. World Health Forum 1994; 15(2):169-72. *No prevalence data*
- 1950. Stephenson LS, Latham MC. Rapid and portable methods of lactose tolerance test administration. Am J Clin Nutr 1975 Aug; 28(8):888-93. Not relevant to key questions
- 1951. Stephenson LS, Latham MC. Letter: Lactose tolerance tests as a predictor of milk tolerance. Am J Clin Nutr 1975 Feb; 28(2):86-8. *Not relevant to key questions*
- 1952. Stephenson LS, Latham MC, Jones DV. Milk consumption by black and by white pupils in two primary schools. J Am Diet Assoc 1977 Sep; 71(3):258-62. *Not relevant to key questions*
- 1953. Sterchi EE, Mills PR, Fransen JA, et al. Biogenesis of intestinal lactase-phlorizin hydrolase in adults with lactose intolerance. Evidence for reduced biosynthesis and slowed-down maturation in enterocytes. J Clin Invest 1990 Oct; 86(4):1329-37. *Not relevant to key questions*
- 1954. Sterky G, Freij L, Gobezi A, et al. Milk intolerance in young Ethiopian school children. Ethiop Med J 1973 Jan; 11(1):25-32. *Not relevant to key questions*
- 1955. Stoopler M, Frayer W, Alderman MH. Prevalence and persistence of lactose malabsorption among young jamaican children. American Journal of Clinical Nutrition 1974 Jul; 27(7):728-32. Subjects less than 4 years old
- 1956. Storer EH. Postvagotomy diarrhea. Surg Clin North Am 1976 Dec; 56(6):1461-8. Not relevant to key questions
- 1957. Stott JR, Barnes GR, Wright RJ, et al. The effect on motion sickness and oculomotor function of GR 38032F, a 5-HT3-receptor antagonist with anti-emetic properties. British journal of clinical pharmacology Vol 27; 1989: 147-57. *Not lactose intolerance study*
- 1958. Strand FT. Primary prevention of insulin-dependent diabetes mellitus: simple approaches using thermal modification of milk. Med Hypotheses 1994 Feb; 42(2):110-4. *Not relevant to key questions*
- 1959. Strandhagen E, Lia A, Lindstrand S, et al. Fermented milk (ropy milk) replacing regular milk reduces glycemic response and gastric emptying in healthy subjects. Scand. J. Nutr. Naringsforsk. Vol 38; 1994: 117-21. *Not relevant to key questions*

- 1960. Stratiki Z, Costalos C, Sevastiadou S, et al. The effect of a bifidobacter supplemented bovine milk on intestinal permeability of preterm infants. Early human development Vol 83; 2007: 575-9. *Not lactose intolerance*
- 1961. Strisciuglio P, Creek KE, Sly WS. Complementation, cross correction, and drug correction studies of combined beta-galactosidase neuraminidase deficiency in human fibroblasts. Pediatr Res 1984 Feb; 18(2):167-71. *Not relevant to key questions*
- 1962. Strocchi A, Corazza GR, Anania C, et al. Quality control study of H2 breath testing for the diagnosis of carbohydrate malabsorption in Italy. The "Tenue Club" Group.[see comment]. Italian Journal of Gastroenterology & Hepatology 1997 Apr; 29(2):122-7. *No prevalence data*
- 1963. Stryker JA, Bartholomew M. Failure of lactose-restricted diets to prevent radiation-induced diarrhea in patients undergoing whole pelvis irradiation. Int J Radiat Oncol Biol Phys 1986 May; 12(5):789-92. *Not relevant to key questions*
- 1964. Suarez F, Levitt M. Assessing food intolerance: don't lose control. Gut 1997 Nov; 41(5):715-6. *Not relevant to key questions*
- 1965. Suarez FL, Savaiano DA. Lactose digestion and tolerance in adult and elderly Asian-Americans. Am J Clin Nutr 1994 May; 59(5):1021-4. *Not relevant to key questions*
- 1966. Suarez FL, Savaiano DA, Levitt MD. Review article: the treatment of lactose intolerance. Aliment Pharmacol Ther 1995 Dec; 9(6):589-97. *Not relevant to key questions*
- 1967. Suarez FL, Springfield J, Furne JK, et al. Gas production in human ingesting a soybean flour derived from beans naturally low in oligosaccharides. The American journal of clinical nutrition Vol 69; 1999: 135-9. *Not lactose intolerance study*
- 1968. Suarez FL, Zumarraga LM, Furne JK, et al. Nutritional supplements used in weightreduction programs increase intestinal gas in persons who malabsorb lactose. J Am Diet Assoc 2001 Dec; 101(12):1447-52. *Not relevant to key questions*
- 1969. Sudarmo SM, Ranuh RG, Rochim A, et al. Management of infant diarrhea with highlactose probiotic-containing formula. The Southeast Asian journal of tropical medicine and public health Vol 34; 2003: 845-8. *Not eligible target population*
- 1970. Suharjono. Intestinal biopsy and coeliac disease. Paediatrica Indonesiana 1971 May-Jun; 11(3):116-34. *No prevalence data*
- 1971. Suharjono, Sunoto, Budiarso A, et al. Lactose malabsorption in "healthy" Indonesian preschool children. Paediatr Indones 1971 Nov-Dec; 11(6):251-4. *Not relevant to key questions*
- 1972. Sullivan PB. Food allergy and food intolerance in childhood. Indian Journal of Pediatrics 1999; 66(1 Suppl):S37-45. *No prevalence data*

- 1973. Sun HM, Qiao YD, Chen F, et al. The lactase gene -13910T allele can not predict the lactase-persistence phenotype in north China. Asia Pac J Clin Nutr 2007; 16(4):598-601. *Not relevant to key questions*
- 1974. Sun QQ, Xu SS, Pan JL, et al. Huperzine-A capsules enhance memory and learning performance in 34 pairs of matched adolescent students. Zhongguo yao li xue bao = Acta pharmacologica Sinica Vol 20; 1999: 601-3. *Not lactose intolerance study*
- 1975. Sung YF, Kutner MH, Cerine FC, et al. Comparison of the effects of acupuncture and codeine on postoperative dental pain. Anesthesia and analgesia Vol 56; 1977: 473-8. *Not lactose intolerance study*
- 1976. Sungkapalee T, Puntukosit P, Eunsuwan O, et al. Incidence and clinical manifestations of rotavirus infection among children with acute diarrhea admitted at Buri Ram Hospital, Thailand. Southeast Asian J Trop Med Public Health 2006 Nov; 37(6):1125-31. *Not relevant to key questions*
- 1977. Sunoto, Suharjono, Lembong CM, et al. Lactose loading test on protein calorie malnutrition. Paediatr Indones 1973 Feb; 13(2):43-8. Not relevant to key questions
- 1978. Sunoto, Suharjono, Mangiwa J, et al. Lactose intolerance in chronic diarrhea among Indonesian children. Paediatr Indones 1971 Sep-Oct; 11(5):1-6. *Not relevant to key questions*
- 1979. Sunoto S, Sutedjo. Two years study on sugar intolerance in Indonesian children. Paediatr Indones 1973 Sep-Oct; 13(9):241-9. *Not relevant to key questions*
- 1980. Sureda A, Batle JM, Tauler P, et al. Vitamin C supplementation influences the antioxidant response and nitric oxide handling of erythrocytes and lymphocytes to diving apnea. European journal of clinical nutrition Vol 60; 2006: 838-46. *Not lactose intolerance study*
- 1981. Surjone A, Sebodo T, Sunarto J, et al. Lactose intolerance among healthy adults. Paediatr Indones 1973 Feb; 13(2):49-54. *Not relevant to key questions*
- 1982. Surjono A, Surjantoro, Sadjimin T, et al. Lactose tolerance test on Indonesian newborn infants. Paediatr Indones 1973 Jan; 13(1):11-6. *Not relevant to key questions*
- 1983. Sussman S, Grossman M, Magoffin R, et al. Dexamethasone (16 alpha methyl, 9 alpha fluoroprednisolone) in obstructive respiratory tract infections in children. Pediatrics Vol 34; 1964: 851-5. *Not lactose intolerance study*
- 1984. Sutanto AH, Sa'at R, Siregar H. Steatorrhoea in acute enteritis. Paediatr Indones 1982 Nov-Dec; 22(11-12):217-21. *Not relevant to key questions*
- 1985. Sutedjo. Cow's milk (lactose) intolerance among Indonesian doctors of the Dr. Tjipto Mangunkusumo General Hospital and Medical School, University of Indonesia. Paediatr Indones 1971 Mar-Apr; 11(2):43-6. *Not relevant to key questions*
- 1986. Suter CB. Letter: Lactose malabsorption. Am J Clin Nutr 1975 Apr; 28(4):308-9. Not relevant to key questions

- 1987. Suthutvoravut U, Tontisirin K, Varavithya W, et al. Wheat extract and milk mixture as a milk substitute for children with milk intolerance. J Diarrhoeal Dis Res 1984 Sep; 2(3):168-72. *Not relevant to key questions*
- 1988. Sutnick MR. Vegetarian diets. Prim Care 1975 Jun; 2(2):309-15. Not relevant to key questions
- 1989. Sutton RE, Hamilton JR. Tolerance of young children with severe gastroenteritis to dietary lactose: a controlled study. Can Med Assoc J 1968 Nov 23; 99(20):980-2. *Not relevant to key questions*
- 1990. Suzuki K, Tanaka H, Yamanaka T, et al. The specificity of beta-galactosidase in the degradation of gangliosides. Adv Exp Med Biol 1980; 125:307-18. *Not relevant to key questions*
- 1991. Suzuki Y, Fukuoka K. Neuraminidase in mucolipidoses: normal activity in frozen autopsy tissues from three patients with I-cell disease and adult beta-galactosidase deficiency. Clin Chim Acta 1979 Dec 3; 99(2):107-12. *Not relevant to key questions*
- 1992. Suzuki Y, Fukuoka K, Sakuraba H, et al. Galatosialidosis (beta-galactosidaseneuraminidase deficiency): clinical and biochemical studies on 13 patients. Adv Exp Med Biol 1982; 152:241-51. *Not relevant to key questions*
- 1993. Suzuki Y, Sakuraba H, Hayashi K, et al. Beta-galactosidase-neuraminidase deficiency: restoration of beta-galactosidase activity by protease inhibitors. J Biochem 1981 Jul; 90(1):271-3. *Not relevant to key questions*
- 1994. Svennerholm L. Diagnosis of the sphingolipidoses with labelled natural substrates. Adv Exp Med Biol 1978; 101:689-706. *Not relevant to key questions*
- 1995. Svenonius E, Arborelius M, Wiberg R, et al. Prevention of exercise-induced asthma by drugs inhaled from metered aerosols. Allergy Vol 43; 1988: 252-7. *Not lactose intolerance study*
- 1996. Swagerty DL, Jr., Walling AD, Klein RM. Lactose intolerance. Am Fam Physician 2002 May 1; 65(9):1845-50. *Not relevant to key questions*
- 1997. Szajewska H, Kantecki M, Albrecht P, et al. Carbohydrate intolerance after acute gastroenteritis--a disappearing problem in Polish children. Acta Paediatrica 1997 Apr; 86(4):347-50. *Not original research*
- 1998. Szilagyi A. Review article: lactose--a potential prebiotic. Aliment Pharmacol Ther 2002 Sep; 16(9):1591-602. *Not relevant to key questions*
- 1999. Szilagyi A. Redefining lactose as a conditional prebiotic. Canadian Journal of Gastroenterology 2004 Mar; 18(3):163-7. *Review*
- 2000. Szilagyi A, Cohen A, Vinokuroff C, et al. Deadaption and readaptation with lactose, but no cross-adaptation to lactulose: a case of occult colonic bacterial adaptation. Can J Gastroenterol 2004 Nov; 18(11):677-80. *Not relevant to key questions*
- 2001. Szilagyi A, Lerman S, Barr RG, et al. Reversible lactose malabsorption and intolerance in Graves' disease. Clin Invest Med 1991 Jun; 14(3):188-97. *Not relevant to key questions*
- 2002. Szilagyi A, Malolepszy P, Hamard E, et al. Comparison of a real-time polymerase chain reaction assay for lactase genetic polymorphism with standard indirect tests for lactose maldigestion. Clin Gastroenterol Hepatol 2007 Feb; 5(2):192-6. *Not relevant to key questions*
- 2003. Szilagyi A, Malolepszy P, Yesovitch S, et al. Inverse dose effect of pretest dietary lactose intake on breath hydrogen results and symptoms in lactase nonpersistent subjects. Dig Dis Sci 2005 Nov; 50(11):2178-82. *Not relevant to key questions*
- 2004. Szilagyi A, Nathwani U, Vinokuroff C, et al. Evaluation of relationships among national

colorectal cancer mortality rates, genetic lactase non-persistence status, and per capita yearly milk and milk product consumption. Nutr Cancer 2006; 55(2):151-6. *Not eligible outcomes*

- 2005. Szilagyi A, Nathwani U, Vinokuroff C, et al. The effect of lactose maldigestion on the relationship between dairy food intake and colorectal cancer: a systematic review. Nutr Cancer 2006; 55(2):141-50. *Not eligible outcomes*
- 2006. Szilagyi A, Rivard J, Fokeeff K. Improved parameters of lactose maldigestion using lactulose. Dig Dis Sci 2001 Jul; 46(7):1509-19. *Not relevant to key questions*
- 2007. Szilagyi A, Salomon R, Martin M, et al. Lactose handling by women with lactose malabsorption is improved during pregnancy. Clin Invest Med 1996 Dec; 19(6):416-26. *Not relevant to key questions*
- 2008. Szilagyi A, Salomon R, Seidman E. Influence of loperamide on lactose handling and oralcaecal transit time. Aliment Pharmacol Ther 1996 Oct; 10(5):765-70. *Not relevant to key questions*
- 2009. Szilagyi A, Torchinsky A, Calacone A. Possible therapeutic use of loperamide for symptoms of lactose intolerance. Can J Gastroenterol 2000 Jul-Aug; 14(7):581-7. *Not relevant to key questions*
- 2010. Szustkiewicz C, Demetriou J. Detection of some clinically important carbohydrates in plasma and urine by means of thin-layer chromatography. Clin Chim Acta 1971 May; 32(3):355-9. *Not relevant to key questions*
- 2011. Tadesse K, Leung DT, Yuen RC. The status of lactose absorption in Hong Kong Chinese children. Acta Paediatrica 1992 Aug; 81(8):598-600. *Not original research*
- 2012. Tadesse K, Smith D, Eastwood MA. Breath hydrogen (H2) and methane (CH4) excretion patterns in normal man and in clinical practice. Quarterly Journal of Experimental Physiology Vol 65; 1980: 85-97. *Not relevant to key questions*
- 2013. Tag CG, Oberkanins C, Kriegshauser G, et al. Evaluation of a novel reverse-hybridization StripAssay for typing DNA variants useful in diagnosis of adult-type hypolactasia. Clin Chim Acta 2008 Jun; 392(1-2):58-62. *Not relevant to key questions*
- 2014. Taif B. Myths about milk. J Pract Nurs 1975 Nov; 25(11):16-7. Not relevant to key questions

- 2015. Tamir I, Levtow O, Dolizki F, et al. Changes in plasma free fatty acid concentration following oral lactose tolerance tests as a test for lactose absorption in infants and children. Am J Dig Dis 1974 Aug; 19(8):745-50. *Not relevant to key questions*
- 2016. Tamm A. Management of lactose intolerance. Scand J Gastroenterol Suppl 1994; 202:55-63. *Not relevant to key questions*
- 2017. Tamura A, Shiomi T, Hachiya S, et al. Low activities of intestinal lactase suppress the early phase absorption of soy isoflavones in Japanese adults. Clin Nutr 2008 Apr; 27(2):248-53. *Not relevant to key questions*
- 2018. Tandon R, Mandell H, Spiro HM, et al. Lactose intolerance in Jewish patients with ulcerative colitis. Am J Dig Dis 1971 Sep; 16(9):845-8. *Not relevant to key questions*
- 2019. Tandon RK, Goel U, Mukherjee SN, et al. Lactose intolerance during pregnancy in different Indian communities. Indian J Med Res 1977 Jul; 66(1):33-8. *Not relevant to key questions*
- 2020. Tandon RK, Joshi YK, Singh DS, et al. Lactose intolerance in North and South Indians. Am J Clin Nutr 1981 May; 34(5):943-6. *Not relevant to key questions*
- 2021. Tangpricha V, Koutkia P, Rieke SM, et al. Fortification of orange juice with vitamin D: a novel approach for enhancing vitamin D nutritional health. The American journal of clinical nutrition Vol 77; 2003: 1478-83. *Not lactose intolerance study*
- 2022. Tari MG, Mancino M, Monti G. Immunotherapy by inhalation of allergen in powder in house dust allergic asthma--a double-blind study. Journal of investigational allergology & clinical immunology : official organ of the International Association of Asthmology (INTERASMA) and Sociedad Latinoamericana de Alergia e Inmunología Vol 2; 1992: 59-67. *Not lactose intolerance study*
- 2023. Tarlo SM, Broder I. Tartrazine and benzoate challenge and dietary avoidance in chronic asthma. Clinical Allergy Vol 12; 1982: 303-12. *Not lactose intolerance study*
- 2024. Tarshish P, Bernstein J, Tobin JN, et al. Treatment of mesangiocapillary glomerulonephritis with alternate-day prednisone--a report of the International Study of Kidney Disease in Children. Pediatric nephrology (Berlin, Germany) Vol 6; 1992: 123-30. *Not lactose intolerance study*
- 2025. Tasman-Jones C. Medium chain triglycerides in the therapy of small bowel Crohn's disease. N Z Med J 1971 Apr; 73(467):214-5. *Not relevant to key questions*
- 2026. Taylan B, Capan Y, Guven O, et al. Design and evaluation of sustained-release and buccal adhesive propranolol hydrochloride tablets. Journal of Controlled Release. Vol 38; 1996: 11-20. *Not lactose intolerance study*
- 2027. Taylor C. Lactose intolerance in infants. Nursing Times 2006 Apr 25-May 1; 102(17):43-4. *Not original research*

- 2028. Taylor C, Hodgson K, Sharpstone D, et al. The prevalence and severity of intestinal disaccharidase deficiency in human immunodeficiency virus-infected subjects. Scandinavian journal of gastroenterology Vol 35; 2000: 599-606. *Not lactose intolerance study*
- 2029. Taylor D, O'Toole K, Auble T, et al. The psychometric and cardiac effects of pseudoephedrine and antihistamines in the hyperbaric environment. South Pacific Underwater Medicine Society Journal Vol 31; 2001: 50-7. *Not lactose intolerance study*
- 2030. Taylor HA, Stevenson RE, Parks SE. Beta-galactosidase deficiency: studies of two patients with prolonged survival. American Journal of Medical Genetics 1980; 5(3):235-45. *Ineligible number of subjects*
- 2031. Teegarden D, Lyle RM, Proulx WR, et al. Previous milk consumption is associated with greater bone density in young women. Am J Clin Nutr 1999 May; 69(5):1014-7. *not eligible outcomes*
- 2032. Teesalu S, Vihalemm T, Vaasa IO. Nutrition in prevention of osteoporosis. Scandinavian Journal of Rheumatology Supplement 1996 discussion 83; 103:81-2. *Not relevant to key questions*
- 2033. Tepper BJ, Trail AC, Shaffer SE. Diet and physical activity in restrained eaters. Appetite 1996 Aug; 27(1):51-64. *Not relevant to key questions*
- 2034. Terezhalmy GT, Bottomley WK, Pelleu GB. The use of water-soluble bioflavonoidascorbic acid complex in the treatment of recurrent herpes labialis. Oral surgery, oral medicine, and oral pathology Vol 45; 1978: 56-62. *Not lactose intolerance study*
- 2035. Terrio K, Auld GW. Osteoporosis knowledge, calcium intake, and weight-bearing physical activity in three age groups of women. J Community Health 2002 Oct; 27(5):307-20. *Not eligible target population*
- 2036. Tesar R, Notelovitz M, Shim E, et al. Axial and peripheral bone density and nutrient intakes of postmenopausal vegetarian and omnivorous women. Am J Clin Nutr 1992 Oct; 56(4):699-704. *Not eligible exposure*
- 2037. Teuri U, Vapaatalo H, Korpela R. Fructooligosaccharides and lactulose cause more symptoms in lactose maldigesters and subjects with pseudohypolactasia than in control lactose digesters. Am J Clin Nutr 1999 May; 69(5):973-9. *Not relevant to key questions*
- 2038. Theofilopoulos N, Szabadi E, Bradshaw CM. Comparison of the effects of ranitidine, cimetidine and thioridazine on psychomotor functions in healthy volunteers. Br J Clin Pharmacol Vol 18; 1984: 135-44. *Not lactose intolerance study*
- 2039. Tholstrup T, Høy CE, Andersen LN, et al. Does fat in milk, butter and cheese affect blood lipids and cholesterol differently? Journal of the American College of Nutrition Vol 23; 2004: 169-76. *Not lactose intolerance study*
- 2040. Thomas E, von Unruh GE, Hesse A. Influence of a low- and a high-oxalate vegetarian diet on intestinal oxalate absorption and urinary excretion. Eur J Clin Nutr 2008 Sep; 62(9):1090-7. *Not eligible outcomes*
- 2041. Thomas FB, Caldwell JH, Greenberger NJ. Steatorrhea in thyrotoxicosis. Relation to hypermotility and excessive dietary fat. Ann Intern Med 1973 May; 78(5):669-75. *Not eligible target population*
- 2042. Thomas S, Walker-Smith JA, Senewiratne B, et al. Age dependency of the lactase persistence and lactase restriction phenotypes among children in Sri Lanka and Britain. Journal of Tropical Pediatrics 1990 Apr; 36(2):80-5. *Not population based study*
- 2043. Thompson D, Bailey DM, Hill J, et al. Prolonged vitamin C supplementation and recovery from eccentric exercise. European journal of applied physiology Vol 92; 2004: 133-8. *Not*

lactose intolerance study

- 2044. Thompson D, Williams C, McGregor SJ, et al. Prolonged vitamin C supplementation and recovery from demanding exercise. International journal of sport nutrition and exercise metabolism Vol 11; 2001: 466-81. *Not lactose intolerance study*
- 2045. Thompson JR, Sanders I. Lactose-barium small bowel study. Efficacy as a screening method. Am J Roentgenol Radium Ther Nucl Med 1971 Oct; 113(2):255-7. Not relevant to key questions
- 2046. Thompson JR, Sanders I. Lactose-barium small bowel study. Efficacy as a screening method. Am J Roentgenol Radium Ther Nucl Med 1972 Oct; 116(2):276-8. *Not relevant to key questions*
- 2047. Thompson M, Anderson M. Studies of gastrointestinal blood loss during ibuprofen therapy. Rheumatology and physical medicine Vol 10; 1970: Suppl 10:104-7. *Not lactose intolerance study*
- 2048. Thompson SJ, Leigh L, Christensen R, et al. Immediate neurocognitive effects of methylphenidate on learning-impaired survivors of childhood cancer. Journal of clinical oncology : official journal of the American Society of Clinical Oncology Vol 19; 2001: 1802-8. Not lactose intolerance study
- 2049. Thong-Ngam D, Suwangool P, Prempracha J, et al. Lactose intolerance and intestinal villi morphology in Thai people. Journal of the Medical Association of Thailand 2001 Aug; 84(8):1090-6. *Ineligible number of subjects*
- 2050. Thoren P, Wallin A, Whitehead PJ, et al. The effect of different concentrations of lactose powder on the airway function of adult asthmatics. Respiratory medicine Vol 95; 2001: 870-5. Not lactose intolerance study
- 2051. Thorne MG, Bradbeer WH. Disodium chromoglycate in the treatment of perennial allergic rhinitis. Acta allergologica Vol 27; 1972: 307-20. *Not lactose intolerance study*
- 2052. Tillotson JL, Grandits GA, Bartsch GE, et al. Chapter 10. Relation of dietary carbohydrates to blood lipids in the special intervention and usual care groups in the Multiple Risk Factor Intervention Trial. American Journal of Clinical Nutrition Vol 65; 1997: 314s-26s. *Not lactose intolerance study*

- 2053. Ting CW, Wu TC, Hwang B. Hydrogen breath test with physiological dose of lactose in children and adolescents. J Singapore Paediatr Soc 1987; 29 Suppl 1:170-1. *Not relevant to key questions*
- 2054. Tinmouth J, Kandel G, Tomlinson G, et al. The effect of dairy product ingestion on human immunodeficiency virus-related diarrhea in a sample of predominantly gay men: a randomized, controlled, double-blind, crossover trial. Archives of internal medicine Vol 166; 2006: 1178-83. *Not relevant to key questions*
- 2055. Tishkoff SA, Reed FA, Ranciaro A, et al. Convergent adaptation of human lactase persistence in Africa and Europe. Nat Genet 2007 Jan; 39(1):31-40. *Not relevant to key questions*
- 2056. Toaff R, Ashkenazi H, Schwartz A, et al. Effects of oestrogen and progestagen on the composition of human milk. Journal of reproduction and fertility Vol 19; 1969: 475-82. *Not lactose intolerance study*
- 2057. Tolboom JJ, Kabir H, Molatseli P, et al. Lactose malabsorption and giardiasis in Basotho school children. Acta Paediatrica Scandinavica 1987 Jan; 76(1):60-5. *Ineligible number of subjects*
- 2058. Tolboom JJ, Moteete M, Kabir H, et al. Incomplete lactose absorption from breast milk during acute gastroenteritis. Acta Paediatr Scand 1986 Jan; 75(1):151-5. *Not relevant to key questions*
- 2059. Tolboom JJ, Ralitapole-Maruping AP, Mothebe M, et al. Carbohydrate malabsorption in children with severe protein energy malnutrition. Trop Geogr Med 1984 Dec; 36(4):355-65. *Not relevant to key questions*
- 2060. Tolliver BA, Jackson MS, Jackson KL, et al. Does lactose maldigestion really play a role in the irritable bowel? J Clin Gastroenterol 1996 Jul; 23(1):15-7. *Not relevant to key questions*
- 2061. Tontisirin K, Tejavej A, Siripoonya P, et al. Effect of phototherapy on nutrients utilization in newborn infants with jaundice. Journal of the Medical Association of Thailand = Chotmaihet thangphaet Vol 72; 1989: 177-82. *Not lactose intolerance study*
- 2062. Tootla R, Kotru G, Connolly MA, et al. Asthma inhalers and subsurface enamel demineralisation: an in situ pilot study. European journal of paediatric dentistry : official journal of European Academy of Paediatric Dentistry Vol 6; 2005: 139-43. *Not lactose intolerance study*
- 2063. Tootla R, Toumba KJ, Duggal MS. An evaluation of the acidogenic potential of asthma inhalers. Archives of oral biology Vol 49; 2004: 275-83. *Not lactose intolerance study*
- 2064. Tormo R, Bertaccini A, Conde M, et al. Methane and hydrogen exhalation in normal children and in lactose malabsorption. Early Hum Dev 2001 Nov; 65 Suppl:S165-72. *Not relevant to key questions*
- 2065. Torun B, Solomons NW, Caballero B, et al. The effect of dietary lactose on the early recovery from protein-energy malnutrition. II. Indices of nutrient absorption. Am J Clin Nutr 1984 Sep; 40(3):601-10. *Not eligible target population*

- 2066. Torun B, Solomons NW, Viteri FE. Lactose malabsorption and lactose intolerance: implications for general milk consumption. Arch Latinoam Nutr 1979 Dec; 29(4):445-94. *Not relevant to key questions*
- 2067. Toseland PA. Specific determination of plasma and urinary lactose. J Clin Pathol 1968 Jan; 21(1):112-3. *Not relevant to key questions*
- 2068. Touhami M, Boudraa G, Mary JY, et al. [Clinical consequences of replacing milk with yogurt in persistent infantile diarrhea]. Annales de pédiatrie Vol 39; 1992: 79-86. *Not relevant to key questions*
- 2069. Treem WR, Ahsan N, Sullivan B, et al. Evaluation of liquid yeast-derived sucrase enzyme replacement in patients with sucrase-isomaltase deficiency. Gastroenterology Vol 105; 1993: 1061-8. *Not lactose intolerance study*
- 2070. Tremaine WJ, Newcomer AD, Riggs BL, et al. Calcium absorption from milk in lactasedeficient and lactase-sufficient adults. Dig Dis Sci 1986 Apr; 31(4):376-8. *Not eligible outcomes*
- 2071. Trinchieri A, Nespoli R, Ostini F, et al. A study of dietary calcium and other nutrients in idiopathic renal calcium stone formers with low bone mineral content. Journal of Urology 1998 Mar; 159(3):654-7. *Not eligible target population*
- 2072. Tripp-Reimer T, Pollack RB. Lactase deficiency. Nursing 1977 Nov; 7(11):82, 5. Not relevant to key questions
- 2073. Troelsen JT, Olsen J, Moller J, et al. An upstream polymorphism associated with lactase persistence has increased enhancer activity. Gastroenterology 2003 Dec; 125(6):1686-94. *Not relevant to key questions*
- 2074. Troncon LE, de Oliveira RB, Collares EF, et al. Gastric emptying of lactose and glucosegalactose in patients with low intestinal lactase activity. Arq Gastroenterol 1983 Jan-Mar; 20(1):8-12. *Not relevant to key questions*
- 2075. Troncone R, Caputo N, Florio G, et al. Increased intestinal sugar permeability after challenge in children with cow's milk allergy or intolerance. Allergy 1994 Mar; 49(3):142-6. *Not relevant to key questions*
- 2076. Truelove SC. Medical management of ulcerative colitis. Br Med J 1968 Jun 8; 2(5605):605-7. *Not relevant to key questions*
- 2077. Truesdell DD, Acosta PB. Feeding the vegan infant and child. J Am Diet Assoc 1985 Jul; 85(7):837-40. *Review*
- 2078. Truesdell DD, Whitney EN, Acosta PB. Nutrients in vegetarian foods. J Am Diet Assoc 1984 Jan; 84(1):28-35. *Review*
- 2079. Tsega E, Endeshaw Y, Mengesha B, et al. The role of milk and lactose intolerance in Ethiopian patients with non-ulcer dyspepsia: a case control study. Ethiop Med J 1989 Jul; 27(3):135-45. *Not relevant to key questions*

- 2080. Tsuchiya J, Barreto R, Okura R, et al. Single-blind follow-up study on the effectiveness of a symbiotic preparation in irritable bowel syndrome. Chinese journal of digestive diseases Vol 5; 2004: 169-74. *Not lactose intolerance study*
- 2081. Tsuji S, Yamada T, Ariga T, et al. Carrier detection of sialidosis with partial betagalactosidase deficiency by the assay of lysosomal sialidase in lymphocytes. Ann Neurol 1984 Feb; 15(2):181-3. *Not relevant to key questions*
- 2082. Tuncbilek E, Turun R, Say B. Lactose intolerance in Turkey. Lancet 1973 Jul 21; 2(7821):151. Not relevant to key questions
- 2083. Tuohy KM, Ziemer CJ, Klinder A, et al. A human volunteer study to determine the prebiotic effects of lactulose powder on human colonic microbiota. Microbial Ecology in Health & Disease Vol 14; 2002: 165-73. *Not lactose intolerance study*
- 2084. Turner SJ, Daly T, Hourigan JA, et al. Utilization of a low-lactose milk. Am J Clin Nutr 1976 Jul; 29(7):739-44. *Not relevant to key questions*
- 2085. Turner-McGrievy GM, Barnard ND, Cohen J, et al. Changes in nutrient intake and dietary quality among participants with type 2 diabetes following a low-fat vegan diet or a conventional diabetes diet for 22 weeks. J Am Diet Assoc 2008 Oct; 108(10):1636-45. *Not relevant to key questions*
- 2086. Turner-McGrievy GM, Barnard ND, Scialli AR, et al. Effects of a low-fat vegan diet and a Step II diet on macro- and micronutrient intakes in overweight postmenopausal women. Nutrition 2004 Sep; 20(9):738-46. *Not relevant to key questions*
- 2087. Tursi A, Brandimarte G, Giorgetti G. High prevalence of small intestinal bacterial overgrowth in celiac patients with persistence of gastrointestinal symptoms after gluten withdrawal.[see comment]. American Journal of Gastroenterology 2003 Apr; 98(4):839-43. *Ineligible number of subjects*
- 2088. Tursi A, Brandimarte G, Giorgetti GM, et al. Transient lactose malabsorption in patients affected by symptomatic uncomplicated diverticular disease of the colon. Digestive Diseases & Sciences 2006 Mar; 51(3):461-5. *Ineligible number of subjects*
- 2089. Tylavsky FA, Anderson JJ. Dietary factors in bone health of elderly lactoovovegetarian and omnivorous women. Am J Clin Nutr 1988 Sep; 48(3 Suppl):842-9. *Not target population*
- 2090. Ulrich CM, Georgiou CC, Snow-Harter CM, et al. Bone mineral density in motherdaughter pairs: relations to lifetime exercise, lifetime milk consumption, and calcium supplements. Am J Clin Nutr 1996 Jan; 63(1):72-9. *not eligible outcomes*
- 2091. Urbach KF. Hypnotic properties of amitriptyline: comparison with secobarbital. Anesthesia and analgesia Vol 46; 1967: 835-42. *Not lactose intolerance study*
- 2092. Uribe M. Lactose to treat acute and chronic portal systemic encephalopathy. Hepatic encephalopathy in chronic liver failure: Plenum Press; 1984: 279-85. *Not lactose intolerance study*

- 2093. Uribe M, Berthier JM, Lewis H, et al. Lactose enemas plus placebo tablets vs. neomycin tablets plus starch enemas in acute portal systemic encephalopathy. A double-blind randomized controlled study. Gastroenterology Vol 81; 1981: 101-6. *Not lactose intolerance study*
- 2094. Uribe M, Campollo O, Vargas F, et al. Acidifying enemas (lactitol and lactose) vs. nonacidifying enemas (tap water) to treat acute portal-systemic encephalopathy: a doubleblind, randomized clinical trial. Hepatology (Baltimore, Md.) Vol 7; 1987: 639-43. *Not lactose intolerance study*
- 2095. Uribe M, Lewis H, Moreno J, et al. Successful use of lactose enemas in acute portal systemic encephalopathy (PSE). A double blind controlled trial. Gastroenterology Vol 79; 1980: 1061. *Not lactose intolerance study*
- 2096. Uribe M, Marquez MA, Garcia-Ramos G, et al. Treatment of chronic portal-systemic encephalopathy with lactose in lactase-deficient patients. Digestive Diseases & Sciences 1980 Dec; 25(12):924-8. *No prevalence data*
- 2097. Uribe M, Morán S, Poo JL, et al. Beneficial effect of carbohydrate maldigestion induced by a disaccharidase inhibitor (AO-128) in the treatment of chronic portal-systemic encephalopathy. A double-blind, randomized, controlled trial. Scandinavian journal of gastroenterology Vol 33; 1998: 1099-106. *Not lactose intolerance study*
- 2098. Uribe M, Toledo H, Perez F, et al. Lactitol, a second-generation disaccharide for treatment of chronic portal-systemic encephalopathy. A double-blind, crossover, randomized clinical trial. Digestive diseases and sciences Vol 32; 1987: 1345-53. *Not lactose intolerance study*
- 2099. Uribe-Esquivel M, Moran S, Poo JL, et al. In vitro and in vivo lactose and lactulose effects on colonic fermentation and portal-systemic encephalopathy parameters. Scand J Gastroenterol Suppl 1997; 222:49-52. *Not relevant to key questions*
- 2100. Vakil DV, Ayiomamitis A, Nizami N, et al. A double-blind comparative study of pelletized cromolyn versus cromolyn blend in the treatment of asthma. The Journal of asthma : official journal of the Association for the Care of Asthma Vol 22; 1985: 279-84. *Not lactose intolerance study*
- 2101. Valman HB. Chronic diarrhoea. Br Med J (Clin Res Ed) 1981 Jun 27; 282(6282):2120-2. Not relevant to key questions
- 2102. Valsecchi R, Tribbia G, Rossi A, et al. Pseudo-cross-reactivity between aspirin and tartrazine. G Ital Dermatol Venereol Vol 123; 1988: 177-80. *Not lactose intolerance study*
- 2103. van Assendelft AH. Bronchospasm induced by vanillin and lactose. European journal of respiratory diseases Vol 65; 1984: 468-72. *Not lactose intolerance study*

- 2104. Van Beers EH, Einerhand AW, Taminiau JA, et al. Pediatric duodenal biopsies: mucosal morphology and glycohydrolase expression do not change along the duodenum. Journal of Pediatric Gastroenterology & Nutrition 1998 Feb; 26(2):186-93. *No prevalence data*
- 2105. Van Beers EH, Rings EH, Taminiau JA, et al. Regulation of lactase and sucrase-isomaltase gene expression in the duodenum during childhood. Journal of Pediatric Gastroenterology & Nutrition 1998 Jul; 27(1):37-46. *No prevalence data*
- 2106. Van Bever HP, Von Berg A, Schmidt P, et al. Safety and efficacy of fenoterol/ipratropium lactose based powder capsules compared to fenoterol/ipratropium MDI in pediatric patients with asthma [abstract]. European Respiratory Journal Supplement Vol 12; 1998: 89s. *Not lactose intolerance study*
- 2107. Van Biervliet S, Eggermont E, Marien P, et al. Combined impact of mucosal damage and of cystic fibrosis on the small intestinal brush border enzyme activities. Acta Clinica Belgica 2003 Jul-Aug; 58(4):220-4. *Ineligible number of subjects*
- 2108. Van den Driessche M, Veereman-Wauters G. Functional foods in pediatrics. Acta Gastroenterol Belg 2002 Jan-Mar; 65(1):45-51. *Not relevant to key questions*
- 2109. van der Horst GT, Kleijer WJ, Hoogeveen AT, et al. Morquio B syndrome: a primary defect in beta-galactosidase. Am J Med Genet 1983 Oct; 16(2):261-75. *Not relevant to key questions*
- 2110. van der Klei-van Moorsel JM, Douwes AC, van Oeveren JP. New principle for estimation of hydrogen in expired air. Eur J Pediatr 1984 Feb; 141(4):221-4. *Not relevant to key questions*
- 2111. Van Diggelen OP, Schram AW, Sinnott ML, et al. Turnover of beta-galactosidase in fibroblasts from patients with genetically different types of beta-galactosidase deficiency. Biochem J 1981 Oct 15; 200(1):143-51. Not relevant to key questions
- 2112. van Faassen A, Hazen MJ, van den Brandt PA, et al. Bile acids and pH values in total feces and in fecal water from habitually omnivorous and vegetarian subjects. Am J Clin Nutr 1993 Dec; 58(6):917-22. *Not eligible outcomes*
- 2113. van Staveren WA, Dhuyvetter JH, Bons A, et al. Food consumption and height/weight status of Dutch preschool children on alternative diets. J Am Diet Assoc 1985 Dec; 85(12):1579-84. Not relevant to key questions
- 2114. VandenBergh MF, DeMan SA, Witteman JC, et al. Physical activity, calcium intake, and bone mineral content in children in The Netherlands. J Epidemiol Community Health 1995 Jun; 49(3):299-304. *not eligible outcomes*
- 2115. Varavithya W, Valyasevi A, Charuchinda S. Lactose malabsorption in Thai infants. Journal of Pediatrics 1971 Apr; 78(4):710-5. *Subjects less than 4 years old*

- 2116. Varavithya W, Valyasevi A, Manu P, et al. Lactose malabsorption in Thai infants and children: effect of prolonged milk feeding. Southeast Asian J Trop Med Public Health 1976 Dec; 7(4):591-5. *Not relevant to key questions*
- 2117. Varea V, de Carpi JM, Puig C, et al. Malabsorption of carbohydrates and depression in children and adolescents. Journal of Pediatric Gastroenterology & Nutrition 2005 May; 40(5):561-5. *No prevalence data*
- 2118. Varela-Moreiras G, Antoine JM, Ruiz-Roso B, et al. Effects of yogurt and fermented-thenpasteurized milk on lactose absorption in an institutionalized elderly group. Journal of the American College of Nutrition 1992 Apr; 11(2):168-71. *No prevalence data*
- 2119. Vásquez-Garibay E, Stein K, Kratzsch J, et al. Effect of nucleotide intake and nutritional recovery on insulin-like growth factor I and other hormonal biomarkers in severely malnourished children. The British journal of nutrition Vol 96; 2006: 683-90. *Not lactose intolerance study*
- 2120. Vatn MH, Mogstad TE, Gjone E. A prospective study of patients with uncharacteristic abdominal disorders. Scand J Gastroenterol 1985 May; 20(4):407-14. *Not eligible target population*
- 2121. Vazquez B, Amador A. Radiological diagnosis of lactose intolerance in children with chronic diarrhoea. Acta Paediatr Acad Sci Hung 1973; 14(1):51-61. *Not relevant to key questions*
- 2122. Vega-Franco L, Meza C, Romero JL, et al. Breath hydrogen test in children with giardiasis. J Pediatr Gastroenterol Nutr 1987 May-Jun; 6(3):365-8. *Not relevant to key questions*
- 2123. Veligati LN, Treem WR, Sullivan B, et al. Delta 10 ppm versus delta 20 ppm: a reappraisal of diagnostic criteria for breath hydrogen testing in children. Am J Gastroenterol 1994 May; 89(5):758-61. *Not relevant to key questions*
- 2124. Venderley AM, Campbell WW. Vegetarian diets: nutritional considerations for athletes. Sports Med 2006; 36(4):293-305. *Review*
- 2125. Ventura A, Pineschi A, Tasso M. Cow's milk intolerance and abdominal surgery: a puzzling connection. Helvetica Paediatrica Acta 1986 Mar; 41(6):487-94. *Ineligible number of subjects*
- 2126. Verger P, Garnier-Sagne I, Leblanc JC. Identification of risk groups for intake of food chemicals. Regul Toxicol Pharmacol 1999 Oct; 30(2 Pt 2):S103-8. *Not eligible outcomes*
- 2127. Verkasalo M, Kuitunen P, Savilahti E, et al. Changing pattern of cow's milk intolerance. An analysis of the occurrence and clinical course in the 60s and mid-70s. Acta Paediatrica Scandinavica 1981; 70(3):289-95. *Ineligible number of subjects*
- 2128. Verma M, Saxena S. Lactose intolerance in children with protein-energy malnutrition. Indian J Pediatr 1980 Jul-Aug; 47(387):273-7. *Not relevant to key questions*

- 2129. Vernia P, Camillo MD, Marinaro V, et al. Effect of predominant methanogenic flora on the outcome of lactose breath test in irritable bowel syndrome patients. European Journal of Clinical Nutrition 2003 Sep; 57(9):1116-9. *No prevalence data*
- 2130. Vernia P, Frandina C, Bilotta T, et al. Sorbitol malabsorption and nonspecific abdominal symptoms in type II diabetes. Metabolism: Clinical & Experimental Vol 44; 1995: 796-9. *Not lactose intolerance study*
- 2131. Vernia P, Ricciardi MR, Frandina C, et al. Lactose malabsorption and irritable bowel syndrome. Effect of a long-term lactose-free diet. Italian Journal of Gastroenterology 1995 Apr; 27(3):117-21. *No prevalence data*
- 2132. Verwimp JJ, Bindels JG, Barents M, et al. Symptomatology and growth in infants with cow's milk protein intolerance using two different whey-protein hydrolysate based formulas in a Primary Health Care setting. European journal of clinical nutrition Vol 49; 1995: S39-48. *Not relevant to key questions*
- 2133. Vesa T, Marteau P, Briet F, et al. Role of the Viscosity of Therapeutic Milk on Digestibility and Tolerance of Lactose in Adults with Hypolactasia [abstract]. Gut Vol 39; 1996: A169. Not relevant to key questions
- 2134. Vesa TH, Marteau P, Korpela R. Lactose intolerance. Journal of the American College of Nutrition 2000 Apr; 19(2 Suppl):165S-75S. *Not original research*
- 2135. Vesa TH, Marteau P, Zidi S, et al. Digestion and Tolerance of Lactose from Yoghurt and Semi-Solid Fermented Diary Products - Is Bacterial Lactase Important? [abstract]. Gut Vol 39; 1996: A169. Not relevant to key questions
- 2136. Vesa TH, Marteau PR, Briet FB, et al. Raising milk energy content retards gastric emptying of lactose in lactose-intolerant humans with little effect on lactose digestion. J Nutr 1997 Dec; 127(12):2316-20. Not relevant to key questions
- 2137. Vesa TH, Marteau PR, Briet FB, et al. Effects of milk viscosity on gastric emptying and lactose intolerance in lactose maldigesters. Am J Clin Nutr 1997 Jul; 66(1):123-6. *Not relevant to key questions*
- 2138. Vesa TH, Seppo LM, Marteau PR, et al. Role of irritable bowel syndrome in subjective lactose intolerance. Am J Clin Nutr 1998 Apr; 67(4):710-5. *Not relevant to key questions*
- 2139. Vetvik K, Schrumpf E, Mowinckel P, et al. Effects of omeprazole and eradication of Helicobacter pylori on gastric and duodenal mucosal enzyme activities and DNA in duodenal ulcer patients. Scandinavian journal of gastroenterology Vol 29; 1994: 995-1000. *Not lactose intolerance study*
- 2140. Viall C, Porcelli K, Teran JC, et al. A double-blind clinical trial comparing the gastrointestinal side effects of two enteral feeding formulas. JPEN. Journal of parenteral and enteral nutrition Vol 14; 1990: 265-9. *Not lactose intolerance study*

- 2141. Vidgren M, Karkkainen A, Karjalainen P, et al. Effect of powder inhaler design on drug deposition in the respiratory tract. International Journal of Pharmaceutics Vol 42; 1988: 211-6. Not lactose intolerance study
- 2142. Vidgren P, Vidgren M, Laurikainen K, et al. In vitro deposition and clinical efficacy of two sodium cromoglycate inhalation powders. International journal of clinical pharmacology, therapy, and toxicology Vol 29; 1991: 108-12. *Not lactose intolerance study*
- 2143. Vienna A, Biondi G. Culture and biology: surnames in evaluating genetic relationships among the ethnic minorities of Southern Italy and Sicily. Coll Antropol 2001 Jun; 25(1):189-93. Not relevant to key questions
- 2144. Vigna GB, Costantini F, Aldini G, et al. Effect of a standardized grape seed extract on lowdensity lipoprotein susceptibility to oxidation in heavy smokers. Metabolism: clinical and experimental Vol 52; 2003: 1250-7. *Not lactose intolerance study*
- 2145. Villani RG, Gannon J, Self M, et al. L-Carnitine supplementation combined with aerobic training does not promote weight loss in moderately obese women. International journal of sport nutrition and exercise metabolism Vol 10; 2000: 199-207. *Not lactose intolerance study*
- 2146. Villar J, Kestler E, Castillo P, et al. Improved lactose digestion during pregnancy: a case of physiologic adaptation? Obstetrics & Gynecology 1988 May; 71(5):697-700. Secondary lactose intolerance
- 2147. Vince JD. Diarrhoea in children in Papua New Guinea. P N G Med J 1995 Dec; 38(4):262-71. *Not relevant to key questions*
- 2148. Vissing J, Quistorff B, Haller RG. Effect of fuels on exercise capacity in muscle phosphoglycerate mutase deficiency. Archives of neurology Vol 62; 2005: 1440-3. *Not lactose intolerance study*
- 2149. Vitek V, Vitek K, Cowley RA. Increased urinary excretion of lactose in brain injury. Surg Forum 1973; 24:429-31. *Not relevant to key questions*
- 2150. Vivatvakin B, Jongpipatvanich S, Harikul S, et al. Control study of oral rehydration solution (ORS)/ORS + dioctahedral smectite in hospitalized Thai infants with acute secretory diarrhea. The Southeast Asian journal of tropical medicine and public health Vol 23; 1992: 414-9. *Not lactose intolerance study*
- 2151. Vivatvakin B, Kowitdamrong E. Randomized control trial of live Lactobacillus acidophilus plus Bifidobacterium infantis in treatment of infantile acute watery diarrhea. Journal of the Medical Association of Thailand = Chotmaihet thangphaet Vol 89; 2006: S126-33. *Not lactose intolerance study*
- 2152. Vlachos P, Liakakos D, Boviatsi E. Letter: Childhood lactose intolerance. N Engl J Med 1976 Jan 15; 294(3):163-4. *Not relevant to key questions*
- 2153. Vogelsang H, Ferenci P, Frotz S, et al. Acidic colonic microclimate--possible reason for false negative hydrogen breath tests. Gut 1988 Jan; 29(1):21-6. *Not relevant to key questions*
- 2154. Volpe R, Niittynen L, Korpela R, et al. Effects of yoghurt enriched with plant sterols on serum lipids in patients with moderate hypercholesterolaemia. The British journal of nutrition Vol 86; 2001: 233-9. *Not lactose intolerance study*
- 2155. von Scheele C. Levodopa in restless legs. Lancet Vol 2; 1986: 426-7. *Not lactose intolerance study*
- 2156. von Tirpitz C, Kohn C, Steinkamp M, et al. Lactose intolerance in active Crohn's disease: clinical value of duodenal lactase analysis. J Clin Gastroenterol 2002 Jan; 34(1):49-53. *Not eligible target population*
- 2157. von Wright A, Salminen S. Probiotics: established effects and open questions. Eur J

Gastroenterol Hepatol 1999 Nov; 11(11):1195-8. Not relevant to key questions

- 2158. Vonk RJ, Lin Y, Koetse HA, et al. Lactose (mal)digestion evaluated by the 13C-lactose digestion test. European Journal of Clinical Investigation 2000 Feb; 30(2):140-6. *No prevalence data*
- 2159. Vonk RJ, Priebe MG, Koetse HA, et al. Lactose intolerance: analysis of underlying factors. Eur J Clin Invest 2003 Jan; 33(1):70-5. *Not relevant to key questions*
- 2160. Vonk RJ, Stellaard F, Hoekstra H, et al. 13C carbohydrate breath tests. Gut 1998 Nov; 43 Suppl 3:S20-2. *Not relevant to key questions*
- 2161. Vukovich MD, Sharp RL, Kesl LD, et al. Effects of a low-dose amino acid supplement on adaptations to cycling training in untrained individuals. International journal of sport nutrition Vol 7; 1997: 298-309. *Not lactose intolerance study*
- 2162. Vyhmeister IB, Register UD, Sonnenberg LM. Safe vegetarian diets for children. Pediatr Clin North Am 1977 Feb; 24(1):203-10. *Review*
- 2163. Wagh MG, Ghooi RB, Shetty RK. Lactose intolerance; physiological, clinical and therapeutic considerations. Indian J Pediatr 1984 Nov-Dec; 51(413):671-81. *Not relevant to key questions*
- 2164. Waickman FJ. Food hypersensitivity allergy or malabsorption. Laryngoscope 1977 May; 87(5 Pt 1):661-4. *Not relevant to key questions*
- 2165. Wald A, Chandra R, Fisher SE, et al. Lactose malabsorption in recurrent abdominal pain of childhood. Journal of Pediatrics 1982 Jan; 100(1):65-8. *Ineligible number of subjects*
- 2166. Waldmann A, Koschizke JW, Leitzmann C, et al. Dietary intakes and lifestyle factors of a vegan population in Germany: results from the German Vegan Study. Eur J Clin Nutr 2003 Aug; 57(8):947-55. Not relevant to key questions
- 2167. Walike BC, Walike JW. Lactose content of tube feeding diets as a cause of diarrhea. Laryngoscope 1973 Jul; 83(7):1109-15. *Not relevant to key questions*
- 2168. Walike BC, Walike JW. Relative lactose intolerance. A clinical study of tube-fed patients. JAMA 1977 Aug 29; 238(9):948-51. *Not relevant to key questions*

- 2169. Walker AC, Harry JG. A survey of diarrhoeal disease in malnourished aboriginal children. Med J Aust 1972 Apr 29; 1(18):904-11. *Not relevant to key questions*
- 2170. Walker-Smith J, Barnard J, Bhutta Z, et al. Chronic diarrhea and malabsorption (including short gut syndrome): Working Group Report of the First World Congress of Pediatric Gastroenterology, Hepatology, and Nutrition. J Pediatr Gastroenterol Nutr 2002; 35 Suppl 2:S98-105. *Not relevant to key questions*
- 2171. Walker-Smith JA. Cow's milk intolerance as a cause of postenteritis diarrhoea. J Pediatr Gastroenterol Nutr 1982; 1(2):163-73. *Not relevant to key questions*
- 2172. Walker-Smith JA, Bowdler JD. The role of radiology in the diagnosis of lactose intolerance in childhood. Gut 1969 Jan; 10(1):78-9. *Not relevant to key questions*
- 2173. Wall CR, Webster J, Quirk P, et al. The nutritional management of acute diarrhea in young infants: effect of carbohydrate ingested. Journal of Pediatric Gastroenterology & Nutrition 1994 Aug; 19(2):170-4. *Not relevant to key questions*
- 2174. Wallace D, Grieco MH. Double-blind, cross-over study of cromolyn sodium inhibition of exercise-induced bronchospasm in adults. Annals of Allergy Vol 37; 1976: 153-63. *Not lactose intolerance study*
- 2175. Wallin A, Sandstrom T. Bronchoconstriction due to inhaled lactose dry powder? [Abstract]. European Respiratory Journal. Supplement. Vol 8; 1995: 426s. Not lactose intolerance study
- 2176. Walsh NE, Ramamurthy S, Schoenfeld L, et al. Analgesic effectiveness of D-phenylalanine in chronic pain patients. Archives of physical medicine and rehabilitation Vol 67; 1986: 436-9. Not lactose intolerance study
- 2177. Wanderer AA, St PJP, Ellis EF. Primary acquired cold urticaria. Double-blind comparative study of treatment with cyproheptadine, chlorpheniramine, and placebo. Archives of dermatology Vol 113; 1977: 1375-7. *Not lactose intolerance study*
- 2178. Wang Y, Harvey CB, Hollox EJ, et al. The genetically programmed down-regulation of lactase in children. Gastroenterology 1998 Jun; 114(6):1230-6. *Ineligible number of subjects*
- 2179. Wang Y, Harvey CB, Pratt WS, et al. The lactase persistence/non-persistence polymorphism is controlled by a cis-acting element. Hum Mol Genet 1995 Apr; 4(4):657-62. *Not relevant to key questions*
- 2180. Wang YF, Chiu JS, Chuang MH, et al. Bone mineral density of vegetarian and nonvegetarian adults in Taiwan. Asia Pac J Clin Nutr 2008; 17(1):101-6. *Not eligible exposure*
- 2181. Wapnick S. Milk and lactose intolerance following distal small bowel resection. Am J Clin Nutr 1972 Jul; 25(7):655-60. Not relevant to key questions

- 2182. Ward RJ, Abraham R, McFadyen IR, et al. Assessment of trace metal intake and status in a Gujerati pregnant Asian population and their influence on the outcome of pregnancy. Br J Obstet Gynaecol 1988 Jul; 95(7):676-82. *Not eligible outcomes*
- 2183. Warner J, Brooks SE, James WP, et al. Juvenile dermatitis herpetiformis in Jamaica: clinical and gastrointestinal features. Br J Dermatol 1972 Mar; 86(3):226-37. *Not relevant to key questions*
- 2184. Warren S, Taylor G, Smith J, et al. Gamma scintigraphic evaluation of a novel budesonide dry powder inhaler using a validated radiolabeling technique. Journal of aerosol medicine : the official journal of the International Society for Aerosols in Medicine Vol 15; 2002: 15-25. *Not lactose intolerance study*
- 2185. Waud JP, Matthews SB, Campbell AK. Measurement of breath hydrogen and methane, together with lactase genotype, defines the current best practice for investigation of lactose sensitivity. Ann Clin Biochem 2008 Jan; 45(Pt 1):50-8. *Not relevant to key questions*
- 2186. Weaver CM, McCabe LD, McCabe GP, et al. Bone mineral and predictors of bone mass in white, Hispanic, and Asian early pubertal girls. Calcif Tissue Int 2007 Nov; 81(5):352-63. *Not eligible exposure/outcomes*
- 2187. Weaver CM, Plawecki KL. Dietary calcium: adequacy of a vegetarian diet. Am J Clin Nutr 1994 May; 59(5 Suppl):1238S-41S. *Review*
- 2188. Weaver CM, Proulx WR, Heaney R. Choices for achieving adequate dietary calcium with a vegetarian diet. Am J Clin Nutr 1999 Sep; 70(3 Suppl):543S-8S. *Not eligible outcomes*
- 2189. Weber K, Barth C, Schuler D, et al. [Activation of CFTR-dependent chloride channels by tiotropium bromide]. Atemwegs- und Lungenkrankheiten Vol 30; 2004: 38-42. *Not lactose intolerance study*
- 2190. Weber W, Michaelis K, Luckow V, et al. Pharmacokinetics and bioavailability of pentaerithrityl tetranitrate and two of its metabolites. Arzneimittel-Forschung Vol 45; 1995: 781-4. Not lactose intolerance study
- 2191. Wedlake L, Thomas K, McGough C, et al. Small bowel bacterial overgrowth and lactose intolerance during radical pelvic radiotherapy: An observational study. European Journal of Cancer 2008 Oct; 44(15):2212-7. *No prevalence data*
- 2192. Wehrli SL, Berry GT, Palmieri M, et al. Urinary galactonate in patients with galactosemia: quantitation by nuclear magnetic resonance spectroscopy. Pediatric research 1997 Dec; 42(6):855-61. Not relevant to key questions
- 2193. Weinberg RB. Apolipoprotein A-IV-2 allele: association of its worldwide distribution with adult persistence of lactase and speculation on its function and origin. Genetic Epidemiology 1999 Nov; 17(4):285-97. *No prevalence data*

- 2194. Weiskirchen R, Tag CG, Mengsteab S, et al. Pitfalls in LightCycler diagnosis of the singlenucleotide polymorphism 13.9 kb upstream of the lactase gene that is associated with adulttype hypolactasia. Clin Chim Acta 2007 Sep; 384(1-2):93-8. *Not relevant to key questions*
- 2195. Weiss HJ, Aledort LM. Impaired platelet-connective-tissue reaction in man after aspirin ingestion. Lancet Vol 2; 1967: 495-7. *Not lactose intolerance study*
- 2196. Weiss KM. The unkindest cup. Lancet 2004 May 8; 363(9420):1489-90. Not relevant to key questions
- 2197. Weiss PA. Does milk cause cancer? Clin J Oncol Nurs 2008 Apr; 12(2):359-60. Not relevant to key questions
- 2198. Weiss RG, Stryker JA. 14C-lactose breath tests during pelvic radiotherapy: the effect of the amount of small bowel irradiated. Radiology 1982 Feb; 142(2):507-10. *Not relevant to key questions*
- 2199. Weizman Z. [Evaluation of a new Israel infant soy formula]. Harefuah Vol 120; 1991: 374-6. Not relevant to key questions
- 2200. Welsh JD. On the lactose tolerance test. Gastroenterology 1966 Sep; 51(3):445-6. Not relevant to key questions
- 2201. Welsh JD. Commentary. Am J Dig Dis 1967 Apr; 12(4):424-5. Not relevant to key questions
- 2202. Welsh JD. Diet therapy in adult lactose malabsorption: present practices. American Journal of Clinical Nutrition 1978 Apr; 31(4):592-6. *Not relevant to key questions*
- 2203. Welsh JD, Cassidy D, Prigatano GP, et al. Chronic hepatic encephalopathy treated with oral lactose in a patient with lactose malabsorption. N Engl J Med 1974 Aug 1; 291(5):240-1. *Not relevant to key questions*
- 2204. Welsh JD, Griffiths WJ. Breath hydrogen test after oral lactose in postgastrectomy patients. Am J Clin Nutr 1980 Nov; 33(11):2324-7. *Not relevant to key questions*
- 2205. Welsh JD, Hall WH. Gastric emptying of lactose and milk in subjects with lactose malabsorption. Am J Dig Dis 1977 Dec; 22(12):1060-3. *Not relevant to key questions*
- 2206. Welsh JD, Langdon DE. Lactose to treat hepatic encephalopathy in patient with lactose malabsorption. N Engl J Med 1972 Feb 24; 286(8):436. *Not relevant to key questions*
- 2207. Welsh JD, Payne DL, Manion C, et al. Interval sampling of breath hydrogen (H2) as an index of lactose malabsorption in lactase-deficient subjects. Dig Dis Sci 1981 Aug; 26(8):681-5. *Not relevant to key questions*
- 2208. Welsh JD, Poley JR, Bhatia M, et al. Intestinal disaccharidase activities in relation to age, race, and mucosal damage. Gastroenterology 1978 Nov; 75(5):847-55. *No prevalence data*
- 2209. Welsh JD, Porter MG. Reversible secondary disaccharidase deficiency. Am J Dis Child 1967 Jun; 113(6):716-20. *Not relevant to key questions*

- 2210. Welsh JD, Rohrer GV, Drewry R, et al. Human intestinal disaccharidase activity. II. Diseases of the small intestine and deficiency states. Arch Intern Med 1966 Apr; 117(4):495-503. *Not relevant to key questions*
- 2211. Welsh JD, Rohrer GV, Walker A. Human intestinal disaccharidase activity. I. Normal individuals. Arch Intern Med 1966 Apr; 117(4):488-94. *Not relevant to key questions*
- 2212. Welsh JD, Shaw RW, Walker A. Isolated lactase deficiency producing postgastrectomy milk intolerance. Ann Intern Med 1966 Jun; 64(6):1253-8. *Not relevant to key questions*
- 2213. Wemmer U. [Nutrition in infant enteritis]. Fortschritte der Medizin Vol 95; 1977: 94-8, 102. *Not relevant to key questions*
- 2214. Wen CP. Milk programs. Am J Public Health 1973 Aug; 63(8):669-71. Not relevant to key questions
- 2215. Wendland BE, Greenwood CE, Weinberg I, et al. Malnutrition in institutionalized seniors: the iatrogenic component. Journal of the American Geriatrics Society 2003 Jan; 51(1):85-90. *Not relevant to key questions*
- 2216. Werner I. Hospital food and possibilities of its improvement. Clinical aspects. Bibl Nutr Dieta 1973; (19):86-92. *Not eligible target population*
- 2217. Weser E, Rubin W, Ross L, et al. Lactase deficiency in patients with the "irritable-colon syndrome". N Engl J Med 1965 Nov 11; 273(20):1070-5. *Not relevant to key questions*
- 2218. Westman EC, Behm FM, Rose JE. Airway sensory replacement combined with nicotine replacement for smoking cessation. A randomized, placebo-controlled trial using a citric acid inhaler. Chest Vol 107; 1995: 1358-64. *Not lactose intolerance study*
- 2219. Wharton B, Howells G, Phillips I. Diarrhoea in kwashiorkor. Br Med J 1968 Dec 7; 4(5631):608-11. Not relevant to key questions
- 2220. Whitcomb JE, Findling JW, Raff H, et al. Randomized trial of oral hydrocortisone and its effect on emergency physicians during night duty. WMJ : official publication of the State Medical Society of Wisconsin Vol 99; 2000: 37-41, 6. *Not lactose intolerance study*
- 2221. Whitehead RG. Lowered energy intake and dietary macronutrient balance: potential consequences for micronutrient status. Nutr Rev 1995 Sep; 53(9 Pt 2):S2-8. *Review*
- 2222. Whitehead WE, Bosmajian L, Zonderman AB, et al. Symptoms of psychologic distress associated with irritable bowel syndrome. Comparison of community and medical clinic samples. Gastroenterology 1988 Sep; 95(3):709-14. *Not relevant to key questions*
- 2223. Whitehead WE, Holtkotter B, Enck P, et al. Tolerance for rectosigmoid distention in irritable bowel syndrome. Gastroenterology 1990 May; 98(5 Pt 1):1187-92. Not relevant to key questions

- 2224. Wiecha JM, Fink AK, Wiecha J, et al. Differences in dietary patterns of Vietnamese, white, African-American, and Hispanic adolescents in Worcester, Mass. J Am Diet Assoc 2001 Feb; 101(2):248-51. *Not relevant to key questions*
- 2225. Wigg AE, Prest C, Slobodian P, et al. A system for improving vitamin D nutrition in residential care. The Medical journal of Australia Vol 185; 2006: 195-8. *Not lactose intolerance study*
- 2226. Wilkin JK, Fortner G, Reinhardt LA, et al. Prostaglandins and nicotinate-provoked increase in cutaneous blood flow. Clinical pharmacology and therapeutics Vol 38; 1985: 273-7. *Not lactose intolerance study*
- 2227. Wilkinson AW. The starving newborn baby. Proc Nutr Soc 1969 Mar; 28(1):61-6. Not relevant to key questions
- 2228. Williams CA, Macdonald I. Serum galactose levels in lactose-intolerant persons receiving a galactose:glucose mixture. Hum Nutr Clin Nutr 1982; 36(2):149-53. *Not relevant to key questions*
- 2229. Williams CA, Phillips T, Macdonald I. The influence of glucose on serum galactose levels in man. Metabolism: Clinical & Experimental Vol 32; 1983: 250-6. *Not lactose intolerance study*
- 2230. Williams CN, Dickson RC. Cholestyramine and medium-chain triglyceride in prolonged management of patients subjected to ileal resection or bypass. Canadian Medical Association Journal 1972 Oct 7; 107(7):626-31. *No prevalence data*
- 2231. Williams EJ, Irvine WT. Functional and metabolic effects of total and selective vagotomy. Lancet 1966 May 14; 1(7446):1053-7. *Not relevant to key questions*
- 2232. Willumsen JF, Darling JC, Kitundu JA, et al. Dietary management of acute diarrhoea in children: effect of fermented and amylase-digested weaning foods on intestinal permeability. Journal of pediatric gastroenterology and nutrition Vol 24; 1997: 235-41. *Not lactose intolerance study*
- 2233. Wilmers MJ, Young WF, Valman HB. Acute infective gastroenteritis. Br Med J 1969 May 31; 2(5656):573. *Not relevant to key questions*
- 2234. Wilson J, Riedel G. Lactose intolerance. Can Nurse 1984 Nov; 80(10):27-9. Not relevant to key questions
- 2235. Wilson L, Taylor JD, Nash CW, et al. The combined effects of ethanol and amphetamine sulfate on performance of human subjects. Canadian Medical Association journal Vol 94; 1966: 478-84. *Not lactose intolerance study*
- 2236. Wirth FH, Numerof B, Pleban P, et al. Effect of lactose on mineral absorption in preterm infants. The Journal of pediatrics Vol 117; 1990: 283-7. *Not eligible target population*
- 2237. Wisuthsarewong W, Viravan S. Diagnostic criteria for atopic dermatitis in Thai children. Journal of the Medical Association of Thailand 2004 Dec; 87(12):1496-500. *No prevalence data*

- 2238. Wittenberg DF, Moosa A. Lactose maldigestion: increased age-related prevalence in institutionalized children. Journal of Pediatric Gastroenterology & Nutrition 1990 Nov; 11(4):489-95. *Ineligible number of subjects*
- 2239. Wittenberg DF, Moosa A. Lactose maldigestion--age-specific prevalence in black and Indian children. South African Medical Journal Suid-Afrikaanse Tydskrif Vir Geneeskunde 1990 Oct 20; 78(8):470-2. *Ineligible number of subjects*
- 2240. Wittenberg DF, Moosa A. The practical significance of lactose maldigestion in institutionalised black children. South African Medical Journal Suid-Afrikaanse Tydskrif Vir Geneeskunde 1991 Jan 19; 79(2):70-2. *Ineligible number of subjects*
- 2241. Wolever TMS, Wong GS, Kenshole A, et al. Lactose in the diabetic diet: A comparison with other carbohydrates. Nutrition Research Vol 5; 1985: 1335-45. *Not relevant to key questions*
- 2242. Wolfe BE, Metzger ED, Jimerson DC. Comparison of the effects of amino acid mixture and placebo on plasma tryptophan to large neutral amino acid ratio. Life sciences Vol 56; 1995: 1395-400. *Not lactose intolerance study*
- 2243. Wolfe BE, Metzger ED, Jimerson DC. Eating Behavior, Serotonin and Tryptophan Depletion. 149th Annual Meeting of the American Psychiatric Association. New York, New York, USA. 4-9th May, 1996.; 1996. *Not lactose intolerance study*
- 2244. Wong FH, Yeung CY, Fung KW, et al. Breath hydrogen (H2) analysis in southern Chinese children and infants by gas chromatography and a novel automatic sampling system. Singapore Med J 1996 Feb; 37(1):72-81. *Not relevant to key questions*
- 2245. Woo J, Kwok T, Ho SC, et al. Nutritional status of elderly Chinese vegetarians. Age Ageing 1998 Jul; 27(4):455-61. *Not relevant to key questions*
- 2246. Wood RJ, Hanssen DA. Effect of milk and lactose on zinc absorption in lactose-intolerant postmenopausal women. J Nutr 1988 Aug; 118(8):982-6. *Not eligible outcomes*
- 2247. Woodd-Walker RB, Hansen JD, Saunders SJ. The in vitro uptake of lysine and alanine by human jejunal mucosa in protein-calorie malnutrition, in gastroenteritis and after neomycin. Acta Paediatr Scand 1972 Mar; 61(2):140-4. *Not relevant to key questions*
- 2248. Woods RK, Weiner JM, Abramson M, et al. Do dairy products induce bronchoconstriction in adults with asthma? Journal of Allergy & Clinical Immunology 1998 Jan; 101(1 Pt 1):45-50. Not relevant to key questions
- 2249. Woods RK, Weiner JM, Thien F, et al. The effects of monosodium glutamate in adults with asthma who perceive themselves to be monosodium glutamate-intolerant. The Journal of allergy and clinical immunology Vol 101; 1998: 762-71. *Not lactose intolerance study*

- 2250. Woods RK, Weiner JM, Thien F, et al. Respiratory pathophysiologic responses the effects of monosodium glutamate in adults with asthma who perceive themselves to be monosodium glutamate-intolerant. Journal of Allergy and Clinical Immunology Vol 101; 1998: 762-71. *Not lactose intolerance study*
- 2251. Woolf GM, Miller C, Kurian R, et al. Diet for patients with a short bowel: high fat or high carbohydrate? Gastroenterology Vol 84; 1983: 823-8. *Not lactose intolerance study*
- 2252. Woolf GM, Miller C, Kurian R, et al. Nutritional absorption in short bowel syndrome. Evaluation of fluid, calorie, and divalent cation requirements. Digestive Diseases & Sciences 1987 Jan; 32(1):8-15. Not relevant to key questions
- 2253. Wooten WJ, Price W. Consensus report of the National Medical Association. The role of dairy and dairy nutrients in the diet of African Americans. J Natl Med Assoc 2004 Dec; 96(12 Suppl):5S-31S. *Concensus report*
- 2254. Wu VT, Brochetti D, Duncan SE. Sensory characteristics and acceptability of lactosereduced baked custards made with an egg substitute. J Am Diet Assoc 1998 Dec; 98(12):1467-9. Not relevant to key questions
- 2255. Wutzke KD, Heine WE, Plath C, et al. Evaluation of oro-coecal transit time: A comparison of the lactose-[13C, 15N]ureide 13CO2- and the lactulose H2-breath test in humans. European Journal of Clinical Nutrition Vol 51; 1997: 11-9. *Not relevant to key questions*
- 2256. Wutzke KD, Schütt M. The duration of enzyme induction in orocaecal transit time measurements. European journal of clinical nutrition Vol 61; 2007: 1162-6. *Not lactose intolerance*
- 2257. Wynckel A, Jaisser F, Wong T, et al. Intestinal absorption of calcium from yogurt in lactase-deficient subjects. Reprod Nutr Dev 1991; 31(4):411-8. *Not eligible outcomes*
- 2258. Wytock DH, DiPalma JA. All yogurts are not created equal. Am J Clin Nutr 1988 Mar; 47(3):454-7. *Not relevant to key questions*
- 2259. Xiao SD, Zhang DZ, Lu H, et al. Multicenter, randomized, controlled trial of heat-killed Lactobacillus acidophilus LB in patients with chronic diarrhea. Advances in therapy Vol 20; 2003: 253-60. *Not lactose intolerance study*
- 2260. Xu SS, Cai ZY, Qu ZW, et al. Huperzine-A in capsules and tablets for treating patients with Alzheimer disease. Zhongguo yao li xue bao = Acta pharmacologica Sinica Vol 20; 1999: 486-90. *Not lactose intolerance study*
- 2261. Yabuuchi H, Okada S, Nishigaki M, et al. Studies on the pathogenesis of mucolipidosis. Monogr Hum Genet 1978; 10:27-31. *Not relevant to key questions*
- 2262. Yadrick MM, Halling JF, Beyer PL, et al. Comparison of the effects of diets high and low in simple sugars on bowel function in healthy, lactose-tolerant men. Journal of the American Dietetic Association Vol 92; 1992: 1121-3. *Not lactose intolerance study*
- 2263. Yahata H, Saito M, Sendo T, et al. Prophylactic effect of pemirolast, an antiallergic agent, against hypersensitivity reactions to paclitaxel in patients with ovarian cancer. International journal of cancer. Journal international du cancer Vol 118; 2006: 2636-8. *Not lactose intolerance study*
- 2264. Yale SH, Liu K. Echinacea purpurea therapy for the treatment of the common cold: a randomized, double-blind, placebo-controlled clinical trial. Archives of internal medicine Vol 164; 2004: 1237-41. *Not lactose intolerance study*
- 2265. Yamagata S, Ishikawa M, Wada T, et al. A Multicenter Double Blind Study of Carbenoxolone Sodium for Patients with Gastric Ulcer in Japan, Evaluated by Group Comparison with Nonparametric Analysis. Rinsho Hyoka (Clinical Evaluation) Vol 4; 1976:

247-69. Not lactose intolerance study

- 2266. Yamagata S, Ishimori A, Sat H, et al. Clinical course of peptic ulcer and the effect of pharmacotherapy:--multi-institutional double-blind controlled study. Gastroenterologia Japonica Vol 10; 1975: 323-41. *Not lactose intolerance study*
- 2267. Yanaka A, Zhang S, Sato D, et al. Geranylgeranylacetone protects the human gastric mucosa from diclofenac-induced injury via induction of heat shock protein 70. Digestion Vol 75; 2007: 148-55. *Not lactose intolerance study*
- 2268. Yáñez L, Jung H, Garza-Flores J, et al. Norethisterone-cholesterol eutectic mixture as an oral sustained-release hormonal preparation: bioequivalence study in humans. Contraception Vol 37; 1988: 349-57. *Not lactose intolerance study*
- 2269. Yang WH, Purchase EC, Rivington RN. Positive skin tests and Prausnitz-Küstner reactions in metabisulfite-sensitive subjects. The Journal of allergy and clinical immunology Vol 78; 1986: 443-9. *Not lactose intolerance study*
- 2270. Yano K, Heilbrun LK, Wasnich RD, et al. The relationship between diet and bone mineral content of multiple skeletal sites in elderly Japanese-American men and women living in Hawaii. Am J Clin Nutr 1985 Nov; 42(5):877-88. *Correlation coefficient*
- 2271. Yao XH, Kong BQ, Yan JX, et al. Lactose tolerance test by hydrogen breath method in Chinese. Chin Med J (Engl) 1987 Apr; 100(4):316-8. *Not relevant to key questions*
- 2272. Yap I, Berris B, Kang JY, et al. Lactase deficiency in Singapore-born and Canadian-born Chinese. Digestive Diseases & Sciences 1989 Jul; 34(7):1085-8. *Ineligible number of subjects*
- 2273. Yeh TF, Srinivasan G, Harris V, et al. Hydrocortisone therapy in meconium aspiration syndrome: a controlled study. The Journal of pediatrics Vol 90; 1977: 140-3. *Not lactose intolerance study*

- 2274. Yeoh E, Horowitz M, Russo A, et al. A retrospective study of the effects of pelvic irradiation for carcinoma of the cervix on gastrointestinal function. International Journal of Radiation Oncology, Biology, Physics 1993 May 20; 26(2):229-37. *Ineligible number of subjects*
- 2275. Yeoh E, Horowitz M, Russo A, et al. The effects of abdominal irradiation for seminoma of the testis on gastrointestinal function. J Gastroenterol Hepatol Vol 10; 1995: 125-30. *Not lactose intolerance study*
- 2276. Yeoh E, Horowitz M, Russo A, et al. Effect of pelvic irradiation on gastrointestinal function: a prospective longitudinal study. American Journal of Medicine 1993 Oct; 95(4):397-406. *Ineligible number of subjects*
- 2277. Yeoh EK, Horowitz M, Russo A, et al. Gastrointestinal function in chronic radiation enteritis--effects of loperamide-N-oxide. Gut Vol 34; 1993: 476-82. *Not lactose intolerance study*
- 2278. Yesovitch R, Cohen A, Szilagyi A. Failure to improve parameters of lactose maldigestion using the multiprobiotic product VSL3 in lactose maldigesters: a pilot study. Can J Gastroenterol 2004 Feb; 18(2):83-6. *Not relevant to key questions*
- 2279. Yeung CY, Ma YP, Wong FH, et al. Automatic end-expiratory air sampling device for breath hydrogen test in infants. Lancet 1991 Jan 12; 337(8733):90-3. *Not relevant to key questions*
- 2280. Yip I, Go VL, DeShields S, et al. Liquid meal replacements and glycemic control in obese type 2 diabetes patients. Obesity research Vol 9; 2001: 341s-7s. *Not lactose intolerance study*
- 2281. Yolken RH, Hart W, Oung I, et al. Gastrointestinal dysfunction and disaccharide intolerance in children infected with human immunodeficiency virus. Journal of Pediatrics 1991 Mar; 118(3):359-63. *No prevalence data*
- 2282. Yoshida Y, Sasaki G, Goto S, et al. Studies on the etiology of milk intolerance in Japanese adults. Gastroenterol Jpn 1975; 10(1):29-34. *Not relevant to key questions*
- 2283. Young DS. High pressure column chromatography of carbohydrates in the clinical laboratory. Am J Clin Pathol 1970 May; 53(5):803-10. *Not relevant to key questions*
- 2284. Young EA. Jonathan E. Rhoads Lecture. Medicine, nutrition, and patient care: a panoramic view. Jpen: Journal of Parenteral & Enteral Nutrition 1994 Sep-Oct; 18(5):387-95. Not original research
- 2285. Youngstedt SD, O'Connor PJ, Crabbe JB, et al. The influence of acute exercise on sleep following high caffeine intake. Physiology & behavior Vol 68; 2000: 563-70. *Not lactose intolerance study*
- 2286. Yudkoff M, Cohn RM, Segal S. Errors of carbohydrate metabolism in infants and children: a survey. Clin Pediatr (Phila) 1978 Nov; 17(11):820-8. *Not relevant to key questions*

- 2287. Zemel MB. Calcium utilization: effect of varying level and source of dietary protein. Am J Clin Nutr 1988 Sep; 48(3 Suppl):880-3. *Comment*
- 2288. Zhang Y, Ojima T, Murata C. Calcium intake pattern among Japanese women across five stages of health behavior change. J Epidemiol 2007 Mar; 17(2):45-53. *Not eligible outcomes*
- 2289. Zheng JJ, Gong ZL, Xue LS, et al. Lactose malabsorption and its ethnic differences in Hans and Uygurs. Chin Med J (Engl) 1988 Apr; 101(4):284-6. *Not relevant to key questions*
- 2290. Zhong Y, Priebe MG, Vonk RJ, et al. The role of colonic microbiota in lactose intolerance. Dig Dis Sci 2004 Jan; 49(1):78-83. *Not relevant to key questions*
- 2291. Zimmerman CL, O'Connell MB, Soria I. The effects of urine pH modification on the pharmacokinetics and pharmacodynamics of phenylpropanolamine. Pharmaceutical research Vol 7; 1990: 96-102. *Not lactose intolerance study*

- 2292. Zittermann A, Bock P, Drummer C, et al. Lactose does not enhance calcium bioavailability in lactose-tolerant, healthy adults. The American journal of clinical nutrition Vol 71; 2000: 931-6. *Not eligible outcomes*
- 2293. Zuccato E, Andreoletti M, Bozzani A, et al. Respiratory excretion of hydrogen and methane in Italian subjects after ingestion of lactose and milk. Eur J Clin Invest 1983 Jun; 13(3):261-6. *Not relevant to key questions*
- 2294. Zuin G, Fontana M, Monti S, et al. Malabsorption of different lactose loads in children with human immunodeficiency virus infection. Journal of Pediatric Gastroenterology & Nutrition 1992 Nov; 15(4):408-12. *Ineligible number of subjects*
- 2295. Zweig MH, Robertson EA. Why we need better test evaluations. Clinical Chemistry 1982 Jun; 28(6):1272-6. *No prevalence data*

Appendix D. Evidence Tables

Table D1. Observational studies of lactose intolerance or malabsorption in association	
with patient outcomes	D-2
Table D2. Association between low dairy Ca++ intake and bone fractures	.D-20
Table D3. Association between lactose intake and genetic polymorphism or self reported	
lactose intolerance	D-21
Table D4. Association between low lactose diets, lactose intolerance or malabsorption,	
and clinical symptoms	D-22
Table D5. Gains in osteodensitometric values in prepubertal boys consuming low lactose	
diet (74% of the recommended daily Ca++ intake) after interventions with	
dairy foods (1,607 vs. 747mg/day of Ca++)	.D-24
Table D6. Association between lactose intake and metabolism and bone mineral density	
(BMD, g/cm2)	D-25
Table D7. Association between lactose intake and metabolism and bone density (BD)	.D-31
Table D8. Evidence table for blinded lactose intolerance treatment studies: Questions 3	
and 4	.D-32
References for Appendix D	.D-69

Study	Subjects	Diagnosis and Control for Bias	Comments
Alhava, 1977 ¹ Country: Finland Population: Adults Source: The Outpatient Clinic in the University of Central Hospital, Kuopio Study design: Cross-sectional	Inclusion: Adults with documented positive lactose intolerance test and healthy controls Exclusion: General malabsorption, rheumatoid arthritis, other diseases that affect bone metabolism Excluded: NS Inclusion age: >19 Followup: None Mean age: 21-72 for men and 19-71 for women	Diagnosis of LI: Lactose malabsorption as positive glucose test, max rise <1.3mmol/l Diet: Self reported Diet assessment: NS Control for bias: None	Test: Blood glucose test Race: NS Ethnicity: NS
Birge, 1967 ² Country: USA Population: Adults 50 years or over Source: Patients referred to the National Institute of Arthritis and Metabolic Diseases Study design: Cross-sectional	Inclusion: Confirmed diagnosis of osteoporosis, healthy volunteers without osteoporosis Exclusion: History of steroid therapy, malabsopriton, endocrinopathy, cancer, renal disease or lithiasis or other causes of demineralization Excluded: NR Inclusion age: >50 Followup: None Mean age: NS	Diagnosis of LI: Positive lactose tolerance test; Patients who had less than a 50% mg/dI rise in blood glucose were lactase deficient Diet: Self reported Diet assessment: Interviews conducted by a registered dietician and PI Control for bias: None	Test: Oral lactose tolerance tests, glucose tolerance test, jejunal biopsy with impaired lactase activity Race: NS Ethnicity: NS
Buchowski, 2002 ³ Country: USA Population: Premenopausal lactose maldigesting African American women Source: Recruited in Meharry Medical College Study design: Cross-sectional	Inclusion: Premenopausal (self-reported frequency of menstruation in the preceding three-month period)African American women with a rise in breath hydrogen concentration of greater than 0.90 mol/L (20 ppm) after ingestion of 25 g of lactose Exclusion: NR Excluded: Seven women were excluded from final analyses; two withdrew from the study, and five women did not complete dietary records Inclusion age: Adults Followup: None Mean age: 34.1-37.1	Diagnosis of LI: Lactose maldigestion – positive hydrogen breath testing. Lactose intolerance self reported symptoms were scored, women with scores of at least 3 on this scale after ingesting lactose-containing milk were classified as lactose intolerant. Women who scored 2 or less after drinking lactose containing milk were classified as lactose tolerant Diet: Regular diet Diet assessment: Seven-day dietary record Control for bias: Matching by age, adjustment for BMI	Test: The occurrence and severity of symptoms were self- rated by the subjects after ingesting 250 mL of lactose containing or lactose-free milk (Suarez et al.) Subjects reported occurrence and severity of abdominal fullness or cramps, flatulence, and diarrhea on a 0-5 scale as follows: 0 no symptoms, 1 trivial, 2 mild, 3 moderate, 4 strong, and 5 severe. Race: African-American Ethnicity: NR
Corazza, 1995 ⁴ Country: Italy Population: Postmenopausal women Source: Clinic based Study design: Cross-sectional	Inclusion: 83 consecutive postmenopausal women with suspected osteoporosis, Caucasian, residents in the Bologna area Exclusion: Ovariectomy, estrogen replacement therapy, Ca supplementation,	Diagnosis of LI: Self reported relationship between the onset of abdominal symptoms, such as flatulence, abdominal pain, diarrhea and the intake of milk, ice cream, cheese and yoghurt and positive Hydrogen breath testing	Test: Positive hydrogen breath test Race: Caucasian Ethnicity: Caucasian

Study	Subjects	Diagnosis and Control for Bias	Comments
	gastrointestinal diseases, recent treatment with antibiotics or drugs which could modify the intestinal flora, diseases known to influence Ca and bone metabolism Excluded: 25 Inclusion age: Adults Followup: NA Mean age: 57±7	Diet: Self reported Diet assessment: Dietary diary for three consecutive days evaluated by the nutritionist blinded to the details of the study Control for bias: None	
Di Stefano, 2002 ⁵ Country: Italy Population: Adults Source: Work place Study design: Cross-sectional	Inclusion: 103 healthy subjects (59 women, 44 men), members of medical or paramedical staff of our hospital, or were students Exclusion: NR Excluded: NR Inclusion age: Adults Followup: NA Mean age: 28± 2	Diagnosis of LI: Lactose malabsorption was defined as positive hydrogen breath test Diet: Self reported Diet assessment: Dietary diary for 3 nonconsecutive days evaluated by blinded to the study details researcher Control for bias: None	Test: Self reported symptoms during the test and the 24-hour period after the test. Bloating, abdominal pain or cramps, diarrhea, and flatulence were ranked as follows: 0absence of symptoms, 1 trivial symptoms, 2 mild symptoms, 3 moderate symptoms, 4 strong symptoms, and 5 severe symptoms Race: Caucasian Ethnicity: NS
Du, 2002 ^b Country: China Population: Adolescent Girls Source: Population based Study design: Cross-sectional	Inclusion: A random sample of 649 girls, ages 12–14 years from a sample of 1,277 girls selected in 13 middle schools in the Beijing area using cluster sampling procedure by means of a socioeconomic strata Exclusion: Evidence of liver, kidney, or other disorders that may have caused abnormal bone metabolism Excluded: NR Inclusion age: 12–14 years Followup: NA Mean age: 12.9±0.6	Diagnosis of LI: Feeling uncomfortable after drinking milk including symptoms such as stomach upset, cramps, bloating, and diarrhea, or any minor abnormal feeling Diet: Self reported Diet assessment: Habitual food and nutrient intakes over the past year were estimated by use of a specially designed and validated semi quantitative food frequency questionnaire Control for bias: Adjustment	Test: Not addressed Race: Caucasian Ethnicity: Asian
Enattah, 2004 ⁷ Country: Finland Population: Young men Source: Population based cohort The Cardiovascular Risk in Young Finns Study Study design: Cross-sectional	Inclusion: Participants in a study examining the role of genes, hormones, and lifestyle factors: 234 young men, ages 18.3 to 20.6 years, 184 men were recruits of the Finnish Army, and 50 were men of similar age who had postponed their military service for reasons not related to health Exclusion: Not reported Excluded: NR Inclusion age: 18.3-20.6	Diagnosis of LI: Adult-type hypolactasia, caused by the lactase-phlorizin hydrolase C/C-13910 genotype Diet: Self reported Diet assessment: Calcium intake was calculated on the basis of the supply from dairy products only Control for bias: Adjustment	Test: lactase-phlorizin hydrolase C/T-13910 polymorphism Race: Caucasian Ethnicity: NS

Study	Subjects	Diagnosis and Control for Bias	Comments
	Followup: NA		
Enattah, 2005 ⁸ Country: Finland Population: Postmenopausal women Source: Population based cohort The Cardiovascular Risk in Young Finns Study Study design: Cross-sectional	Mean age: 19.4-19.7 Inclusion: A random subset of the control group participating in an ongoing RCT of an educational program for the prevention of fractures. RCT study population was 2,181 postmenopausal women, ages 60–70 years living in Southern Finland, they were initially recruited from the population register between 1996 and 2000;.52 women 69–85 years old, participants in trials of drug treatment of osteoporosis, were included for genotyping if they had vertebral fracture or osteoporosis according to the WHO criteria of BMD (a T-score <-2.5) at either the lumbar spine or the femoral neck Exclusion: Metabolic bone disease other than postmenopausal osteoporosis, use of bone-active agents (any previous use of bisphosphonates, concomitant use of oral glucocorticoids, or hormone replacement therapy use less than 6 months before the study), diseases that affect bone turnover, history of gastrointestinal mucosal disorders (erosive gastritis, gastric ulcer or esophagitis), history of a prior thromboembolic disease, liver or kidney disease, insulin-treated diabetes, history of uterus or breast cancer, or uncontrolled hypertension. Control group was 59 healthy women of the same age Excluded: 2 women who did not answer the question about self perceived L1 Inclusion age: >60 Followup: NA Mean age: 62-78	Diagnosis of LI: Adult-type hypolactasia, caused by the lactase-phlorizin hydrolase C/C-13910 genotype Diet: Self reported Diet assessment: Calcium intake was calculated from dairy products only. The questionnaire was not validated. Control for bias: Adjustment	Test: lactase-phlorizin hydrolase C/T-13910 polymorphism and self reported LI Race: Caucasian Ethnicity: NS
Enattah, 2005 ⁹ Country: Finland Population: Elderly Source: Population based cohort The Cardiovascular Risk in Young Finns Study Study design: Prospective	Inclusion: Vantaa 85+ population-based study of all subjects born before April 1, 1906, who were living in the city of Vantaa, Finland, on April 1, 1991; included 483 people older than 85 years of age (106 men and 377 women). Exclusion: NR	Diagnosis of LI: Adult-type hypolactasia, caused by the lactase-phlorizin hydrolase C/C-13910 genotype Diet: Self reported Diet assessment: The data on consumption of milk was based on interviews of the participants	Test: lactase-phlorizin hydrolase C/T-13910 polymorphism Race: Caucasian Ethnicity: NS

Study	Subjects	Diagnosis and Control for Bias	Comments
cohort	Excluded: The data on milk product intake was available on 399 of 483 subjects Inclusion age: 85 - 98 Followup: 8 years Mean age: 89	Control for bias: Adjustment	
Finkenstedt, 1986 ¹⁰ Country: Austria Population: Women Source: NS Study design: Case-control	Inclusion: Cases- women with "idiopathic" osteoporosis confirmed by the presence of reduced bone mineral density in plain x-ray films and either a femoral trabecular index <5 in 4 degree or the presence of spontaneous fractures of vertebrae or long bones, or both. Controls: 33 women without osteoporosis (Singh index >4) of the same ethnic origin matched for age Exclusion: Endocrine disorders, liver and renal disease, postgastrectomy states, malabsorption syndromes, rheumatoid arthritis, osteomalacia, and malignancy and patients receiving corticosteroids. Patients and controls were not taking drugs that influenced calcium or bone metabolism Excluded: NR Inclusion age: Adults Followup: NA Mean age: 54-56	Diagnosis of LI: Lactose malabsorption as a rise in glucose concentration of <20 mg/100 ml) after the ingestion of 50 g lactose dissolved in water Diet: Self reported Diet assessment: A questionnaire about mean daily or weekly ingestion of dairy products and about tolerance to milk in childhood and later life. The daily calcium intake derived from milk and dairy products was calculated according to standard nutritional tables Control for bias: Matching	Test: Self reported symptoms related to milk intolerance and diagnosis of lactose intolerance Race: Caucasian Ethnicity: Caucasian
Goulding, 1999 ¹¹ Country: New Zealand Population: Middle age and older women Source: Population based Study design: Prospective	Inclusion: Healthy Caucasian women ages 40-79 years Exclusion: Medications affecting bones, history of gastro-intestinal surgery, radiotherapy, hip replacement, malapsorption syndromes, hyperthyroidism, hyperparathyroidism Excluded: NR Inclusion age: 40-79 Followup: 1 year Mean age: NR	Diagnosis of LI: Lactose malabsorption: Positive hydrogen test, >10ppmH2 above baseline 60-180min after lactose load Diet: Self reported Diet assessment: Food frequency questionnaire and 4-day diet records Control for bias: Adjustment	Test: breath hydrogen after a 50 g oral lactose tolerance test Race: Caucasian Ethnicity: NR
Gugatschka, 2005 ¹² Country: Austria Population: Adult males Source: Population based and out-patient in the Division of Endocrinology and Nuclear	Inclusion: Participants in the population- based study by the Austrian Study Group on Normative Values on Bone Metabolism and out-patients who had examination of bone metabolism and nutritional and constitutional factors, response rate 56%	Diagnosis of LI: Lactose malabsorption was diagnosed when the difference between breath hydrogen concentration at baseline and maximum exceeded 20 parts per million according to international standards (ppm).	Test: Self reported symptoms related to milk intolerance and diagnosis of lactose intolerance Race: Caucasian Ethnicity: Caucasian

Study	Subjects	Diagnosis and Control for Bias	Comments
Medicine Study design: Cross-sectional	Exclusion: Liver or kidney disease, primary hyperparathyroidism, long-term use of corticosteroids, other possible causes of secondary osteoporosis, consumption of bone-active medication, alcoholism Excluded: Breath hydrogen test was performed in 52 women (22%) Inclusion age: Adults Followup: NA Mean age: 56±12	Diet: Self reported Diet assessment: Calcium intake from dairy and other food products and self perceived lactose intolerance (nonmilk drinkers) were obtained using a questionnaire Control for bias: None	
Gugatschka, 2007 ¹³ Country: Austria Population: Elderly male Source: Population based and out-patient in the Division of Endocrinology and Nuclear Medicine Study design: Cross-sectional	Inclusion: Participants in the population- based study by the Austrian Study Group on Normative Values on Bone Metabolism and out-patients who had examination of bone metabolism and nutritional and constitutional factors, response rate 56% Exclusion: Liver or kidney disease, primary hyperparathyroidism, long-term use of corticosteroids, other possible causes of secondary osteoporosis, consumption of bone-active medication, alcoholism Excluded: Breath hydrogen test was performed in 52 women (22%) Inclusion age: Elderly Followup: NA Mean age: 61±9	Diagnosis of LI: Lactose malabsorption was diagnosed when the difference between breath hydrogen concentration at baseline and maximum exceeded 20 parts per million according to international standards (ppm). Diet: Self reported Diet assessment: Standardized calcium questionnaire Control for bias: None	Test: Self reported symptoms related to milk intolerance and diagnosis of lactose intolerance Race: Caucasian Ethnicity: Caucasian
Harma, 1988 ¹⁴ Country: Finland Population: Elderly women Source: Hospital based Study design: Case-control	Inclusion: Cases: 18 women with spinal fragility fractures and 28 women with hip fractures within one week after the fracture. Healthy controls: 35 female of the same ethnic background hospitalized for cataract surgery or other minor operations Exclusion: Institutionalized patients, previous gastric surgery, hepatic or renal failure, metabolic bone diseases, drugs altering bone metabolism Excluded: NR Inclusion age: 38-84 with spinal fractures,	Diagnosis of LI: Lactose malabsorpion as positive blood glucose test (<1.3mmol/L) Diet: Self reported Diet assessment: Interview to assess daily milk consumption Control for bias: Matching	Test: Blood glucose test Race: Caucasian Ethnicity: Caucasian
	64-93 with hip fractures, and 45-86 healthy controls) Followup: NA Mean age: 67-78 years		

Study	Subjects	Diagnosis and Control for Bias	Comments
Country: Finland Population: Perimenopausal women Source: Population based Study design: Cross-sectional	11,619 women of the 13,100 respondents who also responded to the fracture and health disorder questions. A random stratified sample of 3,222 of these 13,100 women underwent bone densitometry. Exclusion: Not reported Excluded: NR Inclusion age: NR Followup: None Mean age: 52.4± 2.9	test Diet: Self reported Diet assessment: Dairy calcium intake was computed as the sum intake from fluid milk products (I20 mg/dL) and cheese (87 mg/ slice) in 1989. The validity of the dairy calcium intake inquiry was tested against a 4 day food record of total nutritional calcium intake 76 women, resulting in a correlation of 0.50 Control for bias: Adjustment	abdominal symptoms during the test Race: Caucasian Ethnicity: NS
Honkanen, 1996 ¹⁶ Country: Finland Population: Perimenopausal women Source: Population based Study design: Cross-sectional	Inclusion: A random population sample of 2,025 women 48-59 years old, who underwent spinal and femoral BMD measurement with dual x-ray absorptiometry in Kuopio, Finland, during 1989-1991 Exclusion: Not reported Excluded: NS Inclusion age: 47-56 Followup: None Mean age: 54±9	Diagnosis of LI: Positive lactose tolerance test (serial blood glucose determinations after a 50 g oral dose of lactose). Diet: Self reported Diet assessment: Dairy calcium intake was estimated with two questions: (1) "How many deciliters of milk products (such as milk, buttermilk, processed sour milk, and yogurt) do you use daily on average?" and (2) "How many slices of cheese do you use daily on average?" Dairy calcium intake was computed as the sum of calcium derived from fluid milk products (120 mg/dL) and cheese (87 mglslice) based on the NUTRICA, a PC-program for nutritional data developed by the Social Insurance Institution of Finland. The validity of the questionnaire was tested against a 4-day food record completed by 76 women (39 LI and 37 control women) in 1990. Control for bias: Adjustment	Test: Lactose tolerance test and abdominal symptoms during the test Race: Caucasian Ethnicity: NS
Horowitz, 1987 ¹⁷ Country: Austria Population: Postmenopausal women Source: Clinic based Study design: Cross-sectional	Inclusion: 48 randomly selected untreated women with postmenopausal osteoporosis from 50 to 83 years Exclusion: Recent fractures Excluded: NR Inclusion age: 50-83 Followup: NA Mean age: 65	Diagnosis of LI: Lactose malabsorpion as positive hydrogen breath test, LI- self reported symptoms during and after the test Diet: Self reported Diet assessment: Questionnaire to record milk intake before the diagnosis of osteo- porosis and the presence of symptoms of LI Control for bias: None	Test: Breath hydrogen and interview by blinded to the results of the test researchers to assess symptoms of LI Race: NR Ethnicity: NR
Infante, 2000 ¹⁸ Country: Spain Population: Children and	Inclusion: Thirty children followed dietary advice to exclude dairy for at least 2 years: 10 patients with late-onset, genetically	Diagnosis of LI: Medical diagnosis Diet: Advised Diet assessment: Questionnaire	Test: NS Race: NS Ethnicity: NS

Study	Subjects	Diagnosis and Control for Bias	Comments
adolescents Source: Clinic based Study design: Cross-sectional	induced lactose intolerance (breath hydrogen test >20 ppm), 3 patients with short bowel syndrome, 7 with cow's milk protein allergy and 10 with hypercholesterolemia (cholesterol >200 mg/dl and low-density lipoprotein cholesterol >130 mg/ dl).14 patients received special formulas for children (lactose-free cow's milk formula, highly hydrolyzed cow's milk protein formula, soy protein isolate formula), 4 patients received liquid soy beverages, 6 patients received skim milk (1% fat), and 6 patients had exclusion of dairy products. Exclusion: NR Excluded: NR Inclusion age: 2-14 years Followup: NA Mean age: 7	commenting dairy food (or substitute)o consumption for a total of 7 days during a 4-week period Control for bias: None	
Kanis, 2005 ¹⁹ Country: UK Population: Adults Source: Population based Study design: Meta-analysis of individual patient data	Inclusion: Meta-analysis of the original data from 6 prospective cohorts that recruited randomly selected from the populations in Europe, Australia, and Canada 39,563 men and women. The collaborative study to identify clinical risk factors for fracture included the European Vertebral Osteoporosis Study (EVOS/EPOS study), the Canadian Multicentre Osteoporosis Study (CaMos), the Dubbo Osteoporosis Epidemiology Study (DOES), the Rotterdam Study, the Sheffield Study and a cohort from Gothenburg. Exclusion: Invalidated data on milk consumption Excluded: NR Inclusion age: Adults Followup: Total 3.8 years, 151,957 person years for 39,563 subjects Mean age: Varied in the studies, the ranges 21-103	Diagnosis of LI: Reference category of low milk intake <1 glass of milk/day (~250 mg calcium/ day). A threshold of <500 mg of calcium was used two studies (Rotterdam and DOES) assuming that ~50% of calcium intake is in the form of milk. Diet: Self reported Diet assessment: Validated food frequency questionnaire or dietary intake questionnaire Control for bias: Adjustment	Test: Not addressed Race: NS Ethnicity: NS

Study	Subjects	Diagnosis and Control for Bias	Comments
Kudlacek, 2002 ²⁰ Country: Austria Population: Adults Source: Clinical based screening Study design: Cross-sectional	Inclusion: Healthy individuals who were referred for confirmation of suspected osteoporosis or for osteoporosis screening and estimation of risk for fracture; male female ratio, 1:4 Exclusion: Secondary osteoporosis, medical treatment, e.g., receiving hormone replacement therapy, fluorides, calcitonin, or vitamin D, other gastrointestinal diseases, e.g., celiac disease or chronic inflammatory bowel disease, a history of fracture due to severe trauma. Excluded: NR Inclusion age: NR Followup: NA Mean age: 58.2± 11.5	Diagnosis of LI: Lactose intolerance was diagnosed with a positive hydrogen breath test. Lactose malabsorbers moderate, 20ppm <dh2 (dh2<br="" 59ppm="" <="" or="" severe="" was="">>60ppm). Clinical symptoms were categorized as moderate (group 1) or severe (group 2). Symptoms during the test were scored with a self-reported questionnaire. Group 0 reported no symptoms; group 1 experienced abdominal discomfort (moderate symptoms); and group 2, severe diarrhea with abdominal cramps (severe symptoms). Diet: Self reported Diet assessment: Questionnaire to categorize as lactose exclusion (denied milk consumption), low lactose diet (1 glass per day ~ 200ml milk; 240mg calcium/day) no restrictions with regard to milk (>400ml milk; 480mg calcium/day). Control for bias: None</dh2>	Test: Hydrogen breath test, self reported symptoms Race: Caucasian Ethnicity: Caucasian
Kull, 2009 ²¹ Country: Estonia Population: Adults Source: Health care based: registers of general practitioners in the region Study design: Cross-sectional	Inclusion: Randomly selected from the registers healthy subjects, response rate 66% (200 F, 167 M) Exclusion: NR Inclusion age: >20 Followup: NA Mean age: 25-70	Diagnosis of LI: Adult-type hypolactasia was diagnosed by direct sequencing of the LCT gene Diet: Self reported Diet assessment: Questionnaire about milk and dairy product consumption, self- perceived milk tolerance Control for bias: None	Test: Self-reported milk intolerance and direct sequencing of the LCT gene Race: Caucasian Ethnicity: Caucasian
Lehtimaki, 2006 ²² Country: Finland Population: children and adolescents Source: Population based cohort The Cardiovascular Risk in Young Finns Study Study design: Prospective cohort	Inclusion: A random sample from the national population register, from 5 university cities in Finland and the rural municipalities in their vicinity Exclusion: Not reported Excluded: 2,265 from original 3,596 participants had genotyping exam Inclusion age: 3-18 years Followup: 21 years Mean age: 10	Diagnosis of LI: Adult-type hypolactasia, caused by the lactase-phlorizin hydrolase C/C-13910 genotype Diet: Self reported Diet assessment: Dietary questionnaires, detailed dietary interviews, and a 48-hour dietary recall Control for bias: Stratification by sex and onset of LI	Test: Lactase-phlorizin hydrolase C/T-13910 polymorphism Race: Caucasian Ethnicity: NS
Matlik, 2007 ²³ Country: USA Population: 10-13 year old female adolescents	Inclusion: Middle schools that had larger proportions of Asian or Hispanic students than the state average and were located within a 1-hour distance from the designated	Diagnosis of LI: Lactose maldigestion diagnosed with hydrogen breath testing (breath hydrogen levels of >20 ppm), perceived milk intolerance diagnosed with	Test: Perceived milk intolerance was diagnosed with questionnaire included 3 statements derived from focus

Study	Subjects	Diagnosis and Control for Bias	Comments
Source: Participants in a sub study of the multiple-site project Adequate Calcium Today Study design: Cross-sectional study was a sub study of the Adequate Calcium Today (ACT) project, a school- randomized intervention project conducted at sites in 6 states	dual-energy x-ray absorptiometry (DXA) measurement site (1 site in each state).Girls were eligible if they were at least 75% Asian, Hispanic, or non-Hispanic white, as self- reported by their biological parents Exclusion: Estimated daily food calcium intakes that were 100 mg/day or 2,500 mg/day were considered improbable, and individuals with such values were excluded from any analyses using food calcium intake. Excluded: A total of 39 (13.5%) of 289 subjects were excluded Inclusion age: 10-13 years Followup: None Mean age: 11.	questionnaires Diet: Self reported diet Diet assessment: Calcium-specific, semi quantitative, food frequency questionnaire developed for and evaluated with Asian, Hispanic, and non-Hispanic white youths Control for bias: Adjustment	group discussions with a sample of adolescents representing the same age group and race/ethnic groups as the ACT participants.30 The statements were as follows: (1) "I am allergic to milk," (2) "I get a stomachache after drinking milk," and (3) "I have been told that milk will make my stomach hurt after I drink it." Responses were "strongly disagree" (scored as 1) to "strongly agree" (scored as 5) or "do not know" (scored as missing). A PMI score was calculated as a mean of the responses. The frequency of responses separated distinctly above 2; therefore, a score of 2 was defined to be indicative of PMI Race: Among 230 girls :65 Asian, 76 Hispanic, and 89 non- Hispanic white
Obermayer-Pietsch, 2007 ²⁴ Country: Austria Population: Postmenopausal women Source: Participants in a genetic screening study for osteoporosis Study design: Prospective followup of the previously published study	Inclusion: Unrelated postmenopausal women who live independently Exclusion: Liver or kidney disease, primary hyperparathyroidism or other causes of bone disease Excluded: 60 Inclusion age: Adults Followup: 61±9months Mean age: 65±9	Diagnosis of LI: Hydrogen breath test and glucose blood test, symptoms Diet: Self reported Diet assessment: Detailed food-frequency questionnaire on dietary calcium intake in milligrams per day Control for bias: None	Test: LCT genotypes TT, TC, and CC Race: NR Ethnicity: NR
Obermayer-Pietsch, 2004 ²⁵ Country: Austria Population: Postmenopausal women Source: Participants in a genetic screening study for osteoporosis Study design: Cross-sectional study	Inclusion: Unrelated postmenopausal women Exclusion: Liver or kidney disease, primary hyperparathyroidism, other causes of secondary bone disease, consumption of bone active medication Excluded: 92 Inclusion age: Adults Followup: None Mean age: 62 ± 9	Diagnosis of LI: Recorded by the general practitioner during the standardized interview, self reported dislike of milk taste, and aversion to milk consumption Diet: Self reported Diet assessment: Detailed food-frequency questionnaire on dietary calcium intake in milligrams per day Control for bias: Adjustment	Test: LCT genotypes TT, TC, and CC Race: NR Ethnicity: NR

Study	Subjects	Diagnosis and Control for Bias	Comments
Segal, 2003 ²⁶ Country: Israel Population: Adults Source: Clinic based Study design: Cross-sectional	Inclusion: Seventy-eight consecutive patients 20 to 78 years of age, with clinical signs of LI referred to gastroenterologists or recruited from the Gastroenterology Unit Exclusion: Ontogenesiimperfect; chronic renal failure; hypocalciuric hypercalcemia; history of recent malignancy Excluded: 12 Inclusion age: 20-78 Followup: NA Mean age: 66 patients, 49 women (18 premenopausal, 31 postmenopausal), 17 men	Diagnosis of LI: Positive breath test in addition to clinical symptoms (concentration of H2 in the expired air increased by more than 20 ppm above baseline) Diet: Self reported Diet assessment: Calcium intake from dairy and other sources was evaluated using a semi-quantitative food frequency questionnaire adapted from W. Willet Control for bias: Matching by age and gender	Test: Clinical diagnosis was confirmed in all patients by positive breath test. Race: NS Ethnicity: NS
Stallings, 1994 ²⁷ Country: USA Population: Prepubertal children Source: Children's Hospital of Philadelphia Study design: Cross sectional controlled comparison	Inclusion: Prepubertal children 6-12 years with LI diagnosed with standard breath hydrogen test within the previous 3 years, without symptoms related to LI at the time of the study. Healthy children participating in the Fels Longitudinal Study Exclusion: Significant illnesses that could affect growth or bone development including inflammatory bowel syndrome, renal failure, cardiac disease, sarcoidosis. Consume Ca++ supplement and/or>16oz milk products Excluded: One girl without suitable control Inclusion age: 6-12 years Followup: None Mean age: 9.6±1.9	Diagnosis of LI: LI diagnosed by standard breath hydrogen test Diet: prescribed low lactose diet Diet assessment: Food frequency questionnaire of 7 days over 6 week period to evaluate adherence to prescribed diet Control for bias: Matching, Adjustment for body size	Test: Breath hydrogen test Race: NR Ethnicity: NR.
Vigorita, 1987 ²⁸ Country: USA Population: Postmenopausal women Source: NS Study design: Cross-sectional	Inclusion: Postmenopausal women with the osteoporotic spinal compression fracture syndrome Exclusion: Concurrent malabsorption syndromes, endocrinopathies, marrow tumor, or prior therapy Excluded: 3 women with normal and 6 women with abnormal lactose tolerance test were excluded from bone biopsy analyses Inclusion age: >53 Followup: None Mean age: 66.3-70.3	Diagnosis of LI: Positive lactose tolerance test; Patients who had less than a 30% mg/dI rise in blood glucose were termed lactase deficient Diet: Self reported Diet assessment: Interviews conducted by a registered dietician using a questionnaire based on dietary preference, 24-hour recall, and weekly intake Control for bias: None	Test: Oral lactose tolerance tests Race: Caucasian Ethnicity: All Whites, not Hispanic
Wheadon, 1991 ²⁹ Country: New Zealand Population: Elderly New	Inclusion: Cases-women <75 years of age with hip fractures 6 months-2 years before the study diagnosed with type II	Diagnosis of LI: Lactose malabsorption- breath hydrogen after a 50 g oral lactose tolerance test of >10ppm above baseline	Test: breath hydrogen after a 50 g oral lactose tolerance test Race: Caucasian

Study	Subjects	Diagnosis and Control for Bias	Comments
Zealand women with hip fractures Source: NS Study design: Case-control	osteoporosis. Controls: 16 healthy age- matched women who had never had a fracture and 50 healthy young volunteers (17-30 years old) Exclusion: Previous surgery of gastro- intestinal tract, baseline reasons for malabsorption Excluded: NR Inclusion age: Cases-<75 years old, age matched controls, healthy controls 17-30 years Followup: NA Mean age: 66±10	Diet: Self reported Diet assessment: Dietary calcium was estimated from a food frequency questionnaire Control for bias: Age matched controls	Ethnicity: 1 women from India
	at did not address lactose intolerance status		Tast Natadana -
Appleby, 2007 ³⁰ Country: UK Population: Vegetarians; adults Source: The Oxford cohort of the European Prospective Investigation into Cancer and Nutrition (EPIC-Oxford) Study design: Prospective cohort	Inclusion: The Oxford cohort of the European Prospective Investigation into Cancer and Nutrition (EPIC-Oxford) general practice surgeries recruited 57,450 adults from the residential areas and several general practice surgeries in the UK Exclusion: NR Excluded: 240 participants who did not answer the question about fractures, 1,360 who reported any type of fracture before recruitment or a fracture of the digits or ribs, and 660 whose nutrient intake data were considered to be unreliable (>20% of food frequencies missing or daily energy intakes less than 800 kcal or more than 4,000 kcal for men or less than 500 kcal or more than 3,500 kcal for women). Inclusion age: NR Followup: 6 years Mean age: 46.6	Diagnosis of LI: Not addressed Diet: Self reported Diet assessment: Food frequency questionnaire Control for bias: Adjustment	Test: Not addressed Race: NR Ethnicity: NR
Bauer, 1993 ³¹ Country: USA Population: Older women Source: The Study of Osteoporotic Fractures Research Group Study design: Cross-sectional	Inclusion: 9,704 ambulatory, nonblack women, ages 65 years or older Exclusion: Blacks or unable to walk without the assistance of another person or who had bilateral hip replacements Excluded: NR Inclusion age: >65 Followup: NA Mean age: 71.1	Diagnosis of LI: Not addressed Diet: Self reported Diet assessment: Checklist-interview method developed from the HANES-II survey to asses dietary Ca++ (correlation of 0.76 with calcium intake assessed by a 7-day diet diary) and milk intake Control for bias: Adjustment	Test: Not addressed Race: Caucasian Ethnicity: Whites Calcium intake from milk as a teenager, between ages 18 and 50, and after age 50 years, adjusted for current calcium intake, was associated with increased bone mass: women

Study	Subjects	Diagnosis and Control for Bias	Comments
			who drank milk at every meal, between ages 18 and 50, had 3.1% higher bone mass compared with those who rarely or never drank milk
Black, 2002 ³² Country: New Zealand Population: Prepubertal children with a history of long- term milk avoidance Source: Population based Study design: Cross-sectional	Inclusion: Caucasian children ages 3–10 years with a history of prolonged milk avoidance for more than 4 months Exclusion: Gait disorders, current bone fractures, or medical diagnoses affecting bone (e.g., diabetes or malabsorptive syndromes) Excluded: None Inclusion age: Children Followup: NA Mean age: 5.9±1.9 (female) and 6.4±2.3 (male)	Diagnosis of LI: Not diagnosed Diet: Self reported prolonged milk avoidance Diet assessment: Validated food-frequency questionnaire; current calcium intakes were estimated both by the same FFQ used at baseline and by 4-day diet records (4DDRs), which we collected just before the followup clinic appointment to avoid post interview bias. Control for bias: None	Test: Self reported symptoms related to milk avoidance Race: Caucasian Ethnicity: NR Sex-specific, age-adjusted Z scores were derived from a reference population of 100 boys and 100 girls without history of fracture or milk avoidance living in Dunedin
Chiu, 1997 ³³ Country: Taiwan Population: Postmenopausal Taiwanese women Source: 10 temples in Tai-nan and Kaoshiung, two of the largest counties in southern Taiwan. Study design: Cross-sectional	Inclusion: 258 postmenopausal Buddhist nuns and female religious followers of Buddhism in southern Taiwan Exclusion: Disease or therapy known to affect bone metabolism Excluded: NR Inclusion age: 40–87 Followup: NA Mean age: 60.8 ± 9.2	Diagnosis of LI: Not addressed Diet: Vegan diet Diet assessment: Questionnaire interview to identify type of vegetarian practiced (strict vegan, lacto vegetarian, or omnivore who ate vegan diet only periodically). Long- term vegan vegetarians were defined in this study as those who had adhered to a strict vegan vegetarian diet for at least 15 years. Dietary assessment included a 24- hour recall and food frequency questionnaire Control for bias: Adjustment	Test: Not addressed Race: Asian Ethnicity: Asian
Cumming, 1994 ³⁴ Country: Australia Population: Elderly women and men Source: Population-based control Study design: Case-control	Inclusion: Cases-patients with acute hip fracture older than 65 years of age were recruited in 12 hospitals. Controls were selected in a defined region in Sydney, Australia, using an area probability sampling method, with additional sampling from nursing homes Exclusion: NR Excluded: Exposure data was not available for 42% of cases because of impaired cognitive function and difficulties collecting proxy responses Inclusion age: >75	Diagnosis of LI: Not addressed Diet: Self reported Diet assessment: Interview administered questionnaire, proxy responders. To assess recall bias, all participants were asked what cases hip fractures in old age. Dairy intake was categorized in units, 1 unit of dairy products was equal 1 glass of milk+0.5 servings of chees+0.5 (milk on cereal) Control for bias: Adjustment	Test: Not addressed Race: NR Ethnicity: NR

Study	Subjects	Diagnosis and Control for Bias	Comments
	Followup: NA Mean age: NR		
Feskanich, 1997 ³⁵ Country: USA Population: Middle aged women Source: The Nurses' Health Study Study design: Prospective cohort	Inclusion: 77,761 women, ages 34-59 years in 1980, who had never used calcium supplements were selected from the original cohort of 121,701 female registered nurses in 11 states who were 30 to 55 years of age when they returned an initial questionnaire in 1976 Exclusion: Implausibly low or high daily food intake or failure to report frequency of milk consumption (6%); a previous hip or forearm fracture or a diagnosis of coronary heart disease, stroke, cancer, or osteoporosis (6%); and reported use of calcium supplements in 1982 (9%). Excluded: 0.21 Inclusion age: 34-59 Followup: 12 years Mean age: 45.8-46.4	Diagnosis of LI: Not addressed Diet: Self reported Diet assessment: Food-frequency questionnaire to collect four dairy items were added: cream or whipped cream, sour cream, sherbet or ice milk, and cream cheese. In validation studies the questionnaire was compared with multiple weeks of diet records, correlations were 0.81 for skim or low-fat milk, 0.62 for whole milk, and 0.57 for dietary calcium. In a reproducibility study that compared the frequency of milk consumption during their teenage years (ages 13 to 18) with data from a second administration 8 years later, the correlation was 0.71. Control for bias: Adjustment	Test: Not addressed Race: Caucasian Ethnicity: 98% of the cohort is White
Fujiwara, 1997 ³⁶ Country: Japan Population: Adults Source: The Adult Health Study Study design: Prospective cohort	Inclusion: 4,869 residents in Hiroshima and Nagasaki ages 32 years who responded to the mail questionnaire survey conducted in 1979–1981. Exclusion: Incident hip fractures due to traffic accidents Excluded: 285 who lacked measurements of height and weight and 11 who were diagnosed as having hip fracture in the 1978–1980 examination were excluded Inclusion age: >32 Followup: 18 Mean age: 58.5 ± 12.2	Diagnosis of LI: Not addressed Diet: Self reported Diet assessment: Questionnaire survey about food frequency Control for bias: Adjustment	Test: Not addressed Race: Asian Ethnicity: Asian
Goulding, 2004 ³⁷ Country: New Zealand Population: Prepubertal children with a history of long- term milk avoidance Source: Population based Study design: Prospective followup of the previously published study	Inclusion: Caucasian children ages 3–10 years with a history of prolonged milk avoidance for more than 4 months Exclusion: Gait disorders, current bone fractures, or medical diagnoses affecting bone (e.g., diabetes or malabsorptive syndromes) Excluded: 4 Inclusion age: Children Followup: 2 years	Diagnosis of LI: Not diagnosed Diet: Self reported prolonged milk avoidance Diet assessment: Validated food-frequency questionnaire; current calcium intakes were estimated both by the same FFQ used at baseline and by 4-day diet records (4DDRs), which we collected just before the followup clinic appointment to avoid post interview bias.	Test: Self reported symptoms related to milk avoidance Race: Caucasian Ethnicity: NR Data from the Dunedin Multidisciplinary Health and Development Study (a birth cohort >1,000 children born in 1972/1973) was used to provide comparative fracture incidence in

Study	Subjects	Diagnosis and Control for Bias	Comments
	Mean age: 3-10 years	Control for bias: None	the general community
Johansson, 2004 ³⁸ Country: UK Population: Elderly women Source: population based Study design: Placebo arm in RCT, prospective	Inclusion: 2,113 women >75 years of age randomly selected from Sheffield, UK, and adjacent regions who were randomized to placebo group in RCT of Ca++ supplement. 35,000 were invited, 5,873 responded (response rate 17%) Exclusion: Bone active agents, known malabsorption states, lack of compliance because of a poor mental state or concurrent illnesses, serum creatinine >0.3 mM, leukopenia (white cell count, <2 109/liter), hyper- or hypocalcemia, and elevated transaminases (greater than twice the upper reference limit). Excluded: 683 women randomized to placebo group Inclusion age: >75 Followup: 6 years	Diagnosis of LI: Not addressed Diet: Self reported Diet assessment: Questionnaire to record milk intake Control for bias: Adjustment	Test: Not addressed Race: NR Ethnicity: NR
Johnell, 1995 ³⁹ Country: Sweden Population: Women Source: The MEDOS Study. Mediterranean Osteoporosis Study Study design: Case-control	Mean age: NR Inclusion: Cases: 2,086 women ages 50 years or more with hip fracture (interviewed within 14 days of fracture) in 14 centers from Portugal, Spain, France, Italy, Greece, and Turkey. Controls: 3,532 women ages 50 years or more selected from the neighborhood or population registers Exclusion: Poor mental health, concurrent illness Excluded: 80% of cases and 84% of controls were intervwied Inclusion age: >50 Followup: NA Mean age: 77.7-78.1	Diagnosis of LI: Not addressed Diet: Self reported Diet assessment: Cases and controls were interviewed using a structured questionnaire on consumption of milk. Ca++ from milk in the recent past, young adulthood and childhood was assessed with 5 point scale (0-4: never, sometimes, 1-2 glasses/day, 3-4 glasses/day, >5 glasses/day) An overall score was calculated from three measurements with max 12 points. The median score was 6~ lifetime 1-2 glasses of milk/day or 240- 480mg Ca++/day Control for bias: Adjustment	Test: Not addressed Race: NR Ethnicity: NR
Kalkwarf, 2003 ⁴⁰ Country: USA Population: Adults Source: Population based Study design: Cross-sectional	Inclusion: The third National Health and Nutrition Examination Survey of 3,251 non- Hispanic, white women age ≥20 not institutionalized in 1988 and 1994 using a stratified, multistage probability design to select a nationally representative sample Exclusion: Unacceptable bone measurements	Diagnosis of LI: Not defined Diet: Self reported Diet assessment: Milk intake during childhood was examined during the household interview with the questionnaire targeted 5 distinct age periods: childhood (5–12 years), adolescence (13–17 years), young adulthood (18–35 years), middle	Test: Not addressed Race: Caucasian Ethnicity: Non-Hispanic, white Among women ages 20-49 years, bone mineral content was 5.6% lower in those who consumed <1 serving of milk/week (low intake) than in those who consumed >1

Study	Subjects	Diagnosis and Control for Bias	Comments
	Excluded: Exclusion of fractures associated with severe trauma did not affect the results Inclusion age: Adults Followup: NA Mean age: 35±8	adulthood (36–65 years), and later adulthood (> 65 years). Subjects were asked to recall how often they consumed any type of milk, responses were collapsed into 4 categories: >1/day, 1/day, 1–6/week, and <1/week. Current milk intake was derived from the food-frequency questionnaire with the same categories as the historical milk intake information. Calcium intake was estimated from the 24- hour recall conducted during the MEC visit. The 24-hour recall was conducted with the use of an automated, interactive dietary data-collection system that was developed by the University of Minnesota Nutrition Coordinating Center. Food composition data were based on the US Department of Agriculture data files specific for that time period Control for bias: Adjustment	serving/day (high intake) during childhood (P < 0.01). Low milk intake during adolescence was associated with a 3% reduction in hip bone mineral content and bone mineral density (P <0.02). Among women ages ≥50 years, there was a nonlinear association between milk intake during childhood and adolescence and hip bone mineral content and bone mineral density (P < 0.04).
Kelsey, 1992 ⁴¹ Country: USA Population: Older women Source: The Study of Osteoporotic Fractures Research Group Study design: Cross-sectional	Inclusion: 9,704 ambulatory, nonblack women, ages 65 years or older Exclusion: Blacks or unable to walk without the assistance of another person or who had bilateral hip replacements Excluded: NR Inclusion age: >65 Followup: NA Mean age: 71.1	Diagnosis of LI: Not addressed Diet: Self reported Diet assessment: Checklist-interview method developed from the HANES-II survey to asses dietary Ca++ (correlation of 0.76 with calcium intake assessed by a 7-day diet diary) and milk intake Control for bias: Adjustment	Test: Not addressed Race: Caucasian Ethnicity: Whites
Lau, 1998 ⁴² Country: Hong Kong Population: Elderly Chinese vegetarian women Source: Population based Study design: Cross-sectional	Inclusion: 76 vegetarian for over 30 years noninstitutionalized Buddhist women (ages 70±89 years). 250 Chinese omnivorous women, participants in a previous dietary survey, served as controls Exclusion: NR Excluded: NR Inclusion age: 70-89 Followup: NA Mean age: 79.1±5.2	Diagnosis of LI: Not addressed Diet: Vegan diet Diet assessment: The 24 hour recall method administered by a single trained interviewer. Control for bias: None	Test: Not addressed Race: Asian Ethnicity: Asian
Looker, 1993 ⁴³ Country: USA Population: Men and posmenopausal women	Inclusion: Nationally representative sample of the United States population: 4,342 white men and postmenopausal women ages 50- 74 years at baseline (1971-1975) were	Diagnosis of LI: Not addressed Diet: Self reported Diet assessment: 24-hour recall and qualitative food frequency questionnaire to	Test: Not addressed Race: Caucasian Ethnicity: Whites

Study	Subjects	Diagnosis and Control for Bias	Comments
Source: the NHANES I Epidemiologic Follow-Up Study cohort Study design: Prospective cohort	observed through 1987 for up to 16 years of followup Exclusion: African American Excluded: NR Inclusion age: >50 Followup: 16 years Mean age: NR	obtain weekly frequency of dairy food consumption. Daily calcium intake was categorized: 0-405, 406-654, 655-1,003 and >1,004 for men; 0-300, 301-501, 502- 776, and ≥777 for all women; 0-292, 293- 500, 501-755 and >756 for late menopausal women. Daily Ca++intake was also categorized by selected cutoff points: <400 rag/day versus >600, > 800 or >1,000 rag/day. The food frequency questionnaire assessed weekly frequency, of milk and cheese consumption in the previous 3 months. Ca++ intake index combined both measurement. Control for bias: Adjustment	
Nieves, 1992 ⁴⁴ Country: USA Population: Middle aged women Source: Clinic based Study design: Case-control	Inclusion: Cases: 161 white women admitted to one of 30 participating hospitals with radiologically confirmed diagnosis of a first hip fracture. Controls included 168 white women from general and orthopedic surgical services frequency-matched to cases by age group and hospital. The response rate was 61% in the case group and 56% in the controls; respondents were similar to nonrespondents with respect to age and city Exclusion: Previous hip fracture or hip replacement; cognitive impairment, death prior to interview, severe language and hearing impairments or medical instability Excluded: 143 potential cases and 44 potential controls with proxy responses Inclusion age: >45 Followup: NA Mean age: 50-103	Diagnosis of LI: Not addressed Diet: Self reported Diet assessment: Standardized questionnaire to all cases and controls to assess frequency of consumption of milk, cheese and dark green leafy vegetables was used to estimate calcium intake during the teen years Control for bias: Matching by age and hospital, adjustment for BMI, education, smoking, HRT, chronic disease	Test: Not addressed Race: Caucasian Ethnicity: Whites
Parsons, 1997 ⁴⁵ Country: The Netherlands Population: Adolescents Source: Macrobiotic families connected with the Human Nutrition Department, Wageningen University Study design: Cross-sectional	Inclusion: 195 adolescents (103 girls, 92 boys) ages 9-15 years who followed a macrobiotic diet in childhood (43 girls, 50 boys) and 102 (60 girls, 42 boys) control subjects; response rates of the families 50% Exclusion: Poor health, taking medications that can affect bone health Excluded: 10 families failed to keep appointments	Diagnosis of LI: Not addressed Diet: Macrobiotic children reported following a macrobiotic diet from birth onward for a period of 6.2 6 2.9 (mean 6 SD) years, in most cases subsequently adopting a vegetarian-type diet Diet assessment: Previously validated food frequency questionnaire with added questions to asses non dairy sources of	Test: Not addressed Race: Caucasian Ethnicity: NR

Study	Subjects	Diagnosis and Control for Bias	Comments
	Inclusion age: >9 Followup: NA Mean age: 11.6-12.5	Ca++ Control for bias: Adjustment	
Rockell, 2005 ⁴⁶ Country: New Zealand Population: Prepubertal children with a history of long- term milk avoidance Source: Population based Study design: Prospective followup of the previously published study	Inclusion: Caucasian children ages 3–10 years with a history of prolonged milk avoidance for more than 4 months Exclusion: Gait disorders, current bone fractures, or medical diagnoses affecting bone (e.g., diabetes or malabsorptive syndromes) Excluded: 4 Inclusion age: Children Followup: 2 years Mean age: 8.1±2	Diagnosis of LI: Not diagnosed Diet: Self reported prolonged milk avoidance Diet assessment: Validated food-frequency questionnaire; current calcium intakes were estimated both by the same FFQ used at baseline and by 4-day diet records (4DDRs), which we collected just before the followup clinic appointment to avoid post interview bias. Control for bias: None	Test: Self reported symptoms related to milk avoidance Race: Caucasian Ethnicity: NR Sex-specific, age-adjusted Z scores were derived from a reference population of 100 boys and 100 girls without history of fracture or milk avoidance living in Dunedin
Shaw, 1993 ⁴⁷ Country: Taiwan Population: Adults Source: Population based Study design: Cross-sectional	Inclusion: 404 healthy volunteers (266 women and 138 men, ages 15 to 83 years) living in Lin-Kou Township Exclusion: History of hip fracture, spine disorders, adrenal gland disorders Excluded: NR Inclusion age: 15-83 Followup: NA Mean age: NR	Diagnosis of LI: Not addressed Diet: Self reported Diet assessment: Interview with a trained technician, food frequency questionnaire of 16 calcium-rich items common for Taiwan Control for bias: None	Test: Not addressed Race: Asian Ethnicity: Asian
Soroko, 1994 ⁴⁸ Country: USA Population: Older women Source: community based cohort of older women in California Study design: Cross-sectional	Inclusion: 624 postmenopausal White women Exclusion: No data on milk consumption history and had bone mineral density measurements Excluded: 43 Inclusion age: >60 Followup: NA Mean age: 70.6	Diagnosis of LI: Not addressed Diet: Self reported Diet assessment: Standardized interview with food-frequency questionnaire to assess current dietary calcium intake and calcium supplementation history. Participants also quantified their daily milk consumption during adolescence (12 to 19 years of age), midlife (20 to 50 years of age), and older adulthood (after 50 years of age) as (1) "rarely or never" (classified as none), (2) "about every week, but not every day" (low), (3) "1 to 2 glasses per day, about every day" (medium), or (4) "3 or more glasses per day, about every meal" (high). Childhood milk intake was not queried because of expected poor recall. Control for bias: Adjustment	Test: Not addressed Race: Caucasian Ethnicity: Whites Higher milk consumption in adulthood was independently and significantly associated with higher bone mineral density levels at the mid radius, spine, total hip, intertrochanter, and trochanter. Higher teenage milk intake was associated with significantly higher bone mineral density at the spine and mid radius. Milk intake was not associated with bone mineral density of the ultradistal wrist. Analyses stratified by calcium supplementation revealed similar patterns

Study	Subjects	Diagnosis and Control for Bias	Comments
Tavani, 1995 ⁴⁹ Country: Italy Population: Postmenopausal women Source: 4 largest teaching and general hospitals in Milan Study design: Case-control	Inclusion: Cases: 241 postmenopausal women (median age 64 years, range 45-74 years) admitted to hospital for fracture of the hip. Controls- 719 controls hospitalized patients for acute, non-neoplastic, nontraumatic, nondigestive, non-hormone- related diseases Exclusion: Long-term modifications in diet Excluded: NR Inclusion age: 45-74 Followup: NA Mean age: 64	Diagnosis of LI: Not addressed Diet: Self reported Diet assessment: Trained interviewers used a structured questionnaire to collect data on frequency of 29 food items before the onset of the disease including major sources of calcium Control for bias: Adjustment	Test: Not addressed Race: NR Ethnicity: NR
Turner, 1998 ⁵⁰ Country: USA Population: Older women Source: The Third National Health and Nutritional Examination Survey, Phase 1 Study design: Cross-sectional	Inclusion: National sample of 953 southern women ages 50 years and older Exclusion: NR Excluded: NR Inclusion age: >50 Followup: NA Mean age: 68.8 ±11.5	Diagnosis of LI: Not addressed Diet: Self reported Diet assessment: Food-frequency questionnaire Control for bias: Adjustment	Test: Not addressed Race: 58% Caucasian, 27.6 African American, 14.7% Asian
Vatanparast, 2005 ⁵¹ Country: Canada Population: children and adolescents Source: Population based Study design: Prospective cohort	Inclusion: Participants in the University of Saskatchewan Pediatric Bone Mineral Accrual Study (PBMAS)-population-based sample of children in Saskatoon.7-year longitudinal data from 85 boys and 67 girls are analyzed Exclusion: History of chronic disease or chronic medication use, medical conditions, allergies, or medication use known to influence bone metabolism or calcium balance Excluded: NR Inclusion age: 8-20 years Followup: 7 years Mean age: 11.8±0.9 for girls; 13.5±1 for boys	Diagnosis of LI: Not addressed Diet: Self reported Diet assessment: Dietary intake was assessed by serial 24-hour recalls Control for bias: Adjustment	Test: Not addressed Race: Caucasian Ethnicity: Caucasian For every additional 1 mg calcium consumed by boys, 0.017 g BMC was accrued
Wyshak, 1989 ⁵² Country: USA Population: Women Source: University based Study design: Cross-sectional	Inclusion: 5,398 alumnae listed as currently alive by the alumnae offices of 8 colleges and two universities, response rate 71% Exclusion: NR Excluded: NR Inclusion age: >21 Followup: NA Mean age: 51.3 ±0.2	Diagnosis of LI: Not addressed Diet: Self reported Diet assessment: Questionnaire to asses any dietary restrictions including low milk intake Control for bias: Adjustment	Test: Not addressed Race: NR Ethnicity: NR

NS - not specified, NA - not applicable, NR - not reported

Appendix Table D2. Association between low dairy Ca++ intake and bone fractures

Study	Comparison	Outcome	Estimate	Mean (95% CI)
Goulding, 2004 ³⁷ Country: New Zealand Prepubertal children with a history of long-term milk avoidance Ca++ intake difference in comparison groups: NR/NR	Calcium intake below 300 mg/day vs. >300mg/day	History of fracture	Crude OR	1.26 (0.34; 4.65)
Looker, 1993 ⁴³ Country: USA Men and postmenopausal	Selected calcium cut points (mg~day) <400 vs. >1,000 in men	History of fracture	Adjusted for alcohol use, smoking, physical activity, BMI, and postmenopausal hormone use in the	0.51 (0.20; 1.10)
women Ca++ intake difference in comparison groups: NR/Y	Selected calcium cut points (mg~day) <400 vs. >1,000 in women		total sample of women in addition to age RR	0.91 (0.50; 1.60)
	Selected calcium cut points (mg~day) <400 vs., >1,000 in late menopausal women			0.73 (0.30; 1.60)
Tavani, 1995 ⁴⁹ Country: Italy Postmenopausal women Ca++ intake difference in comparison groups: NR/NR	Ca++ intake >1,026mg/day vs. <443mg/day	Hip fracture	Adjusted for age, education, smoking status, total alcohol consumption, and estrogen replacement therapy OR	1.20 (0.80; 2.00)

Appendix Table D3. Association between lactose intake and genetic polymorphism or self reported lactose intolerance

Study	Comparison	Outcome		Results
Lehtimaki, 2006 ²²	T/T vs. C/C	Lactose-free or low lactose	Statistically insignificant a	fter adjustment for baseline dietary
Country: Finland	C/T vs. C/C	diet	calcium intake, pubertal s	tage, age, and study area
Children and adolescents	T/T vs. C/T			
	T/T vs. C/C in women		_	
	C/T vs. C/C in women			ly lower for subjects with the C/C-
	T/T vs./ C/T in women		13910 genotype than the 1980, 1986, and 2001.	other genotypes over the study years
	T/T vs. C/C in men			
	C/T vs. C/C in men			e intake of calcium over the study
	T/T vs./ C/T in men			on of milk and milk products was
				ects with the C/C-13910 genotype
				1980 to 2001 For male subjects >10
				ption of milk and dairy products was
				ects with the C/C-13910 genotype
			over the study years from Estimate	Mean (95%Cl)
Enattah, 2005 ⁹	T/T or T/C vs. C/C	Liss of milk products	OR	
Country: Finland Elderly	1/1 01 1/C vs. C/C	Use of milk products	OR	2.06 (1.38; 3.06)
Lideny	T/T vs. C/C			3.79 (1.02; 14.15)
Country: Austria	C/T vs. C/C			1.84 (0.84; 4.03)
Adult males	T/T vs. C/T			2.07 (0.57; 7.44)
Kull, 2009 ²¹	T/T vs. C/C	Milk consumption (dL/day)	Mean Difference	1.00 (0.34; 1.66)
Country: Estonia	C/T vs. C/C			0.80 (0.21; 1.39)
Adults	T/T vs. C/T			0.20 (-0.51; 0.91)
	Hypolactasia vs.			-0.80 (-1.32; -0.28)
	normolactasia			
	Self reported LI vs. none			-1.40 (-2.12; -0.68)

Appendix Table D4. Association between low lactose diets, lactose intolerance or malabsorption, and clinical symptoms

Study	Comparison	Outcome	Crude odds Ratio (95% CI)
Dietary preferences as a lifestyle cho	oice		
Black, 2002 ³² Country: New Zealand Prepubertal children with a history of long-term milk avoidance	Bad taste of milk vs. not Lifestyle choice: The family consumed soymilk or goat milk rather than cow milk vs. not	Presence of milk related symptoms	0.05 (0.01; 0.24) 0.22 (0.04; 1.21)
Ca++ intake difference in comparison groups: NR/NR	Subjects whose family member avoided cow milk consumption vs. not		1.26 (0.33; 4.84)
Genetic polymorphism			
Obermayer-Pietsch, 2004 ²⁵ Country: Austria Postmenopausal women	TT vs. CC	Dislike of milk taste Frequency of aversion to milk consumption	0.83 (0.25; 2.73) 0.26 (0.09; 0.70)
Ca++ intake difference in comparison		Dislike of milk taste	1.54 (0.58; 4.11)
groups: 0.55/Y		Frequency of aversion to milk consumption	0.14 (0.05; 0.39)
		Dislike of milk taste	0.54 (0.20; 1.43)
		Frequency of aversion to milk consumption	1.80 (0.56; 5.81)
Dbermayer-Pietsch, 2007 ²⁴	TT vs. CC	Dislike of milk taste	0.18 (0.05; 0.63)
Country: Austria Postmenopausal women Ca++ intake difference in comparison groups: 349/Y		Aversion to milk consumption	0.05 (0.01; 0.40)
inattah, 2004 ⁷ country: Finland ′oung men ca++ intake difference in comparison roups: /	TT or C/T vs. CC	Self reported lactose intolerance	0.39 (0.09; 1.65)
Sugatschka, 2005 ¹²	T/T vs. C/C	Self-reported lactose intolerance	1.49 (0.09;2 4.47)
Country: Austria	C/T vs. C/C	•	2.03(0.22;18.59)
Adult males Ca++ intake difference in comparison groups: 5/N	T/T vs. C/T		0.73(0.08;6.74)
Gugatschka, 2007 ¹³	T/T vs. C/C	Self reported Lactose intolerance	1.35 (0.08; 22.12)
Country: Austria	C/T vs. C/C		1.48 (0.15; 14.48)
Elderly male Ca++ intake difference in comparison groups: -7/N	T/T vs. C/T		0.91 (0.09; 9.00)
Black, 2002 ³² Country: New Zealand Prepubertal children with a history of	Lactose intolerance vs. none Consulted a health professional vs. not	Presence of milk related symptoms	<u>190.09 (9.92; 3642.28)</u> 13.50 (3.40; 53.68)

Appendix Table D4. Association between low lactose diets, lactose intolerance or malabsorption, and clinical symptoms (continued)

Study	Comparison	Outcome	Crude odds Ratio (95% CI)
long-term milk avoidance Ca++ intake difference in comparison groups: NR/NR			
Objectively detected lactose malabs	orption		
Goulding, 1999 ¹¹ Country: New Zealand Middle age and older women Ca++ intake difference in comparison groups: NR/NR	Malabsorbers vs. absorbers	Symptoms of gastrointestinal discomfort associated with milk intake	2.06 (0.04; 106.52)
Kudlacek, 2002 ²⁰ Country: Austria Adults	Moderate lactose malabsorption vs. absorbers	Moderate symptoms (diarrhea, abdominal cramps) during the H2 breath test	1.34 (0.59; 3.01)
Ca++ intake difference in comparison groups: NR/NR	Moderate lactose malabsorption vs. absorbers	Severe symptoms (diarrhea, abdominal cramps) during the H2 breath test	3.58 (1.43; 9.00)
	Severe lactose malabsorption vs. absorbers	Moderate symptoms (diarrhea, abdominal cramps) during the H2 breath test	1.66 (0.86; 3.19)
		Severe symptoms (diarrhea, abdominal cramps) during the H2 breath test	6.22 (2.87; 13.51)
Di Stefano, 2002 ⁵ Country: Italy Adults Ca++ intake difference in comparison groups: -54/Y	Lactose malabsorption vs. absorbers	Symptoms of LI	107.98 (6.34; 1838.99)
Horowitz, 2987 ¹⁷ Country: Austria Postmenopausal women Ca++ intake difference in comparison groups: /	Malabsorbers vs. absorbers	History of milk intolerance	1.50 (0.31; 7.19)
Rockell, 2005 ⁴⁶ Country: New Zealand	Baseline vs. 2 years of followup	Any symptoms related to milk intake were the reason for avoidance	3.30 (1.33; 8.19)
Prepubertal children with a history of long-term milk avoidance Ca++ intake difference in comparison groups: NR/NR		No milk intake whatsoever	8.95 (3.00;2 6.71)

Appendix Table D5. Gains in osteodensitometric values in prepubertal boys consuming low lactose diet (74% of the recommended daily Ca++ intake) after interventions with dairy foods (1,607 vs. 747mg/day of Ca++)⁵³

Outcome	Outcome Mean ±STD in Active Group	Outcome Mean ± STD in Control Group	Mean Difference (95% Cl)
12 months	Gain in BMD		
Radial metaphysis	14.6±19.2	11.2±16.7	3.4 (-1.237; 8.037)
Radial diaphysis	25.6±22.2	22.3±19.6	3.3 (-2.096; 8.696)
Femoral neck	22±31.9	22.7±30	-0.7 (-8.674; 7.274)
Femoral trochanter	25±31.3	20.5±27.5	4.5 (-3.092; 12.092)
Femoral diaphysis	76.3±31.7	64.3±33	12 (3.675; 20.325)
Lumbar spine (L2–L4)	25.9±18	28.1±18.5	-2.2 (-6.897; 2.497)
12 months	Gain in BMC (mg/year)		
Radial metaphysis	79±62	71±56	8 (-7.219; 23.219)
Radial diaphysis	93±58	87±46	6 (-7.5; 19.5)
Femoral neck	159±187	164±222	-5 (-57.752; 47.752)
Femoral trochanter	472±198	495±211	-23 (-75.635; 29.635)
Femoral diaphysis	4,460±2234	4,011±2119	449 (-111.669; 1009.669)
Lumbar spine (L2–L4)	1,971±804	1,994±814	-23 (-231.214; 185.214)
Mean of 5 appendicular skeletal sites	1,064±470	969±449	95 (-23.35; 213.35)

Bold - statistically significant difference at 95% confidence level

Study Difference in Daily Ca++ Intake in Comparison Groups	Comparison	Outcome	Estimate	Mean Difference (95% Cl)
Lactose free diet				
		BMD spine (L1±L4)		0.04 (-0.02; 0.10)
Country: Hong Kong	vs. lactovegetarians	BMD femoral neck	_	0.02 (-0.02; 0.06)
Elderly Chinese vegetarian		BMD intertrochanteric area	_	0.00 (-0.06; 0.06)
women		BMD ward triangle	_	0.00 (-0.04; 0.04)
Ca++ intake difference in comparison groups: -94/Y				
		Total body BMD		0.04 (0.03; 0.05)
Country: New Zealand	baseline	33% radius BMD	_	0.06 (0.05; 0.07)
Prepubertal children with a		Lumbar spine (L2–4) BMD		0.05 (0.03; 0.07)
nistory of long-term milk		Femoral neck BMD	_	0.11 (0.07; 0.15)
avoidance		Hip trochanter BMD		0.10 (0.07; 0.12)
Ca++ intake difference in		UD radius, z score		-0.35 (-0.61; 0.21)
comparison groups: 182/Y		33% radius, z score		0.38 (-0.10; 0.67)
		Lumbar spine (L2–4), z	_	-0.22 (-0.39; -0.05)
		score	_	
		Femoral neck, z score		0.86 (0.20; 1.51)
		Hip trochanter, z score	_	0.69 (0.23; 1.15)
		Total body, z score	-	-0.28 (-0.40; -0.12)
		Total-body BMD	_	0.13 (-0.17; 0.43)
Country: New Zealand Prepubertal children with a history of long-term milk avoidance Ca++ intake difference in comparison groups: NR/NR	avoiders vs. reference healthy children	Femoral neck BMD		-1.11 (-2.00; -0.22)
		Lumbar spine BMD		-0.03 (-0.08; 0.01)
Country: Taiwan Postmenopausal Taiwanese women Ca++ intake difference in comparison groups: NR/NR	practice vs. nonlong-term vegan and nonvegan vegetarians	Femoral neck BMD	continuous variable), vigorous physical activity (three categories), calcium, protein, and nonprotein kcal (as continuous variables)	-0.05 (-0.08; -0.02)
		Femoral BMD (total)		-0.05 (-0.10; -0.01)
Country: Estonia Adults	vs. high (>4dL/day)	Spinal BMD (L1- L4) g/cm ²	-	-0.08 (-0.14; -0.01)
Ca++ intake difference in comparison groups: NR/NR				
Du, 2002 ⁶ Country: China	No milk consumers vs. low milk group (<22±18 g/day)	BMD (g/cm ²); distal one- third radius	Crude	-0.03 (-0.04; -0.01)

Study Difference in Daily Ca++ Intake in Comparison Groups	Comparison	Outcome	Estimate	Mean Difference (95% CI)
		Distal one-third ulna		-0.02 (-0.03; 0.00)
Ca++ intake difference in		Distal one-tenth radius	-	-0.03 (-0.04; -0.01)
comparison groups: NR/NR		Distal one-tenth ulna	-	-0.02 (-0.04; 0.00)
		Distal one-third radius	-	-0.04 (-0.05; -0.02)
	group (>128±165 g/day)	Distal one-third ulna	_	-0.02 (-0.03; 0.00)
		Distal one-tenth radius	_	-0.04 (-0.05; -0.02)
		Distal one-tenth ulna	-	-0.03 (-0.05; -0.02)
Country: Hong Kong	vs. omnivores	BMD (g=cm ²) spine (L1±L4)		0.00 (-0.06; 0.06)
Elderly Chinese vegetarian		BMD (g=cm ²) femoral neck	-	-0.03 (-0.06; 0.00)
women Ca++ intake difference in		BMD (g=cm ²) Intertrochanteric area	-	-0.04 (-0.09; 0.01)
comparison groups: NR/NR		BMD (g=cm ²) ward triangle	-	-0.05 (-0.08; -0.02)
Genetic polymorphism		(g) (,,
		Lumbar BMD		0.07 (0.01; 0.13)
Country: Austria		Femoral neck	-	0.05 (0.01; 0.09)
Postmenopausal women		Total hip	-	0.07 (0.02; 0.12)
Ca++ intake difference in		Ward's triangle	-	0.06 (0.01; 0.11)
comparison groups: 0.55/Y		Lumbar BMD	-	0.00 (-0.05; 0.05)
		Femoral neck	-	0.01 (-0.03; 0.05)
		Total hip	-	0.03 (-0.01; 0.07)
		Ward's triangle	-	0.02 (-0.02; 0.06)
	-	Lumbar BMD	-	0.07 (0.03; 0.11)
		Femoral neck	-	0.04 (0.01; 0.08)
		Total hip	-	0.04 (0.00; 0.08)
		Ward's triangle	-	0.04 (0.00; 0.08)
		Lumbar BMD		0.07 (-0.01; 0.15)
Country: Austria		Femoral neck BMD [g/cm ²]	-	0.05 (0.00; 0.10)
Postmenopausal women Ca++ intake difference in		Total hip BMD	-	0.07 (0.01; 0.13)
comparison groups: 349/Y				
		Lumbar spine BMD (g/cm ²)	_	0.05 (-0.49; 0.59)
Country: Finland		Femoral neck BMD (g/cm ²)	_	0.04 (-0.59; 0.67)
Young men		Trochanter BMD	_	0.04 (-0.45; 0.53)
Ca++ intake difference in		Total hip BMD		0.03 (-0.44; 0.50)
comparison groups: NR/NR		BMD, lumbar spine		0.03 (-0.03; 0.09)
		BMD, femoral neck	weight, smoking, alcohol	0.01 (-0.05; 0.08)
		BMD, total hip	consumption and current exercise	0.02 (-0.04; 0.09)
	C/T vs. C/C	Lumbar spine BMD	Crude	0.01 (-0.60; 0.63)

Study Difference in Daily Ca++ Intake in Comparison Groups	Comparison	Outcome	Estimate	Mean Difference (95% Cl
		Femoral neck BMD		0.01 (-0.50; 0.52)
		Trochanter BMD		-0.01 (-0.56; 0.55)
		Total hip BMD		0.00 (-0.49; 0.50)
		BMD, lumbar spine		0.05 (-0.01; 0.10)
		BMD, femoral neck	weight, smoking, alcohol	0.01 (-0.05; 0.08)
		BMD, total hip	consumption and current exercise	0.02 (-0.04; 0.08)
		Lumbar spine BMD		0.04 (-0.50; 0.57)
		Femoral neck BMD		0.03 (-0.59; 0.64)
		Trochanter BMD		0.04 (-0.46; 0.55)
		Total hip BMD		0.03 (-0.45; 0.51)
		BMD, lumbar spine		-0.01 (-0.06; 0.03)
		BMD, femoral neck	weight, smoking, alcohol	0.00 (-0.06; 0.06)
		BMD, total hip	consumption and current exercise	0.00 (-0.05; 0.06)
-		Femoral BMD (total)		-0.03 (-0.07; 0.02)
Country: Estonia		Spinal BMD (L1- L4)		-0.01 (-0.07; 0.05)
Adults		Femoral BMD (total)		-0.03 (-0.07; 0.01)
Ca++ intake difference in		Spinal BMD (L1- L4)		-0.02 (-0.07; 0.03)
comparison groups: NR/NR		Femoral BMD (total)		0.00 (-0.03; 0.04)
		Spinal BMD (L1-L4)		0.00 (-0.05; 0.05)
		Femoral BMD (total)		0.03 (-0.01; 0.07)
		Spinal BMD (L1-L4)		0.02 (-0.03; 0.06)
_actose intolerance				
Corazza, 1995 ⁴ Country: Italy Postmenopausal women Ca++ intake difference in comparison groups: -246/Y	Lactose malabsorbers with symptoms of intolerance vs. without symptoms	BMD z score	Crude	-0.60 (-1.17; -0.03)
Country: Italy		BMD (T-score): lumbar spine		-0.98 (-1.32; -0.64)
Adults Ca++ intake difference in		BMD (T-score): femoral neck		-0.94 (-1.28; -0.60)
comparison groups: -240/Y		BMD (z-score): lumbar spine		-0.90 (-1.24; -0.56)
		BMD (z-score): femoral neck		-0.88 (-1.22; -0.54)
Corazza, 1995 ⁴ Country: Italy Postmenopausal women	Lactose intolerace (clinical diagnosis) vs. not	BMD z score	Crude	0.30 (-0.16; 0.76)

D-352

Study Difference in Daily Ca++ Intake in Comparison Groups	Comparison	Outcome	Estimate	Mean Difference (95% CI)
Ca++ intake difference in comparison groups: -138/NR				
Country: Estonia Adults	vs. not	Femoral BMD (total) g/cm ² Spinal BMD (L1- L4) g/cm ²	_	-0.01 (-0.06; 0.04) -0.04 (-0.10; 0.02)
Ca++ intake difference in comparison groups: NR/NR				
Country: Israel Adults	population; BMD z-Scores	BMD z-Scores: femoral neck in Premenopausal women		0.15 (-0.20; 0.50)
Ca++ intake difference in comparison groups: NR/NR		Hip in premenopausal women	-	0.25 (-0.01; 0.51)
		L2–L4 in premenopausal women	-	-0.59 (-0.96; -0.22)
		Femoral neck in postmenopausal women	-	-0.07 (-0.38; 0.24)
		Hip in postmenopausal women	-	0.04 (-0.28; 0.36)
		L2–L4 in Postmenopausal women	-	-0.87 (-0.95; -0.79)
		Femoral neck in men	-	-0.45 (-0.88; -0.02)
		Hip in men L2–L4 in men	-	-0.45 (-0.92; 0.02) -1.32 (-1.74; -0.90)
Lactose malabsorption				-1.52 (-1.74, -0.50)
		Femoral BMD, no fractures		-0.01 (-0.03; 0.01)
Country: Finland Perimenopausal women	tolerance test	Femoral BMD, wrist fractures	menopausal status, weight, and HRT history	-0.01 (-0.06; 0.04)
Ca++ intake difference in comparison groups: -280/Y		Femoral BMD, ankle fractures	-	-0.03 (-0.12; 0.06)
		Femoral BMD, tibial fracture		-0.14 (-0.23; -0.05)
		Spinal bone BMD, no fractures	_	-0.01 (-0.03; 0.02)
		Spinal bone BMD, wrist fractures	_	-0.04 (-0.08; 0.00)
		Spinal bone BMD, ankle fracture	_	-0.05 (-0.15; 0.05)
		Spinal bone BMD, tibial fracture		-0.08 (-0.17; 0.00)

D-353

Study Difference in Daily Ca++ Intake in Comparison Groups	Comparison	Outcome	Estimate	Mean Difference (95% CI)
Honkanen, 1996 ¹⁶ Country: Finland perimenopausal women	Positive vs. negative lactose tolerance test	Femoral BMD	Adjusted for Calcium intake, weight, age, years since menopause, HRT	0.15 (-18.02; 18.32)
Ca++ intake difference in comparison groups: -270/Y	Positive vs. negative lactose tolerance test in premenopausal	Spinal BMD	Crude	0.01 (-0.04; 0.06)
	Positive vs. negative lactose tolerance test in postmenopausal	-		-0.05 (-0.09; -0.01)
	Positive vs. negative lactose tolerance test in postmenopausal, hormone replacement therapy 6 months or more	-		-0.08 (-0.12; -0.03)
	Positive vs. negative lactose tolerance test in postmenopausal, no HRT	-		-0.02 (-0.07; 0.04)
	Positive vs. negative lactose tolerance test in premenopausal			-0.02 (-0.07; 0.04)
	Positive vs. negative lactose tolerance test in postmenopausal	-		-0.03 (-0.06; 0.00)
	Positive vs. negative lactose tolerance test in postmenopausal, hormone replacement therapy 6 months or more	-		-0.05 (-0.09; -0.01)
	Positive vs. negative lactose tolerance test in postmenopausal, no HRT			-0.01 (-0.06; 0.04)
Country: Italy		BMD (T-score): lumbar spine		-0.22 (-0.49; 0.05)
Adults Ca++ intake difference in		BMD (T-score): femoral neck		-0.21 (-0.48; 0.06)
comparison groups: -54/Y		BMD (z-score): lumbar spine		-0.25 (-0.52; 0.02)
		BMD (z-score): femoral neck		-0.22 (-0.49; 0.05)
Corazza, 1995 ⁴ Country: Italy Postmenopausal women Ca++ intake difference in comparison groups: -2/N	Lactose malabsroption vs. no	BMD z score	Crude	-0.30 (-0.77; 0.17)
Country: Finland	Malabsorbers vs. absorbers (men only)	Mineral density distal radius		0.01 (-0.02; 0.03)
Adults	Malabsorbers vs. absorbers	Mineral density distal		0.03 (0.00; 0.05)

Study Difference in Daily Ca++ Intake in Comparison Groups	Comparison	Outcome	Estimate	Mean Difference (95% CI)
Ca++ intake difference in comparison groups: NR/NR	(women only)	radius		
Country: Austria	Moderate lactose malabsorption vs. no	DEXA (radial) (g/cm ²)	-	-0.01 (-0.19; 0.17)
Adults Ca++ intake difference in	Severe lactose malabsorption vs.	DEXA (radial)(g/cm ²)	-	-0.07 (-0.29; 0.15)
comparison groups: NR/NR	Severe lactose malabsorption vs. moderate	DEXA (radial)(g/cm ²)	-	-0.06 (-0.21; 0.09)
Horowitz, 1987 ¹⁷ Country: Austria Postmenopausal women Ca++ intake difference in comparison groups: NR/NR	Lactose malabsroption vs. no	BMD of the right forearm, mg/ml	Crude	-17.00 (-61.44; 27.44)
Country: Finland	only)	Bone mineral linear density (g/cm), distal radius	-	0.00 (-0.17; 0.17)
Adults Ca++ intake difference in		Bone mineral linear density (g/cm), midshaft radius	-	0.06 (-0.09; 0.21)
comparison groups: NR/NR		Bone mineral linear density (g/cm), midshaft ulna	-	0.02 (-0.12; 0.16)
	Malabsorbers vs. absorbers (women only)	Bone mineral linear density (g/cm), distal radius	-	0.03 (-0.10; 0.16)
		Bone mineral linear density (g/cm), midshaft radius	-	0.02 (-0.08; 0.12)
		Bone mineral linear density (g/cm), midshaft ulna	-	0.03 (-0.05; 0.11)

Bold – statistically significant

Appendix Table D7. Association between lactose intake and metabolism and bone density (BD)

Study Difference in Daily Ca++ Intake in Comparison Groups	Comparison	Outcome	Estimate	Mean Difference (95% CI)
Honkanen, 1996 ¹⁶ Country: Finland Perimenopausal women Ca++ intake difference in	Positive vs. negative lactose tolerance test	Spinal BD, mg/cm	Adjusted for calcium intake, weight, age, years since menopause, HRT	28.27 (3.73; 52.81)
comparison groups: -270/Y Gugatschka, 2007 ¹³ Country: Austria Elderly male Ca++ intake difference in comparison groups: -221/Y		Spinal BD (L1–L4) Z score Femoral BD (total) Z score Femoral BD (neck) Z score Femoral BD (trochanteric) Z score		0.02 (-0.55; 0.59) -0.13 (-0.48; 0.22) -0.14 (-0.47; 0.19) -0.26 (-0.62; 0.10)
		Spinal BD (L1–L4) Z score Femoral BD (total) Z score Femoral BD (neck) Z score Femoral BD (trochanteric) Z score	-	-0.07 (-0.68; 0.54) -0.17 (-0.56; 0.22) -0.02 (-0.38; 0.34) -0.27 (-0.67; 0.13)
Gugatschka, 2005 ¹² Country: Austria Adult males Ca++ intake difference in comparison groups: -3/N		Spinal BD (L1–L4) Z score Femoral BD (total) Z score Spinal BD (L1–L4) Z score Femoral BD (total) Z score Spinal BD (L1–L4) Z score Femoral BD (total) Z score	- - - -	0.41 (-0.11; 0.92) 0.04 (-0.27; 0.34) 0.29 (-0.26; 0.83) 0.01 (-0.33; 0.34) -0.12 (-0.49; 0.26) -0.03 (-0.27; 0.21)
Gugatschka, 2007 ¹³ Country: Austria Elderly male Ca++ intake difference in comparison groups: 14/N		Spinal BD (L1–L4) Z score Femoral BD (total) Z score Femoral BD (neck) Z score Femoral BD (neck) Z score Femoral BD (trochanteric) Z score	-	-0.09 (-0.49; 0.31) -0.04 (-0.31; 0.23) 0.12 (-0.16; 0.40) -0.01 (-0.31; 0.29)

Bold - statistically significant

Appendix Table D8. Evidence table fo	r blinded lactose intoleran	nce treatment studies: Qu	Jestion 3 and 4

Author, Year, Study Design, Study Sponsorship, Country, Length of Followup	Subject Selection, Data Source, Methods to Measure Outcomes, Inclusion/Exclusion Criteria	Subject Characteristics	Treatment-Active, Adherence Evaluations	Treatment- Control, Adherence Evaluations	Outcome assessment/ Results and Conclusions	Quality of the Study
A. Commercially-ava	ailable lactase/lactose hyd	rolysed milk, or non-	-lactose solutions			
Montalto, 2005 ⁵⁴ RCT, crossover Sponsorship: not reported Italy Duration of symptom recording: 8 hours	Data source: 30 Italian subjects referred because of symptoms compatible with lactose intolerance with a positive lactose H2 breath test. Each patient underwent, in a random order, three H2 breath tests. An interval of at least 72 hours was allowed among successive tests (20 g lactose), to avoid the effect of colonic acidification. Inclusion criteria: Symptoms compatible with lactose intolerance. Methods to measure outcomes: Subjects kept a diary where they recorded occurrence of intolerance symptoms for 8 hours following milk ingestion.	Mean age (range): 43 (18-65) Gender: women 63%. Race/ethnicity: not reported Comorbidities: not reported Cointerventions: not reported	β-d-galactosidase from <i>Kluyveromyces</i> <i>lactis</i> 1) Test A -enzyme (3000 UI) added to 400 mL milk (lactose content 20 g) 10 h before milk consumption x 1 dose 2) Test B-enzyme (6000 UI) added 5 min before 400 mL milk (lactose content 20 g) consumption x 1 dose	Placebo before 400 mL milk (lactose content 20 g) plus aspartame (to simulate the taste of lactase-treated milk x 1 dose	Clinical score based on symptoms whose severity was indicated by a score for each symptom (0=absent; 1=mild; 2=moderate; 3=severe). Conclusion(s): A significant reduction of the mean clinical score after both test A (0.36 ± 0.55) and test B (0.96 ± 0.85) versus placebo (3.77 ± 0.79) (P<0.001). There was also a significant reduction after Test A versus Test B (P=0.03).	Allocation concealment: adequate (numbered containers, identical in shape and color) Blinding: double + analysis by a blinded statistician. Intent-to-treat analyses: 100% followup Study withdrawals adequately described: no withdrawals reported
Gremse, 2003 ⁵⁵ RCT, crossover Sponsorship: not reported USA Duration of symptom recording: 2 weeks	Data source: 30 American child subjects with lactose mal- digestion a positive lactose H2 breath test. Inclusion criteria: Recurrent abdominal pain of childhood with at	Mean age (range): 11 (3-17) Gender: women 63%. Race/ethnicity: black 53%, white 47%. Comorbidities: not	240 mL Lactose- free milk (LFM) to which lactase 2 g from <i>Kluyveromyces</i> <i>lactis</i> (Lactaid, Pleasantville, NY) was added to 2%	240 mL Milk (lactose content 12 g) 2% homogenized milk plus aspartame (to simulate the taste of lactase-treated milk) taken for 14	Symptom scores for the 14 day period (mean ± SEM). Severity of symptoms was graded as: 0=none; 1=trivial, 2=mild; 3= moderate; 4=severe. Sum of the	Allocation concealment: unclear Blinding: Double Intent-to-treat analyses: 100% followup Study withdrawals

Author, Year, Study Design, Study Sponsorship, Country, Length of Followup	Subject Selection, Data Source, Methods to Measure Outcomes, Inclusion/Exclusion Criteria	Subject Characteristics	Treatment-Active, Adherence Evaluations	Treatment- Control, Adherence Evaluations	Outcome assessment/ Results and Conclusions	Quality of the Study
	least 3 discrete episodes of abdominal pain severe enough to affect daily activities for 3 months or more. Exclusion criteria: Organic causes of abdominal pain. Methods to measure outcomes: Subjects and/or their parents recorded their symptoms daily in a diary that was collected at weekly intervals during each study period.	reported Cointerventions: not reported	homogenized milk (lactose content 12 g) taken for 14 days (2 week washout period)	days	individual symptom scores was calculated for each 14-day study period and averaged for all subjects. Significant increase in abdominal pain during the lactose ingestion period compared to the lactose-free period. Conclusion(s): Authors conclude that ingestion of 12 g of lactose daily is associated with increased abdominal pain in susceptible children with lactose maldigestion.	adequately described: no withdrawals reported
Järvinen, 2003 ⁵⁶ RCT, crossover Sponsorship: not reported Finland Duration of symptom recording: 8 hours	Data source: 27 Finnish subjects who had experienced gastrointestinal symptoms after consuming milk or food containing lactose. Inclusion criteria: lactose maldigestion based on rise in blood glucose <1.1 mmol/l within 1 hour after ingesting 50 g lactose dissolved in water. Methods to measure outcomes: Gastrointestinal symptoms including	Students and staff at a university. No further information provided.	100 g chocolate sample consisting of lactose-free milk powder.	100 g chocolate sample consisting of low-lactose milk powder (lactose content 2 g). 100 g chocolate sample consisting of whole milk powder (lactose content 12 g). 100 g chocolate sample consisting of whole milk (lactose content 12 g). The chocolate sample was eaten in the morning	Number of subjects reporting symptoms and mean symptom scores for individual gastrointestinal symptoms. Conclusion(s): Numbers of subjects reporting GI symptoms did not differ significantly after eating chocolate samples.	Allocation concealment: unclear Blinding: described as "blinded," no further details. Intent-to-treat analyses: 100% followup Study withdrawals adequately described: no withdrawals reported

Author, Year, Study Design, Study Sponsorship, Country, Length of Followup	Subject Selection, Data Source, Methods to Measure Outcomes, Inclusion/Exclusion Criteria	Subject Characteristics	Treatment-Active, Adherence Evaluations	Treatment- Control, Adherence Evaluations	Outcome assessment/ Results and Conclusions	Quality of the Study
	flatulence, abdominal bloating, abdominal pain, borgorygmi and nausea were recorded on a questionnaire with a scale ranging from 0 (no symptoms) to 10 (very severe symptoms disturbing normal life) once every hour for the first 3 hours and then two more times (at 4-6 and 7-8 hours) until 8 hours had elapsed since the test meal.			between 8 and 10 o'clock after an overnight fast		
Suarez, 1998 ⁵⁷ RCT, crossover Sponsorship: Department of Veteran Affairs, the National Institute of Diabetes and Digestive and Kidney Diseases, and the National Dairy Council. USA Duration of symptom recording: 1 week	Data source: 31 American women subjects with lactose maldigestion a positive lactose H2 breath test plus 31 American women digester controls. Inclusion criteria: Lactose maldigestion based on an increase in the breath-hydrogen concentration of >0.45 mmol/L (10 ppm) after the oral ingestion of a 250-mL aqueous solution containing 15 g lactose (0.18 mol/L) was used as the indicator of lactose maldigestion. Exclusion criteria: Previously had gastrointestinal surgery,	Maldigestion group (n=31): Mean age 46.9 . 2.6 y Gender: women 100%. Race/ethnicity: Asian 29%; Hispanic 16%; black 6%; white 45%, of whom 4 were Jewish Digestion group Mean age 49.4 ±2.4 Gender: women 100%. Race/ethnicity: white 100% Prior to the study, 23 women in the lactose mal- digestion group	Lactose hydrolyzed products (LHP), lactose totaling 34 g daily. The lactose in fresh, low-fat milk was hydrolyzed by adding 1.07 g of a lactase preparation obtained from <i>Kluyveromyces</i> <i>lactis</i> 240 mL lactose hydrolyzed, 1%-fat milk with breakfast and dinner; 1 serving (28 g) of a hard cheese at lunch and at dinner; and 240 mL low-fat, strawberry flavored, lactose-hydrolyzed yogurt at lunch. Subjects ingested	Conventional diary products (CDP) lactose totaling 34 g daily. 240 mL conventional, 1%- fat milk with breakfast and dinner; 1 serving (28 g) of a hard cheese at lunch and at dinner; and 240 mL (8 oz) lowfat, strawberry- flavored yogurt at lunch time	Severity of symptoms, (Mean ± SEM), ranked on a continuous scale from 0 to 5 as follows: 0 (no symptoms), 1 (trivial), 2 (mild), 3 (moderate), 4 (strong), or 5 (severe symptoms). Women with lactose maldigestion reported significantly increased flatus frequency and subjective impression of rectal gas during the period of high lactose intake; however, bloating, abdominal pain, diarrhea, and the global perception of overall symptom	Allocation concealment: unclear Blinding: Double Intent-to-treat analyses: 100% followup Study withdrawals adequately described: no withdrawals reported

Author, Year, Study Design, Study Sponsorship, Country, Length of Followup	Subject Selection, Data Source, Methods to Measure Outcomes, Inclusion/Exclusion Criteria	Subject Characteristics	Treatment-Active, Adherence Evaluations	Treatment- Control, Adherence Evaluations	Outcome assessment/ Results and Conclusions	Quality of the Study
	had significant intercurrent illnesses, had received antibiotic therapy within the past 2 months, or allergy to aspartame, milk, yogurt, or cheese. Methods to measure outcomes: The occurrence and severity of symptoms (bloating, abdominal pain or cramps, and subjective impressions of rectal gas excretion) were self-rated by subjects on 2 occasions daily (for the periods from breakfast time to dinnertime and from dinnertime to bedtime) during the baseline and the 2 test periods.	and 2 in the lactose digestion group believed that the ingestion of dairy products resulted in appreciable abdominal symptoms.	their regular diets with the exception of the additional dairy products. The dairy products provided <1300 mg Ca/d; it was assumed that the remainder of the diet provided <200 mg.		severity were not significantly different between the 2 treatment periods. Conclusion(s): Authors conclude that the symptoms resulting from lactose maldigestion are not a major impediment to the ingestion of a dairy-rich diet supplying <1500 mg Ca/day.	
Xenos, 1998 ⁵⁸ RCT, crossover Sponsorship: not reported Greece Duration of symptom recording: 1 day	Data source: 8 Greek lactose intolerant volunteers. Inclusion criteria: Rise in blood glucose levels <1.1 mmol/L above fasting level after ingestion of lactose (1 g/kg of body weight) and if intestinal symptoms occurred. Methods to measure outcomes: Subjects completed questionnaire regarding	Mean age 32 No other data were provided.	Lactose treatment: β -D-galactosidase 100 u/mL + 100 g lactose dissolved in water. There was a washout period of 1 week between challenges.	Matching placebo + 100 g lactose dissolved in water.	Subjects reporting symptoms based on ratings (0=none to 4=severe), 8 hours after lactose challenge. Conclusion(s): Subjective ratings of the severity of symptoms (cramps, belching, flatulence, diarrhea) were significantly decreased with the lactose treatment	Allocation concealment: unclear Blinding: Double Intent-to-treat analyses: 100% followup Study withdrawals adequately described: no withdrawals reported

Author, Year, Study Design, Study Sponsorship, Country, Length of Followup	Subject Selection, Data Source, Methods to Measure Outcomes, Inclusion/Exclusion Criteria	Subject Characteristics	Treatment-Active, Adherence Evaluations	Treatment- Control, Adherence Evaluations	Outcome assessment/ Results and Conclusions	Quality of the Study
	symptoms 8 hours after consuming tests and then every 8 hours until 24 hours elapsed. Symptoms were rated from 0=none to 4=severe.				compared to placebo.	
Suarez, 1997 ⁵⁹ RCT, crossover Sponsorship: Department of Veteran Affairs, the National Institute of Diabetes and Digestive and Kidney Diseases, and the National Dairy Council. USA Duration of symptom recording: 1 week	Data source: 19 American symptomatic lactase-nonpersistent (S-LNP) subjects self- described as "severely lactose intolerant," plus 13 LNP subjects who denied lactose intolerance (A-LNP), and 10 lactase- persistent subjects who believed they were lactose intolerant (S- LP). Inclusion criteria: Individuals who reported GI symptoms after one cup of milk. Lactose maldigestion based on an increase in the breath-hydrogen concentration of >10 ppm after the oral ingestion of a 250-mL aqueous solution containing 15 g lactose was used as the indicator of lactose malabsorption, hence LNP. Exclusion criteria:	S-LNP Group (n=19) Mean age 34 ± 22 years (range 18-43) Gender: women 53%. Race/ethnicity: Asian 63%; black 11%; Hispanic 5%; white 21% A-LNP Group (n=13) Mean age 35.9 \pm 11 years (range 25-69) Gender: women 38%. Race: Asian 69%; black 8%; Hispanic 15%; white 8% S-LP Group (n=10) Mean age 35.9 \pm 11 years (range 25-69) Gender: women 38%. Race/ethnicity: Asian 69%; black 8%; Hispanic 15%; white 8%	240 mL lactose hydrolyzed milk (lactose totaling 11.8 g, 23.6 daily), consumed at breakfast and dinner. The lactose in fresh, low-fat milk was hydrolyzed by adding 1.07 g of a lactase preparation obtained from <i>Kluyveromyces</i> <i>lactis</i> to 1 L milk. A washout period of 7 days between treatments.	240 mL regular milk (lactose totaling 11.8 g, 23.6 daily), plus aspartame (to simulate the taste of lactase-treated milk, consumed at breakfast and dinner.	Mean symptom severity scores ranked scale on a scale as follows: 0=none; 1=trivial; 2= mild; 3=moderate; 4= strong; 5= severe. <i>Extracted from graph</i> Neither LNP group had a significant increased in symptoms during the regular milk period compared to the lactose hydrolyzed milk period. S-NLP subjects reported significantly greater gaseous symptoms compared to A-NLP during both feeding periods. Conclusion(s): Authors concluded lactase-nonpersistent subjects can tolerate two cups of milk per day without appreciable symptoms.	Allocation concealment: unclear Blinding: Double Intent-to-treat analyses: 100% followup Study withdrawals adequately described: no withdrawals reported

Author, Year, Study Design, Study Sponsorship, Country, Length of Followup	Subject Selection, Data Source, Methods to Measure Outcomes, Inclusion/Exclusion Criteria	Subject Characteristics	Treatment-Active, Adherence Evaluations	Treatment- Control, Adherence Evaluations	Outcome assessment/ Results and Conclusions	Quality of the Study
	Inconsistent GI symptoms (bloating, abdominal pain, flatulence, or diarrhea), prior gastrointestinal surgery or other significant illnesses, received antibiotic therapy within the past 2 months, or inability to consume aspartame. Methods to measure outcomes: Subjects rated symptoms (bloating, borborygmi, abdominal pain or cramps, and subjective impressions of rectal gas excretion) on 4 occasions daily (morning, noon, afternoon, night) during the baseline and the 2 test periods. Subjects also recorded diarrhea, and each passage of flatus.					
Vesa, 1997 ⁶⁰ RCT, crossover Sponsorship: Finnish Association of Agronomists Finland Duration of symptom recording: 2 days	Data source: 30 Estonian subjects with lactose maldigestion. Inclusion criteria: Lactose maldigestion based on measuring of urinary galactose concentration after ingesting 50 g lactose with 150 mg ethanol/kg body weight, with	Mean age (range): 46 (18-74) Gender: women 90%. Race/ethnicity: not reported Comorbidities: not reported Cointerventions: not reported	200 mL lactose-free milk (0.1% fat) x 2 daily (lactose totaling 0 g over 2 days)	200 mL fat-free milk (0.1% fat) x 2 daily, (lactose totaling 19.6 g over 2 days) 200 mL high-fat milk (4.9% fat) x 2 daily (lactose totaling 19.6 g over 2 days) Milk-free period over 5 days	Percentage of subjects who experienced symptoms during the test day after each lactose dose The sum of symptoms was higher during all milk periods than during the milk-free period (P<0.01).	Allocation concealment: unclear Blinding: Double blinding attempted, although it was noted that full fat milk can be readily discerned from fat- free milk.

Author, Year, Study Design, Study Sponsorship, Country, Length of Followup	Subject Selection, Data Source, Methods to Measure Outcomes, Inclusion/Exclusion Criteria	Subject Characteristics	Treatment-Active, Adherence Evaluations	Treatment- Control, Adherence Evaluations	Outcome assessment/ Results and Conclusions	Quality of the Study
	symptom followup during the test day. Exclusion criteria: No gastrointestinal diseases, were not on medications, on antibiotics at least two months prior to study, or had irritable bowel syndrome. Methods to measure outcomes: On test days, after consuming milk, subjects noted symptoms (flatulence, nausea, abdominal bloating, abdominal pain) on a questionnaire with a visual analog scale (VAS).				There were no statistically significant differences in the occurrence or severity of symptoms during the fat-free milk period compared with the high-fat milk period. Conclusion(s): A marked difference in the fat content of milk did not affect the symptoms of lactose intolerance.	Intent-to-treat analyses: 100% followup Study withdrawals adequately described: no withdrawals reported
Vesa, 1996 ⁶¹ RCT, crossover Sponsorship: not reported Finland Duration of symptom recording: 1 day	Data source: 39 Finnish subjects with lactose maldigestion and 15 lactose digesters. Inclusion criteria: Lactose maldigestion based on a positive lactose H2 breath test (39%) or lactose tolerance test with ethanol (61%). Lactose maldigesters who experienced at least moderate gastrointestinal symptoms, i.e., loose stools, abdominal pain, abdominal bloating, or	1. Lactose mal- digesters (n=39) Mean age (range): 47.2 (27-70) Gender: women 62%. Race/ethnicity: white 100%. 2. Lactose digesters (n=15) Mean age (range): 38.3 (25-54) Gender: women 66%. Race: white 100%. Comorbidities: 5 hypertensives and one diabetic.	200 mL fat-free, lactose-free milk x 1 serving (lactose was separated chromatograph- ically). The taste of the milk was disguised with 0.2 g lemon flavoring and the sweetness and osmolarity of the test milks were equalized with glucose.	200 mL fat-free, lactose-free milk x 1 serving (lactose was separated chromatograph- ically) plus 0.1% /3- galactosidase was added to ensure that it contained no traces of lactose. Milk 1. plus 0.5 g lactose Milk 2. plus 1.5 g lactose Milk 3. plus 7 g lactose	Percentage of subjects who experienced symptoms during the test day after each lactose dose. Maldigesters reported significantly more abdominal bloating and abdominal pain than the digesters. There was no difference in the mean severity of the reported symptoms between the test milks and the lactose-free milk in the group of	Allocation concealment: unclear Blinding: Double Intent-to-treat analyses: 100% followup Study withdrawals adequately described: no withdrawals reported

Author, Year, Study Design, Study Sponsorship, Country, Length of Followup	Subject Selection, Data Source, Methods to Measure Outcomes, Inclusion/Exclusion Criteria	Subject Characteristics	Treatment-Active, Adherence Evaluations	Treatment- Control, Adherence Evaluations	Outcome assessment/ Results and Conclusions	Quality of the Study
	flatulence, were selected for in the study group. Exclusion criteria: No gastrointestinal diseases or on antibiotics one month prior to study. Methods to measure outcomes: On test, for 12 h after consuming milk, subjects noted symptoms (flatulence, abdominal bloating, abdominal pain, borborygmi, and loose stools) on a questionnaire with a visual analog scale (VAS)	Cointerventions: not reported			lactose maldigesters, of whom one-third did not experience any symptoms from any of the test doses. The same proportion (64%) of the maldigesters experienced symptoms after both the lactose-free milk and the milk with 7 g lactose. Conclusion(s): Gastrointestinal symptoms in most lactose maldigesters are not induced by lactose when small amounts (0.5-7.0 g) of lactose are included in the diet.	
Saurez, 1995 ⁶² RCT, crossover Sponsorship: Department of Veterans Affairs, National Institute of Diabetes and Digestive and Kidney Diseases, and the University of Minnesota USA Duration of symptom recording: 1 week	Data source: 30 American subjects who reported severe lactose intolerance with consistent related symptoms. Subjects were classified as having lactose mal- absorption if their breath H2 concentrations increased by more than 10 parts per million (ppm) (0.93 x 10^{-6} g of H2 per liter of air or 0.45 µmol per liter). The ability of the colonic	Lactose mal- absorbers (n=21) Mean age (range): 29.4 (18-50) Gender: women 62%. Race/ethnicity: white 38%; Asian 33%, Hispanic 24%; black 5%. Lactose absorbers (n=9, those with increase in H2 <10 ppm) Mean age (range): 25.1(18-45)	Hydrolyzed low-fat milk (HM) (lactose content <0.05 g) by adding 1.07 g of lactase from <i>Kluyveromyces</i> <i>lactis</i> (Lactaid, Pleasantville, NY) to 1 liter of milk at breakfast daily for a one-week period.	Low-fat milk (lactose content 12.1 g) to plus aspartame (to simulate the taste of lactase-treated milk) at breakfast daily for a one- week period.	Intensity of daily gastrointestinal symptoms over the one week period (mean ± SEM), 0=none; 1=trivial; 2=mild; 3=moderate; 4=strong symptoms; and 5=severe. Diarrhea or loose stool was defined as "an urgent, watery defecation." In Subjects recorded each passage of flatus.	Allocation concealment: unclear Blinding: double Intent-to-treat analyses: 100% followup Study withdrawals adequately described: no withdrawals reported

Author, Year, Study Design, Study Sponsorship, Country, Length of Followup	Subject Selection, Data Source, Methods to Measure Outcomes, Inclusion/Exclusion Criteria	Subject Characteristics	Treatment-Active, Adherence Evaluations	Treatment- Control, Adherence Evaluations	Outcome assessment/ Results and Conclusions	Quality of the Study
	flora to produce hydrogen through fermentation in response to carbo- hydrate malabsorption was tested in seven of the nine subjects who were able to absorb lactose after they ingested 10 g of lactulose. Exclusion criteria: Subjects were excluded if they did not report consistently having symptoms after drinking less than 240 ml of milk; if they had undergone gastro-intestinal surgery, had other major illnesses, or received antibiotic therapy within the previous two months; or if they indicated that they could not consume aspartame. Methods to measure outcomes: Subjects rated the occurrence and severity of gastro- intestinal symptoms experienced during the 24-hour period after each test meal.	Gender: women 56%. Race/ethnicity: white 89%; East Indian 11% Comorbidities: not reported Cointerventions: not reported.			During the study periods, gastrointestinal symptoms were minimal. When the periods were compared, there were no statistically significant differences in the severity of these four gastrointestinal symptoms. Conclusion(s): People who identify themselves as severely lactose- intolerant may mistakenly attribute a variety of abdominal symptoms to lactose intolerance. When lactose intake is limited to the equivalent of 240 ml of milk or less a day, symptoms are likely to be negligible and the use of lactose- digestive aids unnecessary.	
Johnson, 1993 ⁶³ RCT, crossover Sponsorship: The	Data source: 45 lactose- maldigesting and lactose intolerant	Ages ranged from 12-40 in the eligible population.	315 mL hydrolyzed milk (lactose content 0 g) by	315 mL milk (lactose content 16.4 g) plus	Presence of symptoms consistent with lactose mal-	Allocation concealment: unclear

Author, Year, Study Design, Study Sponsorship, Country, Length of Followup	Subject Selection, Data Source, Methods to Measure Outcomes, Inclusion/Exclusion Criteria	Subject Characteristics	Treatment-Active, Adherence Evaluations	Treatment- Control, Adherence Evaluations	Outcome assessment/ Results and Conclusions	Quality of the Study
National Dairy Board In cooperation with the National Dairy Council USA Duration of symptom recording: unclear	African Americans. All subjects claimed to have GI symptoms after consuming one cup of milk or less. Inclusion criteria: Subjects who had an increase in hydrogen concentration from baseline of ≥ 20 ppm. Exclusion criteria: Chronic constipation and other GI problems, regular cigarette smokers, and subjects on antibiotic therapy. Methods to measure outcomes: Subjects were to record symptoms after ingestion (time period unclear)	Gender: not reported but mostly female (70%) in the eligible population. Race/ethnicity: black 100% Comorbidities: not reported Cointerventions: not reported	adding 30 drops of lactase (Lactaid, Pleasantville, NY) to of milk. Subjects took 3 samples, either HM twice and M once or the opposite on 3 different days, assigned in a random order.	artificial sweetener (to simulate the taste of lactase- treated milk) Subjects took three samples, either M twice and HM once or the opposite on 3 different days, assigned in a random order.	absorption. 33% (n=10) reported symptoms consistent with lactose mal- absorption with both HM and milk. Conclusion(s): Authors conclude that the cause of milk intolerance in up to 1/3 rd African Americans claiming symptoms after ingestion of a moderate amount of milk cannot be due to its lactose content.	Blinding: double Intent-to-treat analyses: 100% followup Study withdrawals adequately described: no withdrawals reported
Lin, 1993 Study 2 ⁶⁴ RCT, crossover Sponsorship: Thompson Medical Co., Inc. and the Minnesota Agricultural Experiment Station USA Duration of symptom recording: 8 hours	Data source: 11 American adults similarly characterized as maldigesters as in Study 1 by breath hydrogen analysis following a 50-g lactose load and by past experience with intolerance symptoms following the consumption of dairy foods Inclusion and exclusion criteria: Same as Study 1. Methods to measure	Age range: 18-60 Gender: women 91%. Race/ethnicity: not reported Comorbidities: not reported Cointerventions: not reported	50 g of lactose dissolved in 200 ml of water plus β- galactosidase (β- gal) enzyme preparations 1) Lactogest soft gel capsules x 2 (Thompson Medical Inc, New York, New York), 2) Lactogest capsules x 4 3) Lactaid caplets x 2 (Lactaid Inc, Pleasantville, New	50 g of lactose dissolved in 200 ml of water plus two soft gel vitamin E capsules containing 420 rag/capsule of α-tocopherol in soybean oil as a Placebo (Pharmacaps Inc, Elizabeth, New Jersey)	Symptom scores, expressed as the sum of mean scores rating symptoms from 1 (none) to 5 (worst ever experienced) at baseline and 4 and 8 hours after challenge. Conclusion(s): Symptom scores for bloating, cramping, nausea, pain, diarrhea, and flatus were not significantly different between treatments and the	Allocation concealment: adequate (small brown coded envelopes) Blinding: double Intent-to-treat analyses: 100% followup Study withdrawals adequately described: no withdrawals reported Funding: Some industry support

Author, Year, Study Design, Study Sponsorship, Country, Length of Followup	Subject Selection, Data Source, Methods to Measure Outcomes, Inclusion/Exclusion Criteria	Subject Characteristics	Treatment-Active, Adherence Evaluations	Treatment- Control, Adherence Evaluations	Outcome assessment/ Results and Conclusions	Quality of the Study
	outcomes: Subjects kept a similar diary to Study 1, except that symptoms of bloating, abdominal cramps, nausea, abdominal pain, diarrhea and gas were self-scored by subjects at baseline and 4 and 8 hr on a 1-5 scale (none to worst ever experienced).		Jersey) or 4) DairyEase chewable tablets x 2 (Glenbrook Laboratories, New York, NY)		control.	
Nielsen, 1984 ⁶⁵ RCT, crossover Sponsorship: Danish Medical Research Council Denmark Duration of symptom recording: 1 day	Data source: 9 lactose intolerant Danish children Inclusion criteria: Subjects had to fulfill two of the following: 1) An increase in blood glucose during a lactose tolerance test (2 g of lactose per kilogram of body weight); 2) Diarrhea, borborygmus, and/or flatulence during a lactose tolerance test; 3) Low or no lactase activity in an intestinal biopsy specimen taken at the ligament of Treitz. Exclusion criteria: Subjects with acute or chronic diarrhea or other GI orders. Methods to measure outcomes: At 10 times during the 24 test	Median age (range): 10 (9-16) Gender: female 33%. Ethnicity: 6 subjects immigrants from Korea, Pakistan, or Turkey (plus 3 native Danes) Comorbidities: No subjects had renal or endocrine disorders or hereditary diseases. Cointerventions: None received any medicine during the period of examination.	One half liter of hydrolyzed milk (HM) (lactose content 1.25 g) by adding 2 mL of lactase from <i>Kluyveromyces</i> <i>fragilis</i> (Lactozym 3000 L, Novo Industri A/S, Bagsvaerd, Denmark), given after 8 hours of fasting	One half liter of ordinary milk (lactose content 25 g) given after 8 hours of fasting	Summation of observed symptoms from the scoring charts of the 9 subjects. Conclusion(s): Children had significantly fewer clinical symptoms and signs within 24 hours after consuming lactose-hydrolyzed milk compared to regular milk.	Allocation concealment: unclear Blinding: double Intent-to-treat analyses: 100% followup Study withdrawals adequately described: no withdrawals reported Funding: non- industry

Author, Year, Study Design, Study Sponsorship, Country, Length of Followup	Subject Selection, Data Source, Methods to Measure Outcomes, Inclusion/Exclusion Criteria	Subject Characteristics	Treatment-Active, Adherence Evaluations	Treatment- Control, Adherence Evaluations	Outcome assessment/ Results and Conclusions	Quality of the Study
	periods, a 0 was recorded in the scoring chart to indicate no symptoms and a 1 was recorded if symptoms or defecation was observed by the children's parents.					
Lybeck Sørensen, 1983 ⁶⁶ RCT, crossover Sponsorship: Not reported Denmark Duration of symptom recording: 8 hours	Data source: 35 symptomatic lactose intolerant Danish adults from Latin America. Inclusion criteria: Lactose intolerance based on a lactose tolerance test (not defined), with no known disorders of the gastrointestinal tract. Exclusion criteria: lactose tolerance Methods to measure outcomes: Subjects completed questionnaire concerning the development of symptoms (borbo- rygmus and meteorism, colic attacks, flatulence, and/or diarrhea) based on the following: 0=no symptoms; 1=slight; 2=moderate; 3=severe. The total symptom score was calculated as the sum of the score for each person.	Mean age (range): 32 (20-60) Gender: women 54%. Race/ethnicity: Latin American 100% Comorbidities: not reported Cointerventions: not reported	250 and 500 mL low-lactose milk (lactose content 1.6 g), 86% of the lactose was removed by ultrafiltration and replaced with the addition of malto- dextrose. 48 hours between tests.	250 and 500 mL skim milk (SM) (lactose content 11.3 g).	Frequency of symptoms in percent following milk ingestion. Conclusion(s): Ingestion of 500 mL low-lactose milk resulted in significantly fewer symptoms compared to regular skim milk. After ingestion of 250 mL low-lactose milk there was a tendency to fewer symptoms but the difference was not statistically significant.	Allocation concealment: unclear Blinding: double Intent-to-treat analyses: 100% followup Study withdrawals adequately described: no withdrawals reported

Author, Year, Subject Selection. Study Design, Treatment-Outcome **Data Source, Methods** Treatment-Active, Study Subject Control, assessment/ Quality of the to Measure Outcomes, Adherence Characteristics Sponsorship, Adherence Results and Study Inclusion/Exclusion **Evaluations** Country, Length of **Evaluations** Conclusions Criteria Followup Rask Pedersen, Data source: 11 Mean age: 43 500 mL low-lactose 500 mL ordinary Number of subjects Allocation 1982⁶⁷ milk (lactose symptomatic lactose Gender: women milk (lactose reporting symptoms concealment: content 25 g), x 1 RCT, crossover intolerant Danish adults. 64%. content 3.75 g), after ingestion unclear Sponsorship: NOVO Inclusion criteria: Rise in Race/ethnicity: not 85% hydrolyzed by Conclusion(s): There Blinding: double dose. Industries supplied blood glucose levels reported adding 2 mL of was a significant Intent-to-treat the lactase and <1.4 mmol/L above Comorbidities: not lactase from reduction in analyses: 100% performed the fasting level after reported Kluyveromyces abdominal symptoms followup HPLC analyses ingestion of 50 g lactose Cointerventions: fragilis (Lactozym after ingestion of Study withdrawals Denmark with symptoms not reported 3000 L, Novo lactose-hydrolyzed adequately Duration of (abdominal cramp. Industri A/S. milk compared to described: no symptom recording: meteorism, and/or Bagsvaerd, regular milk. withdrawals Denmark) to of milk 1 day diarrhea). reported Methods to measure x 1 dose. outcomes: On a 24 hour diary sheet. subjects reported abdominal symptoms based on the following. 0=none; 1= mild/moderate; 2= severe. For diarrhea. No diarrhea=formed stools; mild/moderate= ≤3 liquid/soft stools; severe= ≥4 liquid/soft stools. Reasoner, 1981⁶⁸ Data source: 9 1) Skim milk "Milk-intolerant" Low-lactose milk Abdominal symptom Allocation RCT, crossover symptomatic American (n=9)(lactose content (lactose content responses transconcealment: Sponsorship: adults from an Mean age (range): ~2.9 g/d) x 1 week), ~28.5 g/d) x 1 formed into a unclear University of Rhode outpatient clinic and 5 41 (22-60) 74-91% hydrolyzed week. Average Blinding: double numerical value. Island and Shadow milk tolerant controls. Gender: women weekly consumed with lactase Numbers correlate Intent-to-treat Research Inclusion criteria: 44%. (Maxilact 40,000, was 1.58 L. with the following: 0 to analyses:100% Foundation, Inc. Subjects with a blood Race/ethnicity: not **GB** Fermentation, 2) Skim milk + 0.33 = none to mild; followup USA sugar <20 mg/100 mL Des Plains, Illinois). glucose (simulates 0.34 to 0.66 =Study withdrawals reported after ingestion of 50 g Average weekly the taste of lactase-Duration of Comorbidities: 2 moderate: 0.67 to 1.0 adequately symptom recording: lactose and had subjects had LI due consumed was treated milk) x 1 = severe. described: no 1 week symptoms when to Crohn's disease 1.79 L. week. Average Conclusion(s): withdrawals challenged with 250 mL (one also had an weekly consumed Lactose-hydrolyzed reported of skim milk. was 1.8 L. milk significantly intestinal

Author, Year, Study Design, Study Sponsorship, Country, Length of Followup	Subject Selection, Data Source, Methods to Measure Outcomes, Inclusion/Exclusion Criteria	Subject Characteristics	Treatment-Active, Adherence Evaluations	Treatment- Control, Adherence Evaluations	Outcome assessment/ Results and Conclusions	Quality of the Study
	Methods to measure outcomes: Subjects rated the occurrence and severity of gastro- intestinal symptoms experienced during the 24-hour period after each test meal. 0=none; 1= mild; 2=moderate; and 3=severe. Number of days that the subject responded per week was totaled. A quotient was then calculated, giving a symptom index for the week.	resection), and one subject had a subtotal gastrectomy. Cointerventions: not reported <i>"Milk-tolerant"</i> (<i>n</i> =5) Mean age (range): 33 (22-48) Gender: women 60%. Race/ethnicity: not reported		3) Sweet acidophilus milk x 1 week. Average weekly consumed was 1.50 L.	reduced pain and gas symptoms in the <i>"Milk-intolerant"</i> group compared to regular skim milk.	
Unger, 1981 ⁶⁹ RCT, crossover Sponsorship: not reported USA Duration of symptom recording: 1 day	Data source: 24 American lactose malabsorbers (determined by breath hydrogen test) and 75 lactose absorbing adolescent volunteers. Subjects were to report all symptoms during breath hydrogen test period. Presence of ≥1 GI symptom was considered a positive response to lactose. Methods to measure outcomes: Symptomatology questionnaires were given to subjects each day after the test beverage was consumed. One or more	Mean age (range): 24 (18-46) Gender: women 49%. Race/ethnicity: white 87% (northern European n=65; southern- European n=8; Jewish n=14), Asian 10%, black 3%.	240 or 480 mL lactose-free chocolate dairy drink.	240 or 480 mL lactose-containing (lactose content 10.8-21.6 g) chocolate dairy drink.	Subjects reporting symptoms during 24 hours after consumption. Conclusion(s): 12.5% of lactose malabsorbers were symptomatic after consuming 240 mL of lactose-free solution versus 33.3% after consuming 240 mL lactose solution.	Allocation concealment: Blinding: double Intent-to-treat analyses: Study withdrawals adequately described:

Author, Year, Study Design, Study Sponsorship, Country, Length of Followup	Subject Selection, Data Source, Methods to Measure Outcomes, Inclusion/Exclusion Criteria	Subject Characteristics	Treatment-Active, Adherence Evaluations	Treatment- Control, Adherence Evaluations	Outcome assessment/ Results and Conclusions	Quality of the Study
	relevant symptoms occurring between one and 24 hours indicated a positive response to the dairy drink for that test day. The 4 symptoms (bloating, flatulence, cramps, diarrhea) indicative of lactose intolerance were rated according: 0=none; 1=mild; 2=moderate; 3=severe					
Cheng, 1979 ⁷⁰ RCT, crossover Sponsorship: Chile Foundation Chile Duration of symptom recording: 1 day	Data source: Chilean volunteers from the Santiago penitentiary. 15 were lactose intolerant and 16 were lactose tolerant controls. Inclusion criteria: Lactose intolerance, determined by blood glucose analysis [<20 mg/ 100 considered deficient lactase activity] and developed symptoms after ingestion of 50 g lactose. Methods to measure outcomes: A standard questionnaire was applied twice daily. All symptoms, attributable or not to lactose intolerance, were recorded. No symptoms = 0, mild (symptoms	Lactose intolerant subjects (n=15) Mean age (range): 27 (19-34) Gender: men 100% Race/ethnicity: Latin American 100%. Lactose tolerant subjects (n=16) Mean age (range): 27 (18-38) Gender: men 100% Race/ethnicity: Latin American 100%. Comorbidities: not reported Cointerventions: not reported	500 mL low lactose milk (lactose content 0.5 to 1.25 g), hydrolyzed with lactase (galactosidase, Maxilact, Enzyme Development Corporation, New York, NY), x 2 daily for 1 month.	500 mL skim milk (lactose content 25 g), sweetened with sucrose to imitate taste of low-lactose milk. All subjects received at least 4 of these tests.	Results are expressed as the number of times a score was given to each symptom during the experiment. Conclusion(s): Lactose intolerant subjects had more symptoms and more severe symptoms with skim milk.	Allocation concealment: unclear Blinding: noted as double, unclear if milks were given out randomly. Intent-to-treat analyses: 100% followup Study withdrawals adequately described: no withdrawals reported

Author, Year, Study Design, Study Sponsorship, Country, Length of Followup	Subject Selection, Data Source, Methods to Measure Outcomes, Inclusion/Exclusion Criteria	Subject Characteristics	Treatment-Active, Adherence Evaluations	Treatment- Control, Adherence Evaluations	Outcome assessment/ Results and Conclusions	Quality of the Study
	present but not interfering with daily activities or <2 liquid bowel movements) = 1, severe (symptoms present and interfering with daily activities or caused great discomfort or >2 liquid bowel movements) = 2. No data on statistical analyses.					
Jones, 1976 Study 2 ⁷¹ Single blind RCT no masking to taste, crossover USA Duration:8 hours Funded by National Dairy Council and NY State Agriculture Experiment station hatch project	Data Source: 17 American volunteers who reported symptoms after ingesting 25 g lactose but not after placebo. Inclusion criteria: LI on basis of rise in blood glucose of less than 25 mg/100mL after 50 g lactose injection	Mean age 24 (range 20-34) Gender: women 41% Race/ethnicity: Asian 41%; black 18%; Latin- American 12%; Other 29% Comorbid: none Co-intervention: none	60% reduced skim milk 500 ml (10 g lactose) 60% reduced lactose whole milk 500 ml (10 g lactose). Placebo 250 ml (saccharin, lemon juice water)	Regular skim milk 500 ml (25 g lactose). Regular whole milk 500 ml (25 g lactose)	Sum of score of bloating, gas, cramps and diarrhea on scale: 0-none, 1=mild, 2= moderate, 3=severe. Conclusion(s): 1) Lower lactose milk better tolerated; 2.) No differences in tolerance between test beverages	Allocation concealment: unclear Blinding: single no masking Intent-to-treat analyses: 100% followup Study withdrawals adequately described: no withdrawals reported
Studies in which sul measures only)	ojects were not noted to b	e symptomatic at ba	seline or symptoms w	vere not required for s	study inclusion (based o	
Lin, 1993 Study 1 ⁶⁴ RCT, crossover Sponsorship: Thompson Medical Co., Inc. and the MinnesotaAgricultur al Experiment Station USA Duration of symptom recording:	Data source: 20 "healthy" American lactose maldigesters adults based soley on breath hydrogen test. Inclusion criteria: Breath hydrogen concentration to >20 ppm (>1.80 x 10 ⁻⁶ g H ₂ /liter air) after ingestion of 400 ml of low-fat (2%) milk	Age range: 25-40 Gender: women 50%. Race/ethnicity: not reported Comorbidities: not reported Cointerventions: not reported	400 ml of low-fat (2%) milk (lactose content 20 g) plus β-galactosidase (β- gal) enzyme preparations 1) Lactogest soft gel capsules x 2 (Thompson Medical Inc, New York, NY), 2) Lactogest	400 ml of low-fat (2%) (lactose content 20 g) plus two soft gel vitamin E capsules containing 420 rag/capsule of α- tocopherol in soybean oil as a Placebo (Pharmacaps Inc,	The difference in symptom scores (from baseline), based on the summation of observed symptoms from the scoring charts (on a 0 = none to 5 = severe scale) of the 20 subjects. Conclusion(s): Symptoms were	Allocation concealment: adequate (small brown coded envelopes) Blinding: double Intent-to-treat analyses: 100% followup Study withdrawals adequately

Author, Year, Study Design, Study Sponsorship, Country, Length of Followup	Subject Selection, Data Source, Methods to Measure Outcomes, Inclusion/Exclusion Criteria	Subject Characteristics	Treatment-Active, Adherence Evaluations	Treatment- Control, Adherence Evaluations	Outcome assessment/ Results and Conclusions	Quality of the Study
8 hours	containing approxi- mately 20 g of lactose. Exclusion criteria: Pregnant or lactating, had prior gastro- intestinal surgery, had illness that would interfere with the experiment, or had used antibiotics within the past 30 days. Methods to measure outcomes: Subjects kept a dairy of symptoms and self- rated gas, stomach pain and/or cramps and diarrhea and/or loose stool for each hour from 0 to 8 hours following the test meal. Scores are expressed as the mean of the sum of scores rating symptoms from 0 (none) to 5 (severe) for each hour from baseline to 8 hr after the challenge.		capsules x 4 3) Lactaid caplets x 2 (Lactaid Inc, Pleasantville, New Jersey) or 4) DairyEase chewable tablets x 2 (Glenbrook Laboratories, New York, NY)	Elizabeth, New Jersey)	significantly less severe with all the β- galactosidase products.	described: no withdrawals reported
Brand, 1991 ⁷² RCT, crossover Sponsorship: Not reported Australia Duration of symptom recording: 4 hours	Data source: Six healthy adult Australian subjects with lactose malabsorption. Subjects were not noted to be symptomatic at baseline. Inclusion criteria: Diagnosis of lactose malabsorption was	Mean age (range): 33 (29 to 44) Gender: female 83%. Ethnicity: The 6 subjects were immigrants from Indonesia, Japan, Malaysia, and Laos.	300 mL 50% lactose reduced milk (Lacto Lo) (lactose content 2.4 g) 300 mL 80% lactose reduced milk (Cotee) (lactose content 1 g)	300 mL whole milk (lactose content 4.8 g), tested twice in each individual ($n =$ 12). After an overnight fast the subjects consumed 300 mL of each of five milk products in a	Number of subjects who reported specific symptoms. Conclusion(s): The results suggest that a 50% level of lactose reduction in milk may be adequate to relieve the signs and symptoms of milk	Allocation concealment: unclear Blinding: single Intent-to-treat analyses: 100% followup Study withdrawals adequately described: no

Author, Year, Study Design, Study Sponsorship, Country, Length of Followup	Subject Selection, Data Source, Methods to Measure Outcomes, Inclusion/Exclusion Criteria	Subject Characteristics	Treatment-Active, Adherence Evaluations	Treatment- Control, Adherence Evaluations	Outcome assessment/ Results and Conclusions	Quality of the Study
	based on the results of a challenge with 300 mL whole milk contain-ing 14 g lactose after an overnight fast based on a peak breath hydrogen excretion >20 ppm. Methods to measure outcomes: At hourly intervals they rated their symptoms (cramps, flatulence, and diarrhea) on a scale of 0, no symptoms; 1, mild; 2, moderate; and 3, severe.	Comorbidities: not reported Cointerventions: not reported	300 mL 80% lactose reduced milk (Balance) (lactose content 1 g) 300 mL 95% lactose reduced milk (Digestelact) (lactose content <0.25 g)	single-blind fashion and random order on separate occasions 3-5 d apart.	intolerance in the majority of healthy adults with lactose malabsorption.	withdrawals reported
Cavalli-Sforza, 1986 ⁷³ RCT, crossover Sponsorship: Parmalat Spa Italy Duration of symptom recording: 1 day	Data source: 80 Italian adults, data from 71 subjects: 40 lactose malabsorbers and 30 lactose absorbers. Inclusion criteria: Adults free from gastrointestinal diseases and diabetes. All subjects were give lactose tolerance test (50 g lactose in 200 mL water). Subjects were defined as lactose malabsorber if maximum increase in blood glucose concentration above fasting level was <20 mg/dL. Methods to measure outcomes:	All subjects (N=80) Mean age (range): 34 (18 to 69) Gender: female 66% Ethnicity: not reported Comorbidities: not reported Cointerventions: not reported	Regular whole hydrolyzed milk (lactose content 0.5 g/dL) and fat content of 3.2 g. Regular skim hydrolyzed milk (lactose content 0.65 g/dL and fat content of 0.10 g.) Each type of milk was taken on 4 consecutive days in Increasing quantities: 125, 250, 500, 1000 mL. The larger quantities could be divided into 2 to 6 intakes during the day.	Regular whole milk (lactose content 4.9 g/dL) and fat content of 3.3 g. Regular skim milk (lactose content 5.10 g/dL and fat content of 0.15 g; 12.75 per milk serving)	Symptom response to the intake of the 4 milk types, percent of cases. Conclusion(s): Lactose malabsorbers had significantly fewer symptoms with skim milk vs. whole milk. The authors found, contrary to earlier findings, that fat seemed to contribute to milk intolerance in lactose malabsorbers rather than reduce it.	Allocation concealment: unclear Blinding: double Intent-to-treat analyses: no, 74 of 80 completed study satisfactorily but data only for 71 (3 refused to drink milk at room temperature) Study withdrawals adequately described: yes

Author, Year, Study Design, Study Sponsorship, Country, Length of Followup	Subject Selection, Data Source, Methods to Measure Outcomes, Inclusion/Exclusion Criteria	Subject Characteristics	Treatment-Active, Adherence Evaluations	Treatment- Control, Adherence Evaluations	Outcome assessment/ Results and Conclusions	Quality of the Study
	Questionnaire was given to subjects to indicate whether they experienced diarrhea, flatulence, bloating, or abdominal pain during the 24 hours after consuming the milk test. Symptoms were rated mild = 1, moderate = 2 or severe = 3 in intensity. A total for the 4 symptoms could range from 0 to 12.					
Rosado, 1984 ⁷⁴ RCT Sponsorship: Limited, industries provided the enzymes (SugarLo Co. (Pleasantville, NJ) and G.B. Fermentation (Kingstree, SC)) USA/Mexico Duration of symptom recording: 1 day	Data source: 50 Mexican adults were enrolled, 25 lactose malabsorbers and 25 absorbers. Inclusion criteria, subjects unselected. Methods to measure outcomes: Subjects completed symptom questionnaire document presence or absence of 4 gastrointestinal symptoms (abdominal cramps, gas/flatulence, vomiting, and/or diarrhea). Absence of all 4 symptoms = lactose tolerance. 0 = absent; 1=mild; 2=moderate; 3=severe, except for diarrhea which was always marked a 3.	Age range: 19-53 Gender: women 64%. Race/ethnicity: Mostly Mexican with various degrees of European and Indian descent. Comorbidities: NR Cointerventions: NR	1) LactAid 1g combined with 360 mL milk, reconstituted from powdered whole milk (lactose content 18 g) 2) 360 mL pre- hydrolyzed milk. A minimum of 72 hours between tests.	360 mL milk, reconstituted from powdered whole milk (lactose content 18 g)	Number of subjects reporting symptoms (minor or major). Conclusion(s): Addition of LactAid significantly reduced symptoms of intolerance among the 25 lactose malabsorbers subjects.	Allocation concealment: unclear Blinding: double Intent-to-treat analyses: 100% followup Study withdrawals adequately described: no withdrawals reported Funding: industry supplied supplies

Author, Year, Study Design, Study Sponsorship, Country, Length of Followup	Subject Selection, Data Source, Methods to Measure Outcomes, Inclusion/Exclusion Criteria	Subject Characteristics	Treatment-Active, Adherence Evaluations	Treatment- Control, Adherence Evaluations	Outcome assessment/ Results and Conclusions	Quality of the Study
	Total points were then summed for each of the treatment periods. A score ≥ 4 = major symptomaology, ≤ 3 = minor. Exclusion criteria: recent history or concurrent use of antibiotics or recent gastrointestinal disease.					
Haverberg, 1980 ⁷⁵ RCT, crossover Sponsorship: National Dairy Council USA Duration of symptom recording: 1 day	Data source: 67 American lactose malabsorbing (determined by blood glucose analysis) and 43 lactose absorbing adolescent volunteers. Classification was based on biochemical vs. subjective symptomatic response to lactose. Methods to measure outcomes: Subjects reported abdominal symptoms on a questionnaire containing yes/no or multiple choice questions regarding symptoms over 24 hours after consumption. Occurrence of diarrhea, ≥ 2 mild Gl symptoms or ≥ 1 moderate or severe symptom was noted as a positive response of intolerance to the test drink.	Age range: 14-19 Gender: not reported Race/ethnicity: black 53%, white 40%; Latin American 7%. Comorbidities: not reported Cointerventions: not reported	240 or 480 mL lactose-free chocolate dairy drink.	240 or 480 mL lactose-containing (lactose content 10.8-21.6 g) chocolate dairy drink.	Number of subjects reporting symptoms during 24 hours after consumption 18% of lactose malabsorbers were symptomatic after consuming 240 mL of lactose-free solution versus 28% after consuming 240 mL lactose solution. Conclusion(s): Results indicate that most of the individuals who reported GI symptoms after consuming the beverages did so due to other reasons besides the lactose content.	Allocation concealment: unclear Blinding: double Intent-to-treat analyses:100% followup Study withdrawals adequately described: no withdrawals reported

Author, Year, Study Design, Study Sponsorship, Country, Length of Followup	Subject Selection, Data Source, Methods to Measure Outcomes, Inclusion/Exclusion Criteria	Subject Characteristics	Treatment-Active, Adherence Evaluations	Treatment- Control, Adherence Evaluations	Outcome assessment/ Results and Conclusions	Quality of the Study
Kwon, 1980 ⁷⁶ RCT, crossover Sponsorship: National Dairy Council USA Duration of symptom recording: 1 day	Data source: 45 American lactose malabsorbing (determined by blood glucose analysis) and 42 lactose absorbing adolescent volunteers. Classification was based on biochemical vs. subjective symptomatic response to lactose. Methods to measure outcomes: Subjects reported abdominal symptoms on a questionnaire containing yes/no or multiple choice questions regarding symptoms (bloating, flatulence, cramps, or diarrhea) over 24 hoursafter consumption by checking 1=none; 2= mild; 3=moderate; and 4=severe. Presence of ≥1 symptom was considered as a positive intolerant response.	All subjects (N=87) Age range: (14-19) Gender: not reported Race/ethnicity: black 30%, white 64%; Asian 6%. Comorbidities: not reported Cointerventions: not reported	240 or 480 mL lactose-free chocolate dairy drink.	240 or 480 mL lactose-containing (lactose content 10.8 or 21.6 g) chocolate dairy drink.	Number of subjects reporting symptoms during 24 hours after consumption Among lactose malabsorbers, 27% were symptomatic after consuming 240 mL of lactose-free solution versus 9% after consuming 240 mL lactose solution. Conclusion(s): Factors other than lactose malabsorption may be responsible for a significant proportion of mild symptoms of "milk intolerance" in an adolescent population similar to this study.	Allocation concealment: unclear Blinding: double Intent-to-treat analyses: 100% followup Study withdrawals adequately described: no withdrawals reported
Rorick, 1979 ⁷⁷ RCT, crossover Sponsorship: National Dairy Council USA Duration of symptom recording: 1 day	Data source: 87 American elderly volunteers, in which 23 were lactose malabsorbers (determined by breath hydrogen analysis after ingestion of 25 g lactose) and 64 lactose absorbers.	All subjects (N=87) Mean age (range): 77 (60-97). Gender: women 77% Race/ethnicity: Northern/western European ancestry 76% (35% of the malabsorbers),	240 mL lactose-free chocolate dairy drink.	240 mL lactose- containing (lactose content 10.8 g) chocolate dairy drink.	Number of subjects reporting intolerance to test drinks based on GI symptoms during the afternoon after consumption. Symptom frequency was not significantly different between beverages in both	Allocation concealment: unclear Blinding: double Intent-to-treat analyses: 100% followup Study withdrawals adequately described: no

Author, Year, Study Design, Study Sponsorship, Country, Length of Followup	Subject Selection, Data Source, Methods to Measure Outcomes, Inclusion/Exclusion Criteria	Subject Characteristics	Treatment-Active, Adherence Evaluations	Treatment- Control, Adherence Evaluations	Outcome assessment/ Results and Conclusions	Quality of the Study
	Inclusion criteria: Subjects with no known gastrointestinal disease. Methods to measure outcomes: Subjects were interviewed the following morning after the test and were asked to state the occurrence severity of gas, bloating, cramps, or diarrhea during the previous afternoon. Symptom severity was based as follows: none; mild (noticeable, but not troublesome); moderate (troublesome, but not seriously uncomfortable); severe (uncomfortable, could not carry out normal activities).	Jewish 11% (30%), black 8% (22%), Southern Italian 5% (13%). Comorbidities: not reported Cointerventions: not reported			malabsorbers and absorbers. Conclusion(s): Authors conclude factors other than lactose malabsorption appeared to be responsible for the symptoms of intolerance reported and most may have been psychosomatic in origin.	withdrawals reported
Lisker, 1978 ⁷⁸ RCT, crossover Sponsorship: Programa Nacional de Alimentos of the Consejo Nacional de Ciencia Y Tecnología de México. Mexico Duration of symptom recording: 6 hours	Data source: 150 Mexican volunteers, in which 97 were lactose malabsorbers (determined by blood glucose analysis [<25 mg/dl considered deficient lactase activity] after ingestion of 50 g lactose). Inclusion criteria: Subjects with no known gastrointestinal disease, diabetes. Methods to measure	All subjects (N=150) Mean age (range): 24 (16-50). Gender: women 41% Race/ethnicity: Mexican 100% 60 of the volunteers had previously participated in lactose mal- absorption studies and were also	250 mL lactose-free milk plus 7.1 glucose. Powdered chocolate added to mask flavors.	250 mL regular milk (lactose content 12.5 g). 250 mL regular milk plus additional 25 g lactose added (lactose content 37.5 g).	Conclusion: Authors concluded that lactose-intolerant subjects are indeed lactose-intolerant and that the frequency of abdominal symptoms that occur in persons with lactose malabsorption increases directly with the lactose content in milk.	Allocation concealment: unclear Blinding: double Intent-to-treat analyses: 100% followup Study withdrawals adequately described: no withdrawals reported

Author, Year, Study Design, Study Sponsorship, Country, Length of Followup	Subject Selection, Data Source, Methods to Measure Outcomes, Inclusion/Exclusion Criteria	Subject Characteristics	Treatment-Active, Adherence Evaluations	Treatment- Control, Adherence Evaluations	Outcome assessment/ Results and Conclusions	Quality of the Study
	outcomes: Symptoms were rated according: 1+ if mild; 2+ if moderate; 3+ if marked. Symptoms were scored as severe if diarrhea was present or if a cumulative rating of other symptoms (abdominal cramps, bloating, flatulence) was 4+. Cumulative rating less than 4+ was considered mild.	aware they could tolerate at least 250 mL of milk at one time without difficulty. Comorbidities: not reported Cointerventions: not reported				
Paige, 1975 ⁷⁹ RCT, crossover Sponsorship: Maternal and Child Health Services and National Institutes of Health USA Duration of symptom recording: 90 minutes	Data source: 22 lactose- malabsorbers and 10 lactose absorber African American volunteers. Malabsorption was based on blood sugar rise of 26 mg/mL following ingestion of lactose load (50 g/ m ² of body surface) Inclusion criteria: no overt gastrointestinal or metabolic disease, Methods to measure outcomes: Symptoms voluntarily mentioned were recorded. Subjects were not specifically asked if they developed any symptoms commonly associated with lactose intolerance.	All subjects (N=32) Age range: 13-19. Gender: not reported Race: black 100%. Comorbidities: not reported Cointerventions: not reported	240 mL whole milk, 90% hydrolyzed (lactose content 1.2 g) by adding lactase from <i>Saccharomyces</i> <i>lactis</i> 240 mL.whole milk, 50% hydrolyzed (lactose content 6 g) by adding lactase from <i>Saccharomyces</i> <i>lactis</i> .	240 mL whole milk (lactose content 12 g).	Number of subjects reporting symptoms during 90 minutes after consumption. 90% hydrolyzed milk (n=22): 3 including 2 from the whole milk group) 90% hydrolyzed milk (n=18): none Whole milk (n=22): 3 Conclusion(s): Authors concluded hydrolyzed milk may serve as alternative to milk in subjects with low lactase levels.	Allocation concealment: unclear Blinding: double Intent-to-treat analyses: 100% followup Study withdrawals adequately described: no withdrawals reported
Jones 1976, Study 1 ⁷¹ Single blind RCT no	Data Source: 16 American adult volunteers	Mean age 25 (range 23-55) Gender: women	1. 50% lactose reduced skim milk 591 ml (30 g	Regular skim milk 591 ml (50 g lactose	Sum of score of bloating, gas, cramps and diarrhea on scale:	Allocation concealment: unclear

Author, Year, Study Design, Study Sponsorship, Country, Length of Followup	Subject Selection, Data Source, Methods to Measure Outcomes, Inclusion/Exclusion Criteria	Subject Characteristics	Treatment-Active, Adherence Evaluations	Treatment- Control, Adherence Evaluations	Outcome assessment/ Results and Conclusions	Quality of the Study
masking to taste, crossover USA Duration:8 hours Funded by National Dairy Council and NY State Agriculture Experiment station hatch project Hypothesis: 1. milk with lower lactose better tolerated than regular milk, 2. compare symptoms after whole, skim milk, and lactose solutions	Inclusion criteria: LI on basis of rise in blood glucose of less than 25 mg/100mL after 50 g lactose injection Methods to measure outcome: Asked about any symptoms of bloating, gas, abdominal cramps and diarrhea on 0-3 point scale, summed	31% Race/ethnicity: Asian 25%; black 19%; Latin- American 13%; other 44% Comorbid: none Co-intervention: none	lactose) 2. 75% lactose reduced skim milk 591 ml (15 g lactose)		0-none, 1=mild, 2= moderate, 3=severe. Conclusion(s): 1) Lower lactose milk better tolerated; 2.) Whether milks were given with or without food had no significant effect on symptoms	Blinding: single no masking Intent-to-treat analyses: 100% followup Study withdrawals adequately described: no withdrawals reported

B. Prebiotics or probiotics I. Studies where subjects were reported to be symptomatic at baseline in addition to LI testing

Newcomer, 1983 ⁸⁰	Data source: 28 US	Range age: 18-69	Unfermented	2% milk: 3 8 oz	Median of cumulative	Allocation
RCT, crossover	volunteers	Gender: NR	acidophilus milk:	glasses per day,	s/s score over 10	concealment:
Funding: US	Inclusion criteria: No	Race: NR	2% milk with L.	one with each meal	weeks as sum of	unclear
national diary	symptoms and negative	Comorbid: 5/18	acidophilus added	for total of 720	diarrhea+pain+gas+	Blinding: double
council and NC	hydrogen breath test	cases also had IBS	for approx 7x10(6)	ml/day	borborygmi over 5 2-	Intent-to-treat
State University	for controls and	Co-intervention:	colony/ml (one 8 oz		week periods for LI	analyses: 100%
Dairy Foundation	symptoms and positive	none	glass with three		group	followup
USA	hydrogen breath test		meals, 3x/day for		Conclusion(s): No	Study withdrawals
Duration: 10 weeks	for cases (defined as H2		total of 720 ml/day)		difference in tolerance	adequately
Hypothesis:	excretion of .30 ml/min				of regular milk vs.	described: no
Unfermented	after 50gm lactose plus				unfermented	withdrawals
acidophilus milk is	symptoms)				acidophilus milk	reported
better tolerated than	Methods to measure					
regular milk	outcomes: Subjects					
	kept a diary for scoring					
	0-4; 0=no trouble,					
	1=slight symptoms,					
	2=mild s/s, 3=					

Author, Year, Study Design, Study Sponsorship, Country, Length of Followup	Subject Selection, Data Source, Methods to Measure Outcomes, Inclusion/Exclusion Criteria	Subject Characteristics	Treatment-Active, Adherence Evaluations	Treatment- Control, Adherence Evaluations	Outcome assessment/ Results and Conclusions	Quality of the Study
	moderate, 4= severe) for 4-10 weeks Loss to followup: none					
Lin, 1998 ⁸¹ RCT, crossover Sponsorship: National Science Council ofTaiwan Taiwan Duration of symptom recording: 8 hours	bjects did not have sympt Data source: 20 Taiwanese subjects. Inclusion criteria: Maldigesters were classified on the basis of a rise in breath hydrogen concentration of >20 ppm after ingestion of 400 ml of milk containing approxi- mately 20 g of lactose. Methods to measure outcomes: Subjects rated symptoms on a 0- 5 (none to severe) scale for each hour from hour 1 to hour 8 following each of the diets.	oms of LI at baseline No information on age and gender provided. Comorbidities: not reported Cointerventions: not reported	or not reported and o 1) 400 ml of 2% low-fat milk containing <i>L</i> . <i>acidophilus</i> at a cell concentration of 108 CFU/ml; 2) 400 ml of 2% low-fat milk containing <i>L</i> . <i>acidophilus</i> at 109 CFU/ml; 3) 400 ml of 2% low-fat milk containing <i>L</i> . <i>bulgaricus</i> at 108 CFU/ml; 4) 400 ml of 2% low-fat milk containing <i>L</i> . <i>bulgaricus</i> at 108 CFU/ml; 4) 400 ml of 2% low-fat milk containing <i>L</i> . <i>bulgaricus</i> at 109 CFU/ml; 4) milk products were non- fermented.	nly underwent breath 400 ml of 2% low- fat milk	h/other testing Symptom scores are expressed as the mean of the sum of stomach pain, gas, and diarrhea scores rated from 0 to 5 (none to severe) for each hour from 0 to 8 hr after consumption of the diets. Conclusion(s): Non- fermented milks containing <i>L</i> . <i>bulgaricus</i> 449 at 10 ⁸ and 10 ⁹ CFU/ml were effective in reducing symptoms.	Allocation concealment: unclear Blinding: double Intent-to-treat analyses: 100% followup Study withdrawals adequately described: no withdrawals reported
Mustapha, 1997 ⁸² RCT, crossover Sponsorship: Minnesota-South Dakota Diary Foods Research Center United States Duration of symptom recording:	Data source: 11 lactose maldigesting American subjects Inclusion criteria: Maldigesters were classified on the basis of a rise in breath hydrogen concentration of >20 ppm after	Age range: 25-42 Gender: women 55%. Race/ethnicity: not reported Comorbidities: not reported Cointerventions: not reported	1) 400 mL <i>L.</i> <i>acidophilus</i> 4356 (b-galactosidase (b-gal) activity 1.22; lactose content 15- 16 g). 2) 400 mL <i>L.</i> <i>acidophilus</i> B (b- gal) activity 0.81;	400 mL low fat milk (b-gal activity 0; lactose content 15 g)	Mean symptom response 0-5 (none to severe), summed from hour 1 to hour 8. Conclusion(s): Acidophilus milk containing <i>L.</i> <i>acidophilus</i> N1 was the most effective of	Allocation concealment: unclear Blinding: double Intent-to-treat analyses: 100% followup Study withdrawals adequately

Author, Year, Study Design, Study Sponsorship, Country, Length of Followup	Subject Selection, Data Source, Methods to Measure Outcomes, Inclusion/Exclusion Criteria	Subject Characteristics	Treatment-Active, Adherence Evaluations	Treatment- Control, Adherence Evaluations	Outcome assessment/ Results and Conclusions	Quality of the Study
8 hours	ingestion of 400 ml of milk containing approxi- mately 18 g of lactose. None had any Gl illness or had taken antibiotics in the prior three months of the study. Methods to measure outcomes: Subjects rated symptoms on a 0- 5 (none to severe) scale for each hour from hour 1 to hour 8 following each of the diets. Diarrhea was monitored 24 hours after diet.		lactose content 15- 16 g). 3) 400 mL <i>L</i> . <i>acidophilus</i> N1 (lowest b-gal activity 0.50; lactose content 15- 16 g). 4) 400 mL <i>L</i> . <i>acidophilus</i> E (b- gal) activity 0.79; lactose content 15- 16 g).		the four strains in improving lactose digestion and tolerance.	described: no withdrawals reported
Jiang, 1996 ⁸³ RCT, crossover Sponsorship: Minnesota Agricultural Experiment Station USA Duration of symptom recording: 1 day with 3 days in b/w Hypothesis: HB after ingestion of milk with different strains of B. longum	Data source: 15 American volunteers Inclusion criteria: lactose maldigesters on basis of rise of >20ppm after ingestion of 400 ml of milk (16 gm lactose) on hydrogen breath test using Levitt/Donaldson method. Methods to measure outcomes: ranked scale of symptoms for abdominal pain, flatulence, borborygmi, diarrhea and meteoism: 0=none, 1=slight, 2=mild, 3=moderate, 4=moderately severe, 5= severe summed for hours 1-8. flatus frequency: mean num of	mean 29.7 Gender: women 8(52%). Race: white 100%	3 test meals: 1) 400 ml 2% milk with <i>Bifidobacterium</i> <i>longum</i> B6 from m- MRS broth containing lactose 2) 400 ml 2% milk with <i>B. longum</i> B6 from Sanofi biomed as a concentrated frozen culture 3) 400 ml of bifidus milk with <i>B. longum</i> ATCC 15708 from m-MRS broth containing lactose	One meal 400 ml of 2% milk	Mean symptom response 0-5 (none to severe), summed from hour 1 to hour 8. Conclusion(s): Consumption of milk containing B6 grown with lactose resulted in significantly less flatulence vs. milk or the milk containing B6 grown with both lactose and glucose. Authors concluded that milks containing <i>B. longum</i> might reduce symptoms from lactose malabsorption when the culture is grown in a medium containing only lactose to induce	Allocation concealment: yes Blinding: double Intent-to-treat analyses: 100% followup Study withdrawals adequately described: no withdrawals reported

Author, Year, Study Design, Study Sponsorship, Country, Length of Followup	Subject Selection, Data Source, Methods to Measure Outcomes, Inclusion/Exclusion Criteria	Subject Characteristics	Treatment-Active, Adherence Evaluations	Treatment- Control, Adherence Evaluations	Outcome assessment/ Results and Conclusions	Quality of the Study
Vesa, 1996 ⁸⁴ RCT crossover France Funding: Yoplait Sodima, France Duration of symptom recording: 8 hours Hypothesis: Addition of <i>L. bulgaricus</i> to increase lactase activity may make milk easier to tolerate compared to yogurt and milk with <i>L. acidohpilus</i> and bifidobacterium	gas passages over 8 hours, plus hydrogen breath test mean reading over 8 hours Data source: 15 Healthy French volunteers (reported 14) Inclusion criteria: lactase deficient by hydrogen breath test Methods to measure outcomes: symptom score 0-4 (0=no symptoms, 1=mild, 2=moderate, 3= fairly strong, 4=very strong symptoms) for abdominal bloating, flatulence, abdominal pain and loose stool compared mean+/-SE and sum of symptoms	Age range: 20-45 Gender: women 11 (73%) Race: 100% Caucasian Comorbidities: none Cointerventions: not reported	3 fermented dairy products each with 18gm lactose in 250 ml water: 1) Ofilus (Yoplait, France; has <i>L.</i> <i>acidophilus</i> and bifidobacterium) 320 ml 2) Bulgofilus (ofilus bacteria+ <i>L.</i> <i>bulgaricus</i>) 400 ml 3) Yoplait yogurt 500 ml	Lactulose 10gm in 250 ml water	a higher β - galactosidase level and increase rate of lactose uptake. Conclusion(s): Significantly less bloating with bulgofilus compared to lactulose and sum score less with bulgofilus compared to lactulose	Allocation concealment: unclear Blinding: unclear if double Intent-to-treat analyses: no 15 enrolled, 14 reported Study withdrawals adequately described: 1 withdrawal reported Industry funding
Lerebours, 1989 ⁸⁵ RCT, parallel study Sponsorship: none reported. France Duration of symptom recording: unclear	Data source: 16 healthy subjects born in Cameroon. Inclusion criteria: lactose intolerance on the basis of an increase in breath hydrogen concentration >20 ppm after ingestion of 440 mL milk containing 18 g lactose. Only two subjects experienced mild flatulence after milk ingestion. Methods to measure outcomes; No methods	Age range: 20-53 Gender: NR Race: black 100%. Comorbidities: not reported Cointerventions: not reported	125 g yogurt (n=8) three times daily (breakfast, bunch, and dinner) (lactose content 18 g/d) Meals were given over 8 consecutive days.	125 g fermented- then-pasteurized milk (FPM) (n=8) without living acid bacteria times daily (breakfast, bunch, and dinner) (lactose content 18 g/d)	Presence or absence of symptoms. Conclusion(s): Although lactose malabsorption was higher with FPM than with yogurt, the subjects reported no gastrointestinal distress after consuming 1PM for 8 days but it must be stressed that only two subjects experienced mild symptoms after milk ingestion. These	Allocation concealment: unclear Blinding: double Intent-to-treat analyses: 100% followup Study withdrawals adequately described: no withdrawals reported

Author, Year, Subject Selection. Study Design, Treatment-Outcome Data Source, Methods Treatment-Active, Study Subject Control, assessment/ Quality of the to Measure Outcomes, Adherence Characteristics Study Sponsorship, Adherence Results and Inclusion/Exclusion **Evaluations** Country, Length of **Evaluations** Conclusions Criteria Followup reported. data indicate that besides lactose digestion, other factors are involved in inducing or preventing gastrointestinal distress during the consumption of dairy products by lactasedeficient subjects. Martini, 1987⁸⁶ Data source: 16 Age range: 18-26 A. Flavored 415 g whole milk Subjects reporting Allocation Gender: male RCT crossover American healthy products (n=9) (lactose content 20 symptoms of concealment: Sponsorship: The subjects. 100% 1) 465 g gastrointestinal unclear g) National Dairv Race: NR strawberry flavored distress. Inclusion criteria: Blinding: single-Board In lactose intolerance on Comorbidities: not vogurt (lactose Conclusion(s): blind (subjects content 20 g) Subjects were free of were not informed cooperation with the the basis of an increase reported 2) 410 g ice milk National Dairy in breath hydrogen Cointerventions: symptoms after of the identity of Council concentration >20 ppm (lactose content 20 each product but not reported consuming flavored USA after ingestion of milk g) and unflavored no attempt to 3) 400 g ice cream Duration of containing 20 g lactose. mask flavors was vogurts. symptom Methods to measure (lactose content 20g) Tolerance to frozen undertaken) recording:8 hours outcomes; intolerance B. unflavored vogurt same as for ice Intent-to-treat symptoms were products (n=8) cream and ice milk. analyses: 100% recorded by the 1) 455 g unflavored followup subjects. yogurt (lactose Study withdrawals content 20 g) adequately 2) 410 g unflavored described: no yogurt FY-1 (lactose withdrawals content 20 g) reported 3) 410 g unflavored vogurt FY-2 (lactose content 20 g) 4) 410 g unflavored yogurt FY-3 (lactose content 20 g) One subject received both products.

Author, Year, Subject Selection, Study Design, Treatment-Outcome Data Source, Methods Treatment-Active, Study Subject Control, assessment/ Quality of the to Measure Outcomes, Adherence Characteristics Study Sponsorship, Adherence Results and Inclusion/Exclusion **Evaluations** Country, Length of **Evaluations** Conclusions Criteria Followup Savaiano, 198487 Data source: 9 Age range: 20-28 1) 500 gm yogurt 410 gm milk No symptoms Allocation Gender: NR 2) 420 gm sweet reported when yogurt RCT crossover, American healthy concealment: single blind (no subjects. Race: NR acidophilus milk or pasteurized yogurt unclear 3) 465 gm cultured attempt to mask Inclusion criteria: Comorbidities: not was fed. 4 and 5 of Blinding: single milk (buttermilk) the nine reported flavor or texture) lactose intolerance on reported (no attempt to USA the basis of an increase Cointerventions: 4) 500 gm symptoms with milk mask flavor or University of MN in breath hydrogen not reported pasteurized yogurt and sweet acidophilus texture) Agricultural concentration >20 ppm milk respectively. Intent-to-treat Experiment Station, after ingestion of milk Conclusion(s): Yogurt analyses: 100% VA. NIH containing 20 g lactose. is unique due to followup ability to enhance Duration of s/s Methods to measure Study withdrawals lactose digestion recording: 8 hours outcomes; intolerance adequately Hypothesis: yogurt symptoms were described: no produces less recorded by the withdrawals subjects, scale not symptoms than reported other milk products reported. Symptoms reported were diarrhea, flatulence, abdominal pain

Appendix Table D8. Evidence table for blinded lactose intolerance treatment studies: Question 4 (continued)

C. Modifications to diet or other therapies

Cappello, 200 ⁸⁸ RCT Sponsorship: not reported Italy Duration of symptom recording: 40 days	40 symptomatic Italian subjects with positive breath H2 test for lactose intolerance Methods to measure outcomes: Subjects filled in a questionnaire related to the intensity of symptoms (bloating, abdominal pain, flatulence and diarrhea). Symptoms score referred to the 5 days preceding each evaluation and scored as: 0=absent; 1=mild (awareness of a	Mean age: 44 Gender: women 80%. Race: Not reported Comorbidities: not reported Cointerventions: not reported	1) Rifaximin 800 mg/day x 10 days (n=14) 2) No-milk diet x 40 days (n=13)	Placebo (n=5) x 10 days	Intensity of symptoms at baseline, 10d and 40 d (mean ± SD). Conclusion(s): The total symptom score significantly improved after rifaximin and lactose-free diet.	Allocation concealment: unclear Blinding: partially open. blinding of rifaximin and placebo not reported Intent-to-treat analyses: no Study withdrawals adequately described: no Funding: not reported
---	--	---	---	----------------------------	--	--

Author, Year, Study Design, Study Sponsorship, Country, Length of Followup	Subject Selection, Data Source, Methods to Measure Outcomes, Inclusion/Exclusion Criteria	Subject Characteristics	Treatment-Active, Adherence Evaluations	Treatment- Control, Adherence Evaluations	Outcome assessment/ Results and Conclusions	Quality of the Study
	symptom but easily tolerated); 2=moderate; 3=severe; and 4=very severe.					
D. Colonic adaptatio	on studies					
Hertzler, 1996 ⁸⁹ RCT, crossover Sponsorship: The National Dairy Board In cooperation with the National Dairy Council USA Duration of symptom recording: 10 days	Data source: 20 American lactose maldigesting subjects. Inclusion criteria: Healthy nonsmokers who had not used antibiotics in the preceding 2 months and reported no history of functional bowel complaints. Subjects were classified as lactose maldigesters based on a rise in breath hydrogen of >20 ppm (0.9 imol hydrogen/L air) after a challenge dose of lactose (0.7 g/kg body wt) administered after an overnight fast. Methods to measure outcomes: Subjects rated symptoms hourly during the breath hydrogen tests using a ranked scale: 0=none, 1=slight, 2=mild, 3=moderate, 4= moderately severe, 5= severe. Data are reported as the sum of	Mean age: 30 Gender: women 25%. Race: Asian 70%, black, Latin- American, and white 10% each Comorbidities: not reported Cointerventions: not reported	Dextrose for days 1-10 and crossed over to the other feeding period for days 12-21. Initial dosage was $0.6 \text{ g} \cdot \text{kg}$ body wt ⁻¹ $\cdot \text{d}^{-1}$, which was increased by 0.2- g/kg increments every other day up to a maximum of 1.0 g $\cdot \text{kg}^{-1} \cdot \text{d}^{-1}$. On days 11 and 22 an aqueous lactose challenge (0.35 g/kg) was administered after an overnight (>12 hours) fast. Breath hydrogen excretion and intolerance symptoms were monitored hourly for 8 hours after the challenge dose was consumed	Lactose for days 1- 10 and crossed over to the other feeding period for days 12-21. Initial dosage was $0.6 \text{ g} \cdot \text{kg}$ body wt ⁻¹ $\cdot \text{d}^{-1}$, which was increased by 0.2- g/kg increments every other day up to a maximum of 1.0 g $\cdot \text{kg}^{-1} \cdot \text{d}^{-1}$. On days 11 and 22 an aqueous lactose challenge (0.35 g/kg) was administered after an overnight (>12 hours) fast. Breath hydrogen excretion and intolerance symptoms were monitored hourly for 8 hours after the challenge dose was consumed.	Symptoms rating after lactose (L) or dextrose (D) feeding periods (mean ± SEM). The maximum possible score for any individual symptom would be 40 (a "5" rating each hour for 8 hours). Conclusion(s): Authors concluded that there is colonic adaptation to regular lactose ingestion and this adaptation reduces lactose intolerance symptoms.	Allocation concealment: unclear Blinding: noted a blinded, unclear double-blinded Intent-to-treat analyses: no Study withdrawa adequately described: no

Author, Year, Subject Selection. Study Design, Treatment-Outcome Data Source, Methods Treatment-Active, Study Subject Control, assessment/ Quality of the to Measure Outcomes, Adherence Characteristics Sponsorship, Adherence Results and Study Inclusion/Exclusion **Evaluations** Country, Length of **Evaluations** Conclusions Criteria Followup hours 1-8. During the feeding periods. subjects recorded symptoms once per day each evening during the feeding periods using the same scale mentioned above. E. Incremental lactose loads or studies examining different levels of lactose Hertzler, 1996⁹⁰ Data source: 13 Mean age: 32 Five treatment Symptoms rating after Allocation RCT. crossover American lactose (range 21 to 42) solutions consisting each challenge dose concealment: Sponsorship: maldigesting subjects. Gender: women (mean ± SEM). The of lactose dissolved unclear Inclusion criteria: Minnesota 46%. in 240 mL of tap maximum possible Blinding: double-Agricultural Subjects were classified Race: NR score for any blinded water. **Experiment Station** as lactose maldigesters Comorbidities: not 1) Lactose 0 g individual symptom Intent-to-treat USA based on a rise in 2) Lactose 2 g would be 40 (a "5" reported analyses: no Duration of breath hydrogen of >20 Cointerventions: not 3) Lactose 6 g rating each hour for 8 Study withdrawals symptom recording: ppm (0.9 imol 4) Lactose 12 g hours). adequately reported 1 day hydrogen/L air) during a 5) Lactose 20 g Conclusion(s): described: no challenge dose of Lactose maldigesters lactose (20 g) after a 12 may be able to hours fast. tolerate foods with ≤6 Methods to measure g lactose per serving outcomes: Subjects such as hard cheeses rated symptoms of and small servings flatulence, abdominal (≤120 mL) of milk. pain, and diarrhea hours 1 through 8 following challenge dose. A ranked scale was used: 0=none, 1=slight, 2=mild. 3=moderate. 4= moderately severe, 5= severe. Newcomer, 1978⁹¹ Data source: 59 lactase Mean age (range): 6 breakfasts Number of subjects Allocation RCT, crossover deficient American 18.7 (5-62). 44 randomly with symptoms. concealment: distributed. Sugar Sponsorship: Indians. were <18 years of unclear

Author, Year, Study Design, Study Sponsorship, Country, Length of Followup	Subject Selection, Data Source, Methods to Measure Outcomes, Inclusion/Exclusion Criteria	Subject Characteristics	Treatment-Active, Adherence Evaluations	Treatment- Control, Adherence Evaluations	Outcome assessment/ Results and Conclusions	Quality of the Study
National Institutes of Health and United States Public Health Service. USA Duration of symptom recording: 8 hours	Inclusion criteria: lactase deficiency determined by breath hydrogen concentration to >20 mL/min after ingestion of 50 g (less for children) of lactose. Methods to measure outcomes: A subject was considered to have a positive symptomatic response if he/she had ≥1 loose stools or had a grade 2+ or higher in at least one of the following symptoms: abdominal cramps/pain, bloating or gas, borborygmi, flatulence. Symptoms were rated according: 0 = no trouble; 1+ = slight; 2+ = mild; 3+ = moderate, subject would normally avoid a breakfast causing these symptoms; 4+ = severe, subject would be unable to carry on usual activities.	age. Gender: women 47% Race/ethnicity: American Indian 100%	packets with lactose ranging from 0 to 18 g added to 8 ounces of Ensure drink. Breakfast 1: 0 g lactose + 18 g glucose plus galactose (G+G). Breakfast 2: 3 g lactose + 15 g G+G. Breakfast 3: 6 g lactose + 12 g G+G. Breakfast 4: 9 g lactose + 9 g G+G. Breakfast 5: 12 g lactose + 6 g G+G. Breakfast 6: 18 g lactose + 0 g G+G.		Conclusion(s): A modest amount of lactose (1-1½ glasses of milk), when consumed with a meal, was well tolerated by lactase- deficient American Indians.	Blinding: double, symptoms assessed by "blinded observer" Intent-to-treat analyses: 100% followup Study withdrawals adequately described: no withdrawals reported
Stephenson, 1974 ⁹² Un-blinded RCT, attempt made to mask to taste, crossover USA Duration:8 hours Funded by National	Data Source: n=35 U.S. adults, with and without LI on basis of rise in blood glucose of less than 20 mg/100mL after 50 g lactose ingestion Methods to measure outcome: Asked about	Median age 25 (23-55 range) Gender: women 54% Race/ethnicity: white 71%, non- white 29% Co-morbid: none	Day 1, all 35 got 50 gm lactose. Those with symptoms got 15, 30, 50 gm lactose in water or milk serially. Those with no symptoms got 100, 150 and	Placebo 250 ml (saccharin, lemon juice water)	Sum of score of bloating, gas, cramps and diarrhea on scale: 0=none, 1=mild, 2= moderate, 3=severe. Conclusion(s): Most adults with lactose	Allocation concealment: unclear Blinding: single no masking Intent-to-treat analyses: one person lost to

Author, Year, Study Design, Study Sponsorship, Country, Length of Followup	Subject Selection, Data Source, Methods to Measure Outcomes, Inclusion/Exclusion Criteria	Subject Characteristics	Treatment-Active, Adherence Evaluations	Treatment- Control, Adherence Evaluations	Outcome assessment/ Results and Conclusions	Quality of the Study
Dairy Council and NY State Agriculture Experiment Station hatch project Hypothesis: Higher doses of lactose poorly tolerated	any symptoms of bloating, gas, abdominal cramps and diarrhea on scale of mild moderate and severe, summed	Co-intervention: none	200 gm lactose in water and milk serially		intolerance can tolerate up to 30 gm lactose	followup Study withdrawals adequately described: yes, one withdrawal reported, data missing on up to 3 individuals in different groups

F. Studies with irritable bowel syndrome subjects

Parker, 200193	Data source: 122 British	Data for the 33	Three active tests	Conclusion(s):	Allocation
RCT, crossover	IBS patients were	subjects with	were given in	During double-blind	concealment:
Sponsorship: NR	referred for a lactose	positive hydrogen	random order for 7	phase, 2/7 subjects	unclear
UK	hydrogen breath test.	breath test.	of 9 subjects	(29%) developed	Blinding: double-
Duration of	The breath test was	Mean age NR. Age	improving on low-	increasing symptoms	blinded
symptom recording:	positive in 33 (27%) and	<50 years 73%;	lactose diet: lactose	with increasing doses	Intent-to-treat
1 week	negative in 89 (73%).	Gender: women	5 g, 10 g, or 15 g,	of lactose.	analyses: 100%
	Subjects in the positive	76%	and placebo mixed	Although 5 of the 7	followup although
	group were then placed	Race/ethnicity	with 285 ml water	were affected by 15 g	2 subjects meeting
	on a low lactose diet for	White 85% (n=28),	and taken at	lactose, 5 subjects	eligibility did not
	3 weeks. The daily	Asian 9% (n=3),	breakfast on 2	had worse symptoms	participate for
	intake of lactose from	Middle-Eastern 6%	consecutive days	with 5 g than 10 g,	unknown reasons
	this diet was <1 g.	(n=2),	with 5 days' rest	suggesting that many	Study withdrawals
	Patients improving on	Comorbidities: not	between each test.	LM patients can	adequately
	the low lactose diet	reported	Symptoms scores	tolerate up to 12 g per	described: no
	were given double-blind,	Cointerventions: not	were completed	day.	withdrawals
	placebo-controlled	reported	daily for test and	Patients with lactose	reported
	challenges to confirm		rest days. Subjects	intolerance were not	
	lactose intolerance.		remained on low	distinguishable from	
	Methods to measure		lactose diet during	others with IBS on the	
	outcomes: Symptom		double-blind,	basis of symptoms,	
	score was based on		placebo-controlled	and treatment with a	
	eight variables:		test period.	low lactose diet gave	
	abdominal pain, daily			disappointing results.	
	bowel movements,				
	urgency to defecate,				
	consistency of feces,				

Author, Year, Study Design, Study Sponsorship, Country, Length of Followup	Subject Selection, Data Source, Methods to Measure Outcomes, Inclusion/Exclusion Criteria	Subject Characteristics	Treatment-Active, Adherence Evaluations	Treatment- Control, Adherence Evaluations	Outcome assessment/ Results and Conclusions	Quality of the Study
	flatulence, headache, abdominal distension, and general well-being. Each symptom was scored from 0 to 4, 0 being no symptoms and 4 most severe. Urgency was scored from 0 to 3. The maximum cumulative score = 31.					
Böhmer 1996 ⁹⁴ Sponsorship: not reported The Netherlands Duration of symptom recording: 6 weeks	Data source: 105 Caucasian Dutch subjects, 70 with IBS and 35 healthy controls Inclusion criteria: Subjects were screened for lactose mal- absorption (LM) and were not aware of the test results. Diagnosis of IBS after exclusion of organic causes. Subjects had to fulfill at least two criteria: visible abdominal distension; pain relief with defecation; more frequent stools at pain onset; looser stools at pain onset; passage of rectal mucus; and feeling of incomplete evacuation. Subjects were classified as lactose malabsorbers based on a rise in breath hydrogen of >20 ppm above basal level	IBS subjects (n=70 of which 17 had LM) Median age (range): 35.7 years (18 to 59) Gender: women 74% Race/ethnicity: white 100% <i>Healthy control</i> subjects (n=35) Median age (range): 33 years (21 to 51) Gender: women 74% Race/ethnicity: white 100%	Lactose restricted diet		Cumulative symptom scores at 3 and 6 weeks, comparing IBS subjects with LM vs. IBS subjects without LM. Conclusion(s): the mean symptom score of the IBS with LM showed a statistically significant decrease after 6 weeks of a lactose restricted diet.	Allocation concealment: unclear Blinding: double- blinded Intent-to-treat analyses: no dropouts reported Study withdrawals adequately described: none

Author, Year, Study Design, Study Sponsorship, Country, Length of Followup	Subject Selection, Data Source, Methods to Measure Outcomes, Inclusion/Exclusion Criteria	Subject Characteristics	Treatment-Active, Adherence Evaluations	Treatment- Control, Adherence Evaluations	Outcome assessment/ Results and Conclusions	Quality of the Study
Lisker 1989 ⁹⁵ RCT, crossover Sponsorship: Mr. A. Kligerman, President of Sugar Lo/Lact Aid company (lactase and placebo vials) Mexico Duration of symptom recording: months: 3 months	during a challenge dose of lactose (50 g) after a 12 hours fast. Methods to measure outcomes: subjects scored symptoms (pain, flatulence, distension, diarrhea, mucus, incomplete evacuation) 0=no complaints, 1=mild; 2=moderate; and 3 as severe. A maximum cumulative score = 18. Data source: 12 Mexican subjects with IBS whose diets regularly included milk. Eight of the subjects were lactose mal- digesters (when challenged with 12.5 lactose and diagnosed by hydrogen breath test ≥ 20 ppm). Inclusion criteria: 1) diagnosis of IBS based on chronic abdominal pain, altered bowel habits, and absence of organic disease; 2) regular diet included consumption of milk/dairy products ≥8 oz. glass of milk daily or equivalent lactose intake; 3) patients lived close enough to center	Mean age (range): 49 years (24 to 72) Gender: women 75% Race/ethnicity: not reported Comorbidities: not reported Cointerventions: not reported	Treatment A group Lactase x 4 weeks, then placebo x 4 weeks, then lactase x 4 weeks. Prior to 3 month study phase there was a 1 month non- intervention, control period. Lactase (derived from <i>Kluyveromyces</i> <i>lactis</i>) was used <i>in</i> <i>vitro</i> (added in entirety to liter of milk the day before consumption) and <i>in vivo</i> (added at mealtime when consuming lactose- containing foods away from home)	Treatment B group Placebo x 4 weeks, then lactase x 4 weeks, then lactase x 4 weeks. Prior to 3 month study phase there was a 1 month non- intervention, control period.	Symptoms noted as better, same, or worse for each intervention month Conclusion(s): GI symptoms were found to be independent of lactase treatment. In this study population with a high prevalence of lactose deficiency, IBS symptoms appeared to be independent of lactose maldigestion.	Allocation concealment: unclear Blinding: double- blinded Intent-to-treat analyses: 100% followup Study withdrawals adequately described: no withdrawals reported

Author, Year, Study Design, Study Sponsorship, Country, Length of Followup	Subject Selection, Data Source, Methods to Measure Outcomes, Inclusion/Exclusion Criteria	Subject Characteristics	Treatment-Active, Adherence Evaluations	Treatment- Control, Adherence Evaluations	Outcome assessment/ Results and Conclusions	Quality of the Study
- 1000 ⁸⁰	to allow adherence to frequent interviews; and 4) showed proper compliance and reliability during first (control) month. Methods to measure outcomes: Diary record of symptoms filled out daily. Symptoms included constipation, diarrhea, abdominal pain, abdominal distension, and flatulence.					
Newcomer 1983 ⁸⁰ RCT, crossover Sponsorship: National Dairy Council and North Carolina State University Dairy Foundation USA Duration of symptom recording: 1 week	Data source: 79 American subjects, 61 lactase sufficient subjects with IBS and 18 lactase deficient (all had histories of milk intolerance) subjects. There were also 10 healthy controls. Inclusion criteria: lactase deficiency was diagnosed by an increase in the breath hydrogen ≥0.30 ml/min above basal level after challenge of 50 g lactose in 500 ml water. IBS was diagnosed on the basis of a typical history and a minimal number of negative diagnostic studies. Methods to measure	1) Lactase deficiency subjects (n=18) Age range (18-69) Gender: not reported Race/ethnicity: not reported 2) lactase sufficient subjects with IBS (n=61) Age range (20-82) Gender: not reported Race/ethnicity: not reported 3) healthy controls (n=10) Age range (21-64) Gender: not reported Race/ethnicity: not reported Race/ethnicity: not reported	Lactase deficient subjects Acidophilus milk (mean 1½ glasses daily) x 1 week (either week 1 or week 4). 2 week control period between weeks of starting new treatment Lactase sufficient subjects with IBS and controls Acidophilus milk (3 8 oz. glasses daily) x 2 weeks (either week 3 or week 7). Three 2- week control periods (milk-drinking periods in between).	lactase deficient subjects Unaltered milk (mean 1½ glasses daily) x 1 week (either week 1 or week 4). lactase sufficient subjects with IBS and controls Unaltered milk (3 8 oz. glasses daily) x 2 weeks (either week 3 or week 7).	Cumulative symptom indices for the 18 lactase deficiency subjects Conclusion(s): There was no difference in the tolerance of the acidophilus and unaltered milks in the lactase deficient group. IBS subjects were also not helped by the ingestion of acidophilus milk.	Allocation concealment: unclear Blinding: double- blinded Intent-to-treat analyses: 100% followup Study withdrawals adequately described: no withdrawals reported

Author, Year, Study Design, Study Sponsorship, Country, Length of Followup	Subject Selection, Data Source, Methods to Measure Outcomes, Inclusion/Exclusion Criteria	Subject Characteristics	Treatment-Active, Adherence Evaluations	Treatment- Control, Adherence Evaluations	Outcome assessment/ Results and Conclusions	Quality of the Study
	outcomes: Symptom (diarrhea, abdominal					
	pain/cramps*,					
	gas/flatus*, rumbling*,					
	constipation) diary at end of each day.					
	Diarrhea was yes/no, #					
	stools per day.					
	Scored as following for *: 0=no trouble; 1=slight					
	trouble; 2=mild;					
	3=moderate; 4=severe.					
	Constipation was better,					
	same, worse.					

References for Appendix D

(Note that this set of references is different from those in the text of the report and the numbers are different.)

- 1. Alhava EM, Jussila J, Karjalainen P, et al. Lactose malabsorption and bone mineral content. Acta Med Scand 1977; 201(4):281-3.
- 2. Birge SJ, Jr., Keutmann HT, Cuatrecasas P, et al. Osteoporosis, intestinal lactase deficiency and low dietary calcium intake. N Engl J Med 1967 Feb 23; 276(8):445-8.
- 3. Buchowski MS, Semenya J, Johnson AO. Dietary calcium intake in lactose maldigesting intolerant and tolerant African-American women. J Am Coll Nutr 2002 Feb; 21(1):47-54.
- 4. Corazza GR, Benati G, Di Sario A, et al. Lactose intolerance and bone mass in postmenopausal Italian women. Br J Nutr 1995 Mar; 73(3):479-87.
- 5. Di Stefano M, Veneto G, Malservisi S, et al. Lactose malabsorption and intolerance and peak bone mass. Gastroenterology 2002 Jun; 122(7):1793-9.
- 6. Du XQ, Greenfield H, Fraser DR, et al. Milk consumption and bone mineral content in Chinese adolescent girls. Bone 2002 Mar; 30(3):521-8.
- Enattah N, Valimaki VV, Valimaki MJ, et al. Molecularly defined lactose malabsorption, peak bone mass and bone turnover rate in young finnish men. Calcif Tissue Int 2004 Dec; 75(6):488-93.
- 8. Enattah N, Pekkarinen T, Valimaki MJ, et al. Genetically defined adult-type hypolactasia and self-reported lactose intolerance as risk factors of osteoporosis in Finnish postmenopausal women. Eur J Clin Nutr 2005 Oct; 59(10):1105-11.
- 9. Enattah NS, Sulkava R, Halonen P, et al. Genetic variant of lactase-persistent C/T-13910 is associated with bone fractures in very old age. J Am Geriatr Soc 2005 Jan; 53(1):79-82.
- Finkenstedt G, Skrabal F, Gasser RW, et al. Lactose absorption, milk consumption, and fasting blood glucose concentrations in women with idiopathic osteoporosis. Br Med J (Clin Res Ed) 1986 Jan 18; 292(6514):161-2.
- 11. Goulding A, Taylor RW, Keil D, et al. Lactose malabsorption and rate of bone loss in older women. Age Ageing 1999 Mar; 28(2):175-80.
- Gugatschka M, Dobnig H, Fahrleitner-Pammer A, et al. Molecularly-defined lactose malabsorption, milk consumption and anthropometric differences in adult males. QJM 2005 Dec; 98(12):857-63.
- 13. Gugatschka M, Hoeller A, Fahrleitner-Pammer A, et al. Calcium supply, bone mineral density and genetically defined lactose maldigestion in a cohort of elderly men. J Endocrinol Invest 2007 Jan; 30(1):46-51.
- 14. Harma M, Alhava E. Is lactose malabsorption a risk factor in fractures of the elderly? Ann Chir Gynaecol 1988; 77(5-6):180-3.
- 15. Honkanen R, Kroger H, Alhava E, et al. Lactose intolerance associated with fractures of weight-bearing bones in Finnish women aged 38-57 years. Bone 1997 Dec; 21(6):473-7.
- Honkanen R, Pulkkinen P, Jarvinen R, et al. Does lactose intolerance predispose to low bone density? A population-based study of perimenopausal Finnish women. Bone 1996 Jul; 19(1):23-8.
- 17. Horowitz M, Wishart J, Mundy L, et al. Lactose and calcium absorption in postmenopausal osteoporosis. Arch Intern Med 1987 Mar; 147(3):534-6.
- 18. Infante D, Tormo R. Risk of inadequate bone mineralization in diseases involving long-term suppression of dairy products. J Pediatr Gastroenterol Nutr 2000 Mar; 30(3):310-3.

- 19. Kanis JA, Johansson H, Oden A, et al. A meta-analysis of milk intake and fracture risk: low utility for case finding. Osteoporos Int 2005 Jul; 16(7):799-804.
- 20. Kudlacek S, Freudenthaler O, Weissboeck H, et al. Lactose intolerance: a risk factor for reduced bone mineral density and vertebral fractures? J Gastroenterol 2002; 37(12):1014-9.
- 21. Kull M, Kallikorm R, Lember M. Impact of molecularly defined hypolactasia, self-perceived milk intolerance and milk consumption on bone mineral density in a population sample in Northern Europe. Scand J Gastroenterol 2009; 44(4):415-21.
- 22. Lehtimaki T, Hemminki J, Rontu R, et al. The effects of adult-type hypolactasia on body height growth and dietary calcium intake from childhood into young adulthood: a 21-year follow-up study--the Cardiovascular Risk in Young Finns Study. Pediatrics 2006 Oct; 118(4):1553-9.
- 23. Matlik L, Savaiano D, McCabe G, et al. Perceived milk intolerance is related to bone mineral content in 10- to 13-year-old female adolescents. Pediatrics 2007 Sep; 120(3):e669-77.
- 24. Obermayer-Pietsch BM, Gugatschka M, Reitter S, et al. Adult-type hypolactasia and calcium availability: decreased calcium intake or impaired calcium absorption? Osteoporos Int 2007 Apr; 18(4):445-51.
- 25. Obermayer-Pietsch BM, Bonelli CM, Walter DE, et al. Genetic predisposition for adult lactose intolerance and relation to diet, bone density, and bone fractures. J Bone Miner Res 2004 Jan; 19(1):42-7.
- 26. Segal E, Dvorkin L, Lavy A, et al. Bone density in axial and appendicular skeleton in patients with lactose intolerance: influence of calcium intake and vitamin D status. J Am Coll Nutr 2003 Jun; 22(3):201-7.
- Stallings VA, Oddleifson NW, Negrini BY, et al. Bone mineral content and dietary calcium intake in children prescribed a low-lactose diet. J Pediatr Gastroenterol Nutr 1994 May; 18(4):440-5.
- 28. Vigorita VJ, Lane M, Suda MK, et al. Differences between lactase deficient and non-lactase deficient women with spinal osteoporosis. Clin Orthop Relat Res 1987 Feb; (215):248-53.
- 29. Wheadon M, Goulding A, Barbezat GO, et al. Lactose malabsorption and calcium intake as risk factors for osteoporosis in elderly New Zealand women. N Z Med J 1991 Oct 9; 104(921):417-9.
- 30. Appleby P, Roddam A, Allen N, et al. Comparative fracture risk in vegetarians and nonvegetarians in EPIC-Oxford. Eur J Clin Nutr 2007 Dec; 61(12):1400-6.
- Bauer DC, Browner WS, Cauley JA, et al. Factors associated with appendicular bone mass in older women. The Study of Osteoporotic Fractures Research Group. Ann Intern Med 1993 May 1; 118(9):657-65.
- 32. Black RE, Williams SM, Jones IE, et al. Children who avoid drinking cow milk have low dietary calcium intakes and poor bone health. Am J Clin Nutr 2002 Sep; 76(3):675-80.
- 33. Chiu JF, Lan SJ, Yang CY, et al. Long-term vegetarian diet and bone mineral density in postmenopausal Taiwanese women. Calcif Tissue Int 1997 Mar; 60(3):245-9.
- 34. Cumming RG, Klineberg RJ. Case-control study of risk factors for hip fractures in the elderly. Am J Epidemiol 1994 Mar 1; 139(5):493-503.
- 35. Feskanich D, Willett WC, Stampfer MJ, et al. Milk, dietary calcium, and bone fractures in women: a 12-year prospective study. Am J Public Health 1997 Jun; 87(6):992-7.
- 36. Fujiwara S, Kasagi F, Yamada M, et al. Risk factors for hip fracture in a Japanese cohort. J Bone Miner Res 1997 Jul; 12(7):998-1004.

- 37. Goulding A, Rockell JE, Black RE, et al. Children who avoid drinking cow's milk are at increased risk for prepubertal bone fractures. J Am Diet Assoc 2004 Feb; 104(2):250-3.
- 38. Johansson H, Oden A, Johnell O, et al. Optimization of BMD measurements to identify high risk groups for treatment--a test analysis. J Bone Miner Res 2004 Jun; 19(6):906-13.
- Johnell O, Gullberg B, Kanis JA, et al. Risk factors for hip fracture in European women: the MEDOS Study. Mediterranean Osteoporosis Study. J Bone Miner Res 1995 Nov; 10(11):1802-15.
- 40. Kalkwarf HJ, Khoury JC, Lanphear BP. Milk intake during childhood and adolescence, adult bone density, and osteoporotic fractures in US women. Am J Clin Nutr 2003 Jan; 77(1):257-65.
- 41. Kelsey JL, Browner WS, Seeley DG, et al. Risk factors for fractures of the distal forearm and proximal humerus. The Study of Osteoporotic Fractures Research Group. Am J Epidemiol 1992 Mar 1; 135(5):477-89.
- 42. Lau EM, Kwok T, Woo J, et al. Bone mineral density in Chinese elderly female vegetarians, vegans, lacto-vegetarians and omnivores. Eur J Clin Nutr 1998 Jan; 52(1):60-4.
- 43. Looker AC, Harris TB, Madans JH, et al. Dietary calcium and hip fracture risk: the NHANES I Epidemiologic Follow-Up Study. Osteoporos Int 1993 Jul; 3(4):177-84.
- 44. Nieves JW, Grisso JA, Kelsey JL. A case-control study of hip fracture: evaluation of selected dietary variables and teenage physical activity. Osteoporos Int 1992 May; 2(3):122-7.
- 45. Parsons TJ, van Dusseldorp M, van der Vliet M, et al. Reduced bone mass in Dutch adolescents fed a macrobiotic diet in early life. J Bone Miner Res 1997 Sep; 12(9):1486-94.
- 46. Rockell JE, Williams SM, Taylor RW, et al. Two-year changes in bone and body composition in young children with a history of prolonged milk avoidance. Osteoporos Int 2005 Sep; 16(9):1016-23.
- 47. Shaw CK. An epidemiologic study of osteoporosis in Taiwan. Ann Epidemiol 1993 May; 3(3):264-71.
- 48. Soroko S, Holbrook TL, Edelstein S, et al. Lifetime milk consumption and bone mineral density in older women. Am J Public Health 1994 Aug; 84(8):1319-22.
- 49. Tavani A, Negri E, La Vecchia C. Calcium, dairy products, and the risk of hip fracture in women in northern Italy. Epidemiology 1995 Sep; 6(5):554-7.
- 50. Turner LW, Wang MQ, Fu Q. Risk factors for hip fracture among southern older women. South Med J 1998 Jun; 91(6):533-40.
- 51. Vatanparast H, Baxter-Jones A, Faulkner RA, et al. Positive effects of vegetable and fruit consumption and calcium intake on bone mineral accrual in boys during growth from childhood to adolescence: the University of Saskatchewan Pediatric Bone Mineral Accrual Study. Am J Clin Nutr 2005 Sep; 82(3):700-6.
- 52. Wyshak G, Frisch RE, Albright TE, et al. Nonalcoholic carbonated beverage consumption and bone fractures among women former college athletes. J Orthop Res 1989; 7(1):91-9.
- 53. Chevalley T, Bonjour JP, Ferrari S, et al. Skeletal site selectivity in the effects of calcium supplementation on areal bone mineral density gain: a randomized, double-blind, placebo-controlled trial in prepubertal boys. J Clin Endocrinol Metab 2005 Jun; 90(6):3342-9.
- 54. Montalto M, Nucera G, Santoro L, et al. Effect of exogenous beta-galactosidase in patients with lactose malabsorption and intolerance: a crossover double-blind placebo-controlled study. Eur J Clin Nutr 2005 Apr; 59(4):489-93.
- 55. Gremse DA, Greer AS, Vacik J, et al. Abdominal pain associated with lactose ingestion in children with lactose intolerance. Clin Pediatr (Phila) 2003 May; 42(4):341-5.

- 56. Jarvinen RM, Loukaskorpi M, Uusitupa MI. Tolerance of symptomatic lactose malabsorbers to lactose in milk chocolate. Eur J Clin Nutr 2003 May; 57(5):701-5.
- 57. Suarez FL, Adshead J, Furne JK, et al. Lactose maldigestion is not an impediment to the intake of 1500 mg calcium daily as dairy products. Am J Clin Nutr 1998 Nov; 68(5):1118-22.
- 58. Xenos K, Kyroudis S, Anagnostidis A, et al. Treatment of lactose intolerance with exogenous beta-D-galactosidase in pellet form. Eur J Drug Metab Pharmacokinet 1998 Apr-Jun; 23(2):350-5.
- 59. Suarez FL, Savaiano D, Arbisi P, et al. Tolerance to the daily ingestion of two cups of milk by individuals claiming lactose intolerance. Am J Clin Nutr 1997 May; 65(5):1502-6.
- 60. Vesa TH, Lember M, Korpela R. Milk fat does not affect the symptoms of lactose intolerance. Eur J Clin Nutr 1997 Sep; 51(9):633-6.
- 61. Vesa TH, Korpela RA, Sahi T. Tolerance to small amounts of lactose in lactose maldigesters. Am J Clin Nutr 1996 Aug; 64(2):197-201.
- 62. Suarez FL, Savaiano DA, Levitt MD. A comparison of symptoms after the consumption of milk or lactose-hydrolyzed milk by people with self-reported severe lactose intolerance. N Engl J Med 1995 Jul 6; 333(1):1-4.
- 63. Johnson AO, Semenya JG, Buchowski MS, et al. Correlation of lactose maldigestion, lactose intolerance, and milk intolerance. Am J Clin Nutr 1993 Mar; 57(3):399-401.
- 64. Lin MY, Dipalma JA, Martini MC, et al. Comparative effects of exogenous lactase (betagalactosidase) preparations on in vivo lactose digestion. Dig Dis Sci 1993 Nov; 38(11):2022-7.
- 65. Nielsen OH, Schiotz PO, Rasmussen SN, et al. Calcium absorption and acceptance of lowlactose milk among children with primary lactase deficiency. J Pediatr Gastroenterol Nutr 1984 Mar; 3(2):219-23.
- 66. Lybeck Sorensen K, Vergara Meersohn M, Sonne J, et al. A new type of low-lactose milk. Tolerance by lactose malabsorbers and evaluation of protein nutritional value. Scand J Gastroenterol 1983 Nov; 18(8):1063-8.
- 67. Rask Pedersen E, Jensen BH, Jensen HJ, et al. Lactose malabsorption and tolerance of lactosehydrolyzed milk. A double-blind controlled crossover study. Scand J Gastroenterol 1982 Oct; 17(7):861-4.
- 68. Reasoner J, Maculan TP, Rand AG, et al. Clinical studies with low-lactose milk. Am J Clin Nutr 1981 Jan; 34(1):54-60.
- 69. Unger M, Scrimshaw NS. Comparative tolerance of adults of differing ethnic backgrounds to lactose-free and lactose-containing dairy drinks. Nutr Res Vol 1; 1981: 227-33.
- 70. Cheng AH, Brunser O, Espinoza J, et al. Long-term acceptance of low-lactose milk. Am J Clin Nutr 1979 Oct; 32(10):1989-93.
- 71. Jones DV, Latham MC, Kosikowski FV, et al. Symptom response to lactose-reduced milk in lactose-intolerant adults. Am J Clin Nutr 1976 Jun; 29(6):633-8.
- 72. Brand JC, Holt S. Relative effectiveness of milks with reduced amounts of lactose in alleviating milk intolerance. Am J Clin Nutr 1991 Jul; 54(1):148-51.
- 73. Cavalli-Sforza LT, Strata A. Double-blind study on the tolerance of four types of milk in lactose malabsorbers and absorbers. Hum Nutr Clin Nutr 1987 Jan; 41(1):19-30.
- 74. Rosado JL, Solomons NW, Lisker R, et al. Enzyme replacement therapy for primary adult lactase deficiency. Effective reduction of lactose malabsorption and milk intolerance by direct addition of beta-galactosidase to milk at mealtime. Gastroenterology 1984 Nov; 87(5):1072-82.

- 75. Haverberg L, Kwon PH, Scrimshaw NS. Comparative tolerance of adolescents of differing ethic backgrounds to lactose-containing and lactose-free dairy drinks. I. Initial experience with a double-blind procedure. Am J Clin Nutr 1980 Jan; 33(1):17-21.
- 76. Kwon PH, Jr., Rorick MH, Scrimshaw NS. Comparative tolerance of adolescents of differing ethnic backgrounds to lactose-containing and lactose-free dairy drinks. II. Improvement of a double-blind test. Am J Clin Nutr 1980 Jan; 33(1):22-6.
- 77. Rorick MH, Scrimshaw NS. Comparative tolerance of elderly from differing ethnic backgrounds to lactose-containing and lactose-free dairy drinks: a double-blind study. J Gerontol 1979 Mar; 34(2):191-6.
- Lisker R, Aguilar L. Double blind study of milk lactose intolerance. Gastroenterology 1978 Jun; 74(6):1283-5.
- 79. Paige DM, Bayless TM, Huang SS, et al. Lactose hydrolyzed milk. Am J Clin Nutr 1975 Aug; 28(8):818-22.
- Newcomer AD, Park HS, O'Brien PC, et al. Response of patients with irritable bowel syndrome and lactase deficiency using unfermented acidophilus milk. Am J Clin Nutr 1983 Aug; 38(2):257-63.
- 81. Lin MY, Yen CL, Chen SH. Management of lactose maldigestion by consuming milk containing lactobacilli. Dig Dis Sci 1998 Jan; 43(1):133-7.
- 82. Mustapha A, Jiang T, Savaiano DA. Improvement of lactose digestion by humans following ingestion of unfermented acidophilus milk: influence of bile sensitivity, lactose transport, and acid tolerance of Lactobacillus acidophilus. J Dairy Sci 1997 Aug; 80(8):1537-45.
- 83. Jiang T, Mustapha A, Savaiano DA. Improvement of lactose digestion in humans by ingestion of unfermented milk containing Bifidobacterium longum. J Dairy Sci 1996 May; 79(5):750-7.
- 84. Vesa TH, Marteau P, Zidi S, et al. Digestion and tolerance of lactose from yoghurt and different semi-solid fermented dairy products containing Lactobacillus acidophilus and bifidobacteria in lactose maldigesters--is bacterial lactase important? Eur J Clin Nutr 1996 Nov; 50(11):730-3.
- 85. Lerebours E, N'Djitoyap Ndam C, Lavoine A, et al. Yogurt and fermented-then-pasteurized milk: effects of short-term and long-term ingestion on lactose absorption and mucosal lactase activity in lactase-deficient subjects. Am J Clin Nutr 1989 May; 49(5):823-7.
- 86. Martini MC, Smith DE, Savaiano DA. Lactose digestion from flavored and frozen yogurts, ice milk, and ice cream by lactase-deficient persons. Am J Clin Nutr 1987 Oct; 46(4):636-40.
- 87. Savaiano DA, AbouElAnouar A, Smith DE, et al. Lactose malabsorption from yogurt, pasteurized yogurt, sweet acidophilus milk, and cultured milk in lactase-deficient individuals. Am J Clin Nutr 1984 Dec; 40(6):1219-23.
- Cappello G, Marzio L. Rifaximin in patients with lactose intolerance. Dig Liver Dis 2005 May; 37(5):316-9.
- 89. Hertzler SR, Savaiano DA. Colonic adaptation to daily lactose feeding in lactose maldigesters reduces lactose intolerance. Am J Clin Nutr 1996 Aug; 64(2):232-6.
- 90. Hertzler SR, Huynh BC, Savaiano DA. How much lactose is low lactose? J Am Diet Assoc 1996 Mar; 96(3):243-6.
- 91. Newcomer AD, McGill DB, Thomas PJ, et al. Tolerance to lactose among lactase-deficient American Indians. Gastroenterology 1978 Jan; 74(1):44-6.

- 92. Stephenson LS, Latham MC. Lactose intolerance and milk consumption: the relation of tolerance to symptoms. Am J Clin Nutr 1974 Mar; 27(3):296-303.
- 93. Parker TJ, Woolner JT, Prevost AT, et al. Irritable bowel syndrome: is the search for lactose intolerance justified? Eur J Gastroenterol Hepatol 2001 Mar; 13(3):219-25.
- 94. Bohmer CJ, Tuynman HA. The clinical relevance of lactose malabsorption in irritable bowel syndrome. Eur J Gastroenterol Hepatol 1996 Oct; 8(10):1013-6.
- 95. Lisker R, Solomons NW, Perez Briceno R, et al. Lactase and placebo in the management of the irritable bowel syndrome: a double-blind, cross-over study. Am J Gastroenterol 1989 Jul; 84(7):756-62.