OUTLINE SHEET 4.1

Marking of Classified Information

REFERENCES

SECNAV M-5510.36, Chapter 6 EO 12958, As Amended, Classified National Security Information

OUTLINE

Α. Basic Marking Policy (ISP 6-1)

- Purpose of marking is to:
 - Alert holders
 - Identify the exact informational elements that need protection
 - Indicate the classification level assigned to the information or material
 - Provide quidance on downgrading and declassification
 - Give information on the classification sources(s) and reasons for classification
 - Warn holders of special access, control, or safequarding requirements
- Proper marking is responsibility of the original or 2. derivative classifier. General exceptions:
 - Any article or portion that has been officially a. released and has appeared in public domain shall have no classification or associated markings
 - Information provided to foreign governments, b. embassies, mission, or similar offices within the U.S., shall only be marked per paragraph 6-13 ISP
 - Classified documents shall not be marked if the c. markings themselves would reveal a confidential source or relationship or a confidential human intelligence source not otherwise evident in the document.
- 3. Mark all products that contain classified information regardless of medium by which it is revealed, such as: Publications, correspondence, reports, studies, manuals, letters of transmittal, briefing slides (e.g., PowerPoint), transparencies, photographs, emails, messages, etc.

09 - 14 - 1 - 1

- 4. Marking is required on all IT systems and electronic media, including removable components that contain classified information
 - a. IT systems include any equipment or interconnected system or subsystem of equipment that is used in the automatic acquisition, storage, manipulation, management, movement, control, display, switching, interchange, transmission or reception of data or information
 - b. Electronic media includes USB drives, flash drives, pen drives, CDs, scanners, videotapes, floppy disks, recordings, etc.
 - c. IT systems that process classified data, in forms other than traditional documents, such as weapon, navigation, and communication systems also require appropriate marking


B. DON Command and Date of Origin (ISP 6-2)

DON Command Name and Date of Origin must appear on every classified document (see figure 4.1-1)

C. Overall Classification Level (ISP 6-3)

- 1. Overall classification Highest classification of information contained/revealed by the classified media (see figure 4.1-1)
 - a. Conspicuously marked (i.e., letters larger than text) on media. Stamp, print or permanently affix
 - b. Interior Page Markings (ISP 6-4)
 - Method 1: Mark each interior page (except blank pages) top and bottom center with highest overall classification level of the document
 - Method 2: Mark each interior page top and bottom center with the highest classification it contains (including UNCLASSIFIED), e.g., if page only contains unclassified information mark it "UNCLASSIFIED" top and bottom center
- 2. Publications Place overall classification in the margins top and bottom center on pages as shown in figure 4.1-2)

- 3. Correspondence (see figure 4.1-1)
 - a. First Page Type overall classification at upper left, two lines above "From:" line
 - b. Place classification level initials (C, S, or TS) before serial number on all Navy classified correspondence
 - c. All pages Stamp letters top and bottom center margins with overall classification




THIS LETTER IS UNCLASSIFIED BUT MARKED SECRET FOR TRAINING PURPOSES ONLY

Figure 4.1-1. Marking Elements - Correspondence.

4. Messages

a. Highest overall classification level must be indicated (select level from drop down menu in header of message)

First item of text shall be highest overall b. classification level of message (this needs to stand out from rest of text) (ISP 6-26)



THIS FIGURE IS UNCLASSIFIED BUT MARKED SECRET FOR TRAINING PURPOSES ONLY

Figure 4.1-2. Overall Classification Markings - Publications

Portion Markings (ISP 6-5) D.

- Mark each portion (section, part, paragraph, or subparagraph) of a classified document to show classification level. Same placement for publications, correspondence and messages (see figure 4.1-1) THIS REQUIREMENT ALSO APPLIES TO EMAILS ON CLASSIFIED IT SYSTEMS
- 2. Eliminate any doubt as to which portions of a document are classified at what level and promote more accurate derivative classification

09 - 14 - 1 - 4

- 3. Individual markings: (U)
- (U) Unclassified(C) Confidential
 - (S) Secret
 - (TS) Top Secret

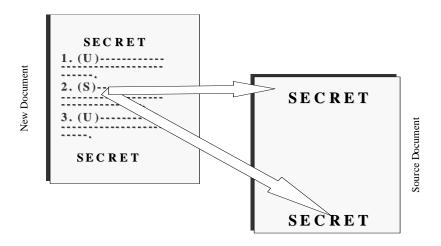
NOTE: (FOUO) For Official Use Only and (FOUO-LES) FOUO-Law Enforcement Sensitive may be used vice (U) to designate unclassified portions containing information exempt from mandatory public release

- 4. Markings placed before text of each portion, after the portion letter or number (if none then directly before beginning of portion) (see figure 4-1.1)
 - a. The highest portion classification level in a document determines the highest overall classification level of that document (see figure 4.1-3)
 - b. Information extracted from a classified source retains the classification markings exactly as shown on source material (see figure 4.1-4)

NOTE: Each portion is marked individually according to its content

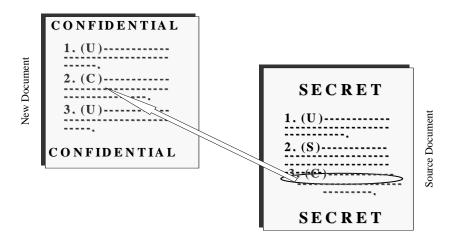
- 5. Mark figures, tables, graphs, charts, photos and similar illustrations appearing within document place classification markings within, or adjacent to and write out classification level (e.g., Secret)(Mark chart, graph, and photo captions or titles also)
- 6. Exceptions:
 - a. Naval Nuclear Propulsion Information (NNPI)is not portion marked
 - b. Preformatted messages, such as CASREPs and similar reporting formats, do not have to be portion marked - don't contain identifiable portions
 - c. Exceptional situations where portion markings are impracticable - place statement on face of document describing which portions are classified and the level

(For information or waivers of portion markings - see ISP chapter 6)



THIS EXAMPLE IS UNCLASSIFIED BUT MARKED SECRET FOR TRAINING PURPOSES ONLY

Figure 4.1-3. Determining Highest Overall Classification Level.



THIS EXAMPLE IS UNCLASSIFIED BUT MARKED SECRET FOR TRAINING PURPOSES ONLY

Figure 4.1-4. Marking Derivatively Classified Documents.

E. Subjects and Titles (ISP 6-6)

Mark with appropriate abbreviated classification level immediately after subject or title (If subject/title used in a reference line, enclosure, or body of document mark with subject marking) (see figure 4.1-1)

2. Whenever possible keep subject/title unclassified. (If classified subject/title is unavoidable add an unclassified short title for reference purposes)

Classification Source (ISP 6-8 and 6-9) F.

Original - Use words "Classified by" (on messages 1. "ORIG") and OCA position (e.g., MARFORPAC); Original decisions will include a reason line to justify classification action

Example: Classified by: COMLANTFLT Reason: 1.4(a)

NOTE: The reason codes, e.g., "1.4 (a)" come from EO 12958, As Amended. Section 1.4 of EO addresses categories of information which may be classified

Derivative - Use words "Derived from" (on messages 2. "DERI") and source of information; If more than one source is used put words "multiple sources" for source information or if a limited number of sources can list sources. (If use "multiple sources" maintain list of sources at command)

Example: Derived from: OPNAVINST S5513.3A

Example: Derived from: Multiple sources

Example: Derived from: OPNAVINST S5513.4

OPNAVINST S5510.7

Publications - Place on front cover - lower left 3. hand corner

Example: Original Classification

Classified by: COMPACFLT

Reason: 1.4(c)

Example: Derivative Classification

Derived from: MARFORLANT ltr 5510 S2 of 3 Aug 20XX

- 4. Correspondence - Place on first page only, lower left hand corner (see figure $4.\overline{1-1}$)
- Emails Place lower left hand corner (see figure 4.1-5. 14

09 - 14 - 1 - 7 6. Messages - In a set together with declassification/ downgrading instructions. Two fields deal with source of classification

Field 1: (Mandatory) Original or derivative source (abbreviated as "ORIG:" or "DERI" respectively)

Field 2: (Conditional) - Used only for original classification - Provides Reason Code

Examples: ORIG:CINCPACFLT/14D/

DERI:OPNAVINST S5513.5B-37/-/

DERI:MULTIPLE SOURCES/-/

NOTE: The new message systems now provide drop down menus for some of the fields to facilitate the process

G. Downgrading and Declassification Instructions (ISP 6-10)

 Downgrading instructions - Indicate a change in a document's classification level will occur on a specific date/event. Placed immediately below "Classified by" or "Derived from" line

Example: Downgrade to Confidential on 31 Aug 2015

2. Declassification instructions - Indicate document no longer requires classification after a specific date or event or is exempt from declassification in 25 years

Example: Declassify on: 1 June 2022

3. Publications - Placed on front cover below "Classified by" and "Reason" lines or "Derived from" line

Examples: Classified by: COMPACFLT

Reason: 1.4(c)

Declassify on: 31 Dec 2018

Derived from: MARFORLANT ltr 5510 S2

of 3 Aug 2009

Declassify on: 4 Aug 2021

NOTE: If downgrading instructions apply they will appear above the "Declassify on" line

4. Correspondence - Placed directly below the "Classified by" and "Reason" lines or "Derived from" line on first page (see figure 4.1-1)

- 5. Emails - Place directly below the "Derived from" line
- 6. Messages - Message system provides drop down menu to select appropriate declassification quidance
- 7. Marking from source documents
 - If have only one source document use its a. declassification instructions, i.e., "Declassify on: 15 Mar 2020"
 - If source has an old X (exemption) Code (e.g., b. Declassify on X1) (CNO ltr 5510 ser N09N2/8U22300 of 7 Jan 08, Updated Policy for "Declassify on" Markings)
 - If the source document is dated before 22 Sep 2003 - Mark the "Declassify on" line with the X Code and the date of the source document

Example: Declassify on: Source marked X3, Date of source: 12 Feb 2000

- If the source document is dated on or after 22 Sep 2003 - Mark the "Declassify on" line with the date 22 Sep 2028
- Multiple sources (all with dates for c. Declassification) - use the most restrictive date (e.g., latest date) (see figure 4.1-5)
- Multiple Sources (Dates and/X Codes) d.
 - If one (or more) source(s) "Declassify on" line has a 25X code (e.g., "Declassify on 25X1") that is the most restrictive declassification instruction
 - More than one source all have the old X codes and all sources are dated before 22 Sep 2003 use the latest document date (e.g., one source dated 12 Jun 2001 with "Declassify on X1" and other source dated 25 Oct 2002 with "Declassify on X1" the declassification instructions on derivative document will be "Declassify on: Source marked X1 date of source 25 Oct 2002"

- More than one source and all have the old X and sources are all dated on or after 22 Sep 2003 declassification instructions on the derivative document will be "Declassify on: 22 Sep 2028" (see figure 4.1-6)
- More than one source and one source has an old X code and is dated on or after 22 Sep 2003 and the other source has a declassification date after 22 Sep 2028 (e.g., "Declassify on 5 Aug 2032) then the declassification date on your derivative document will be "5 Aug 2032

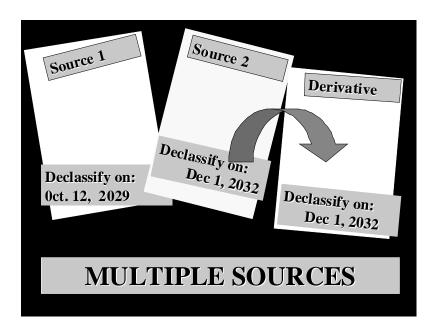


Figure 4.1-5. Multiple Sources - Declassify on.

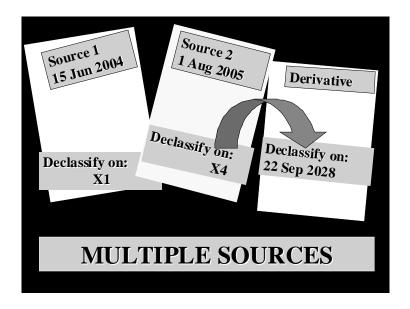


Figure 4.1-6. Multiple Sources - Declassify on.

- If a source has "Declassify on: OADR" on e. derivative document
 - If source dated **before 15 Oct 1995** mark "Declassify on: Source document marked OADR" and include date of source document (ISP 6-24)
 - If source dated on or after 15 Oct 1995 mark "Declassify on: 15 Oct 2020
- H. Warning Notices (ISP 6-11) (see figure 4.1-7)
 - 1. Advise holders that the document requires additional protective measures (e.g., restrictions on reproduction, dissemination or extraction

Full Notice	Short Form	Abbreviated Form (Portion Marking)
"REPRODUCTION REQUIRES APPROVAL OF ORIGINATOR OR HIGHER DOD AUTHORITY"	None	None
"FURTHER DISSEMINATION ONLY AS DIRECTED BY (Insert appropriate command or official) OR HIGHER DOD AUTHORITY	None	None
"RESTRICTED DATA" – "This material contains Restricted Data as defined in the Atomic Energy Act of 1954. Unauthorized disclosure subject to administrative and criminal sanctions."	RESTRICTED DATA	RD
"FORMERLY RESTRICTED DATA" – "Unauthorized disclosure subject to administrative and criminal sanctions. Handle as Restricted Data in foreign dissemination. Section 144.b, Atomic Energy Act, 1954."	FORMERLY RESTRICTED DATA	FRD
"CRITICAL NUCLEAR WEAPONS DESIGN INFORMATION, DOD DIRECTIVE 5210.2 APPLIES"	CNWDI	(N)
(NNPI Special Distribution Control Markings) "NOFORN" – NOT RELEASABLE TO FOREIGN NATIONALS (NNPI Special Distribution Control Markings)	NOFORN	None
"SPECIAL HANDLING REQUIRED" – NOT RELEASABLE TO FOREIGN NATIONALS (NNPI Special Distribution Control Markings)	None	None
"THIS DOCUMENT (or material) IS SUBJECT TO SPECIAL EXPORT CONTROLS AND EACH TRANSMITTAL TO FOREIGN GOVERNMENTS OR FOREIGN NATIONALS MAY BE MADE ONLY WITH PRIOR APPROVAL OF THE COMNAVSEASYSCOM"	None	None
(NC2-ESI Warning Notice)		
Mark per CJCSI 3231.01B, Nuclear Safeguarding Nuclear Command and Control Extremely Sensitive Information	None	None
(COMSEC) "CRYPTO" (Identifies all COMSEC documents and keying material which is used to protect or authenticate classified or sensitive unclassified government or government-derived information.)	CRYPTO	None
Mark COMSEC documents (or material) likely to be released to contractors with: "COMSEC Material – Access by Contractor Personnel Restricted to U.S. Citizens Holding Final Government Clearance."		

Figure 4.1-7. Warning Notices.

- Dissemination and reproduction warning notices Place 2. on face of the document at bottom center of the page above the classification level
- 3. Restricted Data and Formally Restricted Data (RD/FRD)(see figure 4.1-8)

SECRET

DEPARTMENT OF THE NAVY
OFFICE OF THE CHIEF OF NAVAL OPERATIONS
WASHINGTON, DC 20350-2000

5510 Ser N09N2/9S123456 (Date)

SECRET/RESTRICTED DATA/CRITICAL NUCLEAR WEAPONS DESIGN INFORMATION

From: Chief of Naval Operations

To: Commanding Officer, Naval Research Laboratory

Subj: MARKING RD (INCLUDING CNWDI) AND FRD (U)

- 1. (S/RD) Portions containing Restricted data shall have the abbreviated marking "RD".
- 2. (C/FRD) Portions containing Formerly Restricted Data shall have the abbreviated marking "FRD".
- 3. (S/RD) (N) Restricted Data portions that are also Critical Nuclear Weapons Design Information shall be marked with "N" in separate parentheses following the classification level portion marking. CNWDI is always Top Secret or Secret $\frac{1}{2}$
- 4. (U) Mark the face of documents containing RD (including CNWDI) and FRD with the applicable warning notice at the lower left corner. These documents shall not be marked with downgrading or declassification instructions. If a document contains both RD and FRD, overall markings will reflect only the RD marking as this marking takes precedence.

J. SMITH Security Manager

Derived from: CG-W-5

"RESTRICTED DATA"

"This material contains Restricted Data as defined in the Atomic Energy Act of 1954. Unauthorized disclosure subject to administrative and criminal sanctions

"CRITICAL NUCLEAR WEAPONS DESIGN INFORMAION, DOD DIRECTIVE 5210.2 APPLIES"

SECRET

THIS PAGE IS UNCLASSIFIED BUT MARKED" SECRET/RESTRICTED DATA/CRITICAL NUCLEAR WEAPONS DESIGN INFORMATION" FOR TRAINING PURPOSES ONLY

Figure 4.1-9. Applying Warning Notices.

(This example comes from Chapter 6 of the ISP)

NOTE: Documents with this Warning Notice <u>do not have</u> Declassification or Downgrading Instructions

a. Publications - Place full notice on face of document, lower left hand corner. Use abbreviated form as a portion marking (e.g., "S/RD")

- b. Correspondence Place short form after overall classification above "from line" and full notice below "Classified by" and "Reason" lines or "Derived from" line. Use abbreviated form as a portion marking (see figure 4.1-9)
- c. Messages Place short form after overall classification (first line of text). Use abbreviated form as portion marking
- 4. Critical Nuclear Weapons Design Information (CNWDI) Same placement as for RD/FRD above

NOTE: If document contains CNWDI it will also be marked as RD or FRD. Example of a portion marking "(S/RD)(N)"

- 5. Naval Nuclear Propulsion Information (NNPI)
 - a. "NOFORN" marking when it appears on NNPI is as a Warning Notice
 - b. Requirements for markings set forth in NAVSEAINST C5511.32 series and CG-RN-1 (Rev 3) (DOE-DOD document)
- 6. Nuclear Command and Control- Extremely Sensitive Information (NC2-ESI)

See CJCSI 3231.01B, Nuclear Safeguarding Nuclear Command and Control Extremely Sensitive Information, for marking requirements and how to remark active SIOP-ESI information

7. COMSEC - EKMS-1 contains requirements for proper use and placement

I. Intelligence Control Markings (ISP 6-12)

 Intelligence Control Markings - Used on classified information containing intelligence information (see figure 4.1-10)

Full Marking	Short Form	Abbreviated Form (Portion Marking)
"DISSEMINATION AND EXTRACTION OF INFORMATION CONTROLLED BY ORIGINATOR"	ORCON	oc
(Most restrictive intelligence control marking. Used only on classified intelligence that clearly identifies or would reasonably permit ready identification of intelligence sources or methods that are particularly susceptible to countermeasures that would nullify or measurably reduce their effectiveness.)		
"CAUTION – PROPRIETARY INFORMATION INVOLVED" (Used to identify information provided by a commercial firm or private source under an expressed or implied understanding that the information shall be protected as a trade secret or proprietary data believed to have actual or potential intelligence value. Used on U.S. Government proprietary data only when the U.S. Government proprietary information can provide a contractor(s) an unfair advantage such as U.S. Government budget or financial information.)	PROPIN	PR
"NOT RELEASABLE TO FOREIGN NATIONALS" (Used to identify classified intelligence which the originator has determined may not be disclosed or released, in any form, to foreign governments, international organizations, coalition partners, foreign nationals, or immigrant aliens without originator approval. Not authorized for use in conjunction with "REL TO" marking.)	NOFORN	NF

Figure 4.1-10. Intelligence Control Markings.

- 2. Publications (see figure 4.1-11)
 - Place full marking on face of publication a. at bottom center of page
 - b. Use abbreviated form as a portion marking and for subjects/titles
 - Place short form at bottom of applicable page(s) c. next to overall classification marking (not required for front cover)
 - Tables, figures, and charts Use short d. forms to identify

Interior Page	Cover
SECRET	SECRET
6. (S/NF)	
	NOT RELEASABLE TO
	FOREIGN NATIONALS
SECRET/NOFORN	SECRET

THIS FIGURE IS UNCLASSIFIED BUT MARKED SECRET FOR TRAINING PURPOSES ONLY

Figure 4.1-10 Intelligence Control Markings - Publications.

- 3. Correspondence (see figure 4.1-11)
 - Place full notice after overall classification 2 a. lines above "From" line
 - Use abbreviated form for portion markings and for b. subjects
 - Put short form at bottom of applicable pages next c. to overall classification (not required for first page)
- 4. Messages - Place short form after overall classification (first line of text) and use abbreviated form as portion markings

NOTE: "Associated Markings" is a term which includes those markings that identify the source of classification, downgrading and declassification instructions, warning notices, intelligence control markings and other miscellaneous markings (ISP 6-1)

SECRET Department of the Navy ---letterhead----

5510

Ser N1/S402

12 Dec xxxx

SECRET- Not Releasable to Foreign Nationals

From: Chief of Naval Operations

To: Recipients

Subj: MARKING ELEMENTS (U)

- 1. (U) There is no classified information contained in this paragraph, therefore it is marked with designation "U" in parentheses.
- 2. (S) This paragraph contains secret information, therefore it will be marked with the designation "S" in parentheses.
- 3. (C/NF) The highest level of information in this paragraph is confidential, therefore it will be marked with the designation "C" in parentheses.

Derived from: OPNAVINST S5513.3A

Declassify on: 7 Jan xx

SECRET

THIS LETTER IS UNCLASSIFIED BUT MARKED SECRET FOR TRAINING PURPOSES ONLY

Figure 4.1-11. Intelligence Control Markings - Correspondence.

J. Other Marking Situations

- 1. "Release To" (REL TO) Marking (ISP 6-13)
 - a. Identifies classified information an originator has predetermined to be releasable or has been released through established foreign disclosure procedures and channels, to the foreign country(ies)/international organizations indicated. Further foreign dissemination must be authorized by originator

- Previously only approved as an Intelligence b. Control Marking; use expanded to apply to all classified military information deemed releasable by an approved foreign disclosure authority
- Cannot be used with NOFORN on page markings b. NOFORN takes precedence for top and bottom page markings (NOFORN remains as an Intelligence Control Marking only)
- How to mark (see figure 4.1-12) C.
 - Full marking REL TO USA//applicable country trigraphs, international organization or coalition force tetragraph, in alphabetical order, separated by commas, appear top and bottom of front cover, title page, first page and outer back cover

Example: TOP SECRET//REL TO USA, EGY, ISR

Portion Marking: TS//REL can be used without listing of countries if countries are the same as those listed top and bottom of page. If not must mark as part of portion marking

Example: Overall document marking is SECRET//REL TO USA, NZL, NATO, however the portion marking may be (S//REL TO USA, AUS, NZL, NATO) to indicate that the information contained within this portion is also releasable to Australia

NOTE: Existing documents originally marked "NOFORN" must be reviewed by the approved foreign disclosure authority and when deemed releasable, remarked prior to release to foreign nationals

- 2. NATO or FGI (ISP 6-16)
 - A document classified by a foreign government or international organization retains its original classification designation or is assigned an U.S. classification equivalent; assignment of U.S. designation does not require OCA
 - NATO marking requirements:

SECRET//REL TO USA, EGY, ISR//

DEPARTMENT OF THE NAVY OFFICE OF THE CHIEF OF NAVAL OPERATIONS WASHINGTON, D.C. 20350-2000

> 5510 Ser N09N2/9S123456 (Date)

SECRET//RELEASABLE TO USA, EGY, ISR//

From: Chief of Naval Operations (N09N2)

Commanding Officer, Space and Naval Warfare Systems Center

Subj: SAMPLE "REL TO" RELEASABLE TO FOREIGN NATIONALS CAVEAT (U)

- 1. (S//REL) The full marking "REL TO USA//applicable country trigraph(s), international organization or coalition force tetragraph" shall be used after the classification and will appear at the top and bottom of the front cover, title page, first page and outside of the back cover, as applicable.
- a. (C//REL) "REL TO" must include country code "USA" as the first country code listed, with the country trigraphic codes and international/coalition tetragraphic codes listed in alphabetical order.
- (S//REL) Information that is releasable to all the countries listed at the top and bottom of the page shall be portion marked "REL."
- c. (C//REL) "REL TO" cannot be used with "NOFORN" on page markings. When a document contains both "NOFORN" and "REL TO" portions, "NOFORN" takes precedence for the markings at the top and bottom of the page.
- 2. (S//REL TO USA, AUS, EGY, ISR) Countries do not need to be listed unless they are different from the countries listed in the "REL TO" at the top and bottom of the page. This indicates that the information contained within this portion is also releasable to Australia.

J. SMITH By direction

Derived from: OPNAVINST S5513.5B-(10)

Declassify on: 11 Oct 2015

SECRET//REL TO USA, EGY, ISR//

This page is unclassified but marked "SECRET/RELEASABLE TO USA, EGY, ISR//" for training purposes only

Figure 4.1-12. Applying "REL TO" Markings. (This example comes from Chapter 6 of the ISP)

4-1-19 09 - 1

- (1) Mark documents on the cover or first page with: "THIS DOCUMENT CONTAINS NATO CLASSIFIED INFORMATION"
- Mark portions to identify NATO information and classification level (e.g., NATO/S or NATO/C)
- NATO RESTRICTED Information When NATO or foreign C. government RESTRICTED information is included in an otherwise unclassified DON document, mark face of the document with the following statement:

"This document contains NATO RESTRICTED information not marked for declassification (date of source) and shall be safeguarded in accordance with USSAN 1-69"

Mark each applicable page, top and bottom, with the following statement: (ISP 6-15.2)

> "This page contains NATO RESTRICTED information"

- (2) Mark portions accordingly, e.g., NATO/R
- FGI marking requirements: (See ISP Chapter 6, d. paragraph 6-16 for guidance)
- Compilation (ISP 6-19) 3.
 - When combining individual items of unclassified or a. classified information, classification or higher classification by compilation may result. Based on existing SCG or an original decision by an OCA

NOTE: Classification by compilation is rare and in order to qualify for classification, something not already identified in the individual parts must be revealed

- b. Marking requirements
 - Place statement on face of document to include: Fact that individual parts are of a lower classification level; Reason why the compilation warrants a higher classification; and Authority for compilation classification
 - (2) Mark each portion with classification level

or indicate portion unclassified and mark face of document and interior pages with level which is the result of compilation

- 4. Marking Components - Mark major components (e.g., annexes, appendices, enclosures, computer printout portions, emails) which can be used independently as individual documents (see figure 4.1-13) (ISP 6-22)
 - Include all required markings which apply a.
 - b. If component is unclassified: Mark first page "UNCLASSIFIED" at top and bottom; on face of component, state entire component is unclassified ("ALL PORTIONS OF THIS (enclosure, appendix, annex) ARE UNCLASSIFIED



THIS FIGURE IS UNCLASSIFIED BUT MARKED SECRET FOR TRAINING PURPOSES ONLY

Figure 4.1-13. Component Marking.

5. SIPRNET marking (ISP 6-1)

> Electronic mail messages transmitted over the SIPRNET, whether the actual contents are classified or not, are to be marked in a manner similar to classified correspondence (See figures 4.1-14 & 15)




Figure 4.1-14 SIPRNET Marking, Classified E-mail.

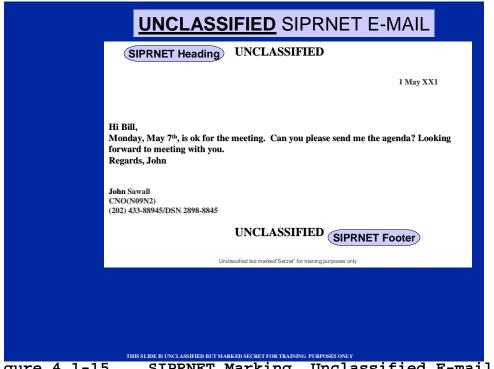


Figure 4.1-15. SIPRNET Marking, Unclassified E-mail.

NOTE: If accredited to receive NATO over SIPRNET, must also add "NATO" to the SIPRNET header and meet other access requirements (i.e., NATO briefing)

- Letters of Transmittal (ISP 6-25) 6.
 - Classified letters of transmittal a.
 - (1) Marked as any other document with the overall classification at highest level of enclosure(s); provide instructions at top left hand corner indicating classification level of transmittal letter without classified enclosures (if enclosures classified higher than letter)
 - If any enclosure contains warning notices or intelligence control markings, carry forward to the letter of transmittal
 - Unclassified letter of transmittal transmitting b. classified enclosures or attachments:
 - Mark only the face of the letter top and bottom center with the highest overall classification level of all its enclosures or attachments
 - (2) At the top left corner of the letter, 2 lines above "From" line, provide instructions indicating the highest overall classification level of the enclosures, to include warning notices and intelligence control markings, followed by the statement - "Unclassified upon removal of enclosures" (see figure 4-1-16
 - Interior pages of an unclassified letter of transmittal need not be marked or may be marked as "UNCLASSIFIED"
 - Enter portion, subject and associated C. markings only when the transmittal letter itself is classified
 - d. Endorsements have the same marking requirements

SECRET DEPARTMENT OF THE NAVY

5510 Ser xx/Ux 15 Jun xx

SECRET – Confidential upon removal of enclosure (1), unclassified upon removal of enclosures (1) and (2)

Subj: SAMPLE LETTER OF TRANSMITTAL

Encl: (1) SECNAVINST S5510,33 (2) OPNAVINST C5510.13D

XXXXXXXXXXXXX.

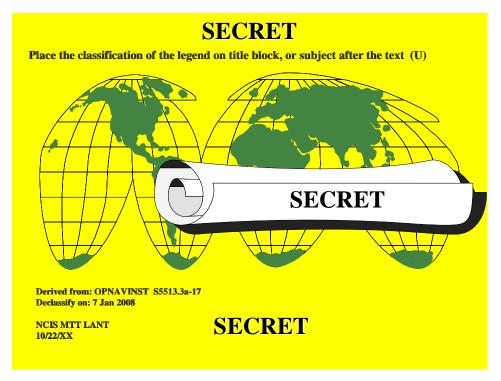
1. XXXXXXXX XXXXX XXXXXXX XXXXX X

SECRET

THIS LETTER IS UNCLASSIFIED BUT MARKED SECRET FOR TRAINING PURPOSES ONLY

Figure 4.1-16. Letter of Transmittal.

- 7. Charts, Maps, Drawings (ISP 6-28) (see figure 4.1-17)
 - a. Mark overall classification top and bottom center
 - b. Place the classification of the legend, title block, or subject after the text
 - c. Include all associated markings
 - d. If markings might be covered by folding or rolling place the highest overall classification level where it is clearly visible when rolled or folded



THIS CHART IS UNCLASSIFIED BUT MARKED SECRET FOR TRAINING PURPOSES ONLY

Figure 4.1-17. Marking a Map.

8. Photographs (ISP 6-29)

- a. Mark classified photographs and negatives with their highest overall classification level and all applicable associated markings.
- b. Classified digital photographs must be properly marked, as well as any removable media used with the digital camera that retains memory
- 9. Classified Briefing Slides (e.g., PowerPoint)(ISP 6-30)
 - a. Mark with the highest overall classification level and all applicable associated markings on the image area, border, holder or frame
 - b. Portion mark the information in the image area of the item
 - c. If a group of classified briefing slides is used and maintained together as a set:

- Mark only first slide with highest overall classification level and all associated markings
- Mark all other slides/transparencies in set with overall classification level and short form of all applicable warning notices and intelligence control markings.
- If a slide is permanently removed from set must be marked as a separate document

10. Recordings (ISP 6-32)

- a. Make clearly audible statement announcing classification level at the beginning and end of each sound or electronic recording
- Mark recording reels, cassettes, and containers b. with the overall classification level and all applicable associated markings
- Motion picture films, videotapes, and DVDs (ISP 6-31) 11.
 - Mark highest overall classification level and associated markings at beginning and end of played or projected portion
 - Make clearly audible statement announcing overall b. classification level at beginning and end of any motion picture film, videotape, or DVD
 - Mark motion picture reels; videotape cassettes, c. DVDs and containers with the overall classification and all associated markings

12. Training or Testing documents (ISP 6-21)

- Mark unclassified training or testing documents, which are marked classified for training or testing purposes only with: "THIS PAGE IS UNCLASSIFIED BUT MARKED AS (insert classification) FOR TRAINING (or TESTING) PURPOSES ONLY"
- Mark all applicable pages of an unclassified test b. document which will become classified when filled in as follows: "THIS (document, page, test, logs, worksheets, etc.) IS UNCLASSIFIED BUT (insert classification) WHEN FILLED IN"

- 13. Controlled Unclassified Information (CUI) (ISP 6-11)
 - Documents containing FOR OFFICIAL USE ONLY (FOUO) a.
 - Mark bottom front cover, interior pages and outside back cover with "FOR OFFICIAL USE ONLY"
 - Portion marks all portions, subjects/titles requiring protection
 - Documents containing FOUO-Law Enforcement b. Sensitive (LES)
 - Mark in same manner as FOUO adding LES to marking
 - FOUO-LES takes precedence over FOUO information
- Security Discrepancy Notice(OPNAV 5511/11) Used to notify originator that transmitted classified information was incompletely or improperly marked (see student CD for form) (ISP Exhibit 12E)