

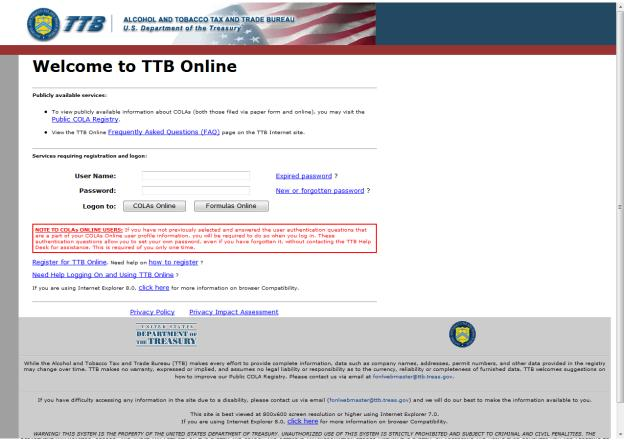
Formulas Online

Reset Your Forgotten Password

Follow these steps to reset a forgotten Formulas Online system password through the Password Change Utility:

- 1. From your web browser, enter https://www.ttbonline.gov/ in the address field.
- 2. Press the Enter key. The TTB Online Portal page displays. See Figure 1.

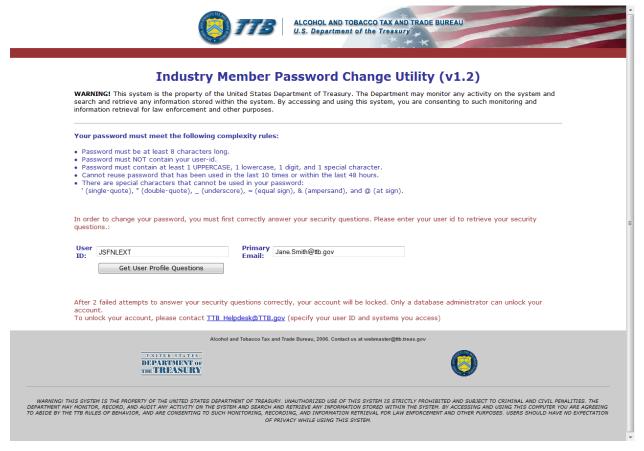
Figure 1: Reset Forgotten Password - TTB Online Portal



3. Select the New or forgotten password? link. The Password Change Utility displays. See Figure 2.

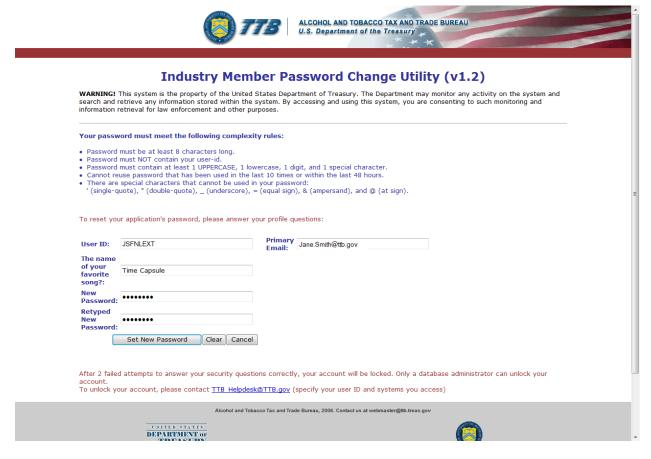
Reset Your Forgotten Password

Figure 2: Reset Forgotten Password - Password Change Utility Login



- 4. Enter your user ID in the User ID field.
- 5. Enter your e-mail address in the Primary Email address field.
- 6. Select the **Get User Profile Questions** button. The system displays one of the three authentication questions you answered when you filled out the user registration initially. See Figure 3.

Figure 3: Reset Forgotten Password - Password Change Utility Main Page



- ▶ Note: If you fail two times to answer your security questions correctly, your account will be locked in the application. Please contact the TTB Help Desk at 866-927-2533 (Option 2) to have your account unlocked in the application.
- 7. Enter the answer for your security question in the available field.
- 8. Enter the password in the New Password field.
- 9. Enter the password in the Retyped New Password field.
- ► Note: Passwords must meet the following complexity rules:
 - Password must be at least 8 characters long.
 - Password must not contain your user ID.
 - Password must contain at least 1 UPPERCASE, 1 lowercase, 1 digit, and 1 special character.
 - You cannot reuse a password that has been used in the last 10 times or within the last 48 hours.
 - You cannot use the following special characters: '(single-quote), "(double-quote), _ (underscore), = (equal sign), & (ampersand), and @ (at sign).

Reset Your Forgotten Password

- 10. If you make a mistake, select the **Clear** button to clear the entry before setting your new password.
- 11. If you change your mind, select the **Cancel** button to cancel before setting your new password.
- 12. Select the **Set New Password** button. A confirmation message box displays stating your password was successfully changed. See Figure 4.

Figure 4: Reset Forgotten Password – Password Change Successful



- 13. Select the **OK** button to confirm. The Password Change Utility closes and the TTB Online Portal page displays. See Figure 1.
- 14. Follow the steps in Access Formulas Online through the TTB Online Portal Page to login to Formulas Online using your user ID and new password.