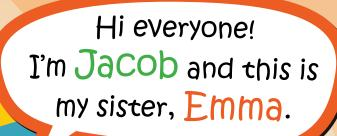


# Hi everyone!

Join Emma and her brother, Jacob, on a healthy vision journey. Learn how important your eyes are, the different parts of the eyes, and what you can do to take care of them. Lots of activities in this book will show you different things about eyes. Together with Emma and Jacob, you'll pick up tips you can use to keep your eyes healthy. You can also share these tips with others so they can do the same.

So, come on! The things you'll need are a pen or pencil, colored pencils or markers, scissors, glue, tape, light Cardboard or a file folder, your brain, eyes, and imagination. Let's meet Emma and Jacob as we prepare for our healthy vision journey.







And together, we're all going to learn about our eyes, what they can do, how important they are to us, and how we can protect them.









## Favorite Things for the Eyes To See

**Directions:** Draw your favorite place to go in the space below.

Jacob and I also like to write about our favorite things to look at.
You saw Jacob's favorite place to go, but I like to look at the sky.
How about you?

**Directions:** Finish the sentences below.


I like to use my eyes to look at

My eyes let me see my favorite place to go, which is

I am glad my eyes let me see my best friend, who is



### Dotted Eye Challenge



Macula (MACK-yoo-luh) is the small, sensitive area of the retina that gives central vision. It contains the fovea.

Lens (Lenz) is the clear part of the eye behind the iris that helps to focus light on the retina. It allows the eye to focus on both far and near objects.

**Eyelid (I-lid)** is the skin-covered structure that protects the front of the eye. It limits the amount of light that enters the eye and spreads tears over the cornea.

**Iris (I-ris)** is the colored part of the eye. It regulates the amount of light entering the eye.

Pupil (PYOO-puhl) is the opening at the center of the iris. The iris adjusts the size of the pupil and controls the amount of light that can enter the eye.

Cornea (KOR-nee-uh) is the clear outer part of the focusing system. It is located at the front of the eye.

Sclera (SKLEH-ruh) is the tough, white, outer coat of the eye.

#### Vitreous humor

(VIT-ree-us HU-mur) is the clear gel filling the inside of the eye.


Fovea (FOH-vee-uh) is the center of the macula. It gives the sharpest vision.

#### Optic nerve (OP-tic nurv)

is the bundle of more than

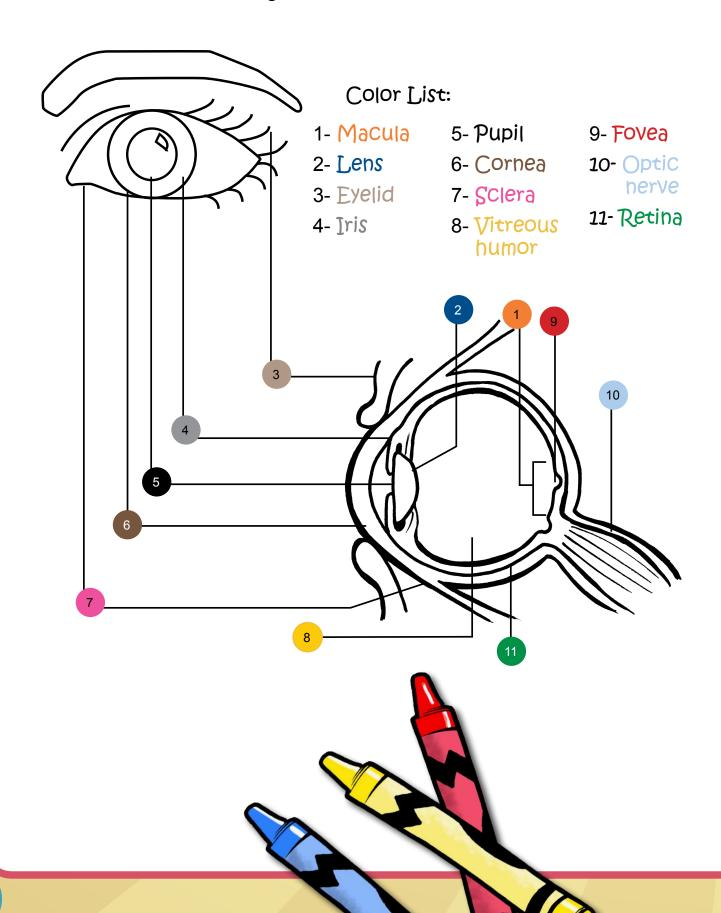
1 million nerve fibers that
carries visual messages from
the retina to the brain.

Retina (RE-tin-uh) is the light-sensitive tissue lining the back of the eyeball. It sends electrical impulses to the brain.



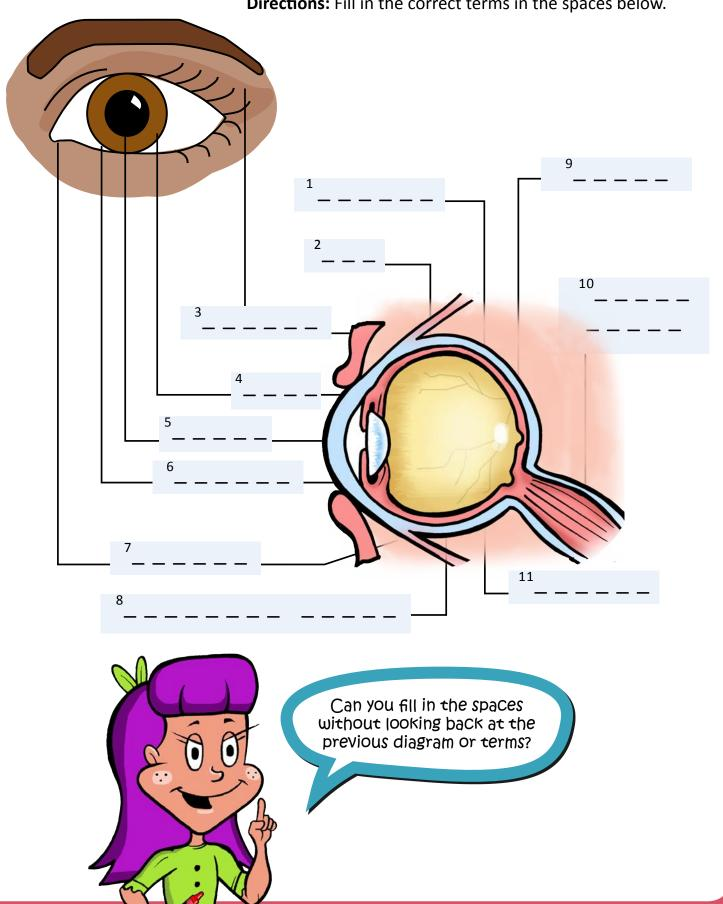
#### Color the Diagram of the Eye

**Directions:** Color the numbered part of the eye on this page according to the color of the terms below.



## Diagram of the Eye With Matching Terms

**Directions:** Fill in the correct terms in the spaces below.



#### From Here to There

**Directions:** Follow each clue given to change one word into another word. Start with the word "blink" and end up with a new eye-related word at the end. At each step, use the new word formed from the previous set of clues and write the new word in the spaces provided.

#### Blink

Change the last letter of this word to a "d."

Replace the "i" with an "o" and add an "e" to the end of this word.

Remove the first and last letters of this word and replace the "o" with an "a."

Change the third letter in this word to an "i."


Reverse the order of this word.

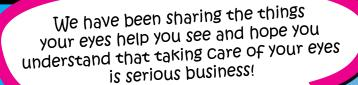
Make the last letter the first, switch the "i" and "d", and remove the "a" in this word.

Add an "s" to the front and an "e" to the end of this word.

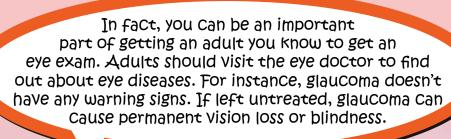
Switch the last letter and the first letter and add "ye" between the "e" and "l" in this word.

How many eye-related words did you make?









Also, if you or someone you know has diabetes and doesn't take care of the disease, diabetic eye disease can creep up, too! Be sure to visit the eye doctor to find out more about diabetic eye disease.





Taking care of our eyes is important. Don't forget to use these eye safety tips on the next page to help protect your eyes when you are playing.

#### Eye Safety Tips

Eye injury is just as serious as eye disease. Read the tips below to learn more about how to protect your eyes from injury.

- Remove trash from lawns to get rid of anything that could fly into your eyes while mowing.
- Wear safety goggles while mowing your lawn.
- Use guards on all power equipment to Cut down on flying debris.
- Play baseball? Wear a sports eye guard and face guard attached to your helmet.
- Play basketball or soccer?
   Wear sports eye guards.
- Play hockey? Wear a face mask and sports eye guards.
- Avoid toys with sharp points, spikes, and dangerous edges.
- Avoid toys that fly and/or launch things into the air.
- Keep BB guns away from others and use them only with an adult.
- Don't play with fireworks.













## What's Wrong With This Picture?

**Directions:** Circle all of the actions that could be dangerous to your eyes.





## Search With All Your Eyes Word Search

**Directions:** Find the words from the word bank in the word search below.

E	Y	E	W	E	A	R	P	W	R	S	S
E	C	T	P	D	K	P	Z	J	R	W	E
Q	L	M	E	K	Н	R	Н	A	O	O	Н
K	K	G	O	M	Z	O	E	R	G	K	S
N	W	O	N	P	L	T	В	T	Q	E	A
I	X	G	Q	M	M	E	Q	V	Y	R	L
L	Q	G	J	O	Y	C	Н	E	I	R	E
В	P	L	A	E	I	T	L	L	D	F	Y
Y	T	E	F	A	S	I	U	I	D	M	E
K	P	S	В	Q	D	Ο	K	G	I	M	L
$\mathbf{V}$	O	В	Z	S	S	N	A	U	P	L	D
S	E	S	S	A	L	G	N	U	S	L	Z



#### Word Bank:

BLINK
EYEBROW
EYELASHES
EYELIDS
EYEWEAR
GOGGLES

HELMET
PROTECTION
SAFETY
SUNGLASSES
TEARS

Some words just jump out at you. Others are hiding!

# Spot the Difference

**Directions:** Look at the pictures to the right. There are 10 differences between them. Color the differences between the two pictures.

Whoa, they look the same to me, but they're not. Compare both pictures to check out who's protecting their eyes.








## Eye Working Word Scramble

**Directions:** Look carefully at the jumbled words below and try to unscramble as many words as possible.

Siri	
pulpi	
necora	
dileye	
eralcs	
vitsouer homur	
rniaet	
salyehe	
nsle	



If you are having a hard time unscrambling the words, look back at the word banks on the other pages to see if any of the words look familiar.

#### Eye Motions

**Directions:** Match the expressions below to the correct facial expression by drawing a line from the words to the faces that match.

Sadness

Joy

Anger

Fear

Disgust

Surprise

don't say a word.
















In addition to keeping your eyes safe while you play, you need to pay attention to any Changes in how you see. If you're having trouble with your eyes, like blurry vision, tell an adult so you can visit the eye doctor.





Your family and friends are here to help keep every part of you healthy.
That includes your eyes!



There are always things you can do to help keep your eyes safe. Did you know that the eye has its own "safety" devices?

For example: Eyebrows keep some light out of your eyes. Eyelids and eyelashes help keep particles out of your eyes. Tears keep your eyes moist and wash away particles that get into your eyes. Blinking keeps your eyes from getting too dry.



#### First Aid Tips

- 1. If particles, like sand or dust, get into your eyes, don't rub! Immediately wash your eyes out with water.
- 2. If you get hit in the eye with a ball, rock, or elbow, gently put a cold compress on your eye for 15 minutes. This should make the swelling go down and relieve the pain. Have an adult take you to the doctor.
- 3. If an object like a stick or pencil gets stuck in your eye, do not pull it out. This is very serious! Have an adult put a loose bandage on your eye. Don't put any pressure on the object. Have an adult take you to the doctor immediately.
- 4. If a Chemical from a Class experiment, cleaning fluid, or battery acid splashes in your eye, wash your eye out with water for at least 10 minutes. Have an adult take you to the doctor immediately.









Although we have these great "safety" devices on our bodies, sometimes we still get things in our eyes. If something gets in your eye, remember these first aid tips above.

### Mixed-Up Word Match

**Directions:** Write the letter next to the correct word for each statement.

1. Optic Nerve
2.
3. Blinking
4. Color Blind
5. Glaucoma
6. Eyelid
7. ΟωΙ
8. Basketball
9. Protective Eyewear
10. Eyelash


- a. You should wear these whenever playing sports, operating a lawn mower, or working with tools.
- b. This sport leads all sports in the number of eye injuries to young people aged 15-24.
- c. This is the name of the skin-covered structure that protects the front of the eye.
- d. This is a bundle of more than 1 million nerve fibers that Carries Visual messages from the retina to the brain.
- e. This disease has no warning signs and Can Cause permanent vision loss or blindness, if left untreated.
- f. This is the name for the colored part of the eye.
- g. Doing this action keeps your eyes from getting dry.
- h. At night, this animal can see a mouse moving more than 150 feet away.
- i. This is a Condition when people have trouble telling the difference between Certain Colors.
- j. The fringe of hair edging the eyelid; they close to keep particles, like dust, out of your eyes.

Start with matching the ones you know, then use your context clues to complete the rest. This eliminates guessing and you can get them right the first time.



#### Our A-Mazing Eyes Maze

**Directions:** Follow the maze through the correct healthy vision tips to complete your healthy eyes journey. Be sure to avoid unhealthy eye behaviors that will keep you from completing your journey.



We talked about some eye safety tips.

Now use what you know to finish the maze.

Remember that you want to avoid certain behaviors so your eyes stay healthy.

## Which Eye Is Different From the Rest?

**Directions:** Circle the eye that is different from the other two eyes in each set below.





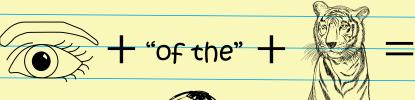
Have you ever seen a friend or family member whose pupils are really big?

Well, in a dim room, the pupil dilates (opens wide) to allow in more light. The more open pupils are, the more light can enter the eyes to see.



## Eye-Quations

**Directions:** Solve the picture equations below to create words and phrases that contain the word "eye."



Have you heard of math equations? Well, here are some eye-quations.

Can you figure out the words

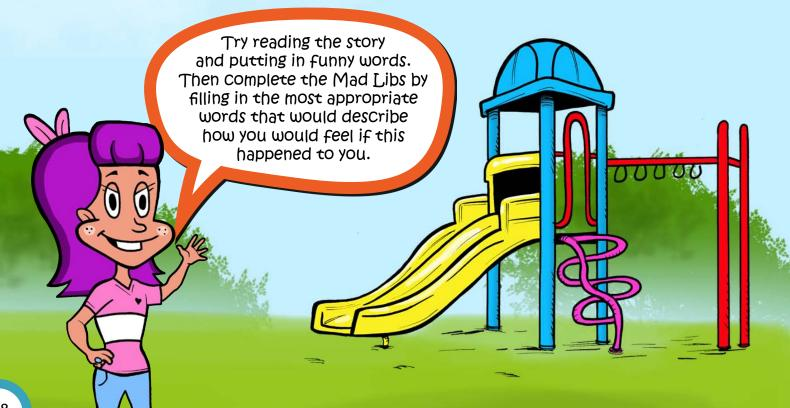
from the pictures?



### A Day in the Park Mad Libs

**Directions:** Finish the story by filling in the blanks with the word you think best completes each sentence. The hints under the blanks will help you identify which part of speech belongs in the blank.

Today,	and I went to th	ne park. We too	Kalong
Today, <a href="mailto:rname of a person">rname of a person</a> balls to play <a href="mailto:rname of gate">rname of gate</a>	Our	made su	re we had
<pre>chame of sports equipment&gt; chame of sports equipment&gt; every time we</pre>	wear when we	played games. W	Je wear them
every time we	All of our	ural noun> were in th	ne park, so we
chose sides to play	a(n) sadjectives gam	e of	
My team	by scoring	points. During	g the game,
<pre>chame of a persons</pre>	Oname of sports equipmen	and it hit	er name of person
the eye. If he/she i	hadn't had his/h	er protective	ural nounz
her eye would have	e turned	. We were	he/she was
wearing his/her	We had a	time play	ing,
My team threw a threw the eye. If he/she her eye would have wearing his/her but it started to threw the eye.	ype of weathers, so we	had to a	II the way home.



#### Healthy Vision Tips

#### In School:

- Walk, don't run, with sharp objects such as scissors, pens, pencils, and rulers.
- Use good lighting to avoid tiring your eyes when reading, writing, or surfing the Internet.
- Tell an adult if your eyes are bothering you.
- Wear proper eye protection when doing hobbies, chores, or school assignments that use chemicals.
- Wear sunglasses that block both
   UVA and UVB radiation from the sun.
- Never look directly at the sun.

#### In Sports:

- Wear a helmet when biking, skateboarding, or roller-skating.
- Wear proper eye protection when playing sports.





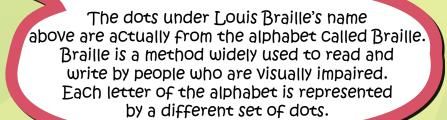




### Louis Braille



French inventor and teacher, Louis Braille, created this method in 1825. Braille was blind. While at school for the blind in Paris, he met Charles Barbier. Barbier had created a system for writing for the blind where sample messages coded in dots were imprinted on cardboard. In 1825, Braille started adapting this system to create the writing system we now know as Braille.






### Coded Message Game

Directions: Use the Braille code below to find out a popular saying about your eyes!



## Gear Up!

**Directions:** Color the pictures on this page and the next page. Use the colors of your favorite professional sports teams or your own sports teams to make it more fun.





#### Journal Page

Directions: Write a letter to a family member or friend below, sharing the things you learned and encouraging them to protect their eyes.

Look back through the activities and include some of the ways they can keep their eyes safe.

Dear Sincerely, Sign your name here



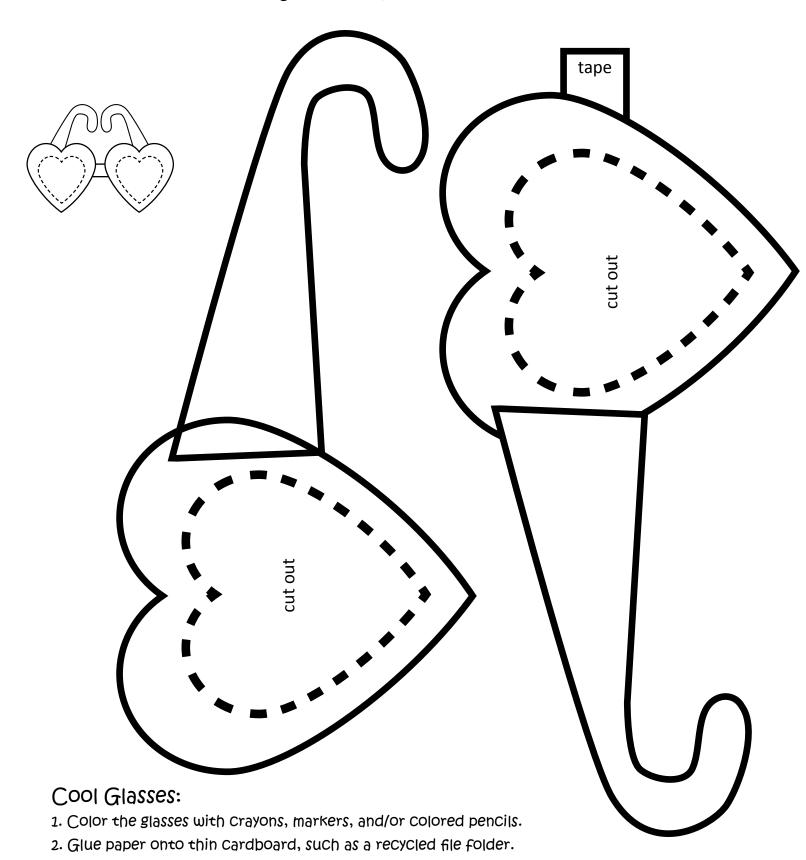
We learned a lot about eyes, healthy vision, and protecting our eyes!

Can you remember three things that you learned about your eyes and healthy vision from this activity book?



# Create Your Own Cool Glasses

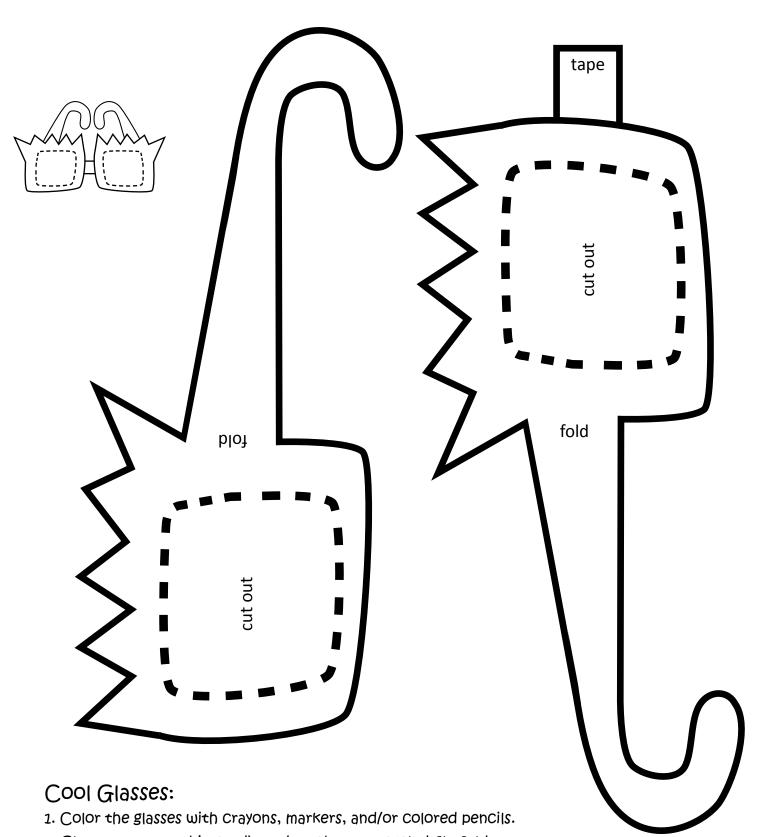
**Directions:** Color the glasses below, then cut out and assemble as directed.



- 3. Cut out glasses on dotted line area and outer edge.
- 4. Tape together in the middle. Fold at ears and wear your cool glasses.

# Create Your Own Cool Glasses

**Directions:** Color the glasses below, then cut out and assemble as directed.



- 2. Glue paper onto thin Cardboard, such as a recycled file folder.
- 3. Cut out glasses on dotted line area and outer edge.
- 4. Tape together in the middle. Fold at ears and wear your cool glasses.

# Glossary

**Braille (breyl)** is the system of writing for the blind that uses characters made up of raised dots.

The **cornea (KOR-nee-uh)** is the clear outer part of the focusing system that is located at the front of the eye.

Diabetic eye disease (dahy-uh-bet-ik ahy dih-zeez) is a group of eye problems that people with diabetes may get. All of these eye problems can lead to vision loss or blindness. Diabetic eye disease includes diabetic retinopathy, cataract, and glaucoma.

**Dilate (dahy-leyt)** is the widening or enlargement of the pupil so that the retina is more visible.

**Eyelash (I-lash)** is the fringe of hair edging the eyelid; they close to keep particles, like dust, out of your eyes.

The **eyelid (I-lid)** is the skin-covered structure that protects the front of the eye. It limits light entering the eye and spreads tears over the cornea.

The **fovea (FOH-vee-uh)** is the center of the macula, which gives the sharpest vision.

Glaucoma (Glaw-KOH-muh) is called the "sneak thief of sight" because it does not give any warning signs of loss of vision. It is a group of diseases that damage the optic nerve and can cause vision loss and blindness. Glaucoma can be treated with medication, lasers, and/or surgery.

The **iris (I-ris)** is the colored part of the eye; it regulates the amount of light entering the eye.

The **lens (LENZ)** is the clear part of the eye behind the iris that helps to focus light on the retina. It allows the eye to focus on both far and near objects.

The macula (MACK-yoo-luh) is the small, sensitive area of the retina that gives central vision. It contains the fovea.

The **optic nerve (OP-tic nurv)** is the bundle of more than 1 million nerve fibers that carry visual messages from the retina to the brain.

The **pupil (PYOO-pul)** is the opening at the center of the iris. The iris adjusts the size of the pupil and controls the amount of light that can enter the eye.

The **retina** (**REH-tin-uh**) is the light-sensitive tissue lining the back of the eyeball. It sends electrical impulses to the brain.

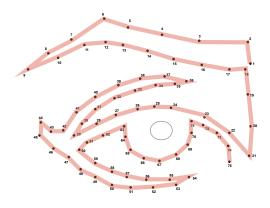
The **sclera (SKLEH-ruh)** is the tough, white outer coating of the eye.

UV means **Ultraviolet (uhl-truh-vahy-uh-lit)**. The sun produces radiation that we see as light. But it also produces invisible radiation called UV or ultraviolet radiation. Ultraviolet radiation may contribute to the development of eye diseases and conditions such as macular degeneration and cataract.

The vitreous humor (VIT-ree-us HU-mur) is the clear gel that fills the inside of the eye.

# Answer Key

### Dotted Eye Challenge



### Color the Diagram of the Eye

1. Eyelid

2. Iris

3. Pupil

4. Cornea

5. Sclera

6. Lens

7. Vitreous Humor

8. Optic Nerve

9. Retina

10. Eyelash

# Diagram of Eye With Matching Terms

1. Iris

5. Vitreous humor

2. Pupil

6. Retina

3. Cornea

7. Lens

4. Sclera

8. Optic Nerve

### From Here to There

Change the last letter of this word to a "d."- [blind] Replace the "i" with an "o" and add an "e" to the end of this word. - [blonde]

Remove the first and last letter of this word and replace the "o" with an "a." - [land]

Change the third letter in this word to an "i." - [laid] Reverse the order of this word. - [dial]

Make the last letter the first, switch the "i" and "d", and remove the "a" in this word. - [lid]

Add an "s" to the front and an "e" to the end of this word. - [slide]

Make the last letter the first and the first letter the last and add "ye" between the "e" and "I" in this word. - [eyelids]

How many eye-related words did you make - [2]

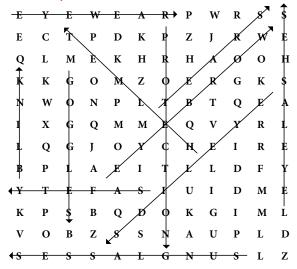
# How many other words - [6] What's Wrong With This Picture?

Looking directly at the sun Mowing without goggles Playing with fireworks Putting sand in someone's face (without protection) Playing baseball without protective eyewear

### Spot the Difference



### Word Search



# Answer Key

### Eye Working Word Scramble

Iris

Pupil

Cornea

Eyelid

Sclera

Vitreous humor

Retina

Eyelash

Lens

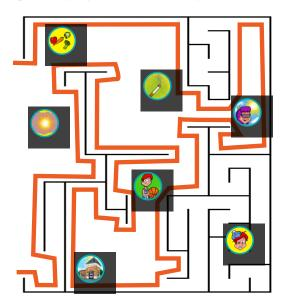
### Eye Motions

Joy, anger, fear, disgust, surprise, sadness

### Mixed-Up Word Match

1. D	6. C
2. F	7. H
3. G	8. B
4. I	9. A
5. E	10. J

### Our A-Mazing Eyes Maze



# Which Eye Is Different From the Rest?

Row 1- 2nd eye

Row 2-1st eye

Row 3- 3rd eye

Row 4- 3rd eye

### Eye-Quations

Eye of the Tiger

Eye Ball

Eye Socket

Bull's Eye

Eye Glasses

Apple of My Eye

### A Day in the Park Mad Libs

### Possible answers are:

- 1. Jacob, Isabella, Emma
- 2. hard, soft, orange
- 3. baseball, basketball, softball
- 4. mother, father, sister
- 5. safety goggles, helmets
- 6. play, start
- 7. helmets, balls, friends
- 8. quick, short, long
- 9. baseball, basketball, hockey
- 10. won
- 11. 2, 3, 10
- 12. Jacob, Isabella, Emma
- 13. ball, bat, stick
- 14. Emma, Veronica, Dave
- 15. head, face, eye
- 16. eyewear, goggles
- 17. blue, black, purple
- 18. happy, relieved, excited
- 19. safety goggles, glasses
- 20. great, exciting, fun
- 21. baseball, basketball, hockey
- 22. rain, storm, snow
- 23. run, jog, walk

## Decoding Your Eyes

The eyes are the windows to the soul.

# EYE Know It

Award certifies that



See All You Can See Activity Book.

successfully completed the

Signature of Adult





For more information and to order other healthy vision resources, visit http://www.nei.nih.gov/activitybooks.

NIH Publication No: 03-5354 Revised 8/2012