Overview of IHRA Compatibility Test Development

Stephen Summers NHTSA



IHRA Vehicle Compatibility

Improve occupant protection by developing internationally agreed upon test procedures designed to improve the compatibility of car structures in front-tofront and front-to-side impacts



IHRA Vehicle Compatibility

Enhanced prospects for improved frontal evaluation procedures.

Agreed upon relevant aspects include:

- M Good structural interaction
- Maintaining occupant compartment integrity
- Predictable structural performance
- Controlling deceleration time histories



IHRA Vehicle Compatibility

Candidate Test Procedures Include:

Full Frontal Barrier Test With Load Cells

 Rigid Wall with or without a Deformable Element
 Offset Deformable Barrier (ODB) with Load Cells
 Passenger Compartment Integrity Test Using ODB
 Progressive Deformable Barrier (PDB)
 Moving Deformable Barrier
 Using load cell criteria or PDB



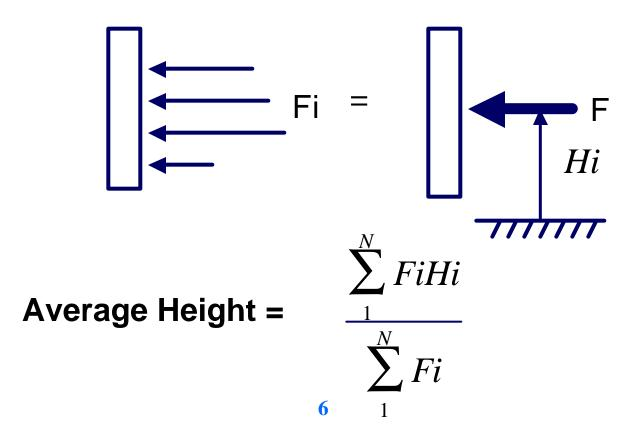
Full Barrier Testing

Several Barrier designs are being evaluated With and without deformable faces Evaluation Criteria are being developed for vehicle geometry and stiffness ▲ Average Height of Force Coefficient of Variation ▲ Linear Stiffness, Peak Power, others...



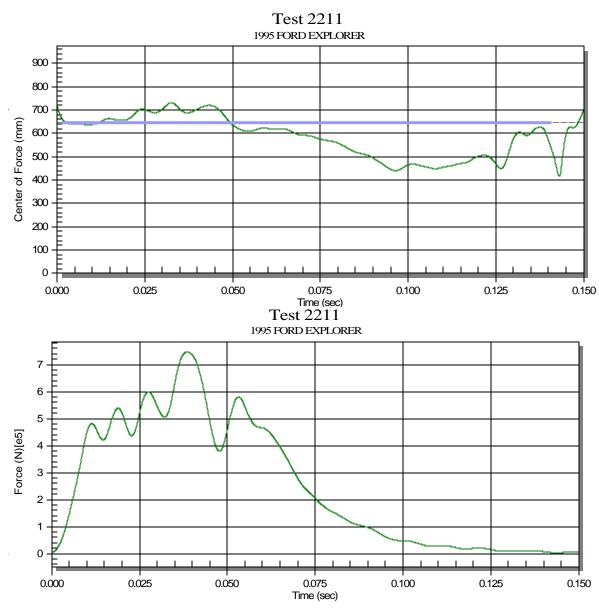
Average Height of Force

Compute the effective height of the applied force on the barrier face





Average Height of Force



The height of the center of force varies over the duration of the crash. To compute an average height, the Force-Time curve is used as a "weighting" function to bias the average height towards the height where the higher loads were transferred.

Coefficient of Variation

Standard Deviation / Mean

- ▲ for each time interval when total Force > 50 kN
- ▲ Average across 4 adjoining load cells
 - Smooth out or average localized forces
- Ignore outer rows or columns with < 5kN peak force</p>
- Intended to measure homogeneity or distribution of stiffness

▲ Applicable for high resolution barriers

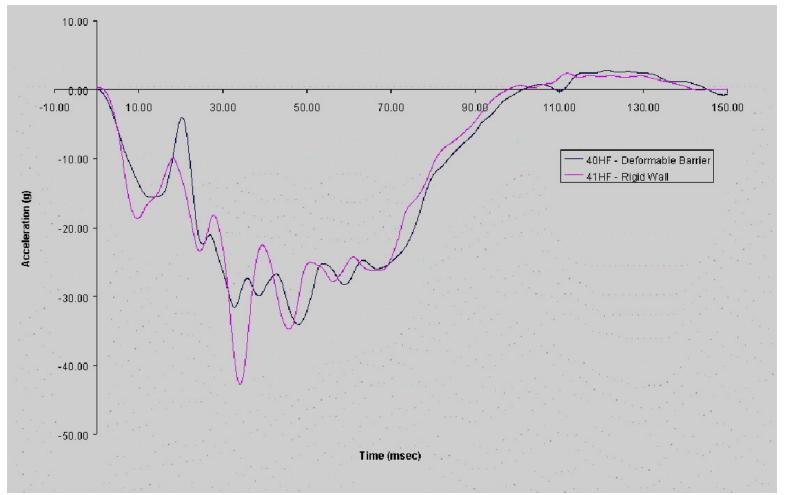


Deformable Barrier Testing

- Full barrier load cell testing using deformable barrier face
 - Removes initial force spikes measured on rigid wall
- 300 mm of low to moderate psi honeycomb
 - ▲ Slotted to reduce shear effects
 - Minimal effect on measured occupant compartment acceleration
 - Does not change AHOF measurements
 Affects coefficient of variation



Full Barrier Deformable Face







Full Deformable Barrier







Offset Barrier Testing

Several variations of offset tests are under investigation for compatibility testing

▲ Load cells to measure peak loads
▲ Progressive deformable barrier (PDB)
▲ Overload or high speed compartment stiffness test



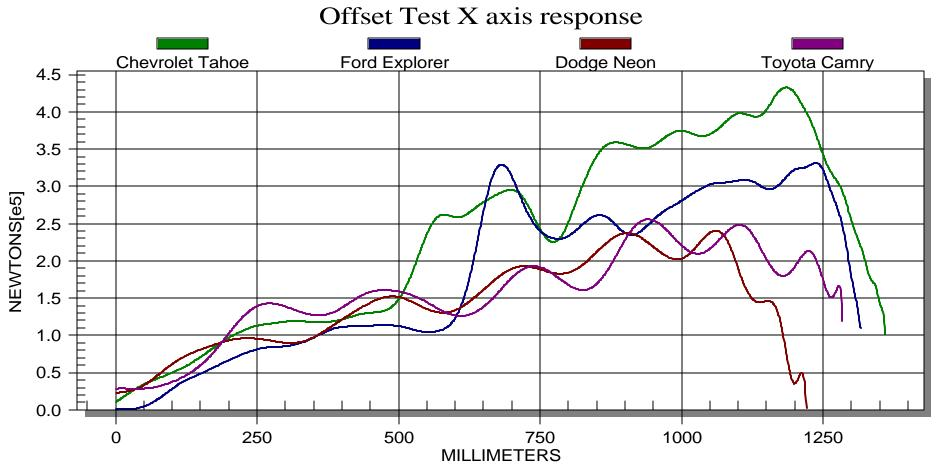
Offset Load cell barrier

Limit the Peak Force measured on the barrier ⊾ Limited energy absorption for heavy vehicles ⊾ Barrier design needs to accommodate taller LTV's

▲ Evaluates only X axis force



Offset Loadcell Barrier Forces



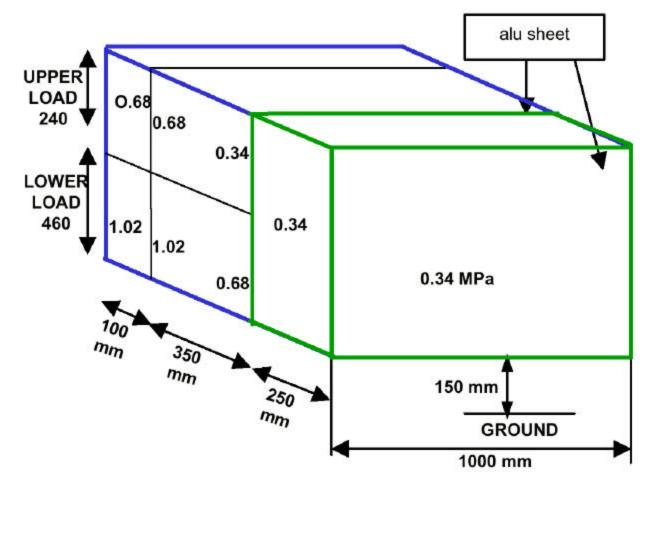


Progressive Deformable Barrier

- Limits deformation measured on an offset barrier
- Barrier design includes variable stiffness to reflect vehicle design
 - ▲ Based on the ADAC barrier
 - ▲ Represents a European small car
 - ▲ Depth and Height of crush of the barrier face are used to evaluate aggressivity



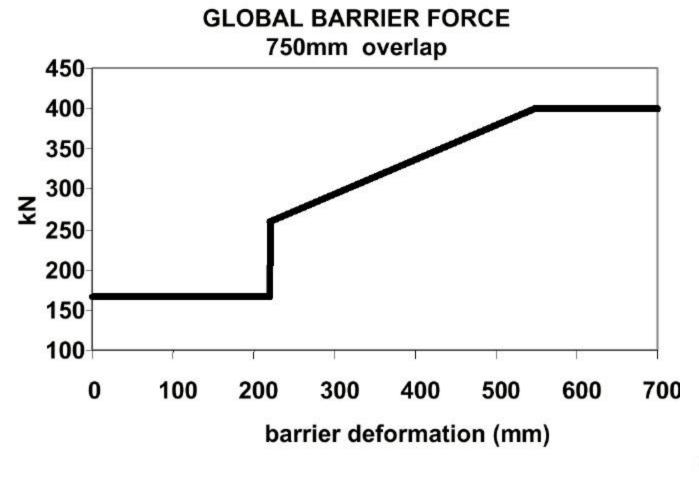
Progressive Deformable Barrier





RENAULT

Progressive Deformable Barrier





RENAU

PDB Test Methodology

- ▲ 60 km/h test into fixed PDB
- ▲ No instrumented dummies
- ▲ Analysis of PDB deformation profile to determine an aggressivity rating
 - Barrier crush depth is divided into 50 mm increments
 - Rating is based on area, avg depth, and avg height within the 50 mm zones



PDB Testing







Overload Test

▲ High speed offset test

▲ Insures that occupant compartment exceeds a minimum crush force that is greater than the crush force for the engine compartment

No dummies

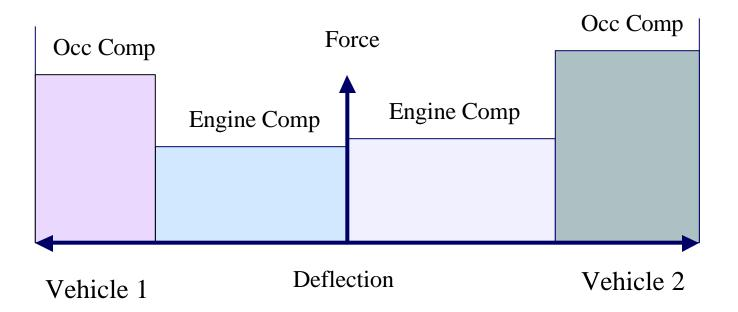
▲ Measures occupant compartment crush force

- Ideally occupant compartment will not crush in typical offset testing
- ▲ 80 kmph
- ▲ 50 % overlap



Overload Test

Intended to encourage stiffness compatibility between crash partners





MDB Test Procedures

All of the MDB test procedures are variations on fixed barrier tests



Load cell MDB

Provides similar measures as the rigid load cell wall, but accounts for the mass of the striking vehicle

- Measures peak acceleration on partner vehicle
- Could also be used to assess self protection of smaller vehicles
- Testing includes full frontal and offset test methods



PDB moving barrier

Looks to utilizes the PDB assessment methodology on an MDB Accommodates a wider range of vehicle masses than the fixed PDB



Research Status

All proposed test methods are under active research by multiple research groups

- There is a wide diversity of opinions and preferences for test methods
- There is significant ongoing discussion

